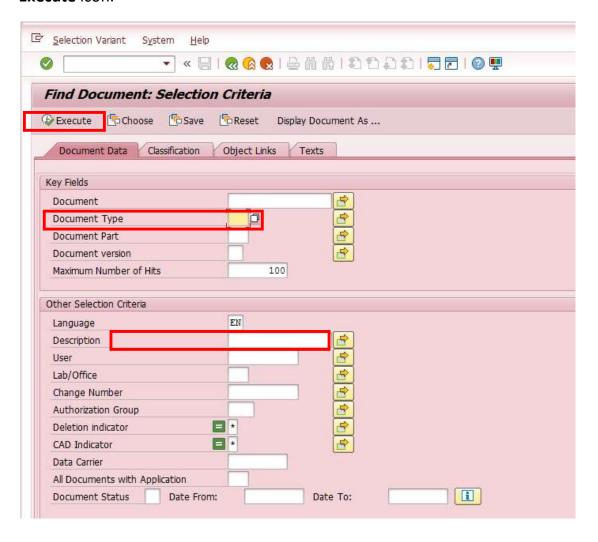
DOCUMENT MANAGEMENT SYSTEM

PROCESS OF SEARCHING AND DOWNLOADING THE DOCUMENT (MANUALS) IN DMS SYSTEM

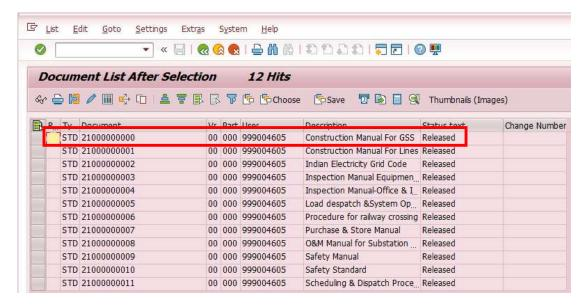
TYPE **CV04N** AND PRESS **ENTER** KEY



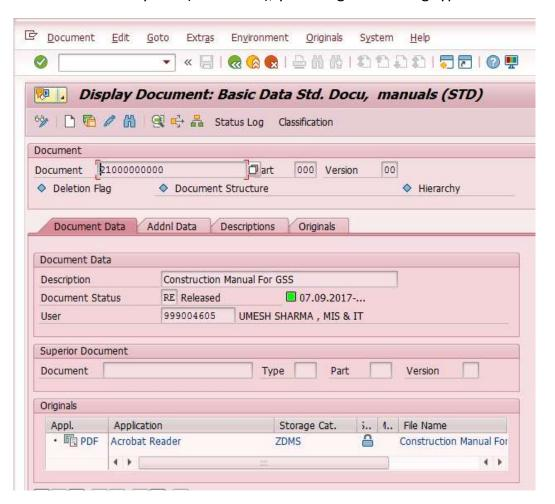
You will get following screen. Type e.g. **STD** for Standard Document (or DRA for drawing etc.) or you can search (F4) in **document type** field for finding manuals. You can also type some related text in description field. Then click on **Execute** icon.



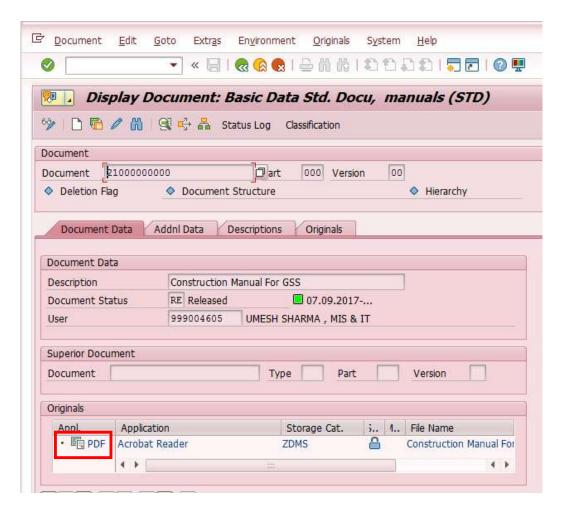
You will get a list of available documents in SAP DMS system.



Double click on any row (document), you will get following type of screen.



You will get list of PDF document(s) under **Document Data** Tab (also in Originals). Double click on any of PDF document to view/download.



It may take time depending on size of document & download speed.

After that you can go back to previous screen to search or view any other document