COULD NOT BE E-FILED DUE TO SHANGE IN ACCOUNTING PERIOD SEE ATTACHED STATEMENT

### Return of Private Foundation

or Section 4947(a)(1) Nonexempt Charitable Trust

Treated as a Private Foundation

OMB No 1545-0052 2006

		Revenue Se						nis return to satisty stat		ending		6/20/2007
		_	· · · · · · · · · · · · · · · · · · ·	r tax year begi Initial retur		Final return	<u> </u>	Amended return		Address (		6/30/2007 Name change
	G Che	IIIE AUG	hat apply Name of four		11	Trinarreturn	Ь	Cilienaea Letain	<u></u>			identification number
)   	Use the IRS   label							···			43-6	064859
<u>.</u>	þi	rwise, rint type	Number and	street (or PO bo	x numb	er if mail is not deliver	ed to	street address)	Room	/suite E	Telephor the instru	e number (see page 11 of octions)
3		pecific	4801 ROC	KHILL ROAD								932-1000
3		ictions.	City or town,	state, and ZIP cod	le					C If exemp pending,	tion applicati check here	on is
NUSTAIN												ns, check here .
<u>R</u>				ITY, MO 64:								ons meeting the re and attach
5			_			c)(3) exempt priva				comp	utation	
			t value of all	exempt charitable		unting method >		vate foundation				status was terminated
	-		m Part II, col		JACCO	Other (specify)						1)(A), check here . P
		•	2,422,32	• •	(Part I,	column (d) must be	e on	cash basis )				1)(B), check here
1		Analy total of may n	rsis of Rever f amounts in co not necessarily	nue and Expens lumns (b), (c), and equal the amounts a 11 of the instruct	d (d) s in	(a) Revenue and expenses per books		(b) Net investment income	(4	c) Adjusted income		(d) Disbursements for charitable purposes (cash basis only)
•	1		lions, gifts, grants, e	etc , received (attach sch	edule) .	15,00	00.					
	2	Check ]	attach S	oundation is <b>not</b> requ Sch. B	nred to		_		-			
)	3		-	temporary cash inves			_	.5.510.015				am m 1
	4			st from securities		34,397,69	7.	47,518,345	-			STMT 1
	1								-			
	1 .		•	s)ale of assets not on l		305,251,13	24					
	<u> </u>	Gross s	ales price for all	2,577,520,	110.	303,231,13	77.					
: :	evenue P P P P P P			ne (from Part IV, II				299,073,607				
) (	ž   8	•	_	I gain	-							
	9 10 a	Gross sa	e modifications ales less returns wances · · · ·	.								
			ost of goods sold									
}	C			(attach schedule)							225	am.m. 2
Ž	11			schedule)		18,732,95	-	750,486		2,177		STMT 3
	12			ough 11		358,396,78 1,575,78	-	347,342,438	<del></del>	2,177	,835.	1,575,788.
	13			s, directors, trustees, ries and wages		9,038,82		980,465				8,058,363.
:	o I			yee benefits		3,793,12	- 1	211,127	1			3,582,002.
	9   16 a			nedule) STM		743,50		238,471			NONE	505,035.
ı	<u></u> 1			ch schedule)STM		82,33		5,648			NONE	76,685.
				es (attach schæild)		28,480,43	32.	14,481,029		1	,128.	13,998,278.
:	Administrative 17 18 19 20 20 20 20 20 20 20 20 20 20 20 20 20	Interes	t					8,49	-			
	18			(see page 14 of the inst		5,059,61	15.	66,387	-			<del> </del>
•	Ē 19	_ •	-	schedule) and de	pletion	5 050 15						5 252 456
τ <			-			5,252,45		110 022	-			5,252,456. 2,628,265
•	p 21-		E CE PUBLISH	and meetings		2,748,19		119,932	┪	55	,838.	186,077
	E 22			ch schegge) STM	т. 15	3,371,75		16,355,562		-	,372.	2,978,815.
	-11			∭ative ex						<del></del>		
	<u>a</u> [ ]		าes 13 through			60,387,95	55.	32,458,621		58	,338.	38,841,764.
(	0 25	Control	outions_gitts,	grapts paid		37,478,58						37,478,586
	26	Total	الموالم المدايد	ements Add lines 2	4 and 25	97,866,54	11.	32,458,621	-	58	,338.	7 <u>6,320,350</u> .
	27		ct line 26 from							1	ļ	
				enses and disburseme		260,530,24	14.	214 002 222	-			
	1			me (if negative, er				314,883,817	+	2,119	197	
				e (if negative, enter		, see the instructions	l `	**STMT 14		2,113	<u>, = 2 / .  </u>	Form <b>990-PF</b> (2006)

Page 2
--------

Form 990-PF (2006)	006)	ggn.PF	Form 990-PF (2006)

43 64859

Part		Balance Sheets	Attached schedules and amounts in the description column should be for end-of-year	Beginning of year	End of year			
_	art (	- Daranec Oncets	amounts only (See instructions )	(a) Book Value	(b) Book Value	(c) Fair Market Value		
	1	Cash - non-interest-bear	ing					
	2	Savings and temporary	cash investments	3,669,080.	95,311,762.	95,325,534.		
	3		70,591.					
		Less allowance for dou	btful accounts ▶	39,814.	70,591.	70,591.		
	4							
		Less allowance for dou	btful accounts					
	5							
	6		fficers, directors, trustees, and other					
			ich schedule) (see page 16 of the instructions)					
	7	•	eceivable (attach schedule)					
į			btful accounts ▶					
,,	8		e					
Assets	9		eferred charges		<del></del> .			
S			e government obligations (attach schedule) * *		220,488,899.	223,182,644.		
`			stock (attach schedule) STMT 23		1,067,169,776.			
			bonds (attach schedule) STMT 76	55,597,455.	37,426,111.	38,231,778.		
- 1	11	Investments - land, buildings		33,337,433.	37,420,111.	30,231,770.		
Ì		and equipment basis  Less accumulated deprecia	ation		,			
	12	(attach schedule)	loone					
	13		loans	586,075,292.	659,416,851.	792,827,031.		
	14	Land, buildings, and		380,073,232.	039,410,031.	192,021,031.		
		equipment basis Less accumulated deprecia	tion L					
- 1	4 5	(attach schedule)	tion STMT 83)	7 650 010	10 506 166	19,596,166.		
	15 16	Other assets (describe	pleted by all filers - see page 17 of	7,650,019.	19,596,166.	19,390,100.		
Į	10		ee page 1, item l)	1 020 070 452	2 000 400 150	0 400 000 004		
$\dashv$	47				2,099,480,136.	2,422,322,294.		
	17		ccrued expenses	i I				
ا ,,	18							
ties	19			1				
api	20		rs, trustees, and other disqualified persons					
1	21		tes payable (attach schedule) • ►STMT_84)		110 (50			
ı	22	Other habilities (describe		49,199.	119,658.			
	23	Total liabilities (add line	s 17 through 22)	49,199.	119,658.			
┪		•	ollow SFAS 117, check here ▶	49,199.	113,636.			
			24 through 26 and lines 30 and 31.					
ပ္က		-	_					
힑	24							
흥	25 26				-			
밁	20							
5	27		o not follow SFAS 117, plete lines 27 through 31. ▶ X					
팋	27	Capital stock, trust princ						
S	28		land, bldg , and equipment fund	_				
Se	20		lated income, endowment, or other funds	1,838,830,254.	2,099,360,498.			
R	29 30	• .	I balances (see page 18 of the	1,030,030,234.	2,099,300,490.			
텧	30		, , <del>,</del>	1 020 020 254	2,099,360,498.			
z	31		assets/fund balances (see page 18 of	1,838,830,254.	2,099,360,496.			
	J 1			1 020 070 452	2 000 400 156			
Б	art II	Analysis of Cha	nges in Net Assets or Fund	1,030,079,433.  Ralances	2,099,400,130.			
	_		lances at beginning of year - Part II		t agree with			
			l on prior year's return)			1 020 020 254		
		r amount from Part I, I				1,838,830,254. 260,530,244.		
					<del></del> _	200,330,244.		
) 4	V44	innereases not include	ed in line 2 (itemize)			2 000 260 400		
		lines 1, 2, and 3	line 2 (temize) b		· · · · · · · · · · · · · · · · · · ·	2,099,360,498.		
,	Decr	reases not included in l	line 2 (itemize) ▶ lances at end of year (line 4 minus	Ino 5) Port II column (h	) line 30 6	2 000 200 400		
<b>)</b>	ota	i net assets or tund ba	nances at end of year (line 4 minus	iiile b) - Part II, column (b	), inte 30   6	2,099,360,498.		

JSA 6E1420 3 000

	s and Losses for Tax on Inv d describe the kind(s) of property sold (		(b) How	(c) Date	(d) Date sold
2-story b	P-Purchase D-Donation	(mo , day, yr )	(mo , day, yr )		
1a SEE PART IV SCHE	DULE				
<u>b</u>					
<u>c</u>					
<u>d</u>					
е	(6 Depresention allowed	(g) Cost or other basis	<del> </del>	(h) Coin or (lo	1
(e) Gross sales price	(f) Depreciation allowed (or allowable)	plus expense of sale		(h) Gain or (lo (e) plus (f) mini	
<u>a</u>					
b c			<del> </del>		
d				<del></del>	
e					
Complete only for assets s	howing gain in column (h) and owi	ned by the foundation on 12/31/69	(1)	Gains (Col (h) g	aın mınus
(i) F M V as of 12/31/69	(j) Adjusted basis as of 12/31/69	(k) Excess of col (ı) over col (j), ıf any		(k), but not less t Losses (from co	han -0-) or
a					
b					
c		_			
d					
<u>e</u>					
2 Capital gain net income or	( not conital loce)	gain, also enter in Part I, line 7 (loss), enter -0- in Part I, line 7	2	299,	073,607.
, ,	or (loss) as defined in sections 12				
	line 8, column (c) (see pages 13				
	ine 8		3		
	•	outable amount of any year in the b	ase perio	d?	Yes X No
	· · · · · · · · · · · · · · · · · · ·	, see page 19 of the instructions be	efore mak	ing any entries	
(a)	(b)	(c)	lore mak	(d)	
Base period years Calendar year (or tax year beginning in)	Adjusted qualifying distributions	Net value of nonchantable-use assets		Distribution ra (col (b) divided by	
2005	115,083,694.	1,986,538,466.		0.057	93177226
2004	87,166,915.	1,788,525,070.		0.048	73675883
2003	95,871,209.	1,706,892,097.			16711752
2002	95,989,863.	1,501,965,037.			90951895
2001	77,808,297.	1,770,902,150.		0.043	<u>93709556</u>
2 Total of line 1, column (d)			2	0 270	60226212
	for the 5-year base period - divide	the total on line 2 by 5 or by	-	0.270	68226312
•	oundation has been in existence if	* * *	3	0.054	13645262
,		,			
4 Enter the net value of non	charitable-use assets for 2006 fro	m Part X, line 5	4	2,109	<u>,905,233.</u>
5 Multiply line 4 by line 3			5	114	,222,785.
6 Enter 1% of net investmen	nt income (1% of Part I, line 27b)		6	3	,148,838.
7 Add lines 5 and 6			7	117	,371,623.
	ns from Part XII, line 4		8		
If line 8 is equal to or greater tha	in line 7, check the box in Part VI. line 1h. and	d complete that part using a 1% tax rate See t			<u>,320,350.</u> 19
JSA					990-PF (2006

Form 990-PF (2006)

Х

Х

Х

8 b

names and addresses

is the foundation claiming status as a private operating foundation within the meaning of section 4942(j)(3) or 4942(j)(5) for calendar year 2006 or the taxable year beginning in 2006 (see instructions for Part XIV on

Did any persons become substantial contributors during the tax year? If "Yes," attach a schedule listing their

Page	5

⊢orm	990-PF	(2006)

		4	
		43	54859

Par	VII-A Statements Regarding Activities Continued			
11a	At any time during the year, did the foundation, directly or indirectly, own a controlled entity within the			
	meaning of section 512(b)(13)? If "Yes," attach schedule (see instructions)	11a		<u>X</u>
b	If "Yes," did the foundation have a binding written contract in effect on August 17, 2006, covering the interest,			
	rents, royalties, and annuities described in the attachment for line 11a?	11b		_X
12	Did the foundation acquire a direct or indirect interest in any applicable insurance contract?			_X
		13	Х	
	Website address ►WWW. KAUFFMAN. ORG	<b>-</b>	<b>-</b>	
14	The books are in care of ▶ NANCY MCCULLOUGH Telephone no ▶ 816-932	-100	0	
	Located at ▶4801 ROCKHILL ROAD KANSAS CITY, MO ZIP+4 ▶64110		- <b>-</b>	<del>,</del> _
15	Section 4947(a)(1) nonexempt charitable trusts filing Form 990-F in lieu of Form 1041 - Check here		▶	
	and enter the amount of tax-exempt interest received or accrues during the year			
Par	VII-B Statements Regarding Activities for Which Form 4720 May Be Required			
	File Form 4720 if any item is checked in the "Yes" column, unless an exception applies.		Yes	No
1a	During the year did the foundation (either directly or indirectly)	ŀ		
	(1) Engage in the sale or exchange, or leasing of property with a disqualified person? Yes X No	1		
	(2) Borrow money from, lend money to, or otherwise extend credit to (or accept it from)		1 1	
	a disqualified person?	1		
	(3) Furnish goods, services, or facilities to (or accept them from) a disqualified person? Yes X No			
	(4) Pay compensation to, or pay or reimburse the expenses of, a disqualified person? X Yes No			
	(5) Transfer any income or assets to a disqualified person (or make any of either available			
	for the benefit or use of a disqualified person)?			
	(6) Agree to pay money or property to a government official? (Exception. Check "No"			
	if the foundation agreed to make a grant to or to employ the official for a period	1		
	after termination of government service, if terminating within 90 days ) Yes X No			
ь	If any answer is "Yes" to 1a(1)-(6), did any of the acts fail to qualify under the exceptions described in Regulations			
	section 53 4941(d)-3 or in a current notice regarding disaster assistance (see page 22 of the instructions)? · · · · · · · · · · · · · · · · · · ·	1 b		X
	Organizations relying on a current notice regarding disaster assistance check here			
С	Did the foundation engage in a prior year in any of the acts described in 1a, other than excepted acts,			
	that were not corrected before the first day of the tax year beginning in 2006?	1 c	<u> </u>	<u> </u>
2	Taxes on failure to distribute income (section 4942) (does not apply for years the foundation was a private			
	operating foundation defined in section 4942(j)(3) or 4942(j)(5))			
а	At the end of tax year 2006, did the foundation have any undistributed income (lines 6d			
	and 6e, Part XIII) for tax year(s) beginning before 2006? Yes X No			
	If "Yes," list the years			
ь	Are there any years listed in 2a for which the foundation is not applying the provisions of section 4942(a)(2)		1 1	
	(relating to incorrect valuation of assets) to the year's undistributed income? (If applying section 4942(a)(2)			
	to all years listed, answer "No" and attach statement - see page 22 of the instructions )	2 b	N/	Α
С	If the provisions of section 4942(a)(2) are being applied to any of the years listed in 2a, list the years here			
	<b>&gt;</b>			
3 a	Did the foundation hold more than a 2% direct or indirect interest in any business			
	enterprise at any time during the year?			
	If "Yes," did it have excess business holdings in 2006 as a result of (1) any purchase by the foundation			
	or disqualified persons after May 26, 1969, (2) the lapse of the 5-year period (or longer period approved			
	by the Commissioner under section 4943(c)(7)) to dispose of holdings acquired by gift or bequest, or (3)			
	the lapse of the 10-, 15-, or 20-year first phase holding period? (Use Schedule C, Form 4720, to determine			
	ıf the foundation had excess business holdings in 2006 )	3 b		X
	Did the foundation invest during the year any amount in a manner that would jeopardize its charitable purposes?	4 a	$\vdash \vdash \vdash$	<u>X</u>
b	Did the foundation make any investment in a prior year (but after December 31, 1969) that could jeopardize its charitable	<b> </b>		.,
	purpose that had not been removed from jeopardy before the first day of the tax year beginning in 2006?	4 D	. 1	Х

Page (	6
--------	---

Form	990-PF	(200E)

	43	6485
 	10	2

Part VII-B Statements Regarding Activities for	or Which Form 4	720 May Be Requ	ired Continued					
	5a During the year did the foundation pay or incur any amount to:							
(1) Carry on propaganda, or otherwise attempt to influence legislation (section 4945(e))? Yes X No								
(2) Influence the outcome of any specific public election (see section 4955), or to carry								
on, directly or indirectly, any voter registration drive?	on, directly or indirectly, any voter registration drive?							
(3) Provide a grant to an individual for travel, study, or oth	ner sımılar purposes?		X Yes No	·				
(4) Provide a grant to an organization other than a chari	(4) Provide a grant to an organization other than a charitable, etc., organization described							
in section 509(a)(1), (2), or (3), or section 4940(d)(2)?	(see instructions)		X Yes No	•				
(5) Provide for any purpose other than religious, charitab	le, scientific, literary,	or						
educational purposes, or for the prevention of cruelty to children or animals? Yes X No								
b If any answer is "Yes" to 5a(1)-(5), did any of the transacti	ions fail to qualify ur	nder the exceptions des	cribed in					
Regulations section 53 4945 or in a current notice regard	ding disaster assistar	nce (see page 23 of the	instructions)?	<u>5b</u>	X			
Organizations relying on a current notice regarding disast	er assistance check h	nere	▶ 🛄					
c If the answer is "Yes" to question 5a(4), does the founda	tion claim exemption	from the						
tax because it maintained expenditure responsibility for th	e grant? SEE STA	ATEMENT 87	X Yes No	·				
If "Yes," attach the statement required by Regulations sect								
6 a Did the foundation, during the year, receive any funds, de	rectly or indirectly, to	pay						
premiums on a personal benefit contract?	. <b></b>		Yes X No	·				
b Did the foundation, during the year, pay premiums, direc	tly or indirectly, on a	personal benefit contrac	t <sup>?</sup>	6b	X			
If you answered "Yes" to 6b, also file Form 8870								
7 a At any time during the tax year, was the foundation a par			Yes X No	·				
b If yes, did the foundation receive any proceeds or have any net income attributable to the transaction?								
Part VIII Information About Officers, Directors and Contractors	, Trustees, Foun	dation Managers,	Highly Paid Empl	oyees,				
List all officers, directors, trustees, foundation m	anagers and their		page 23 of the instr	uctions).				
(a) Name and address	(b) Title, and average hours per week	(c) Compensation (If not paid, enter	(d) Contributions to employee benefit plans		se account, lowances			
	devoted to position	·0-)	and deferred compensation					
SEE STATEMENT 93		1,575,788.	750,343.		NONE			
				<del></del>				
	·		-	<del></del>				
Compensation of five highest-paid employees (oth	her than those inc	luded on line 1 - se	e page 24 of the inst	tructions).				
If none, enter "NONE."								
(a) Name and address of each employee paid more than \$50,000	(b) Title and average	(c) Compensation	(d) Contributions to employee benefit		se account,			
(a) Name and address of each employee paid more than \$50,000	hours per week devoted to position	(c) compensation	plans and deferred compensation	other all	lowances			
ROBERT LITAN	VICE PRESIDE	INT	•					
FAIRWAY, KS	40.00		61,495.		NONE			
JUDITH L. CONE	VICE PRESIDE		-					
LIBERTY, MO	40.00	]	52,676.		NONE			
DENNIS CHEEK	VICE PRESIDE							
KANSAS CITY, MO	40.00		35,917.		NONE			
LESA MITCHELL	VICE PRESIDE							
SHAWNEE, KS	40.00		47,226.		NONE			
JAMES CLARKE	INVESTMENT N							
KANSAS CITY, MO	40.00		34,911.		NONE			
	·				86			

Form 990-PF (2006) Part VIII Information About Officers, Directors, Trustees, Foundation Managers, Highly Paid Employees,

and Contractors Continued

3 Five highest-paid independent contractors for professional services (see page 24 "NONE."	of the instructions).	If none, enter
(a) Name and address of each person paid more than \$50,000	b) Type of service	(c) Compensation
SEE STATEMENT 94		6,786,133
Total number of others receiving over \$50,000 for professional services		.▶ 83
Part IX-A Summary of Direct Charitable Activities		
List the foundation's four largest direct charitable activities during the tax year. Include relevant statistical information suc of organizations and other beneficiaries served, conferences convened, research papers produced, etc.	th as the number	Expenses
1_SEE_ATTACHMENT_3		
2		
3		
4		A
Part IX-B Summary of Program-Related Investments (see page 24 of the instructions		
Describe the two largest program-related investments made up by the foundation during the tax year on lines 1 and 2	,	Amount
1 <u>NONE</u>	1	
2		
All other program-related investments See page 25 of the instructions	-	
3 <u>NOME</u>		
Total Add lines 1 through 3		<del></del>

Dort V

43-6064859

L CI	see page 25 of the instructions.)	jii iou	maanons,
1	Fair market value of assets not used (or held for use) directly in carrying out charitable, etc.,		
	purposes		
а	Average monthly fair market value of securities	1 a	1,226,458,174.
b	Average of monthly cash balances	1 b	108,569,763.
С	Fair market value of all other assets (see page 25 of the instructions)	1 c	807,007,833.
d	Total (add lines 1a, b, and c)	1 d	2,142,035,770.
е	Reduction claimed for blockage or other factors reported on lines 1a and		
	1c (attach detailed explanation)	ļ	
2	Acquisition indebtedness applicable to line 1 assets	2	NONE
3	Subtract line 2 from line 1d	3	2,142,035,770.
4	Cash deemed held for charitable activities Enter 1 1/2 % of line 3 (for greater amount, see page 26		
		4	32,130,537.
5	of the instructions)  Net value of noncharitable-use assets. Subtract line 4 from line 3 Enter here and on Part V, line 4	5	2,109,905,233.
6	Minimum investment return. Enter 5% of line 5	6	105,495,262.
	Distributable Amount (see page 26 of the instructions) (Section 4942(j)(3) and (j)(5) priva	te ope	
	foundations and certain foreign organizations check here 🕨 📉 and do not complete this p	art )	_
1	Minimum investment return from Part X, line 6	1	105,495,262.
	Tax on investment income for 2006 from Part VI, line 5		
ь	Income tax for 2006 (This does not include the tax from Part VI) 2b		
		2 c	6,297,676.
3	Add lines 2a and 2b  Distributable amount before adjustments Subtract line 2c from line 1	3	99,197,586.
4	Recoveries of amounts treated as qualifying distributions	4	2,153,571.
5	Add lines 3 and 4	5	101,351,157.
6	Deduction from distributable amount (see page 26 of the instructions)	6	
7	Distributable amount as adjusted Subtract line 6 from line 5. Enter here and on Part XIII,		
	line 1	7	101,351,157.
Par	Qualifying Distributions (see page 26 of the instructions)		
1	Amounts paid (including administrative expenses) to accomplish charitable, etc., purposes	I	
a	Expenses, contributions, gifts, etc - total from Part I, column (d), line 26	1a	76,320,350.
b	Decree and address of the second seco	1b	NONE
2	Amounts paid to acquire assets used (or held for use) directly in carrying out charitable, etc.		
_		2	NONE
3	Amounts set aside for specific charitable projects that satisfy the		
a	Suitability test (prior IRS approval required)	3a	NONE
b	Cash distribution test (attach the required schedule)	3 b	NONE
4	Qualifying distributions. Add lines 1a through 3b Enter here and on Part V, line 8, and Part XIII, line 4	4	76,320,350.
5	Foundations that qualify under section 4940(e) for the reduced rate of tax on net investment	-	. 0, 020, 000.
	income Enter 1% of Part I, line 27b (see page 27 of the instructions)	5	N/A
6	Adjusted qualifying distributions. Subtract line 5 from line 4	6	76,320,350.

Note: The amount on line 6 will be used in Part V, column (b), in subsequent years when calculating whether the foundation qualifies for the section 4940(e) reduction of tax in those years



### Part XIII Undistributed Income (see page 27 of the instructions)

	Distributable associate for 2000 from Bort VI	(a) Corpus	(b) Years prior to 2005	(c) 2005	(d) 2006
1	Distributable amount for 2006 from Part XI,	Corpus	, care prior to 2000	2000	
_	line 7			<del>,</del>	101,351,157
2	Undistributed income, if any, as of the end of 2005				
	Enter amount for 2005 only			_ <del></del>	
	Total for prior years			· · · · · · · · · · · · · · · · · · ·	
3	Excess distributions carryover, if any, to 2006				
а	From 2001				
	From 2002				
	From 2003				:
	From 2004				
	From 2005				
	Total of lines 3a through e	91,161,940.			
4	Qualifying distributions for 2006 from Part				
	XII, line 4 ▶ \$ 76,320,350.				
а	Applied to 2005, but not more than line 2a				
b	Applied to undistributed income of prior years (Election required - see page 27 of the instructions)			···	
С	Treated as distributions out of corpus (Election				
	required - see page 27 of the instructions)				76 200 250
	Applied to 2006 distributable amount				76,320,350
	Remaining amount distributed out of corpus	05 000 007			25 020 007
5 6	Excess distributions carryover applied to 2006 (If an amount appears in column (d), the same amount must be shown in column (a)) Enter the net total of each column as	25,030,807.			25,030,807
_	indicated below:  Corpus Add lines 3f, 4c, and 4e Subtract line 5	66,131,133.			
		00,131,133.			······································
D	Prior years' undistributed income Subtract line 4b from line 2b				
С	Enter the amount of prior years' undistributed				
	income for which a notice of deficiency has been issued, or on which the section 4942(a)				
	tax has been previously assessed				
ď	Subtract line 6c from line 6b Taxable				
•	amount - see page 27 of the instructions				
e	Undistributed income for 2005 Subtract line				
	4a from line 2a Taxable amount - see page 27 of the instructions				
_					
f	Undistributed income for 2006 Subtract lines 4d and 5 from line 1 This amount must				
	be distributed in 2007	-			
7	Amounts treated as distributions out of				
	corpus to satisfy requirements imposed by				
	section 170(b)(1)(E) or 4942(g)(3) (see page 28 of the instructions)				
8	Excess distributions carryover from 2001 not applied on line 5 or line 7 (see page 28 of				
_	the instructions)				<u></u>
9	Excess distributions carryover to 2007.	66 121 122			
_	Subtract lines 7 and 8 from line 6a	66,131,133.		·. · · · · · · · · · · · · · · · · · ·	
0	Analysis of line 9				
	Excess from 2002				
	Excess from 2003 8,257,946.				
C	Excess from 2004				
d e	Excess from 2005				
<u> </u>	EXCESS HOW 2000 ,	<u> </u>			<del></del>

Pa	rt XIV Private Oper	rating Foundations (	see page 28 of the	instructions and Pa	t VII-A, question 9)	NOT APPLICABL
1 a	If the foundation has	<del>-</del>		t it is a private opera		
h	foundation, and the ruling Check box to indicate wh	•	<del>-</del>	ation described in section	. 4942(J)(3) or	4942(J)(5)
_		Tax year	private operating loans	Prior 3 years	1 1 4 3 4 2 () (3) 61	
2 a	Enter the lesser of the adjusted net income from	(a) 2006	(b) 2005	(c) 2004	(d) 2003	(e) Total
	Part I or the minimum investment return from Part					
b	X for each year listed 85% of line 2a		<u> </u>			
c	Qualifying distributions from Part					
Ū	XII, line 4 for each year listed .					
d	Amounts included in line 2c not used directly for active conduct of exempt activities					
е	Qualifying distributions made directly for active conduct of exempt activities Subtract line 2d from line 2c					
3 a	Complete 3a, b, or c for the afternative test relied upon "Assets" alternative test - enter					
	<ul><li>(1) Value of all assets</li><li>(2) Value of assets qualifying under section</li></ul>					
b	4942(j)(3)(B)(i)					
С	ment return shown in Part X, line 6 for each year listed "Support" alternative test - enter					
	(1) Total support other than gross investment income (interest, dividends, rents, payments on securities loans (section 512(a)(5)).					
	or royalties) (2) Support from general public and 5 or more exempt organizations as provided in section 4942 (((X3)(B)(m))					
	(3) Largest amount of support from an exempt organization					
	(4) Gross investment income.					<u> </u>
Pa		ary Information (Co during the year - se			on had \$5,000 or m	ore in assets
<u> </u>	Information Regarding					
а	List any managers of before the close of any		hey have contributed			ed by the foundation
<u> </u>	List any managers of	the foundation who	NONE	the stock of a corn	vration (or an equally	large portion of the
	ownership of a partner					range portion of the
	Information Regarding	Contribution. Grant	Gift Loan Scholarsh	ip. etc Programs:		
-	Information Regarding Contribution, Grant, Gift, Loan, Scholarship, etc., Programs:  Check here ▶ ☐ If the foundation only makes contributions to preselected charitable organizations and does not accept unsolicited requests for funds. If the foundation makes gifts, grants, etc. (see page 28 of the instructions) to individuals or organizations under other conditions, complete items 2a, b, c, and d					
а	The name, address, and telephone number of the person to whom applications should be addressed  SEE STATEMENT 95					
b	The form in which app		omitted and information	on and materials they	should include	
	SEE STATEN	MENT 96				
С	Any submission deadli					
	NONE					
d	Any restrictions or li factors		such as by geogra	phical areas, charital	ole fields, kınds of i	institutions, or other
JSA	SEE STATEM	MENT 97		<del></del>		Form 990-PF (2006



Part XV	Supplementary Inform	mation (continued)
---------	----------------------	--------------------

3 Grants and Contributions Paid Durin Recipient Name and address (home or business)	If reciplent is an individual, show any relationship to	Foundation	Purpose of grant or contribution	Amount
Name and address (home or business)	any foundation manager or substantial contributor	recipient	contribution	
a Paid during the year				
SEE STATEMENT 98				
		[		
		:		
Total	<u> </u>		▶ 3a	37,478,586.
b Approved for future payment	<u> </u>			3,7,,7
, ,				
SEE STATEMENT 147				
				<u> </u>
	L	l		
Total <u></u>			▶ 3 b	72,210,748.

Part XV	-A Analysis of Income-Produ	cing Activ	vities			
Enter gross	s amounts unless otherwise indicated	Unrel	ated business income	Excluded by	section 512, 513, or 514	(e) Related or exempt
_	n sanuca ravanua	(a) Business Code	(b) Amount	(c) Exclusion code	(d) Amount	function income (See page 29 of the instructions)
_	SEE STATEMENT 174				79,464.	2,168,571.
					,,,,,,,,,,,,,,,,,,,,,,,,,,,,,,,,,,,,,,,	
				-		
. —						
						<del></del>
f			<u></u>			
	s and contracts from government agencies				·	
-	rship dues and assessments					
	on savings and temporary cash investments					
	ds and interest from securities	-		14	34,397,697.	
	tal income or (loss) from real estate	<del></del>				<u> </u>
	ot-financed property					
	debt-financed property				-	
	al income or (loss) from personal property					
	nvestment income	-				
	(loss) from sales of assets other than inventory			18	305,251,134.	
	ome or (loss) from special events					
	profit or (loss) from sales of inventory					
	evenue a		-			
	SEE STATEMENT 175				16,499,919.	
с						
d						
e						
	l Add columns (b), (d), and (e)					2,168,571.
	dd line 12, columns (b), (d), and (e)				<sup>13</sup>	358,396,785.
	heet in line 13 instructions on page 29 t			A D		
Part XVI	-B Relationship of Activities					
Line No	Explain below how each activithe accomplishment of the fo	ity for whi	ch income is reporte	d in column	n (e) of Part XVI-A con	tributed importantly t
▼	page 29 of the instructions )	oundadon s	exempt purposes (t	Milet Mail t	by providing funds for	such purposes, (oc
1B	RETURN OF UNUSED FUNDS	·				
1C	INTEREST FROM PROGRAM		TNVESTMENT			
1D	CONTRIBUTIONS RECEIVED		, III A DO I I I DIVI			
<u> 10</u>	CONTRIBUTIONS RECEIVED	,				
			· · · · · · · · · · · · · · · · · · ·			
					·	
		_				
		<u> </u>			<u> </u>	
					<del></del>	
					<del></del>	
		_	<del></del>			
	<del></del>					
	1					

### Information Regarding Transfers To and Transactions and Relationships With Noncharitable Exempt Organizations Part XVII

1 Did the organization directly or indirectly engage in any of the following with any other organization described in section					other organization described in section		Yes	No
	501(c	) of the Code (other than	section 501(c)(	3) organizations) or in section 527	relating to political organizations?			
а	Trans	fers from the reporting fo	oundation to a no	oncharitable exempt organization of				
		, •		• •		1a(1)	х	
						1a(2)		X
		transactions		• • • • • • • • • • • • • • • • • • • •		19,27		
b						4 1.74		v
								<u>X</u>
(2) Purchases of assets from a noncharitable exempt organization								<u> </u>
								<u>X</u>
								<u>X</u>
	(5) Lo	oans or loan guarantees	. <b></b> .			1b(5)		_X_
	(6) Pe	erformance of services o	r membership or	fundraising solicitations		1b(6)		_X_
С	Sharır	ng of facilities, equipmen	t, mailing lists, ot	her assets, or paid employees		1 c		_X
d	If the	answer to any of the ab	ove is "Yes," cor	nplete the following schedule Co	olumn (b) should always show the fair market v	alue o	f the g	joods,
	other	assets, or services giver	by the reportin	g foundation If the foundation r	eceived less than fair market value in any tran	saction	n or s	harıng
	arrang	gement, show in column (	d) the value of th	ne goods, other assets, or services	received			
			•	-				
(a) L	ine no	(b) Amount involved	(c) Name of r	ioncharitable exempt organization	(d) Description of transfers, transactions, and share	ng arra	ngemer	nts
1 2	(1)	417,000.	SEE ATTAC	HMENT 2	SEE ATTACHMENT 2			
	· ( ± /	417,000.	BBB ATTAC	IIIIIII Z	BBB 711 17 (GIRIGAT) 2			
								<del></del>
-								
							_	
2 a	Is the	foundation directly or in	directly affiliated	with, or related to, one or more ta	ix-exempt organizations described in			
	sectio	n 501(c) of the Code (of	her than section:	501(c)(3)) or in section 527?		Ye	s X	No
b	If "Yes	s," complete the following	schedule					
-		(a) Name of organization	1	(b) Type of organization	(c) Description of relations	hip		
			"					
				·				
	Under	nenalties of periury I decl	are that I have ex	amined this return, including accomp	anying schedules and statements, and to the best of	f my kr	nowled	ge and
	belief,	it is true, correct, and comp	lete Declaration o	f preparer (other than taxpayer or fiduc	ary) is based on all information of which preparer has any	/ knówle	edge	
ا .	<b>—</b>		-//	<del></del>				
Sign Here	▼ Si	gnature of officer or trustee						
řΙ								
E	² ≻	Preparer's N	m 1	11 00				
S	Paid Preparer's Use Only	signature	nne M.	Valper				
	Prep Use	Firm's name (or yours if	JMW &	ASSOCIATES, I				
	₹ ⊃	self-employed), address,		ROADMOOR ST.,				
		and ZIP code	MISSIO					
		L	1110010	-14				

### Schedule B

(Form 990, 990-EZ, or 990-PF)

Department of the Treasury Internal Revenue Service Name of organization

### **Schedule of Contributors**

Supplementary Information for line 1 of Form 990, 990-EZ, and 990-PF (see instructions)

OMB No 1545-0047

2006

Name of organization Employer identification number						
EWING MARION KAUFFMAN						
	43-6064859					
Organization type (check one)						
Filers of:	Section:					
Form 990 or 990-EZ	501(c)( ) (enter number) organization					
4947(a)(1) nonexempt charitable trust <b>not</b> treated as a private foundation						
	527 political organization					
Form 990-PF	X 501(c)(3) exempt private foundation					
	4947(a)(1) nonexempt charitable trust treated as a private fou	ndation				
	501(c)(3) taxable private foundation					
	vered by the <b>General Rule</b> or a <b>Special Rule</b> . ( <b>Note:</b> Only a section 501 both the General Rule and a Special Rule - see instructions)	(c)(7), (8), or (10)				
General Rule -						
	Form 990, 990-EZ, or 990-PF that received, during the year, \$5,000 contributor (Complete Parts I and II)	or more (in money or				
Special Rules -						
For a section 501(c)(3) organization filing Form 990, or Form 990-EZ, that met the 33 1/3% support test of the regulations under sections 509(a)(1)/170(b)(1)(A)(vi), and received from any one contributor, during the year, a contribution of the greater of \$5,000 or 2% of the amount on line 1 of these forms (Complete Parts I and II)						
For a section 501(c)(7), (8), or (10) organization filing Form 990, or Form 990-EZ, that received from any one contributor, during the year, aggregate contributions or bequests of more than \$1,000 for use exclusively for religious, charitable, scientific, literary, or educational purposes, or the prevention of cruelty to children or animals (Complete Parts I, II, and III)						
For a section 501(c)(7), (8), or (10) organization filing Form 990, or Form 990-EZ, that received from any one contributor, during the year, some contributions for use exclusively for religious, charitable, etc., purposes, but these contributions did not aggregate to more than \$1,000 (If this box is checked, enter here the total contributions that were received during the year for an exclusively religious, charitable, etc., purpose Do not complete any of the Parts unless the General Rule applies to this organization because it received nonexclusively religious, charitable, etc., contributions of \$5,000 or more during the year.)						
Caution: Organizations that are not covered by the General Rule and/or the Special Rules do not file Schedule B (Form 990, 990-EZ, or 990-PF), but they must check the box in the heading of their Form 990, Form 990-EZ, or on line 2 of their Form 990-PF, to certify that they do not meet the filing requirements of Schedule B (Form 990, 990-EZ, or 990-PF)						

For Paperwork Reduction Act Notice, see the Instructions for Form 990, Form 990-EZ, and Form 990-PF.

Schedule B (Form 990, 990-EZ, or 990-PF) (2006)

of Part I

Name of organization EWING MARION KAUFFMAN FOUNDATION

Employer identification number

Page

43-6064859

of

Part I	Contributors	(See	Specific Instructions.)
--------	--------------	------	-------------------------

(a)	(b)	(c)	(d)
No.	Name, address, and ZiP + 4	Aggregate contributions	Type of contribution
1_	BESSEMER TRUST COMPANY, N.A.  100 WOODBRIDGE CENTER DRIVE  WOODBRIDGE, NJ 07095	15,000.	Person X Payroll Noncash (Complete Part II if there is a noncash contribution)
(a)	(b)	(c)	(d)
No.	Name, address, and ZIP + 4	Aggregate contributions	Type of contribution
			Person Payroll Noncash (Complete Part II if there is a noncash contribution )
(a)	(b)	(c)	(d)
No.	Name, address, and ZIP + 4	Aggregate contributions	Type of contribution
			Person Payroll Noncash (Complete Part II if there is a noncash contribution)
(a)	(b)	(c)	(d)
No.	Name, address, and ZIP + 4	Aggregate contributions	Type of contribution
			Person Payroll Noncash (Complete Part II if there is a noncash contribution)
(a)	(b)	(c)	(d)
No.	Name, address, and ZIP + 4	Aggregate contributions	Type of contribution
			Person Payroll Noncash (Complete Part II if there is a noncash contribution )
(a)	(b)	(c)	(d)
No.	Name, address, and ZIP + 4	Aggregate contributions	Type of contribution
			Person Payroll Noncash (Complete Part II if there is a noncash contribution )

#### Ewing Marion Kauffman Foundation ATTACHMENT TO FORM 990-PF, RETURN OF PRIVATE FOUNDATION For the Fiscal Year Ended June 30, 2007

The Ewing Marion Kauffman Foundation has unsucessfully attempted to file an electronic copy of the tax return for the fiscal year ended June 30, 2007 The Foundation has changed its tax year from a fiscal year-end to a calendar year-end for the year ending December 31, 2007 (Short period return to be filed from July 1, 2007 to December 31, 2007) The IRS' system has already been updated to reflect this change in accounting period causing a rejection of the July 1, 2006 to June 30, 2007 fiscal year return

On May 19, 2008, upon speaking with Mr. Edwards (IRS agent #1757269), a foundation representative and the tax preparer were told that a paper copy of the return must be filed. Attached for additional support is the rejection notice from the tax service provider's software company showing the tax year mismatch rejection

> Ewing Marion Kauffman Foundation - signature of officer

VP/Treasurer \_\_\_\_\_5/28/08





From:

Tina Irmayani@thomsonreuters com

Sent:

Monday, May 19, 2008 11.58 AM

To:

awalker@jmwkc com, kdahl@jmwkc com

Subject:

RE 990 issue

Attachments: tr\_logo\_thelink.jpg

Anne and Kelly, your return has been rejected again. The reject said that your tax period ending date did not match with IRS database. So you need to contact IRS to find out what is the tax period end date in the IRS database. The 990 e-help desk phone number is 1-866-255-0654.

After that, either you need to fix the date to match IRS database or IRS needs to fix its date. Regardless who will fix the date is, we need to re-submit this return. If somehow, you need to fix the date to match IRS date, then do not forget to do a full recompute and create a new XML after the change.

If you want to re-submit this return yourself, the fix for this issue will be available for client on 05/23 Otherwise, you need to inform me when your file is ready to re-submit

Hope this helps Thanks

Error Message	If "Final Return" checkbox is not checked, then in the Return Header, the tax period end date must match data in the e-file database.
XPath to Error	/efile:Return/efile:ReturnHeader/efile:TaxPeriodEndDate
Error Category	Database Validation Error
Rule Number	F990-901
Severity	Reject
Data Value	2007-06-30

Tina Irmayani

Sr. Business System Analyst



THOMSON REUTERS

Phone: 972/250-7207

tina.irmayani@thomsonreuters.com

thomsonreuters.com

Kind of F		INS AND LO		ription		P 00 0	Date	Date sold
Gross sale price less	Depreciation allowed/	Cost or other	FMV as of	Adj basis as of	Excess of FMV over	Ī	Gain or	
expenses of sale	allowable	basis	12/31/69	12/31/69	adı basıs	+	(loss)	
		CASH ACCOUNT	1				VAR	VAR
22124521.		22000021.					124,500.	
		STRONG CAPIT	TAL MANAGEM	ENT			VAR	VAR
67617737.		56642551.					10975186.	
		ROCKEFELLER	& CO.				VAR	VAR
,131,627.		1,071,573.					60,054.	
		CAPITAL GUAF	RDIAN				VAR	VAR
306325369.		250964073.					55361296.	
		BROOKHAVEN					VAR	VAR
52,090.							52,090.	
		HARRIS ASSOC	CIATES				VAR	VAR
92142546.		78055391.					14087155.	
		SOUTHEASTER	I ASSET MAN	AGEMENT			VAR	VAR
97135092.		73232166.					23902926.	
		BLEICHROEDER	R AD LLC				VAR	VAR
121397243.		84487153.					36910090.	:
		PIMCO					VAR	VAR
787663491.		788422383.					-758,892.	
		FRIESS					VAR	VAR
134071609.		126489991.					7,581,618.	
		AMERICAN CEN	ITURY				VAR	VAR
158646336.		143452426.					15193910.	

Kınd of F	Property		Des	cription		OT D	acquired	Date sold
Gross sale price less expenses of sale	Depreciation allowed/ allowable	Cost or other basis	FMV as of 12/31/69	Adj basis as of 12/31/69	Excess of FMV over adj basis		Gain or (loss)	
expenses or care	anowasje	NUSIS .	12/01/05					
		NICHOLAS-APE	PLEGATE				VAR	VAR
46767670.		223936387.					22831283.	
		LORD ABBETT					VAR	VAR
15805920.		12293495.					3,512,425.	
		DONALD SMITH	I				VAR	VAR
19419631.		13986124.					5,433,507.	
		SSGA MSCI AC	CWI				VAR	VAR
03028013.		85366404.					17661609.	
		OFI INSTITUT	TIONAL ASSI	ET MANAGEMEN	IT	,	VAR	VAR
32244813.		135506157.					-3261344.	
		WELLS CAPITA	AL MANAGEMI	ENT			VAR	VAR
14920254.							14920254.	
		SSGA MSCI IN	IDEX FUND				VAR	VAR
20951000.		19866735.					1,084,265.	
		RREEF REIT F	REAL ESTATI	Ε			VAR	VAR
32671254.		32108460.					562,794.	
		STATE STREET	GLOBAL A	DVISORS			VAR	VAR
21581655.		107291197.					14290458.	
		BRIDGEWAY					VAR	VAR
,828,427.		4,293,394.					-464,967.	
		ALETHIA RESE	EARCH & MAI	NAGEMENT			VAR	VAR
,997,487.		2,944,436.					53,051.	
								:

Kınd of F		INS AND LO		ription		P or D	Date acquired	Date sold
Gross sale price less expenses of sale	Depreciation allowed/ allowable	Cost or other basis	FMV as of 12/31/69	Adj basis as of 12/31/69	Excess of FMV over adj basis		Gain or (loss)	
		JP MORGAN				   v	AR	VAR
,865,256.		9,971,192.				-	-105,936.	
		ABINGWORTH 1	AII			V	AR	VAR
32,934.							32,934.	
		ABINGWORTH 1	IIIB			V	AR	VAR
2,200.							2,200.	
		ABS CAPITAL	PARTNERS I	II, LP		V	AR	VAR
		99,971.					-99,971.	
		ACACIA VENTU	JRE PARTNER	S II, LP		V		VAR
247,625.							247,625.	
		ACACIA VENTU	JRE PARTNER	S, LP		V		VAR
,982,078.						2,	982,078.	
		ACCEL VII LE	·		:	V		VAR
		59,838.					-59,838.	
		ACCEL VIII I	<b>.</b> P				AR	VAR
,000,685.							000,685.	
006 000		ACCENT EQUIT	Y 2003				AR	VAR
,206,332.		A DIVENIE CLODA		DOUTMY II I	,		206,332.	113.0
1,196.		ADVENT GLOBA	AL PRIVATE	FOLLY II P	P	VZ	1,196.	VAR
1,190.		ADVENT GLOBA	ι. ΡΡΤΝΆΦΕ	FOUTTY TIT	T.D	V		VAR
25,685.		ADVENT GEODA	T INIVALL	ngoill III	<b>D</b> L	"	25,685.	VALC
,							,	
						!		

Kınd of F		INS AND LO		ription		01 00 01	Date acquired	Date sold
Gross sale price less	Depreciation allowed/	Cost or other	FMV as of	Adj. basis as of	Excess of FMV over	٦	Gain or	
expenses of sale	allowable	basis	12/31/69	12/31/69	adı basıs	+	(loss)	
		ADVENT GLOBA	AL PRIVATE	EQUITY IV-A	LP		VAR	VAR
460,092.							460,092.	
		ADVENT PRIVA	ATE EQUITY	FUND - CENT	RAL EUR		VAR	VAR
8,827.							8,827.	
0,027.								
		APOLLO INVES	STMENT FUND	III, LP			VAR	VAR
		1,300,517.					-1300517.	
		APOLLO INVES	STMENT FUND	IV, LP			VAR	VAR
,117,564.							1,117,564.	
		ARCH VENTURE	E FUND TT.	T.P			VAR	VAR
		THEIR VENTORS	1 1000 11,	2.				
261,849.							261,849.	
		ARCH VENTURE	E FUND III,	LP			VAR	VAR
,062,714.							1,062,714.	
		ARCH VENTURE	E FUND IV,	LP			VAR	VAR
		554,055.					-554,055.	
							·	
		ARCH VENTURE	E FUND VI,	LР			VAR	VAR
112,576.							112,576.	
		BATTERY VENT	TURES V, LP				VAR	VAR
828,122.							828,122.	
		BATTERY VENT	TURES VI I	.D			VAR	VAR
		BATTENT VENT	TORES VI, E	_				
157,412.							157,412.	
		BENCHMARK CA	APITAL PART	NERS IV, LP			VAR	VAR
328,169.							328,169.	

Kind of F		INS AND LO		ription	III V L O I I	P	Date	Date sold
Gross sale	Depreciation	Cost or	FMV	Adj basis	Excess of	Ď.	acquired Gain	
price less expenses of sale	allowed/ allowable	other basis	as of 12/31/69	as of 12/31/69	FMV over adı basıs		or (loss)	
		BENCHMARK EU			•		VAR	VAR
135,237.							135,237.	
		CAHILL WARNO	OCK STRATEG	IC PARTNERS	FUND,		VAR	VAR
,492,051.							1,492,051.	
		CASTLE HARLA	N PARTNERS	III, LP			VAR	VAR
601,319.							601,319.	
		CASTLE HARLA	N PARTNERS	IV, LP			VAR	VAR
651,977.							651 <b>,</b> 977.	
		CATALYST VEN	TURES, LIM	ITED PARTNE	RSHIP		VAR	VAR
61,957.							61,957.	
		CFB VENTURE	FUND II, L	P			VAR	VAR
93,621.							93,621.	
		CHARLES RIVE	ER PARTNERS	HIP IX			VAR	VAR
3,543.							3,543.	
		CHARLES RIVE	R PARTNERS	HIP X			VAR	VAR
697,512.							697,512.	
		CHARLES RIVE	ER XI				VAR	VAR
176,222.							176,222.	
		CAPITAL INTE	RNATIONAL	PRIVATE EQU	ITY FUN		VAR	VAR
,463,588.							1,463,588.	
		DAVIDSON KEM	IPNER INSTI	TUTIONAL PA	RTNERS		VAR	VAR
,548,077.							1,548,077.	

Kind of F		INS AND LC		ription	<u></u>	P 01	Date acquired	Date sold
Gross sale	Depreciation	Cost or	FMV	Adj basis	Excess of	٣	Gain	
price less expenses of sale	allowed/ allowable	other basis	as of 12/31/69	as of 12/31/69	FMV over adj basis	Ц	or (loss)	
		EUROPEAN SEG			ND III,		VAR	VAR
353,981.							353,981.	
		FIR TREE IN	STITUTIONAL	VALUE FUND	, LP		VAR	VAR
,754,244.							3,754,244.	
		FOUNDATION (	CAPITAL IV,	LP			VAR	VAR
110,805.							110,805.	
		FRANCE PRIVE	ATE EQUITY	III (BUTLER	CAPITA		VAR	VAR
4,152.							4,152.	
·		GEORGE K. BA	AUM CAPITAL	PARTNERS,	LP		VAR	VAR
,284,449.							3,284,449.	
, , , , , , , , ,		GREAT POINT	DEVELOPERS				VAR	VAR
180,839.							180,839.	
200,000		HARBERT PRIV	ATE EQUITY	FUND II, L	LC		VAR	VAR
,965,521.							1,965,521.	
		INSITUTIONAL	VENTURE P	ARTNERS VII	I		VAR	VAR
		272,344.					-272,344.	
		INTERSOUTH I	PARTNERS II	I			VAR	VAR
864,529.							864,529.	
		INTERSOUTH I	PARTNERS V				VAR	VAR
		80,688.					-80,688.	
		INTERSOUTH I	PARTNERS VI				VAR	VAR
19,300.							19,300.	

Kind of F		INTO AND LO		cription	IIVLOI	P or	Date Date	Date sold
Gross sale	Depreciation	Cost or FMV Adj basis Excess of					acquired Gain	
price less expenses of sale	allowed/ allowable	other basis	as of 12/31/69	as of 12/31/69	FMV over adj basis		or (loss)	
		J.H. WHITNEY	/ III, LP				VAR	VAR
		748,594.					-748,594.	
		J.H. WHITNEY	V IV, LP			.	VAR	VAR
		612,794.					-612,794.	
		J.W. CHILDS	EQUITY PAR	TNERS III,	LP	,	VAR	VAR
		126,927.					-126,927.	
		K.A. ENERGY	FUND II PR	RIVATE INVES	Т	,	VAR	VAR
739,918.							739,918.	
		K.A. ENERGY	FUND III P	RIVATE INVE	ST	,	VAR	VAR
,080,340.							3,080,340.	
		K-CAPITAL				,	VAR	VAR
059,142.							1,059,142.	
		KCEP VENTURE	ES II, LP			,	VAR	VAR
1,138,451.							1,138,451.	
		LINDEN CAPIT	AL PARTNER	S LP - NEW		,	VAR	VAR
905.						:	905.	
		LODH PRIVATE	E EQUITY-EU	RO CHOICE I	I LP	,	VAR	VAR
122,088.							122,088.	
		MADRONA VENT	TURE FUND I	II		'	VAR	VAR
355,305.							355,305.	
		MATLINPATTER	RSON GLOBAL	OPPORTUNIT	IES	,	VAR	VAR
37,175.							37,175.	
						:		

Kınd of P	·	INS AND LO		ription		0.00	Date acquired	Date sold
Gross sale price less	Depreciation allowed/	Cost or other	FMV as of	Adj basis as of	Excess of FMV over		Gain or	
expenses of sale	ajlowable	basis	12/31/69	12/31/69	adı basış	H	(loss)	
		MATRIX PART	NERS VII				VAR	VAR
496,186.							496,186.	
		MAYFIELD X					VAR	VAR
		42,698.					-42,698.	
		MAYFIELD X	ANNEX				VAR	VAR
		12,981.					-12,981.	
		MAYFIELD XI					VAR	VAR
367,945.							367,945.	
		MEADOWBROOK	REAL ESTAT	E FUND, LLC			VAR	VAR
972,924.							972,924.	
		MERITECH CA	PITAL PARTN	ERS			VAR	VAR
		196,839.					-196,839.	
		MERITECH CA	PITAL PARTN	ERS II, LP			VAR	VAR
601,228.							601,228.	
		MORGENTHALE	R VENTURE P	ARTNERS V			VAR	VAR
71,371.							71,371.	
		MORGENTHALE	R VENTURE E	ARTNERS VI			VAR	VAR
		2,466.					-2,466.	
		MORGENTHALE	R VENTURE E	ARTNERS VII			VAR	VAR
30,279.							30,279.	
		MPM BIOVENT	URES III QE	P, LP			VAR	VAR
586,747.							586,747.	

Kınd of P	roperty		Desc	ription		or Date D acquired	Date sold
Gross sale price less expenses of sale	Depreciation allowed/ allowable	Cost or other basis	FMV as of 12/31/69	Adj basis as of 12/31/69	Excess of FMV over adj basis	Gain or (loss)	
		NEW ENTERPRI	ISE ASSOCIA	TES IX		VAR	VAR
294,264.						294,264.	
		NEW ENTERPRI	ISE ASSOCIA	TES VI		VAR	VAR
83,321.						83,321.	
		NEW ENTERPRI	ISE ASSOCIA	TES VII		VAR	VAR
		402,540.				-402,540.	
		NEW ENTERPRI	ISE ASSOCIA	TES VIII		VAR	VAR
588,319.						588,319.	
		NEW ENTERPRI	ISE ASSOCIA	TES X		VAR	VAR
245,455.						245,455.	
		NEW ENTERPRI	ISE ASSOCIA	TES XI		VAR	VAR
329,357.						329,357.	
		OAK INVESTME	ENT PARTNER	S IX, LP		VAR	VAR
875,438.						875,438.	
		OAK INVESTME	ENT PARTNER	S VII, LP		VAR	VAR
76,619.						76,619.	
		OAK INVESTME	ENT PARTNER	S VIII, LP		VAR	VAR
429,426.						429,426.	:
		OAK INVESTME	ENT PARTNER	S X, LP		VAR	VAR
670,185.						670,185.	
		OCM / GFI PO	OWER OPPORT	UNITIES FUN	D II	VAR	VAR
412,297.						1,412,297.	

334,295.  OCM OPPORTUNITIES FUND III, LP  249,482.  OCM OPPORTUNITIES FUND IV, LP  450,312.  OCM OPPORTUNITIES FUND, LP  5,582.  OLYMPIC VENTURE PARTNERS IV, LP  15,619.  ONSET ENTERPRISE ASSOCIATES II, LP  482,067.  PACVEN WALDEN VENTURES IV, LP  15,678.  PAUL CAPITAL ROYALTY FUND II  29,632.  OCM OPPORTUNITIES FUND II, LP  482,067.  VAR  VAR  VAR  VAR  VAR  VAR  VAR  VA	Date sold
Supersess of sale   allowable   basis   12/31/69   12/31/69   3dj basis   (loss)   (loss)	<u> </u>
334,295.  OCM OPPORTUNITIES FUND III, LP  249,482.  OCM OPPORTUNITIES FUND IV, LP  450,312.  OCM OPPORTUNITIES FUND, LP  5,582.  OLYMPIC VENTURE PARTNERS IV, LP  15,619.  ONSET ENTERPRISE ASSOCIATES II, LP  7,313.  ONSET ENTERPRISE ASSOCIATES III, LP  482,067.  PACVEN WALDEN VENTURES IV, LP  15,678.  PAUL CAPITAL ROYALTY FUND II  29,632.  POLARIS VENTURE PARTNERS II, LP  73,744.  -334,295.  VAR  VAR  VAR  VAR  VAR  VAR  VAR  VA	
334,295.  OCM OPPORTUNITIES FUND III, LP  249,482.  OCM OPPORTUNITIES FUND IV, LP  450,312.  OCM OPPORTUNITIES FUND, LP  5,582.  OLYMPIC VENTURE PARTNERS IV, LP  15,619.  ONSET ENTERPRISE ASSOCIATES II, LP  7,313.  ONSET ENTERPRISE ASSOCIATES III, LP  482,067.  PACVEN WALDEN VENTURES IV, LP  15,678.  PAUL CAPITAL ROYALTY FUND II  29,632.  POLARIS VENTURE PARTNERS II, LP  73,744.  -334,295.  VAR  249,482.  VAR  VAR  VAR  VAR  VAR  VAR  VAR  VA	ra D
OCM OPPORTUNITIES FUND III, LP  249,482.  OCM OPPORTUNITIES FUND IV, LP  450,312.  OCM OPPORTUNITIES FUND, LP  5,582.  OLYMPIC VENTURE PARTNERS IV, LP  15,619.  ONSET ENTERPRISE ASSOCIATES II, LP  7,313.  ONSET ENTERPRISE ASSOCIATES III, LP  482,067.  PACVEN WALDEN VENTURES IV, LP  15,678.  PAUL CAPITAL ROYALTY FUND II  29,632.  VAR  VAR  VAR  VAR  VAR  VAR  VAR  VA	/AR
249,482.  OCM OPPORTUNITIES FUND IV, LP  VAR  450,312.  OCM OPPORTUNITIES FUND, LP  5,582.  OLYMPIC VENTURE PARTNERS IV, LP  15,619.  ONSET ENTERPRISE ASSOCIATES II, LP  7,313.  ONSET ENTERPRISE ASSOCIATES III, LP  482,067.  PACVEN WALDEN VENTURES IV, LP  15,678.  PAUL CAPITAL ROYALTY FUND II  29,632.  POLARIS VENTURE PARTNERS II, LP  73,744.	
OCM OPPORTUNITIES FUND IV, LP  450,312.  OCM OPPORTUNITIES FUND, LP  5,582.  OLYMPIC VENTURE PARTNERS IV, LP  15,619.  ONSET ENTERPRISE ASSOCIATES II, LP  7,313.  ONSET ENTERPRISE ASSOCIATES III, LP  482,067.  PACVEN WALDEN VENTURES IV, LP  15,678.  PAUL CAPITAL ROYALTY FUND II  29,632.  VAR  VAR  VAR  VAR  VAR  VAR  VAR  VA	/AR
450,312.  OCM OPPORTUNITIES FUND, LP  5,582.  OLYMPIC VENTURE PARTNERS IV, LP  15,619.  ONSET ENTERPRISE ASSOCIATES II, LP  7,313.  ONSET ENTERPRISE ASSOCIATES III, LP  482,067.  PACVEN WALDEN VENTURES IV, LP  15,678.  PAUL CAPITAL ROYALTY FUND II  29,632.  POLARIS VENTURE PARTNERS II, LP  73,744.	
OCM OPPORTUNITIES FUND, LP  5,582.  OLYMPIC VENTURE PARTNERS IV, LP  15,619.  ONSET ENTERPRISE ASSOCIATES II, LP  7,313.  ONSET ENTERPRISE ASSOCIATES III, LP  482,067.  PACVEN WALDEN VENTURES IV, LP  15,678.  PAUL CAPITAL ROYALTY FUND II  29,632.  POLARIS VENTURE PARTNERS II, LP  73,744.	/AR
5,582.  OLYMPIC VENTURE PARTNERS IV, LP  15,619.  ONSET ENTERPRISE ASSOCIATES II, LP  7,313.  ONSET ENTERPRISE ASSOCIATES III, LP  482,067.  PACVEN WALDEN VENTURES IV, LP  15,678.  PAUL CAPITAL ROYALTY FUND II  29,632.  POLARIS VENTURE PARTNERS II, LP  73,744.	
OLYMPIC VENTURE PARTNERS IV, LP  15,619.  ONSET ENTERPRISE ASSOCIATES II, LP  7,313.  ONSET ENTERPRISE ASSOCIATES III, LP  482,067.  PACVEN WALDEN VENTURES IV, LP  15,678.  PAUL CAPITAL ROYALTY FUND II  29,632.  POLARIS VENTURE PARTNERS II, LP  73,744.  VAR  VAR  VAR  VAR  VAR  VAR  VAR  VA	/AR
15,619.  ONSET ENTERPRISE ASSOCIATES II, LP  7,313.  ONSET ENTERPRISE ASSOCIATES III, LP  482,067.  PACVEN WALDEN VENTURES IV, LP  15,678.  PAUL CAPITAL ROYALTY FUND II  29,632.  POLARIS VENTURE PARTNERS II, LP  73,744.	
ONSET ENTERPRISE ASSOCIATES II, LP  7,313.  ONSET ENTERPRISE ASSOCIATES III, LP  482,067.  PACVEN WALDEN VENTURES IV, LP  15,678.  PAUL CAPITAL ROYALTY FUND II  29,632.  POLARIS VENTURE PARTNERS II, LP  73,744.  VAR  VAR  VAR  VAR  VAR  VAR  VAR  VA	⁄AR
7,313.  ONSET ENTERPRISE ASSOCIATES III, LP  482,067.  PACVEN WALDEN VENTURES IV, LP  15,678.  PAUL CAPITAL ROYALTY FUND II  29,632.  POLARIS VENTURE PARTNERS II, LP  73,744.  7,313.  VAR  -482,067.  VAR  -15,678.  VAR  VAR  VAR  VAR  73,744.	
ONSET ENTERPRISE ASSOCIATES III, LP  482,067.  PACVEN WALDEN VENTURES IV, LP  15,678.  PAUL CAPITAL ROYALTY FUND II  29,632.  POLARIS VENTURE PARTNERS II, LP  73,744.  VAR  VAR  VAR  VAR  VAR  VAR  VAR  VA	/AR
482,067.  PACVEN WALDEN VENTURES IV, LP  15,678.  PAUL CAPITAL ROYALTY FUND II  29,632.  POLARIS VENTURE PARTNERS II, LP  73,744.  -482,067.  VAR  -15,678.  29,678.  VAR  -73,744.	
PACVEN WALDEN VENTURES IV, LP  15,678.  PAUL CAPITAL ROYALTY FUND II  29,632.  POLARIS VENTURE PARTNERS II, LP  73,744.  VAR  VAR  -15,678.  VAR  VAR  -73,744.	'AR
15,67815,678. PAUL CAPITAL ROYALTY FUND II VAR V. 29,632. POLARIS VENTURE PARTNERS II, LP VAR 73,74473,744.	
PAUL CAPITAL ROYALTY FUND II  29,632.  POLARIS VENTURE PARTNERS II, LP  73,744.  VAR  VAR  73,744.	'AR
29,632.  POLARIS VENTURE PARTNERS II, LP  73,744.  29,632.  VAR  -73,744.	
POLARIS VENTURE PARTNERS II, LP VAR 73,744.	'AR
73,744.	
	'AR
POLARIS VENTURE PARTNERS III, LP VAR V.	
	AR
850,501.	

Kınd of F		INS AND LO		ription		or D	Date	Date sold
Gross sale price less	Depreciation allowed/	Cost or other	FMV as of	Adj basis as of	Excess of FMV over		Gain or	
expenses of sale	allowable	basis	12/31/69	12/31/69	adı basıs		(loss)	
		POLARIS VEN	TURE PARTNE	RS IV, LP			VAR	VAR
		19,429.					-19,429.	
		QUANTUM ENE	RGY PARTNER	S III, LP			VAR	VAR
		695.					-695.	
		REDPOINT VE	NTURES II,	LP			VAR	VAR
92,256.							92,256.	
		RIVERSIDE F	UND III				VAR	VAR
		1,690.					-1,690.	
		RUSSIA PART	NERS II, LP				VAR	VAR
147,485.							147,485.	
		SIERRA VENT	URES VII, L	P			VAR	VAR
291,163.							291,163.	
		SPECTRUM EQ	UITY INVEST	ORS II, LP			VAR	VAR
,254,588.							1,254,588.	
		SPECTRUM EQ	UITY INVEST	ORS III, LP			VAR	VAR
		236,237.					-236,237.	
		SPECTRUM EQ	UITY INVEST	ORS IV, LP			VAR	VAR
31,518.							31,518.	
		SPECTRUM EQ	UITY INVEST	ORS, LP			VAR	VAR
,128,390.							2,128,390.	
		TRITECH PAR	TNERS, LP				VAR	VAR
69,747.							69,747.	

Kind of Property						or Date	Date sold
Gross sale price less	Depreciation allowed/	Cost or other	FMV as of	Adj basis as of	Excess of FMV over	Gain or	
expenses of sale	allowable	basis	12/31/69	12/31/69	adj basis	(loss)	
		US VENTURE I	PARTNERS IX	LP		VAR	VAR
7 417				•		7 417	
7,417.						7,417	•
		US VENTURE I	PARTNERS V,	LP		VAR	VAR
496,970.						496,970	
		US VENTURE E	PARTNERS VI	, LP		VAR	VAR
174,960.						174,960	
		US VENTURE I	PARTNERS VI	I, LP		VAR	VAR
46,649.						46,649	
		US VENTURE E	PARTNERS VI	II, LP		VAR	VAR
46,965.						46,965	.
		USPF FEEDER	II				VAR
		141.				-141	
		VENROCK ASSO	CIATES II	LP		VAR	VAR
		302,585.				-302,585	.
		VENROCK ASSO	CIATES III	LP		VAR	VAR
489,313.						489,313	
		WESTON PRESI	DIO CAPITA	L III, LP		VAR	VAR
247,171.						247,171	.
		WESTON PRESI	DIO CAPITA	L IV, LP		VAR	VAR
		84,981.				-84,981	.
		WINGATE PART	NERS III,	LP		VAR	VAR
414,499.						414,499	
					;		

	roporty		Dono	ription		or	Date	Date sold
Kind of P						D	acquired	
Gross sale price less	Depreciation allowed/	Cost or other	FMV as of	Adj basis as of	Excess of FMV over		Gain or	
expenses of sale	allowable	basis	12/31/69	12/31/69	adı basıs		(loss)	
		WTC-CTF INT	ERNATIONAL	SMALL CAP O	PPORTUN	1	/AR	VAR
,157,585.						] ]	l,157,585.	
		SSGA - AUST	RALIA MSCI	INDEX COMMO	N TRUST	∥ \	/AR	VAR
001 514							281,514.	
281,514.							201, 514.	
		SSGA - MALA	YSIA MSCT E	MERGING MAR	KETS IN	Ι,	/AR	VAR
			10171 11001 1	1101.011.0				
34,629.							34,629.	
•								
		SSGA - INDO	NESIA MSCI	EMERGING MA	RKETS	·   \	/AR	VAR
						.		
24,879.							24,879.	
						١٠ _		
		SSGA - HONG	KONG MSCI	INDEX COMMO	N TRUST	`	/AR	VAR
F1 000							51,883.	
51,883.							31,003.	
		SSGA - SING	APORE MSCT	TNDEX COMMO	N TRUST	١,	/AR	VAR
		BEGA BING	ALOND HOOL	INDER COLLIC				
40,125.							40,125.	
• •								
		SSGA - PAKI	STAN MSCI E	MERGING MAR	KETS	\	<i>J</i> AR	VAR
6,453.							6,453.	
						Ι.		1170
		SSGA - JAPA	N-MSCI INDE	Х		`	<i>J</i> AR	VAR
707,653.							707,653.	
101,655.							707,033.	
		SSGA - MSCI	EMERGING M	ARKETS FREE	INDEX	ΙΙ,	<b>JA</b> R	VAR
780,807.							780,807.	
		SSGA - MSCI	WORLD INDE	X		\	<b>VAR</b>	VAR
						Ш,	750 050	
,750,056.						'	6,750,056.	
		  SSGA - TAIW	AN MOCT THE	PCTNC MAPKE	ጥር	Ц,	VAR	VAR
		SSGA - TAIW	AN MSCI EME	RGING PARKE	113		VAIC	VAII
37,966.							37,966.	
J., J. J. J.						Ш	•	
								Ī

JSA 6E1730 1 000

Kınd of Property		INS AND LOSSES FOR TAX ON INVESTI					Date	Date sold
		Description				or D	acquired	
Gross sale price less	Depreciation allowed/	Cost or other	FMV as of	Adj basis as of	Excess of FMV over		Gain or	
expenses of sale	allowable	basis	12/31/69	12/31/69	adj basis	$\vdash$	(loss)	<u> </u>
		SSGA - PHILI	LIPPINES MS	CI EMERGING	MARKET		VAR	VAR
12,385.							12,385.	
		SSGA - CHINA	A MSCI EMER	GING MARKET:	S INDEX		VAR	VAR
140,828.							140,828.	
0.050		SSGA - NEW Z	EALAND MSC	I INDEX			VAR 9,858.	VAR
9,858.							9,838.	
		SSGA - INDIA	MSCI EMER	GING MARKET:	S		VAR	VAR
154,341.							154,341.	
30,392.		SSGA - THAII	AND MSCI E	MERGING MARI	KETS		VAR 30,392.	VAR
30,392.		SSGA - KOREA	MSCI EMER	GING MARKET:	5		30,392. VAR	VAR
398,514.							398,514.	
TOTAL GAIN(L	oss)						299073607.	
						$\ $		

### FORM 990PF, PART I - DIVIDENDS AND INTEREST FROM SECURITIES

	=======================================	==========
TOTAL	34,397,697.	47,518,345.
DIVIDENDS DIVIDENDS AND INTEREST FROM PARTNERSHIPS	34,397,697. NONE	34,397,697. 13,120,648.
DESCRIPTION	PER BOOKS	INCOME
	AND EXPENSES	NET INVESTMENT
	REVENUE	

# FORM 990PF, PART I - OTHER INCOME

	REVENUE AND EXPENSES	NET INVESTMENT	ADJUSTED NET
DESCRIPTION	PER BOOKS	INCOME	INCOME
CHICAGO PUBLIC SCHOOL #299 REGION SIX	11,017.		11 017
KANSAS ASSOCIATION OF CHILD CARE	989,575.		11,017.
UNIVERSITY OF CALIFORNIA-REGENTS	376,947.		989,575.
LYNCHBURG COLLEGE, CTR FOR COMM. DEV.	12,006.		376,947.
ASSOCIATION OF SMALL BUS. DEV. CENTERS	137,583.		12,006.
UNIVERSITY OF TEXAS AT DALLAS	499.		137,583. 499.
GEORGE MASON UNIVERSITY	2,418.		2,418.
UNIVERSITY OF ND, COLLEGE OF BUSINESS	139.		139.
KCK UNIFIED SCHOOL DISTRICT #500	106,691.		106,691.
UNIVERSITY OF ROCHESTER	251.		251.
MID AMERICA REGIONAL COUNCIL	692.		692.
NATIONAL YOUTH INFORMATION NETWORK INC.	300.		300.
AMERICAN ASSOCIATION FOR ADV. OF SERVICE	91,063.		91,063.
COLLEGE OF CHARLESTON, HUMANITIES & SS	6,624.		6,624.
BOSTON UNIVERSITY, SCHOOL OF MNGT	2,582.		2,582.
BOY SCOUTS OF AMERICA-HEART OF AMERICA	250,000.		250,000.
UNIVERSITY OF ILLINOIS, URBANA-CHAMPAIGN	33,307.		33,307.
GEORGE MASON UNIVERSITY FOUNDATION	505.		505.
UNIVERSITY OF KANSAS-SCHOOL OF BUSINESS	4,650.		4,650.
UNIVERSITY OF TEXAS AT AUSTIN, FINE ARTS	6,609.		6,609.
UNIVERSITY OF CALIFORNIA, SANTA CRUZ	50,033.		50,033.
KS ASSOC. OF TEACHERS OF MATHEMATICS	931.		931.
SCIENCE TEACHERS OF MISSOURI	1,120.		1,120.
FLORIDA ATLANTIC UNIVERSITY, BUSINESS	260.		260.
BLUE VALLEY SCHOOL DISTRICT 229	327.		327.
UNIVERSITY OF ROCHESTER, CTR FOR ENTREP	4,714.		4,714.
KANSAS CITY MISSOURI SCHOOL DISTRICT	2,073.		2,073.
NATIONAL ACADEMY OF SCIENCES	394.		394.
WALSH UNIVERSITY, OFFICE OF THE PRES.	5,000.		5,000.
ROCKHURST UNIVERSITY	61.		61.
STATE STREET COMMISSION RECAPTURE	7,212.		01.
MISCELLANEOUS	10,517.	.,	10,517.
			-

## FORM 990PF, PART I - OTHER INCOME

DESCRIPTION	REVENUE AND EXPENSES PER BOOKS	NET INVESTMENT INCOME	ADJUSTED NET INCOME
DESCRIPTION			
PURCHASING CARD REVENUE SHARES	95.		
FAST TRAC SALES	55,838.		95. 55,838.
FULLFILLMENT INCOME	1,372.		1,372.
KAUFFMAN COACHES	1,128.		1,128.
ENTREWORLD LICENSE AGREEMENT	6,750.		6,750.
ROYALTY INCOME	1,264.		1,264.
HONORARIUMS RECEIVED	2,500.		2,500.
INTEREST INCOME FROM PROGRAM RELATED INV	55,200.	55,200.	
STATE TAX REFUNDS ON UBIT	12,422.	•	
GAIN ON CURRENCY CONVERSIONS	•	996,210.	
BOND GUARANTEE INCOME	2,484,075.	2,484,075.	
RENOVATION BOND PROCEEDS	13,000,000.		
OTHER INCOME/(LOSS) FROM PARTNERSHIPS		-2,804,633.	
TOTALS	18,732,954.	750,486.	2,177,835.

#### FORM 990PF, PART I - LEGAL FEES \_\_\_\_\_\_

ROGER L. ARMSTRONG, ESG. 5,017. BELL, BOYD AND LLYOD LLP 17,989. BLACKWELL SANDERS PEPER MARTIN 98,322. 17,905. BRYAN CAVE LLP 1,753. CAPLIN & DRYSDALE, CHARTERED 18,684. ERNST & YOUNG LLP 1,500. GILAT, BAREKET & COMPANY 5,677. LATHROP & GAGE LLC 6,712. 870. MILLER & CHEVALIER 4,440. MINTER ELLISON 751. MARK NEWCOMER 512. PARCHMAN, VAUGHAN & COMPANY 25,000.	5,017. 17,989. 80,417. 1,753.
BELL, BOYD AND LLYOD LLP BLACKWELL SANDERS PEPER MARTIN BRYAN CAVE LLP 1,753.  CAPLIN & DRYSDALE, CHARTERED 18,684.  ERNST & YOUNG LLP GILAT, BAREKET & COMPANY 5,677.  LATHROP & GAGE LLC MILLER & CHEVALIER MINTER ELLISON MINTER ELLISON MARK NEWCOMER PARCHMAN, VAUGHAN & COMPANY 17,905.  17,906.  17,9	17,989. 80,417. 1,753.
BELL, BOYD AND LLYOD LLP BLACKWELL SANDERS PEPER MARTIN BRYAN CAVE LLP 1,753.  CAPLIN & DRYSDALE, CHARTERED 18,684.  ERNST & YOUNG LLP GILAT, BAREKET & COMPANY 5,677.  LATHROP & GAGE LLC MILLER & CHEVALIER MINTER ELLISON MINTER ELLISON MARK NEWCOMER PARCHMAN, VAUGHAN & COMPANY 17,905.  17,906.  17,9	17,989. 80,417. 1,753.
BLACKWELL SANDERS PEPER MARTIN 98,322. 17,905.  BRYAN CAVE LLP 1,753.  CAPLIN & DRYSDALE, CHARTERED 18,684.  ERNST & YOUNG LLP 1,500.  GILAT, BAREKET & COMPANY 5,677.  LATHROP & GAGE LLC 6,712. 870.  MILLER & CHEVALIER 4,440.  MINTER ELLISON 751.  MARK NEWCOMER 512.  PARCHMAN, VAUGHAN & COMPANY 25,000.	80,417. 1,753.
BRYAN CAVE LLP  CAPLIN & DRYSDALE, CHARTERED  ERNST & YOUNG LLP  GILAT, BAREKET & COMPANY  LATHROP & GAGE LLC  MILLER & CHEVALIER  MINTER ELLISON  MARK NEWCOMER  PARCHMAN, VAUGHAN & COMPANY  1,500.  6,712.  870.  870.  751.  512.  25,000.	1,753.
CAPLIN & DRYSDALE, CHARTERED ERNST & YOUNG LLP GILAT, BAREKET & COMPANY LATHROP & GAGE LLC MILLER & CHEVALIER MINTER ELLISON MARK NEWCOMER PARCHMAN, VAUGHAN & COMPANY  18,684  1,500  6,712  4,400  751  512  25,000	· ·
ERNST & YOUNG LLP 1,500.  GILAT, BAREKET & COMPANY 5,677.  LATHROP & GAGE LLC 6,712. 870.  MILLER & CHEVALIER 4,440.  MINTER ELLISON 751.  MARK NEWCOMER 512.  PARCHMAN, VAUGHAN & COMPANY 25,000.	18,684.
GILAT, BAREKET & COMPANY 5,677.  LATHROP & GAGE LLC 6,712. 870.  MILLER & CHEVALIER 4,440.  MINTER ELLISON 751.  MARK NEWCOMER 512.  PARCHMAN, VAUGHAN & COMPANY 25,000.	1,500.
LATHROP & GAGE LLC 6,712. 870.  MILLER & CHEVALIER 4,440.  MINTER ELLISON 751.  MARK NEWCOMER 512.  PARCHMAN, VAUGHAN & COMPANY 25,000.	5,677.
MINTER ELLISON 751.  MARK NEWCOMER 512.  PARCHMAN, VAUGHAN & COMPANY 25,000.	5,842.
MARK NEWCOMER 512. PARCHMAN, VAUGHAN & COMPANY 25,000.	4,440.
PARCHMAN, VAUGHAN & COMPANY 25,000.	751.
·	512.
DAMMED CONT. DELIGIAD. GIEDD / MYTED. AGE 703 107 710	25,000.
PATTERSON, BELKNAP, WEBB/TYLER 485,703. 197,710.	287,994.
SIDLEY AUSTIN LLP 19,808. 19,808.	
SONNENSCHEIN NATH & ROSENTHAL 1,334.	1,334.
STINSON, MORRISON & HECKER LLP 50,303. 2,178.	48,125.
TOTALS 743,505. 238,471. NONE	

### FORM 990PF, PART I - ACCOUNTING FEES

TOTALS	82,333.	5,648.	NONE	76,685.
KPMG, LLP- AUDIT & ACCOUNTING JMW & ASSOCIATES, LLC- TAX	59,775. 22,558.	5,648.		59,775. 16,910.
DESCRIPTION	REVENUE AND EXPENSES PER BOOKS	NET INVESTMENT INCOME	ADJUSTED NET INCOME	CHARITABLE PURPOSES

## FORM 990PF, PART I - OTHER PROFESSIONAL FEES

	REVENUE AND	NET	ADJUSTED	
	EXPENSES	INVESTMENT	NET	CHARITABLE
DESCRIPTION	PER BOOKS	INCOME	INCOME	PURPOSES
MATHEMATICA POLICY RESEARCH	1,872,595.			1,872,595.
THREE CHICKS MEDIA, INC.	1,483,000.			1,483,000.
SOUTHEASTERN ASSET MANAGEMENT	1,191,178.	1,191,178.		2, 112, 111
BRETTON WOODS GROUP	1,180,061.	1,750.		1,178,311.
STATE STREET BANK & TRUST	1,062,236.	1,062,236.		_,
CAPITAL GUARDIAN TRUST COMPANY		1,015,647.		
ENCAP IV	981,319.	981,319.		
NICHOLAS APPLEGATE	897,131.	897,131.		
BLEICHROEDER	828,578.	828,578.		
FRIESS ASSOCIATES LLC	687,688.	687,688.		
QUANTUM ENERGY PARTNERS IV	664,088.	664,088.		
HARRIS ASSOCIATES LP	654,287.	654,289.		
AMERICAN CENTURY	613,190.	613,190.		
DONALD SMITH	608,918.	608,918.		
WELLS CAPITAL MANAGEMENT	570,853.	570,853.		
LINDEN CAPITAL PARTNERS	527,985.	527,985.		
RAND CORPORATION	444,760.			444,760.
PACIFIC INVESTMENT MANAGEMENT	422,159.	422,159.		
FULFILLMENT PLUS, INC.	394,677.			394,677.
TROZZOLO CREATIVE RESOURCES	390,577.			390,577.
LORD ABBETT	368,079.	368,079.		•
OFI INST ASSET MANAGEMENT	366,548.	366,548.		
QUANTUM ENERGY PARTNERS III	324,823.	324,823.		
FOUTS & ASSOCIATES, LLC	313,545.			313,545.
PERFICIENT, INC.	301,683.			301,683.
STANDARD AND POOR'S	263,000.			263,000.
COURT SQUARE VENTURES II LP	259,389.	259,389.		
BUENA VISTA INTERNET GROUP	250,000.			250,000.
ERNST & YOUNG LLP	250,000.			250,000.
COLLIERS TURLEY MARTIN TUCKER	241,953.			241,953.
NIGHTSKY FILMS, INC.	240,000.			240,000.
HFIC II OFFSHORE, LTD	238,703.	238,703.		

## FORM 990PF, PART I - OTHER PROFESSIONAL FEES

DESCRIPTION	REVENUE AND EXPENSES PER BOOKS	NET INVESTMENT INCOME	ADJUSTED NET INCOME	CHARITABLE PURPOSES
ORGANIZATION FOR ECONOMIC CO-O	220,000.			
				220,000.
ENERVEST ENERGY	218,750.	218,750.		·
PHILLIBER RESEARCH ASSOCIATES	192,814.	·		192,814.
HILL & KNOWLTON, INC.	187,051.			187,051.
MAGELLI, PAUL	184,065.			184,065.
ENCAP ENERGY FUND V	183,123.	183,123.		·
UNIV OF ILLINOIS@URBANA-CHAMPA	180,000.			180,000.
DUN & BRADSTREET INFORMATION	158,622.			158,622.
CAPITAL INTERNATIONAL	147,683.	147,683.		•
PAYNE, WILLIAM	140,123.			140,123.
TECH INVESTMENTS II LLC	139,833.	139,833.		
THE DILENSCHNEIDER GROUP	132,131.			132,131.
JAMES J. HILL REFERENCE L	131,250.			131,250.
RIVERSIDE PARTNERS	130,191.	130,191.		
PHILLIPS, THOMAS W.	128,262.			128,262.
(N) GENIUS MEDIA INC.	125,300.			125,300.
ACCENT EQUITY PARTNERS	123,134.	123,134.		
HESSE, SUSAN	119,744.			119,744.
MCLEAN, MARY	113,213.	113,213.		
GOLDMAN SACHS VINTAGE FUND III	110,531.	110,531.		
CREATIVE PRODUCERS GROUP	102,734.			102,734.
ABS CAPITAL PARTNERS II LP	99,528.	99,528.		
RHEA BORYSIAK FIX	97,848.			97,848.
POLICY STUDIES ASSOCIATES	95,000.			95,000.
SCHIRMER, MARCIA	94,593.			94,593.
RREEF ALTERNATIVE INVESTMENTS	88,083.	88,083.		
THE CLOUD INSTITUTE	86,627.			86,627.
T C STRATEGIES, INC.	86,426.			86,426.
TGP CAPITAL PARTNERS	83,715.	83,715.		
AUDRETSCH, DAVID	81,548.			81,548.
MEADOWBROOK REAL ESTATE FUND L	79,591.	79,591.		
82397H 757L 05/27/2008 11:21:02	28296			STATEMENT 7

STATEMENT 8

## FORM 990PF, PART I - OTHER PROFESSIONAL FEES

82397H 757L 05/27/2008 11:21:02

DESCRIPTION	REVENUE AND EXPENSES PER BOOKS	NET INVESTMENT INCOME	ADJUSTED NET INCOME	CHARITABLE PURPOSES
ROSEMONT INVESTMENT PARTNER II	79,375.			
		79,375.		
COOPERKATZ & COMPANY, INC	77,415.	73,373.		77,415.
STATE STREET GLOBAL ADVISORS	76,342.	76,342.		
ACADEMY FOR EDUCATION DEVELOPM	76,250.	•		76,250.
DBAG IV	73,661.	73,661.		,
COMPASS GROUP USA, INC.	71,861.			71,861.
HINTON, ANDRE B.	69,503.		1,128.	68,375.
EASTERBROOK, GREGG	62,500.			62,500.
NET STANDARD, INC.	61,592.			61,592.
WEATHERHEAD-EXPERIENCE DESIGN	60,639.			60,639.
WHITE HOUSE WRITERS GROUP	60,455.			60,455.
AM FOOD & VENDING SERVICE	60,387.			60,387.
INTL ENTREPR DVLPMT STUDIES	60,000.			60,000.
KRONLEY & ASSOCIATES	58,749.			58,749.
PEAR/MCLEAN HOSPITAL CORP	57,887.			57,887.
CAMBRIDGE ASSOCIATES, LLC	56,375.	56,375.		
FAIRLIE, ROBERT W.	55,000.			55,000.
PROSYS, INC.	54,525.			54,525.
INFO TECHN AND INNOV FDN	54,000.			54,000.
ANFT, JAMES MICHAEL	53,979.			53,979.
PHILLIPS, RONNIE J.	53,340.			53,340.
PFI, INC.	52,125.			52,125.
PRESTON, SUSAN	51,866.			51,866.
CS CAPITAL PARTNERS III	51,171.	51,171.		
CROSS & JOFTUS, LLC	50,637.			50,637.
FINTEL, LLC	50,000.			50,000.
FLINT, NELDRA JEWELL	50,000.			50,000.
UNIVERSITY OF SOUTHERN CA	50,000.			50,000.
EDWARD LOWE FOUNDATION	49,500.			49,500.
STRONGCASTLE ADVISORS, LLC	49,482.			49,482.
EVENTS PLUS, LLC	49,478.			49,478.

28296

## FORM 990PF, PART I - OTHER PROFESSIONAL FEES

DESCRIPTION	REVENUE AND EXPENSES PER BOOKS	NET INVESTMENT INCOME	ADJUSTED NET INCOME	CHARITABLE PURPOSES
VIRTUAL HEROES, INC.	49,413.			
				49,413.
BURNS/SOLMAN ECONOMICS, LLC	48,784.			48,784.
JP MORGAN	48,598.	48,598.		11, 111
KING, THOMAS M.	48,000.	,		48,000.
BOCCHINO, KATHLEEN M.	47,993.			47,993.
J W CHILDS EQUITY PARTNERS III	47,556.	47,556.		21,222
THE JACKSONHEALTH GROUP INC.	46,526.	•		46,526.
MAJESTIC MOUNTAIN STUDIOS	46,521.			46,521.
BEHLE, PAMELA	45,828.			45,828.
LAFORGE, CARA	45,211.			45,211.
WILLOUGHBY DESIGN GROUP	42,203.			42,203.
RUDER FINN, INC.	40,859.			40,859.
COUNCIL FOR ENTREPR DEVELOP	40,000.			40,000.
JAGEMANN, PAULA	39,045.			39,045.
RTI INTERNATIONAL	38,900.			38,900.
PAUL ROYALTY FUND II, LP	37,193.	37,193.		
QUANTUM RESOURCES LP	37,120.	37,120.		
VOSARA, INC.	36,000.			36,000.
TERPAY KNOWLEDGE RESOURCE	35,926.			35,926.
WILTBANK, ROBERT ELLIS	35,809.			35,809.
J.E. EDWARDS INC.	35,800.			35,800.
SMITH & ASSOCIATES INC.	35,800.			35,800.
NEWTON, ARTHUR RICHARD	35,000.			35,000.
ROBERT D. RODRIGUEZ & ASSOC	35,000.			35,000.
MERCER HR CONSULTING	34,934.			34,934.
STOLPER & CO.	34,112.	34,112.		
WAGNER, HERBERT A.	32,144.			32,144.
ACS, ZOLTAN	31,948.			31,948.
ERICKSON BARNETT, INC.	31,612.			31,612.
GOLDMAN SACHS VINTAGE FUND IV	30,821.	30,821.		
WMW KEYNOTE CONSULTING LLC	30,237.			30,237.
82397H 757L 05/27/2008 11:21:02	28296			STATEMENT 9

#### FORM 990PF, PART I - OTHER PROFESSIONAL FEES \_\_\_\_\_\_

	REVENUE AND	NET	ADJUSTED	
DESCRIPTION	EXPENSES PER BOOKS	INVESTMENT INCOME	NET INCOME	CHARITABLE PURPOSES
SOCIAL SCIENCE ELECTRONIC	29,405.			
				29,405.
DUNLAP, GALE	29,257.			29,257.
NORTHWESTERN UNIVERSITY	29,010.			29,010.
JENSENEECE ENTERPRIZES, INC.	27,213.			27,213.
PHILLIPS WYATT KNOWLTON	27,000.			27,000.
BELLEWETHER, LTD.	26,930.			26,930.
ESPRIT SOLUTIONS INTERNATIONAL	26,200.			26,200.
KENDALL HUNT PUBLISHING CO	25,178.			25,178.
BAUMOL, WILLIAM J.	25,000.			25,000.
JAIN, DIPAK C.	25,000.			25,000.
KANSAS STATE UNIVERSITY	24,921.			24,921.
APOLLO INVESTMENT FUND IV	24,155.	24,155.		•
MYNETTE MANAGEMENT COMPANY	24,000.			24,000.
AMPERSAND, INC.	23,894.			23,894.
VIRANTE, INC.	23,892.			23,892.
KEGAN, ROBERT G.	23,717.			23,717.
GREATER KC COMMUNITY FOUNDATIO	23,575.			23,575.
HNW, INC.	23,500.			23,500.
JH WHITNEY VI	22,276.	22,276.		,
KIMMIS, DAVID G.	21,933.	•		21,933.
BERNARD CONSULTING GROUP	21,600.			21,600.
CASTLE HARLAN PARTNERS IVL	21,127.	21,127.		,
PROPAY, LLC	20,800.	·		20,800.
STETTNER, MORRIS A.	20,300.			20,300.
TANANBAUM, GREG	20,000.			20,000.
EAST & ROLAND CONSULTING	19,608.			19,608.
PLANNED TELEVISION ARTS	18,995.			18,995.
ITC AUDIO VISUAL SERVICES	17,097.			17,097.
MCDONALD, MARK	16,859.			16,859.
MAY, JOHN	16,819.			16,819.
VILLALOBOS, LUIS	16,546.			16,546.
				•

# FORM 990PF, PART I - OTHER PROFESSIONAL FEES

DESCRIPTION	REVENUE AND EXPENSES PER BOOKS	NET INVESTMENT INCOME	ADJUSTED NET INCOME	CHARITABLE PURPOSES
GARTNER, INC.	16,500.		<b>_</b>	
				16 500
GALBLUM, TRUDI W.	15,806.			16,500. ( 15,806.
ACACIA VENTURE PARTNERS II	15,599.	15,599.		13,000.
RPPC, INC.	15,544.	10,000.		15,544.
MIRIANI, ANDREW B.	15,125.			15,125.
FIDELITY INVESTMENTS INSTITUTE	14,474.			14,474.
BROWN, DAMON	13,820.			13,820.
EOS INTERNATIONAL	13,506.			13,506.
JOHNSON, STANLEY D.	13,500.			13,500.
STAINBURN, SAMANTHA	12,770.			12,770.
LEVIN, MICHAEL	12,384.			12,384.
LIGHTBAR PRODUCTIONS, INC	12,074.			12,074.
BUTLER, CAROLYN KLEINER	11,855.			11,855.
TRANA, JODIE	11,528.			11,528.
EWERS, JUSTIN	11,211.			11,211.
MACH 10 DESIGN, INC.	11,063.			11,063.
FROJD, LORNA L.	10,898.			10,898.
ENTREPRENEURIAL EDUCATION FDN	10,000.			10,000.
VERLEGER, PHILIP K. JR.	10,000.	10,000.		10,000.
PODGURSKY, MICHAEL	9,467.	,		9,467.
CREWS CONTROL	9,381.			9,381.
WESTERN BLUE PRINT COMPANY	9,116.			9,116.
ANDRE', DAVID J.	8,900.			8,900.
LEVY, ELLEN	8,776.			8,776.
ALETHEIA	8,510.	8,510.		,,,,,,,
MARY JANE COPE, INC.	8,500.	·		8,500.
LOCKETT, KEVIN E.	8,333.			8,333.
BLACK STAR PUBLISHING COMPANY	8,032.			8,032.
F2 NEW MEDIA, INC.	7,875.			7,875.
GOODENOW, ANDREW J.	7,875.			7,875.
PENYOCK, FRANK R.	7,800.			7,800.
82397H 757L 05/27/2008 11:21:02	28296			STATEMENT 11

STATEMENT 12

## FORM 990PF, PART I - OTHER PROFESSIONAL FEES

82397H 757L 05/27/2008 11:21:02

	REVENUE AND EXPENSES	NET INVESTMENT	ADJUSTED NET	CHARITABLE
DESCRIPTION	PER BOOKS	INCOME	INCOME	PURPOSES
ENTREPRENEUR DEVELOPMENT CNTR	7,796.			
WARGO MIGUARI M	7 700			7,796.
VARGO, MICHAEL W. LONG, MICHELLE L.	7,700. 7,600.			7,700. 7,600.
MCGEE, ROBERT M.	7,500.			7,500.
CONCUR TECHNOLOGIES, INC.	7,445.			7,445.
JK GROUP, INC.	7,320.			7,320.
INTELLECTUAL PROP MANAGEMENT	7,320.			7,320.
NADLMAN, KATHRYN E.	7,200.			7,200.
ENTREPRENEURIAL BUSINESS	7,100.			7,100.
PSIONICS INC.	7,000.			7,000.
THREE CHICKS PRODUCTIONS, LLC	6,943.			6,943.
LARKIN, CLAUDIA G.	6,898.			6,898.
SHANE, SCOTT	6,844.			6,844.
P/STRADA, LLC	6,500.			6,500.
TOP RESOURCES, INC.	6,400.			6,400.
WHITMAN, DAVID	6,341.			6,341.
THE EPOCH GROUP, L.C.	6,298.			6,298.
BYERS, BRIAN	6,175.			6,175.
JACQUELINE GREEN PUB RELATIONS	6,000.			6,000.
KLEPPER, STEVEN	6,000.			6,000.
MERSHON AND MCDONALD, LLC	6,000.			6,000.
PROOF PHOTO, INC.	6,000.			6,000.
SAMPAT, BHAVEN	6,000.			6,000.
MALSICK, RICHARD J.	5,753.			5,753.
BAGBY, JILL M.	5,495.			5,495.
NEWELL, CARA ZANOTTI	5,400.			5,400.
LASNIK-BROIDA CONSULTANTS UNIV. OF MISSOURI - COLUMBIA	5,099. 5,074.			5,099.
AMERICAN BROADCASTING CO	5,074. 5,000.			5,074.
DONLEY, ELIZABETH L.R.	5,000. 5,000.			5,000. 5,000.
PHELPS, EDMUND S.	5,000.			5,000.

28296

### FORM 990PF, PART I - OTHER PROFESSIONAL FEES

DESCRIPTION	REVENUE AND EXPENSES PER BOOKS	NET INVESTMENT INCOME	ADJUSTED NET INCOME	CHARITABLE PURPOSES
SHAPIRO, MARK D.	5,000.		<del>-</del>	
SHEA, RACHEL HARTIGAN THURIK, A. ROY ALL OTHERS UNDER \$5,000	5,000. 5,000. 168,072.	5,112.		5,000. 5,000. 5,000. 162,961.
TOTALS	28,480,432.	14,481,029.	1,128.	13,998,278.

### FORM 990PF, PART I - TAXES ------

	REVENUE	
	AND	NET
	EXPENSES	INVESTMENT
DESCRIPTION	PER BOOKS	INCOME
FOREIGN TAX PAID		56,772.
STATE FILING FEES	115.	115.
US ESTIMATED TAX PAYMENTS	5,050,000.	
STATE TAXES ON UBIT	9,500.	9,500.
TOTALS	5,059,615.	66,387.
101125		

### FORM 990PF, PART I - OTHER EXPENSES

	REVENUE AND EXPENSES	NET INVESTMENT	ADJUSTED NET	CHARITABLE
DESCRIPTION	PER BOOKS	INCOME	INCOME	PURPOSES
RECRUITING AND RELOCATION	229,425.	200,089.		29,336.
TEMPORARY SERVICES	88,687.			88,687.
PROFESSIONAL DEVELOPMENT	96,529.	743.		95,786.
DUES, SUBSCIPT, RESOURCES	396,713.	103,964.		292,749.
SUPPLIES	160,437.	824.		159,613.
POSTAGE & DELIVERIES	103,096.	17.		103,079.
COMMUNICATIONS-RELATED EXPENSE	554,804.		1,372.	553,432.
INFORMATION TECHNOLOGY	907,953.	29,080.		878,873.
RISK MANAGEMENT	115,957.			115,957.
OTHER MISC. EXPENSE	118,227.	903.		117,324.
EQUIPMENT/FURNITURE REPAIRS	432,644.			432,644.
FACILITY REVOVATIONS REPAIRS	104,785.			104,785.
DEDUCTIONS PER PARTNERSHIP K-1		16,019,942.		
CHARITABLE DEDUCTIONS PER K-1				6,550.
PRI PRINCIPAL PAYMENT FORGIVEN	62,500.			
TOTALS	• •	16,355,562.	•	

FORM 990PF, PART II - U.S. AND STATE OBLIGATIONS \_\_\_\_\_

DESCRIPTION	BEGINNING BOOK VALUE	ENDING BOOK VALUE	ENDING FMV
CANADA GOVT		97,582.	122,171.
FANNIE MAE	89,204.	76,232.	99,924.
FANNIE MAE	03,201.	66,662.	61,425.
FANNIE MAE		28,229.	26,054.
FED HM LN MTG CORP MULTICLASS	118,205.	101,055.	101,189.
FED HM LN PC	99,589.	79,062.	95,066.
FED HM LN PC	22,332	7,488.	9,426.
FED HM LN PC POOL B11878	313,401.	264,757.	264,920.
FED HM LN PC POOL B13667	236,359.	201,926.	201,521.
FED HM LN PC POOL B14719	158,115.	137,177.	135,614.
FED HM LN PC POOL C00678	·	153,284.	153,771.
FED HM LN PC POOL C00835	471,163.	386,991.	385,911.
FED HM LN PC POOL C90767	293,347.	238,843.	235,680.
FED HM LN PC POOL E00525	509,764.	365,774.	363,064.
FED HM LN PC POOL E67022	24,504.	19,090.	19,372.
FED HM LN PC POOL G12008		297 <b>,</b> 961.	297,504.
FEDERAL HOME LN BKS		197,175.	197,641.
FEDERAL HOME LN MTG CORP		67 <b>,</b> 103.	66 <b>,</b> 867.
FEDERAL HOME LN MTG CORP		37,112.	41,262.
FEDERAL HOME LN MTG CORP		43,729.	41,231.
FEDERAL HOME LN MTG CORP		66,292.	65,510.
FEDERAL HOME LN MTG CORP		6,109.	5,231.
FEDERAL HOME LN MTG CORP		339,584.	342,066.
FEDERAL HOME LN MTG CORP		16,822.	15,708.
FEDERAL HOME LN MTG CORP		1,881.	1,397.
FEDERAL HOME LN MTG CORP MULTI		70,274.	74,059.
FEDERAL HOME LN MTG PC GTD		447,255.	448,089.
FEDERAL MATL MTG ASSN		28,170.	33,483.
FEDERAL NATL MTG ASSN		25,707.	30,304.

FORM 990PF, PART II - U.S. AND STATE OBLIGATIONS 

DESCRIPTION	BEGINNING BOOK VALUE	ENDING BOOK VALUE	ENDING FMV
FEDERAL NATL MTG ASSN		85,357.	97,986.
FEDERAL NATL MTG ASSN		11,580.	14,625.
FEDERAL NATL MTG ASSN		190,269.	191,039.
FEDERAL NATL MTG ASSN		53,558.	53,584.
FEDERAL NATL MTG ASSN		74,097.	80,862.
FEDERAL NATL MTG ASSN		21,960.	25,036.
FEDERAL NATL MTG ASSN		282,309.	278,604.
FEDERAL NATL MTG ASSN GTD		55,024.	54,862.
FEDERAL NATL MTG ASSN GTD		78,963.	77,863.
FEDERAL NATL MTG ASSN GTD		403,348.	395,382.
FEDERAL NATL MTG ASSN GTD		38,248.	41,932.
FEDERAL NATL MTG ASSN GTD		16,738.	14,510.
FEDERAL NATL MTG ASSN GTD		226,518.	211,630.
FEDERAL NATL MTG ASSN GTD		75 <b>,</b> 562.	75,010.
FEDERAL NATL MTG ASSN GTD REMI		58,985.	59,348.
FEDERAL NATL MTG ASSN MTN		24,513.	23,955.
FEDERAL NATL MTG ASSN REMIC		421,131.	424,316.
FEDERAL NATL MTG ASSN REMIC		301,962.	303,555.
FEDERAL NATL MTG ASSN REMIC		143,149.	142,374.
FEDERAL NATL MTG ASSN REMIC		62,080.	61,325.
FEDERAL NATL MTG ASSN REMIC		95,975.	96,972.
FEDERAL NATL MTG ASSN STRIPPED		369,305.	400,379.
FEDERAL NATL MTG ASSN STRIPPED		16,655.	19,939.
FEDERAL NATL MTG ASSN STRIPPED		60,324.	60,905.
FEDERAL NATL MTG ASSOC		381,948.	383,284.
FEDERAL NATL MTG CORP		772,339.	772,854.
FEDERAL NTL MTG ASSN STRIPD		108,809.	110,132.
FNMA TBA AUG 30 SINGLE FAM		1,321,836.	1,321,997.
FNMA TBA JUL 15 SINGLE FAM	549,167.	327,007.	328,912.

FORM 990PF, PART II - U.S. AND STATE OBLIGATIONS \_\_\_\_\_

DESCRIPTION	BEGINNING BOOK VALUE	ENDING BOOK VALUE	ENDING FMV
DESCRIPTION	DOOK VALUE		
FNMA TBA JUL 15 SINGLE FAM	2,057,212.	1,519,382.	1,527,536.
FNMA TBA JUL 15 SINGLE FAM		384,151.	386,344.
FNMA TBA JUL 30 SINGLE FAM	4,276,999.	3,854,514.	3,844,370.
FNMA TBA JUL 30 SINGLE FAM	4,834,531.	16,001,641.	16,002,141.
FNMA TBA JUL 30 SINGLE FAM	1,072,205.	353,861.	354,056.
FNMA TBA JUL 30 SINGLE FAM		1,292,281.	1,285,680.
FNMA TBA JUL 30 SINGLE FAM	2,937,640.		
FNMA TBA JUL 30 SINGLE FAM	945,313.		
FNMA TBA JUL 30 SINGLE FAM	2,051,050.		
FNMA TBA MAY 30 SINGLE FAM		143.	
FNMA POOL 004567	15,945.	12,102.	12,193.
FNMA POOL 013206	20,041.	17,382.	17,314.
FNMA POOL 020096	10,537.	9,796.	9,757.
FNMA POOL 054833	8,611.	8,077.	8,039.
FNMA POOL 065581	11,592.	9,672.	9,638.
FNMA POOL 065583	1,038.	884.	881.
FNMA POOL 190337		496,307.	489,965.
FNMA POOL 254179	144,740.	122,330.	120,766.
FNMA POOL 254232	195,580.	160,071.	158,352.
FNMA POOL 254592	86,790.	75,789.	74,201.
FNMA POOL 254684		64,010.	62,451.
FNMA POOL 254759		234,335.	230,063.
FNMA POOL 254798	295,681.	245,723.	243,561.
FNMA POOL 255813	934,707.	845,780.	814,605.
FNMA POOL 545686		388,108.	387,276.
FNMA POOL 545782	153,764.	·	·
FNMA POOL 545993	·	186,417.	191,404.
FNMA POOL 555285		486,509.	477,581.
FNMA POOL 555442		314,898.	308,710.

FORM 990PF, PART II - U.S. AND STATE OBLIGATIONS

	BEGINNING	ENDING	ENDING
DESCRIPTION	BOOK VALUE	BOOK VALUE	FMV
FNMA POOL 555531	408,141.		
FNMA POOL 555594	100,111.	74,200.	72,393.
FNMA POOL 555745		555,214.	542,299.
FNMA POOL 555800		317,108.	329,994.
FNMA POOL 555880	796,746.	011,100.	023,331.
FNMA POOL 676674	,,,,,,,,,,,,,,,,,,,,,,,,,,,,,,,,,,,,,,,	118,000.	115,163.
FNMA POOL 681347		70,166.	68,457.
FNMA POOL 681363		144,671.	141,148.
FNMA POOL 681366		74,238.	72,430.
FNMA POOL 685487		36,105.	35,338.
FNMA POOL 687999		57,829.	56,421.
FNMA POOL 709740	186,184.	164,768.	157,913.
FNMA POOL 721250	492,272.	420,313.	414,383.
FNMA POOL 721926		381,144.	378,628.
FNMA POOL 723910		401,266.	398,618.
FNMA POOL 725027	1,115,286.	1,445,546.	1,423,644.
FNMA POOL 725205		57 <b>,</b> 729.	56,833.
FNMA POOL 725206	18,096.	15,632.	14,974.
FNMA POOL 725238		57,568.	56,675.
FNMA POOL 725922	662,994.	554,075.	554,627.
FNMA POOL 726037	138,222.	121,279.	119,592.
FNMA POOL 735647		623,692.	610,930.
FNMA POOL 735990		94,457.	93,327.
FNMA POOL 745150		298,575.	294,789.
FNMA POOL 745355		950,931.	927,237.
FNMA POOL 745396		94,652.	93,573.
FNMA POOL 745409	174,119.	135,974.	134,060.
FNMA POOL 745943		304,432.	300,141.
FNMA POOL 774845	411,615.	366,982.	351,373.

FORM 990PF, PART II - U.S. AND STATE OBLIGATIONS

	BEGINNING	ENDING	ENDING
DESCRIPTION	BOOK VALUE	BOOK VALUE	FMV
			<del></del>
FNMA POOL 778209	424,888.	361,331.	345,962.
FNMA POOL 781204	343,670.	244,638.	234,233.
FNMA POOL 806506	64,467.	36,073.	36,171.
FNMA POOL 825824	305,410.	255,131.	243,846.
FNMA POOL 831754	·	400,434.	393,660.
FNMA POOL 832158	238,264.	223,083.	213,784.
FNMA POOL 835268	193,960.	175,712.	167,940.
FNMA POOL 836866	187,478.	159,438.	155,258.
FNMA POOL 880083	293,501.	265,517.	261,174.
FNMA POOL 888133		201,187.	197,646.
FNMA POOL 888138		125,581.	125,078.
FNMA POOL 888224		100,857.	99,692.
FNMA POOL 896048		374,990.	369,568.
FNMA REMIC TRUST	223,190.	223,190.	232,868.
FREDDIE MAC	693 <b>,</b> 895.	693 <b>,</b> 895.	674,816.
GOVERNMENT NATL MTG		44,899.	51,216.
GOVERNMENT NATL MTG ASSN	126,522.	84,663.	85,091.
GOVERNMENT NATL MTG REMIC		105,584.	105,679.
U.K. TREASURY STOCK		1,001,952.	1,031,744.
UNITED STATES TREAS BDS	375,992.	375,992.	351,563.
UNITED STATES TREAS BDS	4,720,712.	4,720,712.	4,883,272.
UNITED STATES TREAS BDS	28,008,584.	28,008,584.	30,248,289.
UNITED STATES TREAS BDS	1,283,357.	1,283,357.	1,742,010.
UNITED STATES TREAS BDS	5,774,765.	9,511,166.	9,482,293.
UNITED STATES TREAS BDS	5,430,851.	7,965,758.	7,726,439.
UNITED STATES TREAS BDS		224,398.	218,406.
UNITED STATES TREAS BDS		386,793.	393,477.
UNITED STATES TREAS BILLS	123,553.		
UNITED STATES TREAS BILLS	227,205.		

FORM 990PF, PART II - U.S. AND STATE OBLIGATIONS

DESCRIPTION	BEGINNING BOOK VALUE	ENDING BOOK VALUE	ENDING FMV 
UNITED STATES TREAS NTS	1,069,533. 7,537,333. 9,649,228. 595,709. 1,980,264. 7,170,633. 37,520,275. 5,112,101. 3,376,376. 2,209,358. 293,461. 300,119. 108,969. 22,950. 92,012.	5,705,057. 9,077,018. 595,709. 1,980,264. 10,804,641. 37,846,774. 14,607,067. 3,177,556. 1,806,877. 295,827. 3,075.	5,727,792. 9,052,826. 720,561. 2,050,232. 10,855,029. 37,885,514. 14,604,712. 3,218,398. 1,807,139. 295,945.
UNITED STATES TREAS NTS UNITED STATES TREASURY NTS US TREASURY BDS US TREASURY NTS US TREASURY NTS US TREASURY NTS US TREASURY NTS	616,612. 15,327,927. 14,060,414. 382,130.	213,316. 288,087. 2,457,532. 411,809. 60,581. 71,810. 113,020. 319,331. 281,071. 12,383,077. 11,123,169. 382,651. 3,959,081.	208, 450. 290, 555. 2, 469, 848. 405, 385. 60, 352. 71, 983. 113, 109. 312, 603. 273, 499. 12, 342, 010. 11, 066, 976. 385, 688. 4, 002, 387.

### FORM 990PF, PART II - U.S. AND STATE OBLIGATIONS

	US	OBLIGATIONS	TOTAL	200,110,542.	220,488,899.	223,182,644.
DESCRIPTION				BOOK VALUE	BOOK VALUE	FMV
				BEGINNING	ENDING	ENDING

DESCRIPTION	BEGINNING BOOK VALUE	ENDING BOOK VALUE	ENDING FMV
24 / 7 REAL MEDIA INC	101,678.		
3M CO	101,070.	1,882,321.	2,204,466.
A C MOORE ARTS + CRAFTS INC	1,214,192.	1,002,021.	2,201,100.
AAC ACOUSTIC TECH	1,211,122.	1,493,093.	1,575,408.
ABACUS PROPERTY GROUP		98,614.	115,774.
ABAXIS INC	305,315.	507,001.	573,650.
ABBOTT LABS	,	481,056.	471,776.
ABERCROMBIE + FITCH CO		2,039,586.	1,875,586.
ABITIBI CONSOLIDATED INC	334,715.	, , , , , ,	2,000,000
ABN AMRO HLDGS NV	225,177.	2,409,180.	2,585,484.
ACCOR	69,344.	• •	_, ,
ACERGY S.A	109,673.		
ACTA HOLDING ASA	241,755.	263,849.	391,917.
ADAMS RESPIRATORY THERAPEUTICS		969,124.	905,970.
ADECCO SA	3,699,952.	3,185,398.	4,462,789.
ADVAN CO		281,638.	217,852.
ADVANCED MICRO DEVICES INC	989,765.	300,728.	254,540.
ADVANTA CORP	740,369.	652,453.	1,261,170.
AECOM TECHNOLOGY CORP		338,076.	404,403.
AEGEAN MARINE PETROLEUM INC		208,494.	275,790.
AEGON NV		1,770,414.	1,726,951.
AEON CO LTD	413,756.		
AEON MALL CO		108,571.	119,689.
AERCAP HOLDINGS N V		217,231.	294,400.
AES CORP	351,619.	828,368.	763,612.
AFFICHAGE HLDG	588,828.		
AFFILIATED MANAGERS GROUP INC	1,799,537.	1,453,566.	2,214,672.
AFLAC INC	479,983.		
AGREE RLTY CORP	113,599.	58,185.	65,625.

DECCD I DELON	BEGINNING	ENDING	ENDING
DESCRIPTION	BOOK VALUE	BOOK VALUE	FMV 
AHOLD (KON ) NV		1,950,456.	2,376,996.
AICHI CORPORATION	899,245.	1,137,907.	1,621,498.
AIOI INSURANCE CO	527,537.	263,768.	717,362.
AIR FRANCE		861,226.	799,628.
AIR FRANCE KLM		1,513,225.	1,415,294.
AIR LIQUIDE(L )	506,906.		
AIR LIQUIDE(L)		230,701.	250,035.
AK STL HLDG CORP		1,249,762.	1,397,638.
AKAMAI TECHNOLOGIES INC	220,712.	148,792.	1,055,002.
AKBANK	316,925.		
AKZO NOBEL NV	877,932.		
ALADDIN KNOWLEDGE SYSTEM LTD		194,542.	190,808.
ALASKA AIR GROUP INC	655,328.	1,028,916.	1,072,610.
ALBANY INTL CORP	1,076,470.	1,138,138.	1,415,400.
ALCAN INC	1,199,199.		
ALCATEL LUCENT ADS	1,298,626.	1,793,713.	1,694,000.
ALFRESA HOLDINGS C		1,470,073.	1,488,530.
ALKERMES INC		1,280,908.	1,189,900.
ALLERGAN INC	278,132.		
ALLGREEN PROPERTIE		116,457.	136,650.
ALLIANCE BOOTS PLC		3,546,363.	3,603,091.
ALLIANCE FINANCIAL GROUP BHD		636,775.	764,291.
ALLIANT TECHSYSTEMS INC	1,835,738.	1,408,553.	2,419,260.
ALLIANZ SE		4,329,786.	4,678,525.
ALLIED DEFENSE GROUP INC	276,070.		
ALLIED WORLD ASSURANCE COMPANY	·	578,942.	871,250.
ALNYLAM PHARMACEUTICALS INC		519,755.	486,156.
ALPHA NAT RES INC	522,694.	•	, 2000
ALTADIS SA	120,355.	5,043,937.	5,004,461.

DESCRIPTION	BEGINNING BOOK VALUE	ENDING BOOK VALUE	ENDING FMV
DESCRIPTION	DOOK VALUE		
ALTEN	199,000.		
ALTERA CORP	1,007,081.		
ALTRA HLDGS INC		191,275.	198,720.
ALTRIA GROUP INC	187,610.		
ALUMINUM FUTURES			
ALUMINUM FUTURES			
AMANO CORPORATION	220,057.		
AMB PPTY CORP		284,297.	260,778.
AMBASSADORS GROUP INC	232,161.	342,825.	497,420.
AMCOL INTL CORP	531,827.		
AMCOR LIMITED	748,608.		
AMERICA MOVIL SAB DE CV	602,144.	1,280,150.	1,343,881.
AMERICAN AXLE + MFG HLDGS INC	1,446,240.		
AMERICAN CAMPUS CMNTYS INC		37,897.	36,777.
AMERICAN CAP STRATEGIES LTD		408,530.	357,168.
AMERICAN DENTAL PARTNERS INC	605,520.	332,260.	537,579.
AMERICAN EXPRESS CO		597,632.	562,856.
AMERICAN INTL GROUP INC	3,392,507.	714,602.	693,297.
AMERICAN MED SYS HLDGS	759,611.	848,970.	938,080.
AMERICAN STD COS INC DEL	460,536.		
AMERIGON INC	198,795.	175,593.	410,172.
AMN HEALTHCARE SVCS INC		751,436.	651,200.
AMSURG CORP		997,198.	1,178,032.
AMYLIN PHARMACEUTICALS INC		471,431.	423,948.
ANADIGICS INC	333,029.	490,660.	539,189.
ANAREN INC		606,224.	583,067.
ANDRITZ AG	415,103.		
ANGLO AMERICAN PLC	887,600.	4,141,132.	4,230,212.
ANGLOGOLD ASHANTI LTD	481,780.		

	BEGINNING	ENDING	ENDING
DESCRIPTION	BOOK VALUE	BOOK VALUE	FMV
ANHEUSER BUSCH COS INC		882,268.	867,421.
ANSALDO SIS		775,815.	787,336.
ANSOFT CORP		450,612.	480,687.
ANSYS INC	1,192,843.	1,749,633.	2,385,000.
AON CORP	5,072,353.	3,078,852.	5,922,790.
APACHE CORP		2,508,895.	2,521,131.
APARTMENT INVT + MGMT CO		332,820.	315,125.
APOGEE ENTERPRISES INC	88,887.		
APOLLO INVT CORP		2,169,633.	2,087,440.
APPLE INC		2,531,736.	3,307,284.
APPLIED MATERIALS INC	1,468,417.		
APPLIX INC	443,969.	389,921.	847,175.
APRIL GROUP	206,195.		
APTARGROUP INC		550,395.	590,296.
AQUARIUS PLATINUM	525,208.	210,600.	454,811.
ARCADIS NV	740,391.	516,845.	890,241.
ARCELOR MITTAL		3,114,832.	3,237,904.
ARCHSTONE SMITH TR		108,839.	112,309.
ARISTOCRAT LEISURE		1,725,311.	1,655,717.
ARKEMA			
ARM HLDGS	3,347,711.	2,210,416.	3,721,509.
ARMOR HLDGS INC	793,565.		
ARRIS GROUP INC	720,951.	764,847.	779,237.
ARROW ENERGY LTD		302,539.	435,704.
ASCIANO GROUP		10,289.	10,855.
ASE TEST LIMITED	2,362,448.	1,203,994.	2,975,805.
ASEANA PROPERTIES		65,000.	69,550.
ASHTEAD GROUP	246,467.		
ASICS CORP		1,438,868.	1,726,548.

	BEGINNING	ENDING	ENDING
DESCRIPTION	BOOK VALUE	BOOK VALUE	FMV
ASML HOLDING NV	1,378,270.	386,453.	577,287.
ASPEN GROUP		116,245.	164,541.
ASPREVA PHARMACEUTICALS CORP	438,774.		
ASSA ABLOY	1,768,796.		
ASSURANT INC		2,180,457.	2,262,528.
ASTA FDG INC	301,781.	422,704.	457,317.
ASTALDI	568,871.		
ASTEC INDS INC	587,353.		
ASTELLAS PHARMA INC	194,349.	511,618.	523,001.
ASTRAZENECA	437,622.	2,250,694.	2,282,621.
ASTRAZENECA	1,173,976.		
ASTRAZENECA PLC	464,169.		
ASYA KATILIM BANKA		541,183.	585,378.
AT+T INC		1,852,555.	1,884,100.
ATI TECHNOLOGIES INC	248,641.		
ATMI INC	683,943.		
AUDIO CODES LTD	961,216.		
AURA SYS INC	90,982.	90,982.	1,694.
AUST + NZ BANK GRP	1,371,923.		
AUSTRALIA MSCI CTF	9,754,397.	7,566,088.	10,714,290.
AUSTRALIAN DOLLAR	13,221.		
AUTOBYTEL INC	1,671,416.		
AUTOMATIC DATA PROCESSING INC	286,768.		
AVALONBAY CMNTYS INC		641,570.	600,344.
AVENTINE RENEWABLE ENGY HLDGS	68,800.		
AVOCENT CORP		430,865.	429,348.
AXA	2,189,014.	2,649,227.	3,137,195.
AXA SA			
AYALA LAND INC		41,327.	48,054.

DESCRIPTION	BEGINNING BOOK VALUE	ENDING BOOK VALUE	ENDING FMV
AZIMUT HLDG S P A	315,853.	1,009,028.	1,421,368.
AZZ INC	421,704.		
BABCOCK INTL GROUP	516,760.	237,102.	543,881.
BAE SYSTEMS	783,683.		·
BAKER HUGHES INC	321,298.		
BAKER MICHAEL CORP		339,974.	494,095.
BAKRIE SUMATERA		518,240.	663,770.
BALDOR ELEC CO		1,042,661.	1,020,096.
BANCO SANTANDER SA		4,552,967.	4,643,576.
BANG + OLUFSEN A/S	269,966.	• •	,
BANGKOK BANK		33,005.	36,079.
BANGKOK BANK		477,393.	508,666.
BANK AMER CORP		1,256,362.	1,197,805.
BANK OF EAST ASIA	472,773.	• •	, , ,
BANK OF YOKOHAMA	503,870.		
BANK SARASIN + COMPAGNIE AG	379,040.		
BARCLAYS		4,280,136.	4,158,492.
BARRATT DEVEL		710,152.	659,194.
BARRICK GOLD CORP	1,181,337.	787,470.	1,177,335.
BASSETT FURNITURE INDS INC		406,500.	409,500.
BAUER AG		821,988.	1,108,059.
BAXTER INTL INC	414,582.	602,504.	597,204.
BAYERISCHE MOTOREN WERKE AG	3,871,851.	1,964,771.	2,749,212.
BAYOU BEND PETROLEUM LTD		257,944.	561,128.
BBVA (BILB VIZ ARG)	1,164,632.	2,073,517.	2,406,088.
BCO SANT CENT HISP	385,499.	, , = -	2, 100, 0001
BE AEROSPACE INC	·	744,501.	1,172,920.
BEBE STORES INC		1,116,241.	976,610.
BECTON PROPERTY		48,687.	58,837.
		• • • • •	00,001.

DOOK HALLE DOOK HALLE	
DESCRIPTION BOOK VALUE BOOK VALUE FM	V
<u></u>	_
BEL FUSE INC 419,177.	
BELDEN INC 1,251,121. 1,2	39,840.
BENCHMARK ELECTRS INC 968,015.	•
BERKSHIRE HATHAWAY INC DEL 964,372.	
BETER BED 347,193.	
BEVERLY HILLS BANCORP DE 239,731.	
BHP BILLITON LTD 75,076.	
BHP BILLITON PLC 1,862,824. 1,9	27,774.
BIC 356,120. 3	55,167.
	24,000.
BIG LOTS INC 4,581,321. 4,0	24,656.
BIG YELLOW GROUP 36,441.	30,911.
BIGBAND NETWORKS INC 153,032. 1	19,301.
BIO TREAT TECHNOLOGY 837,267.	
BIOGEN IDEC INC 725,372. 7	53,548.
BIOMED RLTY TR INC 122,614. 1	10,528.
BK OF IRELAND 42,989.	
	26,134.
	16,949.
BOC HONG KONG HOLDINGS LTD 553,023.	
BODYCOTE INTL 721,176.	
BOEING CO 1,975,702. 2,716,517. 2,7	50,176.
	74,183.
	30,490.
	81,620.
	48,613.
BORAL LIMITED NEW 259,148.	
	58,050.
BOSTON PPTYS INC 357,431. 3	21,710.

	BEGINNING	ENDING	ENDING
DESCRIPTION	BOOK VALUE	BOOK VALUE	FMV
BOURSORAMA		365,101.	428,706.
BOUYGUES	730,117.		
BOYKIN LODGING CO	1,806,771.		
BP PLC		2,258,140.	2,441,094.
BRAZILIAN REAL	-390.		
BRE PPTYS INC		147,556.	148,225.
BREMBO SPA		493,959.	593,847.
BRENT CRUDE OIL FUTURES			
BRENT CRUDE OIL FUTURES			
BRENT CRUDE OIL FUTURES			
BRIGHTPOINT INC		569,995.	564,011.
BRISTOL MYERS SQUIBB CO		3,153,504.	3,310,644.
BRITISH LAND CO		434,626.	362,948.
BRIXTON PLC		106,484.	83,579.
BROADCOM CORP		719,766.	684,450.
BRONCO DRILLING CO INC	133,551.	465,789.	416,814.
BROOKFIELD PPTYS CORP		285,175.	258,902.
BRUNEL INTERNATION	308,624.		
BRUNSWICK CORP	2,024,973.		4 506
BRYN MAWR BK CORP		4,551.	4,596.
BT GROUP		4,624,430.	4,720,776.
BUCHER INDUSTRIES		562,137.	681,348.
BUCYRUS INTL INC NEW		858,368.	1,254,009.
BULGARI SPA	1,310,285.	1,073,078.	1,528,080.
BUMIPUTRA COMMERCE HLDS BH	1,219,606.		
BURCKHARDT COMPRESSION HOLDING		244,741.	627,635.
BUSINESS OBJECTS		888,786.	864,241.
C COR NET CORPORATION	409,830.	498,432.	504,754.
C D I CORP	193,050.		

	BEGINNING	ENDING	ENDING
DESCRIPTION	BOOK VALUE	BOOK VALUE	FMV
C+C GROUP	1,809,926.		
CABELAS INC		1,243,636.	1,195,020.
CABLEVISION SYS CORP	670,784.	386,209.	1,375,220.
CACI INTL INC	506,401.		
CADBURY SCHWEPPES	1,688,629.	966,542.	1,971,438.
CAL DIVE INTERNATIONAL INC	, ,	1,146,472.	1,513,330.
CALLAWAY GOLF CO		966,170.	1,139,840.
CALLON PETE CO DEL		1,831,915.	1,870,440.
CALSONIC CORP	1,451,566.	·	. ,
CAMECO CORP	902,508.		
CAMPER + NICHOLSON	·	103,814.	116,368.
CANADIAN APT PPTYS REIT		60,578.	56,944.
CANADIAN DOLLAR	2,296.		
CANADIAN NATURAL RES LTD		833,113.	836,010.
CANADIAN NATURAL RES LTD	981,202.		
CANADIAN WESTN BK EDMONTON	354,896.	461,805.	613,594.
CANON INC	425,946.	1,620,608.	1,615,839.
CAP GEMINI	105,518.		
CAPCOM CO		627,490.	655,573.
CAPELLA EDUCATION CO		234,000.	299,195.
CAPITAL ONE FINL CORP	2,550,740.		
CAPITAL SR LIVING CORP	215,114.	386,642.	345,714.
CAPITALAND		154,118.	206,545.
CAPITALSOURCE INC	1,107,508.	1,107,508.	1,278,680.
CARDIAC SCIENCE CORP NEW		446,179.	569,153.
CARLSBERG	358,596.		
CARNIVAL CORP	245,093.		
CARNIVAL PLC		836,343.	800,950.
CARPENTER TECHNOLOGY CORP	903,649.		

DESCRIPTION	BEGINNING BOOK VALUE	ENDING BOOK VALUE	ENDING FMV
CARREFOUR	1,086,375.	99,473.	133,089.
CARRIAGE SVCS INC	468,677.	179,212.	254,408.
CASTLE A M CO	188,272.	263,582.	441,693.
CAT OIL AG	311,964.		
CATERPILLAR INC		1,791,852.	1,785,240.
CATTLE FEEDER			
CB RICHARD ELLIS GROUP INC		1,867,215.	1,905,300.
CBIZ INC		137,704.	138,915.
CBS CORP CLASS B	2,150,096.	1,729,940.	2,177,462.
CDN IMPERIAL BK OF COMMERCE	459,689.	4,157,408.	3,997,515.
CELERIS CORP	54,496.	54,496.	43.
CELGENE CORP	983,294.		
CEMEX S.A.B DE C.C ADR	4,166,364.	2,927,583.	6,492,038.
CENTRAL GARDEN + PET CO	1,325,928.		
CENTRAL JPAN RLWY		1,591,454.	1,652,698.
CENTRO PROPS GP		1,762,371.	1,678,151.
CENTRO RETAIL GRP		109,245.	109,804.
CERADYNE INC CALIF		1,006,659.	998,460.
CERAGON NETWORKS LTD		90,653.	126,170.
CERES GROUP INC	2,944,170.		
CERIDIAN CORP NEW	2,075,505.		
CERNER CORP		1,009,794.	1,370,109.
CHAPARRAL STL CO DEL	681,623.		
CHART INDS INC		163,907.	210,456.
CHARTER	434,656.		
CHARTER HALL GROUP		15,483.	15,607.
CHARTER HALL GROUP		93,903.	125,795.
CHATTEM INC		982,114.	976,052.
CHECKFREE CORP		485,768.	480,390.

	BEGINNING	ENDING	ENDING
DESCRIPTION	BOOK VALUE	BOOK VALUE	FMV
CHEESECAKE FACTORY	417,365.		•
CHEMRING GROUP	·	517,132.	513,887.
CHESAPEAKE ENERGY CORP		6,000,963.	6,702,020.
CHESAPEAKE UTILS CORP	338,197.	506,385.	558,438.
CHEUNG KONG (HLDGS)	2,107,177.	6,479,076.	7,832,692.
CHEVRON CORP	368,512.		
CHICAGO BRDG + IRON CO N V		530,086.	803,862.
CHILDRENS PL RETAIL STORES INC	995,044.		
CHINA MOBILE LTD		2,491,293.	2,893,939.
CHINA NATIONAL BUI		476,754.	1,940,347.
CHINA O/SEAS LAND		118,236.	152,931.
CHINA RESOURCES LAND LIMITED		80,553.	96,763.
CHOFU SEISAKUSHO	528,566.	631,642.	667,395.
CHORDIANT SOFTWARE INC		221,816.	263,088.
CHRISTOPHER + BANKS CORP	560,514.		
CHUBB CORP	211,673.		
CHUBU ELEC POWER		3,157,752.	3,029,175.
CHUGAI PHARM CO	1,284,739.	1,497,793.	1,257,310.
CINEMARK HLDGS INC		583,040.	572,480.
CISCO SYS INC	1,363,617.		
CITADEL BROADCASTING CORP		2,151.	2,281.
CLEAN HBRS INC	355,988.		
CLEAR CHANNEL COMMUNICATIONS	393,677.		
CNY MSCI EMG MKTD CTF	2,815,331.	2,654,355.	4,506,586.
COACHMEN INDS INC	2,048,994.	2,048,994.	1,738,800.
COBIZ FINANCIAL INC	257,613.	414,873.	405,888.
COCA COLA CO	377,920.	2,028,623.	2,003,473.
COCOA FUTURES			

COFFEE FUTURES

COGDELL SPENCER INC COINSTAR INC COLDWATER CREEK INC COLDWATER CREEK INC COLLECTORS UNIVERSE INC 415,170. 338,199. 380,721. COLONIA REAL ESTATE AG COLLECTORS UNIVERSE INC 415,170. 338,199. 380,721. COLONIA REAL ESTATE AG 145,760. 126,371. COLUMBIA BANKCORP ORE 263,688. 263,688. 286,094. COMCAST CORP NEW 407,785. 821,825. 839,382. COMCAST CORP NEW 6,606,829. 804,814. 1,300,140. COMMERZBANK AG 2,043,896. 1,634,323. 1,942,405. COMPAL ELECTRONIC COMPAL ELECTRONIC COMPANHIA DE BEBIDAS DAS AMERS 815,427. COMPAL ELECTRONIC COMPANHIA DE BEBIDAS DAS AMERS 815,427. COMSYS IT PARTNERS INC 431,144. 192,356. 396,894. COMTECH TELECOMMUNICATIONS 595,163. 677,601. 988,746. CONNS INC 298,053. 334,152. CONCOCOPHILLIPS 2,045,999. 845,186. 855,650. CONSOLIDATED WATER CO LTD 144,336. 149,481. CONTINENTAL AG 2,618,622. 2,819,760. CONPER TITURES CORP NEW 301,808. COOPER FUTURES CORP LABORATORIES NV 301,808. COPPER FUTURES CORP LABORATORIES NV 301,808. CORN FUTURES CORN FUTURE	DECCRIPCION	BEGINNING	ENDING	ENDING
COINSTAR INC COLDWATER CREEK INC COLLECTORS UNIVERSE INC 415,170. 338,199. 380,721. COLONIA REAL ESTATE AG COLUMBIA BANKCORP ORE 263,688. 263,688. 286,094. COMCAST CORP NEW 407,785. 821,825. 839,382. COMCAST CORP NEW 6,606,829. 804,814. 1,300,140. COMMERZBANK AG 2,043,896. 1,634,323. 1,942,405. COMPANHIA DE BEBIDAS DAS AMERS COMPANHIA DE BEBIDAS DAS AMERS COMPANHIA DE BEBIDAS DAS AMERS COMTECH TELECOMMUNICATIONS 595,163. 677,601. 988,746. CONNS INC CONSOLIDATED WATER CO LTD CONSOLIDATED WATER CO LTD CONSOLIDATED WATER CO LTD CONSOLIDATED WATER CO LTD CONDERT IMMOBILIEN INVEST SE CORE LABORATORIES NV CORF FUTURES CORR FUTURES CORR FUTURES CORN FUTURES CORN FUTURES CORN FUTURES CORN FUTURES CORN FUTURES CORN FUTURES CORNING INC CORNING INC CORN FUTURES CORNING INC CORNE SAMEN CORTING INC CORP FINANC ALBA CORTINANC ALBA CORTI	DESCRIPTION	BOOK VALUE	BOOK VALUE	FMV 
COINSTAR INC COLDWATER CREEK INC COLLECTORS UNIVERSE INC 415,170. 338,199. 380,721. COLONIA REAL ESTATE AG COLUMBIA BANKCORP ORE 263,688. 263,688. 286,094. COMCAST CORP NEW 407,785. 821,825. 839,382. COMCAST CORP NEW 6,606,829. 804,814. 1,300,140. COMMERZBANK AG 2,043,896. 1,634,323. 1,942,405. COMPANHIA DE BEBIDAS DAS AMERS COMPANHIA DE BEBIDAS DAS AMERS COMPANHIA DE BEBIDAS DAS AMERS COMTECH TELECOMMUNICATIONS 595,163. 677,601. 988,746. CONNS INC CONSOLIDATED WATER CO LTD CONSOLIDATED WATER CO LTD CONSOLIDATED WATER CO LTD CONSOLIDATED WATER CO LTD CONDERT IMMOBILIEN INVEST SE CORE LABORATORIES NV CORF FUTURES CORR FUTURES CORR FUTURES CORN FUTURES CORN FUTURES CORN FUTURES CORN FUTURES CORN FUTURES CORN FUTURES CORNING INC CORNING INC CORN FUTURES CORNING INC CORNE SAMEN CORTING INC CORP FINANC ALBA CORTINANC ALBA CORTI				
COLDWATER CREEK INC COLLECTORS UNIVERSE INC 415,170. 338,199. 380,721. COLLOIDA REAL ESTATE AG COLLUMBIA BANKCORP ORE 263,688. 263,688. 286,094. COMCAST CORP NEW 407,785. 821,825. 839,382. COMCAST CORP NEW 6,606,829. 804,814. 1,300,140. COMMERZBANK AG 2,043,896. 1,634,323. 1,942,405. COMMSCOPE INC COMPAL ELECTRONIC COMPAL ELECTRONIC COMPANHIA DE BEBIDAS DAS AMERS 815,427. COMPUTERSHARE REG 1,621,917. 1,670,317. COMSYS IT PARTNERS INC 431,144. 192,356. 396,894. COMNS INC CONNOS INC CONNOS INC CONCOPHILLIPS 2,045,999. 845,186. 855,650. CONSOLIDATED WATER CO LTD CONSOLIDATED WATER CO LTD CONSOLIDATED WATER CO LTD CONVERT IMMOBILIEN INVEST SE COCOPPER FUTURES COPPER FUTURES CORE LABORATORIES NV CORE LCORP NEW CORE CORP FINANC ALBA CORNING INC CORP FINANC ALBA CORP CARRES  2,736,640. 3,293,395.	COGDELL SPENCER INC		32,392.	31,915.
COLLECTORS UNIVERSE INC COLONIA REAL ESTATE AG COLOMBIA BANKCORP ORE COLUMBIA BANKCORP ORE COMCAST CORP NEW COMCAST CORP NEW COMCAST CORP NEW COMCAST CORP NEW COMMERZBANK AG COMPAL ELECTRONIC COMPANIA DE BEBIDAS DAS AMERS COMMERZBANK AG COMPANIA DE BEBIDAS DAS AMERS COMMERZBANK AG COMPANIA DE BEBIDAS DAS AMERS COMMERZBANK AG COMPANIA DE BEBIDAS DAS AMERS COMPECH TELECOMMUNICATIONS SPS, 163. COMPANIA DE BEBIDAS COMMERZBANK AG COMMERZBANK AG CONSINC CONCOPHILLIPS CONSOLIDATED WATER CO LTD CONSOLIDATED WATER CO LTD CONSOLIDATED WATER CO LTD CONSOLIDATED WATER CO LTD CONFERT IMMOBILIEN INVEST SE CONNERT IMMOBILIEN INVEST SE CONFERT IMMOBILIEN INVEST SE CONFERT IMMOBILIEN INVEST SE CORPER FUTURES CORE LABORATORIES NV 301,808. CORPER FUTURES CORR FUTURES CORN FUTURES CORNING INC CORP FINANC ALBA 460,730.		487,145.		
COLONIA REAL ESTATE AG COLUMBIA BANKCORP ORE 263,688. 263,688. 286,094. COMCAST CORP NEW 407,785. COMCAST CORP NEW 6,606,829. COMCAST CORP NEW 6,606,829. COMMEZBANK AG 2,043,896. 1,634,323. 1,942,405. COMMSCOPE INC 1,280,520. 1,435,410. COMPAL ELECTRONIC COMPANHIA DE BEBIDAS DAS AMERS COMPUTERSHARE REG COMPUTERSHARE REG 431,144. 192,356. 396,894. COMSYS IT PARTNERS INC 431,144. 192,356. 396,894. CONNS INC CONNECH TELECOMMUNICATIONS 595,163. CONOCOPHILLIPS 2,045,999. 845,186. 855,650. CONSOLIDATED WATER CO LTD CONTENTAL AG CONWERT IMMOBILIEN INVEST SE COOPER TIRE + RUBR CO COPPER FUTURES CORE LABORATORIES NV COREL CORP NEW CORF LABORATORIES NV COREL CORP NEW CORN FUTURES CORN FUTURES CORN FUTURES CORN FUTURES CORNING INC 2,164,805. 2,736,640. 3,293,395. CORP FINANC ALBA			•	<del>-</del>
COLUMBIA BANKCORP ORE  COMCAST CORP NEW  COMCAST CORP NEW  COMCAST CORP NEW  COMCAST CORP NEW  COMMERZBANK AG  COMMERZBANK AG  COMMSCOPE INC  COMPAL ELECTRONIC  COMPANITA DE BEBIDAS DAS AMERS  COMPUTERSHARE REG  COMSYS IT PARTNERS INC  COMSYS IT PARTNERS INC  CONSYS IT PARTNERS INC  CONSOLIDATED WATER CO LTD  CONSOLIDATED WATER CO LTD  CONSOLIDATED WATER CO LTD  CONSULTER H RUBR CO  CONSULT IMMOBILIEN INVEST SE  COOPER TITE + RUBR CO  CORPET TIRE + RUBR CO  CORP FUTURES  CORE LABORATORIES NV  CORE LABORATORIES NV  CORN FUTURES  CORN FUTURES  CORN FUTURES  CONNING INC  CORP FINANC ALBA  263,688.  263,688.  286,094.  281,825.  831,825.  839,382.  841,832.  1,942,405.  844,490.  1,634,333.  1,942,405.  845,490.  1,634,333.  1,942,405.  845,490.  1,634,333.  1,942,405.  845,490.  1,634,333.  1,942,405.  845,490.  1,063,370.		415,170.	•	•
COMCAST CORP NEW COMCAST CORP NEW COMCAST CORP NEW COMCAST CORP NEW COMMERCANK AG COMPACTION COMPAL ELECTRONIC COMPAL ELECTRONIC COMPANHIA DE BEBIDAS DAS AMERS COMPUTERSHARE REG COMPUTERSHARE REG COMSYS IT PARTNERS INC COMTECH TELECOMMUNICATIONS COMTECH TELECOMMUNICATIONS SP5,163. CONTECH TELECOMMUNICATIONS SP5,163. CONCOPHILLIPS CONCOPHILLIPS CONSOLIDATED WATER CO LTD CONTINENTAL AG CONWERT IMMOBILIEN INVEST SE CONVERT IMMOBILIEN INVEST SE COOPER TITE + RUBR CO COPPER FUTURES CORE LABORATORIES NV COREL CORP NEW CORF CORP NEW CORP TUTURES CORN FUTURES CORN FUTURE		•	•	
COMCAST CORP NEW 6,606,829. 804,814. 1,300,140. COMMERZBANK AG 2,043,896. 1,634,323. 1,942,405. COMMSCOPE INC 1,280,520. 1,435,410. COMPAL ELECTRONIC 154,490. 155,541. COMPANHIA DE BEBIDAS DAS AMERS 815,427. COMPUTERSHARE REG 1,621,917. 1,670,317. COMSYS IT PARTNERS INC 431,144. 192,356. 396,894. COMTECH TELECOMMUNICATIONS 595,163. 677,601. 988,746. CONNS INC 298,053. 334,152. CONOCOPHILLIPS 2,045,999. 845,186. 855,650. CONSOLIDATED WATER CO LTD 144,336. 149,481. CONTINENTAL AG 2,618,622. 2,819,760. CONWERT IMMOBILIEN INVEST SE 70,589. 67,595. COOPER TIRE + RUBR CO 1,016,949. 1,063,370. COPPER FUTURES CORE LABORATORIES NV 301,808. COREL CORP NEW 155,200. CORN FUTURES CORN FUTURES CORN FUTURES CORN FUTURES CORNING INC 2,164,805. 2,736,640. 3,293,395. CORP FINANC ALBA 460,730.				•
COMMERZBANK AG COMMSCOPE INC COMMSCOPE INC COMPAL ELECTRONIC COMPANHIA DE BEBIDAS DAS AMERS COMPANHIA DE BEBIDAS DAS AMERS COMSYS IT PARTNERS INC COMSYS IT PARTNERS INC COMTECH TELECOMMUNICATIONS CONSINC CONSOCOPHILLIPS CONSOLIDATED WATER CO LTD CONSULDATED WATER CO LTD CONSULTER TIME THREE CO CONDERT IMMOBILIEN INVEST SE COPER TIRE + RUBR CO COPPER FUTURES CORE LABORATORIES NV CORE LABORATORIES NV CORE LABORATORIES NV CORP FUTURES CORNING INC CONP FUTURES CORNING INC CORP FINANC ALBA  1, 634, 323. 1, 942, 405. 1, 634, 323. 1, 942, 405. 1, 634, 323. 1, 942, 405. 1, 634, 323. 1, 942, 405. 1, 621, 917. 1, 670, 317. 1, 621, 917. 1, 670, 317. 1, 670, 317. 1, 670, 317. 1, 670, 317. 1, 670, 317. 1, 670, 317. 1, 670, 317. 1, 670, 317. 1, 670, 317. 1, 621, 917. 1, 670, 317. 1, 670, 317. 1, 621, 917. 1, 670, 317. 1, 670, 317. 1, 621, 917. 1, 670, 317. 1, 670, 317. 1, 621, 917. 1, 670, 317. 1, 670,				
COMMSCOPE INC COMPAL ELECTRONIC COMPANHIA DE BEBIDAS DAS AMERS COMPUTERSHARE REG COMSYS IT PARTNERS INC COMTECH TELECOMMUNICATIONS CONNS INC CONSOLIDATED WATER CO LTD CONSOLIDATED WATER CO LTD CONTINENTAL AG CONTINENTAL AG COMPERT IMMOBILIEN INVEST SE COOPER TIRE + RUBR CO COPPER FUTURES CORE LABORATORIES NV CORE CORP NEW CORN FUTURES CORN FUTURES CORN FUTURES CORNING INC CORP FINANC ALBA CORP FINANC ALBA CORP FINANC ALBA CORP FINANC ALBA CORP STINC CORP TINC CORP TIRE + RUBR CO CORP TIRE + RUBR CO CORP FINANC ALBA CORP FINANC ALBA CORP STINC CORP TIRE + RUBR CO CORP FINANC ALBA CORP STINC CORP STI			· · · · · · · · · · · · · · · · · · ·	•
COMPAL ELECTRONIC COMPANHIA DE BEBIDAS DAS AMERS COMPUTERSHARE REG COMSYS IT PARTNERS INC COMSYS IT PARTNERS INC COMSYS IT PARTNERS INC COMSYS IT PARTNERS INC CONNS INC CONNS INC CONNS INC CONCOPHILLIPS CONSOLIDATED WATER CO LTD CONSOLIDATED WATER CO LTD CONWERT IMMOBILIEN INVEST SE COOPER TIRE + RUBR CO COPPER FUTURES CORE LABORATORIES NV CORE LABORATORIES NV CORN FUTURES CORN F		2,043,896.		
COMPANHIA DE BEBIDAS DAS AMERS  COMPUTERSHARE REG  COMSYS IT PARTNERS INC  431,144.  COMTECH TELECOMMUNICATIONS  595,163.  CONS INC  CONCOPHILLIPS  CONCOPHILLIPS  CONSOLIDATED WATER CO LTD  CONTINENTAL AG  CONWERT IMMOBILIEN INVEST SE  COOPER TIRE + RUBR CO  COPER FUTURES  CORE LABORATORIES NV  CORE LABORATORIES NV  CORE LABORATORIES NV  CORN FUTURES  CONN FUTURES  CORN FUTURES				
COMPUTERSHARE REG  COMSYS IT PARTNERS INC  COMSYS IT PARTNERS INC  COMTECH TELECOMMUNICATIONS  595,163.  CONNS INC  CONOCOPHILLIPS  CONSOLIDATED WATER CO LTD  CONTINENTAL AG  CONWERT IMMOBILIEN INVEST SE  COOPER TIRE + RUBR CO  COPPER FUTURES  CORE LABORATORIES NV  COREL CORP NEW  CORN FUTURES  CORN FINANC ALBA  1, 621, 917. 1, 670, 317. 1, 670, 601. 1, 677			154,490.	155,541.
COMSYS IT PARTNERS INC 431,144. 192,356. 396,894. COMTECH TELECOMMUNICATIONS 595,163. 677,601. 988,746. CONNS INC 298,053. 334,152. CONOCOPHILLIPS 2,045,999. 845,186. 855,650. CONSOLIDATED WATER CO LTD 144,336. 149,481. CONTINENTAL AG 2,618,622. 2,819,760. CONWERT IMMOBILIEN INVEST SE 70,589. 67,595. COPER TIRE + RUBR CO 1,016,949. 1,063,370. COPPER FUTURES CORE LABORATORIES NV 301,808. COREL CORP NEW 155,200. CORN FUTURES CORN FU		815,427.		
COMTECH TELECOMMUNICATIONS 595,163. 677,601. 988,746.  CONNS INC 298,053. 334,152.  CONOCOPHILLIPS 2,045,999. 845,186. 855,650.  CONSOLIDATED WATER CO LTD 144,336. 149,481.  CONTINENTAL AG 2,618,622. 2,819,760.  CONWERT IMMOBILIEN INVEST SE 70,589. 67,595.  COOPER TIRE + RUBR CO 1,016,949. 1,063,370.  COPPER FUTURES  CORE LABORATORIES NV 301,808.  COREL CORP NEW 155,200.  CORN FUTURES  CORN FUTURES  CORN FUTURES  CORN FUTURES  CORNING INC 2,164,805. 2,736,640. 3,293,395.  CORP FINANC ALBA			·	1,670,317.
CONNS INC CONOCOPHILLIPS 2,045,999. 298,053. 334,152. CONOCOPHILLIPS 2,045,999. 845,186. 855,650. 149,481. CONTINENTAL AG 2,618,622. 2,819,760. CONWERT IMMOBILIEN INVEST SE COOPER TIRE + RUBR CO 1,016,949. 1,063,370. COPPER FUTURES CORE LABORATORIES NV 301,808. COREL CORP NEW 155,200. CORN FUTURES CORN		•		
CONOCOPHILLIPS 2,045,999. 845,186. 855,650.  CONSOLIDATED WATER CO LTD 144,336. 149,481.  CONTINENTAL AG 2,618,622. 2,819,760.  CONWERT IMMOBILIEN INVEST SE 70,589. 67,595.  COOPER TIRE + RUBR CO 1,016,949. 1,063,370.  COPPER FUTURES  CORE LABORATORIES NV 301,808.  COREL CORP NEW 155,200.  CORN FUTURES  CORN FUTURES  CORN FUTURES  CORNING INC 2,164,805. 2,736,640. 3,293,395.  CORP FINANC ALBA 460,730.	COMTECH TELECOMMUNICATIONS	595,163.		988,746.
CONSOLIDATED WATER CO LTD  CONTINENTAL AG  CONWERT IMMOBILIEN INVEST SE  COOPER TIRE + RUBR CO  COPPER FUTURES  CORE LABORATORIES NV  COREL CORP NEW  CORN FUTURES  CORNING INC  CORP FINANC ALBA  149,481.  2,618,622.  2,819,760.  67,595.  1,016,949.  1,063,370.  2,164,805.  2,736,640.  3,293,395.			298,053.	
CONTINENTAL AG  CONWERT IMMOBILIEN INVEST SE  COOPER TIRE + RUBR CO  COPPER FUTURES  CORE LABORATORIES NV  COREL CORP NEW  CORN FUTURES  CORN FUTURES  CORN FUTURES  CORN FUTURES  CORNING INC  CORP FINANC ALBA  2,618,622.  2,819,760.  67,595.  67,595.  1,016,949.  1,063,370.  2,164,805.  2,736,640.  3,293,395.		2,045,999.	845,186.	855,650.
CONWERT IMMOBILIEN INVEST SE 70,589. 67,595.  COOPER TIRE + RUBR CO 1,016,949. 1,063,370.  COPPER FUTURES  CORE LABORATORIES NV 301,808.  COREL CORP NEW 155,200.  CORN FUTURES  CORN FUTURES  CORN FUTURES  CORNING INC 2,164,805. 2,736,640. 3,293,395.  CORP FINANC ALBA 460,730.			•	
COOPER TIRE + RUBR CO COPPER FUTURES CORE LABORATORIES NV 301,808. COREL CORP NEW 155,200. CORN FUTURES CORN FUTURES CORN FUTURES CORNING INC 2,164,805. 2,736,640. 3,293,395. CORP FINANC ALBA 460,730.				2,819,760.
COPPER FUTURES  CORE LABORATORIES NV 301,808.  COREL CORP NEW 155,200.  CORN FUTURES  CORN FUTURES  CORNING INC 2,164,805. 2,736,640. 3,293,395.  CORP FINANC ALBA 460,730.			•	67 <b>,</b> 595.
CORE LABORATORIES NV 301,808.  COREL CORP NEW 155,200.  CORN FUTURES  CORN FUTURES  CORNING INC 2,164,805. 2,736,640. 3,293,395.  CORP FINANC ALBA 460,730.			1,016,949.	1,063,370.
COREL CORP NEW 155,200.  CORN FUTURES  CORN FUTURES  CORNING INC 2,164,805. 2,736,640. 3,293,395.  CORP FINANC ALBA 460,730.				
CORN FUTURES CORN FUTURES CORNING INC CORP FINANC ALBA  2,164,805. 2,736,640. 3,293,395.		•		
CORN FUTURES CORNING INC 2,164,805. 2,736,640. 3,293,395. CORP FINANC ALBA 460,730.	COREL CORP NEW	155,200.		
CORNING INC 2,164,805. 2,736,640. 3,293,395. CORP FINANC ALBA 460,730.	CORN FUTURES			
CORP FINANC ALBA 460,730.	CORN FUTURES			
•	CORNING INC	2,164,805.	2,736,640.	3,293,395.
CORPOR DERMOEST 490,087. 674,452.	CORP FINANC ALBA	460,730.		
•	CORPOR DERMOEST		490,087.	674,452.

	BEGINNING	ENDING	ENDING
DESCRIPTION	BOOK VALUE	BOOK VALUE	FMV
COSCO CORPORATION	200,696.		
COSEL CO		486,893.	398,931.
COSTCO WHSL CORP NEW	246,651.		
COTTON FUTURES			
COUNTRYWIDE FINL CORP	13,494,038.		
COVENANT TRANS INC	671,965.	1,418,051.	1,241,243.
CREDIT SUISSE FIRST BOSTON YAG	1,157,677.		
CREDIT SUISSE GRP	1,688,123.	9,859,287.	11,225,573.
CRH	308,443.		
CRH	1,482,590.		
CROCS INC		1,292,536.	1,428,596.
CROWN HLDGS INC	1,189,648.		
CRUDE OIL FUTRUES			
CRUDE OIL FUTURES			
CRUDE OIL FUTURES		4 507 000	4 600 760
CSL	400 000	4,587,200.	4,680,760.
CTS EVENTIM AG	408,282.	454 540	442 576
CUTERA INC		454,540.	443,576.
CYBERSOURCE CORP DEL D + S EUROPE AG		140,281.	136,278.
D CARNEGIE + CO AB	250 062	540,180.	750,402.
DAE DUCK ELECTRNC	358,063. 67,377.	67,377.	99 017
DAEDUCK GDS	649,309.	324,654.	88,917.
DAIICHI SANKYO	233,819.	324,634.	382,460.
DAIMLERCHRYSLER AG	461,994.	1 962 946	2 200 412
DAIWA SECURITIES GROUP INC	594,340.	1,863,846. 2,783,423.	3,390,413.
DANAHER CORP	901,334.	2,703,423.	3,151,328.
DANISH KRONE	2,373.		
DARWIN PROFESSIONAL UNDERWRTRS	51,740.	57,412.	85,578.
PITALITA LIVOLDOCTORAD ONDERMICINO	JI, /4U.	31,412.	00,010.

DESCRIPTION	BEGINNING BOOK VALUE	ENDING BOOK VALUE	ENDING FMV
DAMITMA INC	104 000	1 200 072	1 202 244
DAVITA INC	104,889. 433,749.	1,289,972.	1,282,344.
DBS GROUP HLDGS	· · · · · · · · · · · · · · · · · · ·		
DEARBORN BANCORP INC	328,737. 639,643.	319,700.	401 330
DECEUNINCK	639,643.	573,919.	401,320.
DEEP SEA SUPPLY PL	77 521	5/3,919.	1,013,199.
DELIA S INC NEW	77,531.	17 107 025	15 260 465
DELL INC	18,459,023.	17,197,935.	15,368,465.
DEMAG CRANES AG	352 730	515,890.	603,467.
DEPFA BANK PLC	352,738.	220 750	222 222
DERWENT LONDON PLC		239,758.	220,899.
DEUTSCHE BANK AG		5,216,683.	5,101,194.
DEUTSCHE BOERSE AG	470 051	28,407.	27,146.
DEUTSCHE EUROSHOP	470,251.		
DEUTSCHE POST AG	523,687.	0.63 .010	007 174
DEUTSCHE WOHNEN AG BR	050 500	263,910.	207,174.
DEVON ENERGY CORPORATION NEW	259,538.	710,240.	720,268.
DIAGEO	2,503,246.	1,535,080.	2,968,992.
DIAMONDROCK HOSPITALITY CO		966,544.	1,006,852.
DIGITAL RLTY TR INC	4 660 011	189,794.	203,472.
DIRECTV GROUP INC	4,660,211.	2,926,931.	5,853,763.
DISCOVERY HLDG CO	3,318,947.	1,759,919.	2,740,408.
DISH NETWORK CORP	6 010 670	2,486,760.	2,298,610.
DISNEY WALT CO	6,819,678.	3,823,861.	6,160,051.
DMT S.P.A.	592,193.	428,705.	615,506.
DOLLAR THRIFTY AUTOMOTIVE GRP	363,919.	663,495.	1,163,940.
DOMTAR CORP	275 254	557,286.	622,778.
DOMTAR INC	975,251.	500 051	
DONEGAL GROUP INC	476,970.	503,271.	459,412.
DORE HOLDINGS LTD		138,643.	135,382.

	BEGINNING	ENDING	ENDING
DESCRIPTION	BOOK VALUE	BOOK VALUE	FMV
<del></del>			
DOUBLE TAKE SOFTWARE		92,445.	131,280.
DOUGLAS EMMETT INC		82,697.	77,931.
DRAKA HLDGS		968,537.	1,476,827.
DRIL QUIP INC		1,231,916.	1,177,690.
DSP GROUP INC	340,298.		· · ·
DUFSA		284,141.	527,993.
DUKE ENERGY HLDG CORP		476,928.	444,690.
DYDO DRINCO INC	502,213.	251,106.	324,669.
DYNAMEX INC		85,347.	89,355.
DYNAMIC MATLS CORP	235,224.		
DYNCORP INTL INC	219,250.		
E ON AG		2,606,612.	2,695,158.
EAGLE BULK SHIPPING INC	121,215.	114,750.	183,762.
EAGLE MATLS INC	241,391.		
EBAY INC	440,521.		
ECLIPSYS CORP	1,121,443.	928,008.	1,207,800.
ECOLLEGE COM	268,800.	823,691.	1,457,375.
EDIPRESSE SA	467,553.		
EFUNDS CORP	906,798.		
EGANAGOLDPFEIL		447,017.	492,731.
EGIS GYOGYSZERGYAR	260,281.		
ELDORADO GOLD CORP	500,447.		
ELECTROLUX AB		3,810,307.	3,651,170.
ELECTRONIC DATA SYS CORP NEW		507,470.	489,296.
EMC CORP		464,438.	494,402.
EMCOR GROUP INC		1,073,049.	1,334,070.
EMENTOR		976,057.	1,534,377.
EMERGING MKT LOCAL CUR		3,592,469.	3,797,620.
EMERSON ELEC CO		1,200,072.	1,160,640.

DDGCD I DUI ON	BEGINNING	ENDING	ENDING
DESCRIPTION	BOOK VALUE	BOOK VALUE	FMV
EMERSON RADIO CORP	268,375.		
EMMIS COMMUNICATIONS CORP	1,340,241.	1,574,841.	1,049,940.
EN JAPAN INC	130,956.		
ENCANA CORP	148,812.		
ENDURANCE SPECIALTY HOLDINGS	1,163,154.	888,520.	1,101,100.
ENEL		4,204,308.	4,006,849.
ENERGY METALS CORP		721,809.	617,344.
ENI		5,148,190.	5,286,385.
ENTEGRIS INC	1,918,824.	932,382.	1,342,440.
EQUEST BALKAN PROP		125,744.	142,920.
EQUITY INNS INC	97,545.		
EQUITY LIFESTYLE PPTYS INC		189,617.	185,275.
ERICSSON L M TEL CO	530,172.		
ERICSSON (LM) TEL		2,714,471.	3,015,426.
ES CON JAPAN LTD	735,543.		
ESPRIT HOLDINGS		438,010.	461,873.
ESSEX PROPERTY TRUST		329,689.	302,380.
ESSILOR INTL	492,698.		
ESTERLINE TECHNOLOGIES CORP	609,588.		
EURO CURRENCY	2,899,026.		
EUROCASTLE INV		85 <b>,</b> 577.	69,364.
EUROCOMMERCIAL PROP		51,795.	51,753.
EVS BROADCAST EQUITY	274,602.		
EXIDE TECHNOLOGIES FORMERLY	2,469,518.		
EXPEDITORS INTL WA INC	20,820.		
EXPONENT INC	753,908.	611,236.	910,459.
EXPRESS SCRIPTS INC		1,257,123.	1,260,252.
EXTREME NETWORKS INC	1,140,632.	1,455,489.	1,231,200.
EXXON MOBIL CORP	316,469.		

	BEGINNING	ENDING	ENDING
DESCRIPTION	BOOK VALUE	BOOK VALUE	FMV 
EZRA HOLDING		575,249.	640,884.
FAIRCHILD SEMICONDUCTOR INTL	460,964.		
FAIRFAX FINL HLDGS LTD	3,337,982.	3,337,982.	6,229,275.
FANUC	322,547.		
FARGO ELECTRONICS INC	340,620.		
FARO TECHNOLOGIES INC		390,299.	375,948.
FEDERAL AGRIC MTG CORP	368,706.	480,096.	645,389.
FEDERAL NATL MTG ASSN	2,477,965.		
FEDERAL RLTY INVT TR		340,850.	316,766.
FEDERATED DEPT STORES INC DE	2,312,301.		
FEDERATED DEPT STORES INC DEL	123,612.		
FEI CO	1,206,916.	632,383.	1,006,260.
FELCOR LODGING TR INC		205,373.	229,064.
FFP FONC FIN PART	474,717.	1,235,870.	1,478,771.
FIBERTOWER CORP		54,135.	46,881.
FIFTH THIRD BANCORP	333,653.		
FILINVEST LAND		386,335.	507,233.
FIRST URANIUM CORP		422,517.	402,902.
FIVE STAR QUALITY CARE INC	298,757.		
FKP		118,677.	134,946.
FLANDERS CORP		218,062.	226,380.
FLINT ENERGY SVCS LTD	501,532.		
FLUOR CORP NEW	263,918.		
FMC TECHNOLOGIES INC	586,116.	576,802.	1,267,520.
FORCE PROTN INC		593,496.	650,160.
FOREST LABS INC	1,589,982.		
FORRESTER RESH INC	180,455.		
FORTIS		2,455,391.	2,541,009.
FORTRESS INVESTMENT		473,113.	416,850.

DEGCD I DELOY	BEGINNING	ENDING	ENDING FMV
DESCRIPTION	BOOK VALUE	BOOK VALUE	
FORWARD AIR CORP		512,822.	518,168.
FORZANI GROUP LTD		270,404.	403,788.
FOSSIL INC	1,093,847.	268,098.	256,563.
FOUNDRY NETWORKS INC	265,113.	•	•
FP CORPORATION	248,031.		
FRANCE TELECOM	231,218.		
FRANKLIN BANK CORP	244,890.	176,587.	157,940.
FRAPORT AG	519,863.	·	·
FRED OLSEN ENERGY	136,795.		
FREDS INC	241,558.		
FREEPORT MCMORAN COPPER + GOLD	440,559.		
FREESCALE SEMICONDUCTOR INC	1,859,844.		
FRONTIER AIRLS HLDGS INC	3,535,005.	3,350,818.	2,087,119.
FROZEN FOOD EXPRESS INDS INC	420,292.		
FU JI FOOD + CATER	309,251.		
FUBON FINANCIAL HL	405,308.		
FUJI OIL CO	251,770.		
FUJIFILM HOLDINGS	531,564.		
FURNITURE BRANDS INTL INC	311,566.		
FURSY	129,746.	129,746.	630,298.
GALENICA AG	337,411.	360,006.	669,690.
GALLAGHER ARTHUR J + CO	1,082,402.		
GARDNER DENVER INC	528,630.		
GAS OIL FUTR (ICE)			
GAS OIL FUTURES			
GAS OIL FUTURES			
GAZ DE FRANCE		678,586.	699,280.
GAZPROM O A O	345,984.		
GECINA		74,832.	66,987.

	BEGINNING	ENDING	ENDING
DESCRIPTION	BOOK VALUE	BOOK VALUE	FMV
GEMINA	785,162.		
GEMTEK TECHNOLOGY		468,096.	473,072.
GENERAL ELEC CO	2,872,553.	830,518.	845,988.
GENERAL GROWTH PPTYS INC	296,676.	1,381,541.	1,212,555.
GENERAL MTRS CORP	5,703,816.	5,703,816.	4,460,400.
GENERAL MTRS CORP	387,222.	, ,	• •
GENERALE CABLE CORP	·	2,904,758.	3,030,000.
GENESEE + WYO INC		737,509.	805,680.
GENTIVA HEALTH SVCS INC		414,004.	425,272.
GENZYME CORP		2,312,902.	2,389,240.
GEO CO LTD		1,159,306.	993,425.
GEO GROUP INC		1,342,077.	1,373,520.
GEORGE FISCHER AG	376,220.	3,098,498.	3,569,884.
GETTY IMAGES INC	393,092.		
GEWISS SPA ORD SHS	205,410.	102,705.	266,740.
GIGAS K S DENKI	737,275.		
GIVAUDAN AG	1,080,776.	384,609.	928,035.
GLAXOSMITHKLINE	1,969,870.	4,174,804.	4,848,486.
GLAXOSMITHKLINE PLC	1,802,474.	997,798.	1,298,776.
GLOBAL IMAGING SYS INC	991,719.		
GMARKET INC		193,992.	118,173.
GODO STEEL	752,192.		
GOLD 1000Z FUTURES			
GOLD FIELDS LTD NEW	183,173.		
GOLD FUTURES			
GOLDCORP INC		1,467,596.	1,471,149.
GOLDEN WEST FINL CORP DEL	325,408.		
GOLDMAN SACHS GROUP INC	226,383.		
GOODMAN GLOBAL INC	308,410.		

350,144.

102,627.

HAMMERSON PLC

HANDLEMAN CO DEL

# FORM 990PF, PART II - CORPORATE STOCK

BEGINNING ENDING ENDING BOOK VALUE FMV BOOK VALUE DESCRIPTION 254,964. 260,159. GOODMAN GROUP 427,894. GOODRICH CORP 422,437. GOOGLE INC 692,011. 668,232. GPT GROUP 372,164. 329,532. GRAFTECH INTL LTD 641,502. 406,312. 410,818. GRAHAM CORP 955,358. GRANITE CONSTR INC 175,337. 172,797. GREAT PORTLAND EST 347,648. GREENBRIER COS INC 900,755. 900,101. GREENHILL + CO INC 432,353. 273,797. GREETOWN CHINA HLDGS GRIFFON CORP 491,403. 476,932. 1,558,480. 748,340. GRIFOLA SA 292,606. 300,769. GRONTMIJ NV 1,169,860. 1,190,905. GROUP 1 AUTOMOTIVE INC 595,288. GROUPE STERIA 145,233. GRUPO AEROPORTUARIO DEL PACIFI 342,993. 119,689. 181,493. GRUPO MODELO SA DE CV 164,923. 241,402. GUANGZHOU R+F PROP 2,930,440. 2,505,960. GUESS INC GUJARAT AMBUJA CEMENTS LTD 258,000. 84,000. GULFPORT ENERGY CORP 447,527. 487,468. GUOCO GROUP 968,203. 1,067,262. GYRUS GROUP H + E EQUIP SVCS INC 40,741. 713,505. 752,323. HAEMONETICS CORP MASS 521,009. 393,444. HAITIAN INTL HLDGS

330,867.

93,450.

357,410.

	BEGINNING	ENDING	ENDING
DESCRIPTION	BOOK VALUE	BOOK VALUE	FMV
HANG LUNG PROP	376,865.	1,348,379.	1,920,100.
HANKOOK TIRE MANFT	314,520.		
HARLEY DAVIDSON INC	3,681,755.	1,395,698.	1,728,690.
HARMONY GOLD MNG	818,173.		
HARTMARX CORP	370,534.	465,950.	528,411.
HASBRO INC		2,209,178.	2,132,739.
HAVERTY FURNITURE COS INC	2,415,501.	2,415,501.	2,352,672.
HAW PAR CORP LTD	484,113.	242,057.	628,476.
HBOS	350,528.		
HEALTHCARE RLTY TR		30,903.	30,558.
HEALTHCARE SVCS GROUP INC		190,787.	203,550.
HEALTHEXTRAS INC		373,424.	408,204.
HEARTLAND PMT SYS INC	112,687.	203,067.	243,439.
HEATING OIL FUTURES			
HEATING OIL FUTURES			
HEINEKEN HOLDING	791,180.	189,031.	387,623.
HEINEKEN NV	308,712.		
HEIWA REAL ESTATE		92,647.	102,255.
HELLENIC EXCHANGES SA HOLDING		674,029.	788,064.
HELMERICH AND PAYNE INC		2,576,553.	2,883,188.
HEMTEX AB	425,560.	274,993.	316,400.
HENKEL KGAA	2,847,982.	1,727,883.	2,330,914.
HENRY JACK + ASSOC INC	368,539.		
HERCULES INC		1,221,691.	1,257,600.
HERCULES OFFSHORE INC	97,210.		
HESS CORP		2,597,549.	3,071,816.
HEWITT ASSOCS INC	1,285,087.	1,119,956.	1,216,000.
HEWLETT PACKARD CO	288,394.		
HEXCEL CORP NEW		874,347.	958,685.

DECCRIPTON	BEGINNING	ENDING	ENDING
DESCRIPTION	BOOK VALUE	BOOK VALUE	FMV 
HFA HOLDING		396,990.	447,218.
HIRCO PLC		164,854.	160,508.
HIROSE ELECTRIC		774,877.	840,585.
HISAMITSU PHARM CO	1,500,538.		
HITACHI		1,418,577.	1,381,635.
HO BEE INVESTMENT		550,545.	683,743.
HOGY MEDICAL CO	428,156.		
HOKUHOKU FINANCIAL GROUP INC	951,189.		
HOLCIM	422,132.		
HOLLY CORP		1,276,812.	1,357,677.
HOME DEPOT INC	333,114.		
HOME DIAGNOSTICS INC DEL		98,307.	102,752.
HOMESERVE PLC	451,064.		
HONDA MOTOR CO	84,540.	3,377,048.	3,523,624.
HONEYS CO LTD	342,168.		
HONG KONG DOLLAR	25,760.		
HONG KONG LAND HLD		412,329.	463,500.
HONG KONG MSCI CTF	3,059,594.	2,334,568.	2,945,977.
HONGGUO INTL HLDGS	154,617.	220,540.	454,739.
HOOKER FURNITURE CORP	369,587.		
HORNBACH HLDG AG	406,239.	406,239.	619,720.
HORNBECK OFFSHORE SVCS INC NEW	1,030,397.	698,761.	736,440.
HOST HOTELS + RESORTS INC		385 <b>,</b> 057.	366,452.
HOT TOPIC INC	1,134,569.		
HOUSTON EXPL CO	416,928.		
HOYA CORP	161,590.		
HSBC HLDGS	3,372,157.		
HUABAO INTL HLDG		331,612.	609,377.
HUB GROUP INC	438,675.	546,581.	942,288.

DEGCD I DILLON	BEGINNING	ENDING	ENDING
DESCRIPTION	BOOK VALUE	BOOK VALUE	FMV 
HUB INTL LTD	203,445.		
HUDSON CITY BANCORP INC	349,916.		
HUMANA INC	1,708,352.		
HUTCHINSON TECHNOLOGY INC	1,136,773.	1,390,961.	1,090,980.
HUTCHISON TELECOM	1,091,501.		, ,
HUTCHISON WHAMPOA	•	1,533,633.	1,589,174.
IBERDROLA SA	414,258.		
ICADE		119,565.	123,818.
ICHIYOSHI SECS CO	152,731.		
ICON PUB LTD CO	338,216.	1,631,120.	2,029,536.
ICONIX BRAND GROUP INC		1,338,396.	1,439,234.
ICT GROUP INC	122,400.		
ICU MEDICAL INC	172,989.		
IDR MSCI EMG MKTS CTF	467,415.	355,231.	549,773.
IG GROUP HLDGS	633,274.	2,561,853.	3,075,825.
IGATE CORP		73,412.	82,606.
IGB CORP BERHAD		41,401.	38,462.
IGUATEMI EMP SHOPP		96,488.	108,105.
IHS INC		83,750.	115,000.
IKANOS COMMUNICATIONS		13,157.	12,815.
ILLINOIS TOOL WKS INC	775,792.		
ILLUMINA INC		339,705.	446,490.
IMCLONE SYS INC	323,592.		
IMMOFINANZ AG		1,233,842.	1,136,713.
IMPERIAL TOBACCO		4,333,155.	4,604,946.
IMTECH NV	715,417.	890,981.	1,249,463.
INDITEX	104,705.		
INDOSAT	004 505	1,581,413.	1,823,741.
INDUSTRIAS PENOLES	391,628.	182,978.	393,197.

DESCRIPTION	BEGINNING BOOK VALUE	ENDING BOOK VALUE	ENDING FMV
			<del></del>
INFICON AG		224,067.	221,210.
INFINITY PPTY + CAS CORP		404,396.	426,132.
INFOCROSSING INC		23,742.	24,011.
INFOSYS TECHNOLOGIES LTD	449,694.		
ING GROEP NV	375,021.		
INGENICO	813,611.		
INR MSCI EMG MKTS CTF	1,831,903.	1,390,674.	2,251,472.
INSIGHT ENTERPRISES INC	1,228,497.	1,140,615.	1,354,200.
INTEGRATED DEVICE TECHNOLOGY		1,158,404.	1,129,980.
INTEGRATED SILICON SOLUTION	2,638,800.	2,638,800.	2,394,000.
INTEL CORP	749,436.	2,301,780.	2,858,328.
INTERFACE INC		489,130.	624,266.
INTERMEC INC		1,288,112.	1,442,670.
INTERNATIONAL BUSINESS MACHS	414,437.	739,482.	740,960.
INTERNATIONAL PAPER CO	69,626.		
INTERNATIONAL POWER		1,748,581.	2,376,969.
INTERNET INITIATIV		263,813.	225,693.
INTERSTATE HOTELS + RESORTS IN	300,590.	152,651.	169,128.
INTERWOVEN INC	1,268,884.		
INTRUM JUSTITIA NV		704,195.	681,686.
INVENTIV HEALTH INC	494,920.		
IOI CORP	352,211.		
IRIS INTL INC	234,164.		
ISHARES TR		1,244,516.	1,208,700.
ITALCEMENTI DI RISP	590,154.	415,157.	1,505,755.
ITALMOBILIARE		120,354.	121,813.
ITALMOBILIARE	490,562.	267,692.	1,409,002.
ITC LTD	308,062.		
ITOCHU CORP		4,073,579.	4,266,829.

DECCRIPMION	BEGINNING	ENDING	ENDING
DESCRIPTION	BOOK VALUE	BOOK VALUE	FMV 
ITT CORP NEW	1,316,414.	1,662,435.	2,301,036.
IVG IMMOBILEN AG		37,137.	39,071.
J CREW GROUP INC	183,599.		
JABIL CIRCUIT INC	291,704.		
JACK IN THE BOX INC		1,252,611.	1,170,510.
JAPAN ASIA INVESTM	151,044.		
JAPAN MSCI CTF	44,366,523.	32,943,923.	36,093,442.
JAPAN REAL ESTATE		260,745.	293,534.
JAPAN RETAIL FUND		41,101.	34,657.
JAPAN TOBACCO INC	1,324,189.		
JAPANESE YEN	-425,583.		
JARDINE MATHESON	1,466,572.	2,241,779.	2,741,760.
JAYA HOLDINGS	189,974.		
JDS UNIPHASE CORP		465,423.	474,079.
JFE HOLDING INC		1,954,128.	2,018,503.
JHSF PARTICIPACOES		41,578.	60,748.
JLG INDS INC	1,017,302.		
JM AB		74,846.	280,254.
JM BYGG + FASTIGH	393,382.		
JO ANN STORES INC	2,620,720.		
JOINT CORPORATION ORD SHS	592,567.	2,389,039.	1,955,448.
JONES LANG LASALLE INC		1,243,740.	1,237,150.
JPMORGAN CHASE + CO	2,853,050.	2,443,288.	2,281,753.
JSE LIMITED		487,124.	776,589.
JSR CORP	946,254.		
JULIUS BAER HLDG	2,049,633.		
JULIUS BAER HLDGS		1,383,710.	3,245,329.
JZ EQUITY PARTNERS	135,358.		
K V PHARMACEUTICAL COMPANY		659,079.	740,928.

	BEGINNING	ENDING	ENDING
DESCRIPTION	BOOK VALUE	BOOK VALUE	FMV
			<b></b>
K2 INC	1,264,928.		
KADANT INC		265,108.	274,560.
KAISER ALUM CORP		681,223.	699,648.
KANTO DENKA KOGYO	822,997.		
KAPPAHL HOLDING AB	455,943.		
KAUFMAN + BROAD		607,346.	664,247.
KAUFMAN SHORT TERM CASH	76,173,258.		
KCI KONECRANES OYJ	334,551.		
KDDI CORP	3,964,670.	3,464,080.	5,115,964.
KEITHLEY INSTRS INC		353,236.	338,850.
KELLY SVCS INC	91,838.		
KENEXA CORP		621,169.	720,261.
KENSEY NASH CORP	369,552.	405,872.	439,684.
KERRY PROPERTIES		153,822.	182,133.
KEY ENERGY SVCS INC		1,123,894.	1,260,040.
KEY TECHNOLOGY INC	436,415.		
KEYENCE CORP		1,172,196.	1,177,554.
KEYSTONE AUTOMOTIVE INDS INC	327,520.	422,241.	525,399.
KFORCE INC	152,150.		
KIMBERLEY DIAMOND	82,449.		
KIMBERLY CLARK MEX	392,545.		
KINGFISHER	347,253.		
KIRBY CORP	851,706.	1,124,180.	1,378,201.
KLA TENCOR CORP	1,048,296.		
KLOVERN AB		186,282.	158,665.
KOBE STEEL		378 <b>,</b> 791.	401,700.
KONICA MINOLTA HOLDINGS INC		565,684.	589,174.
KONINKLIJKE KPN NV	416,944.	3,685,971.	3,840,962.
KONINKLIJKE PHILIPS ELECTRS N	3,897,490.	2,190,018.	4,993,760.

	BEGINNING	ENDING	ENDING
DESCRIPTION	BOOK VALUE	BOOK VALUE	FMV 
KONTRON AG	385,661.	285,318.	460,894.
KOOKMIN BANK		2,245,608.	2,160,267.
KOOKMIN BK NEW	2,160,599.		
KOREA GAS	306,423.		
KOREA WON	5.		
KOSE CORP		487,957.	480,424.
KOWLOON DEVMT		1,406,762.	1,398,585.
KRAFT FOODS INC	408,073.		
KRW MSCI EMG MKTS CTF	5,359,460.	4,085,820.	5,551,078.
KT + G CORPORATION		779,510.	783,461.
KT CORP	619,201.		
KUEHNE + NAGEL AG	529,654.	111,262.	749,178.
KWG PROPERTY HLDGS		10,352.	10,243.
L 1 IDENTITY SOLUTIONS INC		508,322.	488,551.
LABORATORY CORP AMER HLDGS	1,855,356.	1,309,166.	3,639,090.
LADISH COMPANY INC	391,427.	513,316.	740,890.
LAFARGE	329,146.		
LAKELAND INDS INC	645,561.	395,032.	333,388.
LAND SECS GP		618,273.	489,589.
LANDEC CORP	347,899.	141,895.	234,500.
LASALLE HOTEL PPTYS		247,064.	236,639.
LAURENT PERRIER	287,296.	130,358.	422,125.
LEAD FUTURES			
LEADINGSIDE INC			3.
LEAN HOGS FUTURES			
LEAN HOGS FUTURES			
LEAN HOGS FUTURES			
LECG CORP	309,515.		
LECROY CORP		85,008.	87,480.

DEGGD I DELON	BEGINNING	ENDING	ENDING
DESCRIPTION	BOOK VALUE	BOOK VALUE	FMV
LEGGETT + PLATT INC	479,638.	1,142,500.	1,102,500.
LEND LEASE CORP		36,880.	40,000.
LEOPALACE21		1,470,395.	1,486,344.
LEVEL 3 COMMUNICATIONS INC		4,705,000.	8,994,094.
LEXMARK INTL INC	1,195,497.		
LG PHILIPS LCD CO LTD	229,556.		
LI NING CO LTD		417,254.	727,561.
LIBERTY GLOBAL INC	107,736.		
LIBERTY GLOBAL INC	103,193.		
LIBERTY MEDIA CORP	104,545.		
LIBERTY MEDIA CORP NEW	65,371.		
LIBERTY MEDIA CORP NEW		3,418,185.	5,519,192.
LIBERTY MEDIA HLDG CORP	4,676,909.		
LIBERTY MEDIA HLDG CORP	3,418,185.		
LIG NON LIFE INSURANCE		655,629.	909,530.
LILLY ELI + CO		474,000.	447,040.
LIMITED BRANDS INC		1,859,973.	1,929,735.
LIN TV CORP	1,880,779.	992,145.	1,279,080.
LINCARE HLDGS INC	332,770.		
LINDEX AB	611,349.		
LINEAR TECHNOLOGY CORP	391,294.		
LIVE CATTLE FUTURES			
LIVE CATTLE FUTURES			
LIVE NATION INC		3,672,287.	3,967,974.
LIVEPERSON INC		218,753.	156,220.
LLOYDS TSB GROUP		1,254,667.	1,231,656.
LME ALUM HG FUTURES			
LME COPPER FUTURES			

LME LEAD FUTURES

DESCRIPTION	BEGINNING BOOK VALUE	ENDING BOOK VALUE	ENDING FMV
LMI AEROSPACE INC		347,758.	454,223.
LO JACK CORP	335,984.	344,337.	448,029.
LOGITECH INTL	•	820,475.	823,774.
LOREAL	1,909,940.	467,846.	744,079.
LOTTE CONFECT	706,038.	348,661.	532,525.
LOUISIANA PAC CORP	1,110,148.		•
LOWES COS INC	271,710.		
LTC PROPERTIES		143,163.	122,850.
LUFKIN INDS INC	276,687.	245,274.	348,570.
LUXOTTICA GROUP	1,969,425.		
LYDALL INC	286,738.	56,617.	90,582.
M REAL OYJ	1,065,350.		
MABUCHI MOTOR CO		1,494,356.	1,510,061.
MACAU PROPERTY OPP		31,476.	38,837.
MACERICH CO		322,889.	313,196.
MACK CA RLTY CORP		262,942.	228,323.
MACQUARIE GROUP LTD	439,602.	1,690,844.	1,769,462.
MACQUARIE LEISURE		53,817.	59,304.
MACROVISION CORP		441,713.	447,894.
MACYS INC		849,763.	861,237.
MAGNA INTL INC	339,681.		
MAGNAT REAL ESTATE		65,026.	75,421.
MAIR HLDGS INC	1,100,559.	1,100,559.	1,168,200.
MAJOR DRILLING GROUP INTL INC		222,324.	248,975.
MALAYSIA MSCI CTF	848,552.	630,325.	1,001,749.
MAN AG		3,958,657.	3,987,285.
MANDOM CORPORATION	364,898.		
MANHATTAN ASSOCS INC		664,725.	653,094.
MANITOWOC INC	224,168.		

### FORM 990PF, PART II - CORPORATE STOCK \_\_\_\_\_\_\_\_\_\_

	BEGINNING	ENDING	ENDING
DESCRIPTION	BOOK VALUE	BOOK VALUE	FMV
MANTECH INTL CORP	333,864.	493,133.	638,181.
MAPLETREE LOGISTICS TRUST		212,090.	263,676.
MARATHON OIL CORP	1,617,976.		
MARFIN FINANCIAL	632,731.		
MARINER ENERGY INC	225,904.		
MARKS + SPENCER GP		2,422,727.	2,213,948.
MARLIN BUSINESS SVCS CORP		582,038.	564,715.
MARR		319,746.	432,729.
MARSH + MCLENNAN COS INC	478,666.		
MARSH SUPERMARKETS	686,108.		
MARSHALL + ILSLEY CORP	618,812.	710,487.	1,143,120.
MARTEK BIOSCIENCES CORP		1,041,837.	1,246,560.
MARTEN TRANS LTD	124,232.	515,087.	585,325.
MASSMART	217,494.		
MASTEC INC	98,659.		
MATSUSHITA ELC IND		369,180.	359,538.
MATTEL INC		1,626,790.	1,449,117.
MCDERMOTT INTL INC	572,839.	2,980,374.	5,814,244.
MCDONALDS CORP		711,627.	715,716.
MCGRATH RENTCORP	524,619.	559,198.	667,062.
MDS INC		1,774,507.	1,814,328.
MEADOW VY CORP		446,796.	479,885.
MECALUX S.A.	395,528.		
MEDIASET	1,957,180.		
MEDICAL ACTION IND INC	387,961.	313,812.	450,597.
MEDIMMUNE INC	981,748.		
MEDTRONIC INC	499,818.	3,023,491.	2,976,764.
MEETIC	•	476,963.	547,238.
MEGASTUDY CO LTD		651,219.	707,219.

DESCRIPTION	BEGINNING	ENDING	ENDING
DESCRIPTION	BOOK VALUE	BOOK VALUE	FMV
			- <b></b>
MEGAWORLD CORP		96,327.	172,973.
MEITEC CORPORATION	2,276,851.	2,476,931.	2,403,070.
MELCO INTL DEV	1,009,621.	1,467,864.	1,099,477.
MENTOR GRAPHICS CORP	259,570.		
MERCURY COMPUTER SYS INC		525,207.	466,418.
MERGE TECHNOLOGIES INC	909,335.	1,589,307.	1,077,450.
MERIDIAN RESOURCE CORP	2,404,415.	2,404,415.	1,751,600.
MERIT MED SYS INC	591,183.	661,808.	633,880.
MERRILL LYNCH LEPO	1,958,181.		·
MERRY ELECTRONICS		769,207.	854,378.
MESA AIR GROUP INC		2,331,558.	1,883,189.
METHANEX CORP	333,428.		
MICHAEL PAGE INTL		1,930,061.	1,823,948.
MICHANIKI SA		618,928.	666,292.
MICHELIN(CGDE)	505,985.		•
MICRONAS SEMICONDU	375,358.		
MICROS SYS INC	1,115,290.		
MICROSEMI CORP		958,534.	1,096,910.
MICROSOFT CORP	4,105,485.	591,917.	565,824.
MIDAS HLDGS		684,179.	1,194,050.
MILBON CO	228,518.		
MILLEA HOLDINGS INC	3,161,299.	2,173,065.	6,391,838.
MILLENNIUM AND COPTHNE	837,465.		
MILLENNIUM PHARMACEUTICALS	346,993.		
MINERVA PLC		100,398.	92,202.
MIRAIAL CO LTD	393,696.		
MIRVAC GROUP		119,494.	120,060.
MISUMI GROUP INC		495,561.	470,481.
MITCHAM INDS INC		153,892.	204,263.

\_\_\_\_\_

DESCRIPTION	BEGINNING BOOK VALUE	ENDING BOOK VALUE	ENDING FMV
MITIE GROUP		615,182.	666,020.
MITSUBISHI CORP	585,895.		
MITSUBISHI ESTATE	285,257.	1,086,651.	1,139,317.
MITSUBISHI UFJ FIN GROUP		5,007,036.	4,427,062.
MITSUI + CO		4,021,750.	4,075,266.
MITSUI FUDOSAN CO		1,107,253.	1,288,797.
MITSUI OSK LINES		1,076,845.	1,097,972.
MIZUHO FINL GB	993,627.	1,130,648.	1,042,982.
MNFRASOURCE SVCS INC	134,836.		
MOBILE MINI INC	460,888.	627,255.	852,640.
MOBILITY ELECTRONICS INC	813,863.		
MODTECH HLDGS INC	284,865.		
MOLDFLOW CORP	412,162.	308,606.	461,580.
MOLECULAR DEVICES CORP	148,083.		
MONRO MUFFLER BRAKE INC	546,055.	566,964.	737,765.
MOOG INC		597 <b>,</b> 960.	745,459.
MORGAN CRUCIBLE CO	525,077.		
MORGAN STANLEY	1,773,353.	1,160,407.	1,811,808.
MORGUARD REAL ESTATE INVT TR		218,115.	231,462.
MOTA ENGIL SGPS	443,897.	660,647.	1,041,269.
MOVE INC		1,330,466.	1,137,920.
MPC MUNCHMEYER PET NPV	288,628.		
MRO SOFTWARE INC	88,334.		
MSCI EMG MKTS FREE	6,134,507.		
MSCI WORLD INDEX CTF	76,259,647.		
MUELLER WTR PRODS INC	206,783.		
MUENCHENER RUCKVERS AG	·	1,355,528.	1,343,987.
MUNTERS	478,774.	• •	
MURPHY OIL CORP	·	2,241,396.	2,270,608.

	BEGINNING	ENDING	ENDING
DESCRIPTION	BOOK VALUE	BOOK VALUE	FMV
			<del></del>
MYLAN LABS INC	1,191,488.		
NAPCO SEC SYS INC	24,623.		
NATIONAL CINEMEDIA INC		86,805.	103,637.
NATIONAL MED HEALTH CARD SYS		492,475.	603,288.
NATIONAL OILWELL VARCO INC	467,403.	1,593,248.	2,918,720.
NATIONWIDE HEALTH PPTYS INC		197,269.	179,520.
NATURAL GAS FUTURES			
NATURAL GAS FUTURES			
NAVIGANT CONSULTING CO	506,823.		
NAVIGATORS GROUP INC	289,160.	229,845.	334,180.
NAVIOS MARITIME HOLDINGS INC		330,190.	456,624.
NCI BLDG SYS INC		599 <b>,</b> 753.	596,893.
NEO NEON HOLDINGS		824,733.	978,240.
NEOPOST	1,105,237.	509,030.	2,388,736.
NESTLE SA	9,303,806.	4,997,554.	6,842,854.
NETGEAR INC	522,735.		
NETLOGIC MICROSYSTEMS INC		535,205.	550,832.
NEW TAIWAN DOLLAR	757,703.		
NEW WORLD DEPT			
NEW WORLD DEVEL CO	968,548.	335,214.	350,273.
NEW YORK + CO INC	1,467,923.	1,565,029.	1,041,200.
NEW ZEALAND MSCI CTF	275,870.	213,332.	301,469.
NEWCASTLE INVT CORP NEW		1,138,221.	970,209.
NEWMONT MNG CORP		1,333,169.	1,285,074.
NEWPARK RES INC		418,199.	423,925.
NEWS CORP	1,259,129.		
NEWS CORP	1,620,921.	1,422,646.	1,766,380.
NEXANS	846,721.	851,922.	1,963,073.
NEXITY EUR5	367,210.		

	BEGINNING	ENDING	ENDING
DESCRIPTION	BOOK VALUE	BOOK VALUE	FMV
NEXT GROUP		1,087,934.	1,007,245.
NGK SPARK PLUG CO	1,527,400.	1,248,734.	1,024,778.
NICE SYS LTD	, ,	803,462.	885,870.
NICHIAS CORP		546,129.	688,975.
NICKEL FUTURES		•	·
NIDEC CORPORATION	324,725.		
NIIT	·	516,754.	534,373.
NIKKO CORDIAL CORP		7,918,189.	9,555,508.
NIKON CORP	788,966.	, ,	, ,
NINTENDO CO	569,551.		
NIPPON BUILDING FD	·	282,840.	304,628.
NIPPON CHEMI CON		590,091.	550,549.
NIPPON ELEC GLASS	462,205.		
NIPPON MINING HLDG		1,422,111.	1,531,398.
NIPPON SYNTH CHEM		425,537.	450,018.
NIPPON TEL+TEL CP	213,744.	2,212,861.	2,134,937.
NIPPON THOMPSON CO	451,427.		
NIPPON TV NETWORK	666,983.	158,267.	190,680.
NIPPONKOA INSURAN	4,359,777.	4,161,068.	9,330,669.
NISSAN MOTOR CO	138,685.	1,506,897.	1,537,129.
NISSAN MTR LTD	110,000.		
NISSHINBO IND INC	1,006,944.	963,814.	1,450,164.
NITORI CO	843,521.	1,430,964.	1,715,596.
NITTO DENKO CORP	1,340,088.		
NITTO KOHKI CO		603,369.	581,465.
NKT HOLDING	486,093.		
NN INC	402,712.	460,126.	483,800.
NOBLE INTL LTD	161,803.		
NOKIA CORP	166,661.		

DESCRIPTION	BEGINNING BOOK VALUE	ENDING BOOK VALUE	ENDING FMV
NOKIA OYJ	958,385.	2,338,752.	2,472,083.
NOMURA HOLDINGS		2,016,889.	1,941,455.
NONG SHIM CO		631,980.	660,418.
NONG SHIM HOLDINGS CO LTD		90,774.	99,626.
NORDSTROM INC		617,230.	613,951.
NORGANI HOTELS ASA		208,140.	214,854.
NORSKE SKOGSINDUST	346,178.		
NORTEL NETWORKS CORP		995,035.	927,015.
NORTH BAY BANCORP NAPA CALIF	257,775.		
NORTH REAL ESTATE		170,759.	172,195.
NORTHERN EUROPEAN		121,539.	134,920.
NORTHSTAR NEUROSCIENCE INC		67,533.	58,569.
NORWEGIAN AIR SHUT	268,583.		
NORWEGIAN KRONE	32.		
NORWEGIAN PROPERTY		131,397.	163,012.
NOVARTIS AG		472,156.	470,988.
NOVARTIS AG	6,638,069.	3,617,578.	3,974,706.
NOVATEL INC	305,144.		
NOVO NORDISK AS	229,113.		
NS GROUP INC	637,684.		
NTELOS HLDGS CORP		295,650.	447,768.
NTT DATA CORP		1,442,220.	1,444,795.
NTT DOCOMO	7,657,496.	703,791.	701,081.
NU HORIZONS ELECTRS CORP	976,628.	976,628.	1,571,911.
NU SKIN ENTERPRISES INC		348,491.	328,350.
NUANCE COMMUNICATIONS INC	424,063.	543,277.	980,378.
NUCO2 INC	280,792.	499,000.	515,967.
NUMICO (KON) NV	1,812,111.	1,599,356.	1,964,229.
NUTRI SYS INC NEW		1,285,630.	1,361,880.

DESCRIPTION	BEGINNING BOOK VALUE	ENDING BOOK VALUE	ENDING FMV
NUVASIVE INC		386,471.	410,552.
NY HARBOUR RBOB FTRS			
NY HARBOUR RBOB GAS		0.60 504	004 600
O2MICRO INTL LTD		269,531.	284,628.
OCCIDENTAL PETE CORP	1,328,108.	2,228,087.	3,009,760.
OCEANEERING INTL INC	567,737.	424,752.	568,512.
ODAKYU ELEC RLWY	407,471.		
ODIM ASA		411,589.	763,231.
OIL STATES INTL INC	899,537.		
OLYMPUS CORP	5,032,693.	3,169,012.	6,387,627.
OMI CORPORATION	1,283,358.		
OMNI ENERGY SVCS CORP		127,089.	155,680.
OMNICELL INC	236,351.		
OMNITURE INC		90,215.	110,016.
OMNIVISION TECHNOLOGIES INC		105,883.	105,038.
OMRON CORP		1,273,503.	1,277,687.
ON ASSIGNMENT INC		241,765.	237,984.
ONO PHARMACEUTICAL	1,407,935.	473,729.	756,136.
OPAP (ORG OF FOOTB)	2,576,502.	1,597,978.	1,535,330.
OPEN JT STK CO VIMPEL COMMN		2,596,836.	2,644,536.
OPEN SOLUTIONS INC	59,578.		
OPTION NV	118,761.		
ORACLE CORP	3,210,874.	6,474,622.	7,797,276.
ORASCOM CONSTR IND	481,876.		
ORASCOM CONSTR INDS S A E	157,822.		
ORCO PROPERTY GROUP	·	66,878.	79,210.
ORDINA NV	650,671.		·
OREGON STL MLS INC	330,871.		
ORIENT O/SEAS INTL	·	1,575,997.	1,563,591.
•		• •	• •

DECCRIPMION	BEGINNING BOOK VALUE	ENDING BOOK VALUE	ENDING FMV
DESCRIPTION	BOOK VALUE		
ORIX CORP	782,415.		
ORTHOVITA INC	,	277,757.	236,400.
OSI SYS INC		427,829.	475,890.
OSSTEM IMPLANT CO		1,517,391.	1,442,718.
OUTOTEC OYJ		1,865,140.	
OVERHILL FARMS INC		360,141.	
P A M TRANSN SVCS INC		1,223,217.	1,217,448.
PAGESJAUNES GROUPE	466,658.	•	, ,
PAL CO	232,502.		
PANALPINA WELT AG	1,578,101.	720,871.	1,517,948.
PANERA BREAD CO	688,943.	·	
PANTRY INC		1,182,959.	1,198,600.
PARAMETRIC TECHNOLOGY CORP	1,915,438.	1,690,127.	2,405,625.
PARGESA HLDGS SA	1,478,776.	1,367,551.	1,736,230.
PARKWAY PPTYS INC		108,549.	103,265.
PARTNERRE LTD	285,692.		
PARTNERS GROUP HLG	232,601.	233,442.	582,917.
PAYCHEX INC	479,851.		
PEACE MARK (HLDGS)		352,660.	693,977.
PENFORD CORP		259,401.	431,782.
PENNSYLVANIA COMM BANCORP INC	265,877.	530,670.	488,379.
PENSON WORLDWIDE INC	131,375.	138,351.	183,975.
PEPSI BOTTLING GROUP INC	348,288.		
PEPSICO INC	635,738.	355,316.	337,220.
PER SE TECHNOLOGIES INC	852,231.		
PERFICIENT INC	54,101.	566,854.	594,090.
PERRIGO CO		822,090.	836,066.
PETER HAMBRO MININ	314,427.		
PETROBANK ENERGY + RES LTD		609,628.	762,160.

FORM 990PF, PART II - CORPORATE STOCK \_\_\_\_\_

	BEGINNING	ENDING	ENDING
DESCRIPTION	BOOK VALUE	BOOK VALUE	FMV
PETROCHINA CO	204,718.		
PETROCHINA CO LTD		596,186.	683,928.
PETROHAWK ENERGY CORP	563,886.		
PETROLEO BRASILEIRO SA PETRO	339,644.		
PETROQUEST ENERGY INC		434,555.	479,820.
PFIZER INC	433,210.	1,913,573.	1,779,672.
PHASE FORWARD INC		421,252.	506,583.
PHI INC		41,620.	46,502.
PHILIPS ELEC(KON)	610,943.	1,616,853.	2,261,468.
PHOENIXTEC POWER	111,139.	233,325.	232,497.
PHP MSCI EMG MKTS CTF	132,352.	100,727.	201,802.
PINGUELY HAULOTTE	311,384.		
PIONEER DRILLING CO	207,694.		
PKR MSCI EMG MKTS CTF	65,440.	54,452.	72,266.
PLAINS EXPL + PRODTN CO	445,772.		
PLAYTECH	112,085.		
POLARIS SECURITIES	219,792.		
POLYCOM INC	616,784.		
POLYPORE INTERNATIONAL INC		248,547.	230,167.
POPE + TALBOT INC	2,286,808.	2,286,808.	990,515.
PORTEC RAIL PRODS INC	8,159.	622,746.	643,285.
POST PPTYS INC		127,137.	138,145.
POTASH CORP SASK INC		2,786,275.	3,001,845.
POTASH CORP SASK INC	1,027,275.		
POTASH CORP SASK INC		2,475,674.	3,640,442.
POUND STERLING	4,047.		
POWELL INDS INC	402,964.	308,529.	404,781.
POWER INTEGRATIONS		205,528.	217,460.
POWER ONE INC		1,189,914.	906,644.

	BEGINNING	ENDING	ENDING
DESCRIPTION	BOOK VALUE	BOOK VALUE	FMV
			<del></del>
POWERSHARES EXCHANGE TRADED FD		1,112,432.	1,186,060.
PPR	1,357,121.	·	
PRAKTIKER BAU HLDG	287,198.		
PRAXAIR INC	1,527,892.	1,480,270.	2,102,108.
PRECISION CASTPARTS CORP		1,251,912.	1,322,824.
PRECISION DRILLING TR		149,243.	141,763.
PRESSTEK INC	97,923.		
PRICE T ROWE GROUP INC	15,066.		
PRICELINE COM INC	712,154.	142,020.	158,102.
PROASSURANCE CORP		724,636.	829,483.
PROCTER AND GAMBLE CO		707,625.	679,209.
PROGRESS SOFTWARE CORP	974,556.	812,130.	1,112,650.
PROLOGIS		455,583.	421,060.
PROMINA GROUP	213,549.		
PROTECTIVE LIFE CORP	580,560.	427,781.	669,340.
PROVIDENCE SVC CORP	180,669.		
PSYCHEMEDICS CORP	409,196.	602 <b>,</b> 778.	820,482.
PSYCHIATRIC SOLUTIONS INC	1,061,399.	3,340,701.	3,441,074.
PUBLIC STORAGE		496,155.	395,623.
PYATEROCHKA HLDG N V	287,930.		
QANTAS AIRWAYS	609,835.		
QIAGEN NV	1,017,050.		
QUAKER CHEMICAL	236,063.	407,009.	521,560.
QUALCOMM INC	95,916.	1,506,614.	1,713,905.
QUANTA CAPITAL HOLDINGS LTD	2,971,729.	2,971,729.	1,678,080.
QUANTA SERVICES INC	916,813.		
QUICKSILVER RES INC		470,909.	601,830.
QUIKSILVER INC	2,048,690.		
QUIXOTE CORP	429,302.	425,533.	385,220.

DDGGD IDMION	BEGINNING	ENDING	ENDING
DESCRIPTION	BOOK VALUE	BOOK VALUE	FMV
QWEST COMMUNICATIONS INTL INC	157,572.		
RACKABLE SYS INC		643,204.	475,860.
RADIANT SYS INC		909,446.	1,065,846.
RADNET INC		51,712.	53,368.
RAKUTEN INC		1,335,589.	849,188.
RAM HOLDINGS LTD	152,240.	145,593.	174,825.
RAO UES OF RUSSIA	227,610.		
RATIONAL AG	256,457.		
RAYTHEON CO	1,821,166.		
RECKITT BENCKISER PLC		604,907.	607,780.
RECORDATI	630,075.		
RED ROBIN GOURMET BURGERS INC	1,007,550.	1,245,867.	1,271,655.
REED ELSEVIER P L C		864,454.	837,540.
REED ELSEVIER PLC		2,007,356.	2,187,294.
REGENCY CTRS CORP		501,310.	454,725.
RELIANCE STL + ALUM CO		803,585.	1,322,110.
RELIANT ENERGY INC		1,243,987.	1,307,075.
REMEDYTEMP	168,553.		
REMY COINTREAU SA	1,099,166.	324,855.	792,690.
RENAULT (REGIE NATIONALE)	439,229.		
RENEWABLE ENERGY	326,170.		
REPSOL YPF SA	505,217.	4,026,265.	4,547,100.
REPUBLIC AWYS HLDGS INC	1,268,005.	812,465.	1,139,600.
REPUBLIC COS GROUP INC	82,665.		
RES CARE INC	162,206.		
RESEARCH IN MOTION LTD		1,002,636.	1,019,949.
RESEARCH IN MOTION LTD		2,105,322.	2,539,544.
RESTAURANT GROUP		706,860.	663,770.
REVERSE CORP LTD		406,707.	470,162.

	BEGINNING	ENDING	ENDING FMV
DESCRIPTION	BOOK VALUE	BOOK VALUE	rmv 
REXCAPITAL FINL		218,779.	220,168.
REZIDOR HOTEL GRP		1,151,988.	1,174,538.
RICHEMONT (CIE FIN)	668,074.	455 <b>,</b> 762.	687,863.
RIMAGE CORP	364,152.	283,993.	391,716.
RINKER GROUP	401,137.		
RIO TINTO	492,148.		
RIO TINTO LIMITED		2,025,684.	2,067,762.
RISANAMENTO SPA		175,151.	132,611.
RIVERBED TECHNOLOGY INC		82,016.	86,676.
ROBBINS + MYERS INC	261,583.		
ROBERTET SA	1,302,761.	1,302,761.	3,457,396.
ROCHE HOLDINGS AG	2,364,448.	2,390,716.	3,165,568.
ROCK OF AGES CORP DEL	267,964.	258,287.	242,900.
ROCK TENN CO		1,386,464.	1,275,144.
RODAMCO EUROPE		339,409.	321,807.
ROFIN SINAR TECHNOLOGIES INC		337,045.	379,500.
ROGERS COMMUNICATIONS INC		835,510.	828,341.
ROHM CO	2,672,835.	3,891,959.	3,732,816.
ROTORK	222,596.		
ROWAN COS INC	750,693.		
ROYAL BK CDA MONTREAL QUE		1,758,149.	1,719,225.
ROYAL BK SCOT GRP	872,531.	4,671,224.	5,133,935.
ROYAL DUTCH SHEL	2,577,771.		
ROYAL DUTCH SHELL		2,110,947.	2,294,477.
ROYAL DUTCH SHELL PLC	381,836.		
RPC INC	399,280.		
RPS GROUP		295,238.	451,956.
RSC HLDGS INC		314,600.	286,000.
RTI INTL METALS INC	750,818.	850,847.	1,138,087.

DD00D TD00 T00	BEGINNING	ENDING	ENDING
DESCRIPTION	BOOK VALUE	BOOK VALUE	FMV
			<del></del>
RUSH ENTERPRISES INC	371,799.	334,734.	464,931.
RWE AG (NEU)	•	1,990,966.	1,901,570.
RYOBI	308,026.	495,795.	453,719.
RYOHIN KEIKAKU CO	202,915.	·	,
SAFESTORE HLDGS	•	84,438.	69,783.
SAFILO GROUP		395,217.	452,767.
SAFRAN SA	219,833.	·	ŕ
SALZGITTER AG	·	3,166,466.	3,216,728.
SAMPO OYJ		2,068,213.	1,925,039.
SAMSUNG ELECTRONIC	1,407,441.		·
SAMSUNG ELECTRONIC		1,847,169.	1,680,418.
SAMSUNG ELECTRONIC	1,404,822.	702,411.	1,732,060.
SAN PAOLO IMI SPA	1,849,733.		
SANDERS MORRIS HARIS GROUP INC		135,092.	118,728.
SANDISK CORP	1,983,908.		
SANOFI AVENTIS	4,766,755.	4,813,870.	4,618,463.
SANSEI YUSOKI CO		9,302.	10,709.
SANTEN PHARM CO	490,830.		
SAP AG	638,866.		
SAP AKTIENGESELLSCHAFT	170,600.		
SAPIENT CORP		799,230.	1,236,800.
SARE HLDGS SADE C		447,685.	448,389.
SASOL	1,932,442.		
SCANDINAVIAN PROPERTY DEV		67 <b>,</b> 982.	65,187.
SCANIA AB	363,552.		
SCHERING PLOUGH CORP		1,888,147.	1,759,432.
SCHLUMBERGER LTD	753,601.	597,263.	651,490.
SCHMACK BIOGAS AG		237,043.	244,893.
SCHMOLZ + BICKENBACH AG		715,485.	795,198.

DESCRIPTION	BEGINNING BOOK VALUE	ENDING BOOK VALUE	ENDING FMV
SCHNEIDER ELECTRIC	380,196.		
SCHULTHESS GROUP	·	259,436.	542,686.
SCHWARZ PHARMA AG	997,510.	·	
SCHWEITZER MAUDUIT INTL INC		2,335,863.	3,875,000.
SCRIPPS E W CO OH	608,309.	514,723.	1,005,180.
SEADRILL LTD	266,357.		
SEALY CORP	1,315,566.		
SECHILIENNE SIDEC		517,672.	530,947.
SECOM CO	1,370,128.	1,163,723.	1,364,347.
SECOM JOSHINETSU	924,644.	993,679.	889,834.
SEGRO PLC		183,828.	150,476.
SEIKO CORPORATION	147,904.		
SELECT COMFORT CORP	850,316.		
SELOGER PROMESSES		493,738.	642,480.
SEMTECH CORP	1,057,588.		
SENIOR HSG PPTSY TR		143,325.	121,083.
SENOMYX INC	1,164,905.	1,223,937.	1,188,000.
SES GLOBAL	337,346.		
SGL CARBON	729,988.		
SHANGHAI REAL ESTATE LTD	805,993.		
SHAW COMMUNICATIONS		4,605,279.	4,659,649.
SHELL CDA LTD	570,100.		
SHENZHEN INVESTMEN		868,529.	1,336,523.
SHIMAMURA CO	234,448.		
SHIMANO INC	1,170,960.		
SHIN ETSU CHEM CO	405,598.		
SHINGAKUKAI CO		212,112.	176,389.
SHINKO PLANTECH	411,080.	394,014.	654,982.
SHINSEGAE CO LTD	206,430.		

	BEGINNING	ENDING	ENDING
DESCRIPTION	BOOK VALUE	BOOK VALUE	FMV 
SHIRE PLC		629,710.	669,379.
SHOWA CORP	494,901.	·	·
SHUI ON LAND LTD	·	157,538.	157,812.
SI INTL INC		618,046.	706,628.
SIEMENS AG	471,913.	1,926,022.	2,879,570.
SIERRA WIRELESS INC	585,272.		
SIKA LTD	·	1,457,909.	2,072,454.
SILICON STORAGE TECHNOLOGY INC	1,302,580.	1,464,959.	1,463,965.
SILVER FUTURES			
SILVER WHEATON CORP		495,008.	513,191.
SIMON PPTY GROUP INC NEW		1,047,330.	967,616.
SINGAPORE AIRLINES		1,411,030.	1,439,393.
SINGAPORE MSCI CTF	1,527,416.	1,177,321.	1,841,790.
SINO GOLD LTD	307,973.	423,393.	409,288.
SIRF TECHNOLOGY HLDGS INC		779,802.	721,752.
SISTEMA HALS JSC		132,765.	120,000.
SIXT AG	607,255.		
SK CORP	310,428.		
SK KAKEN CO		696,559.	846,685.
SK TELECOM	2,662,308.	2,479,274.	3,435,112.
SK TELECOM LTD	1,582,277.	1,913,576.	2,293,188.
SKILLED HEALTHCARE GROUP INC		255,909.	251,262.
SKY CITY ENTERTAINMENT LTD	437,659.		
SKYWEST INC	847,316.		
SKYWORKS SOLUTIONS INC	1,098,716.	835,848.	970,200.
SL GREEN RLTY CORP		735,465.	681,395.
SLIGRO FOOD GROUP		571,682.	623,449.
SLM CORP	1,034,327.		
SMC CORP	367,690.	452,850.	464,796.

DESCRIPTION	BEGINNING BOOK VALUE	ENDING BOOK VALUE	ENDING FMV
SNAI SPA		441,720.	478,966.
SNAP ON INC	3,429,403.	2,301,746.	3,505,394.
SOC GENERALE	465,080.	5,533,166.	5,593,595.
SODEXHO ALLIANCE	1,743,136.	587,443.	1,458,749.
SOFTBANK CORPORATION	1,365,727.	321,015.	310,166.
SOFTWARE AG	216,543.	1,190,237.	1,651,826.
SOHU COM INC	404,320.		
SOITEC SECURITIES	184,788.		
SOLARWORLD AG	88,240.		
SOLERA HLDGS INC		158,663.	191,862.
SONGA OFFSHORE	251,659.		
SONY CORP		2,631,639.	2,732,884.
SOTHEBYS		2,462,804.	2,466,672.
SOUTH AFRICAN PROP		188,379.	200,434.
SOUTH KOREAN WON	105,915.		
SOUTHERN COPPER CORP DEL		2,935,065.	3,044,598.
SOUTHERN CROSS HEA		1,101,897.	1,831,387.
SOUTHWEST BANCORP INC OKLA	433,487.	371,369.	393,655.
SOYBEAN FUTURES			
SPANSION INC		1,456,572.	1,567,320.
SPAR GROUP LTD		670,366.	672,804.
SPARTAN MTRS INC		678,174.	510,600.
SPECTRANETICS CORP		1,058,948.	1,163,520.
SPEYMILL DEUTSCHE		108,772.	110,119.
SPHERION CORP		605,468.	827,259.
SPIRAX SARCO ENGR	218,927.	54,315.	180,387.
SPIRIT AEROSYSTEMS HLDGS INC		1,044,151.	1,261,750.
SPRIDER STORES S A		410,243.	456,744.
SPRINT NEXTEL CORP	1,072,393.		

DEGGDIDATON	BEGINNING	ENDING	ENDING
DESCRIPTION	BOOK VALUE	BOOK VALUE	FMV
SQUARE ENIX CO LTD	1,347,033.	2,583,975.	2,984,210.
SR TELEPERFORMANCE	472,822.		
STANDARD BK GR LTD	305,842.		
STANDARD CHARTERED	274,948.	3,061,485.	3,500,776.
STARENT NETWORKS CORP		78,331.	86,730.
STARWOOD HOTELS + RESORTS INC		243,755.	258,220.
STEELCASE INC	771,468.		
STEINER LEISURE LTD	389,750.		
STHREE ORD		667,260.	631,838.
STOCKLAND		1,336,312.	1,301,876.
STOCKLAND TRUST GR			14,001.
STRAITS ASIA RESOU		505,850.	770,865.
STRATEGIC HOTELS + RESORTS INC		49,563.	48,354.
STRATTEC SEC CORP	388,347.	388,347.	455,900.
STRAUMANN HLDG	1,649,274.		
STREETTRACKS GOLD TR	2,296,590.	4,027,247.	4,112,959.
STRYKER CORP		491,068.	462,134.
SUBMARINO SA	169,507.		
SUGAR FUTURES			
SUMALINDO LESTARI		702,158.	697,753.
SUMCO CORPOATION	712,778.	849,935.	1,779,384.
SUMITOMO CORP	185,433.	1,752,774.	1,916,677.
SUMITOMO METAL IND	470,795.	738,061.	764,241.
SUMITOMO MITSUI GR	3,312,472.		
SUMITOMO RLTY+DEV	175,443.	724,181.	716,142.
SUN HEALTHCARE GROUP INC	148,710.	901,937.	1,178,037.
SUN HUNG KAI PROPS	237,818.	735,185.	764,317.
SUN MICROSYSTEMS INC	520,936.		
SUNCOR ENERGY INC		2,026,533.	2,095,136.

	BEGINNING	ENDING	ENDING
DESCRIPTION	BOOK VALUE	BOOK VALUE	FMV
SUNCOR ENERGY INC	648,159.		
SUPERIOR ENERGY SVCS INC	445,098.		
SUPERIOR INDS INTL INC	1,905,709.	1,905,709.	2,169,472.
SUPERIOR WELL SVCS INC	2, 222, 222	208,818.	205,821.
SUPERTEL HOSPITALITY INC		540,837.	670,824.
SUPERVALU INC		862,013.	838,392.
SUSSER HLDGS CORP		558,084.	543,035.
SUZUKEN CO LTD		441,979.	436,455.
SUZUKI MOTOR CORP	437,899.	•	·
SWEDISH KRONA	92,119.		
SWIFT ENERGY CO	·	712,744.	679,884.
SWIRE PACIFIC	464,298.	·	·
SWISS FRANC	7,483.		
SWISS REINSURANCE	645,394.	3,678,305.	3,601,690.
SYMMETRICOM INC	·	35,720.	36,120.
SYMMETRY MED INC	1,006,381.	1,527,142.	1,708,267.
SYNALLOY CORP		128,050.	115,170.
SYNAPTICS INC		574,291.	708,642.
SYNTHES INC	87,150.		
SYNTROLEUM CORP	1,020,406.		
SYSCO CORP	922,531.		
SYSMEX CORP	221,208.		
T 3 ENERGY SVCS INC		190,606.	264,255.
T HASEGAWA CO	812,390.	812,390.	980,117.
T+D HOLDINGS INC	389,937.		
TAE YOUNG CORP	191,062.		
TAIWAN SEMICNDCTR MFG CO LTD	659,773.		
TAIWAN SEMICON MAN	241,321.		
TAKASAGO THML ENG		241,425.	245,273.

BOOK VALUE	DEGGD I DWION	BEGINNING	ENDING	ENDING FMV
TAKEFUJI CORP TAKEUCHI MFG CO TAMRON CO TAMOBERG TELEVISION TANGER FACTORY OUTLET CTRS INC TASER INTL INC TASER INTL INC TAST US TAT BAKING CORP TAT HONG HOLDINGS TAUBMAN CENTERS INC TEAM GROUP AG TECHNOPOLIS OJY TECHNOPOLIS OJY TECHNORAL SREUNIDAS TECHNORAL SREUNIDAS TELEVISION TELEFIEX INC TELEFONICA SA TELEFONICA SA TELEGRAAF HOLDING TELEVISION TAST US TELEFONOS DE MEXICO S A TELEGRAAF HOLDING TAST US TO AMERITRADE HLDG CORP TAT HONG HOLDINGS TECHNOPOLIS OJY TECHNOPOLIS	DESCRIPTION	BOOK VALUE		
TAKEFUJI CORP TAKEUCHI MFG CO TAMRON CO TAMOBERG TELEVISION TANGER FACTORY OUTLET CTRS INC TASER INTL INC TASER INTL INC TAST US TAT BAKING CORP TAT HONG HOLDINGS TAUBMAN CENTERS INC TEAM GROUP AG TECHNOPOLIS OJY TECHNOPOLIS OJY TECHNORAL SREUNIDAS TECHNORAL SREUNIDAS TELEVISION TELEFIEX INC TELEFONICA SA TELEFONICA SA TELEGRAAF HOLDING TELEVISION TAST US TELEFONOS DE MEXICO S A TELEGRAAF HOLDING TAST US TO AMERITRADE HLDG CORP TAT HONG HOLDINGS TECHNOPOLIS OJY TECHNOPOLIS		1 560 173	4 614 000	5 104 010
TAKEUCHI MFG CO 1,290,394. TAMRON CO 110,920. TANDBERG TELEVISION 266,508.  TANGER FACTORY OUTLET CTRS INC 239,061. 228,445. TARGET CORP 572,783. TASER INTL INC 232,691. 350,396. TASTY BARING CORP 130,492. TAT HONG HOLDINGS 518,240. 571,186. TAUBMAN CENTERS INC 100,948. 99,220. TD AMERITRADE HLDG CORP 1,743,126. TEAM INC 162,785. 240,666. 422,718. TECAN GROUP AG 450,508. TECHNOPOLIS OJY 525,146. 505,932. TECHTEAM GLOBAL INC 525,146. 505,932. TECHTEAM GLOBAL INC 525,146. 505,932. TELUMSEH PRODS CO 867,972. 1,928,163. 1,845,925. TELIJIN 726,987. TEKTRONIX INC 530,719. TELE ATLAS US 105,729. 101,301. TELEF LEX INC 836,348. 748,311. 1,390,260. TELEFONICAS REURICOS A 133,008. TELEFONICAS A 204,374. TELEGRAPH HOLDING 313,008. TELEGRAPH HOLDING 313,008. TELEGRAPH HOLDING 313,008. TELEGRAPH HOLDING 1,002,353. TELEGRAPH HOLDING 1,002,355. TELEBHONE + DATA SYS INC 2,835,524. 1,911,829. 3,941,910.		1,560,1/3.		•
TAMRON CO TANDBERG TELEVISION 266,508.  TANGER FACTORY OUTLET CTRS INC TARGET CORP 572,783.  TASER INTL INC 239,061. 228,445.  TASER INTL INC 233,691. 350,396. TAST US 1,113,761. 1,256,600. TASTY BARING CORP 130,492. TAT HONG HOLDINGS TATH HONG HOLDINGS TATH HONG HOLDINGS 100,948. 99,220. TATH HONG HOLDINGS 1,743,126. TELAM INC 162,785. 240,666. 422,718. TELAM INC 162,785. 240,666. 422,718. TECAN GROUP AG 450,508. TECHNOPOLIS OJY TECHTEAM GLOBAL INC 525,146. 505,932. TECNICAS REUNIDAS TECUMSEH PRODS CO 867,972. TELIJIN TELEM TATAS US 105,729. TELE ATLAS US 105,729. TELE ATLAS US 105,729. TELEFILEX INC 836,348. 748,311. 1,390,260. TELEFONICA SA TELEFONICA SA TELEGRAF HOLDING 313,008. TELEGRAF HOLDING TELEFONICA SA TELEGRAF HOLDING TELEFONICA SI IND TOTAL STRUCTURE TOTAL		1 000 204	124,/36.	104,929.
TANDBERG TELEVISION TANGER FACTORY OUTLET CTRS INC TARGET CORP TASER INTL INC TAST US TAST BARING CORP TAT HONG HOLDINGS TAUBMAN CENTERS INC TELEM INC TECAN GROUP AG TECHNOPOLIS OJY TECHTEAM GLOBAL INC TECHNOPOLIS OJY TECHTEAM GLOBAL INC TELETRONIX INC TO MARKET				
TANGER FACTORY OUTLET CTRS INC TARGET CORP 572,783.  TASER INTL INC TAST US 1,113,761. 1,256,600.  TASTY BAKING CORP TAT HONG HOLDINGS TAUBMAN CENTERS INC TABMAN CENTERS INC TEAM INC TEAM INC TECHNOPOLIS OJY TECHTEAM GLOBAL INC TECHNOPOLIS OJY TECHTEAM GLOBAL INC TECNICAS REUNIDAS TECNICAS REUNIDAS TECNICAS REUNIDAS TECLINOS CO TELJIN TEKTRONIX INC TELE ATLAS US TELEFLOR SA TELEFONOS DE MEXICO S A TELEGRAAF HOLDING TELEGRAAF HOLDING TELEGRAAF HOLDING TELEGRAAF HOLDING TELEBONG DE MEXICO S A TELEBONG DE MEXICO S A TELEPHONE + DATA SYS INC TELEFONOS DE MEXICO S A TELEPHONE + DATA SYS INC TELEFONOS DE MEXICO S A TELEPHONE + DATA SYS INC TELEFONOS DE MEXICO S A TELEPHONE + DATA SYS INC		•		
TARGET CORP TASER INTL INC  TAST US  TA		266,508.	222	000 445
TASER INTL INC TAST US TASTY BAKING CORP TAT HONG HOLDINGS TAT HONG HOLDINGS TAUBMAN CENTERS INC TO AMERITRADE HLDG CORP TEAM INC TECAN GROUP AG TECHNOPOLIS OJY TECHTEAM GLOBAL INC TECNICAS REUNIDAS TECUMSEH PRODS CO TELIJIN TECL ATLAS US TELEFONICA SA TELEFONICA SA TELEFONICA SA TELEGRAAF HOLDING TELEGRAAF HOLDING TELEGRAAF HOLDING TELEFONOS DE MEXICO S A TELEFONOS DE MEXICO S A TELEPHONE + DATA SYS INC  130,492. 130,492. 130,492. 130,492. 1300,948. 100,948. 240,666. 422,718. 240,666. 422,718. 240,666. 422,718. 157,905. 157,905. 157,905. 157,905. 157,905. 157,905. 157,905. 157,905. 157,905. 157,905. 157,905. 157,905. 157,905. 150,397. 157,905		570 700	239,061.	228,445.
TAST US TASTY BAKING CORP TAT HONG HOLDINGS TAUBMAN CENTERS INC TAUBMAN CENTERS INC TO AMERITRADE HLDG CORP TEAM INC TECAN GROUP AG TECHNOPOLIS OJY TECHTEAM GLOBAL INC TECNICAS REUNIDAS TECUMSEH PRODS CO TELIJIN TECL ATLAS US TELIJIN TELEJIN TELEJIN TELE ATLAS US TELEFONICA SA TELEFONICA SA TELEFONICA SA TELEFONICA SA TELEFONICA SA TELEGRAF HOLDING TELEFONICA SA TELEGRAF HOLDING TELEFONICA SA TELEGRAF HOLDING TELEGRAF HOLDING TELEFONICAS IND TELEFONICAS SA TELEGRAF HOLDING TELEGRAF HOLDING TELEGRAF HOLDING TELEFONICAS IND TELEFONICAS SA TELEGRAF HOLDING TELEGRAF HOLDING TELEGRAF HOLDING TELEFONICAS SA TELEGRAF HOLDING TELEFONICAS SA TELEGRAF HOLDING TELEGRAF HOLDING TELEFONICAS SA TELEFONICAS SA TELEGRAF HOLDING TELEFONICAS SA TELEGRAF HOLDING TELEFONICAS SA TELEGRAF HOLDING TELEFONICAS SA TELEGRAF HOLDING TELEFONICAS SA TELEFONICAS SA TELEGRAF HOLDING TELEFONICAS SA T		572,783.	000 001	252 224
TASTY BAKING CORP TAT HONG HOLDINGS TAUBMAN CENTERS INC  TD AMERITRADE HLDG CORP TEAM INC TECAN GROUP AG TECHNOPOLIS OJY TECHTEAM GLOBAL INC TECNICAS REUNIDAS TECUMSEH PRODS CO TEIJIN TEKTRONIX INC TELE ATLAS US TELE ATLAS US TELEFONICA SA TELEFONICA SA TELEGRAAF HOLDING TELEGRAAF HOLDING TELEGRAAF HOLDING TELEGRAM FOR MEXICO S A TELEGRAM SY SINC TELEPHONE + DATA SYS INC  130,492. 518,240. 518,240. 518,240. 518,240. 518,240. 518,240. 510,948. 5240,666. 422,718. 4450,508.  442,718. 4450,508.  157,905. 1			•	•
TAT HONG HOLDINGS TAUBMAN CENTERS INC TAUBMAN CENTERS INC TD AMERITRADE HLDG CORP TD AMERITRADE HLDG CORP TEAM INC TECAN GROUP AG TECHNOPOLIS OJY TECHTEAM GLOBAL INC TECHTEAM GLOBAL INC TECOMBAN CENTERS TECHNICAS REUNIDAS TECUMSEH PRODS CO TEIJIN TECHTEAN TOTAL SAUSTINC TELE ATLAS US TELE ATLAS US TELEFONICA SA TELEFONICA SA TELEFONOS DE MEXICO S A TELEGRAAF HOLDING TELEGRAAF HOLDING TELEGRAAF HOLDING TELEFONICA SA TELEFONOS DE MEXICO S A TELEFONUMINASI IND TELEFONUMINASI IND TOTAL SAUSTINC TELEFONUMINASI IND TOTAL SAUSTINC TELEFONICA SA TELEGRAAF HOLDING TELEGRAAF HOLDING TELEFONUMINASI IND TELEFONOS DE MEXICO S A TONOS DE MEXICO			1,113,761.	1,256,600.
TAUBMAN CENTERS INC  TD AMERITRADE HLDG CORP  TEAM INC  TECAN GROUP AG  TECHNOPOLIS OJY  TECHTEAM GLOBAL INC  TECUMSEH PRODS CO  TELIJIN  TELE ATLAS US  TELEFONICA SA  TELEFONICA SA  TELEFONOS DE MEXICO S A  TELEGRAAF HOLDING  TELEGRAAF HOLDING  TELEGRAAF HOLDING  TELEGRAAF HOLDING  TELEFONOE HLDG SA  TELEFONOE SA  TELEFONOE HLDG SA  TELEFONOE SA  TELEFON		130,492.		
TD AMERITRADE HLDG CORP  TEAM INC  TEAM INC  162,785. 240,666. 422,718.  TECAN GROUP AG  TECHNOPOLIS OJY  TECHTEAM GLOBAL INC  TECNICAS REUNIDAS  TECUMSEH PRODS CO  TEIJIN  TEKTRONIX INC  TELE ATLAS US  TELEFLEX INC  TELEFLEX INC  TELEFLEX INC  TELEFONICA SA  TOTA, 956.				
TEAM INC TECAN GROUP AG TECHNOPOLIS OJY TECHTEAM GLOBAL INC TECNICAS REUNIDAS TECUMSEH PRODS CO TELIIN TEKTRONIX INC TELE ATLAS US TELEFILEX INC TELEFONICA SA TOTA, 956. TELEFONICA SA TOTA, 956. TOTA, 95			100,948.	99,220.
TECAN GROUP AG TECHNOPOLIS OJY TECHTEAM GLOBAL INC TECNICAS REUNIDAS TECUMSEH PRODS CO TEIJIN TEKTRONIX INC TELE ATLAS US TELEFLEX INC TELEFONICA SA TELEFONOS DE MEXICO S A TELEGRAAF HOLDING TELEKOMUNIKASI IND TELEKOMUNIKASI IND TELEPHONE + DATA SYS INC  157, 905. 150, 397. 157, 905. 150, 397. 157, 905. 150, 397. 152, 146. 505, 932. 1,479, 998. 1,479, 998. 1,479, 998. 1,928, 163. 1,941,910.		· · · · · · · · · · · · · · · · · · ·		
TECHNOPOLIS OJY TECHTEAM GLOBAL INC TECHTEAM GLOBAL INC TECNICAS REUNIDAS TECUMSEH PRODS CO  867,972. 1,928,163. 1,845,925.  TEIJIN TEKTRONIX INC TELE ATLAS US TELEFLEX INC TELEFLEX INC TELEFONICA SA TELEFONICA SA TELEFONOS DE MEXICO S A TELEGRAAF HOLDING TELEGRAAF HOLDING TELEKOMUNIKASI IND TELEPHONE + DATA SYS INC 150,397. 505,932. 1,479,998. 3,042,368. 1,928,163. 1,928,163. 1,845,925. 1,928,163. 1,928,163. 1,845,925. 1,928,163. 1,928,163. 1,845,925. 1,928,163. 1,928,163. 1,845,925. 1,928,163. 1,928,163. 1,845,925. 1,928,163. 1,928,163. 1,845,925. 1,928,163. 1,928,163. 1,845,925. 1,928,163. 1,928,163. 1,845,925. 1,928,163. 1,928,163. 1,845,925. 1,928,163. 1,928,163. 1,845,925. 1,928,163. 1,928,163. 1,845,925. 1,928		•	240,666.	422,718.
TECHTEAM GLOBAL INC TECNICAS REUNIDAS TECUMSEH PRODS CO  867,972. 1,928,163. 1,845,925. TEIJIN TEKTRONIX INC TELE ATLAS US TELEFLEX INC TELEFONICA SA TELEFONOS DE MEXICO S A TELEGRAAF HOLDING TELEGRAAF HOLDING TELEKOMUNIKASI IND TELEPHONE + DATA SYS INC  505,932. 1,479,998. 3,042,368. 1,928,163. 1,928,163. 1,845,925.  105,729. 101,301. 105,729. 101,301. 1,390,260. 105,729. 101,301. 1,390,260. 105,729. 101,301. 1,390,260. 1,313,008. 1,002,353. 1,911,829. 3,941,910.		450,508.		
TECNICAS REUNIDAS TECUMSEH PRODS CO  867,972. 1,928,163. 1,845,925.  TEIJIN 726,987.  TEKTRONIX INC 530,719.  TELE ATLAS US 105,729. 101,301.  TELEFLEX INC 836,348. 748,311. 1,390,260.  TELEFONICA SA 204,374.  TELEFONOS DE MEXICO S A 834,980. 772,956.  TELEGRAAF HOLDING 313,008.  TELEKOMUNIKASI IND 1,002,353.  TELEPHONE + DATA SYS INC 2,835,524. 1,911,829. 3,941,910.				
TECUMSEH PRODS CO  867,972. 1,928,163. 1,845,925.  TEIJIN  726,987.  TEKTRONIX INC  530,719.  TELE ATLAS US  105,729. 101,301.  TELEFLEX INC  836,348. 748,311. 1,390,260.  TELEFONICA SA  204,374.  TELEFONOS DE MEXICO S A  TELEGRAAF HOLDING  313,008.  TELEKOMUNIKASI IND  1,002,353.  TELEPHONE + DATA SYS INC  2,835,524. 1,911,829. 3,941,910.			•	
TEIJIN 726,987. TEKTRONIX INC 530,719.  TELE ATLAS US 105,729. 101,301. TELEFLEX INC 836,348. 748,311. 1,390,260. TELEFONICA SA 204,374.  TELEFONOS DE MEXICO S A 834,980. 772,956. TELEGRAAF HOLDING 313,008. TELEKOMUNIKASI IND 1,002,353. TELEPHONE + DATA SYS INC 2,835,524. 1,911,829. 3,941,910.			· · · · · · · · · · · · · · · · · · ·	• •
TEKTRONIX INC TELE ATLAS US 105,729. 101,301. TELEFLEX INC 836,348. 748,311. 1,390,260. TELEFONICA SA 204,374. TELEFONOS DE MEXICO S A 834,980. 772,956. TELEGRAAF HOLDING 313,008. TELEKOMUNIKASI IND 1,002,353. TELEPHONE + DATA SYS INC 2,835,524. 1,911,829. 3,941,910.		•	1,928,163.	1,845,925.
TELE ATLAS US  TELEFLEX INC  836,348.  748,311.  TELEFONICA SA  204,374.  TELEFONOS DE MEXICO S A  TELEGRAAF HOLDING  TELEKOMUNIKASI IND  1,002,353.  TELEPHONE + DATA SYS INC  105,729.  834,311.  1,390,260.  834,980.  772,956.  1,911,829.  3,941,910.		•		
TELEFLEX INC TELEFONICA SA TELEFONOS DE MEXICO S A TELEGRAAF HOLDING TELEKOMUNIKASI IND TELEKOMUNIKASI IND TELEPHONE + DATA SYS INC  836,348. 204,374.  834,980. 772,956.  834,980. 772,956.  1,002,353.  1,911,829. 3,941,910.		530,719.		
TELEFONICA SA 204,374.  TELEFONOS DE MEXICO S A 834,980. 772,956.  TELEGRAAF HOLDING 313,008.  TELEKOMUNIKASI IND 1,002,353.  TELEPHONE + DATA SYS INC 2,835,524. 1,911,829. 3,941,910.			·	•
TELEFONOS DE MEXICO S A       834,980.       772,956.         TELEGRAAF HOLDING       313,008.         TELEKOMUNIKASI IND       1,002,353.         TELEPHONE + DATA SYS INC       2,835,524.       1,911,829.       3,941,910.		•	748,311.	1,390,260.
TELEGRAAF HOLDING 313,008.  TELEKOMUNIKASI IND 1,002,353.  TELEPHONE + DATA SYS INC 2,835,524. 1,911,829. 3,941,910.		204,374.		
TELEKOMUNIKASI IND 1,002,353. TELEPHONE + DATA SYS INC 2,835,524. 1,911,829. 3,941,910.			834,980.	772,956.
TELEPHONE + DATA SYS INC 2,835,524. 1,911,829. 3,941,910.	TELEGRAAF HOLDING	•		
		· · ·		
TELEPHONE + DATA SYS INC 1,799,369. 1,799,369. 3,625,650.				
	TELEPHONE + DATA SYS INC	1,799,369.	1,799,369.	3,625,650.

	BEGINNING	ENDING	ENDING
DESCRIPTION	BOOK VALUE	BOOK VALUE	FMV 
			<del></del>
TELETECH HLDGS INC		2,512,692.	2,452,240.
TEMENOS GROUP AG	373,840.	• •	• •
TEN CATE KON	280,274.		
TENET HEALTHCARE CORP	525,257.		
TENNANT CO	185,281.	232,917.	386,900.
TENNECO INC	•	912,383.	1,366,560.
TERADYNE INC	747,685.	·	
TEREX CORP NEW	·	2,544,555.	2,504,040.
TERRA INDS INC		1,339,530.	1,761,606.
TERRACE HILL GROUP		134,810.	130,194.
TESCO	2,314,094.		•
TESCO CORP	356,362.		
TETRA TECH INC NEW	377,859.	409,798.	633,570.
TEVA PHARMACEUTICAL INDS LTD	751,294.		
TF1 TV FRANCAISE	284,136.	409,080.	464,040.
TGS NOPEC GEOPH CO	257,669.		
THAI BEVERGAE PUBL		767,970.	756,165.
THB MSCI EMG MKTS CTF	484,688.	392,456.	498,154.
THE ASCOTT		53,091.	71,791.
THE STEAK AND SHAKE COMPANY	1,314,616.	1,091,982.	984,710.
THE9 LTD	360,407.		
THERMO FISHER SCIENTIFIC INC		2,118,085.	2,348,088.
THOMAS + BETTS CORP	760,098.	966,354.	1,218,000.
THORATEC CORP		793,545.	779,736.
THYSSENKRUPP AG		2,865,751.	2,932,786.
TI AUTOMOTIVE			
TIBCO SOFTWARE INC	621,583.		
TIDEWATER INC		2,520,970.	2,757,232.
TIM HORTONS INC	1,298,430.		

DECCRIPMION	BEGINNING	ENDING	ENDING FMV
DESCRIPTION	BOOK VALUE	BOOK VALUE	
TIME WARNER INC NEW	2,445,389.	1,243,338.	2,082,960.
TITANIUM METALS CORP	_,,	1,804,329.	1,652,420.
TJX COS INC NEW	2,434,466.	., .,	_, ,
TK CORPN	, ,	132,111.	155,168.
TK DEVELOPMENT		952,548.	934,812.
TKH GROUP NV		307,165.	494,044.
TODS SPA	227,314.		
TOKAI CARBON CO		905,372.	1,122,313.
TOKYO ELEC POWER	446,765.		
TOKYO ELECTRON	1,336,920.	1,848,560.	1,992,534.
TOKYU CORP	291,846.		
TOMRA SYSTEMS ASA	532,428.		
TONGYANG INVEST BA	206,123.		
TOO INC	596,383.		
TOTAL SA	851,414.	9,136,524.	10,213,874.
TOWER GROUP INC		715,425.	676 <b>,</b> 280.
TOYO TANSO CO LTD		888,513.	1,011,329.
TOYOTA MOTOR CORP	2,919,449.	687,613.	926,564.
TRACTOR SUPPLY CO		522,652.	510,090.
TRANSACTION SYS ARCHITECTS INC	915,210.		
TRANSDIGM GROUP INC		323,510.	368,186.
TRANSOCEAN INC	1,463,987.		
TREND MICRO INC	473,169.		
TRIMAS CORP		1,125,300.	1,235,784.
TRINITY MIRROR	3,614,976.	2,565,586.	2,598,205.
TRIUMPH GROUP INC NEW		773,250.	962,409.
TRIZETTO GROUP INC		253,399.	253,616.
TSUBAKIMOTO CHAIN	548,886.		
TSUGAMI CORP	453,603.		

	BEGINNING	ENDING	ENDING
DESCRIPTION	BOOK VALUE	BOOK VALUE	FMV
TSUMURA + CO	198,330.		
TTM TECHNOLOGIES		96,534.	97,500.
TUBACEX	236,192.	284,305.	413,733.
TUPRAS (T PETR RAF)	63,171.		
TURKISH LIRA	-1.		
TURKIYE IS BANKASI	172,289.		
TUTOGEN MED INC		94,932.	93,906.
TWD MSCI EMG MKTS CTF	4,174,418.	3,549,715.	4,476,115.
TWEETER HOME ENTMT GROUP INC	151,031.		
TWIN DISC INC	358,138.	108,409.	402,696.
TYCO INTL LTD	4,145,337.	2,412,196.	2,865,392.
U S CONCRETE INC	259,169.		
U S CONCRETE INC		512,216.	563,112.
U S XPRESS ENTERPRISES INC		1,192,405.	1,170,540.
UBS AG	1,563,189.		
UBS AG		4,327,898.	4,263,708.
UCB	324,460.		
ULTRA ELECTRONIC	180,137.	214,605.	355,808.
ULTRALIFE BATTERIES INC	703,239.	722,067.	670,124.
ULTRAPETROL BAHAMAS LIMITED		100,100.	215,670.
UNDER ARMOUR INC		712,678.	680,185.
UNI CHARM CORP	3,353,562.		
UNIBAIL RODAMCO		219,328.	231,126.
UNIBANCO UNIAO DE BANCOS BRAS	263,562.	2,026,934.	2,200,965.
UNICREDITO ITALIAN	1,846,623.	2,947,473.	3,121,174.
UNILEVER NV		4,092,297.	4,297,455.
UNILEVER PLC	75,863.		
UNION PAC CORP		2,100,706.	2,625,420.
UNITE GROUP		106,579.	80,756.

DRGGD I DELON	BEGINNING BOOK VALUE	ENDING BOOK VALUE	ENDING FMV
DESCRIPTION	BOOK VALUE		
UNITED INDL CORP	577,569.	624,551.	773,742.
UNITED MICROELECTRONICS CORP	1,070,201.	1,540,520.	1,697,004.
UNITED O SEAS BANK	2, ,	232,742.	263,376.
UNITED PARCEL SVC INC	429,674.	·	·
UNITED RENTALS INC	812,178.		
UNITED TECHNOLOGIES CORP	2,174,017.		
UNITEDHEALTH GROUP INC	613,268.		
UNIVERSAL COMPRESSION HLDGS	462,993.		
UPM KYMMENE OY	453,705.		
URBAN CORP		43,760.	47,265.
URS CORP NEW	557,630.	655,048.	956,435.
US BANCORP DEL		3,173,358.	3,037,990.
US DOLLAR	1,439,676.		
USA TRUCK INC		1,540,205.	1,588,620.
USG PEOPLE NV	508,721.		
USHIO INC	380,557.		
VALAD PROPERTY GP		101,747.	93,198.
VALASSIS COMMUNICATIONS INC		388,563.	486,477.
VALENTINO FASHION	295,320.		
VALERO ENERGY CORP	1,724,907.		
VALMONT INDS INC		733,213.	756,704.
VALUECLICK INC	1,217,341.	1,267,851.	1,145,994.
VANCO PLC	168,367.		
VARIAN SEMI EQUIP ASSOC INC		3,820,066.	3,701,544.
VASCO DATA SEC INTL INC	185,162.		
VEECO INSTRS INC DEL	171,420.		
VENTAS INC		276,605.	250,125.
VEOLIA ENVIRONNEMENT	1,846,498.	2,108,686.	3,247,518.
VERIZON COMMUNICATIONS	684,990.	3,187,927.	3,046,580.

TOTALS	985,737,251.	1,067,169,776.	1,253,088,550.
VERTEX PHARMACEUTICALS INC SEE ATTACHMENT 9 FOR DETAIL	18,308,453.	494,754. 1,557,961.	495,373. 13,557,206.
DESCRIPTION	BOOK VALUE	BOOK VALUE	FMV
	BEGINNING	ENDING	ENDING

### FORM 990PF, PART II - CORPORATE BONDS

		==========	
TOTALS	55,597,455.	37,426,111.	38,231,778.
SEE ATTACHMENT 10 FOR DETAIL	55,597,455.	37,426,111.	38,231,778.
DESCRIPTION	BOOK VALUE	BOOK VALUE	FMV
	BEGINNING	ENDING	ENDING

#### FORM 990PF, PART II - OTHER INVESTMENTS \_\_\_\_\_\_

DESCRIPTION	BEGINNING BOOK VALUE	ENDING BOOK VALUE	ENDING FMV
ABINGWORTH BIOVENTURES II	603,877.	323,878.	2,583,240.
ABINGWORTH BIOVENTURES III	4,458,023.	4,308,169.	4,312,833.
ABINGWORTH IIA	351,773.	360,773.	429,991.
ABS CAPITAL PARTNERS II L P	7,617,229.	6,380,781.	1,118,143.
ABS CAPITAL PARTNERS III LP	6,722,960.	6,406,110.	606,552.
ACACIA VENTURE PARTNERS L.P.	867,398.	888,986.	333,867.
ACACIA VENTURE PRTNS II	3,857,900.	4,022,206.	756,423.
ACCEL VII LP	3,345,511.	3,345,511.	3,296,582.
ACCEL VIII	2,015,654.	1,725,503.	1,180,726.
ACCENT EQUITY PARTNERS	1,772,344.	2,430,234.	6,078,051.
ADM MACULUS	14,719,912.	14,666,516.	15,284,143.
ADM MACULUS FUND III LP		3,015,000.	3,132,513.
ADVENT CENTRAL EUROPE	1.	1.	52,289.
ADVENT GLOBAL PE IV	2,582,093.	58,321.	4,009,535.
ADVENT GLOBAL PRIVATE EQUITY	1.	1.	3,666,232.
ADVENT GLOBAL PRIVATE EQUITYII	1.	1.	745,622.
APOLLO INVESTMENT FUND IV	1,308,094.	227,047.	11,810,958.
APOLLO INVESTMENTS FD III LP	1.	46,267.	1,950,594.
ARCH II	1,817,892.	1,463,693.	206,965.
ARCH III	5,251,892.	4,449,875.	454,112.
ARCH VENTURE FUND IV LP	7,248,189.	6,782,912.	1,397,955.
ARCH VENTURE FUND VI, LP	1,150,836.	2,167,534.	2,146,882.
AVENUE ASIA SPECIAL SITUATIONS	300,000.	4,285,212.	4,029,561.
AVENUE SPECIAL SITUATIONS FUND		4,000,000.	3,931,055.
BATTERY VENTURES V	2,296,617.	2,023,930.	806,743.
BATTERY VENTURES VI LP	3,505,283.	3,327,004.	3,831,144.
BENCHMARK CAPITAL PARTNERS IV	7,072,319.	6,464,270.	5,653,316.
BENCHMARK CAPITAL PARTNERS V	1,700,000.	2,825,000.	4,068,997.
BENCHMARK EUROPE 1 LP	2,061,505.	2,141,505.	2,353,893.

### FORM 990PF, PART II - OTHER INVESTMENTS \_\_\_\_\_

DESCRIPTION	BEGINNING BOOK VALUE	ENDING BOOK VALUE	ENDING FMV
BLACK BEAR FUND	19,478,447.	11,978,447.	40,711,781.
BROOKHAVEN CAPITAL	1.		
BUTLER CAPITAL PARTNERS	2,171,105.	3,577,880.	3,257,519.
CAHILL WARNOCK STRAT PRTNERS	1.	1.	2,283,811.
CAPITAL INTERNATIONAL	1,173,970.	3,827,762.	7,451,160.
CARMEL VENTURES II LP	1,200,000.	3,000,000.	2,352,008.
CASTLE HARLAN PARTNERS III	2,163,029.	1,572,190.	2,591,858.
CASTLE HARLAN PARTNERS IV	1,535,670.	1,588,237.	2,764,781.
CATALYST VENTURE PARTNERS	207,136.		
CFB	1.	1.	85,837.
CHARLES RIVER PARTNERSHIP IX	4,236,715.	4,236,715.	429,595.
CHARLES RIVER PARTNERSHIP X	2,839,490.	2,799,811.	392,252.
CHARLES RIVER XI	1,610,945.	1,565,221.	1,687,055.
CLAFLIN VI	622,187.	622,187.	173,573.
CLARUS LIFESCIENCES I LP	600,000.	3,450,000.	3,077,048.
COURT SQUARE VENTURES II LP	1,258,641.	3,411,621.	2,890,666.
CS CAPITAL PARTNERS II LP	4,753,089.	5,546,653.	5,304,869.
CS CAPITAL PARTNERS III		1,010,791.	731,400.
DBAG IV	1.	2,281,295.	12,759,811.
DBAG V		4,570,114.	7,250,152.
ENCAP ENERGY CAP FUND VI		8,338,326.	7,574,537.
ENCAP ENERGY FUND V	7,407,457.	11,995,896.	14,759,332.
ENCAP IV	1,470,220.	771,804.	1,290,004.
ENERVEST ENERGY	9,949,422.	21,494,393.	23,976,025.
EUROPEAN SEC DEV FUND III	4,347,495.	10,011,632.	21,111,258.
EUROPEAN SEC DIV IV		801,570.	755,433.
FIR TREE INTL VALUE FUND	23,000,000.	8,000,000.	50,023,359.
FLYWHEEL I LP	2,350,000.	2,992,019.	2,217,326.
FORUM ASIAN REALTY INCOME II		6,182,389.	5,019,664.

FORM 990PF, PART II - OTHER INVESTMENTS 

DESCRIPTION	BEGINNING BOOK VALUE	ENDING BOOK VALUE	ENDING FMV
~~~~~			
FOUNDATION CAPITAL III	4,208,038.	4,480,765.	1,518,362.
FOUNDATION CAPITAL IV	3,199,579.	3,829,833.	4,143,014.
FOUNDATION CAPITAL V		1,047,618.	926,028.
GKB	3,896,279.	100,522.	1,089,099.
GOLDMAN SACHS GLOBAL ALPHAFD	25,000,000.	16,000,000.	20,362,367.
GOLDMAN SACHS VINTAGE FD III	2,408,291.	3,146,886.	4,097,369.
GOLDMAN SACHS VINTAGE FUND IV		1,493,982.	1,493,982.
HARBERT PRIVATE EQUITY FD II	5,013,039.	6,107,357.	6,558,870.
HFIC II OFFSHORE, LTD	9,640,628.	11,873,575.	14,400,718.
HIGHBRIDGE ASIA OPPORTUNITY		20,000,000.	23,520,492.
HIGHFIELDS CAPITAL LTD	5,000,000.	5,000,000.	52,816,100.
INTERSOUTH PARTNERS III	39,293.	1.	340,251.
INTERSOUTH PARTNERS IV	4,098,363.	4,098,363.	1,808,595.
INTERSOUTH PARTNERS V LP	2,525,836.	2,743,336.	1,553,623.
INTERSOUTH PARTNERS VI	2,073,466.	2,835,966.	2,862,326.
INTERSOUTH PARTNERS VII		495,000.	362,166.
IVP VIII	6,523,491.	5,291,222.	1,192,763.
J W CHILDS EQUITY PARTNERS III	5,951,431.	4,045,791.	6,274,392.
JH WHITNEY III	1,588,546.	1,051,492.	782,190.
JH WHITNEY IV	5,813,662.	5,379,665.	721,929.
JH WHITNEY VI	2,222,484.	3,342,354.	3,772,065.
JP MORGAN INCUBATOR FUND II		2,250,000.	2,240,827.
JP MORGAN INCUBATOR (CAYMAN) FD	12,703,688.	9,319,101.	13,471,784.
K CAPITAL PARTNERS	1.		
KA ENERGY			942,860.
KAYNE ANDERSON ENERGY FUND III	3,804,270.	2,091,902.	5,929,562.
KCEP II	957,194.		
LINDEN CAPITAL PARTNERS		2,011,770.	3,912,322.
LOMBARD ODIER EURO CHOICE II	1,224,084.	2,208,762.	2,742,808.

### FORM 990PF, PART II - OTHER INVESTMENTS

DESCRIPTION	BEGINNING BOOK VALUE	ENDING BOOK VALUE	ENDING FMV
			<del>-</del>
MADRONA VENTURE III	1,971,881.	1,645,331.	2,579,451.
MATLIN PATTERSON GLOBAL	3,000,024.	2,934,407.	7,248,392.
MATRIX PARTNERS VII LP	2,638,822.	2,836,457.	4,314,779.
MAYFIELD X	1,994,901.	1,975,768.	298,610.
MAYFIELD X ANNEX	128,872.	124,558.	106,726.
MAYFIELD XI	4,333,247.	4,135,052.	2,493,374.
MEADOWBROOK	430,421.	43,927.	5,421,179.
MERIT ENERGY FUND E II	1,896,751.	1,568,384.	2,357,097.
MERIT ENERGY PARTNERS F II	3,381,908.	3,288,262.	3,423,066.
MERITECH CAPITAL PARTNERS	6,834,010.	6,834,010.	1,499,929.
MERITECH CAPITAL PARTNERS II	2,412,179.	2,120,624.	2,075,137.
MORGANTHALER PARTNERS VII	4,078,542.	4,097,333.	3,344,576.
MORGANTHALER V	5,164,961.	4,959,049.	4,432,621.
MORGANTHALER VI	3,506,033.	3,506,033.	1,712,007.
MPM BIOVENTURES III LP	3,227,441.	3,148,269.	3,890,195.
MPM BIOVENTURES IV QP	1,510,932.	3,160,932.	3,291,396.
NEA IX	7,506,427.	7,412,937.	2,710,264.
NEA VI	4,183,088.	3,669,563.	393,073.
NEA VII L P	6,863,684.	6,863,684.	2,894,737.
NEA VIII	9,350,490.	8,386,304.	3,431,673.
NEA X	5,231,934.	5,316,681.	5,412,143.
NEA XI	2,716,953.	3,151,455.	4,236,124.
NEA XII	480,000.	1,887,651.	1,731,645.
NORTH RIVER HEALTH CARE	20,000,000.	29,000,000.	33,062,900.
OAK INVESTMENT PARTNERS IX	5,648,118.	5,447,486.	2,189,152.
OAK INVESTMENT PARTNERS VII	1,849,789.	1,783,590.	1,556,316.
OAK INVESTMENT PARTNERS X	4,999,329.	4,710,822.	3,702,892.
OAK INVESTMENT PARTNERS XI	3,202,910.	3,693,796.	3,827,292.
OAK INVESTMENT PARTNERS XII		4,686,391.	4,996,455.
		, -,	2,350,100.

### FORM 990PF, PART II - OTHER INVESTMENTS \_\_\_\_\_\_\_\_\_\_\_

	BEGINNING	ENDING	ENDING
DESCRIPTION	BOOK VALUE	BOOK VALUE	FMV
OAK VIII (PROJECT 2626)	5,493,579.	5,292,570.	1,036,836.
OCM OPPORTUNITIES FUND II	1.	1.	169,285.
OCM OPPORTUNITIES FUND III LP	1.	1.	863,145.
OCM OPPORTUNITIES FUND IV LP	1.	1.	1,842,688.
OCM OPPORTUNITIES FUND LP	1.	1.	92,158.
OCM/GFI OPPORTNITIES FUND II	2,610,000.	527,803.	3,160,639.
OEA II	2,579,325.	2,044,703.	178,818.
OEA III	5,676,465.	5,676,465.	1,630,455.
OVP IV	3,252,061.		
PACVEN WALDEN VENTURES IV	6,184,752.	6,081,087.	3,681,989.
PAUL ROYALTY FUND II, LP	1,662,239.	3,394,882.	3,963,623.
POLARIS II	5,647,036.	5,647,036.	2,576,094.
POLARIS VENTURE PARTNERS III	7,550,044.	7,850,044.	5,432,406.
POLARIS VENTURE PARTNERS IV	3,450,000.	3,868,783.	4,281,192.
PROLOG CAPITAL II LP	945,000.	1,820,000.	1,528,574.
PROTEGE QP FUND LTD	30,000,000.	30,000,000.	41,273,998.
QUANTUM ENERGY PARTNERS III	4,107,537.	9,869,013.	12,257,301.
QUANTUM ENERGY PARTNERS IV		2,231,352.	2,211,382.
QUANTUM RESOURCES A1 LP		5,327,627.	4,846,527.
REDPOINT VENTURES II LP	2,107,378.	2,482,378.	2,906,497.
RIVERSIDE PARTNERS	2,028,279.	1,662,425.	1,419,821.
ROSEMONT INVESTMENT PRTN II LP	2,615,626.	2,546,341.	2,125,260.
RUSSIA PARTNERS II	3,095,171.	6,995,171.	9,669,810.
SIERRA VENTURES VII	3,544,224.	3,544,224.	1,841,098.
SMITH BREEDEN GLOBAL FDG	5,000,000.	5,000,000.	5,455,632.
SPECTRUM EQUITY INVS	1.		
SPECTRUM EQUITY INV II LP	1.	1.	623,908.
SPECTRUM EQUITY INV III LP	5,108,771.	4,852,748.	1,304,377.
SPECTRUM EQUITY INVESTORS IV	3,431,276.	2,888,576.	3,619,045.

## FORM 990PF, PART II - OTHER INVESTMENTS

	BEGINNING	ENDING	ENDING
DESCRIPTION	BOOK VALUE	BOOK VALUE	FMV
TECH INVESTMENTS II LLC		802,885.	942,718.
TGP CAPITAL PARTNERS	296,636.	403,031.	354,808.
TRITECH	688,367.	684,650.	·
USPF FEEDER	8,812,492.	12,875,149.	13,227,871.
USPF III		290,370.	145,359.
USVP IV	1,045,445.	963,139.	190,653.
USVP IX	1,250,000.	2,200,000.	2,614,357.
USVP V	4,292,668.	3,443,226.	1,341,362.
USVP VI	7,502,462.	4,190,653.	2,628,424.
USVP VII	6,773,259.	6,537,461.	2,025,909.
USVP VIII LP	4,426,542.	4,298,853.	3,363,513.
VENROCK ASSOC II L.P.	27,295,252.	21,265,217.	15,404,823.
VENROCK ASSOCIATES III LP	4,472,353.	4,165,103.	4,082,055.
WESTON PRESIDIO CAPITAL III LP	5,139,947.	4,273,772.	2,722,760.
WESTON PRESIDIO CAPITAL IV LP	3,535,369.	3,791,946.	3,653,926.
WINGATE II	1.	1.	1,007,243.
WINGATE III	3,018,093.	3,018,094.	7,397,103.
WINGATE PARTNERS IV LP		212,854.	110,493.
TOTALS	586,075,292.	659,416,851.	792,827,031.

## FORM 990PF, PART II - OTHER ASSETS

DESCRIPTION	BEGINNING BOOK VALUE	ENDING BOOK VALUE	ENDING FMV
			<b></b> -
PROGRAM-RELATED INVESTMENT IN			
COMM. BUILDERS OF KC	2,400,000.	2,400,000.	2,400,000.
PROGRAM-RELATED INVESTMENT IN			• •
KAW VALLEY HAB. FOR HUMANITY	250,000.	187,500.	187,500.
DEBT SERVICE FUND	19.	20.	20.
RENOVATION BOND FUND	NONE	12,008,646.	12,008,646.
PROGRAM-RELATED INVESTMENT IN			
CHARTER SCHOOL DEV. CORP	5,000,000.	5,000,000.	5,000,000.
mam>			
TOTALS	7,650,019.	19,596,166.	19,596,166.
	=============	=======================================	=======================================

### FORM 990PF, PART II - OTHER LIABILITIES

	BEGINNING	ENDING
DESCRIPTION	BOOK VALUE	BOOK VALUE

49,199. 119,658. PAYROLL, MISC PAYABLES

> 49,199. 119,658. TOTALS \_\_\_\_\_ \_\_\_\_\_

FORM 990PF, PART VII-A, LINE 3 - CONFORMED COPY OF THE CHANGES

SEE ATTACHMENT 1

# FORM 990PF, PART VII-A, LINE 8A - STATES

AL, CA, CO, CT, DE, GA, IL, IN, IA, KY, LA, ME, MD, MA, MN, MO, NC, OK, PA, SC, TN, VA, WI,

### FORM 990PF, PART VII-B, LINE 5C-EXPENDITURE RESPONSIBILITY STATEMENT

GRANTEE'S NAME: SEE ATTACHMENT 2

GRANTEE'S ADDRESS:

CITY, STATE & ZIP:

GRANT DATE: GRANT AMOUNT:

GRANT PURPOSE:

AMOUNT EXPENDED:

ANY DIVERSION? NO

DATES OF REPORTS:

VERIFICATION DATE:

RESULTS OF VERIFICATION:

# FORM 990PF, PART VIII - LIST OF OFFICERS, DIRECTORS, AND TRUSTEES

NAME AND ADDRESS	TITLE AND TIME DEVOTED TO POSITION	COMPENSATION	CONTRIBUTIONS TO EMPLOYEE BENEFIT PLANS	EXPENSE ACCT AND OTHER ALLOWANCES
JANICE KREAMER 411 W. 46TH TERRACE, #802 KANSAS CITY, MO 64112 \$5,000 REPRESENTS TRUSTEE FEES EAR THROUGH JUNE 30, 2006 PAID IN AUGU 2006 THROUGH DECEMBER 31, 2006 PAID IN	ST 2006 AND FOR THE PERIOD JUI	1, 2006 LY 1,	13,750.	NONE
\$13,750 REPRESENTS TRUSTEE FEES EATHROUGH JUNE 30, 2007 PAID IN JULY FOR FORM 990PF REQUIRE COLUMN (D) COMPENSATION EARNED DURING THE PERYEAR.	2007. PLEASE NOTE: THE INSTI TO INCLUDE SALARIES AND OTHER	RUCTIONS		
THOMAS M. HOENIG 925 GRAND BOULEVARD KANSAS CITY, MO 64198	TRUSTEE 8.00	NONE	NONE	NONE
JOHN W. JORDAN 875 N. MICHIGAN AVENUE, SUITE 4020 CHICAGO, IL 60611 \$16,250 REPRESENTS TRUSTEE FEES EATHROUGH JUNE 30, 2006 PAID IN AUGU 2006 THROUGH DECEMBER 31, 2006 PAID IN	ARNED DURING THE PERIOD JANUAR UST 2006 AND FOR THE PERIOD JU		NONE	NONE
JOHN A. MAYER, JR.	TRUSTEE 8.00	55,000.	13,750.	NONE

FORM 990PF, PART VIII - LIST OF OFFICERS, DIRECTORS, AND TRUSTEES \_\_#\_#\_

TITLE AND TIME DEVOTED TO POSITION

COMPENSATION \_\_\_\_\_

TO EMPLOYEE BENEFIT PLANS ALLOWANCES

\_\_\_\_\_

CONTRIBUTIONS EXPENSE ACCT

AND OTHER \_\_\_\_\_

NAME AND ADDRESS

7 UPLAND DRIVE GREENWICH, CT 06831 CHAIRMAN OF THE INVESTMENT COMMITTEE THRU 9/06 AND CHAIRMAN OF THE BOARD THRU 9/06.

\$55,000 REPRESENTS TRUSTEE FEES EARNED DURING THE PERIOD JANUARY 1, 2006 THROUGH JUNE 30, 2006 PAID IN AUGUST 2006 AND FOR THE PERIOD JULY 1, 2006 THROUGH DECEMBER 31, 2006 PAID IN MARCH 2007.

\$13,750 REPRESENTS TRUSTEE FEES EARNED DURING THE PERIOD JANUARY 1, 2007 THROUGH JUNE 30, 2007 PAID IN JULY 2007. PLEASE NOTE: THE INSTRUCTIONS FOR FORM 990PF REQUIRE COLUMN (D) TO INCLUDE SALARIES AND OTHER COMPENSATION EARNED DURING THE PERIOD COVERED, PAID IN THE NEXT FISCAL YEAR.

THOMAS A. MCDONNELL 4909 SUNSET DRIVE

TRUSTEE, CHAIRMAN OF BOARD

52,500.

38,750.

NONE

8.00 KANSAS CITY, MO 64112 \$52,500 REPRESENTS TRUSTEE FEES EARNED DURING THE PERIOD JANUARY 1, 2006 THROUGH JUNE 30, 2006 PAID IN AUGUST 2006 AND FOR THE PERIOD JULY 1, 2006

THROUGH DECEMBER 31, 2006 PAID IN MARCH 2007.

\$38,750 REPRESENTS TRUSTEE FEES EARNED DURING THE PERIOD JANUARY 1, 2007 THROUGH JUNE 30, 2007 PAID IN JULY 2007. PLEASE NOTE: THE INSTRUCTIONS FOR FORM 990PF REQUIRE COLUMN (D) TO INCLUDE SALARIES AND OTHER COMPENSATION EARNED DURING THE PERIOD COVERED, PAID IN THE NEXT FISCAL YEAR.

FORM 990PF, PART VIII - LIST OF OFFICERS, DIRECTORS, AND TRUSTEES \_\_\_\_\_\_

CONTRIBUTIONS EXPENSE ACCT TITLE AND TIME TO EMPLOYEE AND OTHER BENEFIT PLANS ALLOWANCES DEVOTED TO POSITION COMPENSATION NAME AND ADDRESS \_\_\_\_\_ \_\_\_\_\_ \_\_\_\_\_\_

ANNE HODGES MORGAN 4701 FOUNTAINGATE DRIVE TRUSTEE 8.00 27,500. 13,750.

NONE

NORMAN, OK 73072

\$27,500 REPRESENTS TRUSTEE FEES EARNED DURING THE PERIOD JANUARY 1, 2006 THROUGH JUNE 30, 2006 PAID IN AUGUST 2006 AND FOR THE PERIOD JULY 1, 2006

THROUGH DECEMBER 31, 2006 PAID IN MARCH 2007.

\$13,750 REPRESENTS TRUSTEE FEES EARNED DURING THE PERIOD JANUARY 1, 2007 THROUGH JUNE 30, 2007 PAID IN JULY 2007. PLEASE NOTE: THE INSTRUCTIONS FOR FORM 990PF REQUIRE COLUMN (D) TO INCLUDE SALARIES AND OTHER COMPENSATION EARNED DURING THE PERIOD COVERED, PAID IN THE NEXT FISCAL YEAR.

26,250. 12,500. NONE SIOBHAN NICOLAU TRUSTEE 36 EAST 22ND STREET, 9TH FLOOR 8.00

NEW YORK, NY 10010

\$26,250 REPRESENTS TRUSTEE FEES EARNED DURING THE PERIOD JANUARY 1, 2006 THROUGH JUNE 30, 2006 PAID IN AUGUST 2006 AND FOR THE PERIOD JULY 1, 2006

THROUGH DECEMBER 31, 2006 PAID IN MARCH 2007.

\$12,500 REPRESENTS TRUSTEE FEES EARNED DURING THE PERIOD JANUARY 1, 2007 THROUGH JUNE 30, 2007 PAID IN JULY 2007. PLEASE NOTE: THE INSTRUCTIONS FOR FORM 990PF REQUIRE COLUMN (D) TO INCLUDE SALARIES AND OTHER COMPENSATION EARNED DURING THE PERIOD COVERED, PAID IN THE NEXT FISCAL YEAR.

28,750.

16,250.

NONE

NONE

FORM 990PF, PART VIII - LIST OF OFFICERS, DIRECTORS, AND TRUSTEES

RAMON DE OLIVEIRA CHAIRMAN OF INVEST. COMMITTEE
580 PARK AVENUE, #15B 8.00
NEW YORK, NY 10021

\$28,750 REPRESENTS TRUSTEE FEES EARNED DURING THE PERIOD JANUARY 1, 2006 THROUGH JUNE 30, 2006 PAID IN AUGUST 2006 AND FOR THE PERIOD JULY 1, 2006

THROUGH DECEMBER 31, 2006 PAID IN MARCH 2007.

\$16,250 REPRESENTS TRUSTEE FEES EARNED DURING THE PERIOD JANUARY 1, 2007 THROUGH JUNE 30, 2007 PAID IN JULY 2007. PLEASE NOTE: THE INSTRUCTIONS FOR FORM 990PF REQUIRE COLUMN (D) TO INCLUDE SALARIES AND OTHER COMPENSATION EARNED DURING THE PERIOD COVERED, PAID IN THE NEXT FISCAL YEAR.

THOMAS J. RHONE TRUSTEE 26,250. 15,000.

99 THE WOODLANDS 8.00

GLADSTONE, MO 64119

\$26,250 REPRESENTS TRUSTEE FEES EARNED DURING THE PERIOD JANUARY 1, 2006

THROUGH JUNE 30, 2006 PAID IN AUGUST 2006 AND FOR THE PERIOD JULY 1,

THROUGH DECEMBER 31, 2006 PAID IN MARCH 2007.

2006

\$15,000 REPRESENTS TRUSTEE FEES EARNED DURING THE PERIOD JANUARY 1, 2007 THROUGH JUNE 30, 2007 PAID IN JULY 2007. PLEASE NOTE: THE INSTRUCTIONS FOR FORM 990PF REQUIRE COLUMN (D) TO INCLUDE SALARIES AND OTHER COMPENSATION EARNED DURING THE PERIOD COVERED, PAID IN THE NEXT FISCAL YEAR.

## FORM 990PF, PART VIII - LIST OF OFFICERS, DIRECTORS, AND TRUSTEES

NAME AND ADDRESS	TITLE AND TIME DEVOTED TO POSITION	COMPENSATION	CONTRIBUTIONS TO EMPLOYEE BENEFIT PLANS	
THROUGH JUNE 30, 2007 PAID IN	TRUSTEE AS OF 4/07 8.00 ES EARNED DURING THE PERIOD JANUARY JULY 2007. PLEASE NOTE: THE INSTI (D) TO INCLUDE SALARIES AND OTHER E PERIOD COVERED.	•	12,500.	NONE
NANCY MCCULLOUGH 4801 ROCKHILL ROAD KANSAS CITY, MO 64110 CONTROLLER AND ASSISTANT TREAS	TREASURER 40.00 SURER THRU 4/07, TREASURER AS OF 4/		18,249.	NONE
PAUL J. SCHOFER 4801 ROCKHILL ROAD KANSAS CITY, MO 64110 CHIEF FINANCIAL OFFICER AND T	TREASURER THRU 2/07 40.00 REASURER THRU 2/07.	259,863.	398,823.	NONE

THE \$259,863 INCLUDES SEVERANCE PAYMENTS OF \$93,750 PAID AFTER FEBRUARY 15, 2007.

THE \$398,823 INCLUDES CONTRIBUTIONS TO EMPLOYEE BENEFIT PLANS OF \$42,573 AND SEVERANCE PAYMENTS PAYABLE AFTER JUNE 30, 2007 OVER A PERIOD OF 15 MONTHS OF \$356,250. PLEASE NOTE: THE INSTRUCTIONS TO FORM 990PF REQUIRE COLUMN (D) TO INCLUDE SALARIES AND OTHER COMPENSATION EARNED DURING THE PERIOD COVERED BY THE RETURN, EVEN THOUGH THEY ARE NOT PAID IN THE YEAR BEING REPORTED.

# FORM 990PF, PART VIII - LIST OF OFFICERS, DIRECTORS, AND TRUSTEES

NAME AND ADDRESS	TITLE AND TIME DEVOTED TO POSITION	COMPENSATION	CONTRIBUTIONS TO EMPLOYEE BENEFIT PLANS	EXPENSE ACCT AND OTHER ALLOWANCES
CARL SCHRAMM 4801 ROCKHILL ROAD KANSAS CITY, MO 64110	PRESIDENT & CEO	688,453.	161,262.	NONE
JOHN E. TYLER III 4801 ROCKHILL ROAD KANSAS CITY, MO 64110	GENERAL COUNSEL & SECRETARY 40.00	263,190.	35,759.	NONE
	GRAND TOTALS	1,575,788.	750,343.	NONE





# 990PF, PART VIII- COMPENSATION OF THE FIVE HIGHEST PAID PROFESSIONALS

NAME AND ADDRESS	TYPE OF SERVICE	COMPENSATION
MATHEMATICA POLICY RESEARCH, INC. 600 ALEXANDER PARK, P.O. BOX 2393 PRINCETON, NJ 08543-2393	EDUCATION/DATA SERV.	1,872,595.
THREE CHICKS MEDIA, INC. 2910 1ST AVENUE SOUTH, SUITE 201 SEATTLE, WA 98134	PRODUCTION SERVICES	1,483,000.
SOUTHEASTERN ASSET MANAGEMENT 6410 POPLAR AVE., SUITE 900 MEMPHIS, TN 38119	INVESTMENT MGMT SERV	1,191,178.
BRETTON WOODS GROUP P.O. BOX 27207 OVERLAND PARK, KS 66225	INFO.TECHNOLOGY SERV	1,177,124.
STATE STREET BANK & TRUST 2 AVENUE DE LAFAYETTE BOSTON, MA 02111	CUSTODY/INV ACCTG	1,062,236.
TOTAL COMPENSA	ATION	6,786,133.

STATEMENT 94

\_\_\_\_=

82397H 757L 28296

# FORM 990PF, PART XV - NAME, ADDRESS AND PHONE FOR APPLICATIONS

GRANT ADMINISTRATOR 4801 ROCKHILL ROAD KANSAS CITY, MO 64110 816-932-1000

### 990PF, PART XV - FORM AND CONTENTS OF SUBMITTED APPLICATIONS

THE KAUFFMAN FOUNDATION DOES NOT USE A GRANT APPLICATION FORM OR FORMAL APPLICATION PROCESS. PLEASE VISIT WWW.KAUFFMAN.ORG FOR COMPLETE DETAILS ON OUR APPLICATION PROCESS AND FUNDING GUIDELINES. SEE ATTACHMENT 4

## 990PF, PART XV - RESTRICTIONS OR LIMITATIONS ON AWARDS

FOR A LIST OF THE TYPES OF GRANTS WE DO NOT FUND PLEASE VISIT WWW.KAUFFMAN.ORG. SEE ATTACHMENT 4

\_\_\_\_\_\_\_

### RELATIONSHIP TO SUBSTANTIAL CONTRIBUTOR

AND

RECIPIENT NAME AND ADDRESS	FOUNDATION STATUS OF RECIPIENT	PURPOSE OF GRANT OR CONTRIBUTION	AMOUNT
ACADEMY OF MANAGEMENT, INC. PO BOX 3020 BRAIRCLIFF MANOR, NY 10510-8020	NONE 501(C)(3)	SUPPORT RECEPTION TO ANNOUNCE 2007 BIANNUAL KAUFFMAN PRIZE MEDAL FOR ESHIP RESEARCH RECIPIENT	6,700.
ACADEMY OF MANAGEMENT, INC. PO BOX 3020 BRAIRCLIFF MANOR, NY 10510-8020	NONE 501(C)(3)	SUPPORT PROFESSIONAL DEVELOPMENT PROGRAM FOR DOCTORAL STUDENTS IN ENTREPRENEURSHIP	15,980.
ACTON INSTITUTE FOR THE STUDY OF RELIGION AND LIBERTY 161 OTTAWA AVENUE NW, SUITE 301 GRAND RAPIDS, MI 49503	NONE 501(C)(3)	SUPPORT CONFERENCE & PUBLICATIONS TO PROMOTE BENEFITS & NECESSITY OF ENTREPRENEURSHIP	150,000.
AIDS SERVICE FOUNDATION OF GREATER KANSAS CITY 2615 HOLMES KANSAS CITY, MO 64108	NONE 501(C)(3)	WORLD AIDS DAY LUNCHEON	4,880.
AMERICAN ENTERPRISE INSTITUTE FOR PUBLIC POLICY RESEARCH 1150 SEVENTEENTH STREET, N.W. WASHINGTON, DC 20036-6467	NONE 501(C)(3)	SUPPORT REFOCUS OF MAGAZINE CONTENT TO EMPHASIZE ENTREPRENEURSHIP AND FREE-MKT ECONOMICS	15,000.
AMERICAN ENTERPRISE INSTITUTE FOR PUBLIC POLICY RESEARCH 1150 SEVENTEENTH STREET, N.W. WASHINGTON, DC 20036-6467	NONE 501(C)(3)	SUPPORT JOURNAL PROMOTING ENTREPRENEURSHIP TITLED "THE AMERICAN. A MAGAZINE OF IDEAS"	100,000.
AMERICAN ASSOCIATION OF COLLEGES OF PHARMACY 1426 PRINCE STREET ALEXANDRIA, VA 22314	NONE 501(C)(3)	PLANNING GRANT TO OUTLINE A NAT'L PROJ ON TEACHING ENTREPRENEURSHIP IN SCHOOLS OF PHARMACY	5,000.

# RELATIONSHIP TO SUBSTANTIAL CONTRIBUTOR AND

RECIPIENT NAME AND ADDRESS	FOUNDATION STATUS OF RECIPIENT	PURPOSE OF GRANT OR CONTRIBUTION	AMOUNT
AMERICAN ASSOCIATION OF COMMUNITY COLLEGES ONE DUPONT CIRCLE, NW, SUITE 410 WASHINGTON, DC 20036	NONE 501(C)(3)	SUPPORT FOR THE ANNUAL CONFERENCE	35,000.
AMERICAN BAR ASSOCIATION FUND FOR JUSTICE & EDUCATION 740 15TH STREET, N.W. WASHINGTON, DC 20005	NONE 501(C)(3)	EXAMINE CURRENT STATE OF FEDERAL E-RULEMAKING PROJECT & MAKE RECOMMENDATIONS FOR IMPROVEMENT	25,000.
AMERICAN COUNCIL ON EDUCATION ONE DUPONT CIRCLE NW SUITE 800 WASHINGTON, DC 20036-1193	NONE 501(C)(3)	SUPPORT 5 YEAR PLAN TO ASSIST COLLEGES AND UNIVERSITIES TO OPERATE MORE ENTREPRENEURIALLY	82,155.
AMERICAN COUNCIL ON EDUCATION ONE DUPONT CIRCLE NW SUITE 800 WASHINGTON, DC 20036-1193	NONE 501(C)(3)	SUPPORT THE INAUGURAL OPENING BANQUET IN WASHINGTON, DC	100,000.
AMERICAN ENTERPRISE INSTITUTE FOR PUBLIC POLICY RESEARCH 1150 SEVENTEENTH STREET, N.W. WASHINGTON, DC 20036-6467	NONE 501(C)(3)	SUPPORT RESEARCH & BOOK PROJECT IDENTIFYING OBSTACLES TO ENTREPRENEURSHIP IN K-12 EDUCATION	131,250.
AMERICAN UNIVERSITY 4400 MASSACHUSETTS AVE., NW NEBRASKA HALL, ROOM 105 WASHINGTON, DC 20016-8066	NONE 501(C)(3)	EXAMINE DETERMINANTS OF SMALL FIRM ENTRY IN US MANUFACTURING IN RECENT YEARS	24,840.
ANGEL CAPITAL EDUCATION FOUNDATION 8527 BLUEJACKET ST., SUITE 216 LENEXA, KS 66214	NONE 501(C)(3)	SUPPORT TO DEVELOP & DELIVER CURRICULUM OF RESEARCH REGARDING ANGEL INVESTING	100,000.

#### 

## RELATIONSHIP TO SUBSTANTIAL CONTRIBUTOR AND

RECIPIENT NAME AND ADDRESS	FOUNDATION STATUS OF RECIPIENT	PURPOSE OF GRANT OR CONTRIBUTION	AMOUNT
ARIZONA STATE UNIVERSITY FOUNDATION OFFICE OF THE PRESIDENT PO BOX 87705 TEMPE, AZ 85287	NONE EDUCATION INSTITUTION	SUPPORT TO MAKE ENTREPRENEURSHIP AVAILABLE ACROSS CAMPUS TO STUDENTS IN EVERY FIELD OF STUDY	500,000.
ARIZONA STATE UNIVERSITY FOUNDATION OFFICE OF THE PRESIDENT PO BOX 87705 TEMPE, AZ 85287	NONE 501(C)(3)	PLANNING GRANT TO DEVELOP PROPOSAL ON HOW ENTREPRENEURSHIP WILL BE INFUSED ACROSS CAMPUS	50,000.
ASSOC OF SMALL BUSINESS DEVELOP CENTERS FDN 8990 BURKE LAKE RD. SECOND FLOOR BURKE, VA 22015	NONE 501(C)(3)	SPONSOR ASSOCIATION OF SMALL BUSINESS DEVELOPMENT CENTERS' ANNNUAL CONFERENCE	20,000.
ASSOCIATION FOR ENTERPRISE OPPORTUNITY 1601 NORTH KENT STREET, SUITE 1101 ARLINGTON, VA 22209	NONE 501(C)(3)	SUPPORT THE ANNUAL ASSOCIATION FOR ENTERPRISE OPPORTUNITY CONFERENCE IN KANSAS CITY, MISSOURI	15,000.
ASSOCIATION OF COLLEGIATE BUS SCHOOLS & PROGRAMS 7007 COLLEGE BLVD. SUITE 420 OVERLAND PARK, KS 66211	NONE 501(C)(3)	SUPPORT THE CONNECTING BUSINESS AND B-SCHOOLS CONFERENCE	25,000.
ASSOCIATION OF MISSOURI CHARTER SCHOOLS PO BOX 140125 KANSAS CITY, MO 64114	NONE 501(C)(3)	SUPPORT EFFORTS TO INCREASE EFFECTIVENESS OF PUBLIC SCHOOLS BY INFORMING ABOUT CHARTER SCHOOLS	25,000.
ASSOCIATION OF UNIVERSITY TECHNOLOGY MANAGERS 60 REVERE DRIVE, SUITE 500 NORTHBROOK, IL 60062	NONE 501(C)(6) TRADE	SUPPORT DATA COLLECTION & RESEARCH TO PROVIDE AN UNDERSTANDING OF ROLE OF UNIV TECH. TRANSFER	67,000.

AND

RECIPIENT NAME AND ADDRESS	FOUNDATION STATUS OF RECIPIENT	PURPOSE OF GRANT OR CONTRIBUTION	AMOUNT
BABSON COLLEGE ARTHUR M. BLANK CENTER FOR ENTREPRENEURSHIP 231 FOREST STREET BABSON PARK, MA 02457-0310	NONE EDUCATION INSTITUTION	SUPPORT FOR YOUNG SCHOLARS TO PARTICIPATE IN DOCTORAL CONSORTIUM ON ENTREPRENEURSHIP	25,000.
BALTRUSAITYTE-AXELSON, JURGITA 3170 N. SHERIDAN RD. #617 CHICAGO, IL 60657	NONE	FELLOWSHIPS FOR PH D CANDIDATES WRITING DISSERTATIONS IN ENTREPRENEURSHIP	3,000.
BOARD OF TRUSTEES OF THE LELAND STANFORD JU UNIVER STANFORD INST FOR ECON POLICY RESEARCH 651 SERRA STREET, SUITE 220 STANFORD, CA 94305-6203	NONE 501(C)(3)	STRENGTHEN CENTRAL EDITORIAL STAFF OF BMESOURCE.ORG TO IMPROVE ONLINE RESOURCES	100,000.
BOARD OF TRUSTEES OF UNIV OF IL, URBANA-CHAMPAIGN ACADEMY FOR ENTREPRENEURIAL LEADERSHIP 2001 SOUTH FIRST ST, SUITE 107, MC-683 CHAMPAIGN, IL 61820	NONE 501(C)(3)	CREATE INDEX OF CORE HISTORICAL RESEARCH LITERATURE INFLUENCING STUDY OF ENTREPRENEURSHIP	100,000.
BOY SCOUTS OF AMERICA HEART OF AMERICA COUNCIL 10210 HOLMES ROAD KANSAS CITY, MO 64131-4212	NONE 501(C)(3)	SUPPORT 2007 "DISTINGUISHED CITIZEN AWARD DINNER" HONORING JULIA IRENE KAUFFMAN	25,000.
BOYS AND GIRLS CLURS OF GREATER KANSAS CITY 6301 ROCKHILL ROAD SUITE 303 KANSAS CITY, MO 64131	NONE - 501 (C) (3)	SUPPORT BOYS & GIRLS CLUB OF GREATER KANSAS CITY'S "ANNUAL KIDS NIGHT OUT EVENT"	2,000.
BOYS AND GIRLS CLUBS OF GREATER KANSAS CITY 6301 ROCKHILL ROAD SUITE 303	NONE 501(C)(3)	SUPPORT "BASEBALL BASH" IN KANSAS CITY	24,400.

KANSAS CITY, MO 64131

PURPOSE OF GRANT OR CONTRIBUTION

RECIPIENT NAME AND ADDRESS

### FORM 990PF, PART XV - GRANTS AND CONTRIBUTIONS PAID DURING THE YEAR

### 

#### RELATIONSHIP TO SUBSTANTIAL CONTRIBUTOR

AND FOUNDATION STATUS OF RECIPIENT

RECIFIENT NAME AND ADDRESS			A
BRANDYWINE VALLEY FRIENDS OF THE CHILDREN PO BOX 9072 500 DUNCAN ROAD WILMINGTON, DE 19809-0072	NONE 501(C)(3)	SUPPORT FOR IMPLEMENTATION OF THE "FUTURE ENTREPRENEURS OF AMERICA" EDU	68,964.
BREVARD MUSIC CENTER, INC. PO BOX 312 349 ANDANTE LANE BREVARD, NC 28712	NONE 501(C)(3)	SUPPORT CONFERENCE FEATURING SPEECHES, WORKSHOPS, & LECTURES ON MUSIC ENTREPRENEURSHIP	50,000.
BROWN UNIVERSITY, OFFICE OF THE PRESIDENT BOX 1860 PROVIDENCE, RI 02912	NONE EDUCATION INSTITUTION	PLANNING GRANT TO DEVELOP PROPOSAL ON HOW ENTREPRENEURSHIP WILL BE INFUSED ACROSS CAMPUS	50,000.
CARNEGIE MELLON UNIVERSITY SOCIAL AND DECISION SCIENCES 5000 FORBES AVENUE PITTSBURGH, PA 15222	NONE EDUCATION INSTITUTION	SUPPORT RESEARCH TO ASCERTAIN EFFECTIVENESS OF PUBLICLY-FUNDED ENTREPRENEURIAL SUPPORT ORGS	118,004.
CARNEGIE MELLON UNIVERSITY, OFFICE OF PRESIDENT 5000 FORBES AVENUE PITTSBURGH, PA 15213-3890	NONE EDUCATION INSTITUTION	PLANNING GRANT TO DEVELOP PROPOSAL ON HOW ENTREPRENEURSHIP WILL BE INFUSED ACROSS CAMPUS	50,000.
CASE WESTERN RESERVE UNIVERSITY WEATHERHEAD SCHOOL 11119 BELLFLOWER ROAD CLEVELAND, OH 44106-7235	NONE EDUCATION INSTITUTION	FUNDING FOR RESEARCH ON 2 TOPICS-DISCRIMIN. IN ESHIP & WOMEN & HIGH TECHNOLOGY ESHIP	94,000.
CEDAR GROVE INSTITUTE FOR SUSTAINABLE COMMUNITIES 6919 LEE STREET MEBANE, NC 27302	NONE 501(C)(3)	EXAMINE IMPACT OF LENDING TECHNOLOGY ON DISCRIMINATION IN SMALL FIRM CREDIT MKT	50,000.

AMOUNT

# RELATIONSHIP TO SUBSTANTIAL CONTRIBUTOR AND

RECIPIENT NAME AND ADDRESS	FOUNDATION STATUS OF RECIPIENT	PURPOSE OF GRANT OR CONTRIBUTION	AMOUNT
CENTER FOR EDUCATION REFORM 1001 CONNECTICUT AVENUE, NW SUITE 204 WASHINGTON, DC 20036	NONE 501(C)(3)	SUPPORT WORK TO INFORM OF BENEFITS/RESULTS OF EDUCATION REFORM; SCHOOL CHOICE & ACCOUNTABILITY	80,000.
CENTER FOR EMERGING TECHNOLOGIES 4041 FOREST PARK AVENUE ST. LOUIS, MO 63108-3213	NONE 501(C)(3)	SUPPORT TRANSLATIONAL MEDICINE PARTNERSHIP FORUM IN ST LOUIS	75,000.
CENTER FOR PRACTICAL BIOETHICS, INC. HARZFELD BUILDING 1111 MAIN STREET, SUITE 500 KANSAS CITY, MO 64105-2116	NONE 501(C)(3)	SUPPORT LUNCHEON FEATURING SPEAKER WALTER ISAACSEN & HIS BIOGRAPHY OF EINSTEIN	3,200.
CENTER ON EDUCATION POLICY 1001 CONNECTICUT AVENUE, NW, SUITE 522 WASHINGTON, DC 20036	NONE 501(C)(3)	MONITOR IMPLEMENTATION OF THE "NO CHILD LEFT BEHIND ACT"	50,000.
CENTER ON EDUCATION POLICY 1001 CONNECTICUT AVENUE, NW, SUITE 522 WASHINGTON, DC 20036	NONE 501(C)(3)	SUPPORT STATE-BY-STATE MONITORING/REPORTING ON IMPLEMENTATION OF NO CHILD LEFT BEHIND	125,000.
CHATTERJI, AARON DUKE UNIVERSITY, FUQUA SCHOOL OF BUSINESS 1 TOWERVIEW RD DURHAM, NC 27708	NONE	FELLOWSHIPS FOR PH D CANDIDATES WRITING DISSERTATIONS IN ENTREPRENEURSHIP	3,000.
CHEN, PAO-LIEN 1732 LINCOLN PL., APT. #1	NONE	FELLOWSHIPS FOR PH D CANDIDATES WRITING DISSERTATIONS IN ENTREPRENEURSHIP	12,000.

CHAMPAIGN, IL 61821

#### 

# RELATIONSHIP TO SUBSTANTIAL CONTRIBUTOR AND

RECIPIENT NAME AND ADDRESS	FOUNDATION STATUS OF RECIPIENT	PURPOSE OF GRANT OR CONTRIBUTION	AMOUNT
CHESAPEAKE BAY FOUNDATION, INC. PHILIP MERRILL ENVIRONMENTAL CENTER 6 HERNDON AVE. ANNAPOLIS, MD 21403	NONE 501(C)(3)	APPRECIATION FOR SERVICES PROVIDED TO THE FOUNDATION	5,000.
CHILDREN'S DEFENSE FUND 25 E STREET NW WASHINGTON, DC 20001	NONE 501(C)(3)	SUPPORT FREEDOM SCHOOL TRAINING, CURRICULUM, GENERAL OPERATIONS & STRATEGIES OVER 9 YEARS.	542,653.
COLORADO STATE UNIVERSITY, SPONSORED PROGRAMS 2002 CAMPUS DELIVERY FORT COLLINS, CO 80523-2002	NONE EDUCATION INSTITUTION	EXPLORE IMPACT OF AVAILABILITY OF HEALTH INSURANCE ON DECISION TO BECOME AN ENTREPRENUER	15,403.
COLORADO STATE UNIVERSITY, SPONSORED PROGRAMS 2002 CAMPUS DELIVERY FORT COLLINS, CO 80523-2002	NONE EDUCATION INSTITUTION	SUPPORT RESEARCH & WRITING OF BOOK ON MUSIC ENTREPRENEURSHIP	75,000.
TRUSTEES OF COLUMBIA UNIVERSITY IN THE CITY OF NY CENTER ON CAPITALISM, 535 WEST 116TH STREET 205 LOW LIBRARY, MAIL CODE 4313 NEW YORK, NY 10027	NONE 501(C)(3)	SUPPORT RESEARCH ADDRESSING HOW ENTREPRENEURSHIP CONTRIBUTES TO A GROWING ECONOMY	159,500.
COLUMBIA UNIVERSITY, GRADUATE SCHOOL OF BUSINESS URIS HALL, 3022 BROADWAY ROOM 217 NEW YORK, NY 10027-6902	NONE EDUCATION INSTITUTION	APPRECIATION FOR SERVICES PROVIDED TO THE FOUNDATION	25,000.
COMPETITIVE ENTERPRISE INSTITUTE 1001 CONNECTICUT AVENUE, NW SUITE 1250	NONE 501(C)(3)	SUPPORT CENTER FOR ESHIP & RELATED CONFERENCE TO STUDY REGULATIONS CREATING BARRIERS TO ESHIP	33,125.

WASHINGTON, DC 20036

### RELATIONSHIP TO SUBSTANTIAL CONTRIBUTOR

AND

RECIPIENT NAME AND ADDRESS	FOUNDATION STATUS OF RECIPIENT	PURPOSE OF GRANT OR CONTRIBUTION	AMOUNT
CONSORTIUM FOR ENTREPRENEURSHIP EDUCATION 1601 WEST FIFTH AVENUE PMB 199 COLUMBUS, OH 43212	NONE 501 (C) (3)	SUPPORT FORUM PROVIDING ENTREPRENEURSHIP EDUCATION FOR ALL LEVELS OF EDUCATORS	50,000.
CORNELL UNIVERSITY INST FOR COMMUNITY COLLEGE DEVELOPMENT 403 ILR EXTENSION ITHICA, NY 14853-3901	NONE EDUCATION INSTITUTION	SUPPORT FOR FACULTY MEMBERS TO ATTEND THE "ENTREPRENEURIAL COLLEGE CONFERENCE"	7,000.
CORNELL UNIVERSITY DEPARTMENT OF APPLIED ECONOMICS AND MANAGEMENT 307 WARREN HALL ITHACA, NY 14853-7801	NONE EDUCATION INSTITUTION	PROVIDE TECHNICAL ADVISOR TO KAUFFMAN CAMPUSES INITIATIVE FOR USE OF ECLIPS COLLECTION	50,007.
COUNCIL FOR AID TO EDUCATION 215 LEXINGTON AVENUE, SUITE 2100 NEW YORK, NY 10016	NONE 501(C)(3)	SUPPORT IMPLEMENTATION OF "COLLEGIATE LEARNING ASSESSMENT" EVALUATION TOOL	100,000.
COUNCIL OF GRADUATE SCHOOLS ONE DUPONT CIRCLE, NW, SUITE 430 WASHINGTON, DC 20036	NONE 501(C)(3)	PROMOTE ESHIP BY ENGAGING IN ESHIP EXPERTS TO LEAD DISCUSSIONS WITH DEANS	55,000.
COUNCIL ON COMPETITIVENESS 1500 K STREET, NW SUITE 850 WASHINGTON, DC 20005	NONE 501(C)(3)	SUPPORT "REGIONAL INNOVATION HOT SPOTS INITIATIVE", AN APPROACH TO INNOV & ESHIP COLLAB	75,000.
COUNCIL ON FOREIGN RELATIONS, INC. 58 EAST 68TH STREET NEW YORK, NY 10021	NONE 501(C)(3)	APPRECIATION FOR SERVICES PROVIDED TO THE FOUNDATION	40,000.

### RELATIONSHIP TO SUBSTANTIAL CONTRIBUTOR

RECIPIENT NAME AND ADDRESS	FOUNDATION STATUS OF RECIPIENT	PURPOSE OF GRANT OR CONTRIBUTION	AMOUNT
COUNCIL ON FOREIGN RELATIONS, INC. 1779 MASSACHUSETTS AVENUE N.W. WASHINGTION, DC 20036-2109	NONE 501(C)(3)	SUPPORT RESEARCH ON FOREIGN POLICY THAT PROMOTES ENTREPRENEURIAL ACTIVITY & US DOM. POLICY	228,000.
COUNCIL ON FOREIGN RELATIONS, INC. 58 EAST 68TH STREET NEW YORK, NY 10021	NONE 501(C)(3)	SUPPORT TO WRITE BOOK & 2 RELATED REPORTS ON HISTORY OF INNOVATION IN THE 1920S	251,200.
COUNCIL ON FOUNDATIONS 1828 L STREET NW SUITE 300 WASHINGTON, DC 20036-5168	NONE 501(C)(3)	2007 MEMBERSHIP DUES	44,500.
CREATIVE COMMONS CORPORATION, SCIENCE COMMONS C/O MIT CSAIL BUILDING 32-386D, 32 VASSAR STREET CAMBRIDGE, MA 02139	NONE 501(C)(3)	DEVELOP STANDARD SET OF TOOLS TO REDUCE TRANSACTION COSTS OF MATERIALS TRANSFERS	135,000.
DARTMOUTH COLLEGE TUCK SCHOOL OF BUSINESS 100 TUCK HALL HANOVER, NH 03755-9000	NONE EDUCATION INSTITUTION	SUPPORT THE "FIVE PROJECT" CONFERENCE AT DARTMOUTH COLLEGE	36,825.
DETROIT HISPANIC DEVELOPMENT CORPORATION 1211 TRUMBULL DETROIT, MI 48216	NONE 501(C)(3)	SUPPORT PILOT PROGRAM TO CREATE NATIONAL MODEL FOR TRAINING YOUTH TO BECOME ENTREPRENEURS	58,000.
DISTRIBUTIVE EDUCATION CLUBS OF AMERICA 1908 ASSOCIATION DRIVE RESTON, VA 20191	NONE 501(C)(3)	SUPPORT YOUTH ESHIP VIA COLLEGIATE CROSS-CAMPUS INITIATIVE & HIGH SCH. ENTRENEURIAL EVENTS	4,885.

### 

### RELATIONSHIP TO SUBSTANTIAL CONTRIBUTOR

#### AND

RECIPIENT NAME AND ADDRESS	FOUNDATION STATUS OF RECIPIENT	PURPOSE OF GRANT OR CONTRIBUTION	AMOUNT
DISTRIBUTIVE EDUCATION CLUBS OF AMERICA 1908 ASSOCIATION DRIVE RESTON, VA 20191	NONE 501 (C) (3)	BRIDGE SECONDARY LEVEL ESHIP TO COLLEGIATE OFFERINGS & CREATE AN AWARENESS IN HIGH SCHOOLS	93,180.
DISTRIBUTIVE EDUCATION CLUBS OF AMERICA 1908 ASSOCIATION DRIVE RESTON, VA 20191	NONE 501(C)(3)	SUPPORT 2 COMPETITIVE ESHIP EVENTS & PROVIDE SCHOLARSHIPS TO 10 TEACHERS FOR ESHIP SKILLS	109,285.
DRUCKER, JOSHUA M 101-A1 THOMAS LANE CARRBORO, NC 27510	NONE INDIVIDUAL	FELLOWSHIPS FOR PH D CANDIDATES WRITING DISSERTATIONS IN ENTREPRENEURSHIP	12,000.
DUKE UNIVERSITY 2010 CAMPUS DRIVE, BOX 90429 DURHAM, NC 27708	NONE 501(C)(3)	APPRECIATION FOR SERVICES PROVIDED TO THE FOUNDATION	2,500.
DUKE UNIVERSITY THE FUQUA SCHOOL OF BUSINESS 1 TOWERVIEW DRIVE DURHAM, NC 27708	NONE EDUCATION INSTITUTION	SUPPORT FOR A RESEARCH STUDY COMPARING START-UP AND ESTABLISHED FIRMS	62,500.
DUKE UNIVERSITY, PRATT SCHOOL OF ENGINEERING 3120 FITZPATRICK CENTER BOX 90300 DURHAM, NC 27708-0300	NONE EDUCATION INSTITUTION	SUPPORT RESEARCH TO UNDERSTAND IP CONTRIB & THE PATTERN OF ESHIP OF SKILLED IMMIGRANTS	35,000.
DUKE UNIVERSITY, SCHOOL OF LAW 201 W. MAIN STREET SUITE 202D	NONE EDUCATION INSTITUTION	SUPPORT RESEARCH EXAMINING USE OF PATENTS BY UNIVERSITIES IN TRANSFER OF SOFTWARE TECHNOLOGIES	38,600.

DURHAM, NC 27701

#### 

### RELATIONSHIP TO SUBSTANTIAL CONTRIBUTOR

AND

RECIPIENT NAME AND ADDRESS	FOUNDATION STATUS OF RECIPIENT	PURPOSE OF GRANT OR CONTRIBUTION	AMOUNT
DUKE UNIVERSITY, THE FUQUA SCHOOL OF BUSINESS 1 TOWERVIEW DRIVE DURHAM, NC 27708	NONE EDUCATION INSTITUTION	SUPPORT SYMPOSIUM ON MGMT OF IP IN IT, TELECOM, LIFE SCIENCES & ENTERTAINMENT INDUSTRIES	15,041.
DUTCHESS LAND CONSERVANCY, INC. 2908 ROUTE 44 MILLBROOK, NY 12545	NONE 501 (C) (3)	APPRECIATION FOR SERVICES PROVIDED TO THE FOUNDATION	10,000.
ECONOMISTS ALLIED FOR ARMS REDUCTIONS, INC ECONOMISTS FOR PEACE AND SECURITY PO BOX 5000 ANNANDALE ON HUDSON, NY 12504	NONE 501(C)(3)	SPONSOR ALLIED SOCIAL SCIENCES ASSOCIATION MEETING	25,000.
ECONOMISTS ALLIED FOR ARMS REDUCTIONS, INC. ECONOMISTS FOR PEACE AND SECURITY PO BOX 5000 ANNANDALE ON HUDSON, NY 12504	NONE 501(C)(3)	SUPPORT CONFERENCE WITH SPECIAL SESSION ON INOVATIVE & ENTREPRENEURIAL TOOLS FOR STABLE ECON.	30,000.
EDITORIAL PROJECTS IN EDUCATION, INC. 6935 ARLINGTON ROAD, SUITE 100 BETHESDA, MD 20814	NONE 501(C)(3)	SUPPORT SPECIAL COVERAGE OF MATH, SCIENCE, & TECHNOLOGY IN EDUCATION WEEK & ON EDWEEK.ORG	220,000.
EDUCATION COMMISSION OF THE STATES 700 BROADWAY SUITE 1200 DENVER, CO 80203-3460	NONE 501(C)(3)	SUPPORT STRATEGIC PLANNING & LEADERSHIP TRANSITION	50,000.
EDUCATION SECTOR 1201 CONNECTICUT AVE., NW, SUITE 850 WASHINGTON, DC 20036	NONE 501(C)(3)	SUPPORT RESEARCH OF 2 ENTREPRENEURIAL IDEAS FOR NEW SERVICES & CORRESPONDING SUSTAINABILITY	70,499.

### RELATIONSHIP TO SUBSTANTIAL CONTRIBUTOR

#### AND

RECIPIENT NAME AND ADDRESS	FOUNDATION STATUS OF RECIPIENT	PURPOSE OF GRANT OR CONTRIBUTION	AMOUNT
EDUCATION TRUST, INC. 1250 H ST. NW SUITE 700 WASHINGTON, DC 20005	NONE 501(C)(3)	STUDY THE EFFECTIVENESS OF MIDDLE SCHOOL MATH TEACHERS IN THE KANSAS CITY AREA SCHOOLS	150,000.
EESLEY, CHARLES 70 PACIFIC ST. #811 CAMBRIDGE, MA 02139	NONE INDIVIDUAL	FELLOWSHIPS FOR PH D CANDIDATES WRITING DISSERTATIONS IN ENTREPRENEURSHIP	12,000.
ENDEAVOR GLOBAL, INC. 900 BROADWAY, SUITE 600 NEW YORK, NY 10003	NONE 501(C)(3)	SUPPORT "ENDEAVOR GALA" IN NEW YORK CITY	13,000.
ENGINES FOR EDUCATION, INC. 3784 SE OLD SAINT LUCIE BLVD. STUART, FL 34996	NONE 501(C)(3)	SUPPORT DESIGN OF STORY-CENTERED CURRICULA IN HEALTH SCIENCES & SCIENTIFIC REASONING	700,000.
ENGINES FOR EDUCATION, INC. 3784 SE OLD SAINT LUCIE BLVD. STUART, FL 34996	NONE 501 (C) (3)	DESIGN & DEVELOP HEALTH SCIENCES CURRICULUM FOR VIRTUAL INTL SCIENCE & TECH ACADEMY	734,000.
ENTREPRENEURIAL EXCHANGE, INC. C/O HENRY WURST, INC. 1331 SALINE STREET NORTH YANSAS CITY, MO 64116	NONE 501(C)(3)	SUPPORT "ENTREPRENEURSHIP DAY" EVENT	25,000.
ENTREPRENEURSNOW, INC. 12 BLUE GRASS ROAD MIDDLETOWN, CT 06457	NONE 501(C)(3)	SUPPORT 10 WEEK AFTER-SCHOOL WORKSHOP FORMAT INCLUDING LOW INCOME COMMUNITIES	50,000.
EXPLORER'S CLUB 46 EAST 70TH STREET NEW YORK, NY 10021	NONE 501(C)(3)	APPRECIATION FOR SERVICES PROVIDED TO THE FOUNDATION	5,000.

### RELATIONSHIP TO SUBSTANTIAL CONTRIBUTOR

AND

RECIPIENT NAME AND ADDRESS			AMOUNT		
FAYETTEVILLE STATE UNIVERSITY SCHOOL OF BUSINESS & ECONOMICS 1200 MURCHISON ROAD FAYETTEVILLE, NC 28301-4298	NONE EDUCATION INSTITUTION	SUPPORT "HISTORICALLY BLACK COLLEGE & UNIV.  DEAN/FACULTY SEMINAR" ON BEST PRACTICES IN ESHIP	125,000.		
FIRST STEP FUND 4747 TROOST AVENUE KANSAS CITY, MO 64110-1727	NONE 501(C)(3)	SUPPORT TRANS. OF 1ST STEP FAST TRAC & DEV YOUR FAMILY CHILD CARE BUS. PROGRAMS FOR NAT DISTR	28,000.		
FIRST STEP FUND 4747 TROOST AVENUE KANSAS CITY, MO 64110-1727	NONE 501(C)(3)	SUPPORT PROGRAM FOR UNDERSERVED POPULATIONS TO OVERCOME BARRIERS TO ENTREPRENEURSHIP	140,000.		
FIVE COLLEGES, INCORPORATED 97 SPRING STREET AMHERST, MA 01002	NONE 501(C)(3)	SUPPORT CONDUCT & EVALUATION OF "INVENTION TO VENTURE" WORKSHOPS FOCUSED ON STUDENTS & FACULTY	100,000.		
FLORIDA ATLANTIC UNIVERSITY BOARD OF TRUSTEES COLLEGE OF BUSINESS 777 GLADES ROAD BOCA RATON, FL 33431	NONE EDUCATION INSTITUTION	SUPPORT SCHOLARLY RESEARCH FORUMS ON SMALL BUSINESS & ENTREPRENEURSHIP ISSUES	20,000.		
FLORIDA INTERNATIONAL UNIVERSITY MANAGEMENT AND INTERNATIONAL BUSINESS VIERTES HAUS 130, 11110 SW 11 STREET MIAMI, FL 33199	NONE EDUCATION INSTITUTION	SUPPORT PRINCIPAL INVESTIGATOR FOR THE "PANEL STUDY ON ENTREPRENEURIAL DYNAMICS"	70,100.		
FLORIDA INTERNATIONAL UNIVERSITY GLOBAL ENTERPRISE CENTER, VIERTES HAUS 130 EUGENIO & FAMILY, 11110 SW 11 STREET	NONE EDUCATION INSTITUTION	MAKE ENTREPRENEURSHIP EDUCATION AVAILABLE THROUGH KAUFFMAN CAMPUSES	633,343.		

MIAMI, FL 33199

PURPOSE OF GRANT OR CONTRIBUTION

AMOUNT

RECIPIENT NAME AND ADDRESS

### FORM 990PF, PART XV - GRANTS AND CONTRIBUTIONS PAID DURING THE YEAR

### RELATIONSHIP TO SUBSTANTIAL CONTRIBUTOR

AND FOUNDATION STATUS OF RECIPIENT

RECIFIENT NATE AND ADDRESS			
FOUNDATION FOR HUMAN DEVELOP AND BLACK ACHIEVEMENT	NONE	SUPPORT 2007 MARTIN LUTHER KING JR HOLIDAY	30,000.
SOUTHERN CHRISTIAN LEADERSHIP CONFERENCE	501 (C) (3)	CELEBRATION	
1216 BROOKLYN			
KANSAS CITY, MO 64127			
FOUNDATION OF THE METROPOLITAN COLLEGES	NONE	SUPPORT DEV. OF STRATEGIC PLAN TO IMPLEMENT	25,000.
3200 BROADWAY	501(C)(3)	ESHIP EDUC ACROSS 5 CAMPUS COMM. COLLEGE SYSTEM	
KANSAS CITY, MO 64111-2429			
GENESIS SCHOOL, INC.	NONE	SUPPORT FOR GENESIS SCHOOL ANNUAL SPRING	960.
3800 EAST 44TH STREET	501(C)(3)	CELEBRATION IN KC	
KANSAS CITY, MO 64130			
GEORGE MASON UNIVERSITY	NONE	SUPPORT FOR MULTI-ETHNIC RESEARCH STUDY OF	14,367.
OFFICE OF SPONSORED PROGRAMS	EDUCATION INSTITUTION	ENTREPRENEURIAL CAPACITY OF IMMIGRANT GROUPS	
4400 UNIVERSITY DRIVE, MSN 4C6			
FAIRFAX, VA 22030-4444			
GEORGE MASON UNIVERSITY FOUNDATION, INC	NONE	SUPPORT FELLOWSHIPS FOR 2 DOCTORAL STUDENTS	43,690.
SCHOOL OF PUBLIC POLICY	501(C)(3)	IN FIELD OF ENTREPRENEURSHIP & PUBLIC POLICY	
4400 UNIVERSITY DRIVE, MS 3C6			
FAIRFAX, VA 22030-4444			
GEORGETOWN UNIVERSITY, OFFICE OF THE PRESIDENT	NONE	PLANNING GRANT TO DEVELOP PROPOSAL ON HOW	50,000.
BOX 571789, 204 HEALY HALL	EDUCATION INSTITUTION	ENTREPRENEURSHIP WILL BE INFUSED ACROSS CAMPUS	
37TH & O STREETS, NW			
WASHINGTON, DC 20057			
GEORGIA RESEARCH ALLIANCE, INC.	NONE	SUPPORT RESEARCH CONSORTIUM WITH SMALL GRANTS	230,000.
50 HURT PLAZA	501(C)(3)	PROGRAM FOR ENTREPRENEURSHIP SCHOLARS IN REGION	
SUITE 1220			
AMY NAME OF 20202			

ATLANTA, GA 30303

### RELATIONSHIP TO SUBSTANTIAL CONTRIBUTOR

#### AND

RECIPIENT NAME AND ADDRESS	FOUNDATION STATUS OF RECIPIENT	PURPOSE OF GRANT OR CONTRIBUTION	AMOUNT	
GEORGIA STATE UNIVERSITY RESEARCH FOUNDATION, INC. RUSSELL INTERNATIONAL CENTER FOR ENTREPRENEURSHIP	NONE 501(C)(3)	SUPPORT CONFERENCE ON COMPETITIVE ADVANTAGE HOSTED BY GEORGIA STATE, EMORY & GEORGIA INSTITUTE	5,000.	
PO BOX 4014	552(6)(5)	indiab of cashein annua, minu t cashein indiana		
ATLANTA, GA 30302				
GEORGIA TECH RESEARCH CORPORATION	NONE	SUPPORT RESEARCH CONFERENCE ON TECHNOLOGY	10,000.	
GEORGIA INSTITUTE OF TECHNOLOGY	501(C)(3)	ENTREPRENEURSHIP FOCUSED TO YOUNG SCHOLARS		
505 TENTH STREET ATLANTA, GA 30332-0420				
GEORGIA TECH RESEARCH CORPORATION GEORGIA INSTITUTE OF TECHNOLOGY	NONE 501(C)(3)	STUDY INTERNATIONALIZATION OF RESEARCH AND DEVLEOPMENT IN NEW & ESTABLISHED HIGH TECH FIRMS	70,150.	
505 TENTH STREET	301(0)(3)	DEVELOPMENT IN NEW & ESTABLISHED HIGH FEM FINES		
ATLANTA, GA 30332-0420				
GEORGIA TECH RESEARCH CORPORATION	NONE	PREPARE FACULTY IN LAW, MGMT, SCIENCE & ENG	184,927.	
GEORGIA INSTITUTE OF TECHNOLOGY	501(C)(3)	SCHOOLS TO TEACH TECH, ESHIP & COMMERCIALIZATION		
505 TENTH STREET				
ATLANTA, GA 30332-0420				
GRANTMAKERS FOR EDUCATION	NONE	MEMBER DUES & SUPPORT FOR SPECIAL PROGRAMS	12,000.	
720 SW WASHINGTON STREET SUITE 605	501 (C) (3)	INCLUDING 2007 POLICY FORUM ON SCHOOL LEADERSHIP		
PORTLAND, OR 97205				
GREATER KANSAS CITY COMMUNITY FOUNDATION 1055 BROADWAY, SUITE 130	NONE 501(C)(3)	SUPPORT JIM COLLINS EVENT SPONSORED BY COMMUNITY FOUNDATION OF JOHNSON COUNTY	4,092.	
KANSAS CITY, MO 64105-1595	301(0)(3)	COLLINITY TOWNSHITON OF COUNTY		
GREATER KANSAS CITY COMMUNITY FOUNDATION	NONE	SUPPORT THIRD ANNUAL "RHYTHM & RIBS 18TH AND	16,209.	
1055 BROADWAY, SUITE 130	501 (C) (3)	VINE JAZZ FESTIVAL"	10,203.	
KANSAS CITY, MO 64105-1595				

### FORM 990PF, PART XV - GRANTS AND CONTRIBUTIONS PAID DURING THE YEAR $% \left\{ 1\right\} =\left\{ 1$

### RELATIONSHIP TO SUBSTANTIAL CONTRIBUTOR

RECIPIENT NAME AND ADDRESS FOUNDATION STATUS OF RECIPIENT		PURPOSE OF GRANT OR CONTRIBUTION	AMOUNT
GREATER KANSAS CITY COMMUNITY FOUNDATION 1055 BROADWAY, SUITE 130 KANSAS CITY, MO 64105-1595	NONE 501(C)(3)	SUPPORT RESEARCH, WRITING, & PUBLICATION OF ONE YEAR UPDATE TO "TIME TO GET IT RIGHT" REPORT	25,000.
GREATER KANSAS CITY COMMUNITY FOUNDATION 1055 BROADWAY, SUITE 130 KANSAS CITY, MO 64105-1595	NONE 501(C)(3)	SUPPORT TO PROVIDE SCHOLARSHIPS TO HIGH SCHOOL STUDENTS WHO SERVED ON ADVISORY BOARD	40,000.
GREATER KANSAS CITY COMMUNITY FOUNDATION 1055 BROADWAY, SUITE 130 KANSAS CITY, MO 64105-1595	NONE 501(C)(3)	CONTRIBUTE TO THE DISASTER RELIEF FUND FOR RESIDENTS OF GREENSBURG, KS	50,000.
GREATER KANSAS CITY COMMUNITY FOUNDATION 1055 BROADWAY, SUITE 130 KANSAS CITY, MO 64105-1595	NONE 501(C)(3)	SUPPORT KAUFFMAN FUND TO PROVIDE GRANTS TO NONPROFITS SERVING YOUTH & FAMILIES	2,500,000.
GREATER KANSAS CITY COUNCIL ON PHILANTHROPY PO BOX 5813 KANSAS CITY, MO 64171-0813	NONE 501(C)(3)	SUPPORT COUNCIL ON PHILANTHROPY'S 14TH ANNUAL PHILANTHROPY MIDWEST CONFERENCE-PATH TO LEADERSHIP	4,680.
GREATER KANSAS CITY COUNCIL ON PHILANTHROPY PO BOX 5813 KANSAS CITY, MO 64171-0813	NONE 501(C)(3)	SUPPORT FOR 15TH ANNUAL PHILANTHROPY MIDWEST CONFERENCE	7,180.
GREATER KANSAS CITY COUNCIL ON PHILANTHROPY PO BOX 5813 KANSAS CITY, MO 64171-0813	NONE 501(C)(3)	SUPPORT 23RD ANNUAL PHILANTHROPY AWARDS LUNCHEON HONORING JULIA IRENE KAUFFMAN	9,140.
GREATER KANSAS CITY HISPANIC COLLABORATIVE 1600 BALTIMORE AVE., SUITE 250 KANSAS CITY, MO 64108	NONE 501(C)(3)	SUPPORT FOR BIZFEST COMPETITIONS IN KANSAS CITY	7,500.

# AND

RELATIONSHIP TO SUBSTANTIAL CONTRIBUTOR

RECIPIENT NAME AND ADDRESS	FOUNDATION STATUS OF RECIPIENT	PURPOSE OF GRANT OR CONTRIBUTION	AMOUNT
GREATER KANSAS CITY HISPANIC COLLABORATIVE 1600 BALTIMORE AVE., SUITE 250 KANSAS CITY, MO 64108	NONE 501(C)(3)	PROMOTE & ACCELERATE ENTREPRENEURSHIP AMONG KANSAS CITY LATINO COMMUNITY	25,000.
GROWTH OPPORUNITY CONNECTION 4747 TROOST AVENUE KANSAS CITY, MO 64110	NONE 501(C)(3)	SUPPORT DEVELOPMENT OF MISSOURI WOMEN'S BUSINESS CENTER'S STRATEGIC PLAN	8,000.
PRESIDENT AND FELLOWS OF HARVARD COLLEGE- KENNEDY SCHOOL OF GOVERNMENT DPT OF ECON, LITTAUER CENTER 315A CAMBRIDGE, MA 02138	NONE 501 (C) (3)	SUPPORT CONFERENCE TO FORM RESEARCH PROGRAM EXAMINING DEVELOPMENT OF ENTREPRENEURIAL CLUSTERS	39,600.
PRESIDENT AND FELLOWS OF HARVARD COLLEGE AKA HARVARD UNIVERSITY PIERCE HALL, 29 OXFORD STREET CAMBRIDGE, MA 02138	NONE 501 (C) (3)	SUPPORT FOR KAUFFMAN GLOBAL SCHOLARS TO EXPERIENCE ENTREPRENEURIAL CULTURE IN THE U.S.	14,000.
HEART OF AMERICA UNITED WAY 1080 WASHINGTON STREET KANSAS CITY, MO 64105	NONE 501 (C) (3)	SUPPORT HEART OF AMERICA UNITED WAY'S "COMMUNITY RESOURCE CONSULTANTS" PROGRAM	24,000.
HEART OF AMERICA UNITED WAY 1080 WASHINGTON STREET KANSAS CITY, MO 64105	NONE 501(C)(3)	SUPPORT DEVELOPMENT OF WEB SITE TO CONNECT INDIVIDUALS IN CRISIS TO PUBLIC/CHARITY RESOURCES	40,000.
HEART OF AMERICA UNITED WAY 1080 WASHINGTON STREET KANSAS CITY, MO 64105	NONE 501(C)(3)	KAUFFMAN FOUNDATION MATCH OF ASSOCIATE CONTRIBUTIONS	68,418.
HELZBERG ENTREPRENEURIAL MENTORING PROGRAM 4747 TROOST KANSAS CITY, MO 64110	NONE 501(C)(3)	DEVELOP & IMPLEMENT TRAINING & PEER MENTORING PROGRAMS FOR HIGH GROWTH ENTREPRENEURS	10,000.

# RELATIONSHIP TO SUBSTANTIAL CONTRIBUTOR

RECIPIENT NAME AND ADDRESS	FOUNDATION STATUS OF RECIPIENT	PURPOSE OF GRANT OR CONTRIBUTION	AMOUNT
HESS, ANDREW 550 S. CANDLER STREET DECATUR, GA 30030	NONE	FELLOWSHIPS FOR PH D CANDIDATES WRITING DISSERTATIONS IN ENTREPRENEURSHIP	12,000.
HEWLETT-PACKARD COMPANY 3000 HANOVER STREET PALO ALTO, CA 94304-1185	NONE BUSINESS	SUPPORT CONFERENCE ON STRATEGIES TO IMPROVE INNOVATION AND ESHIP IN HIGHER EDUCATION	75,000.
HISTORIC HOUSE TRUST OF NEW YORK CITY, INC. THE ARSENAL, ROOM 203 NEW YORK, NY 10011	NONE 501 (C) (3)	APPRECIATION FOR SERVICES PROVIDED TO THE FOUNDATION	1,000.
HOTCHKISS SCHOOL P. O. BOX 800 LAKEVILLE, CT 06039-0800	NONE 501(C)(3)	APPRECIATION FOR SERVICES PROVIDED TO THE FOUNDATION	15,000.
HOUSATONIC VALLEY ASSOCIATION, INC. 150 KENT ROAD PO BOX 28 CORNWALL BRIDGE, CT 06754	NONE 501(C)(3)	APPRECIATION FOR SERVICES PROVIDED TO THE FOUNDATION	1,000.
HOWARD UNIVERSITY, SCHOOL OF BUSINESS 2600 SIXTH STREET NW ROOM 551 WASHINGTON, DC 20059	NONE EDUCATION INSTITUTION	MAKE ENTREPRENEURSHIP EDUCATION AVAILABLE THROUGH KAUFFMAN CAMPUSES.	689,000.
HUDSON INSTITUTE, INC. 1015 15TH STREET NW, 6TH FLOOR WASHINGTON, DC 20005	NONE 501(C)(3)	SUPPORT FOR A RESEARCH & EDUCATIONAL PROGRAM ON EMPLOYMENT FACTORS RELATED TO ENTREPRENEURSHIP	25,000.
HUDSON INSTITUTE, INC. 1015 15TH STREET NW, 6TH FLOOR WASHINGTON, DC 20005	NONE 501(C)(3)	SUPPORT FOR RESEARCH AND EDUCATIONAL PROGRAM ON EMPLOYMENT FACTORS RELATED TO ENTREPRENUERSHIP	125,000.

# RELATIONSHIP TO SUBSTANTIAL CONTRIBUTOR

RECIPIENT NAME AND ADDRESS	FOUNDATION STATUS OF RECIPIENT	PURPOSE OF GRANT OR CONTRIBUTION	AMOUNT
IMAGINARY LINES D.B.A. SALLY RIDE SCIENCE 9191 TOWNE CENTRE DR. STE L101 SAN DIEGO, CA 92122	NONE BUSINESS	SPONSOR THE "SALLY RIDE SCIENCE FESTIVAL" IN KANSAS CITY	75,000.
INDEPENDENT SECTOR 1200 EIGHTEENTH STREET, NW SUITE 200 WASHINGTON, DC 20036	NONE 501(C)(3)	2007 MEMBERSHIP DUES	15,000.
INITIATIVE FOR A COMPETITIVE INNER CITY, INC. 727 ATLANTIC AVENUE 6TH FLOOR, SUITE 600 BOSTON, MA 02111	NONE 501(C)(3)	CREATE HEALTHY URBAN COMMUNITIES & GENERATE INCOME & ASSET OPPOR FOR LOW INCOME RESIDENTS	37,500.
INSTITUTE FOR PEDIATRIC INNOVATION 222 BERKELEY STREET, SUITE 1650 BOSTON, MA 02116	NONE 501(C)(3)	SUPPORT DEVELOPMENT OF COLLABORATIVE MODEL FOCUSED ON US PEDIATRIC UNIV/HOSPITAL INNOVATIONS	96,600.
JAMES JEROME HILL REFERENCE LIBRARY 80 W. 4TH STREET ST. PAUL, MN 55102	NONE 501(C)(3)	SUPPORT FOR ONLINE SEARCHABLE LIBRARY FOR ENTREPRENEURS AND SMALL BUSINESS LEADERS	348,750.
JAMES MADISON UNIVERSITY COLLEGE OF BUSINESS MSC 0205 HARRISONBURG, VA 22807	NONE EDUCATION INSTITUTION	ASSESS AND TRACK ENTREPRENURIAL PROPENSITY OF STUDENTS TO MEASURE IMPACT OF BUSINESS EDUCATION	20,500.
JAZZ DISTRICT RENAISSANCE CORPORATION 1516 E. 18TH STREET KANSAS CITY, MO 64108	NONE 501(C)(3)	SUPPORT MINNORITY ENTREPRENEURSHIP PROGRAM IN 18TH & VINE HISTORIC JAZZ DISTRICT	50,000.

#### \_\_\_\_\_\_\_

### RELATIONSHIP TO SUBSTANTIAL CONTRIBUTOR

#### AND FOUNDATION STATUS OF RECIPIENT PURPOSE OF GRANT OR CONTRIBUTION AMOUNT RECIPIENT NAME AND ADDRESS \_\_\_\_\_\_ 18,000. SUPPORT IMPROVEMENT OF KANSAS CITY'S HISTORIC JAZZ DISTRICT RENAISSANCE CORPORATION NONE 1516 E. 18TH STREET 501(C)(3) 18TH AND VINE DISTRICT KANSAS CITY, MO 64108 925,988. NONE KAUFFMAN FOUNDATION MATCH OF ASSOCIATE AND JK GROUP, INC. P. O. BOX 7174 501(C)(3) TRUSTEE CONTRIBUTIONS, SEE ATTACHMENT 5 PRINCETON, NJ 08543-7174 SUPPORT ENTREPRENEURSHIP PROGRAMMING AND 30,000. NONE JOHNSON COUNTY COMMUNITY COLLEGE BUSINESS OFFICE **EDUCATION INSTITUTION** PROVIDE RESOURCES FOR ENTREPRENEURSHIP EDUC. MODEL 12345 COLLEGE BOULEVARD OVERLAND PARK, KS 66210-1299 62,000. JUMPSTART, INC. NONE SUPPORT SEMINAR IN ESHIP FOR DOCTORAL 737 BOLIVAR ROAD 501(C)(3) STUDENTS TO DEVELOP YOUNG SCHOLARS IN ESHIP FIELD SUITE 3000 CLEVELAND, OH 44115 52,000. JUST THINK FOUNDATION NONE SUPPORT YOUTH MINORITY ENTREPRENEURSHIP 501(C)(3) PILOT PROGRAM TO SERVE AS A NATIONAL MODEL 39 MESA ST., SUITE 106 SAN FRANCISCO, CA 94129

KANSAS ASSOCIATION OF TEACHERS OF MATHEMATICS PO BOX 283

KANSAS ACTION FOR CHILDREN, INC.

NESS CITY, KS 67560

720 SW JACKSON SUITE 201 TOPEKA, KS 66603

NONE

501(C)(3)

NONE 501(C)(3) IMPROVE PREPARATION & RETENTION OF KS MATH TEACHERS & STRENGHTEN ORGANIZATIONAL CAPACITY

SUPPORT MEMBERSHIP IN "PROMISING PRACTICES

NETWORK ON CHILDREN, FAMILIES, AND COMMUNITIES"

8,800.

20,000

#### \_\_\_\_\_\_

### RELATIONSHIP TO SUBSTANTIAL CONTRIBUTOR

AND

RECIPIENT NAME AND ADDRESS	FOUNDATION STATUS OF RECIPIENT	PURPOSE OF GRANT OR CONTRIBUTION	AMOUNT
KANSAS ASSOCIATION OF TEACHERS OF SCIENCE, INC 2303 TIMBER DRIVE HAYS, KS 67601	NONE 501(C)(3)	IMPROVE PREPARATION & RETENTION OF KS SCIENCE TEACHERS & STRENGTHEN ORGANIZATIONAL CAPACITY	6,150.
KANSAS BLACK CHAMBER FOUNDATION PO BOX 26366 OVERLAND PARK, KS 66225	NONE 501(C)(3)	SUPPORT FOR THE "URBAN ENTREPRENEUR PARTNERSHIP" PROGRAM	75,000.
KANSAS CITY AREA LIFE SCIENCES FOUNDATION 2405 GRAND BLVD., SUITE 500 KANSAS CITY, MO 64108	NONE 501 (C) (3)	SPONSORSHIP FOR 2007 KANSAS CITY AREA LIFE SCIENCES INSTITUTE DINNER	3,800.
KANSAS CITY BOARD OF POLICE COMMISSIONERS KANSAS CITY, MISSOURI POLICE DEPARTMENT FINANCIAL SERVICES, 1125 LOCUST KANSAS CITY, MO 64106	NONE GOVERNMENT	SUPPORT FOR PURCHASE OF 2 ALL TERRAIN VEHICLES & A DNA PROJECT	25,000.
KANSAS CITY SYMPHONY 1020 CENTRAL, SUITE 300 KANSAS CITY, MO 64105	NONE 501(C)(3)	SUPPORT "2006 SYMPHONY BALL", SPONSORED BY THE KANSAS CITY SYMPHONY LEAGUE	14,250.
KANSAS CITY, KANSAS UNIFIED SCHOOL DISTRICT #500 EDUCATION CENTER 4601 STATE AVENUE, SUITE 38 KANSAS CITY, KS 66102	NONE EDUCATION INSTITUTION	SUPPORT 3-YEAR INITIATIVE WITH 13 KC SCHOOL DIST TO ADVANCE MATH/SCIENCE ACHIEVEMENT FOR K-12	500,000.
KAUFFMAN SCHOLARS INC. 4801 ROCKHILL ROAD KANSAS CITY, MO 64110-2046	NONE 501(C)(3)	SUPPORT KAUFFMAN SCHOLARS PROGRAM TO ENABLE URBAN STUDENTS TO PURSUE EDUCATIONAL OPPORTUNITIES	4,810,000.
GREATER KC LINC, INC. PENNTOWER BUILDING 3100 BROADWAY SUITE 1100	NONE 501(C)(3)	OPERATIONAL SUPPORT FOR BEFORE & AFTER SCHOOL PROGRAMS FOR ELEM. SCHOOL CHILDREN IN KCMO SCHOOLS	90,000.

KANSAS CITY, MO 64111

#### \_\_\_\_\_\_

### RELATIONSHIP TO SUBSTANTIAL CONTRIBUTOR

AND

RECIPIENT NAME AND ADDRESS	FOUNDATION STATUS OF RECIPIENT	PURPOSE OF GRANT OR CONTRIBUTION	AMOUNT
KLEINBAUM, ADAM HARVARD BUSINESS SCHOOL SOLDIERS FIELD RD, GALLATIN HALL K BOSTON, MA 02163	NONE INDIVIDUAL	FELLOWSHIPS FOR PH D CANDIDATES WRITING DISSERTATIONS IN ENTREPRENEURSHIP	12,000.
KRISHNAN, KARTHIK BOSTON COLLEGE, FULTON 330 140 COMMONWEALTH AVENUE CHESTNUT HILL, MA 02467	NONE	FELLOWSHIPS FOR PH D CANDIDATES WRITING DISSERTATIONS IN ENTREPRENEURSHIP	12,000.
KRUMPELMAN, ELAINE 11763 WOOD OAK AVE. APT 2 RICHMOND, MO 64085	NONE INDIVIDUAL	FELLOWSHIPS FOR PH D CANDIDATES WRITING DISSERTATIONS IN ENTREPRENEURSHIP	2,656.
LA ALIANZA HISPANA, INC. 409 DUDLEY STREET ROXBURY, MA 02119	NONE 501(C)(3)	APPRECIATION FOR SERVICES PROVIDED TO THE FOUNDATION	6,000.
LEE, BRANDON 118 TRIPHAMMER ROAD ITHACA, NY 14850	NONE	FELLOWSHIPS FOR PH D CANDIDATES WRITING DISSERTATIONS IN ENTREPRENEURSHIP	3,000.
LEE, MARLENA 3660 N. LAKE SHORE DRIVE UNIT #2006 CHICAGO, IL 60613	NONE INDIVIDUAL	FELLOWSHIPS FOR PH D CANDIDATES WRITING DISSERTATIONS IN ENTREPRENEURSHIP	12,000.
LIBERTY MEMORIAL ASSOCIATION P.O. BOX 411475 100 W. 26TH STREET	NONE 501(C)(3)	SUPPORT DEDICATION OF THE "NATIONAL MUSEUM FOR WORLD WAR I" AT THE LIBERTY MEMORIAL	50,000.

KANSAS CITY, MO 64141-1475

# RELATIONSHIP TO SUBSTANTIAL CONTRIBUTOR

AND

RECIPIENT NAME AND ADDRESS	FOUNDATION STATUS OF RECIPIENT	PURPOSE OF GRANT OR CONTRIBUTION	AMOUNT
LOUTSKINA, ELENA V. UNIVERSITY OF VIRGINIA, DARDEN SCHOOL OF BUSINESS 100 DARDEN BLVD. CHARLOTTESVILLE, VA 22903	NONE INDIVIDUAL	FELLOWSHIPS FOR PH D CANDIDATES WRITING DISSERTATIONS IN ENTREPRENEURSHIP	3,000.
LU, YANG ONE SECOND STREET, APT. 2501 JERSEY CITY, NJ 07302	NONE	FELLOWSHIPS FOR PH D CANDIDATES WRITING DISSERTATIONS IN ENTREPRENEURSHIP	3,000.
MASSACHUSETTS INSTITUTE OF TECHNOLOGY CENTER FOR BIOMEDICAL INNOVATION BLDG NE20-382, 3 CAMBRIDGE CENTER CAMBRIDGE, MA 02142-1607	NONE 501(C)(3)	SUPPORT RESEARCH FOCUSED ON UNIVERSITY INDUSTRY COLLABORATION & CORRESPONDING OUTCOMES	60,000.
MASSACHUSETTS INSTITUTE OF TECHNOLOGY THE CAMBRIDGE-MIT INSTITUTE ROOM 8-403, 77 MASSACHUSETTS AVE. CAMBRIDGE, MA 02139-4307	NONE 501(C)(3)	RESEARCH INSTITUTIONAL POLICY RESPONSE TO THE RISING NEED FOR STRONGER REVENUES IN UNIVERSITIES	120,000.
MEEKS, MICHAEL D. SAN FRANCISCO STATE UNIVERSITY 1600 HOLLOWAY AVENUE SAN FRANCISCO, CA 94132-4155	NONE	FELLOWSHIPS FOR PH D CANDIDATES WRITING DISSERTATIONS IN ENTREPRENEURSHIP	3,000.
MESSERSMITH, JAKE UNIVERSITY OF KANSAS, SUMMERFIELD HALL 1300 SUNNYSIDE AVENUE LAWRENCE, KS 66045	NONE	FELLOWSHIPS FOR PH D CANDIDATES WRITING DISSERTATIONS IN ENTREPRENEURSHIP	12,000.
METROPOLITAN COMMUNITY COLLEGES PVCC-FRANCIS CHILD DEVELOPMENT INSTITUTE 3201 SOUTHWEST TRAFFICWAY	NONE EDUCATION INSTITUTION	PROVIDE ASSIST TO BEFORE & AFTER SCHOOL PRGMS COORDINATED BY GREATER KC LOCAL INVEST. COMMISSION	75,000.

KANSAS CITY, MO 64111

### RELATIONSHIP TO SUBSTANTIAL CONTRIBUTOR

AND

RECIPIENT NAME AND ADDRESS	FOUNDATION STATUS OF RECIPIENT	PURPOSE OF GRANT OR CONTRIBUTION	AMOUNT
MID AMERICA ASSISTANCE COALITION, INC. ONE W. ARMOUR BLVD. SUITE 20 KANSAS CITY, MO 64111	NONE 501(C)(3)	SUPPORT MID AMERICA ASSISTANCE COALITION'S CELEBRATION LUNCHEON	558.
MID-AMERICA REGIONAL COUNCIL METROPOLITAN COUNCIL ON CHILD CARE 600 BROADWAY, 300 RIVERGATE CTR KANSAS CITY, MO 64105-4240	NONE GOVERNMENT	FUNDING TO DEVELOP AND IMPLEMENT EVALUATION OF EARLY LEARNING SYSTEM TO MONITOR QUALITY RATING	100,000.
MID-CONTINENT COUNCIL OF GIRL SCOUTS, INC. 8383 BLUE PARKWAY KANSAS CITY, MO 64133	NONE 501(C)(3)	SUPPORT EXPANSION OF QUALITY SUMMER SCIENCE ENRICHMENT PROGRAMS IN GREATER KANSAS CITY	57,364.
MIHR - USA 33 BUCHANAN COURT IOWA CITY, IA 52246	NONE 501(C)(3)	SUPPORT DEV. & IMPLEM. OF GLOBAL IP MGMT & LICENSING PRACTICES BY US R&D INSTITUTIONS	100,000.
MINORITY BUSINESS ALLIANCE 2600 COMMERCE TOWER 911 MAIN STREET KANSAS CITY, MO 64105-2049	NONE 501(C)(3)	SUPPORT TO HELP MINORITY BUSINESSES GROW USING BIZTRAKKER & RESOURCE NAVIGATOR	25,000.
MOLLICK, ETHAN 130 RICHDALE AVENUE CAMBRIDGE, MA 02140	NONE	FELLOWSHIPS FOR PH D CANDIDATES WRITING DISSERTATIONS IN ENTREPRENEURSHIP	12,000.
MOON, CHRISTINA YALE UNIVERSITY, DPT OF ANTHROPOLOGY PO BOX 208277	NONE INDIVIDUAL	FELLOWSHIPS FOR PH D CANDIDATES WRITING DISSERTATIONS IN ENTREPRENEURSHIP	12,000.

NEW HAVEN, CT 06520

### \_\_\_\_\_\_\_\_

# RELATIONSHIP TO SUBSTANTIAL CONTRIBUTOR

RECIPIENT NAME AND ADDRESS	FOUNDATION STATUS OF RECIPIENT	PURPOSE OF GRANT OR CONTRIBUTION	AMOUNT
MS. FOUNDATION FOR WOMEN, INC. 120 WALL STREET, 33RD FLOOR NEW YORK, NY 10005	NONE 501(C)(3)	SUPPORT COLLABORATIVE FUND FOR ORGANIZATIONS PROGRAMS TO GROW & SUSTAIN WOMEN-OWNED FIRMS	130,000.
NATIONAL ACADEMY OF SCIENCES POLICY AND GLOBAL AFFAIRS DIVISION 500 FIFTH STREET, NW WASHINGTON, DC 20001	NONE 501(C)(3)	SUPPORT RESEARCH ON INVESTOR EXITS FROM TECH BASED FIRMS, CONSEQUENCES OF INCREASE & POLICIES	212,000.
NATIONAL ACADEMY OF SCIENCES POLICY AND GLOBAL AFFAIRS DIVISION 500 FIFTH STREET, NW WASHINGTON, DC 20001	NONE 501(C)(3)	SUPPORT NATIONAL ACADEMY OF SCIENCES UNIVERSITY INDUSTRY DEMONSTRATION PARTNERSHIP PROJ	50,000.
NATIONAL ACADEMY OF SCIENCES POLICY AND GLOBAL AFFAIRS DIVISION 500 FIFTH STREET, NW WASHINGTON, DC 20001	NONE 501(C)(3)	SUPPORT SYNTHESIS OF RESEARCH ON EARLY CHILDHOOD LEARNING OF MATHEMATICS	25,000.
NATIONAL ACADEMY OF SCIENCES 500 FIFTH STREET, NW WASHINGTON, DC 20001	NONE 501(C)(3)	CONDUCT AN IN-DEPTH ANALYSIS OF TEACHER PREPARATION PROGRAMS IN MATHEMATICS	110,000.
NATIONAL ALLIANCE FOR PUBLIC CHARTER SCHOOLS 1101 14TH STREET, NW, SUITE 801 WASHINGTON, DC 20005	NONE 501(C)(3)	ADVANCE CHARTER SCHOOL MOVEMENT IN MO, KS, & NATIONALLY TO PROVIDE BETTER SCHOOL OPTIONS	<b>85,137.</b>
NATIONAL ASSOCIATION OF DEANS AND DIRECTORS OF SCHOOLS OF SOCIAL WORK 3550 LINDELL BOULEVARD ST. LOUIS, MO 63103	NONE 501(C)(3)	SUPPORT FOR THE NATIONAL ASSOCIATION OF DEANS AND DIRECTORS CONFERENCE	2,914.

# RELATIONSHIP TO SUBSTANTIAL CONTRIBUTOR

AND

RECIPIENT NAME AND ADDRESS	FOUNDATION STATUS OF RECIPIENT	PURPOSE OF GRANT OR CONTRIBUTION	AMOUNT
NATIONAL BUREAU OF ECONOMIC RESEARCH, INC. 1050 MASSACHUSETTS AVENUE CAMBRIDGE, MA 02138	NONE 501(C)(3)	SUPPORT RESEARCH PROJECTS THAT EXAMINE TAX, LEGAL, & REGULATORY BARRIERS TO ENTREPRENUERSHIP	100,000.
NATIONAL BUREAU OF ECONOMIC RESEARCH, INC. 1050 MASSACHUSETTS AVENUE CAMBRIDGE, MA 02138	NONE 501(C)(3)	SUPPORT CREATION OF NATIONAL DATABASE OF CHAPTER 11 BANKRUPTCY FILINGS	106,200.
NATIONAL BUREAU OF ECONOMIC RESEARCH, INC. 1050 MASSACHUSETTS AVENUE CAMBRIDGE, MA 02138-5398	NONE 501(C)(3)	SUPPORT RESEARCH PROJECT EXAMINING POSITION OF AMERICAN HIGHER EDUCATION IN WORLD	115,335.
NATIONAL BUREAU OF ECONOMIC RESEARCH, INC. 1050 MASSACHUSETTS AVENUE CAMBRIDGE, MA 02138-5398	NONE 501(C)(3)	FOSTER RESEARCH ON PUBLIC POLICY, INNOVATION PROCESS, & INTERACTION BETWEEN ESHIP & INNOVATION	189,750.
NATIONAL BUREAU OF ECONOMIC RESEARCH, INC. 1050 MASSACHUSETTS AVENUE CAMBRIDGE, MA 02138-5398	NONE 501(C)(3)	IMPROVE THE UNDERSTANDING OF ENTREPRENEURSHIP AND CREATE A CREDIBLE DATABASE ON ENTREPRENEURSHIP	329,762.
NATIONAL COUNCIL ON ECONOMIC EDUCATION 1140 AVENUE OF THE AMERICAS NEW YORK, NY 10036	NONE 501(C)(3)	SUPPORT TO MANAGE, OPERATE & DISSEMINATE KAUFFMAN YOUTH PRGMS, MINI-SOCIETY, MAKING A JOB	1,123,400.
NATIONAL COUNCIL ON TEACHER QUALITY 1341 G STREET NW, SUITE 720 WASHINGTON, DC 20005	NONE 501 (C) (3)	STUDY MATH PREPARATION OF ELEMENTARY TEACHERS 6 PUBLICATION OF STATE TEACHER POLICY YEAR BOOK	60,000.
NATIONAL GOVERNORS ASSOC CENTER FOR BEST PRACTICES 444 NORTH CAPITOL STREET SUITE 267	NONE 501(C)(3)	SUPPORT NATIONAL GOVERNORS ASSOCIATION CHAIR'S INITIATIVE, INNOVATION AMERICA	445,376.

WASHINGTON, DC 20001-1512

# RELATIONSHIP TO SUBSTANTIAL CONTRIBUTOR

# AND

RECIPIENT NAME AND ADDRESS	FOUNDATION STATUS OF RECIPIENT	PURPOSE OF GRANT OR CONTRIBUTION	AMOUNT
NATIONAL MINORITY SUPPLIER DEV. COUNCIL INC. 777 ADMIRAL BLVD. KANSAS CITY, MO 64106-1513	NONE 501(C)(3)	SUPPORT 11TH ANNUAL BUSINESS OPPORTUNITY FAIR	4,688.
NATIONAL OPINION RESEARCH CENTER UNIVERSITY OF CHICAGO 1350 CONNECTICUT AVE., NW, SUITE 500 WASHINGTON, DC 20036	NONE 501(C)(3)	SUPPORT A REMOTE ACCESS DATA MANAGEMENT SYSTEM FOR ANALYZING BUSINESS LEVEL MICRODATA	18,373.
NATIONAL URBAN LEAGUE, INC. 120 WALL STREET NEW YORK, NY 10005	NONE 501(C)(3)	SUPPORT CREATION OF MULTIPLE ENTREPRENEURIAL COACHING CENTERS THAT SUPPORT MINORITY FIRMS	541,121.
NEGRO LEAGUES BASEBALL MUSEUM INC. 1616 E. 18TH STREET KANSAS CITY, MO 64108-1610	NONE 501(C)(3)	SUPPORT TRIBUTE TO THE LATE BUCK O'NEIL & 7TH ANNUAL LEGACY AWARDS	24,650.
NEUMAN, ERIC 1735 WELDON BLVD. ANN ARBOR, MI 48103	NONE INDIVIDUAL	FELLOWSHIPS FOR PH D CANDIDATES WRITING DISSERTATIONS IN ENTREPRENEURSHIP	12,000.
NEW YORK UNIVERSITY OFFICE OF SPONSORED PROGRAMS 15 WASHINGTON PLACE, #1-H NEW YORK, NY 10003	NONE EDUCATION INSTITUTION	SUPPORT A CONFERENCE AND BOOK ON HISTORY OF ENTREPRENEURSHIP BY LEADING HISTORIANS	292,606.
NEW YORK UNIVERSITY, LEONARD N. STERN SCH OF BUS HENRY KAUFFMAN MANAGEMENT CENTER 44 WEST FOURTH STREET, SUITE 11-55	NONE EDUCATION INSTITUTION	SUPPORT RESEARCH, CURRICULUM & A REPOSITORY FOR DATABASES ON ESHIP	244,950.

NEW YORK, NY 10012-1126

# RELATIONSHIP TO SUBSTANTIAL CONTRIBUTOR

# AND

	AND		
RECIPIENT NAME AND ADDRESS	FOUNDATION STATUS OF RECIPIENT	PURPOSE OF GRANT OR CONTRIBUTION	AMOUNT
NEW YORK UNIVERSITY, OFFICE OF THE PRESIDENT	NONE	PLANNING GRANT TO DEVELOP PROPOSAL ON HOW	50,000.
70 WASHINGTON SQUARE SOUTH, 1216	EDUCATION INSTITUTION	ENTREPRENEURSHIP WILL BE INFUSED ACROSS CAMPUS	
NYU MAIL CODE: 1383			
NEW YORK, NY 10012			
NEWS IN EDUCATION FOUNDATION	NONE	PLANNING GRANT TO DESIGN LONGTERM PARTNERSHIP	55,000.
229 W. 43RD STREET	501(C)(3)	PROJECT TO ADVANCE CROSS-CAMPUS ENTREPRENEURSHIP	33,000.
NEW YORK, NY 10036	332(3)(3)		
NORTHEASTERN ILLINOIS UNIVERSITY	NONE	SUPPORT RESEARCH EXPLORING CONNECTION BETWEEN	134,996.
5500 NORTH ST. LOUIS AVENUE	EDUCATION INSTITUTION	COLLECTIVE ACTION & ESHIP AMONG AFRICAN AMER.	
CHICAGO, IL 60625-4699			
NORTHERN KENTUCKY UNIVERSITY	NONE	SUPPORT "NATIONAL CONSORTIUM OF	5,000.
MANAGEMENT AND MARKETING	EDUCATION INSTITUTION	ENTREPRENEURSHIP CENTERS CONFERENCE"	
BEP 222 NUNN DRIVE			
HIGHLAND HEIGHTS, KY 41099			
NORTHWESTERN UNIVERSITY	NONE	SUPPORT ECONOMIC RESEARCH INVESTIGATING THE	71,446.
J.L. KELLOGG GRADUATE SCHOOL OF MANAGEMENT	EDUCATION INSTITUTION	ROLE OF THE ENTREPRENEUR IN THE THEORY OF THE FIRM	71,440.
2001 SHERIDAN ROAD			
EVANSTON, IL 60208-2001			
OLATHE UNIFIED SCHOOL DISTRICT 233	NONE	SUPPORT 3-YEAR INITIATIVE WITH 13 KC SCHOOL	500,000.
14160 BLACK BOB ROAD PO BOX 2000	EDUCATION INSTITUTION	DIST TO ADVANCE MATH/SCIENCE ACHIEVEMENT FOR K-12	
OLATHE, KS 66063-2000			
,			
OMG CENTER FOR COLLABORATIVE LEARNING	NONE	SUPPORT PROGRAM TO IMPROVE EVAL & KNOWLEDGE	25,000.
1520 WALNUT STREET	501 (C) (3)	DISSEMINATION PRACTICES IN FOUNDATIONS	

SUITE 805

PHILADELPHIA, PA 19102

RELATIONSHIP	TΩ	CHDCTAMTTAL	COMPRISED

AND

RECIPIENT NAME AND ADDRESS	FOUNDATION STATUS OF RECIPIENT	PURPOSE OF GRANT OR CONTRIBUTION	AMOUNT
OREGON STATE UNIVERSITY, COLLEGE OF BUSINESS 228 CASCADES HALL 2600 NW COLLEGE WAY BEND, OR 97701-5998	NONE EDUCATION INSTITUTION	SUPPORT RESEARCH ON IMPACT OF AN INDIVIDUAL'S LIQUIDITY ON ENTREPRENEURIAL DECISIONS	11,300.
OUTWARD BOUND, INC. 100 MYSTERY POINT ROAD GARRISON, NY 10524-9757	NONE 501(C)(3)	SUPPORT DEVELOPMENT OF UP TO 5 EXPEDITIONARY LEARNING SCHOOLS IN KC METRO AREA	95,000.
PARK, SANGCHAN 121 PLEASANT GROVE RD. #607, HASBROUCK APTS. ITHACA, NY 14850	NONE	FELLOWSHIPS FOR PH D CANDIDATES WRITING DISSERTATIONS IN ENTREPRENEURSHIP	12,000.
PENNSYLVANIA STATE UNIVERSITY COLLEGE OF AGRICULTURAL SCIENCES 7E ARMSBY BUILDING UNIVERSITY PARK, PA 16802	NONE EDUCATION INSTITUTION	SUPPORT RESEARCH TO STUDY ESHIP AS ENGINE OF LOCAL ECONOMIC VARIATIONS BY PLACE	10,000.
PEPPERDINE UNIVERSITY 24255 PACIFIC COAST HIGHWAY MALIBU, CA 90263-4486	NONE EDUCATION INSTITUTION	SUPPORT CURRICULUM DEVELOPMENT FOR ARTISTIC ESHIP & CONFERENCE ON DIGITAL RIGHTS MGMT	125,000.
PHILANTHROPY ROUNDTABLE 1150 17TH STREET, NW SUITE 503 WASHINGTON, DC 20036	NONE 501(C)(3)	SUPPORT "QUANTUM LEAPS": BOOSTING MATH & SCIENCE EDUCATION CONFERENCE	30,000.
PHILANTHROPY ROUNDTABLE 1150 17TH STREET, NW SUITE 503	NONE 501(C)(3)	2007 MEMBERSHIP DUES	45,000.

WASHINGTON, DC 20036

### RELATIONSHIP TO SUBSTANTIAL CONTRIBUTOR

AND

RECIPIENT NAME AND ADDRESS	FOUNDATION STATUS OF RECIPIENT	PURPOSE OF GRANT OR CONTRIBUTION	AMOUNT
PHILANTHROPY ROUNDTABLE 1150 17TH STREET, NW SUITE 503 WASHINGTON, DC 20036	NONE. 501 (C) (3)	SUPPORT CONTINUING EFFORTS OF ALLIANCE FOR CHARITABLE REFORM AS RELATED TO PRIVATE FOUNDATION	50,000.
POLITICAL & ECONOMIC RESEARCH COUNCIL 100 EUROPA DRIVE THE EUROPA CENTER, SUITE 431 CHAPEL HILL, NC 27517	NONE 501 (C) (3)	EXAMINE IMPACT OF DISASTERS ON FINANCIAL HEALTH OF SMALL BUSINESSES, FOCUS ON GULF COAST	60,000.
POWELL GARDENS, INC. 1609 NW US HWY 50 KINGSVILLE, MO 64061	NONE 501(C)(3)	SUPPORT EXPANSION OF QUALITY SUMMER SCIENCE ENRICHMENT PROGRAMS IN GREATER KANSAS CITY	47,500.
PRESIDENT AND FELLOWS OF HARVARD COLLEGE AKA HARVARD UNIVERSITY 3 GARDEN STREET CAMBRIDGE, MA 02138	NONE EDUCATION INSTITUTION	SUPPORT THE "EVALUATION EXCHANGE", A PERIODICAL FOCUSED ON YOUTH, FAM, & COMM. ISSUES	63,476.
PS1 CONTEMPORARY ART CENTER, INC 22-25 JACKSON AVE. AT 46TH AVE LONG ISLAND, NY 11101	NONE 501(C)(3)	APPRECIATION FOR SERVICES PROVIDED TO THE FOUNDATION	10,000.
PUBLIC FORUM INSTITUTE 2300 M STREET NW SUITE 900 WASHINGTON, DC 20037	NONE 501(C)(3)	ADVANCE NATIONAL DIALOGUE ON ENTREPRENEURSHIP & SUPPORT IMPLEMENTING NAT'L ENTREPRENEURSHIP WEEK	712,000.
PURDUE UNIVERSITY, OFFICE OF THE PRESIDENT HOVDE HALL ROOM 200 610 PURDUE MALL	NONE EDUCATION INSTITUTION	SUPPORT TO MAKE ENTREPRENEURSHIP AVAILABLE ACROSS CAMPUS TO STUDENTS IN EVERY FIELD OF STUDY	150,000.

WEST LAFAYETTE, IN 47907

## RELATIONSHIP TO SUBSTANTIAL CONTRIBUTOR

# AND

RECIPIENT NAME AND ADDRESS	FOUNDATION STATUS OF RECIPIENT	PURPOSE OF GRANT OR CONTRIBUTION	AMOUNT
PURDUE UNIVERSITY, UNIVERSITY DEVELOPMENT OFFICE DICK AND SANDY DAUCH ALUMNI CENTER 403 WEST WOOD STREET, ROOM 2112 WEST LAFAYETTE, IN 47907-2007	NONE EDUCATION INSTITUTION	PLANNING GRANT TO DEVELOP PROPOSAL ON HOW ENTREPRENEURSHIP WILL BE INFUSED ACROSS CAMPUS	50,000.
RACING THOUGHTS, INC. 55 N. MOORE STREET NEW YORK, NY 10013	NONE 501(C)(3)	APPRECIATION FOR SERVICES PROVIDED TO THE FOUNDATION	1,000.
RAND INSTITUTE FOR CIVIL JUSTICE 1776 MAIN STREET SANTA MONICA, CA 90407-2138	NONE 501(C)(3)	DEVELOP ENTREPRENEURSHIP PUBLIC POLICY CURRICULUM FOR GRADUATE STUDENTS	100,000.
RAND INSTITUTE FOR CIVIL JUSTICE 1776 MAIN STREET SANTA MONICA, CA 90407-2138	NONE 501(C)(3)	SUPPORT POLICY RESEARCH IN AREAS RELEVANT TO SMALL BUSINESS AND ENTREPRENEURSHIP	500,000.
RAWLEY, EVAN T. 3151 ETON AVE. #1 BERKELEY, CA 94705	NONE	FELLOWSHIPS FOR PH D CANDIDATES WRITING DISSERTATIONS IN ENTREPRENEURSHIP	3,000.
REGENTS OF THE UNIVERSITY OF CALIFORNIA DONALD BREN SCH OF ENVIRON SCIENCE & MGMT 4412 BREN HALL SANTA BARBARA, CA 93106-5131	NONE 501(C)(3)	SUPPORT WORKING PAPERS & RESEARCH CONFERENCES ON ENVIRONMENTAL ENTREPRENEURSHIP	25,000.
REGENTS OF THE UNIVERSITY OF CALIFORNIA - BERKELEY LESTER CENTER FOR ENTREPRENEURSHIP AND INNOVATION HAAS SCHOOL OF BUSINESS #1930	NONE 501(C)(3)	SUPPORT COMPETITIVE SMALL GRANTS RESEARCH PROGRAM ON CAUSES & CONSEQUENCES OF ESHIP IN US	262,663.

BERKELEY, CA 94720-1930

# 

# RELATIONSHIP TO SUBSTANTIAL CONTRIBUTOR

RECIPIENT NAME AND ADDRESS	FOUNDATION STATUS OF RECIPIENT	PURPOSE OF GRANT OR CONTRIBUTION	AMOUNT
	<del></del>	<del></del>	
REGENTS OF THE UNIVERSITY OF CALIFORNIA - BERKELEY BOALT HALL SCHOOL OF LAW 356 BOALT HALL BERKELEY, CA 94720-7200	NONE 501(C)(3)	RESEARCH EFFECTS OF PATENT LAW AND POLICY ON ENTREPRENEURIAL ACTIVITY	341,013.
REGENTS OF THE UNIVERSITY OF CALIFORNIA-SANTA CRUZ NEW TEACHER CENTER 725 FRONT STREET, SUITE 400 SANTA CRUZ, CA 95060	NONE 501 (C) (3)	SUPPORT RESEARCH ON TEACHER INDUCTION PRACTICES IN KANSAS CITY AREA SCHOOLS	64,500.
RENSKI, HENRY C. 240 BAYVIEW RD. ORRS ISLAND, ME 04066	NONE INDIVIDUAL	FELLOWSHIPS FOR PH D CANDIDATES WRITING DISSERTATIONS IN ENTREPRENEURSHIP	3,000.
RENSSELAER POLYTECHNIC INSTITUTE LALLY SCHOOL OF MANAGEMENT 110 8TH STREET TROY, NY 12180-3590	NONE 501(C)(3)	INVESTIGATE EXTENT TO WHICH ETHNIC ENTREPRENEURS USE NETWORKS TO ENGAGE IN ESHIP	1,668.
RESEARCH FDN OF STATE UNIVERSITY OF NEW YORK SUITE 211, THE UB COMMONS 520 LEE ENTRANCE BUFFALO, NY 14228-2567	NONE 501(C)(3)	SUPPORT RESEARCH PROJECT EXAMINING SOURCES OF ENTREPRENEURSHIP AND ATTRIBUTES OF ENTREPRENEURS	63,770.
RESEARCH FOUNDATION OF THE CITY UNIVERSITY OF NY BARUCH COLLEGE, ZICKLIN SCHOOL OF BUSINESS 17 LEXINGTON AVE., 16TH FLOOR NEW YORK, NY 10010	NONE 501(C)(3)	SUPPORT CONFERENCE TO DISSEMINATE MINORITY ENTREPRENEURSHIP DATA TO QUALIFIED RESEARCHERS	25,000.
RIDEOUT, ELAINE C. 2513 STAFFORD AVE. RALEIGH, NC 27607	NONE	FELLOWSHIPS FOR PH D CANDIDATES WRITING DISSERTATIONS IN ENTREPRENEURSHIP	12,000.

# RELATIONSHIP TO SUBSTANTIAL CONTRIBUTOR

AND

RECIPIENT NAME AND ADDRESS	FOUNDATION STATUS OF RECIPIENT	PURPOSE OF GRANT OR CONTRIBUTION	AMOUNT
RIDER, CHRISTOPHER I. 1797 SHATTUCK AVE., #203	NONE INDIVIDUAL	FELLOWSHIPS FOR PH D CANDIDATES WRITING DISSERTATIONS IN ENTREPRENEURSHIP	12,000.
BERKELEY, CA 94709			
ROCA, INC.	NONE	SUPPORT TO INCREASE CAPACITY & DEVELOP SOCIAL	75,000.
101 PARK STREET	501(C)(3)	ESHIP MODEL FOR REPLICATION OF OTHER NONPROFITS	(
CHELSEA, MA 02150			
ROCKHURST UNIVERSITY	NONE	SUPPORT VARIETY OF SERVICE PRJOECTS DURING	923.
1100 ROCKHURST ROAD	EDUCATION INSTITUTION	NATIONAL YOUTH SERVICE DAY	
KANSAS CITY, MO 64110			
RONALD MCDONALD HOUSE CHARITIES	NONE	SUPPORT "2006 PLAZA PZAZZ" SPONSORED BY THE	4,600.
OF THE HEART OF AMERICA	501 (C) (3)	RONALD MCDONALD HOUSE CHARITIES OF KANSAS CITY	
2502 CHERRY STREET			
KANSAS CITY, MO 64108			
ROSE BROOKS CENTER, INC.	NONE	SUPPORT "ANNUAL ROSE BROOKS CENTER CABARET"	9,360.
P.O. BOX 320599	501 (C) (3)		
KANSAS CITY, MO 64132-0599			
RUTGERS THE STATE UNIVERSITY	NONE	REVISE, MAINTAIN, AND DISTRIBUTE "NEW YOUTH	90,000.
SCHOOL OF BUSINESS-CAMDEN	EDUCATION INSTITUTION	ENTREPRENEUR CURRICULUM"	
406 PENN STREET			
CAMDEN, NJ 08102			
SAINT LOUIS UNIVERSITY	NONE	SUPPORT INNOVATIVE ENTREPRENEURSHIP RESEARCH	19,524.
COOK SCHOOL OF BUSINESS	EDUCATION INSTITUTION	CONFERENCE	
3674 LINDELL BLVD.			

ST. LOUIS, MO 63108

# RELATIONSHIP TO SUBSTANTIAL CONTRIBUTOR

RECIPIENT NAME AND ADDRESS	FOUNDATION STATUS OF RECIPIENT	PURPOSE OF GRANT OR CONTRIBUTION	AMOUNT
SAINT LOUIS UNIVERSITY COOK SCHOOL OF BUSINESS 3674 LINDELL BLVD. ST. LOUIS, MO 63108	NONE EDUCATION INSTITUTION	SUPPORT CO-FACULTY R&D PROGRAM ENCOURAGING RESEARCH & EXPERIENTIAL METHOD TEACHING IN ESHIP	44,600.
SANTA CLARA UNIVERSITY CENTER FOR SCIENCE & TECHNOLOGY 500 EL CAMINO REAL SANTA CLARA, CA 95053-0015	NONE EDUCATION INSTITUTION	APPRECIATION FOR SERVICES PROVIDED TO THE FOUNDATION	1,000.
SANTA FE MEDIA & EDUCATION CENTER PO BOX 427 SANTA FE, NM 87504-0427	NONE 501(C)(3)	SUPPORT DEVELOPMENT OF CURRICULUM ON HISTORY OF INNOVATION BASED ON BOOK & PBS SERIES	110,000.
SCIENCE TEACHERS OF MISSOURI 802 TESON RD. HAZELWOOD, MO 63042	NONE 501(C)(3)	IMPROVE PREPARATION & RETENTION OF MO SCIENCE TEACHERS & STRENGTHEN ORGANIZATIONAL CAPACITY	17,000.
SCUOLA VITA NUOVA NEW LIFE SCHOOL 544 WABASH AVENUE KANSAS CITY, MO 64124	NONE 501(C)(3)	SUPPORT EXPEDITIONARY LEARNING OUTWARD BOUND SCHOOL REFORM MODEL AT SCUOLA VITA NUOVA	40,000.
SOUTHERN POVERTY LAW CENTER, INC. 400 WASHINGTON AVENUE MONTGOMERY, AL 36104	NONE 501(C)(3)	APPRECIATION FOR SERVICES PROVIDED TO THE FOUNDATION	1,000.
SPARROW COMMUNITY DEVELOPMENT CORP 3400 THE PASEO KANSAS CITY, MO 64109	NONE 501(C)(3)	SUPPORT EXPEDITIONARY LEARNING OUTWARD BOUND SCHOOL REFORM AT LEE A TOLBERT COMMUNITY ACADEMY	40,000.
SPRINGBOARD 2000 ENTERPRISES INC. 2100 FOXHALL ROAD NW WASHINGTON, DC 20007	NONE 501(C)(3)	SUPPORT PLANNING, DEVELOPMENT, & IMPLEMENTATION OF SUSTAINABILITY PLAN	40,000.

RECIPIENT NAME AND ADDRESS	AND FOUNDATION STATUS OF RECIPIENT	PURPOSE OF GRANT OR CONTRIBUTION	AMOUNT
SPRINGFIELD TECHNICAL COMMUNITY COLLEGE FOUNDATION NAT ASSOC FOR COMMUNITY COLLEGE ENTREPR ONE ARMORY SQUARE, PO BOX 9000 SPRINGFIELD, MA 01102-9000	NONE 501 (C) (3)	SUPPORT SYMPOSIUM FOR PROF. DEVELOPMENT OF COMMUNITY COLLEGE FACULTY IN ESHIP EDUCATION	20,000.
SPRINGFIELD TECHNICAL COMMUNITY COLLEGE FOUNDATION NAT ASSOC FOR COMMUNITY COLLEGE ENTREPR ONE ARMORY SQUARE, PO BOX 9000 SPRINGFIELD, MA 01106-9000	NONE 501(C)(3)	SUPPORT NATIONAL ASSOCIATION FOR COMMUNITY COLLEGE ENTREPRENEURSHIP CONFERENCE	25,000.
ST. ANTHONY 1907 FOUNDATION PO BOX 876 ITHICA, NY 14851-0876	NONE 501(C)(3)	APPRECIATION FOR SERVICES PROVIDED TO THE FOUNDATION	5,000.
STANFORD UNIVERSITY STANFORD LAW SCHOOL CROWN QUADRANGLE, 559 NATHAN ABBOTT WAY STANFORD, CA 94305-8610	NONE EDUCATION INSTITUTION	SUPPORT COMPREHENSIVE INTELLECTUAL PROPERTY LITIGATION DATABASE FOR SCHOLARS & POLICY MAKERS	100,000.
STANFORD UNIVERSITY, DEPARTMENT OF BIOENGINEERING STANFORD BIODESIGN PROGRAM 318 CAMPUS DRIVE, ROOM E-127 STANFORD, CA 94305-5428	NONE EDUCATION INSTITUTION	SUPPORT FOR KAUFFMAN GLOBAL SCHOLARS TO EXPERIENCE ENTREPRENUERIAL CULTURE IN THE U.S.	10,000.
STARLIGHT THEATRE ASSOCIATION 4600 STARLIGHT ROAD KANSAS CITY, MO 64132	NONE 501(C)(3)	SUPPORT "IMAGINE", THE 2007 BENEFIT GALA FOR STARLIGHT	9,000.
STATE SCIENCE & TECHNOLOGY INSTITUTE 5015 PINE CREEK DRIVE	NONE 501 (C) (3)	SUPPORT FOR DEVELOPING A DATABASE TO SUPPORT TECH BASED COMPANIES AND UNIV & FED LAB INNOVATION	122,193.

WESTERVILLE, OH 43081

# \_\_\_\_\_

### RELATIONSHIP TO SUBSTANTIAL CONTRIBUTOR

RECIPIENT NAME AND ADDRESS	FOUNDATION STATUS OF RECIPIENT	PURPOSE OF GRANT OR CONTRIBUTION	AMOUNT
STRATEGIC MANAGEMENT SOCIETY PURDUE UNIVERSITY / KRANNERT CENTER 425 W. STATE STREET WEST LAFAYETTE, IN 47907-2056	NONE 501(C)(3)	SUPPORT ENTREPRENEURSHIP RESEARCH CONFERENCE TO LAUNCH NEW ACADEMIC JOURNAL ON ESHIP	68,500.
STUART, TOBY HARVARD BUSINESS SCHOOL 211 ROCK CENTER, SOLDIERS FIELD BOSTON, MA 02163	NONE	AWARDED KAUFFMAN PRIZE FOR RESEARCH IN ENTREPRENEURSHIP, RECOGNIZING OUTSTANDING CONTRIB.	50,000.
STUDENT CLUBS OF HBS, INC. AFRICAN AMERICAN STUDENT UNION 2102 HBS STUDENT MAIL CENTER BOSTON, MA 02163	NONE 501(C)(3)	SUPPORT NATIONAL BUSINESS PLAN COMPETITION FOR AFRICAN AMERICAN STUDENTS	5,000.
SUBRAMANIAN, KRISHNAMURTHY V. 1649 E. 50TH STREET #16D CHICAGO, IL 60615	INDIVIDUAL	FELLOWSHIPS FOR PH D CANDIDATES WRITING DISSERTATIONS IN ENTREPRENEURSHIP	3,000.
SYRACUSE UNIVERSITY CENTER FOR POLICY RESEARCH 426 EGGERS HALL SYRACUSE, NY 13244-1020	NONE EDUCATION INSTITUTION	EXAMINE GEOGRAPHY OF FEMALE ENTREPRENEURSHIP AND ITS POLICY IMPLICATIONS	76,982.
SYRACUSE UNIVERSITY, SCHOOL OF MANAGEMENT DPT OF ENTREPR AND EMERGING ENTERPRISES 900 SOUTH CROUSE AVENUE SYRACUSE, NY 13244-2130	NONE EDUCATION INSTITUTION	PLANNING GRANT TO DEVELOP PROPOSAL ON HOW ENTREPRENEURSHIP WILL BE INFUSED ACROSS CAMPUS	50,000.
TECHNET ALLIANCE 714 W. OLYMPIC BLVD, STE 750 LOS ANGELES, CA 90015	NONE 501(C)(3)	SUPPORT DEVELOPMENT OF FEDERAL FUNDING GUIDE & FASTTRAC EDUC TO 150 LIFE SCIENCE ENTREPRENEURS	10,000.

# 

### RELATIONSHIP TO SUBSTANTIAL CONTRIBUTOR

AND

RECIPIENT NAME AND ADDRESS	FOUNDATION STATUS OF RECIPIENT	PURPOSE OF GRANT OR CONTRIBUTION	AMOUNT 
TECHNET ALLIANCE 714 W. OLYMPIC BLVD, STE 750 LOS ANGELES, CA 90015	NONE 501(C)(3)	SUPPORT TO ESTABLISH STANDARDS FOR UNIV. TO WORK COLLABORATIVELY IN ADVANCING UNIV. INNOVATION	70,000.
TECHNICAL EDUCATION RESEARCH CENTERS, INC. 2067 MASSACHUSETTS AVE. CAMBRIDGE, MA 02140	NONE 501(C)(3)	PROVIDE "USING DATA" TRAINING TO 40 KC EDUC LEADERS TO SERVE AS MATH/SCIENCE DATA FACILITATORS	35,000.
THE AFTER-SCHOOL CORPORATION 925 NINTH AVE. NEW YORK, NY 10019	NONE 501(C)(3)	SUPPORT PROGRAM TO EXPAND PARTICIPATION OF YOUNG PEOPLE IN SCIENCE, ENG, TECHNOLOGY & MATH	25,000.
THE ASPEN INSTITUTE, INC. ONE DUPONT CIRCLE, NW SUITE 700 WASHINGTON, DC 20036-1133	NONE 501(C)(3)	SUPPORT "ASPEN INSTITUTE SEMINARS FOR MID-AMERICA FOUNDATION CEOS"	7,500.
THE ASPEN INSTITUTE, INC. ONE DUPONT CIRCLE, NW SUITE 700 WASHINGTON, DC 20036-1133	NONE 501(C)(3)	SUPPORT FOR RESEARCH ON HIGH-IMPACT SOCIAL ENTREPRENEURS	25,000.
THE BARSTOW SCHOOL 11511 STATE LINE ROAD KANSAS CITY, MO 64114	NONE EDUCATION INSTITUTION	SUPPORT SCHOOL'S TEAM TO ATTEND FIRST LEGO LEAGUE WORLD CHAMPIONSHIP	5,000.
THE CENTER FOR EFFECTIVE PHILANTHROPY 675 MASSACHUSETTS AVENUE 7TH FLOOR	NONE 501(C)(3)	EXPAND RESEARCH & ASSESSMENT TOOLS DESIGNED TO IMPROVE FOUNDATIONS' PERFORMANCE	25,000.

CAMBRIDGE, MA 02139

# RELATIONSHIP TO SUBSTANTIAL CONTRIBUTOR

RECIPIENT NAME AND ADDRESS	FOUNDATION STATUS OF RECIPIENT	PURPOSE OF GRANT OR CONTRIBUTION	AMOUNT
THE CENTRAL EXCHANGE EDUCATION CENTER 1020 CENTRAL KANSAS CITY, MO 64105	NONE 501(C)(3)	SUPPORT ANNUAL WOMEN'S LYCEUM CONFERENCE	16,450.
THE CITY UNIVERSITY OF NEW YORK JOHN JAY COLLEGE OF CRIMINAL JUSTICE 899 TENTH AVENUE NEW YORK, NY 10019	NONE GOVERNMENT	SUPPORT PROJECT TO FOSTER ENTREPRENEURSHIP AMONG FORMERLY INCARCERATED INDIVIDUALS	74,322.
THE COMMON GOOD INSTITUTE, INC. 477 MADISON AVE., 7TH FLOOR NEW YORK, NY 10022	NONE 501(C)(3)	SUPPORT "LAW, ENTREPRENEURIAL CULTURE & SOCIETY CONFERENCE"	35,500.
THE COMMON GOOD INSTITUTE, INC. 477 MADISON AVE., 7TH FLOOR NEW YORK, NY 10022	NONE 501(C)(3)	SUPPORT FOR EFFORTS TO REDUCE LEGAL BURDENS ON PUBLIC SCHOOLS, ENTREPRENEURS, & BUSINESSES	100,000.
CONSORTIUM FOR ENTREPRENEURSHIP EDUCATION 1601 WEST FIFTH AVENUE PMB 199 COLUMBUS, OH 43212	NONE 501(C)(3)	PROMOTE & RECRUIT EDUCATORS TO PARTICIPATE & DEVELOP ACTIVITIES FOR ENTREPRENEURSHIP WEEK USA	75,000.
THE CURATORS OF THE UNIVERSITY OF MISSOURI OFFICE OF SPONSORED PROGRAM ADMIN 310 JESSE HALL COLUMBIA, MO 65211-1230	NONE 501(C)(3)	SUPPORT RESEARCH ON COHORT OF EARLY HEAD START PARTICIPANTS WHO ARE NOW FIFTH GRADERS	7,240.
THE CURATORS OF THE UNIVERSITY OF MISSOURI MISSOURI RESEARCH AND EDUCATION NETWORK 3212 LEMONE INDUSTRIAL BLVD. COLUMBIA, MO 65201	NONE 501(C)(3)	FACILITATE DELIVERY OF STREAMING AUDIO/VIDEO OF GREATER KC FIRST ROBOTICS REGIONAL COMPETITION	23,000.

### RELATIONSHIP TO SUBSTANTIAL CONTRIBUTOR

AND

RECIPIENT NAME AND ADDRESS	FOUNDATION STATUS OF RECIPIENT	PURPOSE OF GRANT OR CONTRIBUTION	AMOUNT
THE CURATORS OF THE UNIVERSITY OF MISSOURI 310 JESSE HALL COLUMBIA, MO 65211-1230	NONE 501(C)(3)	DEVELOP A DIGITAL LIBRARY & DATABASE OF INVESTMENTS MADE BY ANGEL GROUPS IN ENTREP FIRMS	89,930.
THE CURATORS OF THE UNIVERSITY OF MISSOURI 310 JESSE HALL COLUMBIA, MO 65211-1230	NONE 501(C)(3)	SUPPORT ADVANCING ACADEMIC RESEARCH ON ENTREPRENEURSHIP, A SERIES OF THREE PROJECTS	193,792.
FEDERALIST SOCIETY FOR LAW & PUBLIC POLICY STUDIES 1015 18TH STREET, NW SUITE 425 WASHINGTON, DC 20036	NONE 501(C)(3)	FOSTER DISCUSSION ON LEGAL ISSUES IMPACTING ENTREPRENEURSHIP IN SCIENCE AND TECHNOLOGY	105,000.
THE FEDERATION OF AMERICAN SCIENTISTS 1717 K. STREET NW, #209 WASHINGTON, DC 20036	NONE 501(C)(3)	DEVELOP CONTENT FOR IMMUNE ATTACK, A COMPUTER GAME FOR MASTERING PORTIONS OF STD BIOLOGY CURRIC.	100,000.
THE FOUNDATION CENTER 79 FIFTH AVENUE NEW YORK, NY 10003-3376	NONE 501(C)(3)	SUPPORT CORE OPERATING EXPENSES FOR THE FOUNDATION CENTER'S 2006 STRATEGIC PRIORITIES	65,000.
THE GEORGE WASHINGTON UNIVERSITY CENTER FOR THE STUDY OF GLOBALIZATION 2033 "K" ST., NW, #230 WASHINGTON, DC 20052	NONE EDUCATION INSTITUTION	SUPPORT RESEARCH TO UNDERSTAND ROLE OF ENTREPRENEUR IN CONTEMPORARY ECONOMIC THEORY	137,657.
THE NELSON GALLERY FOUNDATION 4525 OAK KANSAS CITY, MO 64111	NONE 501(C)(3)	MEMBERSHIP IN NELSON-ATKINS MUSEUM OF ART BUSINESS COUNCIL	48,860.
THE PARTNERSHIP FOR CHILDREN 4510 BELLEVIEW SUITE 200	NONE 501(C)(3)	SUPPORT DEVELOPMENT OF OPERATIONAL ENDOWMENT FUND TO BE MATCHED BY OTHER COMMUNITY FUNDERS	50,000.

KANSAS CITY, MO 64111

# RELATIONSHIP TO SUBSTANTIAL CONTRIBUTOR

RECIPIENT NAME AND ADDRESS	AND FOUNDATION STATUS OF RECIPIENT	PURPOSE OF GRANT OR CONTRIBUTION	AMOUNT
THE PUBLIC AGENDA FOUNDATION INC 6 EAST 39TH STREET NEW YORK, NY 10016	NONE 501(C)(3)	SUPPORT FOCUS GROUPS & SURVEYS ON ATTITUDES & BELIEFS OF MO & KS RESIDENTS ON MATH AND SCIENCE	200,000.
THE REGENTS OF THE UNIVERSITY OF CALIFORNIA THE PAUL MERAGE SCHOOL OF BUSINESS IRVINE, CA 92697-3125	NONE 501(C)(3)	SUPPORT RESEARCH ON IMPACT OF ENTREPRENEURS 4 NEW FIRMS ON EMERGENCE OF INDUSTRIES	50,000.
THE REGENTS OF THE UNIVERSITY OF CALIFORNIA DEPARTMENT OF ECONOMICS 443 E2 BLDG. SANTA CRUZ, CA 95064	NONE 501(C)(3)	SUPPORT BOOK/MANUSCRIPTS ON BUS OWNERSHIP OF MEXICAN/ASIAN/AFRICAN AMERICANS COMPARED TO WHITES	60,783.
THE REGENTS OF THE UNIVERSITY OF MICHIGAN 426 THOMPSON STREET ANN ARBOR, MI 48104-2321	NONE 501(C)(3)	SUPPORT "PANEL STUDY ON ESHIP DYNAMICS" TO STUDY NASCENT ENTREPRENEURS & PROCESS OF ESHIP	452,257.
THE SUPPORT LEARNING FOUNDATION PO BOX 398 OLATHE, KS 66051	NONE 501(C)(3)	SUPPORT "NATIONAL FUTURE GAME DEVELOPMENT CHALLENGE AND CONFERENCE" FOR MIDDLE/HIGH SCHOOL	70,000.
THE UNCOMMON INDIVIDUAL FOUNDATION 795 EAST LANCASTER AVENUE, SUITE 204 VILLANOVA, PA 19085	NONE 501(C)(3)	RESEARCH & EDUCATIONAL SUPPORT FOR MENTORS & PROTEGES, AS WELL AS DEV. OF EDUCATIONAL PROGRAMS	200,000.
THE UNIVERSITY OF MISSOURI - KANSAS CITY KC SOURCELINK 4747 TROOST KANSAS CITY, MO 64110-2499	NONE EDUCATION INSTITUTION	SUPPORT SEMINARS, INFORMATION, AND EVENTS FOR TECHNOLOGY & LIFE SCIENCE ENTREPRENEURS IN KC	49,900.
THE UNIVERSITY OF MISSOURI - KANSAS CITY BLOCH SCHOOL OF BUSINESS 5110 CHERRY STREET	NONE EDUCATION INSTITUTION	SUPPORT RESEARCH CONFERENCE ON TECHNOLOGY COMMERCIALIZATION & ENTREPRENEURSHIP	79,000.

KANSAS CITY, MO 64110-2499

#### 

RELATIONSHIP	то	${\tt SUBSTANTIAL}$	${\tt CONTRIBUTOR}$
		AND	

RECIPIENT NAME AND ADDRESS	FOUNDATION STATUS OF RECIPIENT	PURPOSE OF GRANT OR CONTRIBUTION	AMOUNT
THE UNIVERSITY OF NORTH CAROLINA KENAN INSTITUTE OF PRIVATE ENTERPRISE KENAN CENTER, SKIPPER BOWLES DR., CAMPUS BOX 3440 CHAPEL HILL, NC 27599-3440	NONE EDUCATION INSTITUTION	PLANNING GRANT TO DEVELOP PROPOSAL ON HOW ENTREPRENEURSHIP WILL BE INFUSED ACROSS CAMPUS	50,000.
THE UNIVERSITY OF NORTH CAROLINA - CHAPEL HILL PO BOX 309 CHAPEL HILL, NC 27514-0309	NONE EDUCATION INSTITUTION	APPRECIATION FOR SERVICES PROVIDED TO THE FOUNDATION	5,000.
THE UNIVERSITY OF NORTH CAROLINA - CHAPEL HILL KENAN-FLAGLER BUSINESS SCHOOL CAMPUS BOX 3490, MCCOLL BLDG. CHAPEL HILL, NC 27599-3440	NONE EDUCATION INSTITUTION	ASSESS IMPACTS OF BANK OF AMERICA'S CALIF. COMMUNITY DEV VENTURE FUNDS ON MINORITY BUSINESS	107,441.
THE UNIVERSITY OF NORTH CAROLINA - CHAPEL HILL KENAN INSTITUTE OF PRIVATE ENTREPRENEURSHIP CAMPUS BOX 3440, THE KENAN CENTER CHAPEL HILL, NC 27599-3440	NONE EDUCATION INSTITUTION	FOSTER INTERDISCIPLINARY RESEARCH & DEVELOP YOUNG SCHOLARS THRU MINORITY ESHIP CENTER	398,648.
THE UNIVERSITY OF TEXAS - EL PASO 500 WEST UNIVERSITY AVENUE EL PASO, TX 79902	NONE EDUCATION INSTITUTION	SUPPORT "PANEL STUDY ON ESHIP DYNAMICS" TO STUDY NASCENT ENTREPRENUERS & PROCESS OF ESHIP	426,333.
THOMAS B. FORDHAM INSTITUTE 1701 K STREET, NW SUITE 1000 WASHINGTON, DC 20006	NONE 501(C)(3)	SUPPORT TO CREATE POLICY INNOVATION IN EDUC NETWORK TO ADVANCE EQUITY AND ACHIEVEMENT IN EDUC	25,000.
THOMAS B. FORDHAM INSTITUTE 1701 K STREET, NW SUITE 1000	NONE 501(C)(3)	SUPPORT PILOT PROJECT TO RATE 50 STATES ON DEGREE OF BURDEN BY SCHOOL REGULATION	50,000.

WASHINGTON, DC 20006

# RELATIONSHIP TO SUBSTANTIAL CONTRIBUTOR

### and

RECIPIENT NAME AND ADDRESS	FOUNDATION STATUS OF RECIPIENT	PURPOSE OF GRANT OR CONTRIBUTION	AMOUNT
THOMAS JEFFERSON HIGH SCHOOL 1 EDGERTON PARK ROCHESTER, NY 14608	NONE EDUCATION INSTITUTION	DEVELOP CURRICULUM FOR GRADES 7-12 ON CONCEPT & PRACTICES OF ESHIP & ENTREPRENUERIAL MINDSET	101,260.
TRUSTEES OF WILLIAM JEWELL COLLEGE DEPARTMENT OF BIOLOGY 500 COLLEGE HILL LIBERTY, MO 64068	NONE 501(C)(3)	SUPPORT EXPANSION OF QUALITY SUMMER SCIENCE ENRICHMENT PROGRAMS IN GREATER KANSAS CITY	25,000.
UEP GULF COAST, INC. 4801 ROCKHILL ROAD KANSAS CITY, MO 64110	NONE 501(C)(3)	SUPPORT EFFORTS TO REBUILD ECONOMIES OF NEW ORLEANS & BATON ROUGE	775,000.
UNITED STATES ASSOC FOR SMALL BUSINESS & ESHIP DESANTIS PAVILION, STE 207, FAU COLLEGE OF BUS 777 GLADES ROAD, BLDG 87, ROOM 207F BOCA RATON, FL 33431-0992	NONE 501 (C) (3)	SUPPORT 2007 CONFERENCE, WIDE WORLD OF ENTREPRENEURSHIP	75,000.
UNITED WAY OF WYANDOTTE COUNTY INC. 434 MINNESOTA AVENUE KANSAS CITY, KS 66117	NONE 501 (C) (3)	SUPPORT "STUDY OF CIRCLES PROGRAM" TO INCR PARENT/COMMUNITY INVOLVEMENT IN KC, KANSAS SCHOOLS	40,000.
UNIVERSITY ACADEMY 6801 HOLMES ROAD KANSAS CITY, MO 64131	NONE 501 (C) (3)	SUPPORT "THE HOUSE OF BLUE LIGHTS GALA"	24,400.
UNIVERSITY OF ARIZONA FOUNDATION MCGUIRE CENTER FOR ENTREPR, ELLER COLLEGE OF MGMT MCCLELLAND HALL, ROOM 202 TUCSON, AZ 85721	NONE 501(C)(3)	SUPPORT EXPERIENTAL LEARNING MODEL ENGAGING ENTREPRENEURSHIP & LAW STUDENTS FOCUSING ON INNOV.	35,500.

# 

# RELATIONSHIP TO SUBSTANTIAL CONTRIBUTOR

AND

RECIPIENT NAME AND ADDRESS	FOUNDATION STATUS OF RECIPIENT	PURPOSE OF GRANT OR CONTRIBUTION	AMOUNT
UNIVERSITY OF ARIZONA FOUNDATION MCGUIRE CENTER FOR ENTREPRENEURSHIP ELLER COLLEGE OF MGMT, MCCLELLAND HALL, ROOM 202 TUCSON, AZ 85721	NONE 501 (C) (3)	SUPPORT CONFERENCE TO DISCUSS FORMAL ASSESSMENT OF SOCIAL GAINS OF INNOVATION	49,500.
UNIVERSITY OF ARKANSAS - FAYETTEVILLE COLLEGE OF EDUCATION AND HEALTH PROFESSIONS 324 GRADUATE EDUCATION BUILDING FAYETTEVILLE, AR 72701	NONE EDUCATION INSTITUTION	SUPPORT FOR EDUC REFORM CONFERENCE TO INFORM 9 REGION POLICYMAKERS ON WAYS TO IMPROVE K-12 EDUC	60,000.
UNIVERSITY OF CALIFORNIA - DAVIS DEPARTMENT OF HUMAN AND COMMUNITY DEVELOP ONE SHIELDS AVE. DAVIS, CA 95616	NONE EDUCATION INSTITUTION	RESEARCH AND WRITE BOOK ON HISTORY OF VENTURE CAPITAL	25,000.
UNIVERSITY OF CALIFORNIA - DAVIS GRADUATE SCHOOL OF MANAGEMENT ONE SHEILDS AVE. DAVIS, CA 95616	NONE EDUCATION INSTITUTION	DEVELOP AND IMPLEMENT EMERGING ENTREPRENEUR WORKSHOP FOCUSED ON ENVIRONMENTAL SCIENTISTS	40,000.
UNIVERSITY OF CALIFORNIA - SANTA CRUZ OFFICE OF RESEARCH 1156 HIGH STREET SANTA CRUZ, CA 95064	NONE EDUCATION INSTITUTION	SUPPORT FOR A BOOK OUTLINING UNIVERSITY/ INDUSTRY BEST PRACTICES TO FOSTER INNOVATION	34,625.
UNIVERSITY OF COLORADO - BOULDER, SCHOOL OF LAW 313 FLEMING LAW BUILDING 401 UCB BOULDER, CO 80309-0401	NONE EDUCATION INSTITUTION	SUPPORT UNIV-BASED CLEARING HOUSE TO PROVIDE TO RESEARCHERS & TECH TRANS OFFICES INFO ON SW REG	40,000.
UNIVERSITY OF ILLINOIS - CHICAGO 601 SOUTH MORGAN STREET SUITE 709, MC 244	NONE EDUCATION INSTITUTION	SUPPORT RESEARCH CONFERENCES IN 2007-2009 ON ENTREPRENEURIAL MARKETING	26,107.

CHICAGO, IL 60607-7107

# RELATIONSHIP TO SUBSTANTIAL CONTRIBUTOR

RECIPIENT NAME AND ADDRESS	FOUNDATION STATUS OF RECIPIENT	PURPOSE OF GRANT OR CONTRIBUTION	AMOUNT
UNIVERSITY OF ILLINOIS - URBANA-CHAMPAIGN ACADEMY FOR ENTREPRENEURIAL LEADERSHIP 2001 SOUTH FIRST STREET, SUITE 107, MC-683 CHAMPAIGN, IL 61820	NONE EDUCATION INSTITUTION	SUPPORT COMPARATIVE STUDY OF INCIDENCE OF DYSLEXIA IN CORP MANAGERS AND ENTREPRENEURS IN US	71,875.
UNIVERSITY OF ILLINOIS - URBANA-CHAMPAIGN COLLEGE OF BUSINESS 339 WOHLERS HALL, 1206 SOUTH SIXTH STREET CHAMPAIGN, IL 61820-6980	NONE EDUCATION INSTITUTION	SUPPORT FOR RESEARCH ON IMPLICATIONS OF ESHIP & TECH CHANGE ON FIRM AND INDUSTRY EVOLUTION	226,622.
UNIVERSITY OF KANSAS CENTER FOR RESEARCH, INC. YOUNGBERG HALL, 2385 IRVING HILL ROAD LAWRENCE, KS 66045-7563	NONE 501(C)(3)	SUPPORT SURVEY OF ALUMNI OF TOP UNIVERSITY ENTREPRENUERSHIP PROGRAMS TO UNDERSTAND OUTCOMES	18,000.
UNIVERSITY OF MARYLAND - BALTIMORE COUNTY OFFICE OF THE PRESIDENT, 1000 HILLTOP CIRCLE 10TH FLOOR ADMINISTRATION BUILDING BALTIMORE, MD 21250	NONE EDUCATION INSTITUTION	PLANNING GRANT TO DEVELOP PROPOSAL ON HOW ENTREPRENEURSHIP WILL BE INFUSED ACROSS CAMPUS	50,000.
UNIVERSITY OF MARYLAND - BALTIMORE COUNTY 1000 HILLTOP CIRCLE ADMINISTRATION BUILDING BALTIMORE, MD 21250	NONE EDUCATION INSTITUTION	SUPPORT TO MAKE ENTREPRENEURSHIP AVAILABLE ACROSS CAMPUS TO STUDENTS IN EVERY FIELD OF STUDY	300,000.
UNIVERSITY OF MARYLAND - COLLEGE PARK ROBERT H. SMITH SCHOOL OF BUSINESS 4518 VAN MUNCHING HALL COLLEGE PARK, MD 20742	NONE EDUCATION INSTITUTION	EXPLORE STAGES IN INNOVATION PROCESS & EFFECT OF DIMENSIONS OF ORGANIZATION ON PROCESS SUCCESS	53,800.
UNIVERSITY OF NORTHERN COLORADO DEPARTMENT OF ECONOMICS GREELEY, CO 80639	NONE EDUCATION INSTITUTION	SUPPORT ENGLISH TRANSLATION OF JOSEPH A SCHUMPETER'S 1908 TEXT ON ENTREPRENEUR'S ROLE	28,521.

# RELATIONSHIP TO SUBSTANTIAL CONTRIBUTOR

AND

RECIPIENT NAME AND ADDRESS FOUNDATION STATUS OF RECIPIENT		PURPOSE OF GRANT OR CONTRIBUTION	AMOUNT 	
UNIVERSITY OF ROCHESTER 263 WALLIS HALL BOX 270045 ROCHESTER, NY 14627	NONE EDUCATION INSTITUTION	SUPPORT "PANEL STUDY ON ESHIP DYNAMICS" TO STUDY NASCENT ENTREPRENEURS & PROCESS OF ESHIP	690,000.	
UNIVERSITY OF SOUTHERN CALIFORNIA GOULD SCHOOL OF LAW 699 EXPOSITION BLVD., 300 LOS ANGELES, CA 90017	NONE EDUCATION INSTITUTION	SUPPORT INTERDISCIPLINARY RESEARCH CENTER EXAMINING LAW, SOCIAL STRUCTURES, & INNOVATION	225,000.	
UNIVERSITY OF VIRGINIA, SCHOOL OF LAW 580 MASSIE ROAD CHARLOTTESVILLE, VA 22903-1789	NONE EDUCATION INSTITUTION	SUPPORT RESEARCH ANALYZING EFFECTS OF EARLY OFFER TORT REFORMS FOR ENTREPRENEURS	92,490.	
UNIVERSITY OF WASHINGTON SCHOOL OF BUSINESS ADMINISTRATION BOX 353200 SEATTLE, WA 98195-3200	NONE EDUCATION INSTITUTION	SUPPORT YOUNG SCHOLARS TO ATTEND RESEARCH SYMP ON TECH ESHIP & DOCTORAL CONSORTIUM '06-'08	15,000.	
UNIVERSITY OF WASHINGTON CENTER ON REINVENTING PUBLIC EDUCATION PO BOX 353060 SEATTLE, WA 98195	NONE EDUCATION INSTITUTION	SUPPORT CREATION OF THE "NATIONAL CENTER ON CHARTER SCHOOL RESEARCH"	100,000.	
UNIVERSITY OF WISCONSIN - MADISON 161 BASCOM HALL 500 LINCOLN DRIVE MADISON, WI 53706-1380	NONE EDUCATION INSTITUTION	PLANNING GRANT TO DEVELOP PROPOSAL ON HOW ENTREPRENEURSHIP WILL BE INFUSED ACROSS CAMPUS	50,000.	
UNIVERSITY OF WISCONSIN - MADISON, SCH OF BUS WEINERT CENTER FOR ENTREPRENEURSHIP 5252 GRAINGER HALL, 975 UNIVERSITY AVENUE	NONE EDUCATION INSTITUTION	SUPPORT STUDY OF TWO TECHNOLOGY TRANSFER MECHANISMS THAT INCORPORATE INNOVATIONS IN MARKET	12,628.	

MADISON, WI 53706

# 

RELATIONSHIP	TO	SUBSTANTIAL	CONTRIBUTOR
		AND	

RECIPIENT NAME AND ADDRESS	FOUNDATION STATUS OF RECIPIENT	PURPOSE OF GRANT OR CONTRIBUTION	AMOUNT
URBAN COMMUNITY LEADERSHIP ACADEMY 1524 PASEO KANSAS CITY, MO 64108	NONE 501(C)(3)	SUPPORT EXPEDITIONARY LEARNING OUTWARD BOUND SCHOOL REFORM AT URBAN COMM. LEADERSHIP ACADEMY	40,000.
URBAN LEAGUE OF KANSAS CITY MISSOURI 1710 PASEO BLVD. KANSAS CITY, MO 64108	NONE 501(C)(3)	INCREASE LEAGUE'S CAPACITY TO SERVE AS INFO 4 REFERRAL SITE FOR "KAUFFMAN COACHES" PROGRAM	83,388.
URBAN LEAGUE OF KANSAS CITY, MISSOURI 1710 PASEO BLVD. KANSAS CITY, MO 64108	NONE 501(C)(3)	SUPPORT "URBAN LEAGUE'S 49TH ANNUAL DIFFERENCE MAKER AWARDS DAY LUNCHEON" IN KC	9,650.
US CONFERENCE OF CATHOLIC BISHOPS AT REDEMPTORIST SCHOOL AT REDEMPTORIST 211 W. LINWOOD KANSAS CITY, MO 64111	NONE RELIGIOUS	SUPPORT STUDENT WORK STUDY PROGRAM AT CRISTO REY KANSAS CITY HIGH SCHOOL	40,000.
US FDN FOR THE INSPIR & RECOG OF SCIENCE AND TECH 200 BEDFORD STREET MANCHESTER, NH 03101	NONE 501(C)(3)	SUPPORT EXPANSION OF MIDDLE SCHOOL LEGO LEAGUE COMPETITION TEAMS IN KC METRO AREA	87,611.
US FDN FOR THE INSPIR & RECOG OF SCIENCE AND TECH 200 BEDFORD STREET MANCHESTER, NH 03101	NONE 501(C)(3)	SUPPORT HIGH SCHOOL FIRST ROBOTICS TEAMS AND 2007 & 2008 FIRST ROBOTICS COMPETITIONS IN KC	206,500.
VARIOUS VARIOUS ADDRESSES KANSAS CITY, MO 64110	NONE 501(C)(3)	KAUFFMAN FOUNDATION MATCH OF ASSOC. CONTRIB. UNDER THE "HOLIDAY MATCH PROGRAM" SEE ATTACHMENT 6	24,460.
WAKE FOREST UNIVERSITY BABCOCK GRADUATE SCHOOL OF MANAGEMENT P.O. BOX 7659	NONE EDUCATION INSTITUTION	SUPPORT "PANEL STUDY ON ESHIP DYNAMICS" TO STUDY NASCENT ENTREPRENEURS & PROCESS OF ESHIP	15,612.

WINSTON-SALEM, NC 27109-7659

RELATIONSHIP	TO	SUBSTANTIAL	CONTRIBUTOR

	AND		
RECIPIENT NAME AND ADDRESS	FOUNDATION STATUS OF RECIPIENT	PURPOSE OF GRANT OR CONTRIBUTION	AMOUNT
WAKE FOREST UNIVERSITY BABCOCK GRADUATE SCHOOL OF MANAGEMENT P.O. BOX 7659 WINSTON-SALEM, NC 27109-7659	NONE EDUCATION INSTITUTION	SUPPORT CONFERENCE ON PLANNING & IMPLEMENTATION OF CROSS-CAMPUS ESHIP PROGRAMS	17,344.
WASHINGTON UNIVERSITY OLIN SCHOOL OF BUSINESS SIMON HALL 117, CAMPUS BOX 1133 ST. LOUIS, MO 63130-4899	NONE EDUCATION INSTITUTION	SUPPORT ""PANEL STUDY ON ESHIP DYNAMICS"" TO STUDY NASCENT ENTREPRENEURS & PROCESS OF ESHIP	29,067.
WAYNE STATE UNIVERSITY 4200 FACULTY/ADMINISTRATION BUILDING DETROIT, MI 48202	NONE EDUCATION INSTITUTION	SUPPORT RESEARCH EXAMINING PERFORMANCE OF VENTURE CAPITAL FIRMS BACKING MINORITY-OWNED FIRMS	75,309.
WEST PLATTE CO. R-II SCHOOL DISTRICT WEST PLATTE ELEMENTARY 1025 WASHINGTON WESTON, MO 64098	NONE EDUCATION INSTITUTION	SUPPORT EXPEDITIONARY LEARNING OUTWARD BOUND SCHOOL REFORM AT WEST PLATTE ELEMENTARY SCHOOL	40,000.
WEST PLATTE CO. R-II SCHOOL DISTRICT WEST PLATTE JRSR. HIGH 935 WASHINGTON STREET WESTON, MO 64098	NONE EDUCATION INSTITUTION	SUPPORT EXPEDITIONARY LEARNING OUTWARD BOUND SCHOOL REFORM AT WEST PLATTE JR/SR HIGH SCHOOL	40,000.
WILLIAM JEWELL COLLEGE 500 COLLEGE HILL LIBERTY, MO 64068	NONE EDUCATION INSTITUTION	SUPPORT "ACHIEVEMENT DAY DINNER & CELEBRATION" AT WILLIAM JEWELL COLLEGE	9,500.
WOMEN'S EMPLOYMENT NETWORK, INC.	NONE	SUPPORT HEART-TO-HEART LUNCHEON IN KC	4,780.

720 OAK STREET, SUITE 200

KANSAS CITY, MO 64106-1628

501(C)(3)

# RELATIONSHIP TO SUBSTANTIAL CONTRIBUTOR

RECIPIENT NAME AND ADDRESS	FOUNDATION STATUS OF RECIPIENT	PURPOSE OF GRANT OR CONTRIBUTION	AMOUNT
WXXI PUBLIC BROADCASTING COUNCIL	NONE	PROVIDE ACCESS TO HOMEWORK HOTLINE MATERIALS	60,000.
280 STATE STREET ROCHESTER, NY 14614	501(C)(3)	FOR THE "KANSAS CITY DIAL-A-TEACHER" PROGRAM	
X PRIZE FOUNDATION, INC.	NONE	SUPPORT DEVELOPMENT OF XPRIZE FOR IMPROVEMENT	50,000.
1441 4TH STREET, 2ND FLOOR SANTA MONICA, CA 90401	501(C)(3)	OF MATH AND SCIENCE ACHIEVEMENT OF STUDENTS	
YOUNG ENTREPRENEURS ORGANIZATION INTERNATIONAL HEADQUARTERS 500 MONTGOMERY STREET, SUITE 500 ALEXANDRIA, VA 22314-1437	NONE 501(C)(3)	ANNUAL SPONSORSHIP HELPING ENTREPRENEURS GROW FIRMS THRU PEER LEARNING, MENTORING & EDUCATION	50,000.
YOUTH ENTREPRENEURS OF KANSAS, INC. 1845 FAIRMOUNT WICHITA, KS 67260-0157	NONE 501 (C) (3)	IMPLEMENT A "YOUTH ENTREPRENEURS OF KANSAS" PROGRAM IN THREE KANSAS CITY, KS AREA HIGH SCHOOLS	73,050.
YOUTHFRIENDS 1800 BALTIMORE, 4TH FLOOR KANSAS CITY, MO 64108	NONE 501(C)(3)	SUPPORT PROPOSAL TO ESTABLISH & RUN MATH, ENGINEERING, TECH, & SCIENCE HUB	23,750.
YU, JIFENG UNIVERSITY OF NEVADA-LAS VEGAS 4505 MARYLAND PARKWAY, PO BOX 456009 LAS VEGAS, NV 89154-6009	NONE	FELLOWSHIPS FOR PH D CANDIDATES WRITING DISSERTATIONS IN ENTREPRENEURSHIP	3,000.
ZHANG, TING 412 GINKGO TERRACE, N.E. LEESBURG, VA 20176	NONE INDIVIDUAL	FELLOWSHIPS FOR PH D CANDIDATES WRITING DISSERTATIONS IN ENTREPRENEURSHIP	12,000.

RELATIONSHIP TO SUBSTANTIAL CONTRIBUTOR

AND

RECIPIENT NAME AND ADDRESS

FOUNDATION STATUS OF RECIPIENT

PURPOSE OF GRANT OR CONTRIBUTION

AMOUNT

TOTAL CONTRIBUTIONS PAID

37,478,586.

# FORM 990PF, PART XV - CONTRIBUTIONS APPROVED FOR FUTURE PAYMENT

#### \_\_\_\_\_\_

	RELATIONSHIP	TO	SUBSTANTIAL	CONTRIBUTOR
--	--------------	----	-------------	-------------

AND

RECIPIENT NAME AND ADDRESS	FOUNDATION STATUS OF RECIPIENT	PURPOSE OF GRANT OR CONTRIBUTION	AMOUNT 
UNIVERSITY OF ILLINOIS - CHAMPAIGN-URBANA 109 COBLE HALL HALL 801 S. WRIGHT STREET CHAMPAIGN, IL 61820	NONE EDUCATION INSTITUTION	MAKE ENTREPRENEURSHIP EDUCATION AVAILABLE THROUGH KAUFFMAN CAMPUSES	1,047,102.
THE UNIVERSITY OF NORTH CAROLINA KENAN INSTITUTE OF PRIVATE ENTERPRISE CAMPUS BOX 3440 CHAPEL HILL, NC 27599-3440	NONE EDUCATION INSTITUTION	MAKE ENTREPRENEURSHIP EDUCATION AVAILABLE THROUGH KAUFFMAN CAMPUSES	1,432,370.
WU, GERALDINE A. NYU STERN SCHOOL OF BUSINESS 44 WEST FOURTH STREET, KMC 7-63 NEW YORK, NY 10012	NONE INDIVIDUAL	FELLOWSHIPS FOR PH.D. CANDIDATES WRITING DISSERTATIONS IN ENTREPRENEURSHIP.	3,000.
RENKO, ANNA-MAIJA 2445 LAKE PANCOAST DR., APT. C MIAMI BEACH, FL 33140	NONE INDIVIDUAL	FELLOWSHIPS FOR PH.D. CANDIDATES WRITING DISSERTATIONS IN ENTREPRENEURSHIP	3,000.
HE, SHAN 1 BILLINGS PK NEWTON, MA 02458	NONE INDIVIDUAL	FELLOWSHIPS FOR PH.D. CANDIDATES WRITING DISSERTATIONS IN ENTREPRENEURSHIP	3,000.
UNIVERSITY OF ARIZONA FOUNDATION 888 N. EUCLID AVE., RM. 204 PO BOX 210158 TUCSON, AZ 85721	NONE EDUCATION INSTITUTION	SUPPORT THE DEVELOPMENT OF A NEW MODEL FOR ADVANCING UNIVERSITY INNOVATIONS	117,266.
THE UNIVERSITY OF TEXAS - AUSTIN MCCOMBS SCHOOL OF BUSINESS FINANCE DEPARTMENT B6600, 1 UNIVERSITY STATION	NONE EDUCATION INSTITUTION	SUPPORT "YOUNG LEADERS ENTREPRENEURIAL ACADEMY" PREPARES HS STUDENTS FOR UNIV APPLICATION	30,000.

AUSTIN, TX 78712-1179

## FORM 990PF, PART XV - CONTRIBUTIONS APPROVED FOR FUTURE PAYMENT

#### 

# RELATIONSHIP TO SUBSTANTIAL CONTRIBUTOR

#### AND TRUOMA RECIPIENT NAME AND ADDRESS FOUNDATION STATUS OF RECIPIENT PURPOSE OF GRANT OR CONTRIBUTION \_\_\_\_\_ -----SUPPORT THE EXISTING INFRASTRUCTURE & ADVANCE 5,000. NONE NATIONAL CENTER FOR WOMEN AND INFO TECHNOLOGY UNIVERSITY OF COLORADO 501(C)(3) WOMEN'S PARTICIPATION IN INFO TECH ESHIP CAMPUS BOX 322 BOULDER, CO 80309-0322 FELLOWSHIPS FOR PH.D. CANDIDATES WRITING 3,000. HALLEN, BENJAMIN NONE INDIVIDUAL DISSERTATIONS IN ENTREPRENEURSHIP 866 ROBLE AVE., UNIT #4 MENLO PARK, CA 94025 NONE FELLOWSHIPS FOR PH.D. CANDIDATES WRITING 3,000. DAVIS, AMY E. 18325 DEER TRAIL INDIVIDUAL DISSERTATIONS IN ENTREPRENEURSHIP ALPHARETTA, GA 30004 FELLOWSHIPS FOR PH.D. CANDIDATES WRITING 3,000. NONE KHANNA, POONAM INDIVIDUAL DISSERTATIONS IN ENTREPRENEURSHIP 3401 RED RIVER #105 AUSTIN, TX 78705 FELLOWSHIPS FOR PH.D. CANDIDATES WRITING 3,000. KOCORNIK-MINA, ADRIANA NONE DISSERTATIONS IN ENTREPRENEURSHIP INDIVIDUAL 106 PHILADELPHIA AVE. TAKOMA PARK, MD 20912 FELLOWSHIPS FOR PH.D. CANDIDATES WRITING 3,000. NONE NANDA, RAMANA DISSERTATIONS IN ENTREPRENEURSHIP 14 WARE STREET, #42 INDIVIDUAL CAMBRIDGE, MA 02138 FELLOWSHIPS FOR PH.D. CANDIDATES WRITING 3,000. NONE BASU, SANDIP DISSERTATIONS IN ENTREPRENEURSHIP 4200 MARY GATES DR. NE INDIVIDUAL APT. M203 SEATTLE, WA 98105 NONE FELLOWSHIPS FOR PH.D. CANDIDATES WRITING 3,000. ROUSSANOV, NIKOLAI L. 5020 S. LAKE SHORE DRIVE INDIVIDUAL DISSERTATIONS IN ENTREPRENEURSHIP

APT. 2816

CHICAGO, IL 60615

# FORM 990PF, PART XV - CONTRIBUTIONS APPROVED FOR FUTURE PAYMENT

# RELATIONSHIP TO SUBSTANTIAL CONTRIBUTOR

RECIPIENT NAME AND ADDRESS	FOUNDATION STATUS OF RECIPIENT	PURPOSE OF GRANT OR CONTRIBUTION	AMOUNT
SAUERMANN, HENRY 2505 KILGORE AVENUE APARTMENT A RALEIGH, NC 27607	NONE INDIVIDUAL	FELLOWSHIPS FOR PH.D. CANDIDATES WRITING DISSERTATIONS IN ENTREPRENEURSHIP	3,000.
MINDRUTA, CONSTANTA 312 WEST CLARK APT. 202 CHAMPAIGN, IL 61820	NONE	FELLOWSHIPS FOR PH.D. CANDIDATES WRITING DISSERTATIONS IN ENTREPRENEURSHIP	3,000.
YUSUF, JUITA-ELENA (WIE) 123 VIRGINIA AVENUE LEXINGTON, KY 40508	NONE	FELLOWSHIPS FOR PH.D. CANDIDATES WRITING DISSERTATIONS IN ENTREPRENEURSHIP	3,000.
BENGTSSON, LARS OLA 1317 W. ADDISON APT. 2A CHICAGO, IL 60613	NONE INDIVIDUAL	FELLOWSHIPS FOR PH.D. CANDIDATES WRITING DISSERTATIONS IN ENTREPRENEURSHIP	3,000.
THE BOARD OF TRUSTEES OF THE LELAND STANFORD JUNIOR UNIVERSITY 651 SERRA STREET, SUITE 220 STANFORD, CA 94305-6203	NONE 501(C)(3)	SUPPORT A RESEARCH STUDY THAT ANALYZES THE MANAGEMENT PRACTICES IN ENTREPRENEURIAL FIRMS	70,833.
BLUE VALLEY SCHOOL DISTRICT 15020 METCALF AVENUE P. O. BOX 23901 OVERLAND PARK, KS 66283-0901	NONE EDUCATION INSTITUTION	SUPPORT A 3-YEAR INITIATIVE WITH 13 KC SCHOOL DIST TO ADVANCE MATH & SCIENCE ACHIEVEMENT IN K-12	778,275.
DE SOTO UNIFIED SCHOOL DISTRICT #232 35200 WEST 91ST STREET DE SOTO, KS 66018	NONE EDUCATION INSTITUTION	SUPPORT A 3-YEAR INITIATIVE WITH 13 KC SCHOOL DIST TO ADVANCE MATH & SCIENCE ACHIEVEMENT IN K-12	587,500.

# RELATIONSHIP TO SUBSTANTIAL CONTRIBUTOR

AND
-----

RECIPIENT NAME AND ADDRESS	FOUNDATION STATUS OF RECIPIENT	PURPOSE OF GRANT OR CONTRIBUTION	AMOUNT	
DIOCESE OF KANSAS CITY-ST. JOSEPH 300 EAST 36TH ST. P. O. BOX 419037 KANSAS CITY, MO 64141-6037	NONE RELIGIOUS	SUPPORT A 3-YEAR INITIATIVE WITH 13 KC SCHOOL DIST TO ADVANCE MATH & SCIENCE ACHIEVEMENT IN K-12	723,966.	
HICKMAN MILLS C-1 SCHOOL DISTRICT ADMINISTRATION CENTER 9000 OLD SANTA FE RD. KANSAS CITY, MO 64138-3913	NONE EDUCATION INSTITUTION	SUPPORT A 3-YEAR INITIATIVE WITH 13 KC SCHOOL DIST TO ADVANCE MATH & SCIENCE ACHIEVEMENT IN K-12	734,146.	
NORTH KANSAS CITY SCHOOL DISTRICT #74 2000 NE 46TH STREET KANSAS CITY, MO 64116-2099	NONE EDUCATION INSTITUTION	SUPPORT A 3-YEAR INITIATIVE WITH 13 KC SCHOOL DIST TO ADVANCE MATH & SCIENCE ACHIEVEMENT IN K-12	912,500.	
SPRING HILL UNIFIED SCHOOL DISTRICT NO. 230 101 EAST SOUTH STREET SPRING HILL, KS 66003-0514	NONE EDUCATION INSTITUTION	SUPPORT A 3-YEAR INITIATIVE WITH 13 KC SCHOOL DIST TO ADVANCE MATH & SCIENCE ACHIEVEMENT IN K-12	419,984.	
WEST PLATTE CO. R-II SCHOOL DISTRICT 1103 WASHINGTON WESTON, MO 64098-1048	NONE EDUCATION INSTITUTION	SUPPORT A 3-YEAR INITIATIVE WITH 13 KC SCHOOL DIST TO ADVANCE MATH & SCIENCE ACHIEVEMENT IN K-12	338,111.	
OHIO STATE UNIVERSITY, FISHER COLLEGE OF BUSINESS 256 FISHER HALL 2100 NEIL AVE. COLUMBUS, OH 43210-1144	NONE EDUCATION INSTITUTION	SUPPORT A MULTIDISCIPLINARY RESEARCH CONFERENCE & MANUSCRIPT SEMINAR IN ESHIP	54,300.	
REGENTS OF THE UNIVERSITY OF CALIFORNIA DEPARTMENT OF ECONOMICS	NONE 501(C)(3)	SUPPORT ANALYSIS OF "NATIONAL ESTABLISHMENT TIME-SERIES" & SMALL BUS IMPACT ON JOB CREATION	76,028.	

3151 SOCIAL SCIENCE PLAZA IRVINE, CA 92697-5100

### 

RELATIONSHIP	TO	SUBSTANTIAL	CONTRIBUTOR

RECIPIENT NAME AND ADDRESS	AND FOUNDATION STATUS OF RECIPIENT	PURPOSE OF GRANT OR CONTRIBUTION	AMOUNT
MIT ENTERPRISE FORUM INC 201 VASSAR STREET BUILDING W59-230 CAMBRIDGE, MA 02139	NONE 501(C)(3)	TO DEVELOP A NATIONAL ENTREPRENUERIAL ECOSYSTEM FOR HIGH-TECH/LIFE-SCIENCE ENTREPRENUERS	60,630.
SYRACUSE UNIVERSITY 900 S. CROUSE AVE. CROUSE HINDS HALL, SUITE 600 SYRACUSE, NY 13244	NONE EDUCATION INSTITUTION	MAKE ENTREPRENEURSHIP EDUCATION AVAILABLE IN THE UNIVERSITY THROUGH KAUFFMAN CAMPUSES	3,000,000.
UNIVERSITY OF WISCONSIN - MADISON 161 BASCOM HALL 500 LINCOLN DRIVE MADISON, WI 53706-1380	NONE EDUCATION INSTITUTION	MAKE ENTREPRENEURSHIP EDUCATION AVAILABLE IN THE UNIVERSITY THROUGH KAUFFMAN CAMPUSES	5,000,000.
REGENTS OF THE UNIVERSITY OF MINNESOTA 450 MCNAMARA ALUMNI CENTER 200 OAK STREET S.E. MINNEAPOLIS, MN 55455	NONE 501(C)(3)	SUPPORT TO IDENTIFY EFFECTIVENESS OF PRIVATE SECTOR ESHIP EDUC ORGS TO APPLY TO CHARTER SCHOOLS	140,000.
GEORGETOWN UNIVERSITY BOX 571789, 204 HEALY HALL 37TH & O STREETS, NW WASHINGTON, DC 20057	NONE EDUCATION INSTITUTION	MAKE ENTREPRENEURSHIP EDUCATION AVAILABLE IN THE UNIVERSITY THROUGH KAUFFMAN CAMPUSES	3,000,000.
SME EDUCATION FOUNDATION ONE SME DRIVE PO BOX 930 DEARBORN, MI 48121-0930	NONE 501(C)(3)	SUPPORT THE EXPANSION OF QUALITY SUMMER SCIENCE ENRICHMENT PROGRAMS IN GREATER KC	25,000.
CARNEGIE FDN FOR THE ADVANCEMENT OF TEACHING 51 VISTA LANE	NONE 501(C)(3)	STUDY TO IDENTIFY APPROACHES TO INTEGRATING PREP FOR ESHIP WITH LIBERAL ARTS/UNDERGRAD BUS ED	75,000.

STANFORD, CA 94305

#### 

#### RELATIONSHIP TO SUBSTANTIAL CONTRIBUTOR

RECIPIENT NAME AND ADDRESS	FOUNDATION STATUS OF RECIPIENT	PURPOSE OF GRANT OR CONTRIBUTION	AMOUNT
GREATER KANSAS CITY COOPERATING SCHOOL DISTRICTS BELTON SCHOOL DISTRICT 110 W. WALNUT BELTON, MO 64012	NONE EDUCATION INSTITUTION	DEVELOP GOVERNANCE STRUCTURE & INITIATIVES OF COOPERATING SCHOOL DISTRICTS OF GREATER KC	100,000.
CASE WESTERN RESERVE UNIVERSITY 266 PETER B. LEWIS BUILDING 11119 BELLFLOWER RD. CLEVELAND, OH 44106-7235	NONE EDUCATION INSTITUTION	RESEARCH THE EFFECTS OF INTERVENTION DESIGNED TO STREAMLINE FINANCIAL-AID APPLICATION PROCESS	140,000.
JAMES DICK FOUNDATION FOR THE PERFORMING ARTS PO BOX 89 ROUND TOP, TX 78954-0089	NONE 501(C)(3)	SUPPORT AN ENTREPRENEURIAL LEADERSHIP SEMINAR FOR FINE ARTS FACULTY AT THE INTL FESTIVAL-INSTIT	50,375.
CURATORS OF THE UNIVERSITY OF MISSOURI 3212 LEMONE INDUSTRIAL BLVD. COLUMBIA, MO 65201	NONE 501 (C) (3)	IDENTIFY EDUCATIONAL PROJECTS THAT CAN BE ENHANCED THRU INTERNET2 CONNECTIVITY	70,690.
NATIONAL PUBLIC RADIO, INC. 635 MASSACHUSETTS AVENUE, N.W. WASHINGTON, DC 20001-3753	NONE 501 (C) (3)	SUPPORT FOR COVERAGE OF SMALL BUSINESS ENTREPRENEURSHIP & GENERAL OPERATING SPONSORSHIP	494,000.
NATIONAL ACADEMY OF SCIENCES 500 FIFTH STREET, NW WASHINGTON, DC 20001	NONE 501(C)(3)	WORKSHOP THAT EXPLORES HOW RESEARCHERS ACCESS STUDENT ADMIN RECORDS WHILE PROTECTING PRIVACY	125,000.
NEW YORK UNIVERSITY DEPARTMENT OF SOCIOLOGY	NONE EDUCATION INSTITUTION	SUPPORT A NATIONAL SURVEY OF TEACHER ADMINISTRATORS ON HOW LAW AFFECTS SCHOOL PRACTICES	92,400.

295 LAFAYETTE ST., ROOM 4146

NEW YORK, NY 10003

\_\_\_\_\_\_

# RELATIONSHIP TO SUBSTANTIAL CONTRIBUTOR AND

RECIPIENT NAME AND ADDRESS	FOUNDATION STATUS OF RECIPIENT	PURPOSE OF GRANT OR CONTRIBUTION	AMOUNT	
SPRINGFIELD TECHNICAL COMMUNITY COLLEGE FOUNDATION ONE ARMORY SQUARE PO BOX 9000 SPRINGFIELD, MA 01102-9000	NONE 501(C)(3)	SUPPORT "NATIONAL ASSOCIATION FOR COMMUNITY COLLEGE ENTREPRENEURSHIP" CONFERENCE	149,500.	
KANSAS ASSOCIATION OF TEACHERS OF SCIENCE INC 2303 TIMBER DRIVE HAYS, KS 67601	NONE 501 (C) (3)	IMPROVE THE PREPARATION AND RETENTION OF KS SCIENCE TEACHERS & STRENGTHEN ORGANIZ CAPACITY	13,850.	
GREATER KANSAS CITY HISPANIC COLLABORATIVE 1600 BALTIMORE AVE., SUITE 250 KANSAS CITY, MO 64108	NONE 501(C)(3)	SUPPORT FOR THE BIZFEST COMPETITION IN KANSAS CITY, MISSOURI, IN 2006, 2007, AND 2008	15,000.	
THE ASPEN INSTITUTE, INC. ONE DUPONT CIRCLE, NW SUITE 700 WASHINGTON, DC 20036-1133	NONE 501(C)(3)	SUPPORT THE ASPEN INSTITUTE SEMINARS FOR MID-AMERICA FOUND CEOS	15,000.	
KANSAS ASSOCIATION OF TEACHERS OF MATHEMATICS PO BOX 283 NESS CITY, KS 67560	NONE 501(C)(3)	IMPROVE THE PREPARATION AND RETENTION OF KS MATH TEACHERS & STRENGTHEN ORGANIZATIONAL CAPACITY	11,200.	
GEORGIA TECH RESEARCH CORPORATION OFFICE OF SPONSORED PROGRAMS 505 TENTH STREET ATLANTA, GA 30332-0420	NONE 501(C)(3)	SUPPORT RESEARCH CONFERENCE ON TECHNOLOGY ENTREPRENUERSHIP FOCUSED TO YOUNG SCHOLARS	20,000.	
OREGON STATE UNIVERSITY, COLLEGE OF BUSINESS 228 CASCADES HALL 2600 NW COLLEGE WAY	NONE EDUCATION INSTITUTION	SUPPORT RESEARCH ON THE IMPACT OF AN INDIVIDUAL'S LIQUIDITY ON ENTREPRNEURIAL DECISIONS	22,600.	

BEND, OR 97701-5998

\_\_\_\_\_\_

# RELATIONSHIP TO SUBSTANTIAL CONTRIBUTOR

AND

RECIPIENT NAME AND ADDRESS FOUNDATION STATUS OF RECIPIENT		PURPOSE OF GRANT OR CONTRIBUTION	AMOUNT	
DRUCKER, JOSHUA M. 101-A1 THOMAS LANE CARRBORO, NC 27510	NONE	FELLOWSHIPS FOR PH.D. CANDIDATES WRITING DISSERTATIONS IN ENTREPRENEURSHIP	3,000.	
CHEN, PAO-LIEN 1732 LINCOLN PL., APT. #1 CHAMPAIGN, IL 61821	NONE	FELLOWSHIPS FOR PH.D. CANDIDATES WRITING DISSERTATIONS IN ENTREPRENEURSHIP	3,000.	
RIDER, CHRISTOPHER I. 1797 SHATTUCK AVE., #203 BERKELEY, CA 94709	NONE INDIVIDUAL	FELLOWSHIPS FOR PH.D. CANDIDATES WRITING DISSERTATIONS IN ENTREPRENEURSHIP	3,000.	
ZHANG, TING 412 GINKGO TERRACE, N.E. LEESBURG, VA 20176	NONE	FELLOWSHIPS FOR PH.D. CANDIDATES WRITING DISSERTATIONS IN ENTREPRENEURSHIP	3,000.	
LEE, MARLENA 3660 N. LAKE SHORE DRIVE UNIT #2006 CHICAGO, IL 60613	NONE	FELLOWSHIPS FOR PH.D. CANDIDATES WRITING DISSERTATIONS IN ENTREPRENEURSHIP	3,000.	
KLEINBAUM, ADAM HARVARD BUSINESS SCHOOL SOLDIERS FIELD ROAD, GALLATIN HALL K BOSTON, MA 02163	NONE	FELLOWSHIPS FOR PH.D. CANDIDATES WRITING DISSERTATIONS IN ENTREPRENEURSHIP	3,000.	
KRISHNAN, KARTHIK BOSTON COLLEGE, FULTON 330 140 COMMONWEALTH AVENUE CHESTNUT HILL, MA 02467	NONE INDIVIDUAL	FELLOWSHIPS FOR PH.D. CANDIDATES WRITING DISSERTATIONS IN ENTREPRENEURSHIP	3,000.	
MESSERSMITH, JAKE UNIVERSITY OF KANSAS, SUMMERFIELD HALL 1300 SUNNYSIDE AVENUE LAWRENCE, KS 66045	NONE INDIVIDUAL	FELLOWSHIPS FOR PH.D. CANDIDATES WRITING DISSERTATIONS IN ENTREPRENEURSHIP	3,000.	

#### 

## RELATIONSHIP TO SUBSTANTIAL CONTRIBUTOR

R	A.T	n	

RECIPIENT NAME AND ADDRESS FOUNDATION STATUS OF RECIPIENT		PURPOSE OF GRANT OR CONTRIBUTION	AMOUNT 	
HESS, ANDREW 550 S. CANDLER STREET DECATUR, GA 30030	NONE INDIVIDUAL	FELLOWSHIPS FOR PH.D. CANDIDATES WRITING DISSERTATIONS IN ENTREPRENEURSHIP	3,000.	
MOLLICK, ETHAN 130 RICHDALE AVENUE CAMBRIDGE, MA 02140	NONE INDIVIDUAL	FELLOWSHIPS FOR PH.D. CANDIDATES WRITING DISSERTATIONS IN ENTREPRENEURSHIP	3,000.	
PARK, SANGCHAN 121 PLEASANT GROVE RD. #607, HASBROUCK APTS. ITHACA, NY 14850	NONE INDIVIDUAL	FELLOWSHIPS FOR PH.D. CANDIDATES WRITING DISSERTATIONS IN ENTREPRENEURSHIP	3,000.	
MOON, CHRISTINA YALE UNIVERSITY, DPT OF ANTHROPOLOGY PO BOX 208277 NEW HAVEN, CT 06520	NONE INDIVIDUAL	FELLOWSHIPS FOR PH.D. CANDIDATES WRITING DISSERTATIONS IN ENTREPRENEURSHIP	3,000.	
NEUMAN, ERIC 1735 WELDON BLVD. ANN ARBOR, MI 48103	NONE INDIVIDUAL	FELLOWSHIPS FOR PH.D. CANDIDATES WRITING DISSERTATIONS IN ENTREPRENEURSHIP	3,000.	
RIDEOUT, ELAINE C. 2513 STAFFORD AVE. RALEIGH, NC 27607	NONE	FELLOWSHIPS FOR PH.D. CANDIDATES WRITING DISSERTATIONS IN ENTREPRENEURSHIP	3,000.	
EESLEY, CHARLES 70 PACIFIC ST. #811 CAMBRIDGE, MA 02139	NONE	FELLOWSHIPS FOR PH.D. CANDIDATES WRITING DISSERTATIONS IN ENTREPRENEURSHIP	3,000.	
GEORGE MASON UNIVERSITY 4400 UNIVERSITY DRIVE, MSN 4C6 FAIRFAX, VA 22030-4444	NONE EDUCATION INSTITUTION	SUPPORT FOR MULTI-ETHNIC RESEARCH STUDY OF ENTREPRENEURIAL CAPACITY OF IMMIGRANT GROUPS	14,366.	

#### \_\_\_\_\_\_\_

# RELATIONSHIP TO SUBSTANTIAL CONTRIBUTOR

RECIPIENT NAME AND ADDRESS	RELATIONSHIP TO SUBSTANTIAL CONTRIBUTOR  AND  FOUNDATION STATUS OF RECIPIENT	PURPOSE OF GRANT OR CONTRIBUTION	AMOUNT
UNIVERSITY OF WASHINGTON SCHOOL OF BUSINESS ADMINISTRATION BOX 353200 SEATTLE, WA 98195-3200	NONE EDUCATION INSTITUTION	SUPPORT PARTICIP BY YOUNG SCHOLARS IN WEST COAST RESEARCH SYMPOSIUM ON TECH ENTREPR	15,000.
WAKE FOREST UNIVERSITY BABCOCK GRADUATE SCHOOL OF MANAGEMENT P.O. BOX 7659 WINSTON-SALEM, NC 27109-7659	NONE EDUCATION INSTITUTION	SUPPORT TO MAKE ENTREPRENEURSHIP AVAILABLE ACROSS CAMPUS TO STUDENTS IN EVERY FIELD OF STUDY	644,513.
ACADEMY OF MANAGEMENT, INC. PO BOX 3020 BRAIRCLIFF MANOR, NY 10510-8020	NONE 501(C)(3)	SUPPORT A PROFESSIONAL DEVELOP PROGRAM FOR DOCTORAL STUDENTS IN ENTREPRENEURSHIP	43,970.
SCIENCE TEACHERS OF MISSOURI 802 TESON RD. HAZELWOOD, MO 63042	NONE 501(C)(3)	IMPROVE THE PREPARATION AND RETENTION OF MO SCIENCE TEACHERS STRENGTHEN ORGANIZ. CAPACITY	3,000.
UNIVERSITY OF KANSAS CENTER FOR RESEARCH, INC. YOUNGBERG HALL 2385 IRVING HILL ROAD LAWRENCE, KS 66045-7563	NONE 501(C)(3)	SUPPORT A SURVEY OF ALUMNI OF ENTREPR PROGRAM FROM 6 UNIVERSITIES TO UNDERSTAND THE OUTCOMES	6,617.
NATIONAL OPINION RESEARCH CENTER UNIVERSITY OF CHICAGO 1350 CONNECTICUT AVE., NW, SUITE 500 WASHINGTON, DC 20036	NONE 501(C)(3)	SUPPORT A REMOTE ACCESS MANAGEMENT SYSTEM FOR ANALYZING BUSINESS LEVEL MICRODATA	34,210.
SPRINGFIELD TECHNICAL COMMUNITY COLLEGE FOUNDATION	NONE	SUPPORT THE SYMPOSIUM FOR PROF DEVELOP OF	5,000.

ONE ARMORY SQUARE

SPRINGFIELD, MA 01102-9000

PO BOX 9000

501 (C) (3)

COMMUNITY COLLEGE FACULTY IN ESHIP EDUCATION

#### -----

RELATIONSHIP	TO	SUBSTANTIAL	CONTRIBUTOR
		AND	

RECIPIENT NAME AND ADDRESS FOUNDATION STATUS OF RECIPIENT		PURPOSE OF GRANT OR CONTRIBUTION	AMOUNT	
FLORIDA ATLANTIC UNIVERSITY BOARD OF TRUSTEES COLLEGE OF BUSINESS 777 GLADES ROAD BOCA RATON, FL 33431	NONE EDUCATION INSTITUTION	SUPPORT SCHOLARLY RESEARCH FORUMS ON SMALL BUSINESS AND ENTREPRENEURSHIP ISSUES	20,000.	
BABSON COLLEGE ARTHUR M. BLANK CENTER FOR ENTREPRENEURSHIP 231 FOREST STREET BABSON PARK, MA 02457-0310	NONE EDUCATION INSTITUTION	SUPPORT FOR YOUNG SCHOLARS TO PARTICIPATE IN DOCTORAL CONSORTIUM ON ENTREPRENEURSHIP	25,000.	
NATIONAL ACADEMY OF SCIENCES 500 FIFTH STREET, NW WASHINGTON, DC 20001	NONE 501(C)(3)	SUPPORT SYNTHESIS OF RESEARCH ON EARLY CHILDHOOD LEARNING OF MATHEMATICS	10,000.	
MINORITY BUSINESS ALLIANCE 2600 COMMERCE TOWER 911 MAIN STREET KANSAS CITY, MO 64105-2049	NONE 501(C)(3)	SUPPORT TO HELP MINORITY BUSINESSES GROW USING BIZTRAKKER & RESOURCE NAVIGATOR	25,000.	
GREATER KANSAS CITY HISPANIC COLLABORATIVE 1600 BALTIMORE AVE., SUITE 250 KANSAS CITY, MO 64108	NONE 501(C)(3)	PROMOTE AND ACCELERATE ENTREPRENEURSHIP AMONG THE KANSAS CITY LATINO COMMUNITY	25,000.	
UNIVERSITY OF ILLINOIS - CHICAGO 601 SOUTH MORGAN STREET SUITE 709, MC 244 CHICAGO, IL 60607-7107	NONE EDUCATION INSTITUTION	SUPPORT RESEARCH CONFERENCES IN 2007-2009 ON ENTREPRENEURIAL MARKETING	55,770.	
FIRST STEP FUND 4747 TROOST AVENUE	NONE 501(C)(3)	SUPPORT TRANS OF FIRST STEP FASTTRAC & DEV. YOUR FAMILY CHILD CARE BUS. PROGRAMS FOR NAT DISTR	216,500.	

KANSAS CITY, MO 64110-1727

# 

RELATIONSHIP	TO	SUBSTANTIAL	CONTRIBUTOR
		AND	

RECIPIENT NAME AND ADDRESS	FOUNDATION STATUS OF RECIPIENT	PURPOSE OF GRANT OR CONTRIBUTION	AMOUNT
WASHINGTON UNIVERSITY OLIN SCHOOL OF BUSINESS SIMON HALL 117, CAMPUS BOX 1133 ST. LOUIS, MO 63130-4899	NONE EDUCATION INSTITUTION	SUPPORT "PANEL STUDY ON ESHIP DYNAMICS" TO STUDY NASCENT ENTREPRENEURS & PROCESS OF ESHIP	354,258.
INITIATIVE FOR A COMPETITIVE INNER CITY INC 727 ATLANTIC AVENUE 6TH FLOOR, SUITE 600 BOSTON, MA 02111	NONE 501(C)(3)	CREATE HEALTHY URBAN COMMUNITIES AND GENERATE INCOME AND ASSET OPPORT FOR LOW-INCOME RESIDENTS	37,500.
DUKE UNIVERSITY, SCHOOL OF LAW 201 W. MAIN STREET SUITE 202D DURHAM, NC 27701	NONE EDUCATION INSTITUTION	SUPPORT RESEARCH EXAMINING THE USE OF PATENTS BY UNIVERSITIES IN THE TRANSFER OF SOFT TECH	39,300.
SPARROW COMMUNITY DEVELOPMENT CORPORATION 3400 THE PASEO KANSAS CITY, MO 64109	NONE 501(C)(3)	SUPPORT IMPLEMENTATION OF THE EXPEDITIONARY LEARNING OUTWARD BOUND SCHOOL REFORM MODEL	60,000.
SCUOLA VITA NUOVA 544 WABASH AVENUE KANSAS CITY, MO 64124	NONE 501(C)(3)	SUPPORT IMPLEMENTATION OF THE EXPEDITIONARY LEARNING OUTWARD BOUND SCHOOL REFORM MODEL	60,000.
URBAN COMMUNITY LEADERSHIP ACADEMY 1524 PASEO KANSAS CITY, MO 64108	NONE 501(C)(3)	SUPPORT IMPLEMENTATION OF THE EXPEDITIONARY LEARNING OUTWARD BOUND SCHOOL REFORM MODEL	60,000.
WEST PLATTE CO. R-II SCHOOL DISTRICT WEST PLATTE ELEMENTARY 1025 WASHINGTON	NONE 501(C)(3)	SUPPORT IMPLEMENTATION OF THE EXPEDITIONARY LEARNING OUTWARD BOUND SCHOOL REFORM MODEL	60,000.

WESTON, MO 64098

#### \_\_\_\_\_\_\_

RELATIONSHIP	TO	SUBSTANTIAL	CONTRIBUTOR
		AND	

RECIPIENT NAME AND ADDRESS	FOUNDATION STATUS OF RECIPIENT	PURPOSE OF GRANT OR CONTRIBUTION	AMOUNT	
WEST PLATTE CO. R-II SCHOOL DISTRICT WEST PLATTE JRSR. HIGH 935 WASHINGTON WESTON, MO 64098	NONE 501(C)(3)	SUPPORT IMPLEMENTATION OF THE EXPEDITIONARY LEARNING OUTWARD BOUND SCHOOL REFORM MODEL	60,000.	
JAZZ DISTRICT RENAISSANCE CORPORATION 1516 E. 18TH STREET KANSAS CITY, MO 64108	NONE 501 (C) (3)	SUPPORT THE MINORITY ENTREPRENEURSHIP PROGAM IN THE 18TH AND VINE HISTORIC JAZZ DISTRICT	40,000.	
NATIONAL ACADEMY OF SCIENCES POLICY AND GLOBAL AFFAIRS DIVISION 500 FIFTH STREET, NW WASHINGTON, DC 20001	NONE 501(C)(3)	SUPPORT THE NATL ACADEMY OF SCIENCES UNIV- INDUSTRY DEMONSTRATION PARTNERSHIP PROJECT	50,000.	
THOMAS B FORDHAM INSTITUTE 1701 K STREET, NW SUITE 1000 WASHINGTON, DC 20006	NONE 501(C)(3)	SUPPORT PILOT PROJECT TO RATE 50 STATES ON DEGREE OF BURDEN BY SCHOOL REGULATION	25,000.	
CORNELL UNIVERSITY DEPT OF APPLIED ECONOMICS AND MANAGEMENT 307 WARREN HALL ITHACA, NY 14853-7801	NONE EDUCATION INSTITUTION	PROVIDE TECHNICAL ADVISOR TO KAUFFMAN CAMPUSESES INITITIVE FOR USE OF ECLIPS COLLECTION	50,007.	
JUST THINK FOUNDATION 39 MESA ST., SUITE 106 SAN FRANCISCO, CA 94129	NONE 501(C)(3)	SUPPORT A YOUTH MINORITY ENTREPR PROG THAT WOULD SERVE AS A NATIONAL MODEL FOR TRAINING	51,556.	
COUNCIL OF GRADUATE SCHOOLS ONE DUPONT CIRCLE, NW, SUITE 430 WASHINGTON, DC 20036	NONE 501(C)(3)	PROMOTE ESHIP BY ENGAGING ESHIP EXPERTS TO LEAD DISCUSSIONS WITH DEANS	5,996.	

\_\_\_\_\_\_

## RELATIONSHIP TO SUBSTANTIAL CONTRIBUTOR

AND

RECIPIENT NAME AND ADDRESS	FOUNDATION STATUS OF RECIPIENT	PURPOSE OF GRANT OR CONTRIBUTION	AMOUNT	
DETROIT HISPANIC DEVELOPMENT CORPORATION 1211 TRUMBULL DETROIT, MI 48216	NONE 501(C)(3)	SUPPORT A PROG TO CREATE A NATL MODEL FOR TRAINING YOUTH TO BECOME ENTREPRENEURS	57,496.	
POLITICAL & ECONOMIC RESEARCH COUNCIL 100 EUROPA DRIVE THE EUROPA CENTER, SUITE 431 CHAPEL HILL, NC 27517	NONE 501(C)(3)	EXAMINE IMPACT OF DISASTERS ON FINANCIAL HEALTH OF SMALL BUSINESSES FOCUS ON GULF COAST	60,000.	
NATIONAL COUNCIL ON TEACHER QUALITY 1341 G STREET NW, SUITE 720 WASHINGTON, DC 20005	NONE 501 (C) (3)	STUDY MATH PREPARATION OF ELEMENTARY TEACHERS  & PUBLICATION OF STATE TEACHER POLICY YEAR BOOK	85,000.	
REGENTS OF THE UNIVERSITY OF CALIFORNIA DEPARTMENT OF ECONOMICS 443 E2 BLDG. SANTA CRUZ, CA 95064	NONE 501(C)(3)	SUPPORT REVISIONS OF A BOOK ON MINORITY ENTREPR AND THE RESEARCH AND WRITING OF MANUSCRIPT	33,785.	
JUMPSTART, INC. 737 BOLIVAR ROAD SUITE 3000 CLEVELAND, OH 44115	NONE 501(C)(3)	SUPPORT SEMINAR IN ENTREPRENUERSHIP FOR DOCTORAL STUDENTS TO DEVELOP YOUNG SCHOLARS	62,000.	
PRESIDENT AND FELLOWS OF HARVARD COLLEGE AKA HARVARD UNIVERSITY 3 GARDEN STREET CAMBRIDGE, MA 02138	NONE EDUCATION INSTITUTION	SUPPORT "THE EVALUATION EXCHANGE" A PERIODICAL FOCUSED ON ISSES AFFECTING COMMUNITIES	63,476.	
ASSOCIATION OF UNIVERSITY TECHNOLOGY MANAGERS 60 REVERE DRIVE, SUITE 500 NORTHBROOK, IL 60062	NONE 501(C)(6)	SUPPORT DATA COLLECTION & RESEARCH TO PROVIDE AN UNDERSTANDING OF ROLE OF UNIV. TECH TRANSFER	57,000.	

#### 

# RELATIONSHIP TO SUBSTANTIAL CONTRIBUTOR AND

RECIPIENT NAME AND ADDRESS	FOUNDATION STATUS OF RECIPIENT	PURPOSE OF GRANT OR CONTRIBUTION	AMOUNT	
TECHNET ALLIANCE DBA LARTA INSTITUTE 714 W. OLYMPIC BLVD, STE 750 LOS ANGELES, CA 90015	NONE 501(C)(3)	SUPPORT TO ESTABLISH STDS THAT WILL ALLOW MULTIPLE UNIVER TO WORK IN ADVANCING INNOV	55,000.	
FLORIDA INTERNATIONAL UNIVERSITY EUGENIO PINO AND FAMILY GLOBAL ENTREPR CENTER VIERTES HAUS 130, 11110 SW 11 STREET MIAMI, FL 33199	NONE EDUCATION INSTITUTION	SUPPORT A PRINCIPAL INVESTIGATOR FOR PANEL STUDY ON ENTREPRENEURIAL DYNAMICS	44,501.	
EDUCATION SECTOR 1201 CONNECTICUT AVE., NW, SUITE 850 WASHINGTON, DC 20036	NONE 501(C)(3)	SUPPORT RESEARCH OF TWO ENTREPRENEURIAL IDEAS FOR NEW SERVICES AND A CORR SOURCE OF LT SUSTAIN	7,833.	
ROCA, INC. 101 PARK STREET CHELSEA, MA 02150	NONE 501(C)(3)	SUPPORT TO INCREASE ROCA'S CAPACITY & DEVELOP SOCIAL ESHIP MODEL FOR REPLICATION TO NONPROFITS	25,000.	
COLORADO STATE UNIVERSITY, SPONSORED PROGRAMS 2002 CAMPUS DELIVERY FORT COLLINS, CO 80523-2002	NONE EDUCATION INSTITUTION	SUPPORT THE RESEARCH AND WRITING OF A BOOK ON MUSIC ENTREPRENEURSHIP.	71,640.	
WAYNE STATE UNIVERSITY 4200 FACULTY/ADMINISTRATION BUILDING DETROIT, MI 48202	NONE EDUCATION INSTITUTION	SUPPORT RESEARCH EXAMINING PERFORMANCE OF VENTURE CAPITAL FIRMS BACHING MINORITY OWNED FIRMS	47,290.	
SYRACUSE UNIVERSITY, CENTER FOR POLICY RESEARCH 426 EGGERS HALL SYRACUSE, NY 13244-1020	NONE EDUCATION INSTITUTION	EXAMINE THE GEOGRAPHY OF FEMALE ENTREPRENEURSHIP AND ITS POLICY IMPLICATIONS	48,000.	
NATIONAL ALLIANCE FOR PUBLIC CHARTER SCHOOLS 1101 14TH STREET, NW, SUITE 801 WASHINGTON, DC 20005	NONE 501 (C) (3)	ADVANCE THE CHARTER SCHOOL MOVEMENT IN MO, KS AND NATIONALLY TO PROVIDE BETTER SCHOOL	50,000.	

#### 

# RELATIONSHIP TO SUBSTANTIAL CONTRIBUTOR AND

RECIPIENT NAME AND ADDRESS	FOUNDATION STATUS OF RECIPIENT	PURPOSE OF GRANT OR CONTRIBUTION	AMOUNT 	
US FOUNDATION FOR THE INSPIRATION & RECOGNITION OF SCIENCE & TECHNOLOGY 200 BEDFORD STREET MANCHESTER, NH 03101	NONE 501 (C) (3)	SUPPORT THE EXPANSION OF THE MIDDLE SCHOOL LEGO LEAGUE COMPETITION TEAMS IN KC METRO	12,389.	
RUTGERS THE STATE UNIVERSITY SCHOOL OF BUSINESS-CAMDEN 406 PENN STREET CAMDEN, NJ 08102	NONE EDUCATION INSTITUTION	REVISE, MAINTAIN, AND DISTRIBUTE THE NEW YOUTH ENTREPRENEUR CURRICULUM	10,000.	
THE BOARD OF TRUSTEES OF THE LELAND STANFORD JUNIOR UNIVERSITY 651 SERRA STREET, SUITE 220 STANFORD, CA 94305-6203	NONE 501(C)(3)	STRENGTHEN THE CENTRAL EDITORIAL STAFF OF BMESOURCE.ORG, EXPAND ITS ONLINE COMMUNITY	100,000.	
THE COMMON GOOD INSTITUTE INC 477 MADISON AVE., 7TH FLOOR NEW YORK, NY 10022	NONE 501 (C) (3)	SUPPORT FOR EFFORTS TO REDUCE LEGAL BURDENS ON PUBLIC SCHOOLS, ENTREPRENEURS, AND BUSINESSES	100,000.	
COUNCIL FOR AID TO EDUCATION 215 LEXINGTON AVENUE, SUITE 2100 NEW YORK, NY 10016	NONE 501(C)(3)	SUPPORT IMPLEMENTATION OF THE COLLEGIATE LEARNING ASSESSMENT EVALUATION TOOL	300,000.	
RAND INSTITUTE FOR CIVIL JUSTICE 1776 MAIN STREET SANTA MONICA, CA 90407-2138	NONE 501 (C) (3)	DEVELOP AN ENTREPRENEURSHIP PUBLIC POLICY CURRICULUM FOR GRADUATE STUDENTS	100,000.	
BOARD OF TRUSTEES OF THE UNIVERSITY OF ILLINOIS URBANA- CHAMPAIGN 2001 SOUTH FIRST STREET SUITE 107, MC-683	NONE 501 (C) (3)	CREATE AN INDEX/REPOSITORY OF CORE HISTORICAL LITERATURE THAT INFLUENCES STUDY OF ENTREPR	30,268.	

CHAMPAIGN, IL 61820

#### RELATIONSHIP TO SUBSTANTIAL CONTRIBUTOR

AND

RECIPIENT NAME AND ADDRESS	FOUNDATION STATUS OF RECIPIENT	PURPOSE OF GRANT OR CONTRIBUTION	AMOUNT
NATIONAL BUREAU OF ECONOMIC RESEARCH, INC. 1050 MASSACHUSETTS AVENUE CAMBRIDGE, MA 02138-5398	NONE 501(C)(3)	SUPPORT RESEARCH PROJECTS THAT EXAMINES TAX, LEGAL, & REGULATORY BARRIERS TO ENTREPRENUERSHIP	100,000.
ANGEL CAPITAL EDUCATION FOUNDATION 8527 BLUEJACKET ST., SUITE 216 LENEXA, KS 66214	NONE 501(C)(3)	SUPPORT TO ESTABLISH AN INDEP ANGEL CAPITAL EDUC FDN WHICH DISSEMINATES INFO ABOUT ANGEL INV	500,000.
AM ENTERPRISE INSTITUTE FOR PUBLIC POLICY RESEARCH 1150 SEVENTEENTH STREET, N.W. WASHINGTON, DC 20036-6467	NONE 501(C)(3)	SUPPORT A JOURNAL PROMOTING ENTREPRENEURSHIP TITLED, THE AMERICAN: A MAGAZINE OF IDEAS	200,000.
STANFORD UNIVERSITY, STANFORD LAW SCHOOL CROWN QUADRANGLE 559 NATHAN ABBOTT WAY STANFORD, CA 94305-8610	NONE EDUCATION INSTITUTION	SUPPORT A COMPREHENSIVE INTELLECTUAL PROPERTY LITIGATION DATABASE FOR SCHOLARS & POLICY MAKERS	200,000.
NATIONAL BUREAU OF ECONOMIC RESEARCH, INC. 1050 MASSACHUSETTS AVENUE CAMBRIDGE, MA 02138-5398	NONE 501(C)(3)	SUPPORT CREATION OF A NATIONAL DATABASE OF CHAPTER 11 BANKRUPTCY FILINGS	31,350.
THE UNIVERSITY OF NORTH CAROLINA - CHAPEL HILL KENAN-FLAGLER BUSINESS SCHOOL CAMPUS BOX 3490, MCCOLL BLDG. CHAPEL HILL, NC 27599-3440	NONE 501(C)(3)	ASSESS THE SOCIAL AND FINAN IMPACTS OF BANK OF AMERICA'S CA COMM DEVELOP VENTURE FUNDS	74,799.
SANTA FE MEDIA & EDUCATION CENTER PO BOX 427 SANTA FE, NM 87504-0427	NONE 501(C)(3)	SUPPORT THE DEVELOP AND DISTRIBUTION OF MULTI MEDIA INTERACTIVE CURRIC ON THE HISTORY OF INNOV	564,000.
NATIONAL BUREAU OF ECONOMIC RESEARCH, INC. 1050 MASSACHUSETTS AVENUE CAMBRIDGE, MA 02138-5398	NONE 501(C)(3)	SUPPORT RESEARCH PROJECT EXAMINING POSITION OF AMERICAN HIGHER EDUCATION IN THE WORLD	115,335.

# RELATIONSHIP TO SUBSTANTIAL CONTRIBUTOR

AND

RECIPIENT NAME AND ADDRESS	FOUNDATION STATUS OF RECIPIENT	PURPOSE OF GRANT OR CONTRIBUTION	AMOUNT	
MASSACHUSETTS INSTITUTE OF TECH ROOM 8-403 77 MASSACHUSETTS AVE. CAMBRIDGE, MA 02139-4307	NONE 501(C)(3)	RESEARCH THE INSTITUTIONAL POLICY RESPONSE TO RISING NEED FOR STRONGER REVENUES IN UNIVERSITIES	20,000.	
HUDSON INSTITUTE, INC. 1015 15TH STREET NW, 6TH FLOOR WASHINGTON, DC 20005	NONE 501(C)(3)	SUPPORT FOR RESEARCH & EDUCATIONAL PROGRAM ON EMPLOYMENT FACTORS RELATED TO ENTREPRENEURSHIP	125,000.	(
MS FOUNDATION FOR WOMEN INC 120 WALL STREET, 33RD FLOOR NEW YORK, NY 10005	NONE 501(C)(3)	SUPPORT COLLABORATIVE FUND FOR ORGAN FOCUSED ON GROWING AND SUSTAINING WOMEN-OWNED FIRMS	20,000.	
AM ENTERPRISE INSTITUTE FOR PUBLIC POLICY RESEARCH 1150 SEVENTEENTH STREET, N.W. WASHINGTON, DC 20036-6467	NONE 501 (C) (3)	SUPPORT RESEARCH AND A BOOK THAT IDENTIFIES OBSTACLES TO ENTREPRENEURSHIP IN K-12 EDU	218,750.	
CREATIVE COMMONS CORPORATION SCIENCE COMMONS C/O MIT CSAIL BUILDING 32-386D, 32 VASSAR STREET CAMBRIDGE, MA 02139	NONE 501 (C) (3)	DEVELOP, AND IMPLEMENT TOOLS TO REDUCE THE TRANS COST OF MAT TRANSFER B/T UNIV, ENTR, INDUSTR	90,000.	
ACTON INST FOR THE STUDY OF RELIGION AND LIBERTY AND LIBERTY 161 OTTAWA AVENUE NW, SUITE 103 GRAND RAPIDS, MI 49503	NONE 501(C)(3)	SUPPORT CONFERENCE & PUBLICATIONS TO PROMOTE BENEFITS & NECESSITY OF ENTREPRENEURSHIP	150,000.	
PURDUE UNIVERSITY HOVDE HALL ROOM 200 610 PURDUE MALL	NONE EDUCATION INSTITUTION	SUPPORT TO MAKE ENTREPRENEURSHIP EDUCATION AVAILABLE ACROSS THE UNIVERSITY	1,350,000.	

WEST LAFAYETTE, IN 47907

# RELATIONSHIP TO SUBSTANTIAL CONTRIBUTOR

AND

RECIPIENT NAME AND ADDRESS	FOUNDATION STATUS OF RECIPIENT	PURPOSE OF GRANT OR CONTRIBUTION	AMOUNT	
GEORGIA TECH RESEARCH CORPORATION GEORGIA INSTITUTE OF TECHNOLOGY 505 TENTH STREET ATLANTA, GA 30332-0420	NONE 501(C)(3)	PREPARE LAW, MGMT, SCIENCE AND/OR ENGINEERING FACULTY TO TEACH TECH, ENTREPR, AND COMMERCIAL	261,577.	
UNCOMMON INDIVIDUAL FOUNDATION 795 EAST LANCASTER AVENUE, SUITE 204 VILLANOVA, PA 19085	NONE 501(C)(3)	RESEARCH & EDUCATIONAL SUPPORT FOR MENTORS & PROTEGES, AS WELL AS DEVELOPMENT OF EDUC. PROGRAMS	400,000.	
US FOUNDATION FOR THE INSPIRATION & RECOGNITION OF SCIENCE & TECHNOLOGY 200 BEDFORD STREET MANCHESTER, NH 03101	NONE 501(C)(3)	SUPPORT HIGH SCHOOL FIRST ROBOTICS TEAMS AND 2007, 2008 FIRST ROBOTICS COMPETITIONS IN KC	474,000.	
EDITORIAL PROJECTS IN EDUCATION INC 6935 ARLINGTON ROAD, SUITE 100 BETHESDA, MD 20814	NONE 501(C)(3)	SUPPORT SPECIAL COVERAGE OF MATH, SCIENCE, AND TECH IN EDUCATION WEEK AND ON EDWEEK.ORG	320,532.	
UNIVERSITY OF SOUTHERN CALIFORNIA GOULD SCHOOL OF LAW 699 EXPOSITION BLVD., 300 LOS ANGELES, CA 90017	NONE EDUCATION INSTITUTION	SUPPORT AN INTERDISCIPLINARY RESEARCH CENTER EXAMINING TOPICS OF LAW, SOCIAL STRUCT AND INNOV	450,000.	
UNIVERSITY OF ILLINOIS - URBANA-CHAMPAIGN DPT OF BUSINESS ADMIN, 339 WOHLERS HALL 1206 SOUTH SIXTH STREET CHAMPAIGN, IL 61820-6980	NONE EDUCATION INSTITUTION	SUPPORT FOR RESEARCH ON IMPLICATIONS OF ESHIP & TECH CHANGE ON FIRM & INDUSTRY EVOLUTION	190,203.	
GEORGIA RESEARCH ALLIANCE, INC. 50 HURT PLAZA, SUITE 1220 ATLANTA, GA 30303	NONE 501(C)(3)	SUPPORT A RESEARCH CONSORTIUM WITH A SMALL GRANT PROGRAM FOR ENTREPR SCHOLARS AT UNIVERSITIES	470,000.	

PURPOSE OF GRANT OR CONTRIBUTION

RECIPIENT NAME AND ADDRESS

### FORM 990PF, PART XV - CONTRIBUTIONS APPROVED FOR FUTURE PAYMENT

RELATIONSHIP	TO	SUBSTANTIAL	CONTRIBUTOR
		AND	

FOUNDATION STATUS OF RECIPIENT

NECT TENT INTER TWO NECTORS			
NEW YORK UNIVERSITY, LEONARD STERN SCHOOL OF BUSIN HENRY KAUFMAN MANAGEMENT CENTER 44 WEST FOURTH STREET, SUITE 11-55 NEW YORK, NY 10012-1126	NONE EDUCATION INSTITUTION	SUPPORT RESEARCH ON ENTREPR, THE CREATION OF DATABASES, AND THE DEVELOP OF A DRAFT CURRICULUM	252,000.
COUNCIL ON FOREIGN RELATIONS, INC. 58 EAST 68TH STREET NEW YORK, NY 10021	NONE 501 (C) (3)	SUPPORT TO WRITE BOOK AND TWO RELATED REPORTS ON THE HISTORY OF INNOVATION IN THE 1920S	262,650.
REGENTS OF THE UNIV. OF CALIFORNIA AT BERKELEY LESTER CENTER FOR ENTREPRENEURSHIP AND INNOVATION HAAS SCHOOL OF BUSINESS #1930 BERKELEY, CA 94720-1930	NONE 501(C)(3)	SUPPORT A COMPETITIVE RESEARCH PROGRAM TO ANALYZE THE CAUSES AND CONSEQ OF U.S. ENTREPR	237,164.
UNIVERSITY OF MARYLAND - BALTIMORE COUNTY OFFICE OF THE PRESIDENT, 1000 HILLTOP CIRCLE ADMINISTRATION BUILDING BALTIMORE, MD 21250	NONE EDUCATION INSTITUTION	SUPPORT TO MAKE ENTREPRENEURSHIP EDUCATION AVAILABLE ACROSS THE UNIVERSITY	1,700,000.
REGENTS OF THE UNIV. OF CALIFORNIA AT BERKELEY  BERKELEY CENTER FOR LAW & TECHNOLOGY  BOALT HALL SCHOOL OF LAW, 356 BOALT HALL  BERKELEY, CA 94720-7200		RESEARCH THE EFFECTS OF PATENT LAW AND POLICY ON ENTREPRENEURIAL ACTIVITY	350,987.
JAMES JEROME HILL REFERENCE LIBRARY 80 W. 4TH STREET ST. PAUL, MN 55102	NONE 501(C)(3)	SUPPORT THE COORD, AGGREGATION AND DISTRIB OF INFO, TOOLS FOR AN ONLINE LIBRARY FOR ENTREPRENEUR	271,750.
THE UNIVERSITY OF NORTH CAROLINA - CHAPEL HILL KENAN INSTITUTE OF PRIVATE ENTREPRENEURSHIP	NONE EDUCATION INSTITUTION	FOSTER INTERDISCIPL RESEARCH OF MINORITY ENTR SUPPORT OF ENTREPR RESEARCH AND TRAINING CENTER	217,692.

CAMPUS BOX 3440, THE KENAN CENTER CHAPEL HILL, NC 27599-3440

AMOUNT

RELATIONSHIP	TO	SUBSTANTIAL	CONTRIBUTOR
		AND	

	AND		
RECIPIENT NAME AND ADDRESS	FOUNDATION STATUS OF RECIPIENT	PURPOSE OF GRANT OR CONTRIBUTION	AMOUNT
		<del></del>	
THE UNIVERSITY OF TEXAS - EL PASO	NONE	MAKE ENTREPRENEURSHIP EDUCATION AVAILABLE	808,726.
500 WEST UNIVERSITY AVENUE	EDUCATION INSTITUTION	ACROSS THE UNIVERSITY	
EL PASO, TX 79902			
NATIONAL GOVERNORS ASSOC CENTER FOR BEST PRACTICES	NONE	SUPPORT INNOVATION AMERICA, FOCUSING ON	154,624.
444 NORTH CAPITOL STREET	501 (C) (3)	IMPROVING SCIENCE AND MATHEMATICS EDU	(
SUITE 267			
WASHINGTON, DC 20001-1512			
REGENTS OF THE UNIVERSITY OF MICHIGAN	NONE	SUPPORT FOR THE PANEL STUDY ON ENTREPR	114,325.
426 THOMPSON STREET	EDUCATION INSTITUTION	DYNAMICS, TO STUDY NASCENT ENTREPRENEURS	
ANN ARBOR, MI 48104-2321			
KANSAS CITY, KANSAS UNIFIED SCHOOL DISTRICT #500	NONE	SUPPORT A THREE-YEAR INITIATIVE INVOLVING 13	500,000.
EDUCATION CENTER	EDUCATION INSTITUTION	SCHOOL DISTRICTS TO ADVANCE MATH AND SCIENCE	
4601 STATE AVENUE, SUITE 38			
KANSAS CITY, KS 66102			
OLATHE UNIFIED SCHOOL DISTRICT 233	NONE	SUPPORT A THREE-YEAR INITIATIVE INVOLVING 13	495,246.
14160 BLACK BOB ROAD	EDUCATION INSTITUTION	SCHOOL DISTRICTS TO ADVANCE MATH AND SCIENCE	
PO BOX 2000			
OLATHE, KS 66063-2000			
ARIZONA STATE UNIVERSITY FOUNDATION	NONE	SUPPORT TO MAKE ENTREPRENEURSHIP EDUCATION	4,500,000.
OFFICE OF THE PRESIDENT	EDUCATION INSTITUTION	AVAILABLE ACROSS THE UNIVERSITY	
PO BOX 87705 TEMPE, AZ 85287			
LEVILE, NO USEUT			
NATIONAL URBAN LEAGUE INC	NONE	SUPPORT CREATION OF MULTIPLE ENTREP COACHING	614,879.
120 WALL STREET	501 (C) (3)	CENTERS THAT SUPPOR THE GROWTH OF MINORITY FIRMS	

NEW YORK, NY 10005

# RELATIONSHIP TO SUBSTANTIAL CONTRIBUTOR AND

RECIPIENT NAME AND ADDRESS	FOUNDATION STATUS OF RECIPIENT	PURPOSE OF GRANT OR CONTRIBUTION	AMOUNT	
CHILDRENS DEFENSE FUND 25 E STREET NW WASHINGTON, DC 20001	NONE 501(C)(3)	SUPPORT FREEDOM SCHOOL TRAINING, CURRICULUM, GENERAL OPERATIONS & STRATEGIES OVER 9 YEARS.	2,713,262.	
FLORIDA INTERNATIONAL UNIVERSITY EUGENIO PINO AND FAMILY GLOBAL ENTREPR CENTER VIERTES HAUS 130, 11110 SW 11 STREET MIAMI, FL 33199	NONE EDUCATION INSTITUTION	MAKE ENTREPRENEURSHIP EDUCATION AVAILABLE THROUGH KAUFFMAN CAMPUSES	1,172,734.	
HOWARD UNIVERSITY, SCHOOL OF BUSINESS 2600 SIXTH STREET NW ROOM 551 WASHINGTON, DC 20059	NONE EDUCATION INSTITUTION	SUPPORT "PANEL STUDY ON ESHIP DYNAMICS" TO STUDY NASCENT ENTREPRENEURS & PROCESS OF ESHIP	1,403,000.	
UNIVERSITY OF ROCHESTER 263 WALLIS HALL BOX 270045 ROCHESTER, NY 14627	NONE EDUCATION INSTITUTION	SUPPORT "PANEL STUDY ON ESHIP DYNAMICS" TO STUDY NASCENT ENTREPRENEURS & PROCESS OF ESHIP	1,377,000.	
UEP GULF COAST, INC. 4801 ROCKHILL ROAD KANSAS CITY, MO 64110	NONE 501(C)(3)	SUPPORT INITIATIVE TO COMBINE PRIVATE/PUBLIC NONPROFIT RESOURCES TO FOSTER MINORITY ESHIP	825,000.	
NATIONAL COUNCIL ON ECONOMIC EDUCATION 1140 AVENUE OF THE AMERICAS NEW YORK, NY 10036	NONE 501(C)(3)	SUPPORT TO MANAGE, OPERATE & DISSEMINATE KAUFFMAN YOUTH PRGMS, MINI-SOCIETY & MAKING A JOB	1,624,100.	
KAUFFMAN SCHOLARS INC 4801 ROCKHILL ROAD	NONE 501(C)(3)	SUPPORT KAUFFMAN SCHOLARS PROGRAM TO ENABLE KC URBAN STUDENTS TO PURSUE EDUC. OPPORTUNITIES	5,250,000.	

KANSAS CITY, MO 64110-2046

# RELATIONSHIP TO SUBSTANTIAL CONTRIBUTOR

AND

RECIPIENT NAME AND ADDRESS	FOUNDATION STATUS OF RECIPIENT	PURPOSE OF GRANT OR CONTRIBUTION	AMOUNT
THE UNIVERSITY OF KANSAS, CENTER FOR SCIENCE EDUC 1122 WEST CAMPUS ROAD, ROOM 121 LAWRENCE, KS 66045-3101	NONE EDUCATION INSTITUTION	SUPPORT THE ORGANIZATIONAL PHASE OF "THE KC AREA EDUCATIONAL RESEARCH CONSORTIUM"	39,795.
THE UNIVERSITY OF MISSOURI - KC DPT OF GEOSCIENCES, 420 FLARSHEIM HALL 5110 ROCKHILL RD. KANSAS CITY, MO 64110	NONE EDUCATION INSTITUTION	SUPPORT GEOWORLDS STUDY & MEASURE IMPACT OF VIRTUAL LEARNING ON STUDENTS' INTEREST IN GEOSCIE	500,000.
BONNER SPRINGS / EDWARDSVILLE SCHOOL DISTRICT 2200 S. 138TH STREET PO BOX #435 BONNER SPRINGS, KS 66012	NONE EDUCATION INSTITUTION	SUPPORT IMPLEMENTATION OF THE EXPEDITIONARY LEARNING OUTWARD BOUND SCHOOL REFORM MODEL	400,000.
CENTER SCHOOL DISTRICT, RED BRIDGE ELEMENTARY SCH 10781 OAK KANSAS CITY, MO 64114	NONE EDUCATION INSTITUTION	SUPPORT IMPLEMENTATION OF THE EXPEDITIONARY LEARNING OUTWARD BOUND SCHOOL REFORM MODEL	100,000.
THE LEARNING COOPERATIVE D.B.A KANSAS CITY ACADEMY 7933 MAIN KANSAS CITY, MO 64114	NONE 501(C)(3)	SUPPORT IMPLEMENTATION OF THE EXPEDITIONARY LEARNING OUTWARD BOUND SCHOOL REFORM MODEL	72,500.
OLATHE UNIFIED SCHOOL DISTRICT 233 14160 BLACK BOB ROAD PO BOX 2000 OLATHE, KS 66063-2000	NONE EDUCATION INSTITUTION	SUPPORT IMPLEMENTATION OF THE EXPEDITIONARY LEARNING OUTWARD BOUND SCHOOL REFORM MODEL	59,340.
DUKE UNIVERSITY TALENT IDENTIFICATION PROGRAM 1121 WEST MAIN STREET DURHAM, NC 27701	NONE EDUCATION INSTITUTION	SUPPORT 25 "NEXT GENERATION VENTURE FUND SCHOLARS" FROM THE GREATER KANSAS CITY AREA	437,130.

#### \_\_\_\_\_\_

RELATIONSHIP	TO	${\tt SUBSTANTIAL}$	${\tt CONTRIBUTOR}$
		AND	

RECIPIENT NAME AND ADDRESS	FOUNDATION STATUS OF RECIPIENT	PURPOSE OF GRANT OR CONTRIBUTION	AMOUNT
KANSAS CITY AREA TEACHERS OF MATHEMATICS UNIVERSITY OF MISSOURI - KC EDUC 309 615 E. 52ND STREET KANSAS CITY, MO 64110	NONE 501(C)(3)	IMPROVE THE PREPARATION AND RETENTION OF MATH TEACHERS IN KANSAS CITY AND STRENGTHEN KCATM	12,450.
HISPANIC ECONOMIC DEVELOPMENT CORPORATION 1427 W. 9TH STREET SUITE 201 KANSAS CITY, MO 64101	NONE 501(C)(3)	EXPAND THE BUSINESS DEVELOPMENT PROGRAM.	25,000.
THE UNIVERSITY OF KANSAS CENTER FOR SCIENCE EDUCATION 1000 SUNNYSIDE AVENUE, ROOM 3078B LAWRENCE, KS 66045-7555	NONE EDUCATION INSTITUTION	SUPPORT FOR THE UKANTEACH INITIATIVE AT KU TO SUPPLY WELL-QUALIFIED KS MATH/SCIENCE TEACHERS	129,548.
NATIONAL CENTER FOR EARTH AND SPACE SCIENCE EDUCAT 10211 WINCOPIN CIRCLE, SUITE 500 COLUMBIA, MD 21044	NONE 501(C)(3)	SUPPORT TO BUILD THE VOYAGE SCALE MODEL SOLAR SYSTEM IN KANSAS CITY, MISSOURI	165,719.
HIRAM COLLEGE PO BOX 67 HIRAM, OH 44234	NONE EDUCATION INSTITUTION	MAKE ENTREPRENEURSHIP EDUCATION AVAILABLE IN THE UNIVERSITY THROUGH KAUFFMAN CAMPUSES	450,000.
OBERLIN COLLEGE COX ADMINISTRATION BUILDING 201 70 NORTH PROFESSOR STREET OBERLIN, OH 44074-1090	NONE EDUCATION INSTITUTION	MAKE ENTREPRENEURSHIP EDUCATION AVAILABLE IN THE UNIVERSITY THROUGH KAUFFMAN CAMPUSES	521,976.
LAKE ERIE COLLEGE 391 W. WASHINGTON STREET PAINESVILLE, OH 44077	NONE EDUCATION INSTITUTION	MAKE ENTREPRENEURSHIP EDUCATION AVAILABLE IN THE UNIVERSITY THROUGH KAUFFMAN CAMPUSES	616,982.

# RELATIONSHIP TO SUBSTANTIAL CONTRIBUTOR AND

RECIPIENT NAME AND ADDRESS FOUNDATION STATUS OF RECIPIEN		PURPOSE OF GRANT OR CONTRIBUTION		
THE COLLEGE OF WOOSTER 930 COLLEGE MALL WOOSTER, OH 44691-2363	NONE EDUCATION INSTITUTION	MAKE ENTREPRENEURSHIP EDUCATION AVAILABLE IN THE UNIVERSITY THROUGH KAUFFMAN CAMPUSES	714,706.	
BALDWIN WALLACE COLLEGE 275 EASTLAND ROAD BEREA, OH 44017-2088	NONE EDUCATION INSTITUTION	MAKE ENTREPRENEURSHIP EDUCATION AVAILABLE IN THE UNIVERSISTY THROUGH KAUFFMAN CAMPUSES	741,250.	
MINORITY SUPPLIER COUNCIL 777 ADMIRAL BLVD. KANSAS CITY, MO 64106	NONE 501(C)(3)	SUPPORT AN "URBAN ENTREPRENEURSHIP PARTNERSHIP" PROCUREMENT LIAISON CENTER & TRAINING	93,750.	
THE JASON FOUNDATION FOR EDUCATION 44983 KNOLL SQUARE ASHBURN, VA 20147	NONE 501(C)(3)	EXPAND JASON PROJECT'S EXPERIENCE-BASED MIDDLE GRADES SCIENCE CURRICULUM AND PROF DEVELOP	281,850.	
THE UNIVERSITY OF MISSOURI - KC, SCH OF EDUCATION 5306 HOLMES KANSAS CITY, MO 64110-2499	NONE EDUCATION INSTITUTION	DEVELOP A PROPOSAL TO ESTABLISH/OPERATE A MATH/ENG/SCIENCE/TECH LEARNING & INNOV NETWORK	20,000.	
YOUTHFRIENDS, KANSAS CITY, MISSOURI 1800 BALTIMORE, 4TH FLOOR KANSAS CITY, MO 64108	NONE 501(C)(3)	CREATE A GREATER KC HUB FOCUSED ON MATH/ENGINEERING/TECHNOLOGY/SCIENCE CAREERS	3,336,500.	
CENTER FOR TEACHING QUALITY, INC. 500 MILLSTONE DR. SUITE 102 HILLSBOROUGH, NC 27278	NONE 501(C)(3)	SUPPORT THE EXPANSION OF THE "TEACHER LEADERS NETWORK" INTO THE STATE OF KANSAS	25,000.	
AMERICAN ASSOC FOR THE ADVANCEMENT OF SCIENCE 1200 NEW YORK AVENUE, N.W. WASHINGTON, DC 20005	NONE 501(C)(3)	DEVELOP A SEMINAR & TRAINING TO HELP SCHOOL BOARDS DESIGN POLICIES THAT FAVOR MATH & SCIENCE	94,316.	

# RELATIONSHIP TO SUBSTANTIAL CONTRIBUTOR AND

RECIPIENT NAME AND ADDRESS	FOUNDATION STATUS OF RECIPIENT	PURPOSE OF GRANT OR CONTRIBUTION	AMOUNT  250,000.	
SISTERS OF CHARITY OF LEAVENWORTH HS REDEMPTORIST 211 W. LINWOOD KANSAS CITY, MO 64111	NONE RELIGOUS	SUPPORT FOR CRISTO REY KC HIGH SCHOOL.		
ARCHDIOCESE OF KANSAS CITY IN KANSAS 12615 PARALLEL PARKWAY KANSAS CITY, KS 66109-3748	NONE 501(C)(3)	SUPPORT A 3-YEAR INITIATIVE WITH 13 KC SCHOOL DIST TO ADVANCE MATH & SCIENCE ACHIEVEMENT IN K-12	608,856.	
THE UNIVERSITY OF MISSOURI - KC, KC SOURCELINK 4747 TROOST KANSAS CITY, MO 64110-2499	NONE EDUCATION INSTITUTION	SUPPORT NATL REPLICATION OF COMMUNITY TOOLS THAT HELP ENTREPRENEURS LOCATE RESOURCES & EVENTS	72,000.	
KANSAS CITY AREA LIFE SCIENCES FOUNDATION 2405 GRAND BLVD. SUITE 500 KANSAS CITY, MO 64108	NONE 501(C)(3)	SUPPORT KC AREA LIFE SCIENCES INSTITUTE AS A LEADING RESOURCE FOR SCIENCE IN THE KC METRO	100,000.	
RAYTOWN C-2 SCHOOL DISTRICT 6608 RAYTOWN ROAD RAYTOWN, MO 64133	NONE 501(C)(3)	SUPPORT A 3-YEAR INITIATIVE WITH 13 KC SCHOOL DIST TO ADVANCE MATH & SCIENCE ACHIEVEMENT IN K-12	721,470.	
LIBERTY PUBLIC SCHOOL DISTRICT #53  NONE 650 CONISTOR LANE EDUCATION INSTITUTION LIBERTY, MO 64068-4202		SUPPORT A 3-YEAR INITIATIVE WITH 13 KC SCHOOL DIST TO ADVANCE MATH & SCIENCE ACHIEVEMENT IN K-12	574,538.	
FOUNDATION OF THE METROPOLITAN COMMUNITY COLLEGES 3200 BROADWAY KANSAS CITY, MO 64111-2429	NONE 501(C)(3)	SUPORT COORDINATION/IMPLEMENTATION OF "PROJECT LEAD THE WAY" IN 5-COUNTY METRO KC AREA	619,000.	
DRURY UNIVERSITY, MISSOURI MATH ACADEMY 900 NORTH BENTON AVE. SPRINGFIELD, MO 65802	NONE EDUCATION INSTITUTION	SUPPORT PROFESSIONAL DEVELOPMENT PROGRAM TO SERVE 150 MIDDLE SCHOOL KC METRO MATH TEACHERS	155,520.	

AND

RECIPIENT NAME AND ADDRESS	FOUNDATION STATUS OF RECIPIENT	PURPOSE OF GRANT OR CONTRIBUTION	AMOUNT
NATIONAL INSTITUTE FOR CONSTRUCTION EXCELLENCE 9229 WARD PARKWAY SUITE 270 KANSAS CITY, MO 64114	NONE 501(C)(3)	SUPPORT INFRASTRUCTURE/CAPACITY TO EXPAND "CRAYONS TO CAD" MIDDLE SCHOOL DESIGN-BUILD PROGR	50,000.
THE UNIVERSITY OF MISSOURI-ROLLA, SCHOOL OF ENGINE 101 ENGINEERING RESEARCH LABORATORY ROLLA, MO 65409-0840	NONE EDUCATION INSTITUTION	SUPPORT THE TEACHER TRAINING COMPONENT OF PROJECT LEAD THE WAY	235,000.
HARRY S. TRUMAN LIBRARY INSTITUTE 500 W. US HIGHWAY 24 INDEPENDENCE, MO 64050-1798	NONE 501(C)(3)	SUPPORT THE EDUCATIONAL & OUTREACH PROGRAMS OF HARRY S. TRUMAN PRESIDENTIAL MUSEUM AND LIBRARY	200,000.
KNOWLEDGE IS POWER PROGRAM FOUNDATION 345 SPEAR STREET SUITE 510 SAN FRANCISCO, CA 94105	NONE 501(C)(3)	SUPPORT THE DEVELOPMENT AND START-UP FOR UP TO 2 KIPP SCHOOLS IN KANSAS CITY	175,000.
KANSAS CITY FREEDOM SCHOOL INITIATIVE 1055 BROADWAY SUITE 130 KANSAS CITY, MO 64105-1595	NONE 501(C)(3)	EXPAND NUMBER OF FREEDOM SCHOOLS IN KC TO 20 BY 2009 & OPERATE 6 IN ST. LOUIS THRU 2012	4,880,000.

TOTAL CONTRIBUTIONS APPROVED

72,210,748.

# FORM 990-PF, PART XVI-A - ANALYSIS OF PROGRAM SERVICE REVENUE

DESCRIPTION	BUSINESS CODE	AMOUNT	EXCLUSION CODE	AMOUNT	RELATED OR EXEMPT FUNCTION INCOME
COD AMMA CIRCUIM 7					
SEE ATTACHMENT 7					
RETURN OF UNUSED FUN			01		2,098,371.
INTEREST FROM PRI			14		55,200.
CONTRIBUTIONS RECEIV			13		15,000.
LICENSE AGREEMENTS			01	6,750.	
ROYALTIES			15	3,764.	
OTHER REVENUE/SALES			01	68,950.	

# FORM 990-PF, PART XVI-A - ANALYSIS OF OTHER REVENUE

DESCRIPTION	BUSINESS CODE 	AMOUNT	EXCLUSION CODE	AMOUNT	RELATED OR EXEMPT FUNCTION INCOME
CURRENCY CONVER. COMMISSIONS BOND PROCEEDS BOND INCOME STATE UBIT REFUNDS			18 01 01 01	996,210. 7,212. 13000000. 2,484,075. 12,422.	
TOTALS			=	16499919.	

# 2220

# Underpayment of Estimated Tax by Corporations See separate instructions.

OMB No 1545-0142

Department of the Treasury Internal Revenue Service

► Attach to the corporation's tax return.

EWING MARION KAUFFMAN FOUNDATION

Part I Required Annual Payment

Employer identification number

43-6064859

Note: Generally, the corporation is not required to file Form 2220 (see Part II below for exceptions) because the IRS will figure any penalty owed and bill the corporation. However, the corporation may still use Form 2220 to figure the penalty. If so, enter the amount from page 2, line 34 on the estimated tax penalty line of the corporation's income tax return, but do not attach Form 2220

1	Total tax (see instructions)						1	6,297,676.
•	Total tax (see mondonono)	• •						
2 a	Personal holding company tax (Schedule PH (Form	112	0), line 26) included on line 1	2a				
t	Look-back interest included on line 1 under section	460	(b)(2) for completed long-term	ո	İ			
	contracts or section 167(g) for depreciation under	the in	come forecast method	<u>2b</u>				
_	Condition Follows to the following finds	-4	-1	20				
	Credit for Federal tax paid on fuels (see instru		2 d					
3	Total. Add lines 2a through 2c Subtract line 2d from line 1 If the result is les							
3		3	6,297,676.					
4	does not owe the penalty							0/20./
7	or the tax year was for less than 12 months, s		·				4	3,030,000.
	,	•						
5	Required annual payment. Enter the smaller							
	enter the amount from line 3		· · · · · · · · · · · · · · · · · · ·		<del></del>	<del></del>	5	3,030,000.
Pa	Reasons for Filing - Check th Form 2220 even if it does not	e b	oxes below that ap	oply. If ar ructions).	ıy boxes a	re checked,	the co	rporation must file
T	The corporation is using the adjusted seas		<del></del>					
,	X The corporation is using the annualized in							
3	X The corporation is a "large corporation" fig			ment based	on the prior ye	ear's tax		
Pa	rt    Figuring the Underpayment				-			
			(a)	(	(b)	(c)		(d)
9	Installment due dates Enter in columns (a) through							
	(d) the 15th day of the 4th (Form 990-PF filers: Use 5th month), 6th, 9th, and 12th months of the							0.5/1.5/0.00
	corporation's tax year	9	11/15/2006	12/15	/2006	03/15/2	007	06/15/2007
	Required installments If the box on line 6 and/or							
	line 7 above is checked, enter the amounts from Schedule A, line 38. If the box on line 8 (but not 6							
	or 7) is checked, see instructions for the amounts							
	to enter. If none of these boxes are checked, enter 25% of line 5 above in each column. Special rules	,						
	apply to corporations with assets of \$1 billion or more (see instructions)	10	701,573.	59	3,978.	1,384,	978.	1,174,758.
	more tace methadionaly		.0170.00		<u> </u>			
11	Estimated tax paid or credited for each period (see instructions). For column (a) only, enter the amount							
	from line 11 on line 15	11	1,497,234.	1,00	0,000.	1,700,	000.	900,000.
	Complete lines 12 through 18 of one column before going to the next column.							
12	Enter amount, if any, from line 18 of the preceding			7.0	VE 661	1 001	<b>CO</b> 2	1 516 705
	column	12			05,661.	1,201, 2,901,		1,516,705. 2,416,705.
	Add lines 11 and 12	13		1,13	5,661.	2,901,	005.	2,410,705.
	Add amounts on lines 16 and 17 of the preceding column  Subtract line 14 from line 13 If zero or less, enter -0-	15	1,497,234.	1.79	5,661.	2,901,	683.	2,416,705.
		<u> </u>	1,151,251.	<u> </u>	0,001.		<u> </u>	2/ 120/ 100
16	If the amount on line 15 is zero, subtract line 13 from line 14. Otherwise, enter -0-	16						
	Underpayment. If line 15 is less than or equal to							
	line 10, subtract line 15 from line 10. Then go to line 12 of the next column. Otherwise, go to					i		
	line 18	17			_			
	Overpayment. If line 10 is less than line 15, subtract line 10 from line 15. Then go to line			_				
	12 of the next column	18	795,661.	1,20	1,683.	1,516,	<i>7</i> 05.	<u> </u>

Go to Part IV on page 2 to figure the penalty. Do not go to Part IV if there are no entries on line 17 - no penalty is owed. For Paperwork Reduction Act Notice, see separate instructions.

Form 2220 (2006)

	· — ·		(a)	(b)	(c)	(d)
	Enter the date of payment or the 15th day of the 3rd month after the close of the tax year, whichever is earlier (see instructions) (Form 990-PF and Form 990-T filers: Use 5th month instead of 3rd month)		19			
20	Number of days from due date of installment on line 9 to the					
	date shown on line 19	. 4	20			
21	Number of days on line 20 after 4/15/2006 and before 7/1/2006		21			
22	Underpayment on line 17 x Number of days on line 21 x 7% $\frac{365}{}$	. 4	22		-	
23	Number of days on line 20 after 6/30/2006 and before 4/1/2007	.	23			
24	Underpayment on line 17 x Number of days on line 23 x 8%	.	24			_
25	Number of days on line 20 after 3/31/2007 and before 7/1/2007	.	25		-	
26	Underpayment on line 17 x Number of days on line 25 x *%	.	26			
27	Number of days on line 20 after 6/30/2007 and before 10/1/2007 $$ .	.	27	<u> </u>		
28	Underpayment on line 17 x Number of days on line 27 x *%		28			
29	Number of days on line 20 after 9/30/2007 and before 1/1/2008	.	29			
30	Underpayment on line 17 x Number of days on line 29 x *%	.	30			
3 1	Number of days on line 20 after 12/31/2007 and before 2/16/2008	.	31			
3 2	Underpayment on line 17 x Number of days on line 31 x *%		32			
<b>3</b> 3	Add lines 22, 24, 26, 28, 30, and 32	. ا	33		<u> </u>	<u> </u>
34	Penalty. Add columns (a) through (d) of line 33 Enter the total Form 1120-A, line 29, or the comparable line for other income to				34	

\*For underpayments paid after March 31, 2007: For lines 26, 28, 30, and 32, use the penalty interest rate for each calendar quarter, which the IRS will determine during the first month in the preceding quarter. These rates are published quarterly in an IRS News Release and in a revenue ruling in the Internal Revenue Bulletin. To obtain this information on the Internet, access the IRS website at www.irs.gov. You can also call 1-800-829-4933 to get interest rate information.

Form **2220** (2006)

•			
Form 2220 (2006)			Page
	·-·-	<del> </del>	<del></del>

Pa	Part II Annualized Income Installment Method		(a)	(b)	(c)	(d)
20	Annualization periods (see instructions)	20	First 2 months	First 3 months	First 6 months	First 9 months
21	Enter taxable income for each annualization period (see instructions)	21	23385767.	32388779.	89350947.	144573617.
22	Annualization amounts (see instructions)	22	6.00000	4.00000	2.00000	1.33333
	Annualized taxable income Multiply line 21 by line 22	23	140314602.	129555116.	178701894.	192764341.
24	Figure the tax on the amount on line 23 using the instructions for Form 1120, Schedule J, line 2 (or comparable line of corporation's return)	24	2,806,292.	2,591,102.	3,574,038.	3,855,287.
25	Enter any alternative minimum tax for each payment period (see instructions)	25				
26	Enter any other taxes for each payment period (see instructions)	26				
27	Total tax Add lines 24 through 26	27	2,806,292.	2,591,102.	3,574,038.	3,855,287.
28	For each period, enter the same type of credits as allowed on Form 2220, lines 1 and 2c (see instructions)	28				
29	Total tax after credits Subtract line 28 from line 27 If zero or less, enter -0-	29	2,806,292.	2,591,102.	3,574,038.	3,855,287.
30	Applicable percentage	30	25%	50%	75%	100%
	Multiply line 29 by line 30	31	701,573.	1,295,551.	2,680,529.	3,855,287.
Pa	Required Installments				- 0.1	AAL
	Note: Complete lines 32 through 38 of one column before completing the next column		1st installment	2nd installment	3rd installment	4th installment
32	If only Part I or Part II is completed, enter the amount in each column from line 19 or line 31. If both parts are completed, enter the smaller of the amounts in each column from line 19 or line 31.	32	701,573.	1,295,551.	2,680,529.	3,855,287.
33	Add the amounts in all preceding columns of line 38 (see instructions)	33		701,573.		2,680,529.
34	Adjusted seasonal or annualized income installments. Subtract line 33 from line					
	32 If zero or less, enter -0-	34	701,573.	593,978.	1,384,978.	1,174,758.
35	Enter 25% of line 5 on page 1 of Form 2220 in each column (Note: (Corporations with assets of \$1 billion or more and "large corporations," see the instructions for line 10 for the amounts to enter)	35	757,500.	2 201 220	1,574,419.	1,574,419.
36	Subtract line 38 of the preceding column		757,500.	2,391,338.	1,374,419.	1,5/4,419.
	from line 37 of the preceding column	36		55,927.	1,853,287.	2,042,728.
37	Add lines 35 and 36	37	757,500.	2,447,265.	3,427,706.	3,617,147.
38	Required installments. Enter the smaller of line 34 or line 37 here and on page 1 of					
	Form 2220, line 10 (see instructions)	38	701,573.	593,978.	1,384,978.	1,174,758.

Form **2220** (2006)

#### SCHEDULE D (Form 1041)

Department of the Treasury Internal Revenue Service

# Capital Gains and Losses

► Attach to Form 1041, Form 5227, or Form 990-T. See the separate instructions for Form 1041 (also for Form 5227 or Form 990-T, if applicable).

OMB No 1545-0092

2006

Name of estate or trust Employer identification number EWING MARION KAUFFMAN FOUNDATION 43-6064859 Note: Form 5227 filers need to complete only Parts I and II Part I Short-Term Capital Gains and Losses - Assets Held One Year or Less (f) Gain or (Loss) for the entire year (col (d) less col (e)) (a) Description of property (b) Date (c) Date sold (e) Cost or other basis (Example 100 shares 7% preferred of "Z" Co ) (d) Sales price acquired (mo , day, yr ) (see page 35) (mo , day, yr ) Short-term capital gain or (loss) from Forms 4684, 6252, 6781, and 8824 3 Net short-term gain or (loss) from partnerships, S corporations, and other estates or trusts Short-term capital loss carryover. Enter the amount, if any, from line 9 of the 2005 Capital Loss Net short-term gain or (loss). Combine lines 1 through 4 in column (f) Enter here and on line 13, Long-Term Capital Gains and Losses - Assets Held More Than One Year Part II (a) Description of property (b) Date (f) Gain or (Loss) (c) Date sold (e) Cost or other basis for the entire year (Example 100 shares 7% acquired (d) Sales price (mo, day, yr) (see page 35) preferred of "Z" Co) (col (d) less col (e)) (mo , day, yr ) SEE STATEMENT 5 2278446503. 299,073,607 2577520110. Long-term capital gain or (loss) from Forms 2439, 4684, 6252, 6781, and 8824 Net long-term gain or (loss) from partnerships, S corporations, and other estates or trusts 8 9 Capital gain distributions 9 Gain from Form 4797, Part I 10 10 Long-term capital loss carryover Enter the amount, if any, from line 14 of the 2005 Capital Loss 11 Net long-term gain or (loss). Combine lines 6 through 11 in column (f) Enter here and on line 14a, 299,073,607 Part III Summary of Parts I and II (1) Beneficiaries' (2) Estate's (3) Total Caution: Read the instructions before completing this part. (see page 36) or trust's 13 Net long-term gain or (loss): 299,073,607. Unrecaptured section 1250 gain (see line 18 of the 14b 14c c 28% rate gain . . . . . . . . . . . . . . . . . . 299,073,607. Note: If line 15, column (3), is a net gain, enter the gain on Form 1041, line 4. If lines 14a and 15, column (2), are net gains, go to Part V, and do not complete Part IV If line 15, column (3), is a net loss, complete Part IV and the Capital Loss Carryover Worksheet, as necessary Schedule D (Form 1041) 2006 For Paperwork Reduction Act Notice, see the Instructions for Form 1041.

JSA 6F1210 2 000

Pa	rt IV Capital Loss L	imitation								
16		s a (loss) on Form 1041, line		e smalle	r of				_	
	The loss on line 15, col									,
	\$3,000								16	late the Conital Lago
		imn (3), is more than \$3, a 39 of the instructions to de						s a loss,	comp	olete the Capital Loss
	15 in column line 2b(2), <b>and</b>	tion Using Maximum (2) are gains, or an am Form 1041, line 22 is m	ount ore	is ente than zei	red in Part o.)	l or F	art II and 1	there is a	an er	ntry on Form 1041,
	<b>Note:</b> If line 14b, columi and skip Part V Otherwis	n (2) or line 14c, column ( e, go to line 17	2) is	more th	an zero, con	nplete t	he workshe	et on pag	ie 38	of the instructions
	E ( ) ()	5 4044 1 00				, ,				
17		om Form 1041, line 22				17			1	
18		e 14a or 15 in column (2)	18							
19	Enter the estate's or tru		- <u>`</u>	<del> </del>		-				
		b(2)	19							
	·	,,,,,,,,,,,,,,,,,,,,,,,,,,,,,,,,,,,,,,,								
20	Add lines 18 and 19 .		20	ļ <u></u>		_				
21		iling Form 4952, enter the								
	amount from line 4g, ot	herwise, enter -0 🕨	21	<u> </u>		-		-		
22	Subtract line 21 from lin	ne 20 If zero or less, enter -	0			22			-	
23	Subtract line 22 from lin	ne 17 If zero or less, enter -	0			23				
24 25	Is the amount on line 23	e amount on line 17 or \$2,0 3 equal to or more than the	amo	unt on lir	ne 24?	24				
		through 27, go to line 28 a ount from line 23				25				
26	Subtract line 25 from lii	ne 24				26				
27 28	Multiply line 26 by 5% ( Are the amounts on line	05)							27	
	Yes. Skip lines 28	through 31, go to line 32								
	No. Enter the sma	ller of line 17 or line 22				28		<u></u> -		
29	Enter the amount from	line 26 (If line 26 is blank, e	nter -	0-)		. 29	<del></del>			
30	Subtract line 29 from li	ne 28				30				
31	Multiply line 30 by 15%	( 15)							31	
32	Figure the tax on the	amount on line 23. Use	the	2006 T	ax Rate Sch	edule	on page 23	of the	32	
									1	
33	Add lines 27, 31, and 3	2							33	
34	•	amount on line 17 Use								
									34	
35		icome. Enter the smaller							35	
	Conedule 3, Form 104		<u></u>	· · · · ·	· · · · · · · ·	<del></del>				iule D (Form 1041) 2006

	Date	Date	Gross Sales	Cost or Other	Long-term
Description	Acquired	Sold	Price	Basis	Gain/Loss
	_				
CAPITAL GAINS (LOSSES) HELD FOR INVESTMENT	PURPOSES				
CASH ACCOUNT	VAR	VAR	22,124,521.	22,000,021.	124,500.
STRONG CAPITAL MANAGEMENT	VAR	VAR	67,617,737.	56,642,551.	10,975,186.
ROCKEFELLER & CO.	VAR	VAR	1,131,627.		60,054.
CAPITAL GUARDIAN	VAR	VAR	306,325,369.	250,964,073.	55,361,296.
BROOKHAVEN	VAR	VAR	52,090.		52,090.
HARRIS ASSOCIATES	VAR	VAR	92,142,546.	78,055,391.	14,087,155.
SOUTHEASTERN ASSET MANAGEMENT	VAR	VAR	97,135,092.	73,232,166.	23,902,926.
BLEICHROEDER AD LLC	VAR	VAR	121,397,243.	84,487,153.	36,910,090.
PIMCO	VAR	VAR	787,663,491.	788,422,383.	-758,892.
FRIESS	VAR	VAR	134,071,609.	126,489,991.	7,581,618.
AMERICAN CENTURY	VAR	VAR	158,646,336.	143,452,426.	15,193,910.
NICHOLAS-APPLEGATE	VAR	VAR	246,767,670.	223,936,387.	22,831,283.
LORD ABBETT	VAR	VAR		12,293,495.	3,512,425.
DONALD SMITH	VAR	VAR		13,986,124.	5,433,507.
SSGA MSCI ACWI	VAR	VAR	103,028,013.	85,366,404.	17,661,609.
OFI INSTITUTIONAL ASSET MANAGEMENT	VAR	VAR	132,244,813.	135,506,157.	-3,261,344.
WELLS CAPITAL MANAGEMENT	VAR	VAR	14,920,254.		14,920,254.
SSGA MSCI INDEX FUND	VAR	VAR	20,951,000.		1,084,265.
RREEF REIT REAL ESTATE	VAR	VAR	32,671,254.	32,108,460.	562,794.
STATE STREET GLOBAL ADVISORS	VAR	VAR	121,581,655.	107,291,197.	14,290,458.
BRIDGEWAY	VAR	VAR	3,828,427.	4,293,394.	-464,967.
ALETHIA RESEARCH & MANAGEMENT	VAR	VAR	2,997,487.		53,051.
JP MORGAN	VAR	VAR	9,865,256.	9,971,192.	-105,936
ABINGWORTH IIA	VAR	VAR	32,934.		32,934.
ABINGWORTH IIIB	VAR	VAR	2,200.		2,200.
ABS CAPITAL PARTNERS III, LP	VAR	VAR		99,971.	-99,971.
ACACIA VENTURE PARTNERS II, LP	VAR	VAR	247,625.		247,625.
ACACIA VENTURE PARTNERS, LP	VAR	VAR	2,982,078.		2,982,078.
ACCEL VII LP	VAR	VAR		59,838.	-59,838.
ACCEL VIII LP	VAR	VAR	1,000,685.		1,000,685.
ACCENT EQUITY 2003	VAR	VAR	6,206,332.		6,206,332.
ADVENT GLOBAL PRIVATE EQUITY II LP	VAR	VAR	1,196.		1,196.
Totals		·			

	Date	Date	Gross Sales	Cost or Other	Long-term
Description	Acquired	Sold	Price	Basis	Gain/Loss
ADVENT GLOBAL PRIVATE EQUITY III LP	VAR	VAR	25,685.		25,685.
ADVENT GLOBAL PRIVATE EQUITY IV-A LP	VAR	VAR	460,092.		460,092.
ADVENT PRIVATE EQUITY FUND - CENTRAL					
EUROPE LP	VAR	VAR	8,827.		8,827.
APOLLO INVESTMENT FUND III, LP	VAR	VAR		1,300,517.	-1,300,517.
APOLLO INVESTMENT FUND IV, LP	VAR	VAR	1,117,564.		1,117,564.
ARCH VENTURE FUND II, LP	VAR	VAR	261,849.		261,849.
ARCH VENTURE FUND III, LP	VAR	VAR	1,062,714.		1,062,714.
ARCH VENTURE FUND IV, LP	VAR	VAR		554,055.	-554,055.
ARCH VENTURE FUND VI, LP	VAR	VAR	112,576.		112,576.
BATTERY VENTURES V, LP	VAR	VAR	828,122.		828,122.
BATTERY VENTURES VI, LP	VAR	VAR	157,412.		157,412.
BENCHMARK CAPITAL PARTNERS IV, LP	VAR	VAR	328,169.		328,169.
BENCHMARK EUROPE I, LP	VAR	VAR	135,237.	·	135,237.
CAHILL WARNOCK STRATEGIC PARTNERS					
FUND, LP	VAR	VAR	1,492,051.		1,492,051.
CASTLE HARLAN PARTNERS III, LP	VAR	VAR	601,319.		601,319.
CASTLE HARLAN PARTNERS IV, LP	VAR	VAR	651,977.	·	651,977.
CATALYST VENTURES, LIMITED PARTNERSHIP	VAR	VAR	61,957.		61,957.
CFB VENTURE FUND II, LP	VAR	VAR	93,621.		93,621.
CHARLES RIVER PARTNERSHIP IX	VAR	VAR	3,543.		3,543.
CHARLES RIVER PARTNERSHIP X	VAR	VAR	697,512.		697,512.
CHARLES RIVER XI	VAR	VAR	176,222.		176,222.
CAPITAL INTERNATIONAL PRIVATE EQUITY	<u> </u>				
FUND IV, LP	VAR	VAR	1,463,588.	<del></del>	1,463,588.
DAVIDSON KEMPNER INSTITUTIONAL	VAR	VAR	1,548,077.		1,548,077
EUROPEAN SECONDARY DEVELOPMENT FUND					
III, LP	VAR	VAR	353,981.		353,981.
FIR TREE INSTITUTIONAL VALUE FUND, LP	VAR	VAR	3,754,244.		3,754,244.
FOUNDATION CAPITAL IV, LP	VAR	VAR	110,805.		110,805.
FRANCE PRIVATE EQUITY III (BUTLER					
CAPITAL PARTNERS)	VAR	VAR	4,152.		4,152.
GEORGE K. BAUM CAPITAL PARTNERS, LP	VAR	VAR	3,284,449.		3,284,449.
GREAT POINT DEVELOPERS	VAR	VAR	180,839.		180,839.
HARBERT PRIVATE EQUITY FUND II, LLC	VAR	VAR	1,965,521.	-	1,965,521.
Totals		-			

	Date	Date	Gross Sales	Cost or Other	Long-term
Description	Acquired	Sold	Price	Basis	Gain/Loss
INSITUTIONAL VENTURE PARTNERS VIII	VAR	VAR		272,344.	-272,344.
INTERSOUTH PARTNERS III	VAR	VAR	864,529.		864,529.
INTERSOUTH PARTNERS V	VAR	VAR		80,688.	-80,688.
INTERSOUTH PARTNERS VI	VAR	VAR	19,300.		19,300.
J.H. WHITNEY III, LP	VAR	VAR		748,594.	-748,594.
J.H. WHITNEY IV, LP	VAR	VAR		612,794.	-612,794.
J.W. CHILDS EQUITY PARTNERS III, LP	VAR	VAR		126,927.	-126,927.
K.A. ENERGY FUND II PRIVATE INVEST	VAR	VAR	739,918.		739,918.
K.A. ENERGY FUND III PRIVATE INVEST	VAR	VAR	3,080,340.		3,080,340.
K-CAPITAL	VAR	VAR	1,059,142.		1,059,142
KCEP VENTURES II, LP	VAR	VAR	1,138,451.		1,138,451.
LINDEN CAPITAL PARTNERS LP - NEW	VAR	VAR	905.		905.
LODH PRIVATE EQUITY-EURO CHOICE II LP	VAR	VAR	122,088.		122,088.
MADRONA VENTURE FUND III	VAR	VAR	355,305.		355 <b>,</b> 305.
MATLINPATTERSON GLOBAL OPPORTUNITIES	VAR	VAR	37,175.		37,175.
MATRIX PARTNERS VII	VAR	VAR	496,186.		496,186.
MAYFIELD X	VAR	VAR		42,698.	-42,698.
MAYFIELD X ANNEX	VAR	VAR		12,981.	-12 <b>,</b> 981.
MAYFIELD XI	VAR	VAR	367,945.		367,945.
MEADOWBROOK REAL ESTATE FUND, LLC	VAR	VAR	972,924.		972,924.
MERITECH CAPITAL PARTNERS	VAR	VAR		196,839.	-196,839.
MERITECH CAPITAL PARTNERS II, LP	VAR	VAR	601,228.		601,228.
MORGENTHALER VENTURE PARTNERS V	VAR	VAR	71,371.		71,371.
MORGENTHALER VENTURE PARTNERS VI	VAR	VAR		2,466.	-2,466.
MORGENTHALER VENTURE PARTNERS VII	VAR	VAR	30,279.		30,279.
MPM BIOVENTURES III QP, LP	VAR	VAR	586,747.		586,747
NEW ENTERPRISE ASSOCIATES IX	VAR	VAR	294,264.	_	294,264.
NEW ENTERPRISE ASSOCIATES VI	VAR	VAR	83,321.		83,321.
NEW ENTERPRISE ASSOCIATES VII	VAR	VAR		402,540.	-402,540.
NEW ENTERPRISE ASSOCIATES VIII	VAR	VAR	588,319.		588,319.
NEW ENTERPRISE ASSOCIATES X	VAR	VAR	245,455.		245,455.
NEW ENTERPRISE ASSOCIATES XI	VAR	VAR	329,357.		329,357.
OAK INVESTMENT PARTNERS IX, LP	VAR	VAR	875,438.		875,438.
OAK INVESTMENT PARTNERS VII, LP	VAR	VAR	76,619.		76,619.
OAK INVESTMENT PARTNERS VIII, LP	VAR	VAR	429,426.		429,426.
Totals					·

	Date	Date	Gross Sales	Cost or Other	Long-term
Description	Acquired	Sold	Price	Basis	Gain/Loss
OAK INVESTMENT PARTNERS X, LP	VAR	VAR	670,185.		670,185.
OCM / GFI POWER OPPORTUNITIES FUND II	VAR	VAR	1,412,297.		1,412,297.
OCM OPPORTUNITIES FUND II, LP	VAR	VAR		334,295.	-334,295.
OCM OPPORTUNITIES FUND III, LP	VAR	VAR	249,482.		249,482.
OCM OPPORTUNITIES FUND IV, LP	VAR	VAR	450,312.		450,312.
OCM OPPORTUNITIES FUND, LP	VAR	VAR	5,582.		5,582.
OLYMPIC VENTURE PARTNERS IV, LP	VAR	VAR	15,619.		15,619.
ONSET ENTERPRISE ASSOCIATES II, LP	VAR	VAR	7,313.		7,313.
ONSET ENTERPRISE ASSOCIATES III, LP	VAR	VAR		482,067.	-482,067.
PACVEN WALDEN VENTURES IV, LP	VAR	VAR		15,678.	-15,678
PAUL CAPITAL ROYALTY FUND II	VAR	VAR	29,632.		29,632.
POLARIS VENTURE PARTNERS II, LP	VAR	VAR		73,744.	-73,744.
POLARIS VENTURE PARTNERS III, LP	VAR	VAR	850,501.		850,501.
POLARIS VENTURE PARTNERS IV, LP	VAR	VAR		19,429.	-19,429.
QUANTUM ENERGY PARTNERS III, LP	VAR	VAR		695.	-695.
REDPOINT VENTURES II, LP	VAR	VAR	92,256.		92,256.
RIVERSIDE FUND III	VAR	VAR		1,690.	-1,690.
RUSSIA PARTNERS II, LP	VAR	VAR	147,485.		147,485.
SIERRA VENTURES VII, LP	VAR	VAR	291,163.		291,163.
SPECTRUM EQUITY INVESTORS II, LP	VAR	VAR	1,254,588.		1,254,588.
SPECTRUM EQUITY INVESTORS III, LP	VAR	VAR		236,237.	-236,237.
SPECTRUM EQUITY INVESTORS IV, LP	VAR	VAR	31,518.		31,518.
SPECTRUM EQUITY INVESTORS, LP	VAR	VAR	2,128,390.		2,128,390.
TRITECH PARTNERS, LP	VAR	VAR	69,747.		69,747.
US VENTURE PARTNERS IX, LP	VAR	VAR	7,417.		7,417.
US VENTURE PARTNERS V, LP	VAR	VAR	496,970.		496,970
US VENTURE PARTNERS VI, LP	VAR	VAR	174,960.		174,960
US VENTURE PARTNERS VII, LP	VAR	VAR	46,649.		46,649.
US VENTURE PARTNERS VIII, LP	VAR	VAR	46,965.		46,965.
USPF FEEDER II	VAR	VAR		141.	-141.
VENROCK ASSOCIATES II LP	VAR	VAR		302,585.	-302,585.
VENROCK ASSOCIATES III LP	VAR	VAR	489,313.		489,313.
WESTON PRESIDIO CAPITAL III, LP	VAR	VAR	247,171.		247,171.
WESTON PRESIDIO CAPITAL IV, LP	VAR	VAR		84,981.	-84,981.
WINGATE PARTNERS III, LP	VAR	VAR	414,499.		414,499.
Totals					

	Date	Date	Gross Sales	Cost or Other	Long-term
Description	Acquired	Sold	Price	Basis	Gain/Loss
WTC-CTF INTERNATIONAL SMALL CAP					
OPPORTUNITIES PORTFOLIO	VAR	VAR	1,157,585.	•	1,157,585.
SSGA - AUSTRALIA MSCI INDEX COMMON	VAR	VAR	281,514.		281,514.
SSGA - MALAYSIA MSCI EMERGING MARKETS					
INDEX	VAR	VAR	34,629.		34,629.
SSGA - INDONESIA MSCI EMERGING MARKETS	VAR	VAR	24,879.		24,879.
SSGA - HONG KONG MSCI INDEX COMMON	VAR	VAR	51,883.		51,883.
SSGA - SINGAPORE MSCI INDEX COMMON	VAR	VAR	40,125.		40,125.
SSGA - PAKISTAN MSCI EMERGING MARKETS	VAR	VAR	6,453.		6,453.
SSGA - JAPAN-MSCI INDEX	VAR	VAR	707,653.		707,653
SSGA - MSCI EMERGING MARKETS FREE	VAR	VAR	780,807.		780,807.
SSGA - MSCI WORLD INDEX	VAR	VAR	6,750,056.		6,750,056.
SSGA - TAIWAN MSCI EMERGING MARKETS	VAR	VAR	37,966.		37,966.
SSGA - PHILLIPPINES MSCI EMERGING	VAR	VAR	12,385.		12,385.
SSGA - CHINA MSCI EMERGING MARKETS	VAR	VAR	140,828.		140,828.
SSGA - NEW ZEALAND MSCI INDEX	VAR	VAR	9,858.		9,858.
SSGA - INDIA MSCI EMERGING MARKETS	VAR	VAR	154,341.		154,341.
SSGA - THAILAND MSCI EMERGING MARKETS	VAR	VAR	30,392.		30,392.
SSGA - KOREA MSCI EMERGING MARKETS	VAR	VAR	398,514.		398,514.
TOTAL CAPITAL GAINS (LOSSES) HELD FOR INVI	STMENT PURP	OSES	2577520110.	2278446503.	299,073,607.
				<u> </u>	<u> </u>
Totals			2577520110.	2278446503.	299,073,607.

### AMENDED BYLAWS

## EWING MARION KAUFFMAN FOUNDATION A Missouri Nonprofit Corporation (the "Corporation")

(Adopted on September 3, 2003) (Amendments as of January 23, 2007)

#### PREAMBLE

As an entrepreneur, Ewing Marion Kauffman felt strongly about the value of entrepreneurship as a means to help individuals gain economic independence and as the best way to create jobs and wealth in society. As a philanthropist, Mr. Kauffman believed that people, not money, solve problems and that the resources of the Ewing Marion Kauffman Foundation should be dedicated primarily to helping individuals and organizations seeking to address the underlying causes of those problems.

Mr. Kauffman stated his intent that the Foundation have a national focus coupled with an enduring interest in his beloved Kansas City. He wanted the Foundation to study, support, and advance entrepreneurship in America, particularly those entrepreneurs creating high-growth companies. He also expressed his desire for the Foundation to analyze the challenges children face in becoming productive citizens and to invest in innovative ideas to meet those challenges, particularly with regard to youth education. The Board of Trustees reaffirms its commitment to honoring and implementing these desires of our founder and dedicating the Foundation's resources to these purposes, including substantial financial expenditures in and for the benefit of the Kansas City area consistent with the Foundation's history.

Finally. Mr Kauffman wished that the values he held so dear, and that he firmly believed accounted for his success, might be observed and disseminated as part of his Foundation's philanthropy. Those principles are: (1) all people are to be treated with respect, (2) those contributing to success should share in the rewards, and (3) everyone should find a way to give back to society.

Those were the intentions and goals of Mr. Kauffman for his Foundation and to which the members of the Board of Trustees are dedicated. In honoring his memory, the Trustees are committed further to the following principles

- That the Foundation be governed and operated as an entrepreneurial organization, taking informed risks
  while seeking the maximum return on ideas and financial commitments
- That the Foundation be governed and operated in accordance with high standards of achievement, integrity, openness, objectivity, courtesy, and respect
- That the inembers of the Board of Trustees at all times keep uppermost in their minds the welfare of the Foundation, the excellence and efficacy of its programs, and the preservation and growth of its assets
- In recognition of his inability to foresee the future and the changing needs of society. Mr. Kauffman gave
  specific instructions to future board members that they are to stay abreast of these changing needs and
  adjust the work of the foundation to them. This is a solemn responsibility which does not suggest that
  future trustees move away from the areas initially designated as priorities easily or without serious study
  and reflection.

### ARTICLE I BOARD OF TRUSTEES

Section 1.1 <u>Board of Trustees</u> The business and affairs of the Corporation shall be managed by its Board of Trustees

Section 1.2 <u>Number of Trustees</u> The Board hereby establishes ten (10) as the number of Trustees that comprise the Board. The phrase "Trustees in office" as used in these Bylaws shall refer to the niembers of the Board of Trustees who are serving on the Board at the time a decision or action is made.

Section 1.3 <u>Classes of Trustees</u> The Trustees shall be divided into three (3) classes for the purpose of staggering their terms of office. Each class shall be, as nearly as possible, equal in number to every other class, and newly created Trusteeships or any change in the number of Trusteeships shall be apportioned so as to preserve, as nearly as possibly, an equal number of Trustees in each class.

Section 1.4 Nomination and Election Trustees may be nominated for election by the Committee on Trustees or from the floor at a meeting of the Board and may be elected to the Board only by the affirmative vote of a majority of the Trustees in office. The resolution of the Board by which Trustees are elected or by which vacancies are filled shall state the class that the Trustee is joining, the date on which the Trustee's term begins and expires, and, if filling a vacancy, the name of the person whose term the new Trustee is completing

Section 1.5 <u>Term.</u> Each Trustee shall hold office from the time of election until the third annual meeting following his or her election and until the election of his or her successor, except that the term of a Trustee elected to fill a vacancy shall end on the same date as the other Trustees in the class to which he or she is elected. The term of a Trustee shall end automatically upon his or her death, adjudicated incapacity, or removal

Section 1.6 <u>Term Limit</u> Trustees may succeed themselves in office, except that a Trustee who has served two (2) consecutive full terms shall not be eligible for re-election to the Board until the annual meeting in the year after the year of expiration of his or her second consecutive term

Section 1.7 <u>Resignation</u> A Trustee may resign at any time by giving written notice to the Chair, President, or Secretary, provided that such notice may not be given to oneself. The resignation shall be effective immediately upon delivery of the notice specified above or at such later time during the Trustee's remaining term as he or she shall specify in the notice. Acceptance of the resignation shall not be necessary to make it effective

Section 1 8 Removal Any Trustee may be removed, with or without cause, by action of at least two-thirds of the Trustees in office

Section 1.9 <u>Vacancies</u> In the event of a Trustee's death, adjudicated incapacity,re signation, or removal, a majority of the remaining Trustees may fill the resulting vacancy, whether or not the remaining Trustees constitute a quorum. The Board shall fill such vacancies within six (6) months

Section 1.10 <u>Annual Meeting</u> The annual meeting of the Board shall be held during the first three months of the Corporation's fiscal year at such time and in such place as shall be designated by the Chair, the President, or a majority of the Trustees in office. The annual meeting shall be held for the purpose of (a) electing Trustees to the class of Trustees with a term that expires at the meeting, (b) electing the chairs and members of standing committees, and (c) transacting such other business as may properly come before the meeting

Section 1.11 Regular Meetings Regular meetings of the Board shall be held at such times and in such places as shall be designated at the annual meeting by the Chair, the President, or a majority of the Trustees in office. There shall be no fewer than three (3) regular meetings during the period between annual meetings. Regular meetings shall be held for the purpose of transacting such business as may properly come before the meeting.

Section 1.12 <u>Special Meetings</u> Special meetings of the Board shall be held at such times and in such places as shall be designated by the Chair, the President, or a majority of the Trustees in office

Section 1.13 Notice Written notice of each meeting of the Board shall be made by facsimile transmission, electronic mail, U.S. Postal Service, overnight courier service, or hand delivery not less than three (3) business days before the meeting to the last known facsimile number, electronic mail address, or mailing address for each Trustee. Notice of each meeting shall state the time, date, and place thereof. Except as provided in Section 6.1, neither the business to be transacted at, nor the purpose of, any meeting need be specified in the notice thereof or any waiver of notice.

Section 1.14 Effective Date of Notice Written notice in proper form shall be effective on the earliest of the following when received, when receipt is documented by a successful facsimile or electronic mail transcript, the fifth (5<sup>th</sup>) day after deposit with the U.S. Postal Service with postage prepaid if sent by first class mail, on the date of the signed receipt if sent by registered or certified mail, or on the first business day following the date of dispatch if sent by overnight courier service

Section 1.15 Waiver Whenever notice is required by law or under any provision of the Articles of Incorporation or these Bylaws, a waiver thereof must be in writing, signed by the Trustee or Trustees entitled to the notice, and filled with the minutes or other records of the Corporation. A Trustee's attendance at or participation in a meeting waives any required notice of the meeting, unless the Trustee upon arriving at the meeting or prior to the vote on a matter not noticed in conformity with applicable law, the Articles of Incorporation, or these Bylaws objects to the lack of notice and does not vote for or assent to the action to which he or she objects by reason of such lack of notice

Section 1.16 Quorum and Telephonic Participation. A majority of the Trustees in office immediately before a meeting begins shall constitute a quorum for the transaction of business at any meeting of the Board, unless a greater portion is required by law. Participation by one or more Trustees by means of a conference telephone or similar equipment allowing all persons participating in any meeting of the Board to hear each other at the same time shall constitute presence at such meeting.

Section 1.17 Action of the Board at a Meeting Except as otherwise required by law or under any provision of the Articles of Incorporation or these Bylaws, the vote of a majority of the Trustees present at the time of the vote, if a quorum is present, shall be the act of the Board Each Trustee shall have one vote Voting by proxy shall not be permitted

Section 1.18 Action by Written Consent Any action required or permitted to be taken at any meeting of the Board may be taken without a meeting if all of the Trustees consent in writing to the adoption of a resolution authorizing such action. The consents shall have the same force and effect as a unanimous vote of the

Trustees at a meeting duly held and may be stated as such in any certificate or document. Such action and written consents thereto shall be filed with the minutes of the meetings of the Board.

Section 1.19 <u>Compensation of the Board</u> The Trustees may receive reasonable compensation for their Board and committee service, as determined by the Board from time to time

Section 1 20 Appointment of the Chair At each annual meeting or upon the death, adjudicated incapacity, resignation, or removal of the incumbent Chair of the Board, the Board shall elect a Chair He or she shall hold office until the next annual meeting and until the election of his or her successor. No Chair shall serve more than three (3) consecutive full terms as Chair. The Chair may be removed, with or without cause, by action of at least two-thirds of the Trustees in office.

Section 1.21 Role of the Chair The Chair shall preside at all meetings of the Board and, subject to the control of the Board, shall provide leadership to the Board and coordinate the Board in its annual evaluation of the President. At the commencement of each term of the Chair (unless it is a partial term), the Chair shall nominate a Trustee member of each committee to serve as chair of that committee until the next annual meeting of the Board, and if during the Chair's term there are Trustee vacancies on any committee, the Chair shall nominate Trustees to fill such vacancies Such nominations shall be made upon consultation with the President. In the absence of the Chair, the chair of the Committee on Trustees shall preside at meetings of the Board.

Section 1 22 <u>Place of Meetings</u> Meetings of the Board or any committee may occur within or without the State of Missouri

Section 1 23 <u>Headquarters</u> The headquarters of the Corporation shall be located in greater Kansas City, Missouri Notwithstanding the provisions of Section 6.1, relating to amendments to Bylaws generally, this Section 1.23 may be amended only (a) by the affirmative vote of at least seventy-five percent (75%) of the Trustees in office, provided the motion to amend the Bylaws is so approved at two consecutive, regular, quarterly meetings of the Board, or (b) by the unanimous vote of the Trustees in office. The provisions of Section 6.1 relating to notice of the meeting at which a proposed amendment to the Bylaws is to be considered shall apply to meetings at which any change to this Section 1.23 is to be considered as well

Section 1.24 <u>Powers Reserved to the Board</u> Notwithstanding any other provision of the Bylaws, prior approval of the Board or a Committee with authority expressly delegated from the Board is required before the Foundation may engage in the following merging with another entity, selling, pledging or transferring all or a significant portion of the Foundation's assets, acquiring another entity, authorizing the annual budget, establishing the Foundation's strategic direction or material variances from it, filing for bankruptcy, terminating the Foundation's existence, allocating investments among investment classes, making specific investment decisions or delegations, acquiring real estate, substantially reducing or increasing staff, filing a lawsuit on behalf of the Foundation, and hiring, setting compensation for, firing, and evaluating the performance of the President/Chief Executive Officer

### ARTICLE II COMMITTEES

Section 2.1 <u>Designation</u> There shall be an Audit and Financial Controls Committee, an Investment Committee, a Compensation Committee, and a Committee on Trustees, each of which shall be a standing committee. By vote of a majority of the Trustees in office, the Board may designate such other committees as it from time to time deems appropriate. Committees may be designated for such purpose or purposes as the Board deems appropriate and may be designated as standing or <u>ad hoc</u> committees. No committee may exercise the authority of the Board in the management of the Corporation, except that the Investment Committee may exercise the authority of the Board insofar as specifically set forth in these Bylaws or the Charter of the Investment Committee. An <u>ad hoc</u> committee may be designated as an "<u>ad hoc</u> committee" or as a "task force," as the Board shall determine

Section 2.2 <u>Membership of Standing Committees</u> Each standing committee shall consist of at least three members. Every member of a standing committee shall be a Trustee, except that up to twenty-five percent (25%) of the members of the Audit and Financial Controls Committee may be non-Trustees. The membership of each standing committee shall be elected by a majority of the Trustees in office

Section 2.3 <u>Membership of Ad Hoc Committees</u> Each <u>ad hoc</u> committee shall consist of at least three members. A majority of the members of each <u>ad hoc</u> committee shall be Trustees. The membership of each <u>ad hoc</u> committee shall be elected by a majority of the Trustees in office.

Section 2.4 <u>Committee Memberships of the Chair and the President</u> Each of the Chair and the President shall be a member <u>ex officio</u> of each committee and shall be eligible for election to each committee, subject in all events to the following exceptions and limitations

(a) The President shall not be eligible for election to, nor permitted to serve ex officio as a member of, the Audit and Financial Controls Committee or the Committee on Trustees

- (b) Neither the Chair nor the President shall be entitled to vote on the Compensation Committee's recommendation concerning his or her own compensation as Chair or President, as the case may be
- (c) Unless the Chair is ineligible for re-election as Chair, he or she shall not be entitled to vote on the nomination for Chair made by the Committee on Trustees.

Section 2.5 <u>Committee Chairs</u> Each committee shall be chaired by a Trustee, and each committee chair shall be eligible to serve multiple consecutive terms as chair. The chair of each committee shall be elected a majority of the Trustees in office.

Section 2.6 <u>Term</u> Unless a shorter term is specified at the time of election, the term of each committee member who is a Trustee shall end on the same date as his or her term as Trustee, and the term of each non-Trustee committee member shall continue for one year from the date of election

Section 2.7 <u>Term Limit</u> A committee member who is a Trustee shall be subject to no term limit other than the limit on his or her term as Trustee. A non-Trustee committee member may serve no more than six (6) consecutive one-year terms on a committee. Notwithstanding the foregoing, no committee member shall serve more than six (6) consecutive years on the same committee.

Section 2.8 Powers and Responsibilities Each committee shall report to the full Board and shall have only such powers and responsibilities as the Board shall assign, whether by express provision of these Bylaws, committee charter, or resolution adopted by the Board No committee may appoint or engage consultants or advisors without the advance approval of the Board, provided, however, that the Audit and Financial Controls Committee need not obtain such advance approval if its membership includes at least three Trustees and they agree by majority vote to engage a consultant or advisor. No such consultant or advisor shall be treated as a committee member for any purpose. A policy developed by a committee shall be a proposal until such time as it is adopted by the Board, unless the Board has expressly authorized the committee to develop, adopt, and implement the policy. Each committee shall exercise its powers in accordance with the policies from time to time adopted by the Board and in accordance with those policies of the committee which the committee has adopted pursuant to express authority granted by the Board.

Section 2.9 <u>Procedures</u> Sections 1.7 through 1.19 of these Bylaws shall also apply to committees, with the word "committee" being substituted in each instance for the word "Board" and the phrase "committee member" or "committee members" being substituted in each instance for the word "Trustees," as the case may be, subject to the following exceptions

- (a) Notice of a committee member's resignation may be delivered to the Chair, President, Secretary, or committee chair, provided that such notice may not be given to oneself,
- (b) A committee member may be removed, with or without cause, by action of at least twothirds of the Trustees in office,
- (c) In the event of a committee member's death, adjudicated incapacity, resignation, or removal, the vacancy shall be filled, if at all, by a majority of the Trustees in office,
- (d) There shall be no requirement for an annual meeting of a committee,
- (e) The time, date, and place of a committee's meetings shall be determined by the committee chair or a majority of the committee members in office, and
- (f) subject to the provisions of Section 2.4, an ex officio member of a committee shall be entitled to notice of its meetings and to attend and vote at its meetings but shall not be obligated to attend its meetings nor be counted to determine the number of members necessary to make a quorum or to determine whether a quorum is present

Section 2.10 <u>Audit and Financial Controls Committee</u> The Audit and Financial Controls Committee shall recommend annually to the Board a budget for the Corporation, shall oversee the quality and integrity of the Corporation's budgeting, accounting, internal auditing, and reporting practices, shall have and exercise insofar as it is a committee of the Board all powers of the Board with respect to the custody of the Corporation's funds and securities, and shall advise the Board on the selection and retention of the Corporation's independent auditors. In furtherance of the foregoing, the Audit and Financial Controls Committee shall make recommendations to the Board from time to time for appropriate policies concerning audit and financial control matters, including without limitation a policy concerning levels of expenditure authority

Section 2.11 Investment Committee The Investment Committee shall oversee the investments of the Corporation and, except as prohibited by law, shall have and exercise, insofar as it is a committee of the Board, all powers of the Board with respect to the investment of the Corporation's funds and securities. In furtherance of the foregoing, the Investment Committee shall make recommendations to the Board from time to time on appropriate philosophies and policies concerning investments.

Section 2 12 <u>Compensation Committee</u> The Compensation Committee shall recommend annually to the Board appropriate levels of compensation for Trustees, the Chair, committee chairs, and non-Trustee committee members and for such executive officers as the Board shall designate. In furtherance of the foregoing, the Compensation Committee shall make recommendations to the Board from time to time on appropriate philosophies and policies concerning compensation and benefits. Notwithstanding any contrary provision of these Bylaws,

Section 2.13 Committee on Trustees

The Committee on Trustees shall evaluate and report to the Board concerning the governance of the Corporation, shall conduct an annual review and compliance audit with respect to these Bylaws and the policies of the Board, and shall maintain a written record of the policies of the Board. In furtherance of the foregoing, the Committee on Trustees shall develop plans for Board succession, training and evaluation, make nominations to the Board, evaluate the performance of the Chair and make an annual nomination for the position of Chair, and recommend to the Board appropriate philosophies or policies concerning governance or any other matter pertaining to the work of the Board. In furtherance of the Foundation's presence in and commitment to the Kansas City area, the Committee is charged with responsibility for the Board's goal that at least one-third of the Trustees have and maintain connections with the Kansas City area.

### ARTICLE III OFFICERS

Section 3.1 Officers The officers of the Corporation shall be a President, one or more Vice Presidents (the number thereof to be determined by the Board), a Treasurer, a Secretary, and such other officers as the Board may elect. Any two or more offices may be held by the same person, except the offices of President and Secretary. The President shall report to the Board, and all other officers shall report to the President.

Section 3.2 <u>Appointment and Term of Office</u> Officers shall be elected by the Board, and each officer shall serve until his or her successor shall be elected or until his or her earlier death, adjudicated incapacity, resignation, or removal Appointment as an officer shall not in itself create contract rights

Section 3.3 Resignation An officer may resign at any time by giving written notice to the Chair, President, or Secretary, provided that such notice may not be given to oneself. The resignation shall be effective immediately upon delivery of the notice specified above or at such later time during the officer's remaining term as he or she shall specify in the notice. Acceptance of the resignation shall not be necessary to make it effective.

Section 3.4 <u>Removal</u> Any officer may be removed, with or without cause, by the Board. The removal shall be effective immediately but shall not affect such officer's contract rights, if any, with respect to the Corporation.

Section 3.5 <u>President</u> The President shall be the chief executive officer of the Corporation and shall have general charge of the business and affairs of the Corporation, subject to the authority of the Board \_Except as otherwise prohibited by law, any provision of these Bylaws, or any resolution or policy adopted by the Board, the President may execute all bonds, notes, debentures, mortgages, and other contracts requiring a seal under the seal of the Corporation, may cause the seal to be affixed to such documents, may execute all other contracts and instruments for and in the name of the Corporation, may vote the shares or other securities of any other domestic or foreign corporation of any type or kind which may at any time be owned by the Corporation, may execute any shareholders' or other consents in respect thereof, and may delegate such powers by executing proxies, or otherwise, on behalf of the Corporation. In the absence of the President, or in the event of his or her inability or refusal to act, the Board may designate another officer of the Corporation to act as President on an interim basis. The President shall reside in the Kansas City area or commit to so residing within a reasonable time of becoming President.

Section 3.6 <u>Vice Presidents</u> Each Vice President shall perform such duties as from time to time may be assigned to him or her by the President

Section 3.7 <u>Treasurer</u> The Treasurer shall have charge and custody of and be responsible for all funds and securities of the Corporation, receive and give receipts (or delegate a custodian to give receipts) for moneys due and payable to the Corporation from any source whatsoever, deposit all such moneys in the name of the Corporation in such banks, trust companies or other depositories as the Board shall authorize in accordance with Article IV, maintain a permanent record of all disbursements made by the Corporation, and in general, perform all the duties incident to the office of Treasurer and such other duties as from time to time may be assigned to him or her by the President

Section 3.8 Secretary The Secretary shall keep the minutes of the meetings of the Board in one or more books provided for that purpose, see that all notices are duly given in accordance with the provisions of these Bylaws or as required by law, be custodian of the records and seal of the Corporation and see that the seal of the Corporation is affixed to all documents the execution of which on behalf of the Corporation under its seal is duly authorized in accordance with the provisions of these Bylaws; and in general, perform all the duties incident to the office of Secretary and such other duties as from time to time may be assigned to him or her by the President

Section 3.9. <u>Assistant Treasurers and Assistant Secretaries</u> The Assistant Treasurers and Assistant Secretaries shall perform such duties as shall be assigned to them by the Treasurer or the Secretary, as the case may be, or the President

Section 3.10 Bond If required by the Board, the Treasurer and the Assistant Treasurers shall give a bond for the faithful discharge of their duties, in such sum and with such surety or sureties as the Board shall determine

Section 3.1.1 Compensation of Officers Officers shall receive reasonable compensation for their service as officers, as determined by the Board from time to time

### ARTICLE IV Contracts, Loans, Checks, Deposits, Custodians, Seal

Section 4.1 <u>Contracts</u> The Board may authorize any officer or officers, agent or agents, to enter into any contract or execute and deliver any instrument in the name of and on behalf of the Corporation, and such authority may be general or confined to specific instances

Section 4.2 <u>Loans</u> No loans shall be contracted on behalf of the Corporation and no evidences of indebtedness shall be issued in its name unless authorized by a resolution of the Board Such authority may be general or confined to specific instances

Section 4.3 <u>Checks, Drafts, Etc.</u> All checks, drafts or other orders for the payment of money,not es or other evidences of indebtedness issued in the name of the Corporation shall be signed by such officer or officers, agent or agents of the Corporation and in such manner as shall from time to time be determined by resolution of the Board

Section 4.4 <u>Deposits</u> All funds of the Corporation shall be deposited from time to time to the credit of the Corporation in such banks, trust companies or other depositories as the Board may select

Section 4.5 <u>Custodians</u> The Board may from time to time designate, on such terms as it shall determine, one or more banks trust companies, or other depositories as custodian(s) of all funds and properties of the Corporation

Section 4.6 <u>Seal</u> The Board shall provide a corporate seal, which shall be in the form of a circle and shall have inscribed thereon the name of the Corporation and the words, "Corporate Seal, Missouri"

### ARTICLE V INDEMNIFICATION AND INSURANCE

Section 5.1 <u>Limitation of Liability</u> Except as provided in Section 5.13, no person shall be liable to the Corporation for any loss, damage, liability, or expense suffered by the Corporation on account of any action taken or omitted to be taken by such person in a "Covered Capacity" (as hereinafter defined) if such person (a) exercised the same degree of care and skill as a prudent person would have exercised under the circumstances in the conduct of his or her own affairs or (b) took or omitted to take such action in reliance upon information, opinions, reports, or statements, including, without limitation, financial statements and other financial data, prepared or presented by

- one or more officers or employees of the Corporation whom the person reasonably believed to be reliable and competent in the matters presented,
- (ii) one or more officers or employees of a partnership, limited liability company, joint venture, trust or employee benefit plan, or other corporation of which the person was serving, at the Corporation's request, as a director, trustee, partner, member, officer, employee, or agent, provided the person reasonably believed such officers or employees to be reliable and competent in the matters presented,
- legal counsel, certified public accountants, or other advisors as to matters the person reasonably believed to be within such advisors' professional or expert competence, or
- (iii) a committee of the Board upon which the person was not serving, duly designated in accordance with a provision of the Articles of Incorporation or the Bylaws, as to matters within the designated authority of the committee, if the person reasonably believed the committee merited confidence,

provided that the person did not, at the time of such reliance, have knowledge concerning the matter in question that made such reliance unwarranted

Section 5.2 Indemnification Generally Except as provided in Section 5.13, the Corporation

(a) shall indemnify any past or present Trustee who was successful, on the merits or otherwise, in the defense of any proceeding to which he or she was a party because he or she is or was a Trustee of the Corporation against reasonable expenses actually incurred by him or her in connection with the proceeding,

- (b) shall indemnify any person who has served in a Covered Capacity to the full extent required by laws of the State of Missouri as in effect from time to time, and
- (c) shall indemnify any person who was or is a party or is threatened to be made a party to any threatened, pending, or completed action, suit, or proceeding, whether civil, criminal, administrative, investigative, or appellate (regardless of whether such action, suit or proceeding is by or in the right of the Corporation or third parties), by reason of the fact that such person is or was serving in a Covered Capacity against all liabilities and expenses, including, without limitation, judgments, amounts paid in settlement, attorneys' fees, excise taxes or penalties, fines, and other expenses actually and reasonably incurred by such person in connection with such action, suit, or proceeding (including, without limitation, the investigation, defense, settlement, or appeal of such action, suit, or proceeding),

#### provided, however, in all events that

- the Corporation shall not be required to indemnify any person from or on account of such person's conduct that was finally adjudged to have been knowingly fraudulent, deliberately dishonest or willful misconduct, and
- (ii) the Corporation shall not be required to indemnify any person in connection with an action, suit, or proceeding initiated by such person, unless the initiation of such action, suit or proceeding was authorized in advance by the Board

Section 5.4 <u>Heirs, Executors, Administrators and Estates</u> Rights of indemnification and the advancement of expenses under this Article shall survive the time during which a person served in a Covered Capacity and shall inure to the benefit of the heirs, executors, administrators, and estate of a person who served in a Covered Capacity

Section 5.5 <u>Determination of Indemnification</u> Any indemnification or advancement of expenses under this Article, unless ordered by a court, shall be made by the Corporation only as authorized in the specific case upon a determination that such indemnification or advancement is consistent with applicable law and these Bylaws. The determination shall be made by the Board by a majority vote of a quorum consisting of Trustees who were not parties to the action, suit, or proceeding, or if such a quorum is not obtainable, or even if obtainable a quorum of disinterested directors so directs, by independent legal counsel in a written opinion

Section 5.6 Enforcement of Indemnification In the event the Corporation refuses to indemnify any person who may be entitled to be indemnified or to an advancement of expenses under this Article V, such person shall have the right to maintain an action in any court of competent jurisdiction against the Corporation to determine whether or not such person is entitled to such indemnification or advancement of expenses hereunder. If such court action is successful and the person is determined to be entitled to such indemnification or advancement of expenses, such person shall be reimbursed by the Corporation for all fees and expenses (including, without limitation, attorneys' fees) actually and reasonably incurred in connection with any such action (including, without limitation, the investigation, defense, settlement, or appeal of such action)

Section 5.7 Non-Exclusivity Except as provided in Section 5.13, the indemnification and the advancement of expenses provided by this Article V shall not be exclusive of any other rights to which a person seeking indemnification or advancement of expenses may be entitled under any statute, the Articles of Incorporation, these Bylaws, any agreement, any vote of disinterested Trustees, any policy of insurance, or otherwise, as to any action in a Covered Capacity or otherwise and shall not limit in any way any right that the Corporation may have to make additional indemnifications with respect to the same or different persons or classes of persons

Section 5.8 <u>Insurance</u> The Corporation may purchase and maintain insurance on behalf of any person on account of any action taken or omitted to be taken by such person in a Covered Capacity, against any liability asserted against such person and incurred by such person in a Covered Capacity, or arising out of such person's status in a Covered Capacity, whether or not the Corporation would have the power to indemnify such person against such liability under the provisions of this Article V or otherwise

Section 5.9 <u>Vesting of Rights</u> The rights granted or created under this Article V shall be vested in each person entitled to indemnification hereunder as a bargained-for, contractual condition of such person's serving or having served in a Covered Capacity Although this Article V may be amended or repealed, no such amendment or repeal shall release, terminate, or adversely affect the rights of such person under this Article V with respect to any act

taken or the failure to take any act by such person prior to such amendment or repeal or with respect to any action, suit, or proceeding with respect to such act or failure to act filed before or after such amendment or repeal

Section 5.10 <u>Definition of "Covered Capacity"</u> A person shall serve in a "Covered Capacity" insofar as he or she serves as a Trustee, officer, agent, or employee of the Corporation or, at the Corporation's request, as a director, trustee, partner, member, officer, employee, or agent of any partnership, limited liability company, joint venture, trust or employee benefit plan, or other corporation. Unless the Board shall determine otherwise, any Trustee or officer of the Corporation who shall serve as a director, Trustee, partner, member, officer, employee, or agent of any partnership, limited liability company, joint venture, trust or employee benefit plan, or other corporation of which the Corporation, directly or indirectly, is a member, shareholder, or creditor, or in which the Corporation is in any way interested, shall be presumed to be serving as such at the request of the Corporation. In the absence of this presumption, the Board shall determine whether a person is or was serving at the request of the Corporation, and it shall not be necessary to show any actual or prior request for such service. The Board's determination shall be final and binding on the Corporation and the person seeking indemnification or advancement of expenses. Employees of the Corporation shall include those individuals employed by the Corporation and commonly designated as "Associates"

Section 5.11 <u>Definition of "Corporation"</u> For purposes of this Article V only, the term Corporation shall refer (a) to the Ewing Marion Kauffman Foundation and (b) if and only if the Board shall determine, any constituent corporation (including any constituent of a constituent) absorbed in a consolidation or merger which, if the separate existence of such corporation had continued, would have had power and authority to indemnify its directors, officers, employees, or agents, or persons serving at the request of such constituent corporation as a director, Trustee, partner, member, officer, employee, or agent of any partnership, limited liability company, joint venture, trust or employee benefit plan, or other corporation, such that each such person shall stand in the same position under this Article V with respect to the Ewing Marion Kauffman Foundation as he or she would have stood with respect to such constituent corporation if its separate existence had continued

Section 5.12 <u>Definition of "Defense"</u> References to "defense" in this Article V shall include investigations of any threatened, pending, or completed action, suit, or proceeding as well as appeals thereof and shall include any defensive assertion of a cross-claim or counterclaim

Section 5.13 <u>Tax Law Limitations</u> No provision of this Article V shall permit or require indemnification or advancement of expenses insofar as such indemnification or advancement would constitute an "act of self-dealing" within the meaning of Section 4941(d) of the Internal Revenue Code of 1986, as amended, (the "Code") or a "taxable expenditure" within the meaning of Section 4945(d) of the Code

Section 5.14 Severability If any provision of this Article V or the application of any such provision to any person or circumstance is held invalid, illegal, or unenforceable for any reason whatsoever, the remaining provisions of this Article V and the application of such provision to other persons or circumstances shall not be affected thereby, and to the fullest extent possible the court finding such provision invalid, illegal, or unenforceable shall modify and construe the provision so as to render it valid and enforceable as against all persons or entities and to give the maximum possible protection to persons entitled to indemnification and advancement of expenses under this Article V, within the bounds of validity, legality, and enforceability. Without limiting the generality of the foregoing, if any person who is or was serving in a Covered Capacity is entitled under the provisions of this Article V to indemnification for a portion but less than all of the liabilities and expenses, including, without limitation, judgments, amounts paid in settlement, attorneys' fees, excise taxes or penalties, fines, and other expenses actually and reasonably incurred by him or her in connection with a threatened, pending, or completed action, suit, or proceeding (including, without limitation, the investigation, defense, settlement, or appeal of such action, suit, or proceeding), whether civil, criminal, administrative, investigative, or appellate, the Corporation shall nevertheless indemnify such person for the portion thereof to which he or she is entitled

#### ARTICLE VI BYLAWS

Section 6.1 <u>Amendment and Notice of Amendment</u> These Bylaws may be amended only (a) by the affirmative vote of a majority of the Trustees in office, provided the motion to amend the Bylaws is so approved at two consecutive meetings of the Board, or (b) by the unanimous vote of the Trustees in office. If an amendment is to be approved at a meeting of the Board, the notice of such meeting must state that a purpose of the meeting is to consider a proposed amendment of the Bylaws and must contain or be accompanied by a copy or summary of the proposed amendment

Section 6.2 Copy of the Bylaws The Corporation shall keep at its principal office a copy of the Bylaws, as amended, which shall be open to inspection by any Trustee at all reasonable times during office hours

Section 6.3 <u>Headings</u> Headings within these Bylaws are provided for purposes of convenience only and shall not be taken into account for purposes of construing or interpreting these Bylaws

Restated September 3, 2003 Amendments as of January 23, 2007

TAX ID #43-6064859

TAX YEAR ENDING: 6/30/07

### PART VII-B, QUESTION 5C. TAXES ON TAXABLE EXPENDITURES

### FORM 990PF

### INFORMATION RELATING TO GRANTS SUBJECT TO EXPENDITURE RESPONSIBILITY

**GRANT #:** 

20050324

**GRANTEE:** 

Association of University Technology Managers

60 Revere Drive, Suite 500

Northbrook, IL 60062

**GRANT APPROVAL DATE:** 

**GRANT AMOUNT:** 

September 17, 2004

\$356,000.00

DATE OF PAYMENT	AMOUNT OF PAYMENT	TOTAL OF PAYMENTS
March 23, 2005	\$118,500.00	
August 2, 2005	\$113,500.00	
November 28 ,2006	\$67,000.00	\$299,000.00

TOTAL SPENT AS OF

\$172,128 00

JUNE 30, 2007:

DATE OF REPORT FOR

**GRANTEE:** 

November 8, 2007

**PURPOSE:** 

Support a data collection and research initiative which will provide a broader understanding of the role of university technology transfer and will be made available to universities, government, and not-for-profit resources interested in supporting the outcomes of federally-funded research.

**DIVERSION:** 

To the knowledge of the Foundation, no funds have been directed to any activity other than the activity for which the

grant was originally made.

**VERIFICATION:** 

The grantor has no reason to doubt the accuracy or reliability of the report from the grantee; therefore, no independent

TAX ID #43-6064859

TAX YEAR ENDING: 6/30/07

### PART VII-B, QUESTION 5C. TAXES ON TAXABLE EXPENDITURES

### FORM 990PF

### INFORMATION RELATING TO GRANTS SUBJECT TO EXPENDITURE RESPONSIBILITY

**GRANT #:** 

20050948

**GRANTEE:** 

April 13, 2005

Kauffman Innovation Network, Inc.

4801 Rockhill Road Kansas City, MO 64110

**GRANT APPROVAL DATE:** 

**GRANT AMOUNT:** 

\$637,500.00

(Amended July 3, 2007)

DATE OF PAYMENT	AMOUNT OF PAYMENT	TOTAL OF PAYMENTS
July 1, 2005	\$172,472.00	
March 10, 2006	\$172,472.00	\$344,944.00

TOTAL SPENT AS OF

\$344,944 00

JUNE 30, 2007:

DATE OF REPORT FOR

**GRANTEE:** 

July 23, 2007

**PURPOSE:** 

Advance the scientific and technological knowledge and research developed by universities and other 501(c)(3) scientific research institutions by improving institutional capability to disseminate scientific discoveries and facilitating a better understanding of the extent of compliance with the Bayh-Dole Act of 1980.

**DIVERSION:** 

To the knowledge of the Foundation, no funds have been directed to any activity other than the activity for which the

grant was originally made.

**VERIFICATION:** 

The grantor has no reason to doubt the accuracy or reliability of the report from the grantee; therefore, no independent

TAX ID #43-6064859

TAX YEAR ENDING: 6/30/07

### PART VII-B, QUESTION 5C. TAXES ON TAXABLE EXPENDITURES

### FORM 990PF

### INFORMATION RELATING TO GRANTS SUBJECT TO EXPENDITURE RESPONSIBILITY

**GRANT #:** 

20060564

**GRANTEE:** 

Central States Center for School Reform, Inc.

Northland Human Services Center

**Suite 2200** 

3100 NE 83rd Street Kansas City, MO 64119

**GRANT APPROVAL DATE:** 

**GRANT AMOUNT:** 

November 15, 2005

\$25,000.00

DATE OF PAYMENT	AMOUNT OF PAYMENT	TOTAL OF PAYMENTS
February 24, 2006	\$25,000.00	\$25,000.00

**TOTAL SPENT AS OF** 

**JUNE 30, 2007:** 

\$25,000 00

DATE OF REPORT FOR

**GRANTEE:** 

November 14, 2007

**PURPOSE:** 

Build the capacity of the Central States Center for School

Reform to support schools in Greater Kansas City.

**DIVERSION:** 

To the knowledge of the Foundation, no funds have been

directed to any activity other than the activity for which the

grant was originally made.

**VERIFICATION:** 

The grantor has no reason to doubt the accuracy or reliability

of the report from the grantee; therefore, no independent

TAX ID #43-6064859

TAX YEAR ENDING: 6/30/07

### PART VII-B, QUESTION 5C. TAXES ON TAXABLE EXPENDITURES

### FORM 990PF

### INFORMATION RELATING TO GRANTS SUBJECT TO EXPENDITURE RESPONSIBILITY

**GRANT #:** 

20070347

**GRANTEE:** 

Sally Ride Science

9191 Towne Centre Dr.

Ste L101

San Diego, CA 92122

**GRANT APPROVAL DATE:** 

March 14, 2007

**GRANT AMOUNT:** 

\$75,000.00

DATE OF PAYMENT	AMOUNT OF PAYMENT	TOTAL OF PAYMENTS
May 9, 2007	\$75,000.00	\$75,000.00

TOTAL SPENT AS OF

JUNE 30, 2007:

\$75,000.00

DATE OF REPORT FOR

**GRANTEE:** 

June 29, 2007

PURPOSE:

Sponsor the Sally Ride Science Festival 2007 to engage girls

in math, engineering, technology, and science fields of study

and careers in Kansas City, Missouri, April 14, 2007.

**DIVERSION:** 

To the knowledge of the Foundation, no funds have been

directed to any activity other than the activity for which the

grant was originally made.

**VERIFICATION:** 

The grantor has no reason to doubt the accuracy or reliability

of the report from the grantee; therefore, no independent

TAX ID #43-6064859

TAX YEAR ENDING: 6/30/07

### PART VII-B, QUESTION 5C. TAXES ON TAXABLE EXPENDITURES

### FORM 990PF

### INFORMATION RELATING TO GRANTS SUBJECT TO EXPENDITURE RESPONSIBILITY

**GRANT #:** 

20070884

**GRANTEE:** 

Richard E Caruso, Ph.D.

Founder

Uncommon Individual Foundation 795 East Lancaster Avenue, Suite 204

Villanova, PA 19085

**GRANT APPROVAL DATE:** 

April 17, 2007

**GRANT AMOUNT:** 

\$600,000 00

DATE OF PAYMENT	AMOUNT OF PAYMENT	TOTAL OF PAYMENTS
June 6, 2007	\$200,000.00	\$200,000 00

TOTAL SPENT AS OF

JUNE 30, 2007:

N/A

DATE OF REPORT FOR

**GRANTEE:** 

Report due December 31, 2007

**PURPOSE:** 

Support for efforts to educate mentors and protégés, develop curriculum supporting technology and programs relating to such education, and conduct resear ch about the mentor-

protégé relationship.

DIVERSION:

To the knowledge of the Foundation, no funds have been directed to any activity other than the activity for which the

grant was originally made.

**VERIFICATION:** 

The grantor has no reason to doubt the accuracy or reliability

of the report from the grantee; therefore, no independent

TAX ID #43-6064859

TAX YEAR ENDING: 6/30/07

### PART VII-B, QUESTION 5C. TAXES ON TAXABLE EXPENDITURES

### FORM 990PF

### INFORMATION RELATING TO GRANTS SUBJECT TO EXPENDITURE RESPONSIBILITY

**GRANT #:** 

20070986

**GRANTEE:** 

Hewlett-Packard Company

1501 Page Mill Road, MS 1167

Palo Alto, CA 94304

**GRANT APPROVAL DATE:** 

March 23, 2007

**GRANT AMOUNT:** 

\$75,000.00

DATE OF PAYMENT	AMOUNT OF PAYMENT	TOTAL OF PAYMENTS
May 2, 2007	\$75,000.00	\$75,000.00

TOTAL SPENT AS OF

**JUNE 30, 2007:** 

N/A

DATE OF REPORT FOR

**GRANTEE:** 

Report due October 31, 2007

**PURPOSE:** 

Support a conference for higher education leaders focused

on developing strategies to improve innovation and

entrepreneurship in higher education.

**DIVERSION:** 

To the knowledge of the Foundation, no funds have been

directed to any activity other than the activity for which the

grant was originally made.

**VERIFICATION:** 

The grantor has no reason to doubt the accuracy or reliability

of the report from the grantee; therefore, no independent

# Ewing Marion Kauffman Foundation ATTACHMENT TO PART IX-A – SUMMARY OF DIRECT CHARITABLE ACTIVITIES

For the Fiscal Year Ended June 30, 2007

### PROGRAM DESCRIPTIONS

### FastTrac®

FastTrac® is a practical, experiential curriculum that teaches entrepreneurs how to learn and hone the skills needed to create, manage and grow a successful business. FastTrac participants work on their own business ideas or business ventures throughout the course Experienced business counselors and a course instructor lead small-group and individual learning, and provide advice on class assignments. FastTrac courses are offered at various sites around the country.

### **Angel Capital Education Foundation**

The Angel Capital Education Foundation (ACEF) is a charitable organization devoted to educating angel investors, entrepreneurs, economic development professionals, and policy makers and to collecting and disseminating data about the critical role of angel investors and angel investing in providing start-up capital for new entrepreneurial businesses. The programs of the ACEF include The Power of Angel Investing curriculum and an annual summit that provides a forum for learning by and among angel investors, entrepreneurs, economic development professionals, and policy makers throughout North America Regional meetings, seminars and workshops enhance understanding among and about angel groups and activities which facilitates collaboration on research, education and public awareness activities. The ACEF also researches the impact of angel investing on entrepreneurship and the economy, investment trends, market size, and measures of success

### Web Portal for Entrepreneurs

The Web Portal project involves the design and development of an online resource dedicated to serving the needs of growth-oriented entrepreneurs. The site provides entrepreneurs a new source to tap for timely, practical information on how to start, manage and expand their businesses. An evolution of knowledge, perspective, and the Foundation's EntreWorld Web site, the new eVenturing site launched in November 2005, with rich content, including articles created by entrepreneurs exclusively for the site, and an in-depth aggregation of relevant educational content on the Web on a wide array of subjects – from accessing capital to implementing successful recruiting strategies and competing in global markets. The site also features fresh material gathered though a link-blog established to identify the latest information on different aspects of entrepreneurship from a wide variety of sources.

### Research & Policy

Through an intense research strategy, the Kauffman Foundation aims to push the field of entrepreneurship into the academic mainstream, elevating the importance that both academic researchers and policy makers give to the subject. To accomplish this, the Foundation is working with our grantee-partners to pursue new knowledge in key subject areas we believe are critical to understanding and legitimizing entrepreneurship. In the area of youth education, we are using research to help uncover the most effective programs and approaches for helping Kansas City area children succeed in school and in life.

# Ewing Marion Kauffman Foundation ATTACHMENT TO PART IX-A, 990PF - SUMMARY OF DIRECT CHARITABLE ACTIVITIES For the Fiscal Year Ended June 30, 2007

PROGRAM AREA (1)	ADULT	ADULT	ADULT	RESEARCH & POLICY
PROGRAM (1)	FastTrac®	Angel	Web Portal for Entrepreneurs	
PROGRAM (1)	Tastriaco	Aligor	Entropionous	
Programmatic Operating Expenses				
Direct Expenses				
Professional Fees	\$561,987	\$520,179	\$388,602	\$4,712,772
Travel, Conferences, Meetings	78,265	58,076	23,923	642,405
Wages	197,806	210,356	335,564	1,370.205
Other Expenses	64,687	2,789	87,441	133,114
Subtotal Direct Expenses	902,745	791,400	835,530	6,858,496
Indirect Expenses				
Occupancy	30,243	24,195	30,243	181,461
Technology	14,865	11,892	14,865	103,528
Subtotal Indirect Expenses	45,108	36,087	45,108	284,989
Total Programmatic Operating Expenses	947,853	827,486	880,639	7,143,485
Grant Payments	28,000	100,000	348,750	11,687,724
TOTAL	\$975,853	\$927,486	\$1,229,389	\$18,831,208

Name: Ewing Marion Kauffman Foundation

Type of Organization: Private foundation

Submit Applications to: Grant Administrator 4801 Rockhill Road Kansas City, Missouri 64110-2046 (816) 932-1000

Web address: www kauffman org

Founder: Ewing Marion Kauffman (1916-1993)

Year Founded: 1966

**Focus areas:** The Foundation focuses its operations and grantmaking on solving the underlying social problems in the two areas Ewing Kauffman devoted his life to entrepreneurship and education

History: The late entrepreneur and philanthropist Ewing Marion Kauffman established The Kauffman Foundation in the mid-1960s. Ewing Kauffman's early philanthropic efforts involved the development of innovative programs to help at-risk children and youth stay in school, avoid using drugs, and become productive members of society. As the Foundation evolved, he listened to advisors and critics of rich and influential philanthropic foundations and began to shape a philanthropy that would drive impact His impulses to philanthropy came out of the deepest roots of his own life and experience. As an entrepreneur, Ewing Kauffman felt strongly about the value of entrepreneurship as a means to help individuals gain economic independence and as the best way to create jobs and wealth in society. Mr. Kauffman expected his Foundation to make the biggest impact possible by being innovative and never settling for the status quo

Ewing Kauffman: Ewing Kauffman was the prototypical entrepreneur, who started with few resources. He grew his firm, Marion Laboratories, into a multibillion-dollar company over four decades, and did so in an ethical and compassionate manner. He brought baseball back to Kansas City by establishing the Kansas City Royals. He experienced first hand the rewards of education and entrepreneurship for himself, his family, his work associates, and his community. He believed philanthropy could and should promote entrepreneurship and education as a means to improve lives.

Foundation Overview: The Ewing Marion Kauffman Foundation works with others to encourage entrepreneurship across America and improve the education of children and youth. Often taking the unconventional path, we seek to lead with ideas, content, and relationships that harness the power of entrepreneurship and innovation to grow economies and improve human welfare. Through its research and other initiatives, the Kauffman Foundation aims to open young people's eyes to the possibility of entrepreneurship, promote entrepreneurship education, raise awareness of

entrepreneurship-friendly policies, and find alternative pathways for the useful application and possible commercialization of new knowledge and technologies. The Foundation also works to prepare students to be innovators, entrepreneurs and skilled workers in the 21st century economy through initiatives designed to improve learning in math, engineering, science and technology.

The Role of Philanthropy: Philanthropy can bring a fresh perspective in the absence of traditional competitive pressures and bureaucratic constraints that limit or inhibit creativity, innovation, and responsible programmatic risk taking. This freedom comes with the responsibility to bring new ideas, energy and people to the mix and ultimately to devote leadership and resources in ways that others cannot

Our Philosophy: The Kauffman Foundation operates as an entrepreneurial foundation taking calculated reasonable programmatic risks and looking for opportunities where our resources (applied in a thoughtful way) can make a meaningful difference in the lives of people in the areas in which we work.

Guided by research and original thinking, we focus on ideas that have the power to reshape the knowledge and information available to entrepreneurs and those interested in entrepreneurship, and the ways academic achievement can encourage children to think for themselves and realize their dreams

Our Vision: A society of economically independent individuals who are engaged citizens, contributing to the improvement of their communities

Our Mission: To help individuals attain economic independence by advancing educational achievement and entrepreneurial success, consistent with the aspirations of our founder, Ewing Marion Kauffman

Our Approach: In pursuit of our mission, we will abide by key principles espoused by our founder.

- Identify opportunities where application of the Foundation's people, ideas, and capital can benefit society in significant and measurable ways.
- Develop innovative, research-based programs leading to practical, sustainable solutions that are widely accepted and implemented
- Treat the Kansas City region as a program incubator, where feasible, in which new approaches can be tried and tested before being disseminated nationally.
- Partner with others to leverage our resources and capabilities while avoiding the creation of dependency.

Our Credo: Our work is guided by certain beliefs about how the Ewing Marion Kauffman Foundation will achieve the most good for the greatest number in advancing educational achievement and entrepreneurial success. These goals were the passion of our founder, an American entrepreneur who believed that giving back was the highest form of citizenship.

As stewards of Mr. Kauffman's trust and values, we believe . . .

- We must pursue excellence in everything we do.
- Excellence must be driven from within each of us.
- We are sustained by supporting each other professionally and personally.
- Our culture requires personal growth, respect, honesty, openness, and humility.
- We are responsible for making prudent and wise use of all of our resources in ways that achieve goals most efficiently.
- We will make a meaningful difference by recognizing and pursuing opportunities, thinking creatively, and taking thoughtful action.
- Our grant decisions must be guided by research, purposeful discussion, factbased judgments, fairness, and clearly articulated expectations
- We must hold ourselves to high standards of effective grant making and our grantees to high standards of performance
- We will advance the areas in which we work by acknowledging and sharing our failures and successes with others.
- We are privileged to do this work.

Each associate of the Kauffman Foundation is responsible for bringing the words of our Credo to life

Kauffman Foundation in Kansas City: Kansas City was Ewing Kauffman's home and it will always be the home of the Kauffman Foundation. Mr. Kauffman directed the Foundation to have a national focus, coupled with an enduring interest in Kansas City. He felt Kansas City should be a wellspring for a continuous stream of new ideas and programs that could be replicated across the nation to transform society, and likewise that ideas proven elsewhere in entrepreneurship and education could be imported to transform Kansas City.

Grants and Initiatives: The Kauffman Foundation makes grants and supports initiatives in entrepreneurship and education at points where we can step into an issue and affect the lives of a great many people in a significant way for the long term

Grants fund particular projects or programs related to our focus areas. The Foundation's grant making framework includes idea grants to get innovation moving, seed grants to pilot and test good ideas, and scale grants to refine and grow good programs. We make sustaining grants to programs only as needed and we watch for programs that can be spun out on their own.

While an individual grant may focus on a narrow piece of our work, initiatives are larger enterprises that support a broader idea or a wider field of interest. As a result, a single grant, or a group of several grants, may support a single major initiative

Ewing Kauffman advised his associates to invest in people and be willing to take risks as we look for opportunities to promote positive education and accelerate entrepreneurship in America. Through our activities we look for ways to advance promising programs by leveraging our grants to bring additional funding and resources to worthy endeavors.

The Kauffman Foundation does not use a grant application form or formal application process. We do not have proposal deadlines or established funding limits. We have not

established maximum or minimum dollar amounts. Grant sizes range from a few thousand to several million dollars, depending on the size of the organization and the scope of the project.

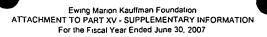
Geographic Areas for Funding: The Kauffman Foundation only funds programs within the United States. The bulk of our education grants go to organizations within the Kansas City metropolitan area The Kauffman Foundation's entrepreneurship efforts fund programs and activities nationally, including within the Kansas City area

Our Grant Review Process: The route a grant proposal takes through the Foundation depends on the size of the grant, how closely it aligns with the Foundation's goals, and whether funding is available.

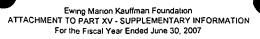
**Unsolicited Proposals:** Organizations that work in the Kauffman Foundation's two areas of interest are welcome to apply for funding. However, we are only able to fund a small number of the proposals received each year. We strive to respond to all letters of inquiry and applications for funding

### The Kauffman Foundation generally does not fund:

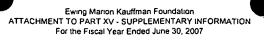
- Requests from individuals, political, social, or fraternal organizations
- Endowments, special events, arts, or international programs
- Loans, start-up expenses, or seed or other capital funding for private businesses or scholarships requested by individuals
- Institutions that discriminate on the basis of race, creed, gender, national origin, age, disability or sexual orientation in policy or in practice
- Programs in furtherance of sectarian religious activities, impermissible lobbying or legislative activities, or political activity
- Programs targeted for people with specific physical, medical or psychological conditions;
- Medical research or profit-oriented enterprises.



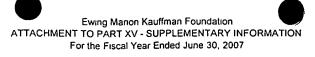
Africanbe NFP - Chicago, IL Total Alzheimers Disease and Related Disorders Association - Prairie Village, KS American Academy of Family Physicians Foundation - Shawnee Misson, KS American Cancer Society Inc - Framingham, MA	Number of Gifts 1 2	Associate Amount \$100 \$1 025	Match Amoun
Alzheimers Disease and Related Disorders Association - Praine Village, KS  American Academy of Family Physicians Foundation - Shawnee Misson, KS  American Cancer Society Inc - Framingham, MA			\$20
American Academy of Family Physicians Foundation - Shawnee Misson, KS American Cancer Society Inc - Framingham, MA		1 <b>S1</b> 0251	
American Cancer Society Inc - Framingham, MA			\$2,05
	<del></del>	\$25	\$5
		\$50	\$10
American Cancer Society Inc - Kansas City, MO	<del>}</del>	\$100	\$20
American Cancer Society Inc - Wichita, KS		\$75	\$15
American Diabetes Association Inc - Alexandria, VA	1	\$50	\$10
American Heart Association Inc - American Stroke Association Inc - Overland Park, KS	1	\$26	\$5
American Heart Association Inc - Topeka, KS  American International College - Springfield, MA		\$25	\$5
American Lung Association of Kansas - Topeka, KS		\$7,000 \$25	\$14,00 \$5
American National Red Cross - Washington, DC		\$100	\$20
American Royal Association - Kansas City, MO	1	\$200	\$40
American Stroke Foundation - Mission, KS	1	\$50	\$10
Americas Promise - The Alliance for Youth - Alexandria, VA	2	\$3,000	\$6,00
Americas Second Harvest - Chicago, IL	1	\$1,000	\$2,00
Animal Humane Association of New Mexico Inc - Albuquerque, NM	1	\$50	\$10
Arthritis Foundation Inc - Wichita, KS	1	\$250	\$50
Assistance League of Kansas City - Kansas City, MO	1	\$50	\$10
Avila University - Kansas City, MO	1	\$1,750	\$3 50
Bach Aria Soloists - Kansas City, MO	1	\$100	\$20
Baltimore City Community College - WBJC FM - Baltimore, MD	1	\$2,000	\$4,00
Baltimore Museum of Industry - Baltimore, MD	1	\$100	\$20
Barstow School - Kansas City, MO	3	\$265	\$53
Bert Nash Community Mental Health Center Inc - Lawrence, KS	1	\$200	\$40
Big Brothers and Sisters of Greater Kansas City - Kansas City, MO	_ 6	\$175	\$35
Bishop Sullivan Center Inc 052196 - Kansas City, MO	3	\$465	\$93
Bowling Green State University Foundation - Bowling Green, OH	1	\$250	\$50
Boy Scouts of America - Kansas City, MO	1	\$25	\$50
Boys Club of Greater Kansas City - Kansas City, MO	2	\$450	\$900
Boys Hope Girls Hope - Lenexa, KS	1	\$500	\$1 000
Brown University In Providence in The State of Rhode Island - Providence, RI		\$150	\$300
Bryn Mawr School for Girls of Baltimore City - Baltimore, MD	1	\$5 000	\$10 000
Burlingame Historical Preservation Society Inc - Burlingame, KS	1	\$900	\$1,800
Butterfield Youth Services Inc - Marshall, MO	13	\$1,300	\$2,600
California Institute of Technology - Pasadena, CA	1	\$100 \$200	\$200
Camp Fire USA - Praine Village, KS		\$1 000	\$400 \$2,000
Camp Pasquaney - East Hebron, NH Cape Cod Foundation Inc - Yarmouth Port, MA		\$2 000	\$4 000
Cape Museum of Fine Arts Inc - Dennis, MA	2	\$1,300	\$2 600
Cape Symphony Orchestra Association Incorporated - Yarmouth Port, MA	1	\$100	\$200
Catholic Charities - Kansas City, KS	2	\$1 025	\$2 050
Cato Institute - Washington, DC		\$2 000	\$4 000
Center Point for Leaders - Columbia, MD	1	\$1,000	\$2,000
Central Union Mission - Washington, DC	1	\$1 000	\$2 000
Child Advocacy Services Center Inc - The Children's Place - Kansas City, MO	1	\$100	\$200
Children's Center for the Visually Impaired - Kansas City, MO	3	\$1,200	\$2,400
Christian Foundation for Children and Aging - Kansas City, KS	14	\$475	\$950
City Union Mission Inc - Kansas City, MO	1	\$25	\$50
Civicus World Alliance for Citizen Participation Inc - Washington, DC	1	\$100	\$200
Coe College - Cedar Rapids, IA	1	\$100	\$200
College Entrance Examination Board - New York, NY	2	\$1,500	\$3,000
Command and General Staff College Foundation - Fort Leavenworth, KS	1	\$250	\$500
Communities Foundation of Oklahoma Inc - Oklahoma City, OK	1	\$1,000	\$2,000
Creative Arts Center in Chatham Inc - Chatham, MA	3	\$300	\$600
Curators of the University of Missoun - University of Missoun-Kansas City - Kansas City, MO	13	\$3,068	\$6,095
Cystic Fibrosis Foundation Headquarters - Washington, DC	1	\$25	\$50
Domestic and Foreign Missionary Society of the Protestant Episcopal - St. John's			
piscopal Church - Norman, OK	1	\$2,000	\$4,000
agle Hill Foundation of Massachusetts Inc - Eagle Hill School - Hardwick, MA	1	\$4,000	\$8,000
Idredge Public Library - Chatham, MA	1	\$500	\$1 000
pilepsy Foundation Heart of America - Epilepsy Foundation of Kansas and W. Missouri - Kansas City, MO	2	\$50	\$100
vans Scholars Foundation - Golf, IL	2	\$10,000	\$20,000
xcelsior College - Albany, NY	. 2	\$1,100	\$2,200
irefly Childrens Network Inc - Washington, DC	1	\$500	\$1,000
oundation for Inclusive Religious Education Inc - Kansas City, MO	1	\$50	\$10
oundation Workshop for the Handicapped - Grandview, Mo	1	\$2,000	\$4,00
riends of Education Inc - New York, NY	1	\$10 000	\$20 000
riends of Kaw Point Park Inc - Kansas City, KS	1	\$100	\$200
riends of Lakeside Nature Center Incorporated - Kansas City, MO	1	\$25	\$5
General Council on Finance & Admins of the United Mothodist Church - The First United	1	\$200	\$400
		\$1,025	\$2,05
lethodist Church of Baldwin City - Baldwin City, KS		a 1,UZ5	\$25,000
dethodist Church of Baldwin City - Baldwin City, KŞ Genesis School - Kansas City, MO	2	£47 E00	
Methodist Church of Baldwin City - Baldwin City, KS Genesis School - Kansas City, MO Gore Range Natural Science School Non-Profit Corporation - Avon, CO	2	\$17,500	323,000
Methodist Church of Baldwin City - Baldwin City, KS Genesis School - Kansas City, MO Gore Range Natural Science School Non-Profit Corporation - Avon, CO Greater Kansas City Community Foundation - Chris Anthony Memorial Brain Tumor		\$17,500 \$100	
Methodist Church of Baldwin City - Baldwin City, KS Genesis School - Kansas City, MO Gore Range Natural Science School Non-Profit Corporation - Avon, CO Greater Kansas City Community Foundation - Chris Anthony Memorial Brain Tumor Research Fund - Kansas City, MO	1	\$100	\$200
Methodist Church of Baldwin City - Baldwin City, KS Genesis School - Kansas City, MO Gore Range Natural Science School Non-Profit Corporation - Avon, CO Greater Kansas City Community Foundation - Chris Anthony Memorial Brain Tumor	2		



Recipient Organization	Number of	Associate Amount	Match Amount
Harvesters - The Community Food Network - Kansas City, MO	Gifts 2		
Head Start of Shawnee Mission Inc - Overland Park, KS	1	\$200 \$100	\$400 \$200
Heart of America United Way Inc - Kansas City, MO	3		\$33,382
Heifer Project International Inc - Little Rock, AR	2		\$10,070
Hentage Foundation - Washington, DC	1	\$1,000	\$2,000
Hillcrest Ministries - Liberty, MO	2		\$1 600
Hillcrest Ministries Affiliate 2 - Kansas City, MO Hillcrest Ministries Affiliate No 1 - Hillcrest Transitional Housing - Independence, MO	1	\$10,000 \$25	\$20,000 \$50
Hispanic Policy Development Project Inc - New York, NY	4		\$52,000
Homeless Alliance - Oklahoma City, OK	1	\$500	\$1,000
Hospice of the Carolina Foothills Inc - Columbus, NC	1	\$200	\$400
House of Menuha - Kansas City, MO	<del>  1</del>	\$25	\$50
Humane Society of the United States - Washington, DC Illinois State University Foundation - Normal, IL	<del> </del>	\$25 \$5,000	\$50 \$10,000
In As Much Ministry - The Salvation Army - Liberty, MO	<del>                                     </del>		\$200
Independent Living Services for Youth Inc - Norman, OK	1	\$1,000	\$2,000
Inroads Inc - Kansas City, MO	1	\$150	\$300
Institute for Global Ethics - Camden, ME	1	\$100	\$200
Institute for Myeloma and Bone Cancer Research - West Hollywood, CA	1	\$5,000	\$10 000
Ivanhoe Neighborhood Council - Kansas City, MO Jewish National Fund - Keren Kayemeth Leisrael - Inc - Rockville Center, NY	<del>                                     </del>	\$1 000 \$34	\$2 000 \$68
Johnson County Community College Foundation - Overland Park, KS		\$9 850	\$19 700
Junior Golf Foundation of Greater Kansas City Inc - First Tee Of Greater Kansas City -	<u>-</u>		
Overland Park, KS	2	\$1,050	\$2 100
Juvenile Diabetes Research Foundation International - Chicago, IL	2	\$1 691	\$3 382
Juvenile Diabetes Research Foundation International - Kansas City, MO	2	\$75	\$150
Kansas Big Brothers Big Sisters Inc - Lawrence, KS	1 1	\$1,000	\$2,000
Kansas City Friends of Alvin Ailey - Kansas City, MO		\$2,500	\$5,000
Kansas City Harmony Inc - Kansas City, MO Kansas City Hospice - Kansas City, MO	1 2	\$125 \$50	\$250 \$100
Kansas City Nospice - Kansas City, MO Kansas City Symphony - Kansas City, MO	2	\$5 100	\$10 200
Kansas City Symphony Chorus - Kansas City, MO	1	\$1,000	\$2,000
Kansas State University Foundation - Manhattan, KS	1	\$6,000	\$10 000
Kansas University Endowment Association - Lawrence, KS	5	\$21 205	\$42 410
Kauffman Center for the Performing Arts - Kansas City, MO	2	\$10 000	\$20 000
Kennedy Kneger Foundation Inc - Baltimore, MD	1	\$1,000 \$500	\$2 000 \$1 000
Lawrence Community Shelter Inc - Lawrence, KS Lawrence Humane Society Inc - Lawrence, KS		\$110	\$220
Leukemia & Lymphoma Society Inc - Pittsfield, MA	1	\$25	\$50
Leukemia & Lymphoma Society Inc - Shawnee Mission, KS	2	\$50	\$100
Little Sisters of the Poor of Kansas City - Jeanne Jugan Center - Kansas City, MO	1	\$100	\$200
Los Angeles Police Academy Magnet School Foundation - Beverly Hills, CA	1	<b>\$</b> 500	\$1 000
Louise Wells Cameron Art Museum - Wilmington, NC	1	\$50	\$100
Lung Cancer Alliance - Washington, DC Main Street Corndor Development Corporation - Kansas City, MO	1	\$25 \$150	\$50 \$300
March of Dimes Birth Defects National Foundation - Kansas City, MO	8	\$535	\$1,070
Marilyn Horne Foundation - New York, NY	1	\$1,000	\$2,000
Matthew Reardon Center Inc - Savannah, GA	1	\$2,000	\$4 000
Mid-Coast Radio Project Inc - Kansas City, MO	2	\$100	\$200
Midwest Foster Care and Adoption Association - Independence, MO	1	\$150	\$300
Miller Dwan Medical Center Foundation - Duluth, MN		\$25 \$100	\$50 \$200
Millsaps College - Jackson, MS Missouri Repertory Theatre Inc - Kansas City, MO	1	\$5 000	\$10,000
Muscular Dystrophy Association - Kansas City, MO	5	\$250	\$500
Music Academy of the West - Santa Barbara, CA	1	\$500	\$1 000
National Audubon Society Inc - Audubon Maryland DC - Bozman, MD	1	\$25	\$50
National Council of the Churches of Christ In the USA - Crop Walk - Lenexa, KS	2	\$50	\$100
National Ghost Ranch Foundation Inc - Abiquiu, NM		\$500	\$1,000
National Hospice Foundation - Alexandria, VA	1	\$1,000 \$100	\$2,000 \$200
National Multiple Sclerosis Society - Clive, IA National Multiple Sclerosis Society - Denver, CO		\$50	\$100
National Multiple Scierosis Society - Deriver, CO	2	\$100	\$200
National Multiple Scierosis Society - Mission, KS	35	\$3,542	\$7,084
National Philanthropic Trust - Breast Cancer 3 Day - Jenkintown, PA	7	\$300	\$600
Negro Leagues Baseball Museum Inc - Kansas City, MO	2	\$60	\$120
Nelson Gallery Foundation - Kansas City, MO	4	\$5 205	\$10,370
New Orleans Area Habitat for Humanity Inc - New Orleans, LA	1	\$50	\$100 \$200
Niles Home for Children - Kansas City, MO Northwest Foundation Inc - Maryville, MO	1	\$100 \$100	\$200
Oakland Private Industry Council - Oakland, CA	<del>                                     </del>	\$10,000	\$20,000
Ohey Sholom - The National Synagogue - Washington, DC	1	\$667	\$1,334
Oklahoma Blood Institute - Oklahoma City, OK	1	\$1,000	\$2,000
Oklahoma City Food Bank Inc - Oklahoma City, OK	1	\$1,000	\$2,000
Onaway Trust - Albany, NY	1	\$1,000	\$2,000
One Family Inc - Boston, MA	<del>                                 </del>	\$50	\$100 \$200
O'Neill Health Center Inc - Hyannis, MA Open Options Inc - United Cerebral Palsy of Greater Kansas - Kansas City, MO	<del>  </del>	\$100 \$50	\$100
Operation Breakthrough Inc - Kansas City, MO	2	\$750	\$1,500
Ozanam - Kansas City, MO	1	\$350	\$700
Parkinson Association of Greater Kanses City - Overland Park, KS	2	<b>\$</b> 75	\$150
PAX Inc - New York, NY	1	\$3,334	\$6,667
Pembroke Hill School - Kansas City, MO Phi Delta Theta Educational Foundation - Oxford, OH	1 1	\$35 \$500	\$70 \$1,000



Associate Amount   March Annou   March Ann		Number		
Planned Parenthoed of Kanasa and Muk-Missouri - Overland Park, KS	Recipient Organization	Number of Gifts	Associate Amount	Match Amoun
Fight Senor Services Inc. Kanasa City, MO	Planned Parenthood Federation of America Inc - New York, NY	1		
Provided Tarker (1974)   1   100   12   13   13   13   13   13   13   13		2		
President   Decide   Process   Paul		<del> </del>		
Protestant Episcopal Church In the United States of Amenca - St. Paul's Church - St. Paul's Episcopal Day School - Kansas City, MO		<del></del>		\$15
Egeograph Low Schools   1.5   1.5   1.5   1.5   1.5   1.5   1.5   1.5   1.5   1.5   1.5   1.5   1.5   1.5   1.5   1.5   1.5   1.5   1.5   1.5   1.5   1.5   1.5   1.5   1.5   1.5   1.5   1.5   1.5   1.5   1.5   1.5   1.5   1.5   1.5   1.5   1.5   1.5   1.5   1.5   1.5   1.5   1.5   1.5   1.5   1.5   1.5   1.5   1.5   1.5   1.5   1.5   1.5   1.5   1.5   1.5   1.5   1.5   1.5   1.5   1.5   1.5   1.5   1.5   1.5   1.5   1.5   1.5   1.5   1.5   1.5   1.5   1.5   1.5   1.5   1.5   1.5   1.5   1.5   1.5   1.5   1.5   1.5   1.5   1.5   1.5   1.5   1.5   1.5   1.5   1.5   1.5   1.5   1.5   1.5   1.5   1.5   1.5   1.5   1.5   1.5   1.5   1.5   1.5   1.5   1.5   1.5   1.5   1.5   1.5   1.5   1.5   1.5   1.5   1.5   1.5   1.5   1.5   1.5   1.5   1.5   1.5   1.5   1.5   1.5   1.5   1.5   1.5   1.5   1.5   1.5   1.5   1.5   1.5   1.5   1.5   1.5   1.5   1.5   1.5   1.5   1.5   1.5   1.5   1.5   1.5   1.5   1.5   1.5   1.5   1.5   1.5   1.5   1.5   1.5   1.5   1.5   1.5   1.5   1.5   1.5   1.5   1.5   1.5   1.5   1.5   1.5   1.5   1.5   1.5   1.5   1.5   1.5   1.5   1.5   1.5   1.5   1.5   1.5   1.5   1.5   1.5   1.5   1.5   1.5   1.5   1.5   1.5   1.5   1.5   1.5   1.5   1.5   1.5   1.5   1.5   1.5   1.5   1.5   1.5   1.5   1.5   1.5   1.5   1.5   1.5   1.5   1.5   1.5   1.5   1.5   1.5   1.5   1.5   1.5   1.5   1.5   1.5   1.5   1.5   1.5   1.5   1.5   1.5   1.5   1.5   1.5   1.5   1.5   1.5   1.5   1.5   1.5   1.5   1.5   1.5   1.5   1.5   1.5   1.5   1.5   1.5   1.5   1.5   1.5   1.5   1.5   1.5   1.5   1.5   1.5   1.5   1.5   1.5   1.5   1.5   1.5   1.5   1.5   1.5   1.5   1.5   1.5   1.5   1.5   1.5   1.5   1.5   1.5   1.5   1.5   1.5   1.5   1.5   1.5   1.5   1.5   1.5   1.5   1.5   1.5   1.5   1.5   1.5   1.5   1.5   1.5   1.5   1.5   1.5   1.5   1.5   1.5   1.5   1.5   1.5   1.5   1.5   1.5   1.5   1.5   1.5   1.5   1.5   1.5   1.5   1.5   1.5   1.5   1.5   1.5   1.5   1.5   1.5   1.5   1.5   1.5   1.5   1.5   1.5   1.5   1.5   1.5   1.5   1.5   1.5   1.5   1.5   1.5   1.5   1.5   1.5   1.5   1.5   1.5   1.5   1.5	Protestant Episcopal Church In the United States of America - St. Paul's Church - St. Paul's	·		
PTA Massoun Congress - Southeast Elementary Schoel PTA - Kansas City, MO 1 1 31500 330.  Public Proteive Neurise - Philadelphia, PA 1 1 31500 330.  Public Proteive Neurise - Philadelphia, PA 1 1 31500 330.  Public Proteive Neurise - Philadelphia, PA 1 1 31500 330.  Public Proteive Neurise - Philadelphia, PA 1 1 31500 330.  Rebudeling Together OKC Inc. Oktahoma City, OK 1 1 3103 32.  Rebudeling Together OKC Inc. Oktahoma City, OK 1 1 3100 32.  Rebudeling Together OKC Inc. Oktahoma City, OK 1 1 3100 32.  Reckurd Inc. Kanasa City, MO 1 1 3100 32.  Rock the Earth - Denver, CO 1 1 323 5 3.  Rockhurd High School - Kanasa City, MO 1 1 3100 32.  Rockhurd High School - Kanasa City, MO 3 327.260 354.5  Rockhurd Linversity - Renasa City, MO 3 327.260 354.5  Rockhurd Linversity - Renasa City, MO 3 327.260 354.5  Salehome Inc Overland Park, KS 3 1 300 32.  Salehome Inc Overland Park, KS 1 300 32.  Salehome Inc Overland Park, KS 1 300 32.  Salessan Boys Club Inc San Francisco, CA 1 300 32.  Salessan Boys Club Inc San Francisco, CA 1 300 32.  Salessan Boys Club Inc San Francisco, CA 1 300 32.  Salessan Boys Club Inc San Francisco, CA 1 300 32.  Salessan Boys Club Inc San Francisco, CA 1 300 34.  Salessan Boys Club Inc San Francisco, CA 1 300 35.  Salessan Boys Club Inc San Francisco, CA 1 300 35.  Salessan Boys Club Inc San Francisco, CA 1 300 35.  Salessan Roy Club Inc San Francisco, CA 1 300 35.  Salessan Roy Club Inc San Francisco, CA 1 300 35.  Salessan Roy Club Inc San Francisco, CA 1 300 35.  Salessan Roy Club Inc San Francisco, CA 1 300 35.  Salessan Roy Club Inc San Francisco, CA 1 300 35.  Salessan Roy Club Inc San Francisco, CA 1 300 35.  Salessan Roy Club Inc San Francisco, CA 1 300 35.  Salessan Roy Club Inc San Francisco, CA 1 300 35.  Salessan Roy Club Inc San Francisco, CA 1 300 35.  Salessan Roy Club Inc San Francisco, CA 1 300 35.  Salessan Roy Club Inc San Francisco, CA 1 300 35.  Salessan Roy Club Inc San Francisco, CA 1 300 35.  Salessan	Episcopal Day School - Kansas City, MO	2	\$1,875	\$3,75
Public Florwiso Ventures - Philadelphia, PA  1 \$15,000  330  8. M. Pyles Boys Camp. Valencia, CA  1 \$100  5. S. A. S.	PTA Missouri Congress - Northview PTA - Kansas City, MO			\$53
Public Tellowson 19 Inc. Kanasa City, MO  Rebuilding Together OKC (Inc. Oklahoma City, OK  Rebuilding Together OKC (Inc. Oklahoma City, OK  Rebuilding Together OKC (Inc. Oklahoma City, OK  Restart Inc. Kanasa City, KO  1 \$1003 \$20  Restart Inc. Kanasa City, KO  1 \$1003 \$20  Restart Inc. Kanasa City, KO  1 \$1003 \$20  Restart Inc. Kanasa City, KO  2 \$15,000 \$30  Restart Inc. Kanasa City, MO  3 \$27,250  Restart Inc. Kanasa City, MO  4 \$27,250  Restart Inc. Kanasa City, MO  4 \$27,250  Restart Inc. Kanasa City, MO  5 \$27,250  Re				<b>\$</b> 33
R. M. Pyles Boys Camp - Valencia, CA Regents of the University of Michigan - Palatine, II. S500 S10 Regents of the University of Michigan - Palatine, II. S500 S10 Regents of the University of Michigan - Palatine, II. S500 S10 Rock the Earth - Deriver, CO Rock the Earth - Deriv				
Septide   Sept				
Régents of the University of Michigan - Palatine, II.         2         \$15,000         330           Rock the Earth - Denver, CO         1         \$1,000         \$20           Rock the Earth - Denver, CO         1         \$1,000         \$20           Rockhurst University - Kanasas City, MO         1         \$1,000         \$20           Rockhurst University - Kanasas City, MO         1         \$23         \$34,50           Rockhurst University - Kanasas City, MO         1         \$23         \$34,60           Rockhurst University - Kanasas City, MO         1         \$22,60         \$34,60           Sant Ighatus Lovela Academy - Stallunors, MD         1         \$22,670         \$33           Sant Ighatus Lovela Academy - Chango, IL         1         \$20         \$30           Salvaton Army - Narman, OK         1         \$300         \$3           Salvaton Army - Washington, DC         1         \$500         \$40           Samuel DL Rodgers Freshill Center In - Kanasas City, MO         1         \$300         \$40           Samuel DL Rodgers Freshill Center In - Kanasas City, MO         1         \$300         \$40           Samuel Stalles Festival In - Skanesalites, RY         1         \$1000         \$20           Samuel Stalles Festival In - Skanesalites, RY				
ReStart Inc Kanasas City, MO  1 \$31,000 \$20. Rockhurst High School - Kanasas City, MO  1 \$32. \$3. Rockhurst High School - Kanasas City, MO  3 \$27.50. Rockhurst High School - Kanasas City, MO  3 \$27.50. Rockhurst High School - Kanasas City, MO  3 \$27.50. Rockhurst High School - Kanasas City, MO  3 \$27.50. Rockhurst High School - Kanasas City, MO  3 \$27.50. Rockhurst High School - Kanasas City, MO  3 \$27.50. Rockhurst High School - Kanasas City, MO  3 \$27.50. Rockhurst High School - Kanasas City, MO  3 \$27.50. Rockhurst High School - Kanasas City, MO  3 \$27.50. Rockhurst High School - Kanasas City, MO  4 \$20. Rockhurst High School - Kanasas City, MO  5 \$20. Rockhurst High School - Kanasas City, MO  5 \$20. Rockhurst High School - Kanasas City, MO  5 \$20. Rockhurst High School - Kanasas City, MO  5 \$20. Rockhurst High School - Kanasas City, MO  5 \$20. Rockhurst High School - Kanasas City, MO  5 \$20. Rockhurst High School - Kanasas City, MO  5 \$20. Rockhurst High School - Kanasas City, MO  5 \$20. Rockhurst High School - Kanasas City, MO  5 \$20. Rockhurst High School - Kanasas City, MO  5 \$20. Rockhurst High School - Rockhurst Rock	Regents of the University of Michigan - Palatine, IL			\$30,00
Rockhurst High School - Kansas City, MO	ReStart Inc - Kansas City, MO		\$1,000	\$2,00
Rockhurst University - Kansas City, MO         3         \$27,250         \$54,5           Rose Hulman Instillue of Technology - Terre Haute, IN         1         \$23,33         \$46,6           Sarchone Inc - Overland Park, KS         1         \$50,0         \$25,67         \$53,3           Sant Scholastica Academy - Ebilimore, MD         1         \$26,00         \$20,0         \$35,00         \$50,0         \$50,0         \$50,0         \$50,0         \$50,0         \$50,0         \$50,0         \$50,0         \$50,0         \$50,0         \$50,0         \$50,0         \$50,0         \$50,0         \$50,0         \$50,0         \$50,0         \$50,0         \$50,0         \$50,0         \$50,0         \$50,0         \$50,0         \$50,0         \$50,0         \$50,0         \$50,0         \$50,0         \$50,0         \$50,0         \$50,0         \$50,0         \$50,0         \$50,0         \$50,0         \$50,0         \$50,0         \$50,0         \$50,0         \$50,0         \$50,0         \$50,0         \$50,0         \$50,0         \$50,0         \$50,0         \$50,0         \$50,0         \$50,0         \$50,0         \$50,0         \$50,0         \$50,0         \$50,0         \$50,0         \$50,0         \$50,0         \$50,0         \$50,0         \$50,0         \$50,0         \$50,0	Rock the Earth - Denver, CO			\$5
Rose Hulman Institute of Technology. Terror Haute, IN         1         \$23 334         \$456           Safehome Inc. Overland Park, Editioner, MD         1         \$2600         \$52           Sant Eghabates Loyela Academy. Falkinnore, MD         1         \$2670         \$53           Sant Scholsteck a Academy. Checago, IL.         1         \$1500         \$25           Salesana Boys Ciub Inc. San Francisco, CA         1         \$200         \$43           Salvation Army. Norman, OK         2         \$200         \$40           Salvation Army. Washington, D. Che.         \$100         \$10         \$50           Salvation Army. Washington, D. Che.         \$100         \$200         \$40           Salvation Army. Washington, D. Che.         \$100         \$10         \$500         \$10           Salvation Army. Washington, J. Che.         \$100         \$10         \$200         \$10         \$10         \$10         \$10         \$10         \$10         \$10         \$10         \$10         \$10         \$10         \$10         \$10         \$10         \$10         \$10         \$10         \$10         \$10         \$10         \$10         \$10         \$10         \$10         \$10         \$10         \$10         \$10         \$10         \$10         <				\$20
Safehome Inc Overland Park, KS   1   \$100   \$25   \$35   \$35   \$35   \$35   \$35   \$35   \$35   \$35   \$35   \$35   \$35   \$35   \$35   \$35   \$35   \$35   \$35   \$35   \$35   \$35   \$35   \$35   \$35   \$35   \$35   \$35   \$35   \$35   \$35   \$35   \$35   \$35   \$35   \$35   \$35   \$35   \$35   \$35   \$35   \$35   \$35   \$35   \$35   \$35   \$35   \$35   \$35   \$35   \$35   \$35   \$35   \$35   \$35   \$35   \$35   \$35   \$35   \$35   \$35   \$35   \$35   \$35   \$35   \$35   \$35   \$35   \$35   \$35   \$35   \$35   \$35   \$35   \$35   \$35   \$35   \$35   \$35   \$35   \$35   \$35   \$35   \$35   \$35   \$35   \$35   \$35   \$35   \$35   \$35   \$35   \$35   \$35   \$35   \$35   \$35   \$35   \$35   \$35   \$35   \$35   \$35   \$35   \$35   \$35   \$35   \$35   \$35   \$35   \$35   \$35   \$35   \$35   \$35   \$35   \$35   \$35   \$35   \$35   \$35   \$35   \$35   \$35   \$35   \$35   \$35   \$35   \$35   \$35   \$35   \$35   \$35   \$35   \$35   \$35   \$35   \$35   \$35   \$35   \$35   \$35   \$35   \$35   \$35   \$35   \$35   \$35   \$35   \$35   \$35   \$35   \$35   \$35   \$35   \$35   \$35   \$35   \$35   \$35   \$35   \$35   \$35   \$35   \$35   \$35   \$35   \$35   \$35   \$35   \$35   \$35   \$35   \$35   \$35   \$35   \$35   \$35   \$35   \$35   \$35   \$35   \$35   \$35   \$35   \$35   \$35   \$35   \$35   \$35   \$35   \$35   \$35   \$35   \$35   \$35   \$35   \$35   \$35   \$35   \$35   \$35   \$35   \$35   \$35   \$35   \$35   \$35   \$35   \$35   \$35   \$35   \$35   \$35   \$35   \$35   \$35   \$35   \$35   \$35   \$35   \$35   \$35   \$35   \$35   \$35   \$35   \$35   \$35   \$35   \$35   \$35   \$35   \$35   \$35   \$35   \$35   \$35   \$35   \$35   \$35   \$35   \$35   \$35   \$35   \$35   \$35   \$35   \$35   \$35   \$35   \$35   \$35   \$35   \$35   \$35   \$35   \$35   \$35   \$35   \$35   \$35   \$35   \$35   \$35   \$35   \$35   \$35   \$35   \$35   \$35   \$35   \$35   \$35   \$35   \$35   \$35   \$35   \$35   \$35   \$35   \$35   \$35   \$35   \$35   \$35   \$35   \$35   \$35   \$35   \$35   \$35   \$35   \$35   \$35   \$35   \$35   \$35   \$35   \$35   \$35   \$35   \$35   \$35   \$35   \$35   \$35   \$35   \$35   \$35   \$35   \$35   \$35   \$35   \$35   \$35   \$35   \$35   \$35   \$35   \$35   \$35   \$35   \$35   \$35   \$35   \$35   \$35   \$35   \$35   \$35   \$35   \$35   \$35				
Sant Inpatus Loyola Academy - Baltimore, MD Sant Scholstein Academy - Checago, IL 1 \$100 \$25 Salesana Boys Club Inc - San Francisco, CA 1 \$200 \$40 Salvation Amy - Norman, OK Salvation Amy - Washington, DC Salvation Amy - Washington, DC Sarmael D. Rodgers Health Center Inc - Kansas City, MO 1 \$200 \$40 Sarvation Amy - Washington, DC Sarmael D. Rodgers Health Center Inc - Kansas City, MO 1 \$200 \$40 Sarvation Amy - Washington, DC Sarvation S				\$20
Salestan Boys Club Inc. San Francisco, CA  3 Salvation Amy. Ananas City, MO  3 Salvation Amy. Norman, OK  3 Salvation Amy. Norman, OK  3 Salvation Amy. Washington, DC  3 Samuel U Rodgers Health Center Inc. *Kanasa City, MO  3 Samuel U Rodgers Health Center Inc. *Kanasa City, MO  4 S500  5 Scence Pioners Inc. *Kanasa City, MO  5 Second Chance Animal Sancituary Inc. Norman, OK  5 Second Chance Animal Sancituary Inc. Norman, OK  5 Second Chance Animal Sancituary Inc. Norman, OK  5 Second Clympres Missour. *Jelferson City, MO  5 Second Clympres Missour. *J	Saint Ignatius Loyola Academy - Baltimore, MD			\$5 34
Salvation Army - Kansas City, MO Salvation Army - Norman, OK Salvation Army - Norman, OK Salvation Army - Washington, DC Scence Pioneers Inc Kansas City, MO 1 55000 S100 Scence Pioneers Inc Kansas City, MO 1 5500 S100 Scence Pioneers Inc Kansas City, MO 1 5500 S100 Scence Pioneers Inc Kansas City, MO 1 5500 Salvation Army - Salvation - Salvatio	Saint Scholastica Academy - Chicago, IL		\$100	\$20
Salvation Army - Norman, OK   1   \$2 000   \$4.0	Salesian Boys Club Inc - San Francisco, CA			\$40
Salvation Army - Washington, DC				\$10
Samuel V Rodgers Health Center Inc Kansas City, MO				
Science Pianeers Inc Kansas City, MO	Samuel U Rodgers Health Center Inc - Kansas City, MO			\$500
Skaneateles Festival Inc Skaneateles, NY   1   51,000   \$2,00	Science Pioneers Inc - Kansas City, MO			\$1 000
Special Dlympics Missoun - Jetlerson City, MO	Second Chance Animal Sanctuary Inc - Norman, OK			\$20 000
Summerfost Concerts and-or Recordings Inc - Kansas City, MO	Skaneateles Festival Inc - Skaneateles, NY			\$2 000
Susan G Komen Breast Cancer Foundation Inc - Kansas City, MO         1         \$100         \$25           Syracuse University - Syracuse, NY         1         \$250         \$55           Telliar Museum of Ant Inc - Savannah, GA         2         \$14 000         \$26 00           Cown of Chatham - Chatham Gutural Council - Chatham, MA         1         \$100         \$27           Trustes of Phillips Academy - Andover, IMA         1         \$500         \$17,00           Trustes of Interest College - Moddord, MA         1         \$500         \$10,00           Lincom Theatre - Kanasa City, MO         5         \$1,235         \$24.           Uniced May of Douglas County Inc - Leavence, KS         1         \$3,000         \$50.           United Way of Douglas County Inc - Leavence, KS         1         \$1,000         \$2.00           University of Chicago - Chicago, IL         1         \$100         \$2.00           University of Notre Dame Du Lae - Notre Dame, IN         1         \$100         \$2.00           University of Notre Dame Du Lae - Notre Dame, IN         8         \$22.55         \$3.10           University of Notre Dame Du Lae - Notre Dame, IN         8         \$2.55         \$3.10           University of Southern Califorma - Los Angeles, CA         1         \$3.50         \$3.10     <				\$150
1   3250   358   358   358   358   358   358   358   358   358   358   358   358   358   358   358   358   358   358   358   358   358   358   358   358   358   358   358   358   358   358   358   358   358   358   358   358   358   358   358   358   358   358   358   358   358   358   358   358   358   358   358   358   358   358   358   358   358   358   358   358   358   358   358   358   358   358   358   358   358   358   358   358   358   358   358   358   358   358   358   358   358   358   358   358   358   358   358   358   358   358   358   358   358   358   358   358   358   358   358   358   358   358   358   358   358   358   358   358   358   358   358   358   358   358   358   358   358   358   358   358   358   358   358   358   358   358   358   358   358   358   358   358   358   358   358   358   358   358   358   358   358   358   358   358   358   358   358   358   358   358   358   358   358   358   358   358   358   358   358   358   358   358   358   358   358   358   358   358   358   358   358   358   358   358   358   358   358   358   358   358   358   358   358   358   358   358   358   358   358   358   358   358   358   358   358   358   358   358   358   358   358   358   358   358   358   358   358   358   358   358   358   358   358   358   358   358   358   358   358   358   358   358   358   358   358   358   358   358   358   358   358   358   358   358   358   358   358   358   358   358   358   358   358   358   358   358   358   358   358   358   358   358   358   358   358   358   358   358   358   358   358   358   358   358   358   358   358   358   358   358   358   358   358   358   358   358   358   358   358   358   358   358   358   358   358   358   358   358   358   358   358   358   358   358   358   358   358   358   358   358   358   358   358   358   358   358   358   358   358   358   358   358   358   358   358   358   358   358   358   358   358   358   358   358   358   358   358   358   358   358   358   358   358   358   358   358   358   358   358				\$200
Telfair Museum of Art Inc - Savannah, GA				\$500
Trustees of Phillips Academy - Andover, MA 1 \$500 1 \$500 1 Increases of Phillips Academy - Andover, MA 1 \$500 1 Increases of Phillips Academy - Andover, MA 1 \$500 1 Increases of Print's College - Modford, MA 1 \$500 1 Increases of Print's College - Modford, MA 1 \$500 1 Increases of Print's College - Modford, MA 1 \$500 1 Increases of Print's College - Modford, MA 1 \$500 1 Increases of Print's College - Modford, MA 1 \$500 1 Increases of Print's College - Modford, MA 1 \$500 1 Increases of Print's College - Modford, ME 1 \$1000 1 \$200 1 Increases of Print's College - Modford, ME 1 \$1000 1 \$200 1 Increases of Print's College - Modford, ME 1 \$10000 1 \$200 1 Increases of Print's College - Modford, ME 1 \$10000 1 \$200 1 Increases of Notre Dame Duta - Notre Dame, IN 1 \$100 1 \$1000 1 \$1000 1 Increases of Notre Dame Duta - Notre Dame, IN 1 \$1000 1 \$200 1 Increases of Notre Dame Duta - Notre Dame, IN 1 \$1000 1 \$200 1 Increases of Southern California - Los Angeles, CA 1 \$250 1 Increases of Southern California - Los Angeles, CA 1 \$250 1 Increases of Southern California - Los Angeles, CA 1 \$1000 1 \$200 1 Increases of Southern California - Los Angeles, CA 1 \$1000 1 \$200 1 Increases of Southern California - Los Angeles, CA 1 \$1000 1 \$200 1 Increases of Southern California - Los Angeles, CA 1 \$1000 1 \$200 1 Increases of Conference - Ascension Catholic School - Verland Park, KS 1 \$1000 1 \$200 1 Increases of Kansas City, Create Replication - Care, Medical Park, KS 1 \$1000 1 \$200 1 Increases of Kansas City - Create Replication - Care, Medical Park, KS 1 \$1000 1 \$200 1 \$200 1 \$200 1 \$200 1 \$200 1 \$200 1 \$200 1 \$200 1 \$200 1 \$200 1 \$200 1 \$200 1 \$200 1 \$200 1 \$200 1 \$200 1 \$200 1 \$200 1 \$200 1 \$200 1 \$200 1 \$200 1 \$200 1 \$200 1 \$200 1 \$200 1 \$200 1 \$200 1 \$200 1 \$200 1 \$200 1 \$200 1 \$200 1 \$200 1 \$200 1 \$200 1 \$200 1 \$200 1 \$200 1 \$200 1 \$200 1 \$200 1 \$200 1 \$200 1 \$200 1 \$200 1 \$200 1 \$200 1 \$200 1 \$200 1 \$200 1 \$200 1 \$200 1 \$200 1 \$200 1 \$200 1 \$200 1 \$200 1 \$200 1 \$200 1 \$200 1 \$200 1 \$200 1 \$200 1 \$200 1 \$200 1 \$200 1 \$200 1 \$200 1	Tellair Museum of Art Inc - Savannah, GA	2		\$28 000
Trustees of Turts College - Modford, MA	Town of Chatham - Chatham Cultural Council - Chatham, MA	1		\$200
Impure   Five To One Fund - Bonner Springs, KS   1				\$25,000
Junicer Theatre - Kansas City, MO				
United Spinal Association Inc - Jackson Heights, NY   1   \$25   \$3.				
Justed Way of Johnson Country Inc - Lenexa, KS	United Spinal Association Inc - Jackson Heights, NY			\$50
Janversity of Nebraska Foundation - Lincoln, NE	United Way of Douglas County Inc - Lawrence, KS	1		\$2,000
University of Nebraska Foundation - Lincoln, NE		1		\$500
University of North Dakota Foundation - Grand Forks, ND   1   \$5,000   \$10,000		1		
University of Notre Dame Du Lac - Notre Dame, IN   8   \$22,550   \$41,10				
University of Saint Mary - Leavenworth, KS   1   \$650   \$1.30				\$41,100
Statistic Conference - Archbishop O'Hara High School - Kansas City, MO	University of Saint Mary - Leavenworth, KS	1		\$1 300
US Catholic Conference - Archbishop O'Hara High School - Kansas City, MO	University of Southern California - Los Angeles, CA			\$500
Statholic Conference - Ascension Catholic School - Overland Park, KS   1   \$1 000   \$2 00				
SCatholic Conference - Diocese of Kansas City - Cristo Rey High School - Kansas City, WO   Scatholic Conference - Most Holy Rosary School - Syracuse, NY   S500   \$1,000   S1,000   S				
MO				
Statholic Conference - Mount St. Scholastica Inc - Alchison, KS   1   \$150   \$30	MO	_2	\$300	\$600
SC Catholic Conference - St Pius X High School - Kansas City, MO	US Catholic Conference - Most Holy Rosary School - Syracuse, NY	1		\$1,000
Statholic Conference - St. Gregory's University - Shawnee, OK   1   \$100   \$20		1		\$300
Statholic Conference - St. Joseph Catholic Elementary School - Bonne Terre, MO				
USC Catholic Conference - St. Thomas More School - Kansas City, MO				\$200
S25				
V Foundation - Cary, NC   1   \$6,667   \$13.33     Van Go Mobile Arts Inc - Lawrence, KS   1   \$1,500   \$3.00     Variety Health Center - Oklahoma City, OK   1   \$1.000   \$2.00     Walker Cancer Research Institute Inc - Boynton Beach, FL   1   \$2.55   \$5.00     Washington Waldorf School - Bethesda, MD   1   \$5.00   \$1.00     Whitman College Board of Trustees - Walla Walla, WA   1   \$2.55   \$5.00     Whitman College Board of Trustees - Walla Walla, WA   1   \$2.55   \$5.00     Whitman College Board of Trustees - Walla Walla, WA   1   \$2.55   \$5.00     William Fremont Harn Gardens - Harm Homestead - Oklahoma City, OK   1   \$1.000   \$2.00     William Jewell College Trustees of - Liberty, MO   1   \$1.000   \$2.00     Women for Women - Washington, DC   1   \$1.667   \$3.30     Women's Foundation of Greater Kansass City - Overland Park, KS   5   \$1.200     World Wildlife Fund Inc - Washington, DC   1   \$5.52   \$1.00     Yankee Golden Retriever Rescue Inc - Hudson, MA   1   \$1.00   \$2.00     Young Men's Christian Association of Greater Tulsa - Tulsa, OK   1   \$2.00   \$4.00     Youth Volunteer Corps of America - Shawnee Msn, KS   1   \$6.67   \$1.30     Youth Volunteer Corps of America - Shawnee Msn, KS   1   \$6.67   \$1.30     Youth Volunteer Corps of America - Shawnee Msn, KS   1   \$2.50   \$1.00     Youth Volunteer Corps of America - Shawnee Msn, KS   1   \$2.50   \$1.00     Youth Volunteer Corps of America - Shawnee Msn, KS   1   \$2.50   \$1.00     Youth Volunteer Corps of America - Shawnee Msn, KS   1   \$2.50   \$1.00     Youth Volunteer Corps of America - Shawnee Msn, KS   1   \$2.50   \$1.00     Youth Volunteer Corps of America - Shawnee Msn, KS   1   \$2.50   \$1.00     Youth Volunteer Corps of America - Shawnee Msn, KS   1   \$2.50   \$1.00     Youth Volunteer Corps of America - Shawnee Msn, KS   1   \$2.50   \$1.00     Youth Volunteer Corps of America - Shawnee Msn, KS   1   \$2.50   \$1.00     Youth Volunteer Corps of America - Shawnee Msn, KS   1   \$2.50   \$1.00     Youth You				\$50
Variety Health Center - Oklahoma City, OK         1         \$1 000         \$2,00           Walker Cancer Research Institute Inc - Boynton Beach, FL         1         \$25         \$5           Washington Waldorf School - Bethesda, MD         1         \$50         \$1           Whitman College Board of Trustees - Walla Walla, WA         1         \$25         \$5           William Fremont Harn Gardens - Harn Homestead - Oklahoma City, OK         1         \$1,000         \$2,00           William Jewell College Trustees of - Liberty, MO         1         \$100         \$2,00           Women for Women - Washington, DC         1         \$1,667         \$3,33           Women's Foundation of Greater Kansas City - Overland Park, KS         5         \$1,200         \$2,4           World Wildlife Fund Inc - Washington, DC         1         \$52         \$1           Yankee Golden Retriever Rescue Inc - Hudson, MA         1         \$100         \$2           Young Men's Christian Association of Greater Kansas City - Kansas City, MO         2         \$275         \$55           Young Men's Christian Association of Greater Tulsa - Tulsa, OK         1         \$667         \$1,3           Youth Youthfeends - Kansas City, MO         1         \$667         \$1,3           Youthfrends - Kansas City, MO         1         \$25	V Foundation - Cary, NC	1		\$13 333
Walker Cancer Research Institute Inc - Boynton Beach, FL       1       \$25       \$3         Washington Waldorf School - Bethesda, MD       1       \$50       \$1         Whitman College Board of Trustees - Walla Walla, WA       1       \$25       \$1         Whilderness Society - Washington, DC       1       \$50       \$1         William Fremont Harn Gardens - Harn Homestead - Oklahoma City, OK       1       \$1,000       \$2,00         William Jewell College Trustees of - Liberty, MO       1       \$1,000       \$2         Women for Women - Washington, DC       1       \$1,667       \$3,30         Worner's Foundation of Greater Kansas City - Overland Park, KS       5       \$1,200       \$2,44         World Wildlife Fund Inc - Washington, DC       1       \$52       \$10         Yankee Golden Retriever Rescue Inc - Hudson, MA       1       \$100       \$2         Young Men's Christian Association of Greater Kansas City - Kansas City, MO       2       \$275       \$5         Young Mens Christian Association of Greater Tulsa - Tulsa, OK       1       \$200       \$4         Youth Volunteer Corps of America - Shawnee Msn, KS       1       \$667       \$1         Youth Friends - Kansas City, MO       1       \$25       \$5	Van Go Mobile Arts Inc - Lawrence, KS			\$3 000
Washington Waldorf School - Bethesda, MD		1		\$2,000
Milderness Society - Washington, DC				\$50 \$100
William Fremont Harn Gardens - Harn Homestead - Oklahoma City, OK       1       \$50       \$10         William Fremont Harn Gardens - Harn Homestead - Oklahoma City, OK       1       \$1,000       \$2,00         William Jewell College Trustees of - Liberty, MO       1       \$100       \$2,00         Women for Women - Washington, DC       1       \$1,667       \$3,33         Worned Wildlife Fund Inc - Washington, DC       1       \$52       \$100       \$2,40         World Wildlife Fund Inc - Washington, DC       1       \$52       \$100       \$2,40         Yankee Golden Retriever Rescue Inc - Hudson, MA       1       \$100       \$2         Young Men's Christian Association of Greater Kansas City - Kansas City, MO       2       \$275       \$55         Young Men's Christian Association of Greater Tulsa - Tulsa, OK       1       \$200       \$40         Youth Volunteer Corps of America - Shawnee Msn, KS       1       \$667       \$13         Youth Frends - Kansas City, MO       1       \$25       \$35				\$50
William Fremont Harn Gardens - Harn Homestead - Oklahoma City, OK       1       \$1,000       \$2,00         William Jewell College Trustees of - Liberty, MO       1       \$100       \$20         Nomen for Women - Washington, DC       1       \$1,667       \$3,33         World Wildlife Fund Inc - Washington, DC       1       \$52       \$1         Yankee Golden Retriever Rescue Inc - Hudson, MA       1       \$100       \$20         Young Men's Christian Association of Greater Kansas City - Kansas City, MO       2       \$275       \$55         Young Mens Christian Association of Greater Tulsa - Tulsa, OK       1       \$200       \$40         Youth Volunteer Corps of America - Shawnee Msn, KS       1       \$667       \$13         Youthfriends - Kansas City, MO       1       \$25       \$5	Wilderness Society - Washington, DC			\$100
Women for Women - Washington, DC         1         \$1,667         \$3,33           Women's Foundation of Greater Kansas City - Overland Park, KS         5         \$1,200         \$2,40           World Wildlife Fund Inc - Washington, DC         1         \$52         \$11           Yankee Golden Retriever Rescue Inc - Hudson, MA         1         \$100         \$2           Young Men's Christian Association of Greater Kansas City - Kansas City, MO         2         \$275         \$55           Young Men's Christian Association of Greater Tulsa - Tulsa, OK         1         \$200         \$4           Youth Volunteer Corps of America - Shawnee Msn, KS         1         \$667         \$1.3           Youth/Inends - Kansas City, MO         1         \$25         \$5	William Fremont Harn Gardens - Harn Homestead - Oklahoma City, OK	1	\$1,000	\$2,000
Women's Foundation of Greater Kansas City - Overland Park, KS         5         \$1,200         \$2,40           World Wildlife Fund Inc - Washington, DC         1         \$52         \$10           Yankee Golden Retriever Rescue Inc - Hudson, MA         1         \$100         \$20           Young Men's Christian Association of Greater Kansas City - Kansas City, MO         2         \$275         \$55           Young Mens Christian Association of Greater Tulsa - Tulsa, OK         1         \$200         \$40           Youth Volunteer Corps of America - Shawnee Msn, KS         1         \$667         \$13           Youth/Inends - Kansas City, MO         1         \$25         \$5	William Jewell College Trustees of - Liberty, MO			\$200
World Wildlife Fund Inc - Washington, DC         1         \$52         \$10           Yankee Golden Retriever Rescue Inc - Hudson, MA         1         \$100         \$20           Young Men's Christian Association of Greater Kansas City - Kansas City, MO         2         \$275         \$55           Young Mens Christian Association of Greater Tulsa - Tulsa, OK         1         \$200         \$40           Youth Volunteer Corps of America - Shawnee Msn, KS         1         \$667         \$1           Youth/finends - Kansas City, MO         1         \$25         \$5				\$3,334
Yankee Golden Retriever Rescue Inc - Hudson, MA       1       \$100       \$20         Young Men's Christian Association of Greater Kansas City - Kansas City, MO       2       \$275       \$55         Young Mens Christian Association of Greater Tulsa - Tulsa, OK       1       \$200       \$40         Youth Volunteer Corps of America - Shawnee Msn, KS       1       \$667       \$13         Youth finends - Kansas City, MO       1       \$25       \$5				
Young Men's Christian Association of Greater Kansas City - Kansas City, MO         2         \$275         \$55           Young Mens Christian Association of Greater Tulsa - Tulsa, OK         1         \$200         \$4           Youth Volunteer Corps of America - Shawnee Msn, KS         1         \$667         \$1.3           Youth/Inends - Kansas City, MO         1         \$25         \$5				\$200
Young Mens Christian Association of Greater Tulsa - Tulsa, OK         1         \$200         \$40           Youth Volunteer Corps of America - Shawnee Msn, KS         1         \$667         \$1           Youth finends - Kansas City, MO         1         \$25         \$5	Young Men's Christian Association of Greater Kansas City - Kansas City, MO			\$550
Youthfriends - Kansas City, MO 1 \$25 \$:	Young Mens Christian Association of Greater Tulsa - Tulsa, OK	1	\$200	\$400
	Youth Volunteer Corps of America - Shawnee Msn, KS			\$1 334
Canad Tatal (Can Citt 445) I 4741 P100 0161 P000 06	Youthfriends - Kansas City, MO Grand Total (See STMT 115)	431	\$25 \$483,245	\$50 \$925 988



Holiday Matching Gifts Totals			
Recipient Organization	Number of	Associate	Match
	Gifts	Amount	Amount
Alzheimers Association	1	\$100	\$400
American Cancer Society, Inc	1	\$100	\$400
Animal Haven	1	\$100	\$400
Big Brothers and Big Sisters, Greater Kansas City	1	\$20	\$80
Boys Hope Girls Hope	1	\$100	\$400
Boy Scouts of America, Kearney Troop #397	1	\$100	\$400
Camps for Kids	1	\$100	\$400
The Children's Mercy Hospital	2	\$200	\$800
Children's TLC Easter Seals	1	\$75	\$300
City Union Mission	5	\$375	\$1,500
Doorway, Inc.	1	\$100	\$400
Down Syndrome Guild of Greater Kansas City Inc.	1	\$100	\$400
Excelsior College		\$100	\$400
Families of Murdered Children Foundation	1	\$100	\$400
Faubion United Methodist Preschool, Inc	1	\$100	\$400
First United Methodist Church	1	\$100	\$400
Folsom Children's Zoo and Botanical Gardens	1	\$100	\$400
Foundation Workshop for the Handicapped	1	\$100	\$400
Friends of the Kansas City Public Library Inc	1	<b>\$</b> 25	\$100
The Front Porch Alliance	1	\$10	\$40
Golden Retriever Foundation	2	\$200	\$800
Good Shepherd Lutheran Church	1	\$100	\$400
Greater Kansas City Comunity Foundation	1	\$100	\$400
Greater Kansas City Community Foundation & Affiliated Trusts	1	\$100	\$400
Harvesters	2	\$150	\$600
Help of Raymore, Inc	1	\$50	\$200
Hillcrest Ministries	5	\$450	\$1,800
Hollywood for Children, Inc	1	\$100	\$400
Kansas City Free Health Clinic	1	\$100	\$400
Kansas City Public Library	1	\$100	\$400
Kansas City Rescue Mission	1	\$100	\$400
Kansas Speciality Dog Service	1	\$25	\$100
Literacy Kansas City	1	\$25	\$100
Mazon	1	\$50	\$200
Mid-Coast Radio Project	1	\$100	\$400
Muscular Dystrophy Association	1	\$50	\$200
National Multiple Sclerosis Society, Mid America	1	\$100	\$400
The Nature Conservancy	1	\$25	\$100
Ntminfo Org Inc	1	\$100	\$400
Operation Breakthrough, Inc.	4	\$350	\$1,400
Pembroke Hill School	1	\$100	\$400
Platte Senior Services Inc.	1	\$25	\$100
Ronald McDonald House Charities, Kansas City	1	\$100	\$400
Safehome, Inc.	3	\$260	\$1,040
Salesian Boys Club Inc.	1	\$100	\$400
Salvation Army	2	\$150	\$600
Sisters of Charity of Leavenworth High School at Redemptorist	2	\$200	\$800
St. Jude Children's Research Hospital	1	\$50	\$200
St. Luke's Hospital Foundation Inc	1	\$100	\$400
Stepping Stones Growth Center for Children with Retardation	1	\$100	\$400
Trevor Day School	1	\$100	\$400
University of Kansas	1	\$100	\$400
University of Washington Foundation	1	\$50	\$200
WBEZ Alliance Inc	1	\$100	\$400
Wikimedia Foundation Inc	1	\$100	\$400
Grand Total (See STMT 141)	73	\$6,115	\$24,460

# Ewing Marion Kauffman Foundation Attachment to Part XVI-A - Analysis of Income Producing Activities - Column (b) For Fiscal Year Ended June 30, 2007

The Ewing Marion Kauffman Foundation (the Foundation) invests in numerous investment partnerships

The Foundation files a 990-T each year reporting income/loss reported on the respective investment partnership K-1s

Due to the Foundation's fiscal year end and that fact that the partnerships are typically on a calendar year end, it is difficult to account for these partnerships on the Foundation's books; therefore, only cash transactions are recorded

# Ewing Marion Kauffman Foundation ATTACHMENT TO PART 1, LINE 26 – TOTAL OPERATING AND ADMINISTRATIVE EXPENSES For the Fiscal Year Ended June 30, 2007

### PROGRAM AREA DESCRIPTIONS

### RESEARCH (Supports All Program Areas):

Through an intense research strategy, the Kauffman Foundation aims to push the field of entrepreneurship into the academic mainstream, elevating the importance that both academic researchers and policy makers give to the subject. To accomplish this, the Foundation is working with grantees to pursue new knowledge in key subject areas we believe are critical to understanding and legitimizing entrepreneurship. In the area of youth education, we are using research to help uncover the most effective programs and approaches for helping Kansas City area children succeed in school and in life

### **EDUCATION:**

The Kauffman Foundation has ambitious goals for improving the academic achievement of disadvantaged children, particularly in Kansas City's urban core We believe, as did Ewing Kauffman, that dedicating resources to education most substantially effects the ability of children and youth self-sufficiency, find jobs, raise their families, and be more productive citizens. Kansas City's – and America's – competitive edge in the global economy depends on an education system capable of producing a steady supply of young people who are well-trained in mathematics, science, and related technical disciplines. In addition to creating capacity for important growth industries—such as engineering, computer technology, medicine, and biotechnology—students with solid math and science skills often go on to become the world's most successful entrepreneurs providing innovations that expand human welfare and benefit the world

### **COLLEGIATE ENTREPRENEURSHIP:**

American colleges and universities have a pivotal role in transferring knowledge, ideas, and cultural values from one generation to the next. For years, the Kauffman Foundation has supported entrepreneurship programs at many universities and is now building on that history by working to improve the quantity and quality of scholarly entrepreneurship research and expanding access to multidisciplinary entrepreneurship training through programs like our Kauffman Campuses<sup>SM</sup> initiative.

### ENTREPRENEURSHIP KNOWLEDGE AND TRAINING:

From the second-grader selling lemonade to the teen who mows grass, the Kauffman Foundation is finding new ways to connect with the next generation of entrepreneurial leaders by teaching the principles fundamental to entrepreneurship. Innovative educational programs such as Disney and Kauffman's HotShotBusiness com experience are teaching entrepreneurship concepts and showing kids that business ownership is possible, while reinforcing positive messages about what entrepreneurs do for their communities and for society. Adult programs advanced by the Kauffman Foundation

# Ewing Marion Kauffman Foundation ATTACHMENT TO PART 1, LINE 26 – TOTAL OPERATING AND ADMINISTRATIVE EXPENSES For the Fiscal Year Ended June 30, 2007

focus on entrepreneurial financing and training. Training supported by the Kauffman Foundation, including the suite of FastTrac® programs and educational resources available through our Web-based resources, provide nuts-and-bolts lessons essential for taking a business at any stage to the next level.

### MINORITY ENTREPRENEURSHIP:

The Kauffman Foundation has developed and implemented an educational model that helps entrepreneurs in economically disadvantaged areas, particularly minorities, better understand their business and better prepare for and pursue growth. As we identify industry financing standards and open the industry to women and minorities, high-potential start-up and early-stage companies in economically disadvantaged areas are able to grow and create more jobs. Our research into these issues – from the participation of women in the venture capital industry to the rate of return on venture capital investments made in minority-owned firms – informs our work and shines a spotlight on America's entrepreneurial achievement gaps

### ADVANCING INNOVATION:

While university research has spun out many high-impact companies and consumer products, a great number of promising discoveries consistently fail to be developed, advanced through further research, or produce innovations. Contributing to this problem is a closed system for moving innovations from university labs. The Kauffman Foundation is exploring ways to connect this research network and create a more open system that promotes new collaborations, allowing university researchers to share their discoveries and develop innovations that improve our lives

### KANSAS CITY CIVIC ENGAGEMENT:

As a philanthropic leader and strong corporate citizen in Kansas City, the Foundation's Kauffman Legacy Fund supports select projects that significantly improve the quality of life for citizens of Kansas City and contribute to the civic welfare of our community. Support for the donor-advised Kauffman Fund for Kansas City makes grants available to hundreds of Kansas City not-for-profit organizations for projects that fall outside the core programmatic scope of the Kauffman Foundation. The Foundation's 40,000-square-foot Conference Center serves as a community resource, providing meeting facilities, state-of the-art technology, and amenities for a wide range of local, regional and national gatherings.

# Ewing Marion K nan Foundation ATTACHMENT TO PART 1, LINE 26 - TOTAL OPERATING AND ADMINISTRATIVE EXPENDITURES For the Fiscal Year Ended June 30, 2007

### KAUFFMAN FOUNDATION SUMMARY OF ACTUAL EXPENDITURES

(\$Millions)

Total

ADMINISTRATIVE OVERHEAD (Includes all costs related to Legal, Finance, HR, Communications, Facilities and Office of the CEO)	\$12.6	16%	
PROGRAM MANAGEMENT (Includes all program management staffing costs and related facilities, technology, and travel/business expenditures)	\$8.9	12%	(
KANSAS CITY CIVIC ENGAGEMENT (Includes Kauffman Fund, Legacy Fund, tables and sponsorships, conference center costs, and other primarily Kansas City-focused spending)	\$6.8	9%	•

### **PROGRAMS**

(Represents all costs associated with programs from idea generation through knowledge propagation and transition)

	Program Areas								
	Education	College E-Ship	Youth E-Ship	Growth E-Ship	Minority E-Ship	Advancing Innovation	Knowledge Propagation		
Research, Evaluation & Program Development	-	-		-	-	-	-	\$17.1	22%
Programs	\$9.1	\$5.7	\$2 0	\$3 1	\$2 3	\$1.8	\$1.1	\$25.1	33%
Transition / Spin-Offs	\$0.3	\$0.0	\$1.8	\$0.5	\$0.0	\$0 0	\$0.0	\$2.6	3%
TOTAL PROGRAMS	\$9.4	\$5.7	\$3.8	\$3.6	\$2.3	\$1.8	\$1.1	\$44.9	59%
Bond Interest Expense								\$2.4	3%
<b>Building Renovation Costs</b>								\$0.8	1%
TOTAL FY07 EXPENDITURE	S PER PAR	ΓI, LINE 20	6					\$76.3	100%

DESCRIPTION	BEGINNING BOOK VALUE	ENDING BOOK VALUE	ENDING FMV
VIACOM INC NEW	2,656,212	2,420,592	2,354,177
VIASAT INC	-,,-	382,745	381,990
VISCOFAN SA	-	764,086	822,797
VIVACON AG	304,080	, <u>.</u>	-
VIVARTIA SA	· -	729,637	946,094
VIVENDI SA	6,330,809	482,738	1,396,312
VIVO PARTICIPACOES S A	1,358,327	-	-
VOCUS INC	67,849	105,734	173,259
VODAFONE GROUP	7,440,921	-	-
VODAFONE GROUP	-	2,603,156	3,416,465
VOLCOM INC	•	2,665,091	3,890,088
VOLKSWAGEN AG	694,174	4,458,399	4,726,941
VOLKSWAGEN AG	362,804	-	-
VOLVO AB	-	4,263,632	4,135,653
VOLVO AKTIEBOLAGET	-	1,853,813	1,798,056
VORNADO RLTY TR	•	824,011	732,413
VOSSLOH AG	466,043	1,145,600	1,582,275
VT GROUP PLC	534,002		<u>-</u>
VTECH HLDGS	395,924	346,943	717,584
WACHOVIA CORP 2ND NEW	375,162	-	-
WAL MART DE MEXICO	545,361	-	
WAL MART STORES INC	-	959,987	976,633
WARNACO GROUP INC	2,907,744	3,304,092	4,295,928
WARNER MUSIC GROUP CORP	754 407	639,167	562,105
WASHINGTON GROUP INTL INC	754,427	4 900 009	1 007 622
WASHINGTON MUT INC	1,791,391	1,896,908	1,867,632
WASHINGTON POST CO	2,015,097	2,391,386	2,460,205
WASTE INDELISA	799,111 137,992	872,113 251,474	1,129,464 483,081
WASTE INDS USA WASTE MGMT INC DEL	2,036,586	231,474	403,001
WASTE MGMT INC DEL	2,030,300	2,045,317	2,303,168
WATERS CORF WATSON WYATT WORLDWIDE INC	433,078	712,282	747,104
WAYIN NV	455,070	1,173,063	1,358,298
WEATHERFORD INTL LTD	1,025,078	1,424,990	2,386,368
WEBER GERRY AG	1,020,010	504,686	521,853
WEBMD HEALTH CORP	_	798,426	748,413
WEGENER NV	359,830	-	-
WELLMAN INC	2,576,998	2,576,998	1,343,984
WELLPOINT INC	590,119	-,	•
WELLS FARGO + CO NEW	1,013,823	-	-
WELLSTREAM HLDGS P	, . -	1,653,983	2,004,953
WENDEL	568,325	80,863	374,545
WESCO INTL INC	1,133,799	•	-
WEST PHARMACEUTICAL SVCS INC	465,020	•	-
WESTFIELD GROUP	<del>-</del>	270,107	279,446
WESTFIELD GROUP NON REN RTS	-	-	•
WHEAT FUTURES	-	•	-
WHEAT KCB FUTURES	-	-	-
WHITBREAD	16,139	-	-

DESCRIPTION	BEGINNING BOOK VALUE	ENDING BOOK VALUE	ENDING FMV
WHITBREAD WIENERBERGER AG WILLDAN GROUP INC WILLIAMS SCOTSMAN INTL INC WINCOR NIXDORF AG WIRECARD AG WISDOMTREE TR WISTRON NEWEB CORP WITNESS SYS INC WOLFSON MICROELECTRONICS PLC WORLDSPACE INC WYETH WYNN RESORTS LTD X RITE INC XCHANGING PLC XILINX INC XL CAPITAL LTD XTO ENERGY INC XYRATEX LTD YAHOO INC YAHOO JAPAN CORP YAMADA DENKI CO YAMATO HOLDINGS CO LTD YANKEE CANDLE INC YPSOMED HOLDING AG ZAPATA CORP ZIMMER HOLDINGS INC ZINC FUTURE ZINC FUTURES ZINIFEX ZIONS BANCORP ZORAN CORP ZUMIEZ INC	380,395	55,000 1,142,120 - 572,929 319,169 - 366,953 2,887,842 832,864 71,496 524,551 - 4,981,067 1,829,404 847,641 - 2,603,132 640,791 144,842 762,609	53,900 1,309,550 - 987,785 320,383 - 448,272 3,147,966 789,272 70,896 519,084 8,576,270 2,072,925 806,455 - 2,825,597 1,153,650 144,288 834,938
ZURICH FIN SVS GRP OPEN TRADE PURCHASES OPEN TRADE SALES OTHER OPEN TRADES	(233,535,011) 192,320,245 302,209 18,308,453	2,859,416 (158,571,052) 93,946,151 139,015	2,909,667 (158,604,084) 94,103,970 169,138
	* *		



Security Name AHOLD FIN U S A INC	\$	PY Cost 170,484 38	Base Total Cost \$		Base Market V	<u>alue</u>
ALBERTSONS INC	\$	172,451 55		167,790 70	\$	184,563 92
AMERIQUEST MTG SECS INC	Š	208,608 66	\$	-	\$	101,000 02
ARGENT SECS INC	\$	332,062 50		156,688 99	\$	156,385 04
ARGENT SECS INC	\$	140,000 00	\$	-	\$	•
AT+T WIRELESS	\$	168,787 20	\$	-	\$	-
ATLANTIC + WESTERN RE II LTD	\$	400,000 00	\$	-	\$	-
BAE SYS HLDGS INC	\$	211,822 15	\$	-	\$	-
BANC AMER COML MTG TR	\$	•	\$	185,928 19	\$	187,298 05
BANC AMER MTG SECS INC	\$	129,792 13	\$	· · · · · · · · · · · · · · · · · · ·	\$	101,753 43
BARCLAYS BK PLC	\$	262,371 46	\$		\$	379,741 60
BEAR STEARNS ASSET BKD SECS I	\$	362,447 46	\$		\$	58,991 37
BEAZER HOMES USA INC BELO CORPORATION	\$ \$	99,437 50	\$ \$	200 701 40	\$ \$	-
BRITISH SKY BROADCASTING GROUP	\$ \$	-	\$	289,781 40 139,156 70	\$ \$	288,121 93 139,227 66
BRITISH TELECOMMUNICATIONS PLC	\$	122,942 30	\$	139,13070	\$	139,227 00
BUCKEYE PARTNERS LP	\$	122,542 50	\$	208,472 00	S	204,959 39
C10 CAP SPV LTD	\$ \$	_	\$	100,000 00	\$	97,287 00
CAESARS ENTMT INC	\$	225,334 30	\$	261,838 95	\$	257,887 73
CANADA GOVT	\$	97,592 11	\$		\$	
CAPMARK FINL GROUP INC	\$	•	\$	298,448 80	\$	295,280 07
CARRINGTON MTG LN TR	\$	18,188 46	\$	-	\$	· -
CENTERPOINT ENERGY INC	\$	217,269 40	\$	180,128 05	\$	180,936 95
CENTEX CORP	\$	•	\$	130,082 65	\$	129,774 02
CENTEX CORP	\$	132,552 45	\$	-	\$	-
CENTEX HOME EQUITY LN TR	\$	246,054 69		-	\$	-
CENTEX HOME EQUITY LN TR	\$	160,000 00	\$	•	\$	•
CHANCELLOR MEDIA CORP LA	\$		\$	•	\$	26,118 83
CHASE FDG MTG LN	\$	150,372 95	\$	•	\$	150,431 51
CHASEFLEX TR	\$	•	\$	•	\$	75,114 78
CHESAPEAKE ENERGY CORP CIT GROUP FDG CO CDA	\$ \$	-	\$ \$	660,943 50 117,292 00	\$ \$	663,000 00 116,882 06
CIT GROUP INC	\$	228,155 75	\$	117,292 00	\$	110,002.00
CITIGROUP	\$	220,10070	\$	231,148 13	\$	225,684 69
CITIGROUP INC	\$	87,117 30	S	-	\$	-
CITIGROUP MTG LN TR	\$	29,999 70	\$	29,999 70	\$	29,951 71
CLEAR CHANNEL COMMUNICATIONS	\$	253,709 90	\$	253,709 90	\$	246,066 10
COMCAST CORP NEW	\$	-	\$	243,105 40	\$	241,397 45
COMMERCIAL MTG TR	\$	•	\$	-	\$	138,286 01
COUNTRYWIDE ASSET BKD CTFS	\$	269,285 84	\$	57,889 22		57,928 43
COX COMMUNICATIONS INC NEW	\$	216,464 25	\$		\$	
COX ENTERPRISES INC	\$	•	\$	• • • • • • • • • • • • • • • • • • • •	\$	178,562 66
CREDIT SUISSE FIRST BOSTON (BA	\$ \$	•	\$ 1 \$		\$	2,749,713 90
CRUDE OIL FUT OPT CSC HLDGS INC	\$ \$	•	\$	(535 00) 157,235 00	\$	(220 00) 156,162 50
CWALT INC	\$ \$	232,866 82	\$		\$	180,400 36
CWMBS INC	\$	157,637 45		124,989 47		124,606 05
D R HORTON INC	\$	91,681 65		115,268 90		120,590 16
D R HORTON INC	\$	113,451 60		113 451 60		117,069 24
DAIMLER CHRYSLER NA HLDG CORP	\$	216,197 10		89,642 70		91,178 06
DAIMLERCHRYSLER NORTH AMER	\$	•	\$	75,000 00	\$	75,139 50
DAIMLERCHRYSLER NORTH AMER HLD	\$	1,603,264 00	\$ 1	603,264 00	\$	1,601,679 68
DELHAIZE AMER INC	\$	161,624 20	\$	111,982 48	\$	118,691 74
DEUTSCHE ALT B SECS MTG LN TR	\$	322,691 93		137,574 61		137,242 16
DEUTSCHE ALT B SECS MTG LN TR	\$		\$	168,111 79		168,069 92
DEUTSCHE ALT B SECS MTG LN TR	\$	89,997 06	\$	38,027 83		38,013 61
DILLARDS INC	\$		\$	45,50G 25	\$	45,112 50
DOMINION RES INC VA	\$	121,040 70	\$	41,621 25	\$ \$	- 41,175 49
DR HORTON INC EARTHGRAINS CO	\$ \$	• -	\$ \$	61,157 95		60,713 74
EASTMAN KODAK CO	\$ \$	•	\$	24,765 00		25,285 00
ECHOSTAR DBS CORP	\$	88,137 75		232,656 50		234 412 50
EL PASO CORP	S	•	\$	45,056 25		45,201 60
EMI GROUP PLC	\$	690,724 07			\$	-
ENODIS	\$	1,043,346 22	\$	•	\$	-
EOP OPER LTD PART	\$	217 955 20	\$	•	\$	-
EPUT USD VS JPY (317503ER7)	\$	(462 50)	\$	•	\$	•



EPUT USD V\$ JPY (317503ER7)	\$	(2,830 00)	\$	•	\$	-
EPUT USD VS JPY (317503TR1)	\$	21,000 00		-	\$	-
· · · · · · · · · · · · · · · · · · ·	\$	(2,977 00)		_	s	_
EPUT USD V\$ JPY (317503VB3)				47.029.20	\$	48,010 68
EQUITY ONE ABS INC	\$	127,729 71		47,928 29		
EQUITY SWAP LIBOR	\$	(265,975,308 07)		(238,625,028 86)		(238,163,683 32)
EQUITY SWAP MSCI	\$	265,975,308 07	\$	238,625,028 86	\$	238,941,197 58
EUR VS USD(317505CZ6)	\$	-	\$	25,145 64	\$	28,326 98
EUR VS USD(317505DU6)	\$		\$	25,145 64	\$	21,330 05
· · · · · · · · · · · · · · · · · · ·	\$	_	\$	,	\$	· <u>-</u>
EURIBOR FUTURES	•	•	\$	_	\$	
EURIBOR FUTURES	\$	-	-	-		-
EURIBOR FUTURES	\$	-	\$	•	\$	-
EURIBOR FUTURES	\$	•	\$	•	\$	-
EURODOLLAR FUTURES	\$	-	\$	•	\$	-
EURODOLLAR FUTURES	\$		\$	-	\$	-
	\$	_	s		\$	_
EURODOLLAR FUTURES			\$		\$	
EURODOLLAR FUTURES	\$	•		•		•
EURODOLLAR FUTURES	\$	•	\$	-	\$	-
EURODOLLAR FUTURES	\$	-	\$	-	\$	-
EURODOLLAR FUTURES	\$		\$	-	\$	-
FEDERAL HOME LN MTG CORP	\$	1,327,069 34	\$	-	\$	•
FEDERAL HOME LN MTG CORP	Š	530,007 97		_	\$	_
	-	•		-	\$	
FEDERAL HOME LN MTG PC GTD	\$	541,999 26				•
FEDERAL NATL MTG ASSN	\$	3,232 02		•	\$	-
FEDERAL NATL MTG ASSN	\$	12,211 55	\$	-	\$	-
FEDERAL NATL MTG ASSN	\$	105,684 52	\$	-	\$	•
FEDERAL NATL MTG ASSN	\$	246,474 87	\$	-	\$	-
	s	26,313 84		_	\$	<u>-</u>
FEDERAL NATL MTG ASSN	\$				\$	_
FEDERAL NATL MTG ASSN GTD		66,307 15		-		-
FEDERAL NATL MTG ASSN GTD	\$	46,050 16	\$	•	\$	•
FEDERAL NATL MTG ASSN GTD	\$	86,930 33	\$	•	\$	-
FEDERAL NATL MTG ASSN GTD REMI	\$	58,985 16	\$	-	\$	-
FEDERAL NATL MTG ASSN REMIC	\$	82,505 40	S		\$	-
FEDERAL NATL MTG ASSN REMIC	\$	500,257 57		_	\$	_
**	\$				\$	
FEDERAL NATL MTG ASSN REMIC		171,942 78		-		-
FEDERAL NATL MTG ASSN STRIPPED	\$	295,542 55		-	\$	-
FEDERAL NATL MTG ASSOC	\$	472,011 06	\$	•	\$	•
FEDERAL NATL MTG CORP	\$	697,995 54	\$	-	\$	-
FIRST ENERGY CORP	S	219,615 18	\$	•	\$	•
FIRST FRANKLIN MTG LN TR	\$	130,000 00			\$	-
	\$		\$	_	\$	_
FIRST FRANKLIN MTG LN TR 2006		33,133 40		400,000,00		390,212 00
FORD MTR CR CO	\$		\$	400,000 00	\$	
FORD MTR CR CO	\$	40,725 00	\$	40,725 00	\$	44,048 25
FORD MTR CR CO	\$	351,130 00	\$	•	\$	•
FORD MTR CR CO	\$	•	\$	351,130 00	\$	375,908 40
FRANCE (REPUBLIC)	\$	1,941,388 45	\$	•	\$	-
	\$	7,0 77,000 70	\$	_	\$	1,534 95
FXV LOCK (OCD001101)		-		•		1,004 50
FXV LOCK OCD001101	\$	-	\$	•	\$	•
FXV LOCK OCD011506	\$	•	\$	-	\$	
FXV LOCK OCD011506	\$	-	\$	-	\$	760 00
GAP INC	\$		\$	206,676 25	\$	205,170 15
GE COML MTG CORP	\$		\$	187,966 41	\$	186,111 88
	\$	100,000 00		100,000 00		100,068 96
GENERAL ELEC CAP CORP MTN				•		100,000
GENERAL MTRS ACCEP CORP	\$	295,010 00			\$	
GENERAL MTRS ACCEP CORP	\$	153,412 50	\$	153,412 50		163,612 80
GOLDMAN SACHS CAP I	\$	324,215 00	\$	302,833 03	\$	296,907 65
GOVERNMENT NATL MTG REMIC	\$	134,096 99	\$		\$	-
		104,030 00	\$	198,625 00		196,932 06
GREENWICH CAP COML FDG CORP	\$					
GS MTG SEC CORP	\$	438,208 28	\$	384,510 84		378,914 03
GS MTG SECS TR	\$	•	\$	183,909 51	\$	181,605 19
HBOS PLC	\$	280,422 00	\$	380,377 00	\$	374,392 00
HCA HEALTHCARE CO	\$		\$	88,373 57	\$	88,718 75
	\$	165,073 10		_	\$	-
HCA INC				_	\$	_
HEATING OIL FUT OPT 20000 SEP0	\$	29,414 00		-		-
HEATING OIL OPT 200 PUT	\$	35,300 00		• •	\$	- -
HEINZ H J CO	\$	-	\$	25,481 00		24,405 55
HILTON HOTELS CORP	\$	165,496 65	\$	165,496 65	\$	163,137 50
HONG KONG MONETARY	\$	278,059 25	\$	-	\$	-
HONG KONG MONETARY	\$	56,017 61		_	\$	•
HORO RORO MORE IANT	•	55,011 51	-		•	



			_		_	
HOVNANIAN K ENTERPRISES INC	\$	171,432 50		-	\$	
HSBC FIN CAP TR IX	\$	197,348 00		297,217 00		290,463 00
HYATT EQUITIES L L C	\$	207,562 00		440.070.00	\$	-
HYUNDAI MTR MFG ALA LLC	\$	118,279 20		118,279 20	\$	119,134 66
INDEPENDENT NEW + MEDIA FIN	\$	200,206 76		200,206 76	\$ \$	271,122 94
INDEPENDENT NEWS + MEDIA FIN	ð e	603,874 94		•	\$ \$	-
IRS EUR	\$	(191,259 51)		-	\$ \$	•
IRS EUR	\$	(2,521 76)		-	\$ \$	<del>-</del>
IRS USD 3ML	\$	(9,243 00)		•	-	-
IRS USD 3ML	\$	(57,512 00)		•	\$	•
IRS USD 3ML SWP097769	\$	72,630 00	\$	•	\$	-
ISTAR FINL INC	\$	217,684 80	\$	407.000.75	\$	-
J P MORGAN CHASE COML MTG SECS	\$	-	\$	107,868 75	\$	107,367 19
JAPAN GOVT BONDS 10YR FUTURES	\$	-	\$		\$	
JP MORGAN CHASE COMMERCIAL MTG	\$		\$	231,142 00	\$	226,080 50
JPMORGAN CHASE + CO	\$	216,891 15	\$	-	\$	-
KANEB PIPE LINE OPER PARTN LP	\$	•	\$	21,803 20	\$	21,524 21
KANEB PIPE LINE OPER PARTNERS	\$		\$	140,745 40	\$	139,596 53
KB HOME	\$	118,535 60	\$		\$	-
KINDER MORGAN ENERGY PARTNERS	\$	129,545 00		234,543 75	\$	239,716 28
KINDER MORGAN INC	\$	178,198 60	\$	•	\$	-
KONINKLIJKE AHOLD NV	\$	73,285 93		•	\$	-
KROGER CO	\$	209,847 55			\$	-
LB UBS COMMERCIAL MTG TRUST	\$		\$	276,022 18	\$	271,339 45
LEHMAN XS TR	\$	200,000 00	\$	101,226 43	\$	101,210 64
LENNAR CORP	\$	162,119 75	\$	219,319 10	\$	219,243 36
LEVEL 3 COMMUNICATIONS INC	\$	4,705,000 00	\$		\$	-
LIBERTY MEDIA CORP	\$	•	\$	104,545 00	\$	105,055 80
LIBERTY MEDIA CORP NEW	\$	-	\$	130,380 21	\$	129,343 75
LIBOR FUTURES	\$	•	\$	•	\$	•
LIBOR FUTURES	\$	240 405 22	\$	•	\$	•
LIMITED INC	\$	219,485 20	\$	•	\$	-
LME ALUMINUM 2200 PUT	\$	(596 00)		470 500 00	\$	474 004 70
MARSH + MCLENNAN COS INC	\$	176,538 20		176,538 20	\$	174,681 72
MARSH + MCLENNAN COS INC	\$	125,417 20		23,225 41	\$	21,669 67
MBIA INC	\$	95,795 04		86,275 42	\$	95,064 89
MEADWESTVACO CORP	\$	210,210 95		•	\$	•
MERRILL LYNCH + CO INC	\$	106,269 85		44.004.00	\$	44 254 22
MERRILL LYNCH MTG INVS INC	\$	83,097 52		11,364 22	\$	11,364 22
MERRILL LYNCH MTG INVS INC	\$	250,156 25		•	\$ \$	-
METLIFE INC	\$	100,644 55		326 340 03		240 600 00
MGM MIRAGE	S	167,381 17		236,249 92	\$ \$	240,600 00
MISSION ENERGY HLDG CO	\$	123,887 50	\$	400 902 10	\$	107 612 62
MONONGAHELA PWR CO	\$ \$	164 003 66	\$	199,802 10	\$	197,612 52
MORGAN STANLEY ABS CAP I	\$	164,983 56 80,181 25		•	J.	•
MORGAN STANLEY ABS CAP I	\$ \$	00,10123	•	400,000 00	•	400,940 00
MYSTIC RE II LTD	\$	122,138 40	\$	400,000 00	\$	400,940 00
NATIONWIDE FINL SVCS INC NATURAL GAS OPT 7 5 PUT	\$ \$	(83,180 00)		_	\$	_
NATURAL GAS OFT 7 5 FOT NATURAL GAS OPT 7 50		(65,682 50)			\$	_
NCR CORP NEW	\$ \$	(03,002 30)	\$	162,591 88		161,338 65
	\$	538,475 00		102,391 00	\$	101,000 00
NEW HAMPSHIRE MUN BD BK	\$	101,043 00		101,043 00		99,355 00
NEW YORK NY CITY MUN FIN AUTH	\$ \$	101,043 00	\$	196,362 50		195,714 71
NEXTEL COMMUNICATIONS NISOURCE FIN CORP	\$	239,491 70		150,502 00	\$	100,71471
NY HARBOUR RBOB	\$	259,49170	\$	7,565 00		6,577 20
NY HARBOUR RBOB FUTR	\$		\$	(1,675 00)		(1,335 60)
OPTION ONE MTG LN	\$	220,000 00		(1,010 00)	\$	(1,555 52)
OPTION ONE MTG LN TR	\$	209,690 27		35,303 32		35,314 35
OPTION ONE MTG LN TR	\$	202,834 60		77,618 20		77,678 89
PARK PL ENTMT CORP	\$	307,500 00		,	\$	-
PEMEX PROJECT FD MAST TRUST	s	313,928 40			\$	•
PHOENIX QUAKE LTD	Š	501,000 00		501,000 00		502,355 00
PIMCO FDS PAC INV MGMT	s	865,177 04		906,992 13		919,768 80
PIMCO FDS PAC INVT MGMT SER	\$	1,687,094 71		1,769,466 09		1,765,131 99
PIMCO FDS PAC INVT MGMT SER	\$	2,140,958 87		2,400,283 71	_	2,394,752 76
PIMCO FDS PAC INVT MGMT SER	\$	3,036,195 21		3,368,638 69		2,394,108 36
PIMCO FDS PAC INVT MGMT SER	\$	3,661,214 20		3,875,780 22		3,656,478 89
				•		



POPULAR ABS INC	\$ 24,578 13 \$	-	\$ -
POPULAR NORTH AMER INC MTN	\$ 252,172 60 \$	252,172 60	\$ 256,001 10
PRUDENTIAL HLDGS LLC	\$ 191,230 40 \$	317,405 40	\$ 314,054 00
PRUDENTIAL INS CO AMER	\$ 371,403 00 \$	185,701 50	
PSEG FDG TR I	\$ - \$	119,868 00	\$ 120,085 15
PULTE HOMES INC	\$ 170,145 05 \$	78,511 20	\$ 78,712 00
QWEST CORP	\$ - \$	193,556 25	
4			
QWEST CORPORATION	\$ - \$	27,475 00	
RABOBANK NEDERLAND GLOBAL MTN	\$ 100,000 00 \$	100,000 00	\$ 100,385 47
RALI	\$ - \$	135,693 07	\$ 135,740 71
RALITR	\$ 366,610 40 \$		\$ 169,041 82
	·		· ·
RALI TR	\$ - \$	145,075 81	\$ 144,753 12
RAMP TR	\$ 100,000 00 \$	-	\$ -
RASC	\$ - \$	160,000 00	\$ 160,099 12
RAY ACQUISITION SCA	\$ 420,421 31 \$	_	\$ -
			\$
REED ELSEVIER CAP INC	\$ 47,140 60 \$	-	•
RESIDENTIAL ASSET SEC MTG PASS	\$ 129,907 69 \$	63,095 60	\$ 63,134 78
RESIDENTIAL ASSET SECURITIZATI	\$ - \$	235,167 69	\$ 235,384 27
RESIDENTIAL REINS 2005 LTD	\$ - \$		\$ 289,875 00
RESIDENTIAL REINS 2007 LTD	\$ - \$	400,000 00	
ROGERS WIRELESS INC	\$ - \$	197,937 95	\$ 194,977 80
ROYAL CARIBBEAN CRUISES LTD	\$ 58,859 56 \$	58,859 56	\$ 58,923 42
RYDER SYS INC MTN BK ENT	\$ - \$	40,456 80	\$ 40,125.87
		40,430 00	
SAFEWAY INC	\$ 205,816 00 \$	-	\$ -
SARA LEE CORP	\$ - \$	76,283 41	\$ 76,617 04
SINGAPORE (GOVT)	\$ 475,188 35 \$	-	\$ -
SLM CORP MTN	\$ - \$	155,200 00	\$ 155,179 46
SMALL BUSINESS ADMIN PARTN CTF	\$ 60,614 24 \$	36,995 24	\$ 37,804 70
SOUNDVIEW HOME LN TR	\$ 76,933 44 \$	-	\$ -
STANDARD PAC CORP NEW	\$ - \$	82,768 75	\$ 79,900 00
STRUCTURED ASSET INVT LN TR	\$ 114,372 81 \$	,	\$
STRUCTURED ASSET SECS CORP	\$ 219,177 02 \$	-	\$
SUGAR FUTURES OPTIONS	\$ - \$	(428 00)	\$ (112 00)
SWAP SWPV79967	\$ 85,000 00 \$	•	\$ -
SWAPTION (317503MB3)	\$ 26,400 00 \$	-	\$ -
•	\$		\$ -
SWAPTION (317503MP2)	(20,800 00) \$	•	
SWAPTION (317503MQ0)	\$ (22,700 00) \$	-	\$ -
SWAPTION (317503NB2)	\$ (8,500 00) \$	-	\$ -
SWAPTION (317503PN4)	\$ (13,150 00) \$	-	\$ -
SWAPTION (317504YT9)	\$ <b>.</b>	(11,300 00)	\$ (5,036.86)
·			
SWAPTION (317504YU6)	\$ - \$	5,050 00	\$ 1,967 33
SWAPTION 317503MT4	\$ 3,680 65 \$	-	\$ -
SWAPTION 317504KG2	\$ - \$	(36,900 00)	\$ (10,259 64)
SWAPTION 317504SK5	\$ - \$	33,600 00	\$ 7,409 40
		·	
SWP019433 PIMCO IRS PAY	\$ - \$	(24,060,571 75)	
SWP019433 PIMCO IRS REC	\$ - \$	24,000,000 00	\$ -
SWP043581 PIMCO IRS PAY	\$ - \$	(507,939 73)	\$ -
SWP043581 PIMCO IRS REC	\$ - \$		\$ 6,579 04
SWP043706 PIMCO IRS PAY	\$ - \$	(1,272,531 85)	
SWP043706 PIMCO IRS REC	\$ - \$	1,269,849 33	\$ 11,983 09
SWP048341 PIMCO IRS PAY	\$ - \$	(1,358,339 06)	\$ -
SWP048341 PIMCO IRS REC	\$ - \$	1,374,381 02	_
	- \$	(5,719,174 46)	
SWP048788 PIMCO IRS PAY	\$		
SWP048788 PIMCO IRS REC	\$ - \$	5,712,251 21	\$
SWP061575 PIMCO IRS PAY	\$ - \$	(162,570 05)	\$ -
SWP061575 PIMCO IRS REC	\$ - \$	162,570 05	\$ 2,695 31
SWP065162 IRS USD P V 3M LIBOR	\$ - \$	(5,629,920 80)	
SWP065162 IRS USD R F 5 00000	\$ - \$		-
SWP065394 PIMCO IRS PAY	\$ - \$	(200,000 00)	
SWP065394 PIMCO IRS REC	\$ - \$	211,573 00	\$ 10,275 20
SWP066806 PIMCO IRS PAY	\$ - \$	(1,400,000 00)	
		• • • • •	
SWP066806 PIMCO IRS REC	\$ - \$		
SWP084775 PIMCO IRS PAY	\$ - \$	(1,585,799 69)	\$ (5,050 13)
SWP084775 PIMCO IRS REC	\$ - \$	1,585,799 69	\$ -
SWP085400 PIMCO IRS PAY	\$ - \$	(1,011,719 51)	s -
SWP085400 PIMCO IRS REC	\$ - \$	1,011,719 51	
SWP085509 PIMCO IRS PAY	\$ - \$	(507,260 16)	
SWP085509 PIMCO IRS REC	\$ - \$	507,260 16	\$ 1,523 68



CARDOLEGAZ DIMAGO IDO DAV	•		(507.000.40)	
SWP085517 PIMCO IRS PAY	\$	- \$	(507,260 16) \$	4.070.02
SWP085517 PIMCO IRS REC	\$	- \$	507,260 16 \$	1,276 03
SWP086192 PIMCO IRS PAY	\$	- \$	(888,754 59) \$	
SWP086192 PIMCO IRS REC	\$	- \$	888,754 59 \$	3,609 63
SWP086440 PIMCO IRS PAY	\$	- \$	(509,899 70) \$	•
SWP086440 PIMCO IRS REC	\$	- \$	509,899 70 \$	2,298 42
SWP087174 IRS USD P F 5 00000	\$	- \$	(400,000 00) \$	•
SWP087174 IRS USD R V 3M LIBOR	\$	- \$	421,480 00 \$	20,550 40
SWP087190 IRS USD P F 5 00000	\$	- \$	(2,200,000 00) \$	(113,027 20)
SWP087190 IRS USD R V 3M LIBOR	\$	- \$	2,326,885 00 \$	, , ,
SWP087208 IRS USD P V 3M LIBOR	\$	- \$	(904,824 00) \$	(5,820 03)
SWP087208 IRS USD R F 5 00000	\$	- \$ - \$		(5,020 05)
			900,000 00 \$	•
SWP087869 PIMCO IRS PAY	\$	- \$	(2,007,312 88) \$	
SWP087869 PIMCO IRS REC	\$	- \$	1,997,326 25 \$	138,724 46
SWP088198 PIMCO IRS PAY	\$	- \$	(2,025,038 23) \$	•
SWP088198 PIMCO IRS REC	\$	- \$	2,029,916 69 \$	11,233 21
SWP088610 PIMCO IRS PAY	\$	- \$	(255,956 33) \$	•
SWP088610 PIMCO IRS REC	\$	- \$	255,521 08 \$	1,423 21
SWP089071 PIMCO IRS PAY	\$	- \$	(851,148 99) \$	· -
SWP089071 PIMCO IRS REC	\$	- \$	851,421 74 \$	4,727 10
SWP089618 PIMCO IRS PAY	\$	- \$	(4,225,067 59) \$	(15,797 90)
	\$			(15,737 30)
SWP089618 PIMCO IRS REC		- \$	4,218,402 52 \$	•
SWP089915 PIMCO IRS PAY	\$	- \$	(329,812 28) \$	· •
SWP089915 PIMCO IRS REC	\$	- \$	330,895 17 \$	1,829 84
SWP090202 PIMCO IRS PAY	\$	- \$	(2,706,318 00) \$	-
SWP090202 PIMCO IRS REC	\$	- \$	2,700,000 00 \$	88,836 21
SWP091770 PIMCO IRS PAY	\$	- \$	(2,158,743 87) \$	-
SWP091770 PIMCO IRS REC	\$	- \$	2,158,743 87 \$	12,374 43
SWP092810 PIMCO IRS PAY	\$	- \$	(745,120 39) \$	-
SWP092810 PIMCO IRS REC	\$	- \$	745,120 39 \$	115,223 77
	\$	- \$	(1,370,495 96) \$	115,225 77
			• • • • •	
SWP097520 PIMCO IRS REC	\$	- \$	1,397,764 68 \$	91,682 64
SWP098767 PIMCO IRS PAY	\$	- \$	(5,473,493 32) \$	(134,290 05)
SWP098767 PIMCO IRS REC	\$	- \$	5,443,739 89 \$	-
SWP099567 IRS USD P F 5 00000	\$	- \$	(2,400,000 00) \$	-
SWP099567 IRS USD R V 3M LIBOR	\$	- \$	2,545,416 00 \$	123,302 40
SWPC25400 PIMCO CDS PAY	\$	- \$	(1,000,000 00) \$	-
SWPC25400 PIMCO CDS REC	\$	- \$	1,000,000 00 \$	48,085 50
SWPC70570 CDS USD P V 0M EVENT	\$	- \$	(200,000 00) \$	(2,361 44)
SWPC70570 CDS USD R F 1 01000	\$	- \$	200,000 00 \$	(=,==,)
	\$		- \$	
SWPV50216		·		•
SWPV97290	\$	67,856 00 \$	- \$	-
SWPV97324	\$	67,856 00 \$	- \$	-
SWPV97340	\$	25,452 00 \$	- \$	-
SWPV97688	\$	247,000 00 \$	- \$	-
SWU000411 IRS EUR P V 12MFCPET	\$	- \$	(808,615 31) \$	(6,079 11)
SWU000411 IRS EUR R F 1 95750	\$	- \$	808,890 09 \$	-
SWU0029A2 PIMCO IRS PAY	\$	- \$	(4,126,152 01) \$	(12,543 83)
SWU0029A2 PIMCO IRS REC	\$	- \$	4,115,395 70 \$	•
SWU0041A6 PIMCO IRS PAY	\$	- \$	(2,944,116 62) \$	(109,705 51)
SWU0041A6 PIMCO IRS REC	\$	- \$	2,895,344 29 \$	(100,1000)
	\$			(4,382 82)
SWU0554A5 IRS USD P V 3M LIBOR		- \$	(205,116 68) \$	(4,362 62)
SWU0554A5 IRS USD R F 5.00000	\$	- \$	200,000 00 \$	(00.050.05)
SWU0603A6 IRS USD P V 3M LIBOR	\$	- \$	(791,518 00) \$	(80,253 25)
SWU0603A6 IRS USD R F 5 00000	\$	- \$	700,000 00 \$	-
SWU0609A0 IRS CAD P F 5 50000	\$	- \$	(2,176,032 90) \$	(12,634 81)
SWU0609A0 IRS CAD R V 3M MCBK	\$	- \$	2,163,153 43 \$	-
SWU0642A9 IRS AUD P V 6M AUDBB	\$	- \$	(4,883,404 90) \$	(5,921 30)
SWU0642A9 IRS AUD R F 7 00000	\$	- \$	4,883,848 49 \$	-
SWU0660A6 IRS USD P F 5 00000	Š	- \$	(500,000 00) \$	
SWU0660A6 IRS USD R V 3M LIBOR	\$	- <b>\$</b>	531,925 00 \$	25,688 00
				(206,365 50)
SWU0677A7 IRS USD P V 3M LIBOR	\$	- \$	(2,028,600 00) \$	(200,303 30)
SWU0677A7 IRS USD R F 5 00000	\$	- \$	1,800,000 00 \$	/45 050 000
SWU0679A5 IRS USD P V 3M LIBOR	\$	- \$	(452,400 00) \$	(45,859 00)
SWU0679A5 IRS USD R F 5 00000	\$	- \$	400,000 00 \$	•
TELE COMMUNICATIONS INC	\$	130,267 50 \$	- \$	•
TELECOM ITALIA CAP	\$	- \$	163,264 11 \$	162,038 90
TELUS CORP	\$	16,640 25 \$	- \$	•



YUM BRANDS INC

### Ewing Marion Kauffman Foundation

### ATTACHMENT TO PART II - BALANCE SHEET, LINE 10c - INVESTMENTS - CORPORATE BONDS For the Fiscal Year Ended June 30, 2007

TEPPCO PARTNERS L P \$ 91,443 60 \$ 90.295 07 TEPPCO PARTNERS LP 48,759 65 \$ 48,433 50 **TEXTRON FINL CORPORATION** 84,760 20 89,468 40 \$ \$ TIME WARNER ENTMT CO L P 208,686 40 \$ 245,382 66 \$ 255,292 45 531,540 00 \$ TOBACCO SETTLEMENT FING CORP 531,540 00 \$ 634,116 00 TRIBUNE COMPANY 113,275 00 \$ 118,240 40 \$ 118,961 40 TXU ENERGY CO LLC - \$ 20,099 00 \$ 20 061 21 TXU ENERGY CO LLC 265,046 15 \$ 265,103 35 TYSON FOODS INC 40,258 40 \$ -5 U S TREAS BONDS FTRS (30YR) U S TREAS BONDS FUTURES (6,027 75) \$ (11,812 50) U S TREAS NOTES 10YR FTRS (3,520 39) \$ U S TREAS NOTES 10YR FUTURE (19,045 52) \$ U S TREAS NOTES 10YR FUTURE (25,671 90) \$ U S TREAS NOTES 10YR FUTURE \$ (2.678 50) \$ (1.03125)U S TREAS NOTES 10YR FUTURE \$ \$ (709 00) \$ (328 13)U S TREAS NOTES 10YR FUTURE (524 75) \$ (1,21875)U S TREAS NOTES 10YR FUTURES \$ S U S TREAS NOTES 10YR FUTURES 5 U S TREAS NOTES 2YR FUTURES \$ UBS AG JE BRH 1,250,000 00 \$ UBS AG JERSEY BRH MEDIUM TERM 650,000 00 \$ \$ \$ **UBS AG LONDON** 972,828 51 \$ UNICREDIT LUXEMBOURG FIN 200,000 00 \$ 200,056 00 UNIVISION COMMUNICATIONS INC 198,697 80 \$ 128,700 00 126,003 48 \$ UNIVISION COMMUNICATIONS INC 57,169 80 57,825 00 55,619 93 \$ UPC HOLDING B V S UPC HOLDING B V 57,682 65 \$ 57,444 58 \$ UPC HOLDING BV \$ S UPC HOLDING BV 175,196 20 402,365 45 \$ UPC HOLDINGS B V US TREAS BOND FTRS \$ US TREAS NOTE 5YR FUTURE US TREAS NOTE 5YR FUTURE \$ US TREAS NOTES 10YR FUTURE (199 88) \$ (26563)84,240 00 \$ 83 628 80 USD VS JPY(317505DMA) USD VS JPY(317505DN2) 84,240 00 \$ 87,692 80 VALERO LOGISTICS OPERATIONS LP 51,005 50 \$ 49,961 82 64,533 60 \$ VERIZON GLOBAL FDG CORP \$ VERIZON GLOBAL FDG CORP 104,706 20 \$ 120,492 00 \$ VORNADO RLTY TR \$ WACHOVIA BK COML MTG TR MTG 207,307 25 \$ 205,691 17 399,916 00 \$ 399,916 00 \$ 400,121 92 WACHOVIA BK NATL ASSN \$ WASHOVIA BK NATL ASSN 114,064 55 \$ 636,895 14 1,184,184 12 \$ 582,618 59 \$ WATERFORD WEDGWOOD 130,000 00 \$ WELLS FARGO HOME EQ AST BKD \$ WELLS FARGO MTG BACKED SECS TR 130,000 00 185,452 60 \$ 185.842 15 WESTERN RES INC 217,150 00 WILLIAMS COS INC CR CTF TR III 215,318 75 \$ 272,943 87 157,325 00 \$ 281,011 50 \$ XEROX CORP

146,162 25 \$

55,597,455 39 \$

\$

38,231,778.17

37,426,110.94 \$