Form **990-PF**

1

Return of Private Foundation or Section 4947(a)(1) Nonexempt Charitable Trust Treated as a Private Foundation

-

OMB No 1545-0052

2011

Depart Interna	tment of the Treasury al Revenue Service Note. The foundation	may be able to use a copy of th	us return to satisfy state rep	ortina requirements.	_0.1		
	calendar year 2011, or tax year beginning		I, and ending	,			
Name	of foundation	· · · · · · · · · · · · · · · · · · ·	A Employer identification number				
The	Ford Family Foundation er and street (or PO box number if mail is not delivered to s		Deem/austa	93-6026156 B Telephone number (see the instructions)			
	er and street (or PO box number it mail is not delivered to s 10 NW Stewart Parkway	Room/suite	B Telephone number (see the second				
City or		State	ZIP code				
Ros	eburg	OR	97471	C If exemption application	is pending, check here 🕨 🔄		
G C	Check all that apply.	Initial Return of a for	mer public charity	D 1 Foreign organizations, cl	heck here		
	Final return	Amended return		2 Foreign organizations m	eeting the 85% test, check		
	Address change	Name change	· · · ·	here and attach computa			
Н		01(c)(3) exempt private		E If private foundation sta	tus was tormunated		
	Section 4947(a)(1) nonexempt charitable Fair market value of all assets at end of year J Ac		ash X Accrual	under section 507(b)(1)			
	(from Part II, column (c), line 16)	Other (specify)		F If the foundation is in a	60-month termination		
►	\$ 673,362,024. (Part	I, column (d) must be o	n cash basis)	under section 507(b)(1)			
Parl	Analysis of Revenue and	(a) Revenue and	(b) Net investmer	nt (c) Adjusted net	(d) Disbursements		
	Expenses (The total of amounts in columns (b), (c), and (d) may not neces	Lexnenses ner books	income	income	for charitable		
	sarily equal the amounts in column (a)				purposes (cash basis only)		
	(see instructions))			1 225 JS	a president and the second		
	1 Contributions, grifts, grants, etc, received (att sch) 2 Ck ► X if the foundri is not req to att Sch B				<u>z z s s sinn s</u> Martin Vigination s s		
	3 Interest on savings and temporary	17. 22. 18. 19. 19. 19. 19. 19. 19. 19. 19. 19. 19	The rade of an to an 12 and 12 and		A Constant and a state of the s		
	cash investments	1,633.	1,63				
	4 Dividends and interest from securities	10,854,369.	9,152,75	1.			
	5a Gross rents b Net rental income	C. S. W. S. W. S. W. S.			Construction of the second s		
€ Z _R	or (loss) 6a Net gain/(loss) from sale of assets not on line 10	23 647 222					
	b Gross sales price for all 285 805 562		State State				
v ⊭≓ E	7 Capital gain net income (from Part IV, line 2)	CONSTRUCT OF	23,464,01	9.			
N N	8 Net short-term capital gain	THE PEPER CONTRACTOR		<u> </u>	and the state of the		
≥ E	9 Income modifications			n ni Ve Vita in disease site and the second	A CAR AND A CAR IN		
ΛON E	10 a Gross sales less returns and allowances		the second s	150 M 1 1 1 1 1 1 1 1 1 1 1 1 1 1 1 1 1 1			
	b Less Cost of goods sold						
Ш	c Gross profit/(loss) (att sch)		and the second second second		Congress of the second		
Z	11 Other income (attach schedule)						
Å	Schedule 1		539,67	4.			
SCANNED	12 Total. Add lines 1 through 11 13 Compensation of officers director Schedule 7	34,561,696. 705,706.	33,158,07 33,97		643,692.		
	13 <u>Compensation of officines director</u> Schedule 7 14Otherterrelioved salaries and weges	1,167,691.	32,62		1,108,603.		
	15 Pension plans, employee Schedule 1	572,181.	12,58		653,761.		
A	Hold Land free College Land 19 March 19 March 19 1	31,185.		0.	26,725.		
A D M		63,521.	13,84		49,680.		
, k	Cother prof fees (attach sch) Schedule 1	6,376,774.	3,017,65		3,465,013.		
OPERAT T	17 - InteresGDEN, UI	755 600	102,32	<u> </u>			
ŘŘ	18 Taxes (attach schedule 2 19 Depreciation (attach	-755,698.					
A A	sch) and depletion	194,955.					
Ň V G E	20 Occupancy Schedule 2	221,468.			228,902.		
	21 Travel, conferences, and meetings22 Printing and publications	797,779.	1,17	3.	796,613.		
A E N X D P	23 Other expenses (attach schedule)	14/,140.	· · · · · · · · · · · · · · · · · · ·		101,102.		
EN	Schedule 2	300,394.	2,461,27	8.	169,929.		
SES	24 Total operating and administrative	0 000 101					
S	expenses. Add lines 13 through 23 25 Contributions, gifts, grants paid	<u>9,823,104</u> . 28,035,929.	5,675,45		7,304,080.		
	26 Total expenses and disbursements.	20,033,323.	<u></u>	THE WAR RAA I WE A AN			
	Add lines 24 and 25	37,859,033.	5,675,45	1.	32,225,959.		
	27 Subtract line 26 from line 12:	Sale Contraction					
	a Excess of revenue over expenses and disbursements	-3,297,337.					
	b Net investment income (if negative, enter -0-)	1	27,482,62	6			
	C Adjusted net income (if negative, enter -0-)		A A A A A A A A A A A A A A A A A A A	» à			
	The second by the track and the second se	1 4			Form 000 PE (2011)		

•

BAA For Paperwork Reduction Act Notice, see instructions.

TEEA0301 12/02/11

390-PF (2011)

Form 990-PF (2011) The Ford Family oundation Part II Balance Sheets Attached schedules and amounts in the description column should be for end-of-year amounts only		Beginning of year	Fr	nd of year			
Par	t II (Balance Sheets	Attached schedules and amo column should be for end-of- (See instructions)	year amounts only	(a) Book Value	(b) Book Value	(c) Fair Market Value
	1	Cash – non-interes		<u> </u>	649,335.	589,21	
	1		rary cash investments		7,636,386.	2,952,51	
	1	Accounts receivable	-				
	Ĩ		/	Schedule 3	363,230.	754,08	5. 754,085
	4	Pledges receivable	• • • • • • • • • • • • • • • • • • •			Carlo da	
		Less: allowance for	doubtful accounts				
	5	Grants receivable					
	6	Receivables due from offi	cers, directors, trustees, and ch schedule) (see instructions	other			
	7	Other notes and loans rec			1. S.	TY ASSESS	
A		Less' allowance for	doubtful accounts		_		
ASSETS	8	Inventories for sale	oruse				
E	9	Prepaid expenses a	nd deferred charges .	Schedule 3	160,389.	162,95	1. 162,951
s	10a	Investments – U S obligations (attach s	and state government chedule)				
	b	Investments - corporate :	stock (attach schedule)	Schedule 5	732,312,301.	664,856,24	7. 664,856,247
	С	Investments - corporate I	bonds (attach schedule)				
	11	Investments - land, equipment. basis	buildings, and			a the second s	
		Less accumulated deprect (attach schedule)	· •				
		Investments - mortg	, ,	•	L		
		Investments - other			C 13	<u> </u>	
			equipment basis	_ 5,776,564			
		Less: accumulated deprece (attach schedule) Sc	ation	2,231,540.	3,651,539.	3,545,024	1. 3,545,024
		Other assets (describ			412,532.	501,983	
	16	Total assets (to be c	completed by all filers - Also, see page 1, item	' _)	745,185,712.	673,362,024	
Ļ	17	Accounts payable an	d accrued expenses		697,278.	847,466	
	18	Grants payable .			25,912,543.	29,026,593	
3	19	Deferred revenue .	•				
.	20	Loans from officers, directo	ors, trustees, & other disqual	ified persons			
			payable (attach schedule)				
	22	Other liabilities (desc	ribe Deferred Taxes	<u> </u>	4,468,705.	3,061,046	
	22 .	Total liabilities (add l	lunas 17 through 22)		31,078,526.	32,935,105	
		· · · · · · · · · · · · · · · · · · ·	ow SFAS 117, check h	ere . ► X			
	i	and complete lines 2	4 through 26 and lines	30 and 31.	-		
F	24	Unrestricted .			714,107,186.	640,426,919	
F U N		Temporarily restricted	·		11/10//1001		
		Permanently restricte			1		
в	F	Foundations that do	not follow SEAS 117. c	heck here 🛛 ► 🗌			
A	Z	and complete lines 2	7 through 31.	L	J		
	27 (Capital stock, trust pr	incipal, or current fund	S			
N	28 P	aid-in or capital surplus, o	or land, building, and equipmi	ent fund		· · · · · · · · · · · · · · · · · · ·	
C E			ated income, endowment, or (
- I			nd balances (see instr		714,107,186.	640,426,919	
	(see instructions)	et assets/fund balance		745,185,712.	673,362,024	
irti	II A	nalysis of Chang	es in Net Assets o	or Fund Balanc	es		· · · · · · · · · · · · · · · · · · ·
Te ei	otal n nd-of-	et assets or fund bala year figure reported	ances at beginning of y on prior year's return)	/ear -Part II, colur	nn (a), line 30 (must agre	ee with	714,107,186.
E	nter a	mount from Part I, In	ne 27a .			2	
		reases not included in line				3	
	dd lini	es 1, 2, and 3				4	710,809,849.
A		s not included in line 2 (ite	emize) 🕨	Unrealized loss		5	70,382,930.

Form 990-PF (2011) The Ford	Family-Foundation			9	3-6026156	Page 3	
Part IV Capital Gains and		Income					
(a) List and describ 2-story brick warehou	be the kind(s) of property sold (e.g , reuse; or common stock, 200 shares ML	eal estate, C Company)	(b) How acq P - Purcha D - Donat	ase	(C) Date acquired (month, day, year)	(d) Date sold (month, day, year)	
1a See Schedule 6			P		Various	Various	
b							
¢							
d	·						
е							
(e) Gross sales price	(f) Depreciation allowed (or allowable)	(g) Cost or other bas plus expense of sal			(h) Gain or (e) plus (f) m		
a 285,895,562		262,43	1,543.		23	3,464,019.	
b							
 c						·	
d							
e							
	ing gain in column (h) and owned by	the foundation on 12/31/69			(1) Course (Colu		
(i) Fair Market Value	(i) Adjusted basis	(k) Excess of column	<u></u>	c	(1) Gains (Coli jain minus column (1		
as of 12/31/69	as of 12/31/69	over column (j), if a	ער וע		an -0-) or Losses (fi		
					<u></u>	2 464 010	
a					2.	3,464,019.	
b			+				
C							
d							
е	<u> </u>					<u> </u>	
2 Capital gain net income or (ne	t capital loss) — If gain, also If (loss), ent	enter in Part I, line 7 er -0- in Part I, line 7		2	23	3,464,019.	
3 Net short-term capital gain or ((loss) as defined in sections 1222(5) a	ind (6)					
If gain, also enter in Part I, line in Part I, line 8	e 8, column (c) (see instructions) If (I	loss), enter -0-		3	2:	3,464,019.	
Part V Qualification Under	r Section 4940(e) for Reduced	Tax on Net Investmen	nt Incom	e			
If section 4940(d)(2) applies, leave the	e foundations subject to the section 49 his part blank tion 4942 tax on the distributable amo				- Yes	X No	
If 'Yes,' the foundation does not qual	ify under section 4940(e) Do not corr	plete this part				_	
	n each column for each year; see the		any entries	<u>-</u>			
(a)	(b)	(c)			(d)		
Base period years Calendar year (or tax year beginning in)	Adjusted qualifying distributions	Net value of noncharitable-use ass	ets	(col	Distribution umn (b) divided		
2010	27,966,147.	665,295	5,929.			0.042036	
2009	24,803,923.	586,434				0.042296	
2008	26,336,378.	560,575				0.046981	
2007	26,655,712.	627,659				0.042468	
2006	22,494,738.	554,590				0.040561	
2000							
2 Total of line 1, column (d)			-	2		0.214342	
	e 5-year base period – divide the tota has been in existence if less than 5 y			3		0.042868	
4 Enter the net value of noncharit	table-use assets for 2011 from Part X	, line 5		4	714	1,903,386.	
5 Multiply line 4 by line 3				5	30),646,478.	
6 Enter 1% of net investment inco	ome (1% of Part I, line 27b)			6	274,826		
7 Add lines 5 and 6				7	30,921,304.		
8 Enter qualifying distributions fro	m Part XII. line 4			8	32	2,314,398.	
	$\frac{1}{2} = \frac{1}{2} + \frac{1}{2} \frac{1}$	no the and complete that no	∟ Natusina ≏				

If line 8 is equal to or greater than line 7, check the box in Part VI, line 1b, and complete that part using a 1% tax rate. See the Part VI instructions.

٢

Form 990-PF (2011) The Ford Family bundation 93-6026	5156	Page 4
Part VI Excise Tax Based on Investment Income (Section 4940(a), 4940(b), 4940(e), or 4948 - see instru	ictions)	
1 a Exempt operating foundations described in section 4940(d)(2), check here .		
Date of ruling or determination letter: (attach copy of letter if necessary – see instrs)		
b Domestic foundations that meet the section 4940(e) requirements in Part V,	2	74,826.
check here X and enter 1% of Part I, line 27b		, x 195 / .
c All other domestic foundations enter 2% of line 27b. Exempt foreign organizations enter 4% of Part I, line 12, column (b)	Sec. Sec. Sec.	
2 Tax under section 511 (domestic section 4947(a)(1) trusts and taxable foundations only Others enter -0-)		0.
3 Add lines 1 and 2	2	74,826.
4 Subtitle A (income) tax (domestic section 4947(a)(1) trusts and taxable foundations only. Others enter -0-)		0.
5 Tax based on investment income. Subtract line 4 from line 3. If zero or less, enter -0-	2	74,826.
6 Credits/Payments		A. C. MARCE
a 2011 estimated tax pmts and 2010 overpayment credited to 2011 6a 851,066.		
b Exempt foreign organizations -tax withheld at source . 6b		Stand States Ball 1977
c Tax paid with application for extension of time to file (Form 8868) 6c		
d Backup withholding erroneously withheld 6d		
7 Total credits and payments. Add lines 6a through 6d	8	51,066.
8 Enter any penalty for underpayment of estimated tax. Check here if Form 2220 is attached.		
9 Tax due. If the total of lines 5 and 8 is more than line 7, enter amount owed		
10 Overpayment. If line 7 is more than the total of lines 5 and 8, enter the amount overpaid .	5	76,240.
11 Enter the amount of line 10 to be Credited to 2012 estimated tax > 576, 240. Refunded 11		
Part VII-A Statements Regarding Activities		· · ·
1 a During the tax year, did the foundation attempt to influence any national, state, or local legislation or did it	Res .	Yes No
participate or intervene in any political campaign?	1a	X
b Did it spend more than \$100 during the year (either directly or indirectly) for political purposes (see the instructions for definition)?	16	x
·	. 52.9	27.55-7-20 J
If the answer is 'Yes' to 1a or 1b, attach a detailed description of the activities and copies of any materials publishe or distributed by the foundation in connection with the activities	²⁰	1944 - Alexandre -
c Did the foundation file Form 1120-POL for this year?	1c	X
d Enter the amount (if any) of tax on political expenditures (section 4955) imposed during the year		a de la composition de
(1) On the foundation ►\$ (2) On foundation managers ►\$		
e Enter the reimbursement (if any) paid by the foundation during the year for political expenditure tax imposed on	15.02	
foundation managers \clubsuit §	2	X
2 Has the foundation engaged in any activities that have not previously been reported to the IRS?	152	
If 'Yes,' attach a detailed description of the activities	1977 - 197 - 1977 - 197	
3 Has the foundation made any changes, not previously reported to the IRS, in its governing instrument, articles of incorporation, or bylaws, or other similar instruments? If 'Yes,' attach a conformed copy of the changes	3	X
4a Did the foundation have unrelated business gross income of \$1,000 or more during the year?	4a	
b If 'Yes,' has it filed a tax return on Form 990-T for this year?	4b	
5 Was there a liquidation, termination, dissolution, or substantial contraction during the year?	5	X
If 'Yes,' attach the statement required by General Instruction T	1 1	3 - 5 - 6 - 5
6 Are the requirements of section 508(e) (relating to sections 4941 through 4945) satisfied either		
• By language in the governing instrument, or		
 By state legislation that effectively amends the governing instrument so that no mandatory directions that conflic with the state law remain in the governing instrument? 	t 6	X
7 Did the foundation have at least \$5,000 in assets at any time during the year? If 'Yes,' complete Part II, column (c), and Part XV	7	X
8a Enter the states to which the foundation reports or with which it is registered (see instructions)	1	
Oregon & California		
b If the answer is 'Yes' to line 7, has the foundation furnished a copy of Form 990-PF to the Attorney General (or designate) of each state as required by General Instruction G ² If 'No,' attach explanation	8b	
9 Is the foundation claiming status as a private operating foundation within the meaning of section 4942(j)(3) or 4942 for calendar year 2011 or the taxable year beginning in 2011 (see instructions for Part XIV)? If 'Yes,' complete Part 2011 or the taxable year beginning in 2011 (see instructions for Part XIV)?	2(1)(5)	X
10 Did any persons become substantial contributors during the tax year? If 'Yes,' attach a schedule listing their name.	1	
and addresses	<u>1</u> 0	
BAA	⊦orm 9 9	90-PF (2011)

For	m 990-PF (2011) The Ford Famil Coundation	93-	602615	56	f	⊃age 5
	r VII-A Statements Regarding Activities (continued)					
11	At any time during the year, did the foundation, directly or indirectly, own a controlled entity within the meaning of section 512(b)(13)? If 'Yes', attach schedule (see instructions).		• •	. 11		x
12	Did the foundation make a distribution to a donor advised fund over which the foundation or a disq advisory privileges? If 'Yes,' attach statement (see instructions)	ualified pers	on had 	12	х	
13	Did the foundation comply with the public inspection requirements for its annual returns and exem Website address	otion applica	tion?	13	X	
14	The books are in care of FINE FORD FAMILY FOUNDATION-Norman J Smith Teleph			957	-55	74
15	Located at ► 1600 NW STEWART PARKWAY Roseburg OR ZIP + Section 4947(a)(1) nonexempt charitable trusts filing Form 990-PF in lieu of Form 1041 -Check her	e ,			►	
	and enter the amount of tax-exempt interest received or accrued during the year	. ▶[15		N.	1
16	At any time during calendar year 2011, did the foundation have an interest in or a signature or othe bank, securities, or other financial account in a foreign country?	er authority o	over a	16	Yes	No X
	See the instructions for exceptions and filing requirements for Form TD F 90-22 1. If 'Yes,' enter the foreign country ►		1e			
Pai	t VII-B Statements Regarding Activities for Which Form 4720 May Be Require	d	_	18		· · · · · -
_	File Form 4720 if any item is checked in the 'Yes' column, unless an exception applies.			~ 1 m	Yes	No
1 a	During the year did the foundation (either directly or indirectly):			1. 1. 1. 1. 1. 1. 1. 1. 1. 1. 1. 1. 1. 1	149 (1 1 1 1 21 1 1 1	
	(1) Engage in the sale or exchange, or leasing of property with a disqualified person?	[_] Yes	X No		ير ^ل ر الأمريخ مريخ	v - filler
	(2) Borrow money from, lend money to, or otherwise extend credit to (or accept it from) a disqualified person?	Yes	X No			
	(3) Furnish goods, services, or facilities to (or accept them from) a disgualified person?	Yes	X No			25 5
	(4) Pay compensation to, or pay or reimburse the expenses of, a disqualified person?	Yes	X No			2
	(5) Transfer any income or assets to a disgualified person (or make any of either available	_	_		2 3 4 5 82	and a second
	for the benefit or use of a disqualified person)?	Yes	X No			13.
	(6) Agree to pay money or property to a government official? (Exception. Check 'No' if the foundation agreed to make a grant to or to employ the official for a period after termination of government service, if terminating within 90 days)	Yes	X No			
b	If any answer is 'Yes' to 1a(1)-(6), did any of the acts fail to qualify under the exceptions described	Lin	2	10 10 10 10 10 10 10 10 10 10 10 10 10 1	n National N	Sector
	Regulations section 53 4941(d)-3 or in a current notice regarding disaster assistance (see instruction			1b		X
	Organizations relying on a current notice regarding disaster assistance check here					19. J.
	Did the foundation engage in a prior year in any of the acts described in 1a, other than excepted a that were not corrected before the first day of the tax year beginning in 2011?	cts,		> 1c		X
	Taxes on failure to distribute income (section 4942) (does not apply for years the foundation was a private operating foundation defined in section 4942(j)(3) or 4942(j)(5)).					
а	At the end of tax year 2011, did the foundation have any undistributed income (lines 6d		X No			
	and 6e, Part XIII) for tax year(s) beginning before 2011? If 'Yes,' list the years ► 20, 20, 20, 20	Yes	K NO			
					1. A.S.	
	Are there any years listed in 2a for which the foundation is not applying the provisions of section 4 (relating to incorrect valuation of assets) to the year's undistributed income? (If applying section 49 all years listed, answer 'No' and attach statement —see instructions.)	942(a)(2) 942(a)(2) to		2b	1970 - 1977 1979 - 1977 -	X
	If the provisions of section 4942(a)(2) are being applied to any of the years listed in 2a, list the year	ars here		275 5		·
	▶ 20, 20, 20					
3a	Did the foundation hold more than a 2% direct or indirect interest in any business enterprise at any time during the year?	Yes	X No			Bar ya
b	If 'Yes,' did it have excess business holdings in 2011 as a result of (1) any purchase by the foundat	ion				1 4 7
	or disqualified persons after May 26, 1969, (2) the lapse of the 5-year period (or longer period appr by the Commissioner under section 4943(c)(7)) to dispose of holdings acquired by gift or bequest, ((3) the lapse of the 10-, 15-, or 20-year first phase holding period? (Use Schedule C, Form 4720, to	oved or		A R		
	determine if the foundation had excess business holdings in 2011)			<u>3b</u>		<u> </u>
4a (Did the foundation invest during the year any amount in a manner that would jeopardize its charitable purposes?			4a	1000	<u>x</u>
J	Did the foundation make any investment in a prior year (but after December 31, 1969) that could eopardize its charitable purpose that had not been removed from jeopardy before the first day of he tax year beginning in 2011?				\$ 5 7 7	
		•••••	·	<u> 4b</u>		<u>X</u>

Form	990-PF	(2011)

Form 990-PF (2011) The Ford Family Foundation	93-602615	6 Page 6
Part VII-B Statements Regarding Activities for Which Form 4720 May Be Required	(continued)	
5a During the year did the foundation pay or incur any amount to:(1) Carry on propaganda, or otherwise attempt to influence legislation (section 4945(e))?	Yes X No	
 (2) Influence the outcome of any specific public election (see section 4955), or to carry on, directly or indirectly, any voter registration drive?. (2) Directly or indirectly for the output of the section of the section and the section of the sectio	Yes X No	
(3) Provide a grant to an individual for travel, study, or other similar purposes?		100 10 10 10 10 10 10 10 10 10 10 10 10
(4) Provide a grant to an organization other than a charitable, etc, organization described in section 509(a)(1), (2), or (3), or section 4940(d)(2)? (see instructions)	X Yes 🗌 No	
(5) Provide for any purpose other than religious, charitable, scientific, literary, or educational purposes, or for the prevention of cruelty to children or animals?	Yes X No	
b If any answer is 'Yes' to 5a(1)-(5), did any of the transactions fail to qualify under the exceptions described in Regulations section 53.4945 or in a current notice regarding disaster assistance (see instructions)?	· · _	5b X
Organizations relying on a current notice regarding disaster assistance check here	►	
c If the answer is 'Yes' to question 5a(4), does the foundation claim exemption from the tax because it maintained expenditure responsibility for the grant?	X Yes 🗌 No	
If 'Yes,' attach the statement required by Regulations section 53 4945-5(d)		
6a Did the foundation, during the year, receive any funds, directly or indirectly, to pay premiums on a personal benefit contract?	Yes X No	
b Did the foundation, during the year, pay premiums, directly or indirectly, on a personal benefit cont	ract?	6b X
If 'Yes' to 6b, file Form 8870.		
7a At any time during the tax year, was the foundation a party to a prohibited tax shelter transaction?	Yes X No	N. K. S. M.
b If 'Yes,' did the foundation receive any proceeds or have any net income attributable to the transac		7b
Rart VIII Information About Officers, Directors, Trustees, Foundation Managers, I	Highly Paid Empl	oyees,
and Contractors		

1 List all officers, directors, trustees, foundation managers and their compensation (see instructions).

T LIST all officers, uncetors, trustees, touridad	on managers and then			
(a) Name and address	(b) Title, and average hours per week devoted to position	(c) Compensation (If not paid, enter -0-)	(d) Contributions to employee benefit plans and deferred compensation	(e) Expense account, other allowances
See Schedule 7				
The Ford Family Foundation	See Schedule 7			
	Dec Denouure	705,706.	81,373.	4,291.
Roseburg OR 97471		105,100.	01,575.	4,291.
	-			
	-			
2 Compensation of five highest-paid employed	c (other than those inc	luded on line 1-see ins	tructions) If none ent	er 'NONF '
(a) Name and address of each employee	(b) Title, and average		(d) Contributions to	(e) Expense account,
paid more than \$50,000	hours per week	(c) compensation	employee benefit plans and deferred	other allowances
	devoted to position		compensation	
Tom Gallagher				
The Ford Family Foundation	Dir FICB			
Roseburg OR 97471	40.00	130,187.	35,364.	0.
Sam Rennick				
The Ford Family Foundation	Dır Scholarshıps			
Roseburg OR 97471	40.00	112,280.	34,816.	0.
Deborah Millsap				
The Ford Family Foundation	Dir Finance			
Roseburg OR 97471	40.00	96,792.	29,096.	0.
Joyce Akse				
The Ford Family Foundation	Asoc Dir FICB			
Roseburg OR 97471	40.00	. 88,257	15,326.	0.
Keavy Cook				
	Scholarship Mgr			
Roseburg OR 97471	40.00	75,655.	28,843.	0.
Total number of other employees paid over \$50,000)	·	►	4
BAA	TEEA0306 1	2/05/11		Form 990-PF (2011)

Form 990-PF (2011) The Ford Family Oundation

93-6026156


Bart VIII Information About Officers, Directors, Trustees, Foundation Managers, Highly Paid Employees, and Contractors (continued)

3 Five highest-paid independent contractors for profes	sional s	ervices (see i	nstructions). If none, enter 'NONE.'	
(a) Name and address of each person paid more t	han \$50	,000	(b) Type of service	(c) Compensation
Rural Development Initiatives			Ford Institute	
150 shelton-McMurphy Blvd Ste 201			Leadership Program	
Eugene	OR	97401	Training Provider	2,113,527.
Cambridge Associates		·	Investment	
2730 Sand Hill Rd.			Consultant	
Menlo Park	CA	94025		982,624.
The Northern Trust Company			Custodian Bank	
50 S LaSalle St.				
Chicago	IL	60675		343,415.
Platte River Capital			Investment Manager	
1300 SW Sixth Ave, Suite 330				
Portland	OR	97214		315,756.
Wellington Trust Co NA			Investment Manager	
PO Box 13766				
Newark	NJ	07188		288,459.
Total number of others receiving over \$50,000 for profession	nal servi	ces	. <u></u> ►	14

Part IX-A Summary of Direct Charitable Activities

st the foundation's four largest direct charitable activities during the tax year. Include relevant statistical information such as the number of ganizations and other beneficiaries served, conferences convened, research papers produced, etc	Expenses
1 Scholarship Programs - See Schedule 8	· -
	1,362,600
2 Ford Institute for Community Building - See Schedule 8	
	3,668,000
3	-
	· - · ·
4	
	-

Part IX-B Summary of Program-Related Investments (see instructions)



Form 990-PF (2011) The Ford Family oundation

Part X Minimum Investment Return (All domestic foundations must complete this part. Fi see instructions.)	oreign	foundations,
 Fair market value of assets not used (or held for use) directly in carrying out charitable, etc, purposes a Average monthly fair market value of securities 		699,599,053.
b Average of monthly cash balances	1b	26,191,187.
c Fair market value of all other assets (see instructions).	1c	
d Total (add lines 1a, b, and c) .	1d	725,790,240.
e Reduction claimed for blockage or other factors reported on lines 1a and 1c		
(attach detailed explanation) .	_ }	
2 Acquisition indebtedness applicable to line 1 assets.	2	
3 Subtract line 2 from line 1d	3	725,790,240.
4 Cash deemed held for charitable activities Enter 1-1/2% of line 3 (for greater amount, see instructions)	4	_10,886,854.
5 Net value of noncharitable-use assets. Subtract line 4 from line 3. Enter here and on Part V, line 4	5	714,903,386.
6 Minimum investment return. Enter 5% of line 5	6	35,745,169.
Part XI Distributable Amount (see instructions) (Section 4942(j)(3) and (j)(5) private oper and certain foreign organizations check here ► and do not complete this part.)	ating	foundations
1 Minimum investment return from Part X, line 6	1	35,745,169.
2a Tax on investment income for 2011 from Part VI, line 5 2a 274,826.	1.1.2	
b Income tax for 2011 (This does not include the tax from Part VI.)		
c Add lines 2a and 2b	2c	274,826.
3 Distributable amount before adjustments Subtract line 2c from line 1	3	35,470,343.
4 Recoveries of amounts treated as qualifying distributions	4	
5 Add lines 3 and 4	5	35,470,343.
6 Deduction from distributable amount (see instructions)	6	
7 Distributable amount as adjusted Subtract line 6 from line 5. Enter here and on Part XIII, line 1	7	35,470,343.
Part XII Qualifying Distributions (see instructions)		
1 Amounts paid (including administrative expenses) to accomplish charitable, etc. purposes	; :::::: (: , ::)	
a Expenses, contributions, gifts, etc -total from Part I, column (d), line 26	1a	32,225,959.
b Program-related investments total from Part IX-B	<u>1b</u>	
2 Amounts paid to acquire assets used (or held for use) directly in carrying out charitable, etc, purposes	2	88,439.
3 Amounts set aside for specific charitable projects that satisfy the	1.	
a Suitability test (prior IRS approval required)	3a	· · · · · · · · · · · · · · · · · · ·
b Cash distribution test (attach the required schedule)	3b	
4 Qualifying distributions. Add lines 1a through 3b Enter here and on Part V, line 8, and Part XIII, line 4	4	32,314,398.
5 Foundations that qualify under section 4940(e) for the reduced rate of tax on net investment income. Enter 1% of Part I, line 27b (see instructions)	5	274,826.
6 Adjusted qualifying distributions. Subtract line 5 from line 4	6	32,039,572.

Note. The amount on line 6 will be used in Part V, column (b), in subsequent years when calculating whether the foundation qualifies for the section 4940(e) reduction of tax in those years

BAA

Form 990-PF (2011)

Page 9

Part XIII Undistributed Income (see instructions)

	(a) Corpus	(b) Years prior to 2010	(c) 2010	(d) 2011
1 Distributable amount for 2011 from Part XI, line 7				35,470,343.
2 Undistributed income, if any, as of the end of 2011	Same rough protect an after the		New Xooley in	
a Enter amount for 2010 only			31,915,366.	
b Total for prior years: 20, 20, 20	The second s		Broken Start and	
3 Excess distributions carryover, if any, to 2011:	Strain Star		and a start	
a From 2006 0	· A WAR CAR CONTRACTOR			
b From 2007 0				
c From 2008 0	• 3 1 1 1 1 1 1 1 1 1 1	A STATE AND A STATE AND A STATE		
d From 2009 0				
e From 2010 0				
f Total of lines 3a through e.	0.		and the second	
4 Qualifying distributions for 2011 from Part				
XII, line 4. ► \$ 32,314,398.				
a Applied to 2010, but not more than line 2a		S Stranger	31,915,366.	Not set the top of
b Applied to undistributed income of prior year (Election required – see instructions)	S			
c Treated as distributions out of corpus (Election required – see instructions)				
d Applied to 2011 distributable amount	A CONTRACT OF		Star Star	399,032.
e Remaining amount distributed out of corpus	0.			
5 Excess distributions carryover applied to 2011				
(If an amount appears in column (d), the				N THE TOWN
same amount must be shown in column (a) ;				
6 Enter the net total of each column as				
indicated below:				
a Corpus Add lines 3f, 4c, and 4e. Subtract line 5	0.		and the second second	
b Prior years' undistributed income Subtract line 4b from line 2b		0.		
c Enter the amount of prior years' undistribut- ed income for which a notice of deficiency has been issued, or on which the section 4942(a) tax has been previously assessed				
d Subtract line 6c from line 6b. Taxable amount – see instructions		0.		
e Undistributed income for 2010 Subtract line 4a from line 2a. Taxable amount — see instructions			0.	
f Undistributed income for 2011. Subtract lines 4d and 5 from line 1 This amount must be distributed in 2012				35,071,311.
7 Amounts treated as distributions out of corpus to satisfy requirements imposed by section 170(b)(1)(F) or 4942(g)(3) (see instructions)				
8 Excess distributions carryover from 2006 not applied on line 5 or line 7 (see instructions)	0.			
9 Excess distributions carryover to 2012. Subtract lines 7 and 8 from line 6a	0.			
10 Analysis of line 9				
a Excess from 2007 0.				Sec. 13 Carlos
b Excess from 2008 0.				
c Excess from 2009 0.				and the state of the
d Excess from 2010 0.				NET STATE
e Excess from 2011 0.			Start Start Start	

BAA

Form 990-PF (2011)

Form 990-PF (2011) The Ford Famil,	oundation			93-602615	6 Page 10
Rart XIV Private Operating Founda		uctions and Par	rt VII-A, question		N/A
1a If the foundation has received a ruling or is effective for 2011, enter the date of the	determination letter				
b Check box to indicate whether the founda	-	erating foundation	described in section	4942(j)(3) or	4942(j)(5)
2a Enter the lesser of the adjusted net	Tax year		Prior 3 years		
income from Part I or the minimum investment return from Part X for each year listed	(a) 2011	(b) 2010	(c) 2009	(d) 2008	(e) Total
b 85% of line 2a .					
c Qualifying distributions from Part XII, line 4 for each year listed					
d Amounts included in line 2c not used directly for active conduct of exempt activities					
 Qualifying distributions made directly for active conduct of exempt activities. Subtract line 2d from line 2c. 					
3 Complete 3a, b, or c for the alternative test relied upon					
a 'Assets' alternative test - enter					
(1) Value of all assets .					
 (2) Value of assets qualifying under section 4942(j)(3)(B)(i) 			ļ		
b 'Endowment' alternative test — enter 2/3 of minimum investment return shown in Part X, line 6 for each year listed					
c 'Support' alternative test -enter			_		
 Total support other than gross investment income (interest, dividends, rents, payments on securities loans (section 512(a)(5)), or royatties) 					
 (2) Support from general public and 5 or more exempt organizations as provided in section 4942()(3)(B)(III) 					
(3) Largest amount of support from an exempt organization					
(4) Gross investment income					
Part XV. Supplementary Information	(Complete this	part only if the	organization ha	ad \$5,000 or mor	re in
assets at any time during th	e year – see in	structions.)			
 Information Regarding Foundation Managers a List any managers of the foundation who h close of any tax year (but only if they have 	ave contributed me	ore than 2% of the than \$5,000) (See	total contributions resection 507(d)(2))	eceived by the found	dation before the
None					
b List any managers of the foundation who of a partnership or other entity) of which the	wn 10% or more o foundation has a 1	f the stock of a cor 0% or greater inter	poration (or an equa est	ally large portion of	the ownership of
None					
2 Information Regarding Contribution, Gran		• · · · -			
Check here I if the foundation only m requests for funds If the foundation makes complete items 2a, b, c, and d					
a The name, address, and telephone number See Information Regarding Contribution, G				t	·
The Ford Family Foundation, 1600 NW				57-5574	
b The form in which applications should be s	ubmitted and infer	motion and motoric			
Application should be submitted online			as they should moto	ue	
c Any submission deadlines					
See grant guidelines at www.tfff.org or	application proce	dure at schedule	9		
d Any restrictions or limitations on awards, si	uch as by geograph	nical areas, charita	ble fields, kinds of i	nstitutions, or other	factors.
a b b b b b b b b b b					

See grant guidelines at www.tfff.org or application procedure at schedule 9

Form 990-PF (2011) The Ford Family Oundation

Recipient	If recipient is an individual, show any relationship to	Foundation status of	Purpose of grant or contribution	Amount
Name and address (home or business)	 any foundation manager or substantial contributor 	recipient	contribution	
a Paid during the year		<u> </u>		
Payments to Grantees. No				
payments made to private	See			
foundations.	Schedule 10	_	See schedule 10	13,922,578
roundacions.	Schedule IV	-	See Schedule 10	13,922,570
Payments to scholarship				
recipients.		_	<u> _</u>	10,999,301
All are individuals. None				
had any relationship to	See			
foundation	Schedule 12		See Schedule 12	
	Schedule 12	-	See Schedule 12	
managers or contributors.				
Payments to educational				
institutions on		-	-	
behalf of scholarship				
recipients.		1	1	1
		-	-	
None are related to foundation				1
Managers or contributors			1	
		-	-	1
				[
Total			. ► 3a	24,921,879
b Approved for future payment				
		-		
ee Schedule 10			See Schedule 10	11,752,961
			i	
		}		
				,
	1		ſ	
		1	1	

Part XVI-A Analysis of Income-Producing Activities

Enter gross amounts unless	otherwise indicated	Unrelated business income Excl		Exclude	d by section 512, 513, or 514	(e)	
		(a) Business code	(b) Amount	(c) Exclu- sion	(d) Amount	Related or exempt function income (See instructions)	
1 Program service rever	nue			code			
a		_					
b				+ ·			
¢						·	
d							
e							
f						· · · · · · · · · · · · · · · · · · ·	
g Fees and contracts fro	m government agencies						
2 Membership dues and	assessments .			ļ			
3 Interest on savings and temp	oorary cash investments			14			
4 Dividends and interest	from securities .			14	10,854,369.		
5 Net rental income or (I	oss) from real estate			1. 1. 1. 1. 1. 1. 1. 1. 1. 1. 1. 1. 1. 1			
a Debt-financed property							
b Not debt-financed prop	perty						
6 Net rental income or (loss) f	rom personal property						
7 Other investment incor	me .			18	162,738.		
8 Gain or (loss) from sales of a	assets other than inventory	900099	-104,266.	18	23,647,222.	0.	
9 Net income or (loss) fr	om special events						
10 Gross profit or (loss) fr	rom sales of inventory						
11 Other revenue		A A A A A A A A A A A A A A A A A A A					
a							
				1			
e							
12 Subtotal Add columns	(b), (d), and (e)		-104,266.	1	34,665,962.	0.	
13 Total. Add line 12, colu	umns (b), (d), and (e)				13	34,561,696.	
(See worksheet in line 13 ins	structions to verify calculati	ons)					

Relationship of Activities to the Accomplishment of Exempt Purposes

Line No. ▼	Explain below how each activity for which income is reported in column (e) of Part XVI-A contributed importantly to the accomplishment of the foundation's exempt purposes (other than by providing funds for such purposes) (See instructions)
· · · ·	

Part XVII Information Regarding Transfers To and Transactions and Relationships with Nonch Exempt Organizations	aritable		
		Yes	No
1 Did the organization directly or indirectly engage in any of the following with any other organization described in section 501(c) of the Code (other than section 501(c)(3) organizations) or in section 527, relating to political organizations?			
a Transfers from the reporting foundation to a noncharitable exempt organization of.		5 5 JU 17	1.1.4
(1) Cash	1a (1)		X
(2) Other assets	_1a (2)		Х
b Other transactions		\$ 1- 73 pr	1. 1. 1. 1. 1. 1. 1. 1. 1. 1. 1. 1. 1. 1. 1. 1. 1
(1) Sales of assets to a noncharitable exempt organization.	1b(1)		Х
(2) Purchases of assets from a noncharitable exempt organization	1b (2)		Х
(3) Rental of facilities, equipment, or other assets	1b (3)		Х
(4) Reimbursement arrangements	1b (4)		Х
(5) Loans or loan guarantees	1b (5)		X
(6) Performance of services or membership or fundraising solicitations	1b (6)		Х

Foundation

93-6026156

1c

Page 13

Х

c Sharing of facilities, equipment, mailing lists, other assets, or paid employees

The Ford Fami

Form 990-PF (2011)

d If the answer to any of the above is 'Yes,' complete the following schedule. Column (**b**) should always show the fair market value of the goods, other assets, or services given by the reporting foundation. If the foundation received less than fair market value in any transaction or sharing arrangement, show in column (**d**) the value of the goods, other assets, or services received.

(a) Line no.	(b) Amount involved	(c) Name of noncharitable exempt organization	(d) Description of transfers, transactions, and sharing arrangements
	_		
		-	

	(a) Name of organization	(b) Type of organization	(c) Description of relationship
	<u></u>		
	^		
Under	r penalties of perjury, I declare that Lhave exa	amined this return, including accompanying schedules and st	atements, and to the best of my knowledge and belief, it is true,
Sign Here	penalties of perjury. I declare that have exact, and complete Declaration of preparer (other standard strength of the standard strength of the standard strength of the streng	amined this return, including accompanying schedules and start than taxpayer) is based on all information of which prepare	atements, and to the best of my knowledge and belief, it is true, or has any knowledge
Sign Here ┣	penalties of perjury. I declare that have exact, and complete Declaration of prepare (other parts) and the period of the period	amined this return, including accompanying schedules and st er than taxpayer) is based on all information of which prepar Date	atements, and to the best of my knowledge and belief, it is true, or has any knowledge
Sign Here	Jan Da	Date Prepars/springpre	atements, and to the best of my knowledge and belief, it is true, er has any knowledge
Sign Here	Print/Type preparer's name GARY W. STACHLOU	Date Prepars/springpre	atements, and to the best of my knowledge and belief, it is true, er has any knowledge
Sign Here	Print/Type preparer's name GALY W. STACHLOU Firm's name PNW TAX A	Date Date Prefare seignature	atements, and to the best of my knowledge and belief, it is true, er has any knowledge

BAA

93-6026156

he Ford Family Foundation

Schedule 1 December 31, 2011

	Per	Net Investment	Adjusted Net	Charitable
	Books	Income	Income	Purposes
Part I Line 11				
Other Income				
Ordinary Income - From K-1's		47,594		
Commission recapture income	54,121	54,121		
Securities Litigation	1,555	1,555		
Partnership Income K-1's		433,608		
Other Income (Loss)	2,796	2,796		
	58,472	539,674		
Part I Line 15				
Employee Benefits				
Payroll Taxes	99,623	1,980		106,266
401(k)Retirement Plan	195,599	5,272		188,902
Defined Benefit Plan		,		89,451
Employee Insurance Premiums (Health, Dental, AD&D,STD,LTD, Life)	273,738	5,332		266,649
Worker's Compensation premium	3,221	-		2,493
	572,181	12,584		653,761
Part I Line 16a				
Legal Fees				
Legal services	31,185	- 		26,725
Part I Line 16b				
Accounting Fees				
Accounting, tax and audit work	63,521	13,841		49,680
Part 1 Line 16c				
Other Professional Fees				
Investment consultant fees	1,410,587	1,410,587		
Investment custodian	343,445	343,445		
Investment managers fees	1,245,622	1,245,622		
Investment committee member	18,000	18,000		18,000
Scholarship program administration	136,248			147,602
Consultants	3,137,383			3,232,315
Scholarship advisory comm honoraria	85,489	<u> </u>		85,096
	6,376,774	3,017,654		3,465,013

The Ford Family Foundation 93-6026156 Schedule 1 Supplementary Information Page 1 of 1

93-6026156

he Ford Family Foundation Schedule 2

December 31, 2011

		Net	Adjusted	
	Per	Investment	Net	Charitable
	Books	Income	Income	Purposes
Part 1 Line 18				
Taxes				
Excise Tax	(755,698)			
Part 1 Line 20				
Occupancy				
Rent	58,156			64,463
Telephone	12,042			12,149
Utilities	24,209			26,242
Repairs & maintenance	127,061			126,048
	221,468			228,902
Part 1 Line 23				
Other Expenses				
Temporary services	29,332	-		28,804
Employee recruitment & relocation	15,045			15,045
Computer supplies	8,773			11,003
Insurance	26,002			26,299
Equipment rent	22,503			21,943
Vehicle expense	11,940			12,003
Postage & delivery	24,439			24,006
Office supplies	15,540			16,491
License & fees	3,124			3,124
Website / online computer time	11,209			11,211
Investment expenses	132,487	-		
Section 1231 loss		367		
Foreign taxes paid		189,769		
Other expenses		6,474		
Other expenses - K-1	-	2,213,929		-
Section 988 ordinary loss	<u> </u>	50,739		
	300,394	2,461,278		169,929

The Ford Family Foundation Schedule 3

December 31, 2011

	Book Value <u>Beginning of year</u>	Book Value <u>End of year</u>
Part II Line 3		
Receivables		
Interest & dividends receivable	363,230	753,878
Other receivables	<u> </u>	207
	363,230	754,085
Part II Line 9		
Prepaid expenses		
Prepaid insurance	14,102	14,401
Prepaid taxes	-	58,725
Prepaid expenses	140,987	48,181
Refundable deposit	5,300	41,644
	160,389	162,951
Part II Line 15		
Other Assets		
Defined benefit plan	412,532	501,983
Part II Line 22		
Other Liabilities		
Deferred excise taxes payable	4,468,705	3,061,046

١

1

·· ·-

The Ford Family Foundation Fixed Assets For the year ended December 31, 2011

	Fixed Assets				
	Balance			Balance	
	1/1/2011	<u>Additions</u>	Dispositions	<u>12/31/2011</u>	
Land	400,285			400,285	
Land Improvements	421,559			421,559	
Building Structure	3,864,998			3,864,998	
Leasehold Improvements - Eugene	19,786	11,855		31,641	
Fencing & Gates	227,671			227,671	
Office Furniture	266,484	6,108		272,591	
Office Furniture - Eugene	19,454	3,395		22,849	
Computers	100,091	12,154	(17,953)	94,291	
Computers - Eugene	22,979	5,675		28,654	
Software	174,668	5,400	(127,345)	52,723	
Software - Eugene	83,969	4,072		88,041	
Office Equipment	116,926	23,880		140,806	
Office Equipment - Eugene	8,096	15,902		23,998	
Automobiles	106,455	<u> </u>		106,455	
Total Fixed Assets	5,833,423	88,439	(145,298)	5,776,564	

Total Accumulated Depreciation	Balance <u>1/1/2011</u> (2,181,884)	Depreciation Expense (194,954)	<u>Disposal</u> 145,298	Balance 40,908 (2,231,540)
Net Book Value	3,651,539	(106,515)		3,545,024

Schedule 5 - investment Detail December 31, 2011

	Shares/Par		Accrued	. .		Unrealized
Description	Value	Market Price	Income	Cost	Market Value	Gain/(Loss)
EquituesCommon Stock						
BARRICK GOLD CORP	4,330 00	45 25	-	196,896 79	195,932 50	(964 29
KINROSS GOLD CORP COM NPV NEW	48,510 00	11 40	-	749,228 63	553,014 00	(196,214 63
ULULEMON ATHLETICA INC COM	10,130 00	46 66	-	495,826 75	472,665 80	(23,160 95
ORTEL NETWORKS CORP NEW COM NEW STK	13 00	0 02	-	93 34	0 21	(93 13
UNCOR ENERGY INC NEW COM STK	13,290 00	28 83	-	484,039 23	383,150 70	(100,888 53
AMANA GOLD INC COM STK	19,990 00	14 69	999 50	280,960 32	293,653 10	12,692 78
DR CHINA XINIYA FASHION LTD SPONSORED ADR	95,770 00	2 00	-	701,658 24	191,540 00	(510,118 24
DR ELAN CORP PLC ADR REPRESENTING SHS	52,890 00	13 74	-	481,614 69	726,708 60	245,093 91
DR ICON PUB LTD CO	36,600 00	17 11	-	774,056 24	626,226 00	(147,830 24
HECK PT SOFTWARE TECHNOLOGIES IRDILS 01	5,790 00	52 54	-	320,837 01	304,206 60	(16,630 41
DR KOMATSU LTD SPONSORED ISIN S5004584018	22,700 00	23 62	-	692,086 95	536,174 00	(155,912 95
ISTAPRINT NV COM USD0 001	17,960 00	30 60	-	534,519 18	549,576 00	15,056 82
DR ABB LTD SPONSORED ADR	28,100 00	18 83	-	591,793 47	529,123 00	(62,670 47
RANSOCEAN LTD	22,370 00	38 39	-	1,051 865 11	858,784 30	(193,080 81
DR GLAXOSMITHKLINE PLC SPONSORED ADR	25,140 00	45 63	-	1,126,525 00	1,147,138 20	20,613 20
ST NIAGARA FINL GROUP INC NEW COM	30,310 00	8 63	-	338,640 20	261,575 30	(77,064 90
M CO COM	11,722 00	81 73	-	976,112 45	958,039 06	(18,073 39
M CO COM	10,300 00	81 73	-	813,508 77	841,819 00	28,310 23
BBOTT LAB COM	15,069 00	56 23	-	699,548 34	847,329 87	147,781 53
BOVENET INC COM STK	4,870 00	65 01	-	288,377 72	316,598 70	28,220 98
CCENTURE PLC SHS CL A NEW	18,100 00	53 23	-	414,356 33	963,463 00	549,106 67
CCO BRANDS CORP COM	43,800 00	9 65	-	667,089 45	422,670 00	(244,419 45
CUITY BRANDS INC COM	5,200 00	53 00	-	173,932 99	275,600 00	101,667 01 864 17
DOBE SYS INC COM	24,543 00	28 27 34 93	-	692,966 44 620,374 84	693,830 61 887,222 00	266,847 16
GILENT TECHNOLOGIES INC COM R PROD & CHEM INC COM	25,400 00 6,300 00	34 93 85 19	- 3,654 00	428,908 29	536,697.00	107,788 71
BANY INTL CORP NEW CL A	24,100 00	23 12	3,133 00	615,050 76	557,192.00	(57,858 76
LEGHANY CORP DEL COM	1,425 00	285 29	-	387,018 07	406,538 25	19,520 18
	45 400 00	47 80	_	786,056 39	721,780 00	(64,276 39
MAZON COM INC COM	3,475 00	173 10	-	660,406 99	601,522 50	(58,884 49
MERISOURCEBERGEN CORP COM	18,350 00	37 19	-	682,327 60	682,436 50	108 90
MPHENOL CORP NEW CLA	18,048 00	45 39	257 22	881,902 04	819,198 72	(62,703 32
MSURG CORP COM	21,100 00	26 04	-	426,074 65	549,444 00	123,369 35
MYLIN PHARMACEUTICALS INC COM	48,880 00	11 38	-	485,108 07	556,254 40	71,146 33
ADARKO PETRO CORP COM	19,980 00	76 33	-	1,371,605 39	1,525,073 40	153,468 01
PACHE CORP COM	10,440 00	90 58	-	1,056,230 14	945,655 20	(110,574 94
PACHE CORP COM	6,100 00	90 58	-	370,588 03	552,538 00	181,949 97
PARTMENT INVT & MGMT CO CL A	32,101 00	22 91	-	505,110 73	735,433 91	230,323 18
POLLO GROUP INC CL A	3,930 00	53 87	-	179,719 10	211,709 10	31,990 00
PPLE INC COM STK	2,865 00	405 00	-	663,669 56	1,160,325 00	496,655 44
PPLE INC COM STK	5,845 00	405 00	-	1,433,986 83	2,367,225 00	933,238 17
PTARGROUP INC COM	7,800 00	52 17	-	292,459 34	406,926 00	114,466 66
	19,200 00	34 41	1,920 00	505,274 09	660,672 00 482 549 85	155,397 91
	31,233 00	15 45	-	339,406 25	482,549 85 454,716 00	143,143 60 145,983 10
	15,300 00	29 72 57 16	-	308,732 90 592,766 27	623.044 00	30,277 73
SHLAND INC NEW COM	10,900 00 18 100 00	13 14	-	249,969 05	237,834 00	(12,135.05
SSURED GUARANTY LTD COMMON STK IMOS ENERGY CORP COM	18,100 00 10,100 00	33 35	-	273,383 96	336,835 00	63,451 04
JTOMATIC DATA PROCESSING INC COM	13,886 00	54 01	5,366 47	624,846 75	749,982 86	125,136 1
JTOMATIC DATA PROCESSING INC COM	12,800 00	54 01	5,056 00	500,015 64	691,328 00	191,312 36
ALONBAY CMNTYS REIT	7,128 00	130 60	6,361 74	869,239 81	930,916 80	61,676 99
ABCOCK & WILCOX CO NEW COM STK	25,700 00	24 14	-	685,703 96	620,398 00	(65,305 96
KER HUGHES INC COM	7,700 00	48 64	-	368,307 53	374,528 00	6,220 4
KER HUGHES INC COM	14,600 00	48 64	-	873,797 38	710,144 00	(163,653 3
NK OF AMERICA CORP	23,622 00	5 56	-	839,888 22	131,338 32	(708,549 90
XTER INTL INC COM	19,800 00	49 48	6,633 00	877,746 33	979,704 00	101,957 67
ECTON DICKINSON & CO COM	9,700 00	74 72	-	802,509 46	724,784 00	(77,725.46
LDEN INC COM	25,400 00	33 28	1,270 00	901,769 39	845,312 00	(56,457 39
OCK H & R INC COM	18,360 00	16 33	3,672 00	290,170 62	299,818 80	9,648 18
RANDYWINE RLTY TR SH BEN INT NEW REIT	25,900 00	9 50	-	210,386 14	246,050 00	35,663 86
RE PPTYS INC COM CL A	6,800 00	50 48	-	319,435 41	343,264 00	23,828 59
	26,480 00	35 24	-	756,575 34	933,155 20	176,579 86
RISTOL MYERS SQUIBB CO COM						

The Ford Family Foundation 93-6026155 Schedule 5 1 of 10

	The Ford	Family Found	ation		
		e 5 - Investment Det			
	De	cember 31, 2011			
	Ch		Accrued		
Description	Shares/Par Value	Market Price	Income	Cost	Market Value
Equities	Value	Market			
Common Stock					
BROADCOM CORP CL A	9,610 00	29 36	1,757 70	332,075 28	282,149 60
BROADCOM CORP CL A	8,150 00	29 36	733 50	280,191 05	239,284 00
BSTN PPTYS INC	6,650 00	99 60	3,657 50	534,608 38	662,340 00
C H ROBINSON WORLDWIDE INC COM NEW COM	-1		.,		
NEW	8,503 00	69 78	2,805 99	610,211 80	593,339 34
C R BARD	4,665 00	85 50	· _	395,880 76	398,857 50
CAMERON INTL CORP COM STK	25,500 00	49 19	-	1,350,889 49	1,254,345 00
CAMERON INTL CORP COM STK	39,600 00	49 19	-	556,182 39	1,947,924 00
CAREFUSION CORP COM	31,670 00	25 41	-	852,636 00	804,734 70
CARLISLE COMPANIES INC COM	24,200 00	44 30	-	1,048,024 64	1,072,060 00
CARNIVAL CORP COM PAIRED	30,400 00	32 64	-	1,030,429 65	992,256 00
CASEYS GEN STORES INC COM	9,500 00	51 51	-	282,838 67	489,345 00
CATO CORP NEW CL A CL A	26,200 00	24 20	6,026 00	456,183 42	634,040 00
CEC ENTMT INC COM	9,700 00	34 45	2,134 00	265,800 50	334,165 00
CELGENE CORP COM	13,640 00	67 60	-,	742,996 53	922,064 00
CHARLES RIV LABORATORIES INTL INC COM	22,600 00	27 33	-	713,497 30	617,658 00
CHEVRON CORP COM	10,000 00	106 40	-	1,011,246 26	1,064,000 00
CHOICE HOTELS INTL INC COM	9,600 00	38 05	1,776 00	217,097 33	365,280 00
CIENA CORP COM NEW COM NEW	23,580 00	12 10	-	294,578 92	285,318 00
CISCO SYSTEMS INC	55,130 00	18 08	-	1,044,571 23	996,750 40
CISCO SYSTEMS INC	26,480 00	18 08	-	477,704 36	478,758 40
CITIGROUP INC COM NEW COM NEW	10,980 00	26 31	-	318,052 72	288,883 80
CITIGROUP INC COM NEW COM NEW	20,770 00	26 31	-	559,327 99	546,458 70
CITRIX SYS INC COM	6,510 00	60 72	-	452,836 43	395,287 20
COCA COLA CO COM	5,838 00	69 97	-	368,353 76	408,484 86
COGENT COMMUNICATIONS GROUP INC COM NEW	20,590 00	16 89	-	327,468 00	347,765 10
COGNIZANT TECHNOLOGY SOLUTIONS CORP CLACL					
Α	12,354 00	64 31	-	623,707 89	794,485 74
COGNIZANT TECHNOLOGY SOLUTIONS CORP CL ACL	·				
Α -	4,230 00	64 31	-	274,153 92	272,031 30
COHERENT INC COM	5,800 00	52 27	-	159,169 32	303,166 00
COLGATE-PALMOLIVE CO COM	8,002 00	92 39	-	620,602 17	739,304 78
COLONIAL PPTYS TR SH BEN INT SH BEN INT	27,200 00	20 86	-	533,944 96	567,392 00
COMCAST CORP NEW-CL A	22,150 00	23 71	2,491 87	497,194 46	525,176 50
COMMONWEALTH REIT	21,137 00	16 64	-	544,053 14	351,719 68
CORP OFFICE PPTYS TR COM	20,100 00	21 26	8,291 25	541,882 70	427,326 00
DANAHER CORP COM	9,090 00	47 04	227 25	482,285 57	427,593 60
DANAHER CORP COM	7,750 00	47 04	193 75	336,472 58	364,560 00
DELPHI FINL GROUP INC CL A	22,800 00	44 30	-	530,017 67	1,010,040 00
DELTIC TIMBER CORP COM	7,100 00	60 39	-	346,605 99	428,769 00
DIAMONDROCK HOSPITALITY CO COM STK	34,202 00	9 64	2,736 16	210,272 00	329,707 28
DIEBOLD INC COM	14,700 00	30 07	-	467,787 32	442,029 00
		50.05		000 000 00	204 804 00

5.080.00

11,100 00

16,000 00

5,008 00

12,820 00

18.670.00

12,540 00

13,950 00

20,873 00

23,550 00

18,364 00

8,580 00

16,000 00

11,200 00

17,050 00

3,415 00

2,386 00

39,800 00

13,600 00

4,700 00

16,840 00

0 00

58 05

28 76

43 53

57 81

2,775 00

1,001 60

DOVER CORP COM

EATON CORP COM

ECOLAB INC COM ELI LILLY & CO COM

FMC CORP COM

EMC CORP COM

EQUIFAX INC COM

FEDEX CORP COM

FISERV INC COM

FLOWSERVE CORP COM

FOOT LOCKER INC COM

EXELIS INC

NEW

DOW CHEMICAL CO COM

EMERSON ELECTRIC CO COM

EMERSON ELECTRIC CO COM

EQUINIX INC COM NEW COM NEW

EXTRA SPACE STORAGE INC COM

FIRST MIDWEST BANCORP INC DEL COM

FEDERAL RLTY INVT TR SH BEN INT NEW SH BEN INT

EQTY RESDNTL EFF 5/15/02

ESCO TECHNOLOGIES INC

F5 NETWORKS INC COM STK

41 56 475.535.08 532,799,20 57.264 12 427,709 56 402,151 80 (25,557 76) 21 54 39,088 43 21 54 231,023 17 270,111 60 689,000 65 649,930 50 (39,070 15) 46 59 46 59 1,122,279 68 972,473 07 (149,806 61) 1,343,056 50 448,997 06 57 03 13,364 62 894,059 44 38 74 637,280 38 711,421 36 74,140 98 101 40 802,279 77 870,012 00 67,732 23 -28 78 524,282 61 460,480 00 (63,802 61) 9 05 1,156 96 152,581 99 101,360 00 (51,221 99) 341,677 84 413,121 50 71,443 66 24 23 56,287 25 106 12 306,112 55 362,399 80 90 75 1,646 34 169,771 20 216,529 50 46,758 30 83 51 773 50 0 00 -(77,220 30) 403,174 00 398 00 10 13 480,394 30 798,864 00 242,558 01 58 74 556,305 99 -99 32 1,504 00 342,699 99 466,804 00 124,104 01 16,190 25 401,465 60 385,275 35 23 84 The Ford Family Foundation

288,233 00

450,681 12 421,807 97

241,887 40

93-6026155 Schedule 5

Unrealized Gain/(Loss)

(49,925 68)

(40,907 05)

127,731 62

(16,872 46)

2,976 74

(96,544 49)

(47,901 30)

24,035 36

(38,173 65) 206,506 33

177,856 58

68,364 50

179,067 47

(95,839 30) 52,753 74

148,182 67

(9,260 92)

(47,820 83)

1,054 04

(29,168 92)

(12,869 29) (57,549 23)

40,131 10

20,297 10

170,777 85

(2,122 62)

143,996 68

118,702 61

33,447 04

27,982 04

(192,333 46)

(114,556 70)

(54,691 97)

28,087 42

480.022 33

82,163 01

119,435 28

(25,758 32)

(131,445 12)

274,672 03

47,625 08

6,661 00

294,894 00

319,236 00

696,480 00

289,512 48

1,391,741 61

Schedule 5 - Investment Detail December 31, 2011

Description	Shares/Par Value	Market Price	Accrued Income	Cost	Market Value	Unrealized Gain/(Loss)
Equities		Mariner Hog		0031	mainer Value	
Common Stock						
FORD MTR CO DEL COM PAR \$0 01 COM PAR \$0 01	9,260 00	10 76	-	94,963 27	99,637 60	4,674 33
FORMFACTOR INC COM STK	46,490 00	5 06	-	460,035 91	235,239 40	(224,796 51)
FRAC CUSIP COMWLTH REIT	50,000 00	-	-	0 00	-	-
FRACTIONAL FIRST HORIZON NATIONAL CORP COM STK	213,538 00	-	_	0 00	_	_
FREDS INC CL A	33,300 00	- 14 58	-	429,404 90	485,514 00	- 56,109 10
G & K SVCS INC CL A CL A	11,400 00	29 11	_	342,395 10	331,854 00	(10,541 10)
GATX CORP COM	14,000 00	43 66	4,060 00	424,715 02	611,240 00	186,524 98
GEN-PROBE INC NEW COM	5,910 00	59 12	-	353,944 78	349,399 20	(4,545 58)
GENERAL ELECTRIC CO	21,350 00	17 91	4,646 10	394,683 38	382,378 50	(12,304 88)
GENERAL GROWTH PPTYS INC NEW COM	55,313 00	15 02	5,531 30	772,656 72	830,801 26	58,144 54
GENERAL MILLS INC COM	10,840 00	40 41	-	408,818 15	438,044 40	29,226 25
GENERAL MILLS INC COM	10,830 00	40 41	-	419,691 74	437,640 30	17,948 56
GENESEE & WYO INC CL A CL A GEORESOURCES INC COM	10,800 00 10,500 00	60 58 29 31	-	280,297 47 252,393 03	654,264 00	373,966 53
GOLDMAN SACHS GROUP INC COM	9,300 00	90 43	-	882,161 26	307,755 00 840,999 00	55,361 97 (41,162 26)
GOODRICH CORPORATION	0 00	123 70	678 60	0 00	- 040,333,00	(41,102.20)
GOOGLE INC CL A CL A	1,375 00	645 90	-	787,969 19	888,112 50	100,143 31
GOOGLE INC CL A CL A	1,475 00	645 90	-	798 294 15	952,702 50	154,408 35
GREIF INC	4,900 00	45 55	2,058 00	271,054 18	223,195 00	(47,859 18)
HAEMONETICS CORP MASS COM	3,500 00	61 22	-	191,688 97	214,270 00	22,581 03
HALLIBURTON CO COM	11,110 00	34 51	-	407,958 36	383,406 10	(24,552 26)
HANCOCK HLDG CO COM	9,700 00	31 97	-	283,312 73	310,109 00	26,796 27
HARTFORD FINL SVCS GROUP INC COM	23,550 00	16 25	1,985 00	425,873 76	382,687 50	(43,186 26)
HCP INC COM REIT HEALTH CARE REIT INC COM	30,500 00	41 43	-	833,991 67	1,263,615 00	429,623 33
HERSHEY CO FORMERLY HERSHEY FOODS CORP TO	9,850 00	54 53	-	497,032 84	537,120 50	40,087 66
04/19/2005 COM	10,200 00	61 78	_	552,019 22	630,156 00	78,136 78
HOME DEPOT INC COM	7,370 00	42 04	-	289,021 22	309,834 80	20,813 58
HOST HOTELS & RESORTS INC REIT	54,877 00	14 77	2,743 85	708,752 25	810,533 29	101,781 04
HYATT HOTELS CORP COM CL A COM CL A	7,289 00	37 64	-	318,983 32	274,357 96	(44,625 36)
IMMUNOGEN INC COM	36,840 00	11 58	-	309,242 46	426,607 20	117,364 74
INCYTE CORP COM	26,460 00	15 01	-	380,681 94	397,164 60	16,482 66
INFORMATICA CORP COM	10,670 00	36 93	-	314,778 18	394,043 10	79,264 92
INGERSOLL-RAND PLC COM STK	16,800 00	30 47	-	655,140 69	511,896 00	(143,244 69)
INTERNATIONAL BUSINESS MACHS CORP COM	2,020 00	183 88	-	364,826 34	371,437 60	6,611 26
INTL BANCSHARES CORP COM ITT CORPORATION W/I	30,600 00	18 34	-	500,289 02	561,051 00	60,761 98
JACOBS ENGR GROUP INC COM	5,600 00 16,100 00	19 33 40 58	509 60 -	117,867 47 621,673 17	108,248 00 653,338 00	(9,619 47) 31,664 83
JDS UNIPHASE CORP COM PAR \$0 001 COM	10,100 00	40.00	-	021,075 17	000,000 00	51,004 05
PAR\$0 001	26,310 00	10 44	-	311,253 23	274,676 40	(36,576 83)
JOHNSON & JOHNSON COM USD1	20,590 00	65 58	-	1,242,254 55	1,350,292,20	108,037 65
JUNIPER NETWORKS INC COM	35,330 00	20 41	-	1,031,354 85	721,085 30	(310,269 55)
KIRBY CORP COM	8,900 00	65 84	-	233,966 37	585,976 00	352,009 63
KOPPERS HLDGS INC COM	8,300 00	34 36	1,826 00	261,363 72	285,188 00	23,824 28
	20,190 00	37 36	5,855 10	690,208 45	754,298 40	64,089 95
LABORATORY CORP AMER HLDGS COM NEW COM NEW	4 000 00	05.07		200 457 00	040 000 00	7 700 04
LENDER PROCESSING SVCS INC COM STK	4,000 00 29,080 00	85 97 15 07	-	336,157 99 484,633 34	343,880 00	7,722 01
LIBERTY INTERACTIVE CORP INTERACTIVE COMSER	29,000 00	15.07	-	404,033 34	438,235 60	(46,397 74)
A	11,490 00	16 22	-	196,768 90	186,310 35	(10,458 55)
LIBERTY MEDIA CORP NEW LIBERTY CAP COM SER A					,	(10,100.00)
LIBERTY CAP COM SER A	3,216 00	78 05	-	237,383 26	251,008 80	13,625 54
LOCKHEED MARTIN CORP COM	8,100 00	80 90	-	603,291 81	655,290 00	51,998 19
LOWES COS INC COM	22,760 00	25 38	-	476,140 03	577,648 80	101,508 77
LOWES COS INC COM	16,000 00	25 38	-	389,452 31	406,080 00	16,627 69
	17,720 00	40 35	-	639,833 67	715,002 00	75,168 33
	9,276 00	50 60	-	347,030 34	469,365 60	122,335 26
MACK CALI RLTY CORP COM REIT MACK CALI RLTY CORP COM REIT	16,750 00	26 69	-	568,728 67	447,057 50	(121,671 17)
MACK CALLER CORP COM RELL MACYS INC COM STK	10,200 00 12,890 00	26 69 32 18	1,289 00	211,885 04	272,238 00	60,352 96
MACYS INC COM STK	33,000 00	32 18	3,300 00	396,781 94 939,745 07	414,800 20 1,061,940 00	18,018 26 122 194 93
MARSH & MCLENNAN CO'S INC COM	16,450 00	31 62	-	392,293 32	520,149.00	122,194 93 127,855 68
MARTHA STEWART LIVING OMNIMEDIA INC CL ACOM		01.02	-	002,200 OZ	020,140.00	121,000.00
STK	29,370 00	4 40	-	137,962 64	129,228 00	(8,734 64)
MASTERCARD INC CL A	1,110 00	372 82	-	312,842 16	413,830 20	100,988 04
						e Ford Family Foundatio

The Ford Family Foundation 93-6026155 Schedule 5

Schedule 5 - Investment Detail December 31, 2011

Description	Shares/Par Value	Market Price	Accrued Income	Cost	Market Value	Unrealized Gain/(Loss)
Equities	Value	MarketFlice	meome	0	Market Value	Cum/(2000)
Common Stock						
MASTERCARD INC CL A	615 00	372 82	-	223,180 43	229,284 30	6,103 87
MATTEL INC COM	31,100 00	27 76	-	470,195 90	863,336 00	393,140 10
MATTHEWS INTL CORP CL A	12,400 00	31 43	-	471,474 17	389,732 00	(81,742 17)
MAXIM INTEGRATED PRODS INC COM	26,900 00	26 04	-	369,154 28	700,476 00	331,321 72
MAXIMUS INC COM	16,100 00	41 35	-	336,094 22	665,735 00	329,640 78
MB FINL INC NEW COM	17,200 00	17 10	-	379,541 82	294,120 00	(85,421 82)
MEAD JOHNSON NUTRITION COM USD0 01	9,010 00	68 73	-	609,944 63	619,257 30	9,312 67
MEDTRONIC INC COM	13,151 00	38 25	-	443,961 34	503,025 75	59,064 41
METLIFE INC COM	22,500 00	31 18	-	794,207 91	701,550 00	(92,657 91)
MICROCHIP TECHNOLOGY INC COM	6,570 00	36 63	-	221,695 46 172,155 88	240,659 10	18,963 64
	26,380 00	6 29 25 96	-	1,080,554 45	165,930 20	(6,225 68) 16,255 55
MICROSOFT CORP COM MICROSOFT CORP COM	42,250 00 33,852 00	25 96 25 96	-	852,188 99	1,096,810 00 878,797 92	26,608 93
MICROSOFT CORP COM	23,200 00	25 96	-	645,068 57	602,272.00	(42,796 57)
MONSANTO CO NEW COM	9,400 00	70 07	-	604,603 18	658,658 00	54,054 82
MOVE INC COM NEW COM NEW	3,400 00 11 00	6 32	-	162 36	69 52	(92 84)
MTS SYS CORP COM	10,100 00	40 75	2,525 00	363,908 45	411,575 00	47,666 55
MUELLER INDS INC COM	16,200 00	38 42	-	545,601 34	622,404 00	76,802 66
MYRIAD GENETICS INC COM	24,420 00	20 94	-	485,810 16	511,354 80	25,544 64
NATIONAL OILWELL VARCO COM STK	5,600 00	67 99	-	339,404 24	380,744 00	41,339 76
NETAPP INC COM STK	21,000 00	36 27	-	801,104 26	761,670 00	(39,434 26)
NEWMONT MINING CORP NEW COM	5,880 00	60 01	-	389,802 25	352,858 80	(36,943 45)
NIKE INC CL B	5,600 00	96 37	1,980 00	451,147 68	539,672 00	88,524 32
NIKE INC CL B	13,200 00	96 37	4,752 00	531,905 16	1,272,084 00	740,178 84
NJ RES CORP COM	4,100 00	49 20	2,052 00	134,482 97	201,720 00	67,237 03
NORTHWEST BANCSHARES INC MD COM	43,500 00	12 44	-	487,990 41	541,140 00	53,149 59
OCCIDENTAL PETROLEUM CORP	3,770 00	93 70	1,734 20	362,050 61	353,249 00	(8,801 61)
OMNICOM GROUP INC COM	23,537 00	44 58	5,734 25	1,051,605 24	1,049,279 46	(2,325 78)
ORACLE CORP COM	29,818 00	25 65	-	783,318 79	764,831 70	(18,487 09)
ORACLE CORP COM	18,300 00	25 65	-	470,737 20	469,395 00	(1,342 20)
ORACLE CORP COM	30,800 00	25 65	-	994,792 88	790,020 00	(204,772 88)
	18,290 00	19 38	-	346,544 29	354,460 20	7,915 91
PARTNERRE HLDG LTD COM STK	6,580 00	64 21	-	500,530 08	422,501 80	(78,028 28)
PAYCHEX INC COM PENN VA CORP COM	9,990 00 20,900 00	30 11 5 29	-	284,355 36 358,054 26	300,798 90 110,561 00	16,443 54 (247,493 26)
PEPSICO INC COM	16,443 00	66 35	- 8,468 14	1,054,318 56	1,090,993 05	36,674 49
PEPSICO INC COM	7,020 00	66 35	3,615 30	464,696 52	465,777 00	1,080 48
PIEDMONT OFFICE REALTY TRU-A	18,300 00	17 04	-	347,169 89	311,832.00	(35,337 89)
PLAINS EXPL & PRODTN CO COM	8,600 00	36 72	-	280,986 45	315,792.00	34,805 55
PLATINUM UNDERWRITERS HLDGS INC COM	0,000 00	0072		200,000 40	010,102.00	01,000 00
USD0 01	11,900 00	34 11	-	408,277 15	405,909 00	(2,368 15)
POLYCOM INC COM	20,580 00	16 30	-	346,081 12	335,454 00	(10,627 12)
PRAXAIR INC COM	8,700 00	106 90	-	711,314 80	930,030 00	218,715 20
PRECISION CASTPARTS CORP COM	2,090 00	164 79	62 70	310,382 72	344,411 10	34,028 38
PRIMERICA INC COM	19,000 00	23 24	-	416,865 46	441,560 00	24,694 54
PRINCIPAL FINL GROUP INC COM STK	9,500 00	24 60	-	230,275 25	233,700 00	3,424 75
PROCTER & GAMBLE COM NPV	16,309 00	66 71	-	1,024,317 07	1,087,973 39	63,656 32
PROGRESSIVE CORP OH COM	37,400 00	19 51	-	689,700 10	729,674 00	39,973 90
PROLOGIS INC COM	38,304 00	28 59	-	1,213,321 20	1,095,111 36	(118,209 84)
PUB STORAGE COM	4,543 00	134 46	-	437,934 23	610,851 78	172,917 55
QEP RES INC COM STK	22,560 00	29 30	-	784,997 15	661,008 00	(123,989 15)
QUALCOMM INC COM	12,510 00	54 70	-	500,867 93	684,297 00	183,429 07
QUALCOMM INC COM	8,730 00	54 70	-	411,428 75	477,531 00	66,102 25
RALCORP HLDGS INC NEW COM	6,200 00	85 50	-	356,603 27	530,100 00	173,496 73
RAYTHEON CO USD0 01	1,395 00	48 38	599 85	52,312 50	67,490 10	15,177 60
REGENCY CTRS CORP COM	13,600 00	37 62	-	490,057 15	511,632 00	21,574 85
	11,300 00	52 25	-	636,358 51	590,425 00	(45,933 51)
	21 00	24 58	-	563 62	516 18	(47 44)
	14,600 00	68 31	3,650 00	640,385 79	997,326 00	356,940 21
SCHLUMBERGER LTD COM COM	3,960 00	68 31	1,432 50	293,485 31	270,507 60	(22,977 71)
SCHLUMBERGER LTD COM COM	6,888 00	68 31	2,334 50	393,616 69	470,519 28	76,902 59
SCHWAB CHARLES CORP COM NEW	71,040 00	11 26	-	932,747 97	799,910 40	(132,837 57)
SEACOR HLDGS INC COM	4,350 00	88 96	-	299,730 12	386,976 00	87,245 88
SIMON PROPERTY GROUP INC COM	11,096 00	128 94	-	834,960 80	1,430,718 24	595,757 44
SIRIUS XM RADIO INC COM STK	238,460 00	1 82	-	428,812 29	433,997 20	5,184 91

The Ford Family Foundation 93-6026155 Schedule 5 4 of 10

Schedule 5 - Investment Detail December 31, 2011

	Shares/Par		Accrued	_		Unrealized
Description	Value	Market Price	Income	Cost	Market Value	Gain/(Loss)
Equities Common Stock		·······				
SIRONA DENTAL SYS INC COM STK	22,910 00	44 04	-	945,195 47	1,008,956 40	63,760 93
SKECHERS U S A INC CL A CL A ISIN				·		-
#US8305661055	15,500 00	12 12	-	299,706 03	187,860 00	(111,846 03)
SL GREEN RLTY CORP COM STK	11,100 00	66 64	2,775 00	725,679 78	739,704 00	14,024 22
SONIC CORP COM	34,300 00	6 73	-	512,802 97	230,839 00	(281,963 97)
SOURCEFIRE INC COM STAGE STORES INC COM NEW COM NEW	9,180 00	32 38	-	248,985 61	297,248 40	48,262 79
STAGE STORES INC COM NEW COM NEW	38,100 00 4,430 00	13 89 67 60	-	617,239 66 287,001 79	529,209 00 299,468 00	(88,030 66) 12,466 21
STARBUCKS CORP COM	6,700 00	46 01	-	286,204 28	308,267 00	22,062 72
STRYKER CORP	13,400 00	49 71	2,847 50	676,377 06	666,114 00	(10,263 06)
T ROWE PRICE GROUP INC	18,122 00	56 95	-	860,647 49	1,032,047 90	171,400 41
TARGET CORP COM STK	7,370 00	51 22	-	376,599 72	377,491 40	891 68
TARGET CORP COM STK	8,580 00	51 22	-	453,051 51	439,467 60	(13,583 91)
TEXAS INSTRUMENTS INC COM	16,730 00	29 11	-	475,729 91	487,010 30	11,280 39
TITANIUM METALS CORP COM NEW	28,540 00	14 98	-	473,177 86	427,529 20	(45,648 66)
TOWERS WATSON & CO CL A COM STK TRAVELERS COS INC COM STK	5,159 00 5,250 00	59 93 59 17	515 90	292,650 27 289,901 85	309,178 87 310,642 50	16,528 60 20,740 65
TREEHOUSE FOODS INC COM	10,140 00	65 38	-	570,761 17	662,953 20	92,192 03
TW TELECOM INC CL A STK	29,530 00	19 38	-	531,477 16	572,291 40	40,814 24
TYCO INTERNATIONAL LTD(SWITZERLAND) COM						
USD0 80	10,360 00	46 71	-	481,558 19	483,915 60	2,357 41
UGI CORP NEW COM	15,500 00	29 40	4,030 00	397,825 05	455,700 00	57,874 95
UNDER ARMOR INC CL A	8,740 00	71 79	-	607,226 27	627,444 60	20,218 33
UNION PAC CORP COM	10,400 00	105 94	6,240 00	555,501 32	1,101,776 00	546,274 68
UNISOURCE ENERGY CORP COM UNITED PARCEL SVC INC CL B	11,600 00	36 92 73 10	-	331,998 55	428,272 00	96,273 45
UNITED TECHNOLOGIES CORP COM	10,500 00 12 700 00	73 19 73 09	-	718,331 72 794,008 38	768,495 00 928,243 00	50,163 28 134,234 62
UNITED TECHNOLOGIES CORP COM	6,520 00	73 09	-	481,790 72	476,546 80	(5,243 92)
UNITED TECHNOLOGIES CORP COM	12,709 00	73 09	-	944,101 58	928,900 81	(15,200 77)
UNVL CORP VA COM	8,880 00	45 96	-	379,633 32	408,124 80	28,491 48
USG CORP COM NEW	21,900 00	10 16	-	701,920 08	222,504 00	(479,416 08)
UTD STATIONERS INC COM	21,900 00	32 56	2,847 00	582,112 29	713,064 00	130,951 71
VALERO ENERGY CORP COM STK NEW	17,540 00	21 05	-	420,625 73	369,217 00	(51,408 73)
VARIAN MEDICAL SYSTEMS INC	5,200 00	67 13	-	327,733 12	349,076 00	21,342 88
VELTI PLC ST HELIER COM VENTAS INC REIT	101,070 00 16,050 00	6 80 55 12	-	1,138,644 46	687,276 00	(451,368 46)
VERTEX PHARMACEUTICALS INC COM	11,730 00	55 13 33 21	-	814,660 05 513,989 96	884,836 50 389,553 30	70,176 45 (124,436 66)
VIACOM INC NEW CL B	8,840 00	45 41	2,210 00	329,937 97	401,424 40	71,486 43
VISA INC COM CL A STK	2,520 00	101 53	_,	197,235 60	255,855 60	58,620 00
WABCO HLDGS INC COM STK	18,433 00	43 40	-	711,100 13	799,992 20	88,892 07
WALGREEN CO COM	32,280 00	33 06	-	1,151,175 98	1,067,176 80	(83,999 18)
WALT DISNEY CO	16,700 00	37 50	10,020 00	315,056 64	626,250 00	311,193 36
WARNER CHILCOTT PLC COM	28,240 00	15 13	-	530,895 44	427,271 20	(103,624 24)
WASTE MGMT INC DEL COM STK	9,120 00	32 71	-	289,113 12	298,315 20	9,202 08
WATERS CORP COM WATSON PHARMACEUTICALS INC COM	7,202 00	74 05	-	553,773 19	533,308 10	(20,465 09)
WEATHERFORD INTL LTD	21,740 00 57,620 00	60 34 14 64	-	1,132,534 63 977,806 12	1,311,791 60 843,556 80	179,256 97 (134,249 32)
WEATHERFORD INTL LTD	15,020 00	14 64	-	297,668 74	219,892 80	(77,775 94)
WEBSENSE INC COM STK ISIN# US9476841062	19,800 00	18 73	-	316,896 72	370,854 00	53,957 28
WEBSTER FNCL CORP WATERBURY CONN COM	25,500 00	20 39	-	549,366 17	519,945 00	(29,421 17)
WELLS FARGO & CO NEW COM STK	17,030 00	27 56	-	417,669 27	469,346 80	51,677 53
WELLS FARGO & CO NEW COM STK	11,130 00	27 56	-	291,464 69	306,742 80	15,278 11
WELLS FARGO & CO NEW COM STK	26,800 00	27 56	-	645,111 66	738,608 00	93,496 34
	3,800 00	43 90	-	182,091 44	166,820 00	(15,271 44)
WESTAR ENERGY INC COM	12,000 00	28 78	3,840 00	298,875 72	345,360 00	46,484 28
WEYERHAEUSER CO COM WGL HLDGS INC COM	22,672 00	18 67	-	386,337 51	423,286 24	36,948 73
WHITE MOUNTAINS INSURANCE GROUP COM	5,400 00	44 22	-	179,246 83	238,788 00	59,541 17
STOCK	810 00	453 46	-	324,619 26	367,302 60	42,683 34
WHITING PETE CORP COM STK	5,600 00	46 69	-	133,726 22	261,464 00	127,737 78
WILLBROS GROUP INC COM	30,000 00	3 67	-	107,721 00	110,100 00	2,379 00
XEROX CORP COM	78,800 00	7 96	3,349 00	857,707 69	627,248 00	(230,459 69)
XILINX INC COM	6,980 00	32 06	-	226,406 07	223,778 80	(2,627 27)
XL GROUP PLC ORD USD0 01	29,690 00	19 77	-	608,618 78	586,971 30	(21,647 48)
XYLEM INC W/I	11,200 00	25 69	1,133 44	353,194 54	287,728 00	(65,466 54)

The Ford Family Foundation 93-6026155 Schedule 5 5 of 10

Schedule 5 - Investment Detail December 31, 2011

Description	Shares/Par Value	Market Price	Accrued Income	Cost	Market Value	Unrealized Gain/(Loss)
Equities	value	Market Flice	Income		Market Value	00(2000)
Common Stock			··			
ZEBRA TECHNOLOGIES CORP CL A	10,200 00	35 78	-	225,887 70	364,956 00	139,068 30
ZHONGPIN INC COM STK	26,940 00	8 52	-	244,026 80	229,528 80	(14,498.00
Equities						
Funds/Common Stock						
	0 400 005 00	7.00		69 0E9 E97 40	47 122 505 05	(21 125 001 5/
MFO CAP INTL'EMERGING MKTS GROWTH FD INC15 MFO TEMPLETON INSTL FDS FOREIGN EQUITY SER -	6,403,885 32	7 36	-	68,258,587 49	47,132,595 95	(21,125,991 54
PRIMARY SHS	1,907,559 19	17 04	_	36,501,107 91	32,504,808 59	(3,996,299 32
CF BAILLE GIFFORD INTL EQUITY CL 2 FD	3,811,243 55	8 63	493,405 91	39,493,405 91	32,871,975 61	(6,621,430 30
CF HAWKEYE CAP OFFSHORE CL A SER 1	4,508 02	1,555 50	455,400 51	5,000,000 00	7,012,246 74	2,012,246 7
MFO ADVISORS INNER CIRCLE FD II CHAMPLAIN	4,500 02	1,000 00		0,000,000 00	1,012,24014	2,012,240 /
MID CAP FD INSTL SHS	1,166,479 56	10 91	-	9,684,996 31	12,726,292 00	3,041,295 6
MFO E I I RLTY SECS TR INTL PPTY FD INSTL SHS	1,237,150 07	13 48	-	19,185,796 16	16,676,782 94	(2,509,013 2
MFO ROWE PRICE NEW ERA FD INC	731,339 13	42 05	-	29,570,595 18	30,752,810 41	1,182,215 2
MFO VANGUARD ENERGY FD ADMIRAL SHS #551	86,042 36	112 58	-	8,834,106 22	9,686,648 88	852,542 6
Fixed Income						
Funds/Government Agencies						
MFB NORTHERN INSTL FDS SHORT BD PORT CLA	331,374 43	18 97	-	6,133,202 90	6,286,172 93	152,970 03
MFO PIMCO FDS PAC INVT MGMT SER TOTAL						
RETURN FD INSTL CL	850,081 64	10 87	26,852 29	9,272,014 22	9,240,387 42	(31,626 80
UNITED STATES OF AMER TREAS NOTES 1 375						
NTS TIPS 1/15/2020	335,000 00	119 23	2,227 89	347,541 38	399,428 62	51,887 24
UNITED STATES TREAS NTS 1 25% TIPS 15/04/20						
USD1000 07-15-2020	683,000 00	117 45	4,089 91	716,718 38	802,171 72	85,453 34
US TREAS NTS INDEX LINKED 0 625 DUE 04-		400.04	102.04	070 504 04	200,402,04	00.044.0
	284,000 00	108 94	403 84	279,561 64	309,403 61	29,841 97
US TREAS NTS INDEX LINKED 1 625 DUE 01- 15-2018 REG	204 022 02	102.00	0.004.04	000 556 80	240 579 10	67 004 0
US TREAS NTS INDEX LINKED 1 875 DUE 07-	284,000 00	123 09	2,304 04	282,556 82	349,578 16	67,021 34
15-2019 REG	329,000 00	124 96	3,033 15	352,845 27	411,107 46	58,262 19
US TREAS NTS INDEX LINKED 2 125 01-	329,000 00	124 50	3,000 10	332,043 27	411,101 40	_ 00,202 T
15-2019 REG	319,000 00	125 36	3,315 42	365,624 83	399,912 99	34,288 16
US TREAS NTS INDEX LINKED NOTES 1 375 DUE 07-	0.0,000.00	12000	0,010			- ,200
15-2018 REG	271,000 00	118 90	1,814 25	285,406 93	322,207 04	36,800 11
US TREAS NTS TIPS DTD 07-15-2011 07-15-2021	452,000 00	107 48	1,310 96	478,837 03	485,826 18	6,989 1
USA TREASURY NTS 0 5% TIPS 15/04/15 USD1000 04-	·					
15-2015	499,000 00	109 33	555 51	530,444 09	545,581 64	15,137 55
JSA TREASURY NTS 1 125% TIPS 15/1/21 USD1000						
01-15-2021	682,000 00	115 45	3,668 41	726,562 53	787,354 73	60,792 20
JSA TREASURY NTS 1 25% TIPS 15/04/14 USD1000						
04-15-2014	274,000 00	112 13	780 88	294,658 08	307,226 42	12,568 34
JSA TREASURY NTS TIPS DTD 00340 04-15-2016	596,000 00	106 95	163 61	630,076 55	637,434 87	7,358 32
JTD STATES TREAS 2 625 DUE07-15-2017	212,000 00	130 06	2,818 50	228,943 08	275,734 21	46,791 13
Real Estate			- <u></u> ·			
EUROPA FUND III	1,222,369 79	0 91	-	1,703,465 08	1,443,847 89	(259,617 19
Venture Capital and Partnerships	1,222,000 70					(200,017 10
Partnerships						
SBCVC FUND IV	285,000 00	217,830 00	-	285,000 00	217,830 00	(67,170.00
EUROPE SELECT EQUITY PARTNERS II (A) LP	826,803 93	0 50	-	949,938 35	532,982 51	(416,955 84
DENHAM COMMODITY PARTNERS FUND VI LP	95,320 00	65,281 00	-	95,320 00	65,281 00	(30,039 00
ENERVEST ENERGY INSTITUTIONAL FUND XII-		•		•		•
3, LP	2,271,987 52	2,123,735 00	-	2,271,987 52	2,123,735 00	(148,252 52
KEYHAVEN CAPITAL PARTNERS I LP	2,109,383 68	1 40	-	2,832,910 34	3,838,369 24	1,005,458 90
ABBOTT CAPITAL PRIVATE EQUITY FUND IV LP	5,990,753 67	6,639,445 00	-	5,990,753 67	6,639,445 00	648,691 3
ARCLIGHT ENERGY PARTNERS FUND IV, LP	1,781,766 27	1,785,646 00	-	1,781,766 27	1,785,646 00	3,879 7
3PG INVESTMENT PARTNERSHIP VIII A, LP	2,385,925 00	1,694,520 00	-	2,385,925 00	1,694,520 00	(691,405 0
BRAZOS EQUITY FUND III, LP	2,209,287 00	2,041,276 00	-	2,209,287 00	2,041,276 00	(168,011 0
CAPITAL DYNAMICS CHAMPION VENTURE IV (Q)	2,975,000 00	6,019,541 00	-	2,975,000 00	6,019,541 00	3,044,541 0
CVI GLOBAL VALUE FUND B, LP	2,331,151 47	2,609,624 00	-	2,331,151 47	2,609,624 00	278,472 5
DAVIDSON KEMPNER INSTITUTIONAL PTNRS LP	15,000,000 00	16,724,172 00	-	15,000,000 00	16,724,172 00	1,724,172 0
ENCAP ENERGY CAPITAL FUND VIII, L P	368,206 76	338,985 00	-	368,206 76	338,985 00	(29,221 7)
ENDEAVOUR CAPITAL FUND V AIV	323,082 00	183,887 00	-	323,082 00	183,887 00	(139,195.0)
ENDEAVOUR CAPITAL FUND V, LP	2,482,948 97	2,154,061 00	-	2,482,948 97	2,154,061 00	(328,887 9
ENDEAVOUR CAPITAL FUND VI	237,123 00	222,232 00	-	237,123 00	222,232 00	(14,891 00
	143,641 00	1,269,661 00	-	143,641 00	1,269,661 00	1,126,020 00
ARALLON CAPITAL INSTITUTIONAL PTRS, LP	143.041.00					

The Ford Family Foundation 93-6026155 Schedule 5 6 of 10

- -

-

The Ford Family Foundation Schedule 5 - Investment Detail



December 31, 2011

	Shares/Par		Accrued			Unrealized
Description	Value	Market Price	Income	Cost	Market Value	Gain/(Loss)
Venture Capital and Partnerships						
Partnerships						
FORTRESS INVESTMENT FUND V (COINVESTMENT FUND B), LP	1.982.513 92	1,083,915 00	_	1,982,513 92	1,083,915 00	(898,598 92)
FORTRESS INVESTMENT FUND V B LP	1,999,975 73	1,662,273 00	-	1,999,975 73	1,662,273 00	(337,702 73)
H&F CAYMAN AIV I, LP (FORMERLY HELLMAN &	1,000,070 10	1,002,270 00		(,000,01010	.,	(,
FRIEDMAN CAPITAL PARTNERS VI (AIV))	37,071 00	1 00	-	37,071 00	1 00	(37,070 00)
H&F GALAXY AIV, LP	207,837 00	90,749 00	-	207,837 00	90,749 00	(117,088 00)
H I G BRIGHTPOINT CAPITAL PARTNERS						
(CAYMAN), LP	531,934 17	164,574 00	-	531,934 17	164,574 00	(367,360 17)
	5,976,129 55	3,874,912 00 1,469,601 00	-	5,976,129 55 1,626,500 90	3,874,912 00 1,469,601 00	(2,101,217 55) (156,899 90)
HARBOURVEST PTRS VI-CAYMAN BO PSHP FD,LP HELLMAN & FRIEDMAN CAPITAL PARTNERS VI	1,626,500 90	1,469,601.00	-	1,020,000 90	1,403,001 00	(150,055 50)
(CAYMAN), LP	282,248 00	223,259 00	-	282,248 00	223,259 00	(58,989 00)
HELLMAN & FRIEDMAN CAPITAL PTRS VI, LP	2,292,728 37	2,948,787 00	-	2,292,728 37	2,948,787 00	656,058 63
HFCP VI AIV, LP	274,241 00	170,707 00	-	274,241 00	170,707 00	(103,534 00)
HFCP VI DOMESTIC AIV, LP	108,981 00	145,085 00	-	108,981 00	145,085 00	36,104 00
KAYNE ANDERSON ENERGY FUND V (QP)	1,400,000 00	1,207,486 00	-	1,400,000 00	1,207,486 00	(192,514 00)
KSL CAPITAL PARTNERS III TE, LP	377,326 35	305,314 00	-	377,326 35	305,314 00	(72,012 35)
LONE STAR FUND VII (US) LP	585,072 23	593,894 00	-	585,072 23	593,894 00	8,821 77
LONE STAR REAL ESTATE FUND II (US) LP	482,067 61	433,107 00	-	482,067 61	433,107.00	(48,960 61)
	1,320,085 69	1,514,428 00	-	1,320,085 69	1,514,428 00	194,342 31 516,663 83
OAK HILL CAPITAL PARTNERS II (CAYMAN) LP	1,139,371 17	1,656,035 00	-	1,139,371 17 3,309,455 68	1,656,035 00 3,523,388 00	213,932 32
OAK HILL CAPITAL PARTNERS II, LP OAKTREE OPPORTUNITIES FUND VIII	3,309,455 68 2,500,000 00	3,523,388 00 2,592,051 00	-	2,500,000 00	2,592,051 00	92,051 00
	500,000 00	493,657 00	_	500,000 00	493,657 00	(6,343 00)
OAKTREE POWER OPPORTUNITIES FUND III	600,000 00	470,147 00	-	600,000 00	470,147 00	(129,853 00)
OCM OPPORTUNITIES FUND VII (CAYMAN) LTD	1,096,420 00	1,767,746 00	-	1,096,420 00	1,767,746 00	671,326 00
OCM OPPORTUNITIES FUND VILB (CAYMAN)LTD	708,750 00	1,940,889 00	-	708,750 00	1,940,889 00	1,232,139 00
OCM PRINCIPAL OPPORTUNITIES FUND II, LP	1 00	2,256,234 00	-	1 00	2,256,234 00	2,256,233 00
OCM PRINCIPAL OPPORTUNITIES FUND IV, LP	2,460,103 41	2,933,995 00	-	2,460,103 41	2,933,995 00	473,891 59
OCM/GFI POWER OPPORTUNITIES FUND II	1 00	735,024 00	-	1 00	735,024 00	735-023 00
RESOURCE CAPITAL FUND V	1,373,788 01	1,315,274 00	-	1,373,788 01	1,315,274 00	(58,514 01)
SANKATY CREDIT OPPORTUNITIES (OFFSHORE) IV,				0 400 000 00	0 000 700 00	(00.004.00)
	2,400,000 00	2,309,766,00	-	2,400,000 00	2,309,766 00	(90,234 00)
SBCVC FUND III, LP SHASTA VENTURES II, LP	1,725,302 67	1,972,820 00	-	1,725,302 67 2,100,000 00	1,972,820 00 2,284,342 00	247,517 33 184,342 00
SPUR VENTURES, LP	2,100,000 00 2,213,499 41	2,284,342 00 2,694,223 00	-	2,213,499 41	2,694,223 00	480,723 59
SV LIFE SCIENCES FUND IV, LP	2,321,785 00	1,886,361 00	-	2,321,785 00	1,886,361.00	(435,424 00)
THE TAP FUND LLC - CLASS C	9,300,000 00	11,103,755 00	_	9,300,000 00	11,103,755 00	1,803,755 00
TIGER GLOBAL LTD	4,000,000 00	5,032,687 00	-	4,000,000 00	5,032,687 00	1,032,687 00
Other Assets		· · · · · · · · · · · · · · · · · · ·				
Miscellaneous						
&&& CF CASH HELD ELSEWHERE SHEPHERD						
INVESTMENTS FD	6,149 44	1 00		6,149 44	6,155 82	6 38
Hedge Fund						
Hedge Equity CF INDUS ASIA PAC CL C LTD (FORD FAMILY FDN) FD	55 26	1,353 11		42,972 31	74,772 88	31,800 57
CF INDUS ASIA PAC CE CETD (FORD PAMILT FDN) FD CF INDUS ASIA PAC DISTR HLDG CO LTD 112 31 08	55 20	1,555 11	-	42,972 31	14,112.00	51,000 57
SER FD	30 47	1,192 18	-	30,467 89	36,325 72	5,857 83
CF INDUS ASIA PAC FD LTD	2,163 59	2,529 21	-	4,259,805 73	5,472,176 02	1,212,370 29
CF AKO LTD USD CL AL (FORD FAM FDN) ONLY	49,853 82	116 16	-	6,000,000 00	5,791,019 73	(208,980 27)
CF BAY RES PARTNERS OFFSHORE FD LTD CL D	379 93	8,080 93	-	1,602,742 04	3,070,187 73	1,467,445 69
CF BAY RES PARTNERS OFFSHORE LTDCL D-						
33-1 FD D-33-1 FD	223 59	8,024 11	-	2,000,000 00	1,794,110 75	(205,889 25)
CF FORCE CAP II LTD 36-1-15-HOT-0208-						000.054.00
	3,751 16	1,307 93	-	4,000,000 00	4,906,254 69	906,254 69
CF FORCE CAP II LTD 36-1-15-HOT0611 FD CF LUXOR CAPITAL PARTNERS OFFSHORE LTD CL	2,000 00	889 28	-	2,000,000 00	1,778,560 00	(221,440 00)
LCPA1 SER 1190-1 FD	8,000 00	921 82	-	8,000,000 00	7,374,557 60	(625,442 40)
CF SANSAR CAP HOLDINGS LTD CL A SER 17 FD	10 47	2,272 09	-	27,093 71	23,788 79	(3,304 92)
CF SANSAR CAP SPL OPPORTUNITY LTD CL A SER 16	10 41	2,272.00		21,00011	20,100 10	(0,004 02)
UNRESTRICTED FD	3,140 24	571 87	-	3,065,510 37	1,795,815 64	(1,269,694 73)
CF SCOUT CAP FD LTD CL A-SERIES 1 FD	16,450 68	303 04	-	2,000,000 00	4 985 225 58	2,985,225 58
CF VALINOR CAP PARTNERS OFFSHORE						
LTDCLASS 1B SER 01/10 FD	985 71	927 11	-	985,710 00	913,863 84	(71,846 16)
CF VALINOR CAPITAL PARTNERS OFFSHORE LTD						<i></i>
CLASS 1A SERIES 01/08 FUND	1,971 12	994 50	-	1,971,120 00	1,960,286 92	(10,833 08)

The Ford Family Foundation 93-6026155 Schedule 5 7 of 10

-

The Ford Family Foundation Schedule 5 - Investment Detail



December 31, 2011

CF YORK SELECT UNIT TR BY FD 196,523 95 28 09 - 5,500,000 00 5,552,172 70 (147,827 30) CF GGM LITLE ARBOR PARTNERS CL S/S 20 26 69723 - 20,285 84 14,125 14 (26,132 73) CF GGM LITLE ARBOR PARTNERS CL S/S 1159 - 11,568 15 - (11,568 15 CF GL HYLEW CAP PARTNERS CL S/S 1159 - 1,319 21 193 80 (11,125 81) CF GLEWIEW CAP PARTNERS CL S/S 1159 - 1,319 21 193 80 (11,125 81) CF GLEWIEW CAP PARTNERS CL S/S 1150 - 1,319 21 193 80 (11,125 81) CF GLEWIEW CAP PARTNERS CL S/S 1150 - 2,21,038 50 (11,125 81) CF GLEWIEW CAP PARTNERS CL S/S CF D 0 01 1,000 00 - 7 14 10 00 2.85 CF GREENLIGH CAP OFFSHORE ID 210 (11,125 81) CF GREENLIGH CAP OFFSHORE ID 2,323 91 120 21 - 6,576,835 0 7,646,403 41 87,209 91 CF KENSICO DF/SHORE ID CL AN S FD 2,207 58 0 - 2,076 80 0 1,886 46 (27,127 80) CF KENSICO DF/SHORE ID CL AN S FD 2,207 58 0 - 2,076 80 0 1,887 40 (27,299 91 CF RESSICO TF/SHORE ID CL AN S FD 2,200 00 833 52 - 2,000,000 0 1,467,044 20 (332,958 80) CF PASSPORT OFFSHORE ID CL AN W STANDARD NEW ISS EER A FD 2,000 0 833 52 - 2,000,000 0 4,1125,605 54 (332,958 80) CF PASSPORT OFFSHORE IT CL AN W STANDARD NEW ISS EER AFD 2,000 0 8,013 9 - 6,000,000 0 ,470,170 11 (1,528,829 91 CF VING GLOBAL EDUTTOS IN AN CF GLEWIEW CAP PARTNERS SER AMS SER AMS 47 65 1,190 72 - 69,210 28 56,77 31 (12,496 97) CF GG GSHENT ALDORAL EDUTTOS IN AN CF GLEWIEW CAP PARTNERS SER AMS SER AMS 47 65 1,190 72 - 69,210 28 56,77 31 (12,496 97) CF GLEWIEW CAP PARTNERS SER AMS SER AMS 47 65 1,190 72 - 69,210 28 56,77 31 (12,496 97) CF GG GSHENT DUGLA EDTY OFFSHORE LTD CL E SER 200 40 67 51 00 FSHORE LTD CL CL SER 170 77 865 7 - 2,500,000 00 5,517,078 80 (333,77,550 35 3,77,550 35 3,77,550 35 3,77,550 35 3,77,550 35 3,77,550 35 3,77,550 35 3,77,550 35 3,77,550 35 3,77,550 35 3,77,550 35 3,7		Shares/Par		Accrued			Unrealized
Hadge Equity C Subscription	· · · · · · · · · · · · · · · · · · ·	Value	Market Price	Income	Cost	Market Value	Gain/(Loss)
CF VALMOR CAPITAL PARTNERS OFFSHORE LTDCL. 17 15 2.032.60 - 16,300.00 50.205.07 33.835.07 CF VALMOR CAPITAL PARTNERS OFFSHORE LTDCL. 7 16 2.032.60 - 8.060 C1.367.00 2.343.96 15.253.90 CF VALMOR CAPITAL PARTNERS OFFSHORE 7 6 2.322.65 - 8.09 C4.357.14 2.490.130 2.140.94 CF VALMOR CAPITAL PARTNERS OFFSHORE 136.4 1.012.68 - 3.23.57.3 1.801.64 1.002.44 CF VALMOR CAPITAL PARTNERS OFFSHORE 136.4 1.012.68 - 3.23.54.6 6.411.0 77.65.70.40 1.766.70.40 1.766.70.40 1.766.70.40 1.766.70.40 1.766.70.40 1.766.70.40 1.766.70.40 1.766.70.40 1.766.70.40 1.766.70.40 1.766.70.40 1.766.70.40 1.766.77.40 1.766.70.40 1.766.70.40 1.766.70.40 1.766.70.40 1.766.70.40 1.766.70.40 1.766.70.40 1.766.70.40 1.766.70.40 1.766.70.40 1.766.70.40 1.766.70.40 1.766.70.40 1.766.70.40 1.766.70.40 1.766.70.40 1.766.70.40 <t< td=""><td></td><td></td><td></td><td></td><td></td><td></td><td></td></t<>							
Cr VALINGE CAPITAL PARTNERS OFFSHORE 7.96 2.302.66 - 8.090 C1 85 EN UNE FUND DEULS ST SEE DUTO ELVDO 7.96 2.302.265 - 810.46 2.991.30 2,190.34 CT VALINGE CAPITAL PARTNERS OFFSHORE 1.02 2.302.65 - 405.23 1.407.67 1.002.44 CT VALINGE CAPITAL PARTNERS OFFSHORE 0.48 2.302.65 - 405.23 1.407.67 1.002.44 CT VALINGE CAPITAL PARTNERS OFFSHORE 0.48 2.302.65 - 405.23 1.3815.42 1.890.55 CT VALINGE CAPITAL PARTNERS OFFSHORE 0.33 1.102.66 - 6.323.54 6.4114.0 F7.86.57.44 CT VALINGE CAPITAL PARTNERS OFFSHORE 1.816.2 1.810.22 - 2.000.000.00 7.776.57.54 1.452.27 1.458.27.02 1.162.23 - 2.000.000.00 7.776.57.54 1.452.25 0.000.000 - 1.142.27 1.142.87.01 1.42.05.66 1.112.81.10 1.142.87.10 1.142.87.01 1.142.87.01 1.112.81.10 1.112.81.10 1.112.81.10 1.112.81.10 1.112.81.10 1.112.81.1	• • •						
SP SUB CL 18 SER 01/0 FUND 7,96 2,322.66 - 8,000 D0 2,3,43.96 1,523.96 CT VALING CAPTAL PARTINES OFFSHORE 1 1 2,332.265 - 810.46 2,991.30 2,169.04 CT VALING CAPTAL PARTINES OFFSHORE 0.48 2,332.265 - 405.23 1.407.67 1,002.44 CT VALING CAPTAL PARTINES OFFSHORE 16.4 1,112.65 - 6,323.54 6,411.40 87.657.04 CF VALING CAPTAL PARTINES OFFSHORE 16.3 1,112.65 - 6,323.54 6,411.40 87.657.04 CF VORK SEECT UNIT TR WITP 19,423.95 2.802.66 9.55.00,000.00 5,332.172 11.566.17 11.567.07 11.566.17 11.567.07 11.566.17 11.567.07 11.566.17 11.567.07 11.566.17 11.567.07		17 15	2,932 66	-	16,360 00	50,295 07	33,935 07
CP VALING CAPITAL PARTNERS OF SHORE 102 2.832.65 810.46 2.991.30 2.189.44 CP VALING CAPITAL PARTNERS OF SHORE 102 2.832.65 - 405.23 1.407.67 1.002.44 CP VALING CAPITAL PARTNERS OF SHORE 136.4 1.012.66 - 13.628.37 13.815.42 189.05 CP VALING CAPITAL PARTNERS OF SHORE 136.4 1.012.66 - 6.323.44 6.411.40 6.76 CP VALING CAPITAL PARTNERS OF SHORE 136.28.37 1.862.83 1.725.57.40 (47.827.80) 6.500.000.00 7.755.57.40 (47.827.80) CP COM LITIC ANBOR PARTNERS CL SG 119.8 2.87.73 1.188.16 (1.138.17.77 (47.87.77.44 (47.87							
LTDCLASS PS UB CLASS IN SER JAN 2006 ADJ PD 102 2.822.65 810.46 2.891.30 2.180.34 LTDCLASS PS UB CLASS IN SER JAN 2010 ADJ PD 0.48 2.822.65 - 405.23 1.407.67 1.002.44 LTDCLASS PS UB CLASS IN SER JAN 2010 ADJ PD 0.48 2.822.65 - 405.23 1.80.542 189.05 LTDCLASS PS UB CLASS IN SER JAN 2010 ADJ PD 0.48 2.822.65 - 405.23 1.407.67 1.002.44 LTDCLASS PS UB CL 6.33 1.012.66 - 1.3.664.37 1.856.15 - 1.1566.15 <td></td> <td>7 96</td> <td>2,932 66</td> <td>-</td> <td>8,090 00</td> <td>23,343 96</td> <td>15,253 96</td>		7 96	2,932 66	-	8,090 00	23,343 96	15,253 96
CF VALINOR CAPITAL PARTNERS OFFSHORE TICLASS PS BEV LASS IS SET ALL AND 301 ADJP 0 CF VALINOR CAPITAL PARTNERS OFFSHORE TO VALINOR CAPITAL PARTNERS OFFSHORE TO VALINOR CAPITAL PARTNERS OFFSHORE TO VALINOR CAPITAL PARTNERS OFFSHORE CF VALINOR CAPITAL PARTNERS CL SIS CF CAU TITLE ARBOR PARTNERS CL SIS CF CAUCTOR PARTNERS SER ARBOR CF CAUCTOR PARTNERS SER ARBOR PARTNERS CF CAUCTOR PARTNERS SER ARBOR PA						0.004.00	o 400 o 4
LTDCLAS SP SUB CLASS IS SER JAN 2010 ADJ FO 0.48 2.822.65 - 4.65.23 1.407 67 1.002 44 LTDCLASS SP 13.64 13.64 13.64 1.868 37 13.645 42 1.868 37 LTDCLASS SP AUB CL 6.33 1.002 26 6.333 54 6.414 40 6.788 LTDCLASS SP AUB CL CMING CLOWER CUTTER INFORME 1.802 26 6.803 304 7.785,517 40 1.765,767 CF GOM LITTLE ARBOR PARTNERS CL S7 1.962 44 20.728 44 6.803 307 1.668 15 (1.1586 15) CF GEM LITTLE ARBOR PARTNERS CL S7 1.962 44 266 75 1.568 15 (1.128 11) (1.128 11) CF GEM LITTLE ARBOR PARTNERS CL S97 FD 1.962 44 1.802 77 1.466 77 1.192 11 1.99 80 (1.125 11) CF GLENNEW CAP PARTNERS CL S97 FD 0.01 1.000 00 7.744 1.002 78 (4.679 20) CF GLENNEW CAP PARTNERS CL S97 FD 0.01 44 41 132,571 56 4.000,000 00 5.754 31 54 5.774 31 55 CF GLENNEW CAP PARTNERS CL S87 FD 2.027 80 1.267 68 31 5.774 31 55 5.784 31 54 5		1 02	2,932 65	-	810 46	2,991 30	2,180 84
CF VALINGE CAPITAL PARTNERS OFFSHORE IDCLASS SP AS USG L IDCLASS SP AS USG L IDTTE ANDOR DARTNERS CL SG ID IDDCLASS SP AS USG L IDTTE ANDOR DARTNERS CL SG ID IDDCLASS SP AS USG L IDTTE ANDOR DARTNERS CL SG ID IDDCLASS SP AS USG L IDTTE ANDOR DARTNERS CL SG ID IDDCLASS SP AS USG L IDTTE ANDOR DARTNERS CL SG ID IDDCLASS SP AS USG L IDTTE ANDOR DARTNERS CL SG ID IDDCLASS SP AS USG L IDTTE ANDOR DARTNERS CL SG ID IDDCLASS SP AS USG L IDTTE ANDOR DARTNERS CL SG ID IDDCLASS SP AS USG L IDTTE ANDOR DARTNERS CL SG ID IDDCLASS SP AS USG L IDTTE ANDOR DARTNERS CL SG ID IDDCLASS SP AS USG L IDTTE ANDOR DARTNERS CL SG ID IDDCLASS SP AS USG L IDTTE ANDOR DARTNERS CL SG ID IDDCLASS SP AS USG L IDTTE ANDOR DARTNERS CL SG ID IDDCLASS SP AS USG L IDTTE ANDOR DARTNERS CL SG IDT IDDCL SER HIPD IDDCLASS SP AS USG L IDTTE ANDOR DARTNERS CL SG ID IDDCLASS SP AS USG L IDTTE ANDOR DARTNERS CL SG IDT IDDCL SER HIPD IDDCLASS SP AS USG L IDTTE ANDOR DARTNERS CL SG IDT IDDCL SER HIPD IDDCLASS SP AS USG L IDTTE ANDOR DARTNERS CL SG ID IDDCL SER HIPD IDDCLASS SP AS USG L IDTTE ANDOR DARTNERS CL SG ID IDDCL SER HIPD IDDCLASS SP AS USG L IDDCL SER HIPD IDDCLASS SP AS USG L IDTTE ANDOR DARTNERS CL SG ID IDDCL SER HIPD IDDCLASS SP AS USG L IDTTE ANDOR DARTNERS CL SG ID IDDCL SER HIPD IDDCLASS SP AS USG L IDTTE ANDOR DARTNERS CL SG ID IDDCL SER HIPD IDDCLASS SP AS USG L IDTTE ANDOR DARTNERS SER AS USG L IDTTE ANDOR DARTNERS CL SG ID IDDCLASS SP AS USG L IDTTE ANDOR DARTNERS SER AS USG L IDTTE ANDOR DARTNERS		0.48	2 932 65		405 23	1 407 67	1 002 44
LTDCLASS SP 13.64 10.266 - 13.863 73.865.42 19.965 CP VALING CAPTAL PARTNERS OFFSIORE 6.33 1.012.86 - 6.332.57.04 1.75.75.70 0.75.75.78 0.75.75.76 0.75.75.76 0.75.75.70 0.75.75.78 0.75.75.76 0.75.75.77 0.75.75.78 0.75.75.78 0.75.75.78 0.75.75.78 0.75.75.78 0.75.75.78 0.75.75.78 0.75.7		0 48	2,932.03	-	403 23	1,407 07	1,002 44
CF VALINGR CAPITAL PARTNERS OFFSHORE CF VIKING GLOBAL EQUITIES III CL HVIE FD 4.147 22 1.472 26 CF VIKING GLOBAL EQUITIES III CL HVIE FD 4.147 22 1.472 26 CF VIKING GLOBAL EQUITIES III CL HVIE FD 4.147 22 1.472 26 CF VIKING GLOBAL EQUITIES III CL HVIE FD 4.147 22 1.472 26 CF VIKING GLOBAL EQUITIES III CL HVIE FD 4.147 22 1.476 27 CF VIKING GLOBAL EQUITIES III CL HVIE FD 4.147 22 1.476 27 CF VIKING GLOBAL EQUITIES III CL HVIE FD 4.147 22 1.476 27 CF VIKING GLOBAL EQUITIES III CL HVIE FD 4.147 22 1.476 27 CF VIKING GLOBAL EQUITIES III CL HVIE FD 4.147 22 4.147 23 4.147 24 4.147 14 10 90 CF GLEMNIEV CORPARTINESC L SFA 4.147 24 1.1428 17 4.140 90 CF GLEMNIEV CORPARTINESC L SFA 4.147 44 10 90 CF GLEMNIEV CORPARTINESC L SFA 4.147 44 10 90 CF GLEMNIEV CORPARTINESC L SFA 4.147 44 10 90 CF GLEMNIEV CORPARTINESC L SFA 4.147 44 10 90 CF GLEMNIEV CORPARTINESC L SFA 4.147 44 10 90 CF GLEMNIEV CORPARTINESC L SFA 4.147 44 10 90 CF GLEMNIEV CORPARTINESC L SFA 4.147 44 10 90 CF GLEMNIEV CORPARTINESC L SFA 4.147 44 10 90 CF GLEMNIEV CORPARTINESC L SFA 4.147 44 4.000,000 0 4.125,056 44 4.000,000 0 4.000,100 4.000,100 4.000,000 0 4.000,00		13 64	1.012 86	-	13,626 37	13,815 42	189 05
CF WINKING GLOBAL EQUITIES IN CLIMIE FD 4, 147 22 1, 1272 26 - 6, 000,000 07, 7296,579 40 1, 729	CF VALINOR CAPITAL PARTNERS OFFSHORE						
CF YORK SELECT UNIT TR BF FD 190.523 95 20.09 5.500.000 5.352,172 70 (147.827 80) CF GCM LITLE ARBOR PARTNERS CL 5/5 20 26 697.23 - 20.258 54 11.258 15 (11.586 15 - 11.1586 17 - 11.1586 17 - 11.1586 17 - 11.1586 17 - 11.1586 17 - 11.1586 17 - 11.1586 17 - 11.1586 17 - 11.1586 17 - 11.1586 15 - 11.1586 17 - 11.1586 17 - 11.1586 17 - 11.1586 17 - 11.1586 17 - 11.1586 17 - 11.1586 17 - 11.1586 17 - 11.1586 18 - 11.1586 18 - 11.1586 18 - 11.1586 18 - 11.1586 18 - 11.1586 18 - 11.1586 18 - 11.1586 18 - 11.1586 18 - 11.1586 18 - 11.1586	LTDCLASS SP4 SUB CL	6 33	1,012 86	-	6,323 54	6,411 40	87 86
CF GCM LITTLE ARGOR PARTNERS CL 5/S 10.26 697.23 - 20.28 64 11.586 15 - (1.158 15) - (1.158 15) - (1.158 15) - (1.158 15) - (1.158 15) - (1.158 15) - (1.158 15) - (1.158 15) - (1.158 15) - (1.158 15) - (1.158 15) - (1.158 15) - (1.158 15) - (1.158 15) - (1.128 11) 1.158 15 - (1.128 11) (1.128 11) (1.125 11) 1.158 15 - (1.128 11) 1.158 15 - (1.128 11) (1.125 11) (1.125 11) (1.125 11) 1.158 15 - (1.125 11) <td>CF VIKING GLOBAL EQUITIES III CL H/1E FD</td> <td>4,147 32</td> <td></td> <td>-</td> <td></td> <td></td> <td></td>	CF VIKING GLOBAL EQUITIES III CL H/1E FD	4,147 32		-			
CF GCM LITLE ARBOR PARTNERS CL S/S CF GLENVEW CAP PARTNERS CL S/S CF GLENVEW CAP PARTNERS CL S/S CF GLENVEW CAP PARTNERS CL S/S CF GRESNIGUE CL SO CF GLENVEW CAP PARTNERS CL S/S CF GRESNIGUE CL SO CF KENSICO OFFSHORE LICL BY 031 PD CS 3/5 49 CF KENSICO OFFSHORE LICL AN CF KENSICO OFFSHORE LICL AN CF MASSORT OLO 00 CF ASSORT OFFSHORE LICL AN CF ASSORT OFFSHORE LICL		•		-			• • •
CP COMULTICLE ARADOR PARTINERS CL SYA 195 24 280 73 10,500 67 54,800 96 (11,129 11) CP CLENVEW CAP PARTINERS CL SYA 14 41 169 37 14,897 04 10,217 44 (4,673 20) CP CLENVEW CAP PARTINERS CL SYA 14 132 571 56 4,000,000 00 5,754,931 54 1,755,931 54 1,755,931 54 1,755,931 54 1,755,931 5	CF GCM LITTLE ARBOR PARTNERS CL S/3		697 23	-	•	•	• • • •
CF GLEWIEW CAP PARTNERS CL SIA 14 61 699 37 - 14,87 04 10,217 84 (4679 20) CF GLEWIEW CAP PARTNERS CL SIAC DL SIA 13 12 146 67 - 13 12 11 13 80 01 (11 25 61) CF GLEWIEW CAP PARTNERS CL SIAC DD 0 01 1,000 00 - 7 14 10 00 2 86 CF GREENLICH CAP OFFSHORE LID 43 41 132,571 56 - 4,000,000 00 5,754,391 54 5,177,533 CF KENSICO OFFSHORE LID, 1870 301 67 D 63,753 91 120,21 - 6,978,835 00 7,664,003 41 697,820 91 CF KENSICO OFFSHORE LID, 24,88 FD 2,075 83 1,987 88 - 4,000,000 00 4,125,506 54 (282,955 80) CF MASOR OF DFSHORE LID, 24,81 FD 2,000 00 6,373 32 960 38 - 5,000,000 00 3,470,170 01 (11,252,829 89) CF MASOR OF DFSHORE LID, 24,81 FD 3,613 32 960 38 - 2,000 000 0 6,463,1164 73 - 1319,473 - 131,473 - 131,473 - 131,473 - 131,473 - 131,473 - 131,474 - 131,473 - 131,473 -<			-	-			• • •
CF QLENNEW CAP PARTNERS CL SYA 1 32 146 67				-		-	
CF GLENVEW CAP PARTNERS CL SRC PD 0.01 1.00000 7.14 10.00 2.85 CF GREENLIGHT CAP OFFSHORE LTD 43.41 132,571.56 4.000.000 5,754.331.54 1,744.331 CF KENSIGO OFFSHORE LID 20101 FUND 253.49 103.42 2.103.85 7,664.083.154 1,754.331.54 CF KENSIGO OFFSHORE LID CL SS B FD 2.023 97.90 2.076.03 1,764.035.44 687.209.91 CF MASION CAP LTD CL F SER 2011-02 FD 2.075.83 1,867.88 4.000.000 4,125,566.54 126.506.54 CF PASSPORT CD CFSHORE LID CL A1 IV 2 2.000.00 833.52 2.000.000 3,470.170.01 (1,529.829.99) CF VISION OPTSHORE LTD CL CL SER 2 E11 CONT CPRID FAMILY FDNJ FD 3,613.32 3560.31 3,470.170.01 (1,529.829.99) CF VISION OPTUNITY CAP PARTNERS SER 2 E11 CONT CPRID FAMILY FDNJ FD 5,265.93 8,346.81 2.082.31.94 3,31.62.74 3,164.73 3,164.73 3,164.73 2,11.628.82 CF VISION OPTUNITY CAP PARTNERS SER 2 1.000.000 6,454.109.00 6,454.109.00 4,548.100 2,206.703				-	•		
Gr. GREENLIGHT CAP OFFSHORE LTD 43 41 132,571 56 4,000,000 00 5,754,831 54 1,754,931 54 DIRESTRICTOR CL SER H IFD 43 41 132,571 56 4,000,000 00 5,754,831 54 1,754,931 54 CF KENSICO OFFSHORE LIC 1197 0310 FD 65,753 31 103 42 2,018 60 7,626 63 1,860 43 (87 67) CF KENSICO OFFSHORE LIC 128 S FD 2,023 97 90 2,028 60 1,867,044 20 (33,295 60) CF MASON CAPT INC IS SER 26 FD 2,000 00 0 1,867,044 20 (33,295 60) (32,956 80) CF PASSPORT OFFSHORE LTD CL A1 W 3,613 32 960 38 5,000,000 00 3,470,170 01 (1,529,829 90) CF PASSPORT OFFSHORE LTD CL A1 W 3,613 32 960 38 2,000,000 00 6,801,473 3,1164 73 CF VIKING CLORAL FOUTTES IN ATTE 56 59 8,36 61 2,000,000 00 6,803,474 2,312,973 25 CF VIKING CLORAL FOUTTES IN ATTER 556 59 8,34 61 2,000,000 00 6,454,109 00 1,381,071 2,210,672 83) DIALECTIC ANTITHESIS OFFSHORE LTD 6,500,000 00 6,454,109 00 6,500,000				-			
UNRESTRICTED CL SER HI FD 43 41 132,571 56 - 4,000,000 00 5,754,931 54 1,754,931 54 7,753 7,750		001	1,000 00	_	, , , ,	10 00	2 00
CF KENISCO OFFSHORE IL 19 V0211 FUND 253 49 103 42 - 21,038 50 7,664,033 41 687,209 81 CF KENISCO OFFSHORE IL 19 V0310 FD 63,753 91 120 21 - 6,976,885 07 ,766,403 41 687,209 81 CF KENISCO OFFSHORE IL 19 V0310 FD 20 23 97 90 - 2,078 00 1,980 43 (97 57) CF MASOR CAP UTD CL F SER 2011-02 FD 2,076 83 1,997 88 - 4,000,000 4,126,506 54 126,506 5	UNRESTRICTED CL SER H1 FD	43 41	132,571 56	-	4,000,000 00	5,754,931 54	1,754,931 54
CF KENICO OFFSHORE II CL 24S B FD 20 23 97 90 - 2075 80 1,987 88 - 4,000,000 4,126,506 54 126,506 5	CF KENSICO OFFSHORE II 2BY 0211 FUND		103 42	-			5,177 53
CF MASON CAP LTD CL F SER 2011-02 PD 2,075 83 1,987 88 - 4,000,000 00 4,125,506 54 126,506 54 STANDARD NEW ISS SER 26 FD 2,000 00 833 52 - 2,000,000 00 1,667,044 20 (32,955 80) STANDARD NEW ISSUE SER 11 FD - 3,613 32 960 38 - 5,000,000 00 3,470,170 01 (1,529,829 99) CP ERSING SQUARE INT LUTO CL C SER 2 E11 6,000 00 1,005 19 - 6,000,000 00 960,857 41 (381 42 50) CF WISION OPPORTUNITY CAP PARTNERS SERIES 3,541 78 375 83 - 3,541 78 000 1,331,107 17 (2,216,72 83) DIALECTIC ANTITHESIS OFFSHORE LTD 6,500,000 00 6,454,109 00 - 6,500,000 00 (45,891 00) Medge Fund Funds - 2,000 00 - 6,500,000 00 (45,891 00) CF GLENVIEW CAP PARTNERS SER A&6 94 34 1,205 03 - 214,552 23 113,682 74 (100,869 49) CF GLENVIEW CAP PARTNERS SER A&6 SER AA/5 47 68 1,190 72 - 69,210 28 56,773 31 (12,456 97) <td< td=""><td>CF KENSICO OFFSHORE II CL 1BY 0310 FD</td><td>63,753 91</td><td>120 21</td><td>-</td><td>6,976,883 50</td><td>7,664,093 41</td><td>687,209 91</td></td<>	CF KENSICO OFFSHORE II CL 1BY 0310 FD	63,753 91	120 21	-	6,976,883 50	7,664,093 41	687,209 91
CF PASSPORT OFFSHORE LTD CL A1 IV 2,000 00 833 52 2,000,00 00 1,667,044 20 (332,955 60) CF PASSPORT OFFSHORE LTD CL A1 IV 3,613 32 960 38 - 5,000,000 00 3,470,170 01 (1,528,829 99) CF PASSPORT OFFSHORE LTD CL A1 IV 3,613 32 960 38 - 5,000,000 00 6,031,164 73 31,167 71 (2,210,672 83) 0,146 74 31,107 17 (2,210,672 83) 0,146 74 31,107 17 (2,210,672 83) 0,145 891 76 0,146 981 76 0,142 45 92 0,114 54 53	CF KENSICO OFFSHORE II CL 24S B FD	20 23	97 90	-	2,078 00	1,980 43	(97 57)
STANDARD NEW ISS SER 26 FD 2,000 00 833 52 - 2,000,000 00 1,667,044 20 (332,955 80) STANDARD NEW ISSUE SER 11 FD 0 3,613 32 960 38 - 5,000,000 00 3,470,170 01 (1,529,829 99) OF PERSHING SQUARE INTLITD CL C SER 2 E11 6,000 00 1,005 19 - 6,000,000 00 6,031,184 73 31,184 73 IONLY FORD FAMILY FDN) FD 6,000 00 1,017 13 302 98 - 1,000,000 00 960,857 41 (39,142 53) CF VIKING GLOBAL EQUITIES IN A/TE SERIES 525 FD 3,541 78 375 83 - 3,541,780 00 1,331,107 17 (2,210,672 83) DIALECTIC ANTITHESIS OFFSHORE LTD 6,500,000 00 6,454,109 00 - 6,500,000 00 6,454,109 00 (45,891 00) Hedge Fund Hedge Fund of Funds C<	CF MASON CAP LTD CL F SER 2011-02 FD	2,075 83	1,987 88	-	4,000,000 00	4,126,506 54	126,506 54
CF PASSPORT OFFSHORE LTD CL A IV STANDARD NEW ISSUE SER 11 FD 3,613 32 960 38 - 5,000.000 0 3,470,170 01 (1,529,829 99) CF PERSHING SOUARE INTL LTD CL C SER 2 E11 (ONLY FORD FAMILY EINTL LTD CL C SER 2 E11 (ONLY FORD FAMILY EINTL LTD CL C SER 2 E11 (ONLY FORD FAMILY EINTL LTD CL C SER 2 E11 (ONLY FORD FAMILY EINTL LTD CL C SER 2 E11 (ONLY FORD FAMILY EINTL LTD CL C SER 2 E11 (ONLY FORD FAMILY EINTL LTD CL C SER 2 E11 (ONLY FORD FAMILY EINTL LTD CL C SER 2 E11 (ONLY FORD FAMILY EINTL LTD CL C SER 2 E11 (ONLY FORD FAMILY EINTL LTD CL C SER 2 E11 (ONLY FORD FAMILY EINTL LTD CL C SER 2 E11 (ONLY FORD FAMILY EINTL LTD CL C SER 2 E11 (ONLY FORD FAMILY EINTL LTD CL C SER 2 E11 (ONLY FORD FAMILY EINTL LTD CL C SER 2 E11 (ONLY FORD TAINITY CAP PARTINERS SERIES SFD ONLECTIC ANTITHESIS OFFSHORE LTD (5,500,000 0 6,454,109 00 (454,109 00 (454,109 00 (454,109 00 (454,109 00 (454,109 00 (454,109 00 (1,24,552 23 113,682 74 (100,869 49) CF GLENVIEW CAP PARTNERS SER AX/S CF GLENVIEW CAP PARTNERS SER	CF PASSPORT OFFSHORE LTD CL A1 IV						
STANDARD NEW ISSUE SER 11 FD 3,613 32 960 38 - 5,000,000 00 3,470,170 01 (1,529,829 99) IONLY FORD FAMILY FOND FD 6,000 00 1,005 19 - 6,000 000 0 6,031,164 73 - 31,164 73 ICP SCOUT CAPITAL LTD CL A SER 2(11) FUND 3,171 38 302 98 - 1,000,000 00 6,037,164 73 - 31,164 73 ICP SCOUT CAPITAL LTD CL A SER 2(11) FUND 3,171 38 302 98 - 1,000,000 00 6,037,164 73 - 31,164 73		2,000 00	833 52	-	2,000,000 00	1,667,044 20	(332,955 80)
CF PERSHING SQUARE INTL LTD CL C SER 2 E11 (ONLY FORD FAMILY FON FD 6,000 00 1,005 19 6,000 00 0 6,031,164 73 31,164 73 CF SCOUT CAPITAL LTD CL A - SER 2(11) FUND 3,171 38 302 98 - 1,000,000 00 960,857 41 (39,142 59) CF WISION OPORTUNITY CAP PARTNERS SERIES 3,541 78 375 83 - 3,541,780 00 1,331,107 17 (2,210,672 83) DALECTIC ANTITHESIS OFFSHORE LTD 6,500,000 00 6,454,109 00 - 6,500,000 00 6,454,109 00 - (45,891 00) Hedge Fund Hod IF funds - 2,200,000 6,454,109 00 - 6,500,000 00 1,966,244 63 (533,755 37) CF GLENVIEW CAP PARTNERS SER AA/5 SER AA/5 47 68 1,190 72 - 69,210 28 56,773 31 (12,436 97) CF GLENVIEW CAP PARTNERS SER AA/5 SER AA/5 47 68 1,190 72 - 69,210 28 56,773 31 (12,436 97) CF GLENVIEW CAP PARTNERS SER AA/5 SER 47 68 1,190 72 - 69,200 00 1,966,244 63 (533,755 37) CF GLENVIEW CAP PARTNERS SER AA/5 SER 47 68 1,900 77 86 67 97,076 97 84 039 55 (13,037 42)		0.040.00	000.00		5 000 000 00	2 470 470 04	(4 500 800 00)
CONLY FORD FAMILY FON FD 6,000 00 1,005 19 6,000,000 6,031,164 73 3,164 73 3,164 73 3,164 73 3,164 73 3,164 73 2,312,373 25 CF SCOUT CAPITAL LTD CL A. SER 2(11) FUND 3,171 38 302 98 1,000,000 00 960,857 41 (33,142 59) 2,312,373 25 CF MISING GLOBAL EQUITIES 111 A/IE 526 59 8,346 81 - 2,082,371 09 4,395,544 34 2,312,973 25 DIALECTIC ANTITHESIS OFFSHORE LTD 6,500,000 00 6,454,109 00 - 6,500,000 00 6,454,109 00 (45,891 00) Hedge Fund - 6,500,000 00 6,454,109 00 - 6,500,000 00 6,454,109 00 (45,891 00) Hedge Fund - 1,205 03 - 214,552 23 113,682 74 (100,869 49) CF GLENVIEW CAP PARTNERS SER AA/5 SER A/45 47 66 1,190 72 69,210 28 56,773 31 (12,436 97) CF GOSHEN GLOBAL EQTY OFFSHORE LTD CL E SER 2,000 00 481 90 - 2,000,000 1,966,244 63 (533,755 37) CF GOSHEN GLOBAL EQTY OFFSHORE LTD CL E SER 1,000 00 <t< td=""><td></td><td>3,613 32</td><td>960.38</td><td>-</td><td>5,000,000 00</td><td>3,470,170 01</td><td>(1,529,629.99)</td></t<>		3,613 32	960.38	-	5,000,000 00	3,470,170 01	(1,529,629.99)
CF SCOUT CAPITAL LTD CL A - SER 2(11) FUND 3,171 38 302 98 - 1,000,000 00 960,857 41 (39,142 59) CF VIKING GLOBAL EQUITIES 111 A/1E 526 59 8,346 81 - 2,082,371 09 4,395,344 34 2,312,973 25 CF VIKINO OPPORTUNITY CAP PARTNERS SERIES 3,541 78 375 83 - 3,541,780 00 1,331,107 17 (2,210,672 83) DALLECTIC ANTITHESIS OFFSHORE LTD 6,500,000 00 6,454,109 00 - 6,550,000 00 6,454,109 00 (45,891 00) Hedge Fund Hedge Fund - - 56,500,000 00 1,331,107 17 (2,210,672 83) DCF GLENVIEW CAP PARTNERS SER AX/5 47 66 1,190 72 69,210 28 56,773 31 (12,436 97) CF GOSHEN GLOBAL EQTY OFFSHORE LTD A CL SER 2,000 00 786 50 2,500,000 0 1,966,244 63 (533,755 37) CF GOSHEN GLOBAL EQTY OFFSHORE LTD C LE SER 2,000 00 763 09 1,000,000 0 763,087 21 (236,912 79) CF GOSHEN GLOBAL EQTY OFFSHORE LTD C LE SER 2,000 00 763 09 1,000,000 0 763,087 21 (33,043,020 40) <td< td=""><td></td><td>6 000 00</td><td>1 005 19</td><td>_</td><td>6 000 000 00</td><td>6 031 164 73</td><td>31 164 73</td></td<>		6 000 00	1 005 19	_	6 000 000 00	6 031 164 73	31 164 73
CF WIKING GLOBAL EQUITIES 111 A/1E 526 59 8,346 81 - 2,062,371 09 4,395,344 34 2,312,973 25 CF VISION OPPORTUNITY CAP PARTNERS SERIES 3541 78 375 83 - 3,541,780 00 1,331,107 17 (2,210,672 83) DIALECTIC ANTITHESIS OFFSHORE LTD 6,500,000 00 6,454,109 00 - 6,500,000 00 6,454,109 00 (45,691 00) Hedge Fund - - 6,500,000 00 6,454,109 00 - (45,691 00) CF GLENVIEW CAP PARTNERS SER A/86 94 34 1,205 03 - 214,552 23 113,662 74 (100,869 49) CF GLENVIEW CAP PARTNERS SER A/86 94 34 1,205 03 - 2,500,000 1,966,244 63 (533,755 37) CF GOSHEN GLOBAL EQTY OFFSHORE LTD CL E SER 2,000 00 786 50 - 2,500,000 963,791 37 (1,036,208 63) CF GOSHEN GLOBAL EQTY OFFSHORE LTD CL E SER 970 77 86 57 - 970,076 97 64,039 55 (130,374 22) CF GOSHEN GLOBAL EQTY OFFSHORE LTD CL A SER 970 77 86 57 - 970,076 97 64,039 55 (1300,017			•	-			
CF VISION OPPORTUNITY CAP PARTNERS SERIES 25 FD 3,541 78 375 83 - 3,541,780 00 1,331,107 17 (2,210,672 83) DALECTC ANTITHESIS OFFSHORE LTD 6,500,000 00 6,454,109 00 - 6,500,000 00 6,454,109 00 (46,691 00) Hedge Fund -				-	•		
DIALECTIC ANTITHESIS OFFSHORE LTD 6,500,000 00 6,454,109 00 6,5500,000 00 6,454,109 00 (45,891 00) Hedge Fund Hedge Fund Hedge Fund Integration of Funds Integrati			·				
Hedge Fund Hedge Fund Hedge Fund of Funds 214,552 23 113,682 74 (100,869 49) CF GLENVIEW CAP PARTNERS SER AV5 47 68 1,190 72 69,210 28 56,773 31 (12,436 97) CF GLENVIEW CAP PARTNERS SER AV5 47 68 1,190 72 69,210 28 56,773 31 (12,436 97) CF GOSHEN GLOBAL EQTY OFFSHORE LTD A CL SER 2,500 00 786 50 2,500,000 00 1,966,244 63 (533,755 37) CF GOSHEN GLOBAL EQTY OFFSHORE LTD CL E SER 2,000 00 481 90 2,000,000 00 963,791 37 (1,036,208 63) 209-06 FD 1,000 00 763 09 - 1,000,000 00 763,087 21 (236,912 79) CF STRATOS CENTRIX SIDE POCKET CL S SER 970 77 86 57 - 97,076 97 84,039 55 (13.037 42) CF STRATOS CL SER 1 3,568 07 25 02 0 00 89,267 40 89,267 40 Hedge Event Driven CF BENNETT OFF SHORE LTD CL A SER 1 2,062 06 1,637 95 3,000,000 00 3,377,550 35 377,550 35 CF KNIGHTHEAD OFFSHORE LTD CL A SER 5 VTG 5,000,000 00 5	25 FD	3,541 78	375 83	-	3,541,780 00	1,331,107 17	(2,210,672 83)
Hedge Fund of Funds 94 34 1,205 03 214,552 23 113,682 74 (100,869 49) CF GLENVIEW CAP PARTNERS SER AX/5 SER AX/5 CF GLENVIEW CAP PARTNERS SER AX/5 SER AX/5 SER AX/5 47 68 1,190 72 69,210 28 56,773 31 (12,436 97) CF GLENVIEW CAP PARTNERS SER AX/5 SER AX/5 CF GOSHEN GLOBAL EQTY OFFSHORE LTD A CL SER 2,500 00 786 50 2,500,000 00 1,966,244 63 (533,755 37) CF GOSHEN GLOBAL EQTY OFFSHORE LTD CL E SER 2000 0 481 90 2,000,000 00 963,791 37 (1,036,208 63) CF STRATOS CENTRIX SIDE POCKET CL S SER 970 77 86 57 97,076 97 84,039 55 (13,037 42) CF STRATOS CL S SER 1 3,568 07 25 02 0 00 89,267 40 89,267 40 Hedge Fund	DIALECTIC ANTITHESIS OFFSHORE LTD	6,500,000 00	6,454,109.00		6,500,000 00	6,454,109 00	(45,891 00)
CF GLENVIEW CAP PARTNERS SER AV66 94 34 1,205 03 - 214,552 23 113,682 74 (100,869 49) CF GLENVIEW CAP PARTNERS SER AV5 SER AV5 47 68 1,190 72 - 69,210 28 56,773 31 (12,436 97) CF GOSHEN GLOBAL EQTY OFFSHORE LTD A CL SER 2,500 00 786 50 - 2,500,000 1,966,244 63 (533,755 37) CF GOSHEN GLOBAL EQTY OFFSHORE LTD CL E SER 2,000 00 481 90 - 2,000,000 963,791 37 (1,036,208 63) CF GOSHEN GLOBAL EQTY OFFSHORE LTD CL E SER 2,000 00 763 09 - 1,000,000 0 763,097 21 (236,912 79) CF STRATOS CL S SER 1 3,568 07 25 02 - 000 89,267 40 89,267							· · ·
CF GLENVIEW CAP PARTNERS SER AA/5 SER AA/5 47.68 1,190.72 69,210.28 56,773.31 (12,436.97) CF GOSHEN GLOBAL EQTY OFFSHORE LTD A CL SER 2,500.00 786.50 - 2,500,000.00 1,966,244.63 (533,755.37) CF GOSHEN GLOBAL EQTY OFFSHORE LTD CL E SER 2,000.00 481.90 - 2,000,000.00 963,791.37 (1,036,208.63) CF GOSHEN GLOBAL EQTY OFFSHORE LTD CL E SER 2,000.00 481.90 - 2,000,000.00 763.087.21 (236,912.79) CF STRATOS CENTRIX SIDE POCKET CL S SER 970.77 86.57 - 97,076.97 84,039.55 (13,037.42) CF STRATOS CL S SER 1 3,568.07 25.02 - 0.00 89,267.40 89,267.40 Hedge Fund Hedge Fund - - 0.00 89,267.40 89,267.40 89,267.40 VOTING SUB CL 3 FUND 2,062.06 1,637.95 - 3,000,000.00 5,617,078.60 (382,921.20) CF KNIGHTHEAD OFFSHORE LTD CL A SER 5 VTG 6,000.00 936.18 - 6,000,000.00 5,617,078.60 (382,921.20)	•				044 550 00	440.000.74	(400,000,40)
CF GOSHEN GLOBAL EQTY OFFSHORE LTD A CL SER 2,500 00 786 50 - 2,500,000 00 1,966,244 63 (533,755 37) CF GOSHEN GLOBAL EQTY OFFSHORE LTD CL E SER 2,000 00 481 90 - 2,000,000 00 963,791 37 (1,036,208 63) CF GOSHEN GLOBAL EQTY OFFSHORE LTD CL E SER 2,000 00 763 09 - 1,000,000 00 763,087 21 (236,912 79) CF STRATOS CENTRIX SIDE POCKET CL S SER 970 77 86 57 97,076 97 84,039 55 (13,037 42) CF STRATOS CL S SER 1 3,568 07 25 02 - 0 00 89,267 40 89,267 40 Hedge Event Driven CF KNIGHTHEAD OFFSHORE RESTRUCTURING FD 14,224 92 407 21 - 5,000,000 00 5,792,597 61 792,597 61 CF KNIGHTHEAD OFFSHORE LTD CL A SER 5 VTG 2,062 06 1,637 95 - 3,000,000 00 3,377,550 35 377,550 35 CF KNIGHTHEAD OFFSHORE LTD CL A SER 5 VTG 6,000 00 936 18 - 6,000,000 00 5,617,078 80 (382,921 20) CF KNIGHTHEAD OFFSHORE LTD CL A SER 5 S,864 03 1,988 16 - 8,000,000 00 1,658,646 30	CF GLENVIEW CAP PARTNERS SER AV86	94 34	1,205 03	-	214,552 23	113,682 74	(100,869 49)
CF GOSHEN GLOBAL EQTY OFFSHORE LTD A CL SER 2,500 00 786 50 - 2,500,000 00 1,966,244 63 (533,755 37) CF GOSHEN GLOBAL EQTY OFFSHORE LTD CL E SER 2,000 00 481 90 - 2,000,000 00 963,791 37 (1,036,208 63) CF GOSHEN GLOBAL EQTY OFFSHORE LTD CL E SER 2,000 00 481 90 - 2,000,000 00 963,791 37 (1,036,208 63) CF GOSHEN GLOBAL EQTY OFFSHORE LTD CL E SER 1,000 00 763 09 - 1,000,000 00 763,087 21 (236,912 79) CF STRATOS CENTRIX SIDE POCKET CL S SER 970 77 86 57 - 97,076 97 84,039 55 (13,037 42) CF STRATOS CL S SER 1 3,568 07 25 02 - 0 00 89,267 40 89,267 40 Hedge Event Driven - 2,062 06 1,637 95 - 3,000,000 00 5,792,597 61 792,597 61 CF KNIGHTHEAD OFFSHORE LTD CL A SER 5 VTG - - - 3,000,000 00 3,377,550 35 377,550 35 377,550 35 377,550 35 377,550 35 377,550 35 377,550 35 377,550 35 377,550 35 377,550 35 377,550 35 377,550 35 377,550 35 3,000,000	CE GLENVIEW CAP PARTNERS SER 44/5 SER 44/5	47.68	1 100 72	_	69 210 28	56 773 31	(12 436 97)
2011-10 FD 2,500 00 786 50 - 2,500,000 00 1,966,244 63 (533,755 37) CF GOSHEN GLOBAL EQTY OFFSHORE LTD CL E SER 2,000 00 481 90 - 2,000,000 00 963,791 37 (1,036,208 63) CF GOSHEN GLOBAL EQTY OFFSHORE LTD CL E SER 1,000 00 763 09 - 1,000,000 00 763,087 21 (236,912 79) CF STRATOS CENTRIX SIDE POCKET CL S SER 970 77 86 57 - 97,076 97 84,039 55 (13,037 42) CF STRATOS CL S SER 1		47.00	1,15072	-	03,210 20	00,770 01	(12,400 07)
CF GOSHEN GLOBAL EQTY OFFSHORE LTD CL E SER 03 FD 2,000 00 481 90 - 2,000,000 00 963,791 37 (1,036,208 63) CF GOSHEN GLOBAL EQTY OFFSHORE LTD CL E SER 2009-06 FD 1,000 00 763 09 - 1,000,000 00 763,087 21 (236,912 79) CF STRATOS CENTRIX SIDE POCKET CL S SER 970 77 86 57 - 97,076 97 84,039 55 (13,037 42) CF STRATOS CLS SER 1 3,568 07 25 02 - 0.00 89,267 40 89,267 40 Hedge Fund Hedge Event Driven CF KNIGHTHEAD OFFSHORE RESTRUCTURING FD CF KNIGHTHEAD OFFSHORE LTD CL A SER 5 VTG SUB CL 3 FUND 2,062 06 1,637 95 - 3,000,000 00 3,377,550 35 377,550 35 CF KNIGHTHEAD OFFSHORE LTD CL A SER 5 VTG 5,000,000 00 5,617,078 80 (382,921 20) CF KNIGHTHEAD OFFSHORE LTD CL A SER 9 (309,314 10) CF MASON CAP CL F INITIAL SER SPL SALE RIGHTS 5,864 03 1,988 16 - 8,000,000 00 11,658,646 30 3,658,646 30 CF MASON CAP CL F INITIAL SER SPL SALE RIGHTS 5,864 03 1,988 16 - 8,000,000 00	2011-10 FD	2,500 00	786 50	-	2,500,000 00	1,966,244 63	(533,755 37)
CF GOSHEN GLOBAL EQTY OFFSHORE LTD CL E SER 1,000 00 763 09 - 1,000,000 00 763,087 21 (236,912 79) CF STRATOS CENTRIX SIDE POCKET CL S SER 970 77 86 57 - 97,076 97 84,039 55 (13,037 42) CF STRATOS CL S SER 1 3,568 07 25 02 - 0 00 89,267 40 89,267 40 89,267 40 Hedge Fund Hedge Fund Hedge Cont Driven CF BENNETT OFFSHORE ETD CL A SER 1 C/0 200 00 5,792,597 61 792,597 61 CF BENNETT OFFSHORE LTD CL A SER 1 VOTING SUB CL 3 FUND 2,062 06 1,637 95 - 3,000,000 00 3,377,550 35 CF KNIGHTHEAD OFFSHORE LTD CL A SER 5 VTG SUB CL 3 FD 6,000 00 936 18 - 6,000,000 00 5,617,078 80 (382,921 20) CF MASON CAP CL F INITIAL SER SPL SALE RIGHTS 5,864 03 1,988 16 - 8,000,000 00 11,658,646 30 3,658,646 30 CF MASON CAP CL F INITIAL SER SPL SALE RIGHTS 5,864 03 1,988 16 - 8,000,000 00 <t< td=""><td>CF GOSHEN GLOBAL EQTY OFFSHORE LTD CL E SER</td><td>_,</td><td></td><td></td><td></td><td></td><td></td></t<>	CF GOSHEN GLOBAL EQTY OFFSHORE LTD CL E SER	_,					
2009-06 FD 1,000 00 763 09 - 1,000,000 00 763,087 21 (236,912 79) CF STRATOS CENTRIX SIDE POCKET CL S SER 970 77 86 57 - 97,076 97 84,039 55 (13,037 42) CF STRATOS CL S SER 1 3,568 07 25 02 - 0 00 89,267 40 89,267 40 Hedge Fund - - 5,000,000 00 5,792,597 61 792,597 61 792,597 61 CF KNIGHTHEAD OFFSHORE LTD CL A SER 1 2,062 06 1,637 95 - 3,000,000 00 3,377,550 35 377,550 35 CF KNIGHTHEAD OFFSHORE LTD CL A SER 5 VTG 5,000,000 00 5,617,078 80 (382,921 20) CF KNIGHTHEAD OFFSHORE LTD CL A SER 5 VTG 5,000 00 936 18 - 6,000,000 00 5,617,078 80 (382,921 20) CF KNIGHTHEAD OFFSHORE LTD CL A SER 9 VOTING SUB CL 3 FD 3,000 00 896 90 - 3,000,000 00 2,690,685 90 (309,314 10) CF MASON CAP CL F INITIAL SER SPL SALE RIGHTS 5,864 03 1,988 16 - 8,000,000 00 11,658,646 30 3,658,646 30 CF OWL CREEK OVERSEAS LTD CL C SER 5 AB SEP 105 27 1,040 26 123,300 00	03 FD	2,000 00	481 90	-	2,000,000 00	963,791 37	(1,036,208 63)
CF STRATOS CENTRIX SIDE POCKET CL S SER 970 77 86 57 - 970 76 97 84,039 55 (13,037 42) CF STRATOS CL S SER 1 3,568 07 25 02 - 0 00 89,267 40 89,267 40 Hedge Fund - - 0 00 89,267 40 89,267 40 89,267 40 Hedge Event Driven - - - 0 00 5,792,597 61 792,597 61 792,597 61 CF KNIGHTHEAD OFFSHORE LTD CL A SER 1 2,062 06 1,637 95 - 3,000,000 00 3,377,550 35 377,550 35 CF KNIGHTHEAD OFFSHORE LTD CL A SER 5 VTG - - 6,000 00 936 18 - 6,000,000 00 5,617,078 80 (382,921 20) CF KNIGHTHEAD OFFSHORE LTD CL A SER 9 - 3,000 00 896 90 - 3,000,000 00 2,690,685 90 (309,314 10) CF MASON CAP CL F INITIAL SER SPL SALE RIGHTS 5,864 03 1,988 16 - 8,000,000 00 11,658,646 30 3,658,646 30 CF TACONIC OFFSHORE 1 5 LTD CL A-NR SER 1 FD 105 27 1,040 26 - 123,300 00 109,508 02 (13,791 98) CF TACONIC OFFSHORE 1 5 LTD CL SP2- A-NRSER <	CF GOSHEN GLOBAL EQTY OFFSHORE LTD CL E SER						
CF STRATOS CL S SER 1 3,568 07 25 02 - 0 00 89,267 40 89,267 40 Hedge Fund Hedge Event Driven - - - 0 00 89,267 40 89,267 40 Hedge Event Driven - - - 0 00 89,267 40 89,267 40 CF BENNETT OFFSHORE LTD CLA SER 1 - - 5,000,000 00 5,792,597 61 792,597 61 CF KNIGHTHEAD OFFSHORE LTD CLA SER 1 - - 5,000,000 00 3,377,550 35 377,550 35 CF KNIGHTHEAD OFFSHORE LTD CLA SER 5 VTG - - 0,000 00 5,617,078 80 (382,921 20) CF KNIGHTHEAD OFFSHORE LTD CLA SER 9 - - 3,000 00 896 90 - 3,000,000 00 2,690,685 90 (309,314 10) CF MASON CAP CL F INITIAL SER SPL SALE RIGHTS 5,864 03 1,988 16 - 8,000,000 00 11,658,646 30 3,658,646 30 CF AUSON CAP CL F INITIAL SER SPL SALE RIGHTS 5,864 03 1,988 16 - 8,000,000 00 11,658,646 30 3,658,646 30 CF TACONIC OFFSHORE 1 5 LTD CL A-NR SER 1 FD </td <td>2009-06 FD</td> <td>1,000 00</td> <td>763 09</td> <td>-</td> <td>1,000,000 00</td> <td>-</td> <td>(236,912 79)</td>	2009-06 FD	1,000 00	763 09	-	1,000,000 00	-	(236,912 79)
Hedge Fund Subscription Subscription <td></td> <td></td> <td></td> <td>-</td> <td></td> <td>•</td> <td></td>				-		•	
Hedge Event Driven CF BENNETT OFFSHORE RESTRUCTURING FD 14,224 92 407 21 - 5,000,000 00 5,792,597 61 792,597 61 792,597 61 CF KNIGHTHEAD OFFSHORE LTD CL A SER 1 2,062 06 1,637 95 - 3,000,000 00 3,377,550 35 377,550 35 CF KNIGHTHEAD OFFSHORE LTD CL A SER 5 VTG 0,000 00 936 18 - 6,000,000 00 5,617,078 80 (382,921 20) CF KNIGHTHEAD OFFSHORE LTD CL A SER 9 0,000 00 936 18 - 6,000,000 00 5,617,078 80 (382,921 20) CF KNIGHTHEAD OFFSHORE LTD CL A SER 9 0,000 00 936 18 - 6,000,000 00 2,690,685 90 (309,314 10) CF KNIGHTHEAD OFFSHORE LTD CL A SER 9 3,000 00 896 90 - 3,000,000 00 2,690,685 90 (309,314 10) CF MASON CAP CL F INITIAL SER SPL SALE RIGHTS 5,864 03 1,988 16 - 8,000,000 00 11,658,646 30 3,658,646 30 CF OWL CREEK OVERSEAS LTD CL C SER 5 AB SEP 105 27 1,040 26 - 123,300 00 109,508 02 (13,791 98) CF TACONIC OFFSHORE 1 5 LTD CL A-NR SER 1 FD 4,726 22 1,931 87 - 8,662,037 01 9,130,438 85		3,568 07	25 02		0 00	89,267 40	89,267 40
CF BENNETT OFFSHORE RESTRUCTURING FD 14,224 92 407 21 - 5,000,000 00 5,792,597 61 <							
CF KNIGHTHEAD OFFSHORE LTD CL A SER 1 VOTING SUB CL 3 FUND 2,062 06 1,637 95 - 3,000,000 00 3,377,550 35 377,550 35 CF KNIGHTHEAD OFFSHORE LTD CL A SER 5 VTG 6,000 00 936 18 - 6,000,000 00 5,617,078 80 (382,921 20) CF KNIGHTHEAD OFFSHORE LTD CL A SER 9 6,000 00 936 18 - 6,000,000 00 5,617,078 80 (382,921 20) CF KNIGHTHEAD OFFSHORE LTD CL A SER 9 3,000 00 896 90 - 3,000,000 00 2,690,685 90 (309,314 10) CF MASON CAP CL F INITIAL SER SPL SALE RIGHTS 5,864 03 1,988 16 - 8,000,000 00 11,658,646 30 3,658,646 30 CF OWL CREEK OVERSEAS LTD CL C SER 5 AB SEP 105 27 1,040 26 - 123,300 00 109,508 02 (13,791 98) CF TACONIC OFFSHORE 1 5 LTD CL A-NR SER 1 FD 4,726 22 1,931 87 - 8,662,037 01 9,130,438 85 468,401 84 CF TACONIC OFFSHORE 1 5 LTD CL SP2- A-NRSER 82 91 - - 0 00 - -	-	14 004 00	407.04		5 000 000 00	5 702 507 61	702 507 61
VOTING SUB CL 3 FUND 2,062 06 1,637 95 - 3,000,000 00 3,377,550 35 377,550 35 CF KNIGHTHEAD OFFSHORE LTD CL A SER 5 VTG 6,000 00 936 18 - 6,000,000 00 5,617,078 80 (382,921 20) CF KNIGHTHEAD OFFSHORE LTD CL A SER 9 3,000 00 896 90 - 3,000,000 00 2,690,685 90 (309,314 10) CF MASON CAP CL F INITIAL SER SPL SALE RIGHTS 5,864 03 1,988 16 - 8,000,000 00 11,658,646 30 3,658,646 30 CF OWL CREEK OVERSEAS LTD CL C SER 5 AB SEP 105 27 1,040 26 - 123,300 00 109,508 02 (13,791 98) CF TACONIC OFFSHORE 1 5 LTD CL A-NR SER 1 FD 4,726 22 1,931 87 - 8,662,037 01 9,130,438 85 468,401 84 CF TACONIC OFFSHORE 1 5 LTD CL SP2- A-NRSER 82 91 - - 0 00 - -		14,224 92	407 21	-	5,000,000 00	5,792,597 61	192,591 01
CF KNIGHTHEAD OFFSHORE LTD CL A SER 5 VTG 6,000 00 936 18 - 6,000,000 00 5,617,078 80 (382,921 20) CF KNIGHTHEAD OFFSHORE LTD CL A SER 9 3,000 00 896 90 - 3,000,000 00 2,690,685 90 (309,314 10) CF MASON CAP CL F INITIAL SER SPL SALE RIGHTS 5,864 03 1,988 16 - 8,000,000 00 11,658,646 30 3,658,646 30 CF OWL CREEK OVERSEAS LTD CL C SER 5 AB SEP 105 27 1,040 26 - 123,300 00 109,508 02 (13,791 98) CF TACONIC OFFSHORE 1 5 LTD CL A-NR SER 1 FD 4,726 22 1,931 87 - 8,662,037 01 9,130,438 85 468,401 84 CF TACONIC OFFSHORE 1 5 LTD CL SP2- A-NRSER 82 91 - - 0 00 - -		2 062 06	1 637 95	-	3 000 000 00	3 377 550 35	377 550 35
SUB CL 3 FD 6,000 00 936 18 - 6,000,000 00 5,617,078 80 (382,921 20) CF KNIGHTHEAD OFFSHORE LTD CL A SER 9 3,000 00 896 90 - 3,000,000 00 2,690,685 90 (309,314 10) CF MASON CAP CL F INITIAL SER SPL SALE RIGHTS 5,864 03 1,988 16 - 8,000,000 00 11,658,646 30 3,658,646 30 CF OWL CREEK OVERSEAS LTD CL C SER 5 AB SEP 105 27 1,040 26 - 123,300 00 109,508 02 (13,791 98) CF TACONIC OFFSHORE 1 5 LTD CL A-NR SER 1 FD 4,726 22 1,931 87 - 8,662,037 01 9,130,438 85 468,401 84 CF TACONIC OFFSHORE 1 5 LTD CL SP2- A-NRSER 82 91 - - 0 00 - -		2,002 00	1,001 00		0,000,000 00	0,011,000 00	,
VOTING SUB CL 3 FD 3,000 00 896 90 - 3,000,000 00 2,690,685 90 (309,314 10) CF MASON CAP CL F INITIAL SER SPL SALE RIGHTS CF OWL CREEK OVERSEAS LTD CL C SER 5 AB SEP 11 FD 5,864 03 1,988 16 - 8,000,000 00 11,658,646 30 3,658,646 30 CF TACONIC OFFSHORE 1 5 LTD CL A-NR SER 1 FD CF TACONIC OFFSHORE 1 5 LTD CL SP2- 4,726 22 1,931 87 - 8,662,037 01 9,130,438 85 468,401 84 CF TACONIC OFFSHORE 1 5 LTD CL SP2- A-NRSER 82 91 - - 0 00 - -	SUB CL 3 FD	6,000 00	936 18	-	6,000,000 00	5,617,078 80	(382,921 20)
CF MASON CAP CL F INITIAL SER SPL SALE RIGHTS CF OWL CREEK OVERSEAS LTD CL C SER 5 AB SEP 11 FD 5,864 03 1,988 16 - 8,000,000 00 11,658,646 30 3,658,646 30 11 FD 105 27 1,040 26 - 123,300 00 109,508 02 (13,791 98) CF TACONIC OFFSHORE 1 5 LTD CL A-NR SER 1 FD CF TACONIC OFFSHORE 1 5 LTD CL SP2- 4,726 22 1,931 87 - 8,662,037 01 9,130,438 85 468,401 84 CF TACONIC OFFSHORE 1 5 LTD CL SP2- A-NRSER 82 91 - - 0 00 - -	CF KNIGHTHEAD OFFSHORE LTD CL A SER 9						
CF OWL CREEK OVERSEAS LTD CL C SER 5 AB SEP 105 27 1,040 26 - 123,300 00 109,508 02 (13,791 98) 11 FD 105 27 1,040 26 - 123,300 00 109,508 02 (13,791 98) CF TACONIC OFFSHORE 1 5 LTD CL A-NR SER 1 FD 4,726 22 1,931 87 - 8,662,037 01 9,130,438 85 468,401 84 CF TACONIC OFFSHORE 1 5 LTD CL SP2- A-NRSER 82 91 - - 0 00 - -	VOTING SUB CL 3 FD	3,000 00	896 90	-	3,000,000 00	2,690,685 90	(309,314 10)
CF OWL CREEK OVERSEAS LTD CL C SER 5 AB SEP 105 27 1,040 26 - 123,300 00 109,508 02 (13,791 98) CF TACONIC OFFSHORE 1 5 LTD CL A-NR SER 1 FD 4,726 22 1,931 87 - 8,662,037 01 9,130,438 85 468,401 84 CF TACONIC OFFSHORE 1 5 LTD CL SP2- A-NRSER 62 91 - - 0 00 - -							
11 FD 105 27 1,040 26 - 123,300 00 109,508 02 (13,791 98) CF TACONIC OFFSHORE 1 5 LTD CL A-NR SER 1 FD 4,726 22 1,931 87 - 8,662,037 01 9,130,438 85 468,401 84 CF TACONIC OFFSHORE 1 5 LTD CL SP2- A-NRSER - - 0 00 - - 1 FD 82 91 - - 0 00 - -		5,864 03	1,988 16	-	8,000,000 00	11,658,646 30	3,658,646 30
CF TACONIC OFFSHORE 1 5 LTD CL A-NR SER 1 FD 4,726 22 1,931 87 - 8,662,037 01 9,130,438 85 468,401 84 CF TACONIC OFFSHORE 1 5 LTD CL SP2- A-NRSER - - 0 00 - - 1 FD 82 91 - - 0 00 - - -		405.07	1 0 40 00		400 000 00	100 500 00	/10 704 60
CF TACONIC OFFSHORE 1 5 LTD CL SP2- A-NRSER 1 FD 82 91 - - 0 00 - -		105 27	1,040 26	-	123,300.00	109,508 02	(13,791 98)
CF TACONIC OFFSHORE 1 5 LTD CL SP2- A-NRSER 1 FD 82 91 - - 0 00 - -		1 706 00	1 024 97		8 662 037 01	9 130 438 85	468 401 94
1 FD 82 91 0 00		4,12022	1,991.01	-	0,002,037.01	3, 130,430 03	-00,401 04
	1 FD	82 91	-	-	0 00	-	-
		02.01				T	ne Ford Family Foundation

-

The Ford Family Foundation 93-6026155 Schedule 5 8 of 10



Schedule 5 - Investment Detail December 31, 2011

Description	Shares/Par Value	Market Price	Accrued Income	Cost	Market Value	Unrealized Gain/(Loss)
CF TACONIC OPPORTUNITY OFFSHORE LTD CL SP4 -						
A- NR SERIES 1 FD CF TACONIC OPPORTUNITY OFFSHORE CL A-NR SER	57 05	-	-	0 00	-	-
606 FUND	3,248 72	1,302 34	-	3,260,415 98	4,230,947 75	970,531 77
CF CONTRARIAN 1 OFFSHORE FD	487 08	145 18	-	81,574 32	70,715 97	(10,858 35)
CF CONTRARIAN FD I OFFSHORE LTD C1A-CL ASER 1	27,261 80	224 85	-	4,661,029 59	6,129,772 11	1,468,742 52
CF CONTRARIAN I OFF LTD CL A SER 2 2011 FD	438 43	224 85	-	132,554 10	97,922 55	(34,631 55)
				•••		
CF CONTRARIAN I OFFSHORE LTD CL A SER 102011	66 40	223 71	-	16,720 83	14,854 39	(1,866 44)
CF CONTRARIAN I OFFSHORE LTD CL A SER 4 2011 FD	191 49	222 68	_	56,384 23	42,640 55	(13,743 68)
CF CONTRARIAN OFFSHORE C1A CL B2 SER 1 FD	309 00	90 32	-	51,736 93	27,909 83	(23,827 10)
CF OWL CREEK OVERSEAS FD LTD CL A SER 1 FEB						
	1,869 38	3,066 77	-	4,535,495 11	5,732,949 71	1,197,454 60
CF OWL CREEK OVERSEAS LTD CL A SER 2 8/07 (NON)FD	52 22	1,050 84	_	43,000 73	54,875 11	11,874 38
CF OWL CREEK OVERSEAS LTD CL A SER 66 JAN	01 22	1,000 01		10,000 10		
2010 NON RESTRICTED FD	1,876 70	855 00	-	1,876,700 00	1,604,586 38	(272,113 62)
CF OWL CREEK OVERSEAS LTD CL C SER 1 JUL2007	004.05	808 15		201 079 64	186,885 26	(14 102 28)
SIDEPOCKET FD CF OWL CREEK OVERSEAS LTD CL C SER 3A MAR	231 25	606 15	-	201,078 64	100,000 20	(14,193 38)
2009 FD	177 53	1,227 16	-	149,429 13	217,857 20	68,428 07
CF OWL CREEK OVERSEAS LTD CL C SER 3B MAR						
2009 FD CF OWL CREEK OVERSEAS LTD CL C SER 5 A SEP 11	1 70	1,226 98	-	1,416 34	2,085 86	669 52
FD	376 23	1,040 26	-	297,986 20	391,376 49	93,390 29
CF OWL CREEK OVERSEAS LTD CL C SER 5 B SEP 11	010 20	1,010 20		201,000 20		
FD	3 60	1,040 26	-	2,824 45	3,744 93	920 48
CF TACONIC OPPORTUNITY OFFSHORE LTD CL A- NR	40.04	4 455 70		18 242 00	10 106 62	050 70
- SER 23 FD Hedge Fund	16 61	1,155 73		18,243 90	19,196 62	952 72
Hedge Multi Strategy						
CF SHEPHERD CL S A24 FD	11 95	438 67	-	8,450 52	5,242 11	(3,208 41)
CF SHEPHERD CL S A26	4 04	1,194 33	-	3,856 48	4,825 09	968 61
CF SHEPHERD CL S SA12	24,195 99	0 08	-	76,969 00	1,909 06	(75,059 94)
CF SHEPHERD CL S SA14	12 73	925 17	-	12,737 00	11,777 41	(959 59)
CF SHEPHERD CL S SA15	10 83	1,635 25	-	11,161 11	17,709 73	6,548 62
CF SHEPHERD CL S SA16	5 96	726 30	-	6,161 41	4,328 73	(1,832 68)
CF SHEPHERD CL S SA18	1 34	5,691 61	-	2,834 44	7,626 75	4,792 31
CF SHEPHERD CL S SA19	16 35	331 21	-	13,624 17	5,415 25	(8,208 92)
CF SHEPHERD CL S SA21	10 82	1,115 06	-	16,695 65	12,064 97	(4,630 68)
CF SHEPHERD CL S SA23 FD	13 13	605 30	-	13,226 08	7,947 55	(5,278 53)
CF SHEPHERD CL SA 28 FD	19 82	279 64	-	18,903 77	5,542 53	(13,361 24)
CF SHEPHERD CL SA 29 FD	5 93	979 25	-	5,901 43	5,806 92	(94 51)
CF SHEPHERD CL SA30 FD	44 47	472 45	-	44,088 44	21,009 68	(23,078 76)
CF SHEPHERD CL SA31 FD	9 23	750 34	-	9,435 06	6,925 67	(2,509 39)
CF SHEPHERD CL SA32 FD	61 01	6 05	-	10,234 19	369 34	(9,864 85)
CF SHEPHERD CL SA33 FUND	26 29	426 90	-	25,867 29	11,223 19	(14,644 10)
CF SHEPHERD CL SA34 FD	14 35	509 73	-	13,567 87	7,314 67	(6,253 20)
CF SHEPHERD CL SA35 FD	147 30	1,504 93	-	104,739 63	221,676 11	116,936 48
CF SHEPHERD CL SA37 FD	14 20	318 61	-	8,355 81	4,524 25	(3,831 56)
CF SHEPHERD CL SA38 FD	7 91	1,224 40	-	7,925 82	9,684 97	1,759 15
CF SHEPHERD CL SA40 FD	53 22	633 13	-	52,098 10	33,695 14	(18,402 96)
CF SHEPHERD CL SA41 FD	96 47	359 21	-	96,215 98	34,653 42	(61,562 56)
CF SHEPHERD CL SPL INVESTMENTS HOLDBACK FD	80 22	1,026 88	-	82,381 95	82,508 03	126 08
CF SHEPHERD INVESTMENTS INTL LTD CL SA42FD CF SHEPHERD SELECT AST LTD CL	5 33	2,884 58	-	5,639 84	15,374 83	9,734 99
SHEPHERDSA01 FD	255 90	1,100 74	-	264,871 21	281,678 21	16,807 00
Cash and Cash Equivalents						
Funds/Short Term Investment						
MFB NORTHERN INSTL FDS GOVT SELECT						
PORTFOLIO	2,242 00	1 00	-	2,242 00	2,242 00	-
MFB NORTHERN INSTL FDS GOVT SELECT						
	0 11	1 00	-	0 11	0 11	-
MFB NORTHERN INSTL FDS GOVT SELECT PORTFOLIO	0 25	1 00	0 21	0 25	0 25	-
	0 23	100	V 2 1	020		e Ford Family Foundation

The Ford Family Foundation Schedule 5 - Investment Detail



December 31, 2011

Description	Shares/Par Value	Market Price	Accrued Income	Cost	Market Value	Unrealized Gain/(Loss)
MFB NORTHERN INSTL FDS GOVT SELECT						
PORTFOLIO	2 74	1 00	-	2 74	2 74	-
MFB NORTHERN INSTL FDS GOVT SELECT						
PORTFOLIO	1 05	1 00	-	1 05	1 05	-
MFB NORTHERN INSTL FDS GOVT SELECT		4.00	0.45	100 000 70	460.000.70	
	150,000 72	1 00	0 15	150,000 72	150,000 72	-
MFB NORTHERN INSTL FDS GOVT SELECT PORTFOLIO	000 880 02	1 00	12 02	929,880 03	929,880 03	_
MFB NORTHERN INSTL FDS GOVT SELECT	929,880 03	100	12 02	323,000 03	323,000 00	-
PORTFOLIO	2 97	1 00	-	2 97	2 97	-
MFB NORTHERN INSTL FDS GOVT SELECT	200					
PORTFOLIO	0 39	1 00	-	0 39	0 39	-
MFB NORTHERN INSTL FDS GOVT SELECT						
PORTFOLIO	0 43	1 00	-	0 43	0 43	-
MFB NORTHERN INSTL FDS GOVT SELECT						
PORTFOLIO	57,296 70	1 00	-	57,296 70	57,296 70	-
MFB NORTHERN INSTL FDS GOVT SELECT						
	1 44	1 00	0 21	1 44	1 44	-
MFB NORTHERN INSTL FDS GOVT SELECT PORTFOLIO	27,173 18	1 00	0 44	27,173 18	27,173 18	_
MFB NORTHERN INSTL FDS GOVT SELECT	21,113 10	100	044	21,110 10	21,110 10	_
PORTFOLIO	2,883,803 66	1 00	38 73	2,883,803 66	2,883,803 66	-
MFB NORTHERN INSTL FDS GOVT SELECT	2,000,000 00		00.10	2,000,000 00	2,000,000 00	
PORTFOLIO	285,275 60	1 00	2 24	285,275 60	285,275 60	-
MFB NORTHERN INSTL FDS GOVT SELECT						
PORTFOLIO	298,231 02	1 00	3 60	298,231 02	298,231 02	-
MFB NORTHERN INSTL FDS GOVT SELECT						
PORTFOLIO	5,341 00	1 00	-	5,341 00	5,341 00	-
MFB NORTHERN INSTL FDS GOVT SELECT						
	227,681 48	1 00	3 33	227,681 48	227,681 48	-
MFB NORTHERN INSTL FDS GOVT SELECT PORTFOLIO	705 060 78	1 00	6 66	795,960 78	795,960 78	
MFB NORTHERN INSTL FDS GOVT SELECT	795,960 78	100	6 60	195,900 10	193,900 10	-
PORTFOLIO	594,088 96	1 00	6 46	594,088 96	594,088 96	-
MFB NORTHERN INSTL FDS GOVT SELECT	004,000 00	100	0 40	001,000 00	00.,000.00	
PORTFOLIO	2,940,357 81	1 00	50 23	2,940,357 81	2,940,357 81	-
Cash and Cash Equivalents						
Cash						
United States dollar	65,074 87	1 00		65,074 87	65,074 87	
Cash and Cash Equivalents						
Invested cash						
United States dollar	140,883 92	1 00	1 67	140,883 92	140,883 92	-
United States dollar	586,667 96	1 00	2 32	586,667 96	586,667 96	
Cash and Cash Equivalents						
Pending trade purchases				(400,405,01)	(402,425,03)	
United States dollar	0 00	-	-	(493,405 91)	(493,405 91)	-
United States dollar	0 00	-	-	(63,410 26) (26 852 29)	(63,410 26) (26,852 29)	-
United States dollar United States dollar	0 00 0 00	-	-	(26,852 29) (115,586 45)	(115,586 45)	-
Cash and Cash Equivalents	0.00			(110,000 40)	(110,000 40)	
Pending trade sales		<u> </u>				
United States dollar	0 00	-	-	117,096 46	117,096 46	-
United States dollar	0 00	-	-	56,298 49	56,298 49	-
United States dollar	0 00	-	-	291,235 68	291,235 68	-
United States dollar	0 00	-	-	6,238,853 90	6,238,853 90	-
			753,877.59	657,219,074 95	666,103,402.52	8,884,327.57
				·		
December 31, 2011 N	larket Value				666,103,403	

December 31, 2011 Market Value	666,103,403
Less Cash in Money Market	(2,952,521)
Add Limited Partnership Adjustment to Fair Market Value at 12/31/11	1,705,365
Fair Market Value of Investments at December 31, 2011, 990PF Part II Line 10b	664,856,247

Capital Gain (Loss) Summary Schedule 6 - Summary of Capital Gains and Losses December 31, 2011

Source: The Northern Trust Company , Agent [EIN 36-7158276] Partnership K-1's,

.

Partnership K-1's,		Gross Sales Price	Cost or <u>Other Basis</u>	<u>Gain (Loss)</u>
Keyhaven Capital Partners I, L.P.	17-19904		<u> </u>	<u> </u>
Short Term Capital Gain - K-1		(22,595)	-	(22,595)
Long Term Capital Gain - K-1		40,102	-	40,102
HarbourVest Cayman Buyout	26-05206		155.053	415.000
Long Term Capital Gain		570,981	155,973	415,008
HarbourVest Cayman Partnership	26-05209			
Long Term Capital Gain	20 05205	1,008,899	332,391	676,508
		, ,		
NT Intermediate Short	26-06222			
Long Term Capital Gain		13,000,000	12,485,644	514,356
OCM Principal Opportunities Fund II I P	26-09695			
OCM Principal Opportunities Fund II, LP Short Term Capital Gain - K-1	20-09095	1,243	_	1,243
Long Term Capital Gain - K-1		13,545	-	13,545
		,		
KR Capital Advisors, Inc.	26-09717			
Short Term Capital Gain		487,458	698,919	(211,460)
Long Term Capital Gain		2,962,284	2,374,180	588,105
Abbott Capital Private Equity Fund IV LP	26-13453			
Short Term Capital Gain K-1	20 13 13 3	9,881	-	9,881
Long Term Capital Gain - K-1		610,243	-	610,243
		,		
Davidson Kempner	26-18973			
Short Term Capital Gain - K-1		201,475	-	201,475
Long Term Capital Gain - K-1		114,199	-	114,199
Farallon Capital	26-18973			
Short Term Capital Gain - K-1		345	-	345
Long Term Capital Gain - K-1		(3,844)	-	(3,844)
Spur Venture, L.P.	26-23851			
Short Term Capital Gain - K-1	20-25051	12,356	-	12,356
Long Term Capital Gain - K-1		140,100	-	140,100
		,		,
Oak Hill Capital Partners II, LP	26-28564			
Long Term Capital Gain - K-1		984,813	-	984,813
Oak Hill Capital Partners II, LP (Cayman)	26-28564			
Long Term Capital Gain - K-1		70,915	-	70,915
	0(21040			
Capital Dynamics Champion Ventures IV (Q), LP	26-31249			
(fka HRJ Capital VC IV (Q) LP) Short Term Capital Gain - K-1		12.062		12.0(2
Long Term Capital Gain - K-1		12,062 432,242	-	12,062 432,242
Cong roin Capital Gam - K-1		432,242	-	432,242
OCM/GFI Power Opportunities Fund II, LP	26-31250			
Long Term Capital Gain - K-1	20 51200	850,360	-	850,360
				200,000

The Ford Family Foundation <u>Statement 6</u> <u>Capital Gains (Losses) Summary</u> 1 of 4

Capital Gain (Loss) Summary Schedule 6 - Summary of Capital Gains and Losses December 31, 2011

Source: The Northern Trust Company , Agent [EIN 36-7158276] Partnership K-1's,

Partnership K-1's,		Gross Sales <u>Price</u>	Cost or <u>Other Basis</u>	<u>Gain (Loss)</u>
Vanguard Energy Fund Long Term Capital Gain	26-46492	357,561	-	357,561
The TAP Fund, LLC Short Term Capital Gain - K-1	26-46494	(207,411)	-	(207,411)
T Rowe Price- New Era Long Term Capital Gain	26-46495	1,180,613		1,180,613
Champlain Long Term Capital Gain	26-46602	212,128	-	212,128
Money Market Long Term Capital Gain	26-53738	111,350	-	111,350
Templeton Institutional Funds, Inc. Long Term Capital Gain	26-53739	649,116	-	649,116
Capital Guardian Long Term Capital Gain	26-53740	1,582,304	-	1,582,304
Security Capital Short Term Capital Gain Long Term Capital Gain	26-55565	2,221,740 5,778,631	2,886,460 3,945,761	(664,720) 1,832,870
Brazos Equity Fund III LP Short Term Capital Gain - K-1	26-62240	5,231		5,231
CVI Global Fund B Short Term Capital Gain - K-1 Long Term Capital Gain - K-1	26-62240	32,441 34,185	-	32,441 34,185
Endeavour Capital Fund V LP Long Term Capital Gain - K-1	26-62240	2,413	-	2,413
H & F Cayman AIV LP Long Term Capital Gain - K-1		(7,860)	-	(7,860)
HFCP VI AIV, LP Short Term Capital Gain - K-1 Long Term Capital Gain - K-1	26-62240	(30) (43)	-	(30) (43)
HFCP VI Domestic AIV I, LP Long Term Capital Gain - K-1	26-62240	52,101	-	52,101
Oaktree Opportunities Fund VIII, LP Short Term Capital Gain - K-1 Long Term Capital Gain - K-1	26-62240	11,801 12,911	-	11,801 12,911

The Ford Family Foundation <u>Statement 6</u> <u>Capital Gains (Losses) Summary</u> 2 of 4

Capital Gain (Loss) Summary Schedule 6 - Summary of Capital Gains and Losses December 31, 2011

Source: The Northern Trust Company , Agent [EIN 36-7158276] Partnership K-1's,

Partnership K-1's,				
		Gross Sales <u>Price</u>	Cost or <u>Other Basis</u>	<u>Gain (Loss)</u>
Oaktree Opportunities Fund VIIIB, LP	26-62240			
Short Term Capital Gain - K-1		132	-	132
Oaktree Power Opportunities Fund III LP	26-62240			
Short Term Capital Gain - K-1		335	-	335
OCM Principal Opportunities Fund IV	26-62240			
Short Term Capital Gain - K-1		(2,738)	-	(2,738)
Long Term Capital Gain - K-1		(32,539)	-	(32,539)
Shasta Ventures II, LP	26-62240			
Short Term Capital Gain - K-1		48,589	-	48,589
Long Term Capital Gain - K-1		11,926	-	11,926
SV Life Sciences Fund IV, LP	26-62240			
Short Term Capital Gain - K-1		2,803	-	2,803
Long Term Capital Gain - K-1		162,718	-	162,718
Platte River	26-6889			
Short Term Capital Gaın		104,596,985	102,955,000	1,641,985
Long Term Capital Gain		14,675,706	11,495,520	3,180,187
Wellington SMID	26-86446			
Short Term Capital Gain		450,288	412,922	37,366
Long Term Capital Gain		3,653,717	2,657,643	996,073
Vanguard International	26-88155			
Short Term Capital Gain		24,927,278	23,784,000	1,143,278
Long Term Capital Gain		14,753,966	14,400,000	353,966
РІМСО	26-88156			
Long Term Capital Gain		37,000,000	35,747,279	1,252,721
Westfield Capital	26-95709			
Short Term Capital Gain		18,625,218	19,505,361	(880,143)
Long Term Capital Gain		1,931,559	1,493,018	438,541
IRM TIPS	26-97365			
Short Term Capital Gain	20 97909	1,796,904	1,667,877	129,027
Long Term Capital Gain		4,656,500	4,063,061	593,439
Jensen Investment Management	26-95710			
Short Term Capital Gain		3,406,364	3,277,980	128,384
Long Term Capital Gain		507,403	437,863	69,540
ArcLight Energy Partners Fund IV LP	26-99971			
Long Term Capital Gain - K-1		1,295,178	-	1,295,178

.

Capital Gain (Loss) Summary Schedule 6 - Summary of Capital Gains and Losses December 31, 2011

Source: The Northern Trust Company, Agent [EIN 36-7158276] Partnership K-1's,

Fortress Investment Fund V (Fund B) 26-99971 388 - 388 Long Term Capital Gain - K-1 26-99971 388 - 43 Fortress Investment Fund V (CoinvestmentFund B) 26-99971 43 - 43 Short Term Capital Gain - K-1 26-99971 43 - 172,908 <td< th=""><th></th><th></th><th>Gross Sales <u>Price</u></th><th>Cost or <u>Other Basis</u></th><th><u>Gain (Loss)</u></th></td<>			Gross Sales <u>Price</u>	Cost or <u>Other Basis</u>	<u>Gain (Loss)</u>
Long Term Capital Gain - K-1 (34,834) - (34,834) Portress Investment Fund V (CoinvestmentFund B) 26-99971 43 - 43 Long Term Capital Gain - K-1 1,185 - 1,185 - 43 Long Term Capital Gain - K-1 26-99971 172,908 - 172,908 - 172,908 Short Term Capital Gain - K-1 26-18973 1,1900 - (1,190) - (1,190) Sansar Capital Holdings Ltd Redemption Short Term Capital Gain - K-1 26-18973 3,000,000 1,566,083 1,433,917 Bay Resources Offshore Fund Ltd Long Term Capital Gain 26-18973 3,000,000 1,566,083 1,433,917 Glenview Capital Partners (Cayman) Ltd Long Term Capital Gain 26-18973 3,000,000 1,566,083 1,433,917 Sung Term Capital Gain 26-18973 10,588,770 10,000,000 588,770 Kynikos Opportunity International Fund, Ltd Long Term Capital Gain 26-18973 3,952,298 4,000,000 (47,702) Sansar Capital Holdings Ltd Long Term Capital Gain 26-18973 3,952,298 4,000,000 (242,600) Sung Term Capital Gain 22-20368<	Fortress Investment Fund V (Fund B)	26-99971			
Fortress Investment Fund V (CoinvestmentFund B) 26-99971 43 - 43 Short Term Capital Gain - K-1 1,185 - 1,185 Resource Capital Fund V, LP 26-99971 172,908 - 172,908 Short Term Capital Gain - K-1 172,908 - 172,908 177,930 Short Term Capital Gain - K-1 26-18973 1190 - 1190 Short Term Capital Gain - K-1 26-18973 3,000,000 1,566,083 1,433,917 Bay Resources Offshore Fund Ltd 26-18973 3,000,000 1,566,083 1,433,917 Genview Capital Partners (Cayman) Ltd 26-18973 30,000,000 1,566,083 1,433,917 Genview Capital Partners (Cayman) Ltd 26-18973 30,000,000 1,566,083 1,433,917 Genview Capital Gain 26-18973 30,000,000 1,566,083 1,433,917 Genview Capital Gain 26-18973 10,588,770 10,000,000 588,770 Kynikos Opportunity International Fund, Ltd 26-18973 3,952,298 4,000,000 (242,600) Short Term Capital Gain 22-20368 730,306 972,906 (242,600) <td>Short Term Capital Gain - K-1</td> <td></td> <td>388</td> <td>-</td> <td>388</td>	Short Term Capital Gain - K-1		388	-	388
Short Term Capital Gain - K-1 43 - 43 Long Term Capital Gain - K-1 26-99971 172,908 - 172,908 Short Term Capital Gain - K-1 172,908 - 172,908 177,930 Short Term Capital Gain - K-1 26-18973 (1,190) - (1,190) Short Term Capital Gain - K-1 26-18973 (1,190) - (1,190) Long Term Capital Gain - K-1 26-18973 3,000,000 1,566,083 1,433,917 Bay Resources Offshore Fund Ltd 26-18973 3,000,000 1,566,083 1,433,917 Glenview Capital Gain 26-18973 3,000,000 1,566,083 1,433,917 Glenview Capital Gain 26-18973 3,000,000 1,566,083 1,433,917 Glenview Capital Gain 26-18973 10,588,770 10,000,000 588,770 Kynikos Opportunity International Fund, Ltd 26-18973 3,952,298 4,000,000 (47,702) Sansar Capital Holdings Ltd 26-18973 3,952,298 4,000,000 (242,600) Shepherd Investments International Fund, Ltd 22-20368 671,571 591,416 80,155	Long Term Capital Gain - K-1		(34,834)	-	(34,834)
Long Term Capital Gain - K-1 1,185 - 1,185 Resource Capital Fund V, LP 26-99971 172,908 - 172,908 Short Term Capital Gain - K-1 26-18973 177,930 - (1,190) Sansar Capital Holdings Ltd Redemption 26-18973 (1,190) - (1,190) Bay Resources Offshore Fund Ltd 26-18973 3,000,000 1,566,083 1,433,917 Glenview Capital Gain 26-18973 30,000,000 1,566,083 1,433,917 Glenview Capital Gain 26-18973 30,000,000 1,566,083 1,433,917 Glenview Capital Gain 26-18973 10,588,770 10,000,000 588,770 Nong Term Capital Gain 26-18973 10,588,770 10,000,000 588,770 Kynikos Opportunity International Fund, Ltd 26-18973 3,952,298 4,000,000 (47,702) Sansar Capital Gain 26-18973 3,952,298 4,000,000 (47,702) Sansar Capital Gain 26-18973 3,952,298 4,000,000 (242,600) Sansar Capital Gain 26-18973 3,952,298 4,000,000 (242,600) Shepherd In	Fortress Investment Fund V (CoinvestmentFund B)	26-99971			
Resource Capital Gain - K-1 Long Term Capital Gain - K-1 26-99971 172,908 177,930 - 172,908 177,930 Sansar Capital Gain - K-1 Long Term Capital Gain - K-1 26-18973 (1,190) (7,134) - (1,190) (7,134) Bay Resources Offshore Fund Ltd Long Term Capital Gain 26-18973 3,000,000 1,566,083 1,433,917 Glenview Capital Partners (Cayman) Ltd Long Term Capital Gain 26-18973 3,000,000 1,566,083 1,433,917 Glenview Capital Partners (Cayman) Ltd Long Term Capital Gain 26-18973 30,000,000 1,566,083 1,433,917 Short Term Capital Gain 26-18973 30,000,000 1,566,083 1,433,917 Glenview Capital Partners (Cayman) Ltd Long Term Capital Gain 26-18973 10,588,770 10,000,000 588,770 Kynikos Opportunity International Fund, Ltd Long Term Capital Gain 26-18973 3,952,298 4,000,000 (47,702) Sansar Capital Holdings Ltd Long Term Capital Gain 26-18973 730,306 972,906 (242,600) Shepherd Investments Internations Ltd Long Term Capital Gain 22-20368 671,571 591,416 80,155 Vision Opportunity Long Term Capital Gain 26-18973 117,979 221,820 (103	Short Term Capital Gain - K-1		43	-	43
Short Term Capital Gain - K-1 172,908 - 172,908 Long Term Capital Gain - K-1 26-18973 (1,190) - (1,190) Sansar Capital Gain - K-1 26-18973 (1,190) - (1,190) Long Term Capital Gain - K-1 26-18973 3,000,000 1,566,083 1,433,917 Bay Resources Offshore Fund Ltd 26-18973 3,000,000 1,566,083 1,433,917 Glenview Capital Partners (Cayman) Ltd 26-18973 530,806 - 530,806 Long Term Capital Gain 26-18973 10,588,770 10,000,000 588,770 Highfields Capital 26-18973 3,952,298 4,000,000 (47,702) Sansar Capital Gain 26-18973 3,952,298 4,000,000 (242,600) Kynikos Opportunity International Fund, Ltd 26-18973 3,952,298 4,000,000 (242,600) Sansar Capital Holdings Ltd 26-18973 730,306 972,906 (242,600) Shepherd Investments Internations Ltd 22-20368 671,571 591,416 80,155 Vision Opportunity Long Term Capital Gain 26-18973 117,979 221,820 (103,841)	Long Term Capital Gain - K-1		1,185	-	1,185
Long Term Capital Gain - K-1 177,930 - 177,930 Sansar Capital Holdings Ltd Redemption Short Term Capital Gain - K-1 26-18973 (1,190) (7,134) - (1,190) (7,134) Bay Resources Offshore Fund Ltd Long Term Capital Gain 26-18973 3,000,000 1,566,083 1,433,917 Glenview Capital Partners (Cayman) Ltd Long Term Capital Gain 26-18973 3,000,000 1,566,083 1,433,917 Glenview Capital Partners (Cayman) Ltd Long Term Capital Gain 26-18973 530,806 - 530,806 Highfields Capital Long Term Capital Gain 26-18973 10,588,770 10,000,000 588,770 Kynikos Opportunity International Fund, Ltd Long Term Capital Gain 26-18973 3,952,298 4,000,000 (47,702) Sansar Capital Holdings Ltd Long Term Capital Gain 26-18973 3,952,298 4,000,000 (242,600) Shepherd Investments Internations Ltd Long Term Capital Gain 26-18973 730,306 972,906 (242,600) Shepherd Investments Internations Ltd Long Term Capital Gain 26-18973 30,155 591,416 80,155 Vision Opportunity Long Term Capital Gain 26-18973 117,979 221,820 (103,841	Resource Capital Fund V, LP	26-99971			
Sansar Capital Holdings Ltd Redemption Long Term Capital Gain - K-1 26-18973 (1,190) (7,134) - (1,190) (7,134) Bay Resources Offshore Fund Ltd Long Term Capital Gain 26-18973 3,000,000 1,566,083 1,433,917 Glenview Capital Partners (Cayman) Ltd Long Term Capital Gain 26-18973 3,000,000 1,566,083 1,433,917 Highfields Capital Long Term Capital Gain 26-18973 530,806 - 530,806 Kynikos Opportunity International Fund, Ltd Long Term Capital Gain 26-18973 10,588,770 10,000,000 588,770 Sansar Capital Gain 26-18973 3,952,298 4,000,000 (47,702) Sansar Capital Gain 26-18973 3,952,298 4,000,000 (242,600) Sansar Capital Gain 26-18973 730,306 972,906 (242,600) Shepherd Investments Internations Ltd Long Term Capital Gain 22-20368 671,571 591,416 80,155 Vision Opportunity Long Term Capital Gain 26-18973 117,979 221,820 (103,841) Vision Opportunity Long Term Capital Gain 26-18973 302,469 302,469 302,469	Short Term Capital Gain - K-1		172,908	-	172,908
Short Term Capital Gain - K-1 (1,190) - (1,190) Long Term Capital Gain - K-1 (7,134) - (1,190) Bay Resources Offshore Fund Ltd 26-18973 3,000,000 1,566,083 1,433,917 Glenview Capital Partners (Cayman) Ltd 26-18973 530,806 - 530,806 Highfields Capital 26-18973 10,588,770 10,000,000 588,770 Kynikos Opportunity International Fund, Ltd 26-18973 3,952,298 4,000,000 (47,702) Sansar Capital Gain 26-18973 730,306 972,906 (242,600) Shepherd Investments Internations Ltd 22-20368 671,571 591,416 80,155 Vision Opportunity Long Term Capital Gain 26-18973 117,979 221,820 (103,841)	Long Term Capital Gain - K-1		177,930	-	177,930
Long Term Capital Gain - K-1 (7,134) - (7,134) Bay Resources Offshore Fund Ltd Long Term Capital Gain 26-18973 3,000,000 1,566,083 1,433,917 Glenview Capital Partners (Cayman) Ltd Long Term Capital Gain 26-18973 530,806 - 530,806 Highfields Capital Long Term Capital Gain 26-18973 10,588,770 10,000,000 588,770 Kynikos Opportunity International Fund, Ltd Long Term Capital Gain 26-18973 3,952,298 4,000,000 (47,702) Sansar Capital Holdings Ltd Long Term Capital Gain 26-18973 730,306 972,906 (242,600) Shepherd Investments Internations Ltd Long Term Capital Gain 22-20368 671,571 591,416 80,155 Vision Opportunity Long Term Capital Gain 26-18973 117,979 221,820 (103,841) Section 1256 Gain 302,469 (302,469)	Sansar Capital Holdings Ltd Redemption	26-18973			
Bay Resources Offshore Fund Ltd Long Term Capital Gain 26-18973 3,000,000 1,566,083 1,433,917 Glenview Capital Partners (Cayman) Ltd Long Term Capital Gain 26-18973 530,806 - 530,806 Highfields Capital Long Term Capital Gain 26-18973 10,588,770 10,000,000 588,770 Kynikos Opportunity International Fund, Ltd Long Term Capital Gain 26-18973 3,952,298 4,000,000 (47,702) Sansar Capital Gain 26-18973 730,306 972,906 (242,600) Shepherd Investments Internations Ltd Long Term Capital Gain 22-20368 671,571 591,416 80,155 Vision Opportunity Long Term Capital Gain 26-18973 117,979 221,820 (103,841) Section 1256 Gain 302,469 302,469 302,469 302,469	-			-	
Long Term Capital Gain 3,000,000 1,566,083 1,433,917 Glenview Capital Partners (Cayman) Ltd 26-18973 530,806 - 530,806 Highfields Capital 26-18973 10,588,770 10,000,000 588,770 Kynikos Opportunity International Fund, Ltd 26-18973 3,952,298 4,000,000 (47,702) Sansar Capital Holdings Ltd 26-18973 730,306 972,906 (242,600) Shepherd Investments Internations Ltd 22-20368 671,571 591,416 80,155 Vision Opportunity 26-18973 117,979 221,820 (103,841) Section 1256 Gain 302,469 (302,469)	Long Term Capital Gain - K-1		(7,134)	-	(7,134)
Glenview Capital Partners (Cayman) Ltd 26-18973 530,806 - 530,806 Highfields Capital 26-18973 10,588,770 10,000,000 588,770 Kynikos Opportunity International Fund, Ltd 26-18973 3,952,298 4,000,000 (47,702) Sansar Capital Holdings Ltd 26-18973 730,306 972,906 (242,600) Shepherd Investments Internations Ltd 22-20368 671,571 591,416 80,155 Vision Opportunity 26-18973 117,979 221,820 (103,841) Section 1256 Gain 302,469 302,469 302,469		26-18973			
Long Term Capital Gain 530,806 - 530,806 Highfields Capital Long Term Capital Gain 26-18973 10,588,770 10,000,000 588,770 Kynikos Opportunity International Fund, Ltd Long Term Capital Gain 26-18973 3,952,298 4,000,000 (47,702) Sansar Capital Holdings Ltd Long Term Capital Gain 26-18973 730,306 972,906 (242,600) Shepherd Investments Internations Ltd Long Term Capital Gain 22-20368 671,571 591,416 80,155 Vision Opportunity Long Term Capital Gain 26-18973 117,979 221,820 (103,841) Section 1256 Gain 302,469 302,469 302,469 302,469 302,469	Long Term Capital Gain		3,000,000	1,566,083	1,433,917
Highfields Capital Long Term Capital Gain 26-18973 10,588,770 10,000,000 588,770 Kynikos Opportunity International Fund, Ltd Long Term Capital Gain 26-18973 3,952,298 4,000,000 (47,702) Sansar Capital Holdings Ltd Long Term Capital Gain 26-18973 730,306 972,906 (242,600) Shepherd Investments Internations Ltd Long Term Capital Gain 22-20368 671,571 591,416 80,155 Vision Opportunity Long Term Capital Gain 26-18973 117,979 221,820 (103,841) Section 1256 Gain . 302,469 302,469 .	Glenview Capital Partners (Cayman) Ltd	26-18973			
Long Term Capital Gain 10,588,770 10,000,000 588,770 Kynikos Opportunity International Fund, Ltd 26-18973 3,952,298 4,000,000 (47,702) Sansar Capital Holdings Ltd 26-18973 730,306 972,906 (242,600) Shepherd Investments Internations Ltd 22-20368 671,571 591,416 80,155 Vision Opportunity Long Term Capital Gain 26-18973 117,979 221,820 (103,841) Section 1256 Gain 302,469 302,469 302,469 302,469 302,469	Long Term Capital Gain		530,806	-	530,806
Kynikos Opportunity International Fund, Ltd 26-18973 3,952,298 4,000,000 (47,702) Sansar Capital Holdings Ltd 26-18973 730,306 972,906 (242,600) Shepherd Investments Internations Ltd 22-20368 671,571 591,416 80,155 Vision Opportunity 26-18973 117,979 221,820 (103,841) Section 1256 Gain 302,469 (302,469)		26-18973			
Long Term Capital Gain 3,952,298 4,000,000 (47,702) Sansar Capital Holdings Ltd 26-18973 730,306 972,906 (242,600) Shepherd Investments Internations Ltd 22-20368 671,571 591,416 80,155 Vision Opportunity 26-18973 117,979 221,820 (103,841) Section 1256 Gain 302,469 (302,469) 102,469	Long Term Capital Gain		10,588,770	10,000,000	588,770
Sansar Capital Holdings Ltd Long Term Capital Gain 26-18973 730,306 972,906 (242,600) Shepherd Investments Internations Ltd Long Term Capital Gain 22-20368 671,571 591,416 80,155 Vision Opportunity Long Term Capital Gain 26-18973 117,979 221,820 (103,841) Section 1256 Gain 302,469 302,469 302,469 102,469		26-18973			
Long Term Capital Gain 730,306 972,906 (242,600) Shepherd Investments Internations Ltd 22-20368 671,571 591,416 80,155 Vision Opportunity Long Term Capital Gain 26-18973 117,979 221,820 (103,841) Section 1256 Gain 302,469 (302,469)	Long Term Capital Gain		3,952,298	4,000,000	(47,702)
Shepherd Investments Internations Ltd 22-20368 671,571 591,416 80,155 Vision Opportunity 26-18973 117,979 221,820 (103,841) Section 1256 Gain 302,469 (302,469)		26-18973			
Long Term Capital Gain 671,571 591,416 80,155 Vision Opportunity Long Term Capital Gain 26-18973 117,979 221,820 (103,841) Section 1256 Gain 302,469 (302,469)	Long Term Capital Gain		730,306	972,906	(242,600)
Vision Opportunity Long Term Capital Gain 26-18973 117,979 221,820 (103,841) Section 1256 Gain 302,469 (302,469)	-	22-20368			
Long Term Capital Gain 117,979 221,820 (103,841) Section 1256 Gain 302,469 (302,469)	Long Term Capital Gain		671,571	591,416	80,155
Section 1256 Gain 302,469 (302,469)		26-18973			
	Long Term Capital Gain		117,979	221,820	(103,841)
Total Capital Gains FYE 12/31/11 285,895,562 262,431,543 23,464,019	Section 1256 Gain			302,469	(302,469)
	Total Capital Gains FYE 12/31/11		285,895,562	262,431,543	23,464,019

Individual transaction detail is not provided due Note: to the large number of transactions and the voluminous number of pages that would be required. Details are available upon request.

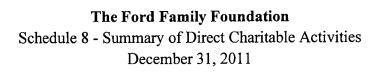
Schedule 7 - Information about Officers and Directors December 31, 2010

Part - VIII Information about Officers, Directors & Highly Paid Employees

Line 1 - List of officers, directors, trustees, foundation managers and their compensation

Knute Buehler 1600 NW Stewart Parkway Roseburg, OR 97471 Karla S. Chambers 1600 NW Stewart Parkway Roseburg, OR 97471 Allyn C. Ford 1600 NW Stewart Parkway Roseburg, OR 97471 Joseph P. Kearns 1600 NW Stewart Parkway Roseburg, OR 97471 Konald C. Parker 1600 NW Stewart Parkway Roseburg, OR 97471 Wes Sand 1600 NW Stewart Parkway Roseburg, OR 97471 Wes Sand 1600 NW Stewart Parkway Roseburg, OR 97471 John Sweet 1600 NW Stewart Parkway Roseburg, OR 97471	Director Part-time Director Part-time Director Part-time Director Part-time Director Part-time Director Part-time	9,000 36,000 36,000 51,000 54,000	0 0 0 0 0 0	0 0 0 0 0 0
 1600 NW Stewart Parkway Roseburg, OR 97471 Allyn C. Ford 1600 NW Stewart Parkway Roseburg, OR 97471 David Frohnmayer 1600 NW Stewart Parkway Roseburg, OR 97471 Joseph P. Kearns 1600 NW Stewart Parkway Roseburg, OR 97471 Ronald C. Parker 1600 NW Stewart Parkway Roseburg, OR 97471 Wes Sand 1600 NW Stewart Parkway Roseburg, OR 97471 John Sweet 1600 NW Stewart Parkway Roseburg, OR 97471 	Part-time Director Part-time Director Part-time Director Part-time Director	36,000 36,000 51,000	0 0 0	0 0 0
1600 NW Stewart Parkway Roseburg, OR 97471 David Frohnmayer 1600 NW Stewart Parkway Roseburg, OR 97471 Joseph P. Kearns 1600 NW Stewart Parkway Roseburg, OR 97471 Ronald C. Parker 1600 NW Stewart Parkway Roseburg, OR 97471 Wes Sand 1600 NW Stewart Parkway Roseburg, OR 97471 John Sweet 1600 NW Stewart Parkway Roseburg, OR 97471	Part-time Director Part-time Director Part-time Director	36,000 51,000	0 0	0 0
1600 NW Stewart Parkway Roseburg, OR 97471 Joseph P. Kearns 1600 NW Stewart Parkway Roseburg, OR 97471 Ronald C. Parker 1600 NW Stewart Parkway Roseburg, OR 97471 Wes Sand 1600 NW Stewart Parkway Roseburg, OR 97471 John Sweet 1600 NW Stewart Parkway Roseburg, OR 97471	Part-time Director Part-time Director	51,000	0	0
1600 NW Stewart Parkway Roseburg, OR 97471 Ronald C. Parker 1600 NW Stewart Parkway Roseburg, OR 97471 Wes Sand 1600 NW Stewart Parkway Roseburg, OR 97471 John Sweet 1600 NW Stewart Parkway Roseburg, OR 97471	Part-time Director			
1600 NW Stewart Parkway Roseburg, OR 97471 Wes Sand 1600 NW Stewart Parkway Roseburg, OR 97471 John Sweet 1600 NW Stewart Parkway Roseburg, OR 97471		54,000	0	0
1600 NW Stewart Parkway Roseburg, OR 97471 John Sweet 1600 NW Stewart Parkway Roseburg, OR 97471				
1600 NW Stewart Parkway Roseburg, OR 97471	Director Part-time	36,000	0	0
Carrie Thompson	Director Part-time	36,000	0	0
1600 NW Stewart Parkway Roseburg, OR 97471	Director Part-time	9.000	0	0
Norman J Smith 1600 NW Stewart Parkway Roseburg, OR 97471	President 60 hours	339,510	54,339	4,291
Donna P. Wolford A 1600 NW Stewart Parkway Roseburg, OR 97471	ssist - Secretary 40 hours	63,196	27,034	0
990 PF Part VIII Line 1		705,706	81,373	4,291

Schedule 7 Information About Officers Directors Page 1 of 1



Part IX-A Summary of Direct Charitable Activities

1 Scholarship Program - The Foundation conducts a number of college scholarship programs. In addition to receiving scholarship funds, scholars participate in workshops conducted by the Foundation and receive academic advice and counseling from the Foundation. There were approximately 1,000 scholars as of December 31, 2011 Scholarship payments amounted to \$11,008,000 and program expenses were approximately \$1,362,600 for the years ended December 31, 2011.

2

The Ford Institute for Community Building (FICB) provides training, assistance grants and a variety of resources e.g. *Community Vitality* publication, to help develop community leadership, community organizations and community collaborations. Each year FICB training includes 24 Leadership Development classes, eight Effective Organizations classes and eight Community Collaborations classes. Classes are offered to sets of communities in a 5-year sequence and presently more than 75% of all rural communities in Oregon and Siskiyou County have had one or more classes. Leadership Development classes engage a diverse group of about 25 participants, while the other classes have unlimited enrollment and average more than 30 participants each. Leadership Development classes include a \$5,000 matching grant for the class to complete a community project. With many communities completing the 5-year sequence, the Institute is shifting some programming toward helping communities identify their vision and move forward on their highest priority project.

FICB publishes a twice yearly "digest" called Community Vitality, which includes key ideas, best practices, success stories and go-to sources. Another program, Select Books, makes books on leadership, organization development and collaborations available to class graduates as well as others interested in community vitality. FICB also supports a web site for rural community builders and hosts or supports a variety of conferences.

During the year ended December 31, 2011 FICB expended \$461,158 on assistance grants and \$3,668,000 on administrative expenses related to its training and resources.

The Ford Family Foundation 93-6026156 Schedule 8 Direct Charitable Activities Part IX-A Page 1 of 1





Home

About Us

Grants Institute

Scholarship Programs

Special Programs

Grant Programs

The Foundation makes grants to public chanties that pre-dominantly benefit small communities in rural Oregon and Siskiyou County, California Our mission of "successful citizens and vital rural communities" can be achieved in part by directing grant resources to projects and programs which align with our grant guidelines. We respond to grant requests initiated by a non-profit organization through our online application, and we occasionally use a Request for Proposal (RFP) to target grants for programs and projects that best support the Foundation's goals





GUIDELINES

- ► Guidelines & Categories
- Eligibility & Exclusions
- ►<u>FAQ</u>

GRANT APPLICATION

- How to Apply
 FAQ for Applicants
- Returning Applicants
- Apply Now
- Click netters
- ►<u>Glossary</u>
- Tool Kit (Forms)
- Helpful Links
- ► Grants Awarded 2010
- Grants Awarded 2011

Home Office | (<u>Map</u>) 1600 NW Stewart Parkway | Roseburg, OR 97471-1957 Local⁻ (541) 957-5574 | Fax: (541) 957-5720 For general questions. <u>info@tfff.org</u>

Scholarship Office | (<u>Map</u>) 440 E. Broadway, Suite 200 | Eugene, OR 97401 Toll Free: (877) 864-2872 | Local (541) 485-6211 | Fax: (541) 485-6223 For general questions <u>fordscholarships@tfff.org</u>

33

ł

Grantee Story

Vernonia Receives \$1 Million Challenge Grant



The Foundation announced it will contribute a \$1 Million challenge grant to help rebuild schools and a community center in the rural timber town of Vernonia, Oregon. The grant provides a \$500,000 one-to-one match for gifts of \$100,000 or more and a

\$500,000 one-to-one match for gifts of \$25,000 and more. The challenge will potentially encourage other foundations, businesses, and people from across the region to help Vernonia rebuild and create a stronger community after being hit with two 500-year floods within 11 years.

This large grant falls outside published guidelines but was exceptional given the extraordinary need, the capacity of the local leadership, and Vernonia's clear articulation of schools as being an unnvalled priority. In addition, Vernonia, which has been a long time participant in the Ford Institute Leadership Program, was not a new community to the Foundation.

"The Vernonia

community has created a plan to both replace their schools and to revitalize the community. We are impressed by this



compelling project that will serve as the catalyst to rebuild a strong rural community that was damaged by two historic floods in such a short time," said Foundation president Norm Smith. "This visionary project will serve as a hub of education for Vemonia students and a community center for the whole town. It will also create connections to colleges and

universities and demonstrate renewable biomass energy and other sustainable economic opportunities with its center for rural sustainability.

The campaign will have until the end of 2011 to meet the challenge grant Visit

www vemoniaschools org [for more info].





Home About Us Grants Institute Scholarship Pr About The Ford	rograms Special Programs Family Foundation
Background	Kenneth W. Ford 1908-1997
Our History	
Mission, Values & Vision	
What We Do	
The Ford Family Foundation Grant Programs make grants to public charities that predominantly benefit small communities in rural Oregon and Siskiyou County, California	Hallie E. Ford 1905-2007
The Ford Institute for Community Building helps rural citizens in Oregon and Siskiyou County, California, create vital communities through training, small grants, and resources	DID YOU KNOW
The Ford Family Foundation Scholarship Programs offer assistance to residents of rural and urban Oregon and Siskiyou County, California, to pursue higher education.	 The Ford Family Foundation is a private, independent foundation. Roseburg Forest Products Co, a family-owned company, continues to operate in over 80 communities throughout the United States

Who We Serve

Ford Vitality Model

53

≫

www roseburg com

NO CHARGE

[Read More]

Foundation in New York.

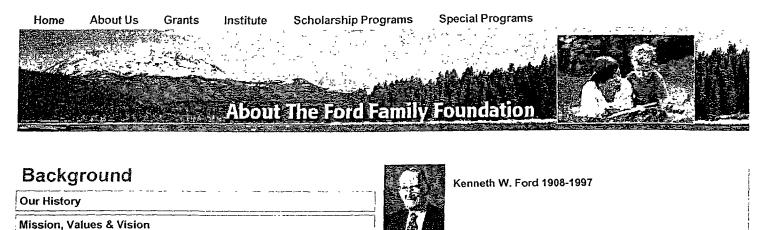
We are not affiliated with the Ford Motor Company or The Ford

The Ford Institute for Community Building Select Books Program

provides an inventory of carefully chosen books and resources at







Hallie E. Ford 1905-2007

The <u>Scholarship Programs</u> offer assistance to residents of rural and urban Oregon and Siskiyou County, California.

For our <u>Grant Programs</u> and the <u>Ford Institute</u>, we define "rural" as communities under 30,000 in population in Oregon and Siskiyou County.

California, not adjacent to or part of a metropolitan area

Ford Vitality Model

What We Do Who We Serve

3

The Ford Family Foundation is a private, independent foundation Roseburg Forest Products Co., a family-owned company, continues to operate in over 80 communities throughout the United States.

to operate in over 80 c www.roseburg.com

- We are not affiliated with the Ford Motor Company or The Ford Foundation in New York
- The Ford Institute for Community Building Select Books Program provides an inventory of carefully chosen books and resources at NO CHARGE [Read More]





Home About Us

Grants Institute

Scholarship Programs

Special Programs

Guidelines

The Grants Program makes grants to public charities and governmental entities that predominately benefit small communities in rural Oregon and Siskiyou County, California. Our grants work at many strategic levels in rural communities - from emergency needs to systemic change. The Foundation grant types are Responsive (community driven), Proactive (Foundation driven, for more information review our <u>Special Programs</u>) and <u>Technical Assistance</u> grants.

Access to Health and Dental Services	
Child Abuse Prevention and Intervention	, ,
Public Convening Spaces	
Positive Youth Development	
Technical Assistance	
Critical Needs	<u> </u>

Eligibility & Exclusions

· • d

FAQ

What Makes a Strong Proposal?

Responsive Grant Requests that are Ready for Review

To be ready, a proposal should be well beyond the conceptual stage, have a clear plan, timeline and budget. There should be defined benefits or outcomes and a description of who and why your community is behind the proposal. Involvement of your board with cash, in-kind contributions, and a community campaign are some indicators of a proposal being ready. Community participation is a primary factor in a proposal being ready. We like to see that fundraising is significantly underway with your traditional supporters, local businesses, key donors and other foundations.

Size of Grants

Our average grant size is about \$50,000 and we consider grants of \$100,000 or above to be a "large grant" We highly recommend that you develop a complete fundraising plan and your request to The Ford Family Foundation be a component of that plan. We generally will consider funding requests up to 30% of the total project cost

Challenge, Match, & Duration of Grants

Challenge and matching grants are awarded when the applicant desires to use their leverage as a tool Grant proposals are usually completable by the applicant within 12 months after Foundation approval, however, longer terms may be considered

Review & Approval

1.3

After an initial review of a proposal by a committee of our staff, site visits and follow-up communications may be appropriate. We may recommend the proposal be reviewed by our Board of Directors, which meets four times a year. Small responsive or technical assistance requests are reviewed, and a funding determination is made by senior Foundation staff. Proposals receive a response regarding the outcome of the review or next steps, if any, usually within 30 days.

ŝ



Grant Programs

Revised Grant Categories and Guidelines:

Access to Health and Dental Services for Children

Overall objective: To increase the health of underserved children through improved access to health and dental services, preventative services, and education.

Subcategories;

- · Youth dental and medical services.
- Health clinics focused on children (primarily operating and programming).
- · Preventative services for children
- Prenatal care
- · Health and dental education targeted at youth
- Professional recruitment, training and retainment for children's medical care professionals:

Priority given to. nonprofil organizations that can demonstrate how grant funding will create clear results and increased capacity, and those that show integration of an evidenced-based best practice

Eligibility requirements Click here

Geography served: Rural communities with less than 30,000 in population not adjacent to or part of an urban or metropolitan area

Population served Children (prenatal - 10 years)

Types of funding/timing: Emphasis on prevention and education rather than technology and physical int/rastructure. Primarily operating and programmatic funding, capital when appropriate. Should the request be approved, funds will be released in no less than 60 days and may take six months to a year, depending on the project scope and review process

Percentage of applicant's project budget Funds requested may not exceed one third of the project's total budget

Typical grant size \$50K - \$100K

Length: Primanly single year with occasional multiyear opportunities (with defined sunset provision).







Child Abuse Prevention and Intervention







Critical Needs

The Ford Family Foundation 93-602656 Schedule 9 Grant Guidelines and Application Procedures Page 5 of 15



Grant Programs

Revised Grant Categories and Guidelines:

Child Abuse Prevention and Intervention

Overall objective: To lessen the instances of physical, sexual and emotional abuse of children in our community through increased access to programs and services.

Subcategories:

- · Child abuse prevention and risk reduction: anger management; parenting programs, programs to create awareness about availability of preventive services and programs.
- · Child abuse intervention: screening facilities, medical services, counseling, intervening agencies to stabilize and advocate for the child's living environment

Priority given to:

į

- · Evidence-based programs that show a clear connection between the types of programming and the reduction in child abuse incidence
- · Programs that emphasize screening, intervention and case management to reduce drivers of child abuse and work lowards family preservation when best

Eligibility requirements: Click here

Geography served. Rural communities with less than 30,000 in population not adjacent to or part of an urban or metropolitan area. An emphasis on those areas with high rates of abuse and low access to Services

Population served The most underserved children and youth (0 - 18 years)

Types of funds/timing Primarily operating and programmatic funding, capital when appropriate Should the request be approved, funds will be released in no less than 60 days and may take six months to a year, depending on the project scope and review process

Percentage of applicant's project budget' Funds requested may not exceed one third of the project's total budget

Typical grant size \$50K - \$100K

Length, Primarily single year with occasional multiyear opportunities (with defined sunset provision)















Critical Needs



Revised Grant Categories and Guidelines:

Public Convening Spaces

Overall objective: To encourage civic participation and collaboration through the development of places that bring the community together, have substantial and broad multi uses, are open to the public, and serve multiple populations.

Subcategories:

- Convening aspects of libraries; community and resource centers; amphitheaters; fairgrounds, arenas; pavilions and auditoriums
- Both indoor and outdoor spaces that do not duplicate an existing space for similar purposes.
- · Renovations or new construction

Priority given to: Smaller communities with demonstrated needs.

(Applicants should be prepared to provide an inventory of public meeting spaces that currently exist in the community and a list of organizations that plan to use the proposed space for for what purposes)

Priority not given to: Government projects (e g city halls) unless there is a specific component (e g conference room open for broad public use) that fits the Foundation's objectives

Eligibility requirements: Click here.

Geography served: Rural communities with less than 30,000 in population not adjacent to or part of an urban or metropolitan area.

Population served All populations with priority on spaces that can be used across generations.

Types of funds/timing. Primarily capital and limited programmatic. Should the request be approved, funds will be released in no less than 60 days and may take six months to a year, depending on the project scope and review process.

Percentage of applicant's project budget Funds requested may not exceed one third of the project's total budget

Typical grant size \$50K - \$250K

Length. Primarily single year.







Access to Health and Denta' Services for Children







Cntical Needs



Grant Programs

Revised Grant Categories and Guidelines:

Positive Youth Development

Overall objective: To support programs that encourage the development of skills, instill values of a successful citizen and create structure for kids in free time.

Priority given to:

- Structured out-of-school and youth leadership/citizenship programs.
- Evidenced-based programs that show a clear connection between the types of programming and development of successful citizen values and behaviors

Priority not given to: Strictly academic prep programs or stand-alone athletics (e.g. soccer leagues)

Eligibility requirements Click here.

Geography served: Rural communities with less than 30,000 in population not adjacent to or part of an urban or metropolitan area

Population served. School-aged children (5-18 years).

Types of funds/timing. Programmalic, operational and capital Should the request be approved, funds will be released in no less than 60 days and may take six months to a year, depending on the project scope and review process

Percentage of applicant's project budget. Funds requested may not exceed one third of the project's total budget

Typical grant size \$25K - \$150K

Length Primanly single year with occasional multiyear opportunities (with defined sunset provision)





Access to Access to Beatth and Contral Services for Children Child Abuse Prevention Intervention



Public Convening. Spaces





The Ford Family Foundation 93-602656 Schedule 9 Grant Guidelines and Application Procedures Page 8 of 15



Technical Assistance

Overall objective: To develop community leaders, effective organizations, and collaborations.

Subcategories:

- · Leadership development supports leadership training for community groups particularly youth groups.
- · Effective organizations supports technical assistance for non-profits to improve their performance
- · Community collaborations supports collaborations by organizations or communities in addressing shared issues or opportunities.

Priority given to requests.

- · Clearly linked to a broad, compelling community need.
- · Coming from an established organization where there is evidence of past success the
- · Built on existing investments of the Ford Institute which provide a more advanced level of training
- · Providing assistance to a network or cluster of people, organizations or communities

Geography served: Rural communities with less than 30,000 in population not adjacent to or part of an urban or metropolitan area

Types of funds/timing Programmatic and operating funding Should the request be approved funds will be released in no less than 60 days

Percentage of applicant's project budget: Funds requested may not exceed 80 percent of the total project budget, and a minimum of 20 percent cash match loward the project is required

Typical grant size, \$1K - \$5K

Length: Primanly less than one year









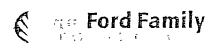
Child Abuse Prevention and Intervention 44





Critical Needs

The Ford Family Foundation 93-602656 Schedule 9 Grant Guidelines and Application Procedures Page 9 of 15



Grant Programs

Critical Needs

Overall objective: To provide small grants to organizations in response to critical needs or emergencies. These grants are highly competitive and limited.

Priority given to: Short-term grant requests to address unforeseen emergencies that interrupt programming and/or services (e.g. a boiler breaks, an ambulance breaks down).

Priority not given to:

- Requests supporting programs that do not have enough funding
- · Requests for general capacity building
- Requests for small critical needs that fall into the other categories (Positive Youth Development Access to Health and Dental Services for Children, Child Abuse Prevention and Intervention Public Convening Spaces, Technical Assistance)

Eligibility requirements. Click here


Geography served: Rural communities with less than 30,000 in population not adjacent to or part of an urban or metropolitan area

Population served All

Types of funds/timing Programmatic and capital Should the request be approved funds will be released in no less than 60 days

Typical grant size \$1K - \$10K

Length: Single year









Technical

Assistance



Child Abuse Prevention and Intervention







About Us



Home

Grants Institute

Scholarship Programs

Special Programs

Guidelines

The Grants Program makes grants to public chanties and governmental entities that predominately benefit small communities in rural Oregon and Siskiyou County, California. Our grants work at many strategic levels in rural communities - from emergency needs to systemic change The Foundation grant types are Responsive (community driven), Proactive (Foundation driven, for more information review our <u>Special Programs</u>) and <u>Technical Assistance</u> grants.

Access to Health and Dental Se	rvices
--------------------------------	--------

Child Abuse Prevention and Intervention

Public Convening Spaces

Positive Youth Development

Technical Assistance

Critical Needs

Eligibility & Exclusions

Eligibility

Grant requests must meet all of the following requirements before consideration will be given:

- Applicant organizations must have current 501(c)(3) Public Charity status from the Internal Revenue Service (IRS), or be a governmental entity, or be an IRS-recognized tribe. It may not be a private foundation as defined in Section 509(a) of the Internal Revenue Code.
- Seographical focus of project must be predominately (60% or more) for the benefit of residents of rural Oregon and Siskiyou County, California We define rural as communities with populations of 30,000 or less and not adjacent to or part of an urban or metropolitan area
- » Must include significant collaboration and community buy-in (as evidenced by in-kind and cash contributions from local and regional sources).
- Must have at least 50% of funding (may include in-kind) for the total project budget committed before applying
- Organization must not be delinquent in filing final reports for previous grants from the Foundation.
- » Organization may not be currently receiving other responsive grant funds from the Foundation

Exclusions

The Foundation generally will not consider funding requests for

- Projects or programs that are indirectly funded through a fiscal agent
- » Endowments or reserve funds
- » General fund drives, such as United Way
- » Debt retirement or operating deficits
- Indirect or overhead expenses.
- » Sponsorship of fundraising events.
- Propagandizing or influencing elections or legislation

What Makes a Strong Proposal?

Responsive Grant Requests that are Ready for Review To be ready, a proposal should be well beyond the conceptual stage, have a clear plan, timeline and budget. There should be defined benefits or outcomes and a description of who and why your community is behind the proposal. Involvement of your board with cash, in-kind contributions, and a community campaign are some indicators of a proposal being ready. Community participation is a pinary factor in a proposal being ready. We like to see that fundraising is significantly underway with your traditional supporters, local businesses, key donors and other

Size of Grants

foundations.

Our average grant size is about \$50,000 and we consider grants of \$100,000 or above to be a "large grant." We highly recommend that you develop a complete fundraising plan and your request to The Ford Family Foundation be a component of that plan. We generally will consider funding requests up to 30% of the total project cost.

Challenge, Match, & Duration of Grants

Challenge and matching grants are awarded when the applicant desires to use their leverage as a tool. Grant proposals are usually completable by the applicant within 12 months after Foundation approval; however, longer terms may be considered.

Review & Approval

After an initial review of a proposal by a committee of our staff, site visits and follow-up communications may be appropriate. We may recommend the proposal be reviewed by our Board of Directors, which meets four times a year. Small responsive or technical assistance requests are reviewed, and a funding determination is made by senior Foundation staff. Proposals receive a response regarding the outcome of the review or next steps, if any, usually within 30 days.



About Us



Home

Grants Institute

Scholarship Programs

Special Programs

Guidelines

The Grants Program makes grants to public charities and governmental entities that predominately benefit small communities in rural Oregon and Siskiyou County, California. Our grants work at many strategic levels in rural communities - from emergency needs to systemic change The Foundation grant types are Responsive (community driven), Proactive (Foundation driven, for more information review our Special Programs) and Technical Assistance grants.

Access to Health and Dental Services

Child Abuse Prevention and Intervention

Public Convening Spaces

Positive Youth Development

Technical Assistance

Critical Needs

Eligibility & Exclusions

FAQ

Q: What are the deadlines for applying?

A For our responsive and technical assistance grants, the application process is always open. We accept grant requests daily through our online application process

Q: How soon will I hear from you after I apply?

A: You will receive a response from us within 3-4 weeks after applying. Each request is reviewed by a grant committee to determine if it meets our Mission and guidelines. Every request will receive a written response, ranging from an approval or an invitation to submit a full application, to a respectful declination.

Q: What is the process for submitting a full proposal?

A: Initially you will submit the online application. If the review committee determines that your request fits our Mission and guidelines, you will be invited to complete Stage 2 of the application process. At this time you will be asked to submit additional financial and project information. Full proposals go to our Board for final review and approval, this process can take as long as 12 months.

Q: What is an appropriate request amount? Is there a maximum grant size?

A. The amount that you request from the Foundation should be proportionate to your organizational budget, project budget, and expected income from other sources. The Foundation generally funds no more than 30% of a project's full budget, see guidelines for specific details on each grant category. For Assistance Grants, the maximum grant size is \$5,000 and requires a minimum of a 20% cash match

Q: How do you calculate in-kind donations?

A: In-kind contributions are goods (wholesale value) or services provided instead of cash for one of your project budget line-items. Both the revenue and the expense projections should reflect the in-kind contribution in your budget Labor donated for fundraising activities does not count towards in-kind. [Read More]

Q: If our request is approved, how soon before we can receive

What Makes a Strong Proposal?

Responsive Grant Requests that are Ready for Review

To be ready, a proposal should be well beyond the conceptual stage, have a clear plan, timeline and budget There should be defined benefits or outcomes and a description of who and why your community is behind the proposal. Involvement of your board with cash, in-kind contributions, and a community campaign are some indicators of a proposal being ready. Community participation is a primary factor in a proposal being ready. We like to see that fundraising is significantly underway with your traditional supporters, local businesses, key donors and other foundations

Size of Grants

Our average grant size is about \$50,000 and we consider grants of \$100,000 or above to be a "large grant " We highly recommend that you develop a complete fundraising plan and your request to The Ford Family Foundation be a component of that plan We generally will consider funding requests up to 30% of the total project cost

Challenge, Match, & Duration of Grants

Challenge and matching grants are awarded when the applicant desires to use their leverage as a tool Grant proposals are usually completable by the applicant within 12 months after Foundation approval, however, longer terms may be considered

Review & Approval

After an initial review of a proposal by a committee of our staff, site visits and follow-up communications may be appropriate. We may recommend the proposal be reviewed by our Board of Directors, which meets four times a year Small responsive or technical assistance requests are reviewed, and a funding determination is made by senior Foundation staff Proposals receive a response regarding the outcome of the review or next steps, if any, usually within 30 days

5>

funding?

A: This will depend on the type of grant you are applying for and the amount For technical assistance grants, generally you will be able to receive funds within two-three months of applying For responsive grants, this will depend on the project size and grant amount; the program officer assigned to your grant will work with you on the payment release schedule.

Q: Does the Foundation offer challenge grants?

A: Yes, the Foundation recognizes challenge grants as effective tools for leveraging additional financial support for certain projects. For example, a 1 1 challenge grant means The Ford Family Foundation will match \$50,000 of community contributions with an additional \$50,000 once the challenge to your community and constituents has been met

Q: Does the Foundation fund operating expenses?

A: Yes, the Foundation does support general operating expenses, usually with a defined sunset provision; review our guidelines for specifics on funding types by grant category.

Q: Do you make site visits?

A Yes, generally a program officer will visit your location if your request is going to our Board for review. At the site visit we like to meet with your board members, executive staff and if appropriate, tour your facility/site. Site visit details are worked out prior to the visit

Q: When can we reapply?

A We process applications on a continuous basis However, if you currently have an active grant with the Foundation, we generally will not consider additional funding until the current grant is closed. If your request has been declined, we ask that you wait a year to reapply for the same project or program.

Q: Does the Foundation offer multi-year grants?

A Yes, but on a limited basis and generally only through our proactive grants (Foundation driven). These grants are generally offered through RFPs and are limited to our areas of focus


Q: Can I contact the Foundation if I hໍລິ້ນe specific questions about whether my project or program meets your Mission and guidelines? A[.] Yes, you can contact the Foundation at (541) 957-5574.

Login

63







Grant Application

Upgrades to our grant application coming soon! In the coming weeks we will be modifying the application form and adding new features. These upgrades will not impact applications you have in progress. If you have any questions please contact our office at 541-957-5574.

The Foundation only accepts requests for funding through our on-line application process Please read below for information on how to apply

How to Apply
The Foundation only accepts requests for funding through our on-line application process Please read below for information on how to apply.
Step 1 Determine if your project or program fits our <u>grant</u> guidelines
Step 2 Determine if your organization and project or program is eligible for funding
Step 3 <u>Review General Information FAQ</u> and <u>Tool Kit</u> for required attachments
Step 4: Submit your application
Step 5 Submit a full proposal (Stage 2), by invitation only
:
FAQ for Applicants
Returning Applicants
Apply Now

Tips for applying on-line:

- Before you begin, you may find it helpful to preview and print the application questions in order to aid you in gathering your information prior to entering it online. Below are links to printable versions of our Responsive and Technical Assistance grant applications:

- » Responsive Capital Grant Application
- » Responsive Programmatic/Operating Grant Application
- * Responsive Critical Needs Grant Application
- » Technical Assistance Application

• The first time you apply you will be prompted to create an account using your email address and a password This account will contain copies of your in-progress or submitted applications, which you can access at any time

 Please save the confirmation emails reminding you of the email and password you used to create your account, and the link to access your account (to return to your saved application or to view your submitted application)

• You will be required to attach several documents to your application (refer to the <u>Tool Kit</u>); these documents must already be saved on your computer before you can browse and upload them with your application

• Venfy that the information is correct, if you make corrections be sure to click the "Update" button when you are finished Once your application has been submitted, you will not have an opportunity to make changes or include attachments.

چر

Ξ

5





Special Programs About Us Grants Institute Scholarship Programs Home Program

Resources

The Foundation only accepts requests for funding through our on-line application process. Please read below for information on how to apply

Glossary Toolkit :

When submitting an application, you will be required to attach additional forms. Below are links to examples of these required documents, they are intended to be used as guides, but you may use these forms if you prefer. If you have this information in another format be sure your document contains all of the information requested in our examples

Required Forms for all Applications:

- Board of Director's List include names, addresses, phone numbers, board position, and occupations
- IRS Determination Letter letter from IRS confirming your organization as a 501(c) (3) Public Charity This attachment is not required if your organization is a government entity or tribe.
- * Budget organization budget and the total project budget, including expenses and anticipated revenue sources in order to fully fund the project

Additional Form for Technical Assistance Applications:

» Scope of Work - details the work to be completed with the contracted consultant and anticipated results

Links to Forms. Board of Directors Form Sample Budget Blank Budget Form Sample Technical Assistance Scope of Work Blank Technical Assistance Scope of Work Form

Additional information required for Invited Proposals (Stage 2) only: If you are invited to complete Stage 2 of the application process, you will be asked to provide the following information at that time

- Updated, detailed project & organization budget
- Statement of Financial Position (Balance Sheet) for the past two years, this outlines your assets and liabilities at a particular moment in time
- Statement of Revenue & Expenses (Income Statement) for the past two years, this outlines your finances over a period of time
- A copy of your most recent 990 tax return
- A copy of your annual financials, audited financials preferred, along with a copy of the management letter from your accountant
- Attachment 1 Funding Form This details all funding sources committed, in-kind,
- Pending and planned Please note, you must use this form in our format. <u>Public Convening Spaces Inventory List</u> Inventory of existing convening spaces in your community (this is required ONLY on grant applications for public convening spaces)

How to Reach Us

Telephone 541-957-5574



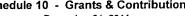
Keavy Cook, Senior Program Officer	kcook@tfff org
John Amoroso, Program Officer	jamoroso@tfff org
Carol Dalu, Program Manager - Grants & Visual Arts	cdalu@tfff org
Connie Christensen, Grants Management Associate	cchristensen@tfff org

The Ford Family Foundation 93-602656 Schedule 9 Grant Guidelines and Application Procedures Page 15 of 15

ō9

How to Calculate In-Kind Contributions

The Ford Family Foundation Schedule 10 - Grants & Contributions



·····		December 5					
Described and/or Durrense		Beginning Balance Nev		Amended	Amount Paid 2011	Ending Balance	
Recipient and/or Purpose	Tax Status	2011	2011	2011	2011	2011	
211 info 1435 NE 81st Ave, Ste 500 Portland, OR 97213 <i>Rural 211 Expansion Project</i> \$366,000 00 2011	501(c)3	0 00	366,000 00	0 00	366,000 00	0 00	
ADAPT PO Box 1121 Roseburg, OR 97470 PeerPower Mentor Program, Roseburg \$50,000 00 2010	509(a)l	50,000 00	0 00	0 00	50,000 00	0 00	
ADAPT PO Box 1121 Roseburg, OR 97470 SouthRiver Community Health Center Remodel & Relocation \$49,500 00 2011	509(a)I	0 00	49,500 00	0 00	49,500 00	0 00	
All Classical Public Media, Inc. 515 NE 15th Avenue Portland, OR 97232 General Support \$400 00 2011	501(c)3	0 00	400 00	0 00	400 00	0 00	
All Classical Public Media, Inc. 515 NE 15th Avenue Portland, OR 97232 General Support \$400 00 2011	501(c)3	0 00	400 00	0 00	400 00	0 00	
Alpine Community Center 25184 Webster Avenue Monroe, OR 97456 <i>ACC Capacity Building Plan</i> \$2,491 00 2011	509(a)2	0 00	2,491 00	0 00	2,491 00	0 00	
Alpine Community Center 25184 Webster Avenue Monroe, OR 97456 <i>Community Center Emergency Repairs</i> \$8,000 00 2011	509(a)2	0 00	8,000 00	0 00	8,000 00	0 00	
Amyotrophic Lateral Sclerosis Association 2000 Randolph Road, Suite 107 Albuquerque, NM 87106 <i>Research and Albuquerque Walk to Defeat</i> <i>ALS</i> \$400 00 2011	501(c)3	0 00	400 00	0 00	400 00	0 00	

he Ford Family Foundation Schedule 10 - Grants & Contributions December 31, 2011



		December 31	1, 2011			
Recipient and/or Purpose	E Tax Status	Beginning Balance New 2011	wly Allocated 2011	Amended 2011	Amount Paid 2011	Ending Balance 201
American Cancer Society Inc. Great West Division Inc PO Box 19140 Seattle, WA 98109-1140 General Support \$50 00 2011	509(a)1	0 00	50 00	0 00	50 00	0 00
American Mothers, Inc. 15015 NW West Union Rd Portland, OR 97229 General Support \$600 00 2011	501(c)3	0 00	600 00	0 00	600 00	0 00
Amigos De Los Sobrevivientes, Inc. 21 North Grand Eugene, OR 97402 <i>Outstanding Alumni Award</i> \$2,000 00 2011	509(a)l	0 00	2,000 00	0 00	2,000 00	0 00
Amy Callahan 1765 Parks Road Cottage Grove, OR 97424 Ford Community Fellows \$12,000 00 2011	Other	0 00	12,000 00	0 00	12,000 00	0 00
Amy Reiersgaard P O Box 671 Tillamook, OR 97141 Ford Community Fellows \$12,000 00 2011	Other	0 00	12,000 00	0 00	12,000 00	0 00
Aprovecho Inc. 80574 Hazelton Road Cottage Grove, OR 97424-9747 <i>Aprovecho Advanced Strategic Planning</i> \$4,463 00 2011	509(a)I	0 00	4,463 00	0 00	0 00	4,463 00
Arock School District #81 P O Box 232 Arock, OR 97902 Arock Community Center Capital Construction \$150,000 00 2011	Government Agency	0 00	150,000 00	0 00	0 00	150,000 00
Art Conspiracy P O Box 283 Sheridan, OR 97378 <i>Leadership Training</i> \$2,000 00 2011	501(c)(3)	0 00	2,000 00	0 00	2,000 00	0 00
The Arts Council of Pendleton, Inc 214 N Main Street Pendleton, OR 97801 <i>Youth and Family Education in the Arts</i> <i>Center</i> \$49,500 00 2010	509(a)1	49,500 00	0 00	0 00	16,500 00	33,000 00

The Ford Family Foundation Schedule 10 - Grants & Contributions



Recipient and/or Purpose	Tax Status	Beginning Balance Ner 2011	wly Allocated	Amended 2011	Amount Paid 2011	Ending Balance 2011
						-
Arts Council of Southern Oregon, Inc. 33 N Central Avenue, Suite 421 Medford, OR 97501	509(a)I	3,400 00	0 00	0 00	3,400 00	0 00
Applegate Valley Applegate Kiosks \$3,400 00 2010						
Asante Foundation 2600 Siskiyou Blvd, Suite 100 Medford, OR 97504 General Support in Honor of Sophia Bendaw	501(c)3	0 00	50 00	0 00	50 00	0 00
\$50 00 2011						
City of Baker City PO Box 650 Baker City, OR 97814	Government Agency	0 00	150,000 00	0 00	100,000 00	50,000 00
Central Park Construction \$150,000 00 2011						
Bandon Community Youth Center, Inc. P O Box 495	509(a)1	0 00	4,500 00	0 00	4,500 00	0 00
Bandon, OR 97411 After-School Tutoring Program \$4,500 00 2011		-				
City of Banks 120 S Main Street Banks, OR 97106 Capacity Building for Banks Community Fundraising Campaigns \$4,840 00 2011	Government Agency	0 00	4,840 00	0 00	4,840 00	0 00
Battered Persons Advocacy PO Box 1942 Roseburg, OR 97470 General Support \$66 00 2011	501(c)3	0 00	66 00	0 00	66 00	0 00
Battered Persons Advocacy PO Box 1942 Roseburg, OR 97470 General Support \$200 00 2011	501(c)3	0 00	200 00	0 00	200 00	0 00
Battered Persons Advocacy PO Box 1942 Roseburg, OR 97470 Holiday Giving Program \$1,800 00 2011	501(c)3	0 00	1,800 00	0 00	1,800 00	0 00

The Ford Family Foundation Schedule 10 - Grants & Contributions December 31, 2011



Recipient and/or Purpose	Tax Status	Beginning Balance New 2011	vly Allocated 2011	Amended 2011	Amount Paid 2011	Ending Balance 2011
Bennett Chapel, United Methodist Church 13047 SE Ramona Street Portland, OR 97236 capital construction projects or in support of social service, music, or education programs or programs intended to serve the broad community \$400 00 2011	501(c)3	0 00	400 00	0 00	400 00	0 00
Birth to Three, Inc. 86 Centennial Loop Eugene, OR 97401 Sustaining Birth To Three for Oregon Families \$225,000 00 2010	509(a)1	150,000 00	0 00	0 00	75,000 00	75,000 00
Birth to Three, Inc. 86 Centennial Loop Eugene, OR 97401 <i>General Support</i> \$400 00 2011	509(a)1	0 00	400 00	0 00	400 00	0 00
Blue Mountain Babe Ruth Baseball Og Oregon 54055 Summers Lane Milton Freewater, OR 97862 <i>McRae-Ireland Facility Refurbishment</i> 548,000 00 2011	501(c)3	0 00	48,000 00	0 00	0 00	48,000 00
Boys & Girls Club of Albany PO Box 691 Albany, OR 97321 Free Dental Outreach for Linn County Children \$98,586 00 2011	501(c)(3)	0 00	98,586 00	0 00	49,541 00	49,045 00
Boys & Girls Club of Southwestern Dregan PO Box 1082 Coos Bay, OR 97420 Coos Bay - All Youth Recycling at Boys & Girls Club 1632 00	509(a)1	0 00	632 00	0 00	632 00	0 00
Boys & Girls Club of Southwestern Dregon 10 Box 1082 Coos Bay, OR 97420 General Support of Tennis 1,000 00 011	509(a)1	0 00	1,000 00	0 00	1,000 00	0 00
Boys & Girls Club of the Greater Santiam 05 S Fifth Street ebanon, OR 97355 <i>fter School Program</i> 245,000 00 010	509(a)1	135,000 00	0 00	0 00	80,000 00	55,000 00

The Ford Family Foundation



Schedule 10 - Grants & Contributions December 31, 2011

Beginning Balance Newly Allocated Amended Amount Paid Ending Balance **Recipient and/or Purpose** Tax Status 2011 2011 2011 2011 2011 Boys & Girls Clubs of the Umpqua Valley 501(c)3 7,500 00 0 00 7,500 00 0 00 0 00 1144 NE Cedar Street Roseburg, OR 97470 General Support \$7,500 00 2011 Boys & Girls Clubs of the Umpqua Valley 501(c)3 670 00 670 00 0 00 0 00 0.00 1144 NE Cedar Street Roseburg, OR 97470 General Support \$670 00 2011 Boys & Girls Club of the Western 501(c)(3) 0 00 5,000 00 0 00 5,000 00 0 00 **Treasure Valley** P O Box 876 Ontario, OR 97914 Sustainability Capacity Building Phase I \$5,000 00 2011 Boys & Girls Club of the Western 501(c)(3) 0 00 49,000 00 0.00 40,000 00 9,000 00 **Treasure Valley** P O Box 876 Ontario, OR 97914 Sustainability Operational Bridge Funding \$49,000 00 2011 -Boys and Girls Clubs of Central Oregon, 509(a)1 0 00 3,970 00 0 00 3,970 00 0 00 Inc. 500 NW Wall Street Bend, OR 97701 Long-term Board Development Plan \$3,970 00 2011 Boys & Girls Clubs of the Rogue Valley 509(a)I 0 00 5,000 00 0 00 5,000 00 0 00 203 SE 9th Street Grants Pass, OR 97526-3022 White City Class 2 Boys & Girls Club Improvements \$5,000 00 2011 Brigham Young University 509(a)l 0 00 20,000 00 0 00 20,000 00 0 00 PO Box 27188 Provo, UT 84602-7188 Signature Scholarship & Carly Chambers Fund \$20,000 00 2011 Bruce Conkle 0 00 Other 25,000 00 0 00 25,000 00 0 00 4850 NE Going Street Portland, OR 97218 Hallie Ford Fellow in the Visual Arts \$25,000 00 2011

The Ford Family Foundation Schedule 10 - Grants & Contributions



		Beginning Balance Net	wly Allocated	Amended	Amount Paid	Ending Balarice
Recipient and/or Purpose	Tax Status	2011	2011	2011	2011	2011
Building Healthy Families 103 Highway 82, Suite 2 Enterprise, OR 97828 "Family Ties" Comprehensive Early Childhood Campus \$165,000 00 2011	501(c)3	0 00	165,000 00	0 00	60,000 00	105,000 00
Butte Falls Community School Partnership P O Box 358 Butte Falls, OR 97522 Youth Program Expansion \$23,750 00 2011	501(c)3	0 00	23,750 00	0 00	23,750 00	0 00
Caldera 224 NW 13th Avenue, Box 304 Portland, OR 97209 Artists in Residence 2010 - Over 2 Years \$40,000 00 2010	501(c)3	20,000 00	0 00	0 00	20,000 00	0 00
Caldera 224 NW 13th Avenue, Box 304 Portland, OR 97209 Upgrade Lighting in Visual Art Studios \$5,640 00 2011	501(c)3	0 00	5,640 00	0 00	5,640 00	0 00
Caldera 224 NW 13th Avenue, Box 304 Portland, OR 97209 Pacific Northwest Artists in Residence Summit \$5,000 00 2011	501(c)3	0 00	5,000 00	0 00	5,000 00	- 0 00
California Polytechnic State University Foundation Advancement Services San Luis Obispo, CA 93407 Western Bonanza Student Livestock Show \$2,000 00 2011	509(a)I	0 00	2,000 00	0 00	2,000 00	0 00
Lawyers' Campaign For Equal Justice 921 SW Washington Street, Suite 404 Portland, OR 97205 General Support \$1,000 00 2011	501(c)3	0 00	1,000 00	0 00	1,000 00	0 00
Lawyers' Campaign For Equal Justice 921 SW Washington Street, Suite 404 Portland, OR 97205 <i>General Support</i> \$400 00 2011	501(c)3	0 00	400 00	0 00	400 00	0 00

The Ford Family Foundation



Schedule 10 - Grants & Contributions December 31, 2011

Ending Balance Amount Paid Beginning Balance Newly Allocated Amended 2011 2011 **Recipient and/or Purpose** Tax Status 2011 2011 2011 0 00 Town of Canyon City 5,000 00 0 00 5,000 00 Government 0 00 PO Box 276 Agency Canyon City, OR 97820 Grant County Class 2 Historic Cabin & Community Hall Enhancements \$5,000 00 2011 0 00 0 00 10,000 00 0 00 Casa de Belen 509(a)l 10,000 00 1199 NE Grandview Roseburg, OR 97470 Casa de Belen Re-Roofing \$10,000 00 2010 0 00 0 00 4,900 00 0 00 4,900 00 Casa de Belen 509(a)l 1199 NE Grandview Roseburg, OR 97470 Capacity Building Strategic Plan \$4,900 00 2011 2,000 00 0 00 509(a)1 0 00 2,000 00 0 00 **Cascade Pacific Council of Boy Scouts of** America 2145 SW Naito Parkway Portland, OR 97201 Friends of Scouting \$2,000 00 2011 Catholic Community Services Of The Mid 280,000 00 140,000 00 140,000 00 501(c)(3) 0 00 0 00 Willamette Valley & Central P O Box 20400 Salem, OR 97307-0400 Fostering Hope and Youth Transitioning Out of Foster Care \$280,000 00 2011 15,000 00 0 00 15,000 00 0 00 501(c)3 0 00 Cause for Hope Foundation, Inc. 10421 S Jordan Gateway, Suite 660 South Jordan, UT 84095 General Support \$15,000 00 2011 50 00 0 00 50 00 0 00 Central Asia Institute 501(c)3 0 00 P O Box 7209 Bozeman, MT 59771 Afghanistan Projects in Memory of Artis Mary Spriggs \$50.00 2011 1,000 00 0 00 1,000 00 0.00 Central City Concern, Inc. 501(c)3 0 00 232 NW Sixth Avenue Portland, OR 97209 Homeless Action Fund \$1,000 00 2011

The Ford Family Foundation Schedule 10 - Grants & Contributions



Recipient and/or Purpose	Tax Status	Beginning Balance No 2011	ewly Allocated 2011	Amended 2011	Amount Paid 2011	Ending Balance 2011
Central Douglas County Family YMCA 1151 Stewart Parkway Drive Roseburg, OR 97471 Strong Kids Campaign Scholarship Fund \$500 00 2011	509(a)1	0 00	500 00	0 00	500 00	0 00
Central Douglas County Family YMCA 1151 Stewart Parkway Drive Roseburg, OR 97471 <i>General Support</i> \$1,000 00 2011	509(a)1	0 00	1,000 00	0 00	1,000 00	0 00
Central Douglas County Family YMCA 1151 Stewart Parkway Drive Roseburg, OR 97471 Strong Kids 2011 \$700 00 2011	509(a)1	0 00	700 00	0 00	700 00	0 00
Jackson County School District #6 300 Ash Street Central Point, OR 97502-2279 Building Healthy Families \$47,459 00 2011	Government Agency	0 00	47,459 00	0 00	47,459 00	0 00
Central School District 13J 1610 Monmouth Street Independence, OR 97351 Henry Hill Elementary School Chess Club \$200 00 2011	Government Agency	0 00	200 00	0 00	200 00	0 00
Foundations for a Better Oregon 221 NW 2nd Ave, Suite 203 Portland, OR 97209 Support for General Operations 2012-2014 \$798,000 00 2011	501(c)3	0 00	798,000 00	0 00	0 00	798,000 00
Foundations for a Better Oregon 221 NW 2nd Ave, Suite 203 Portland, OR 97209 General Support \$670 00 2011	501(c)3	0 00	670 00	0 00	670 00	0 00
Chamber Music AMICI P O Box 50824 Eugene, OR 97405 Core Musician Sponsorship \$1,333 34 2011	509(a)2	0 00	1,333 34	0 00	1,333 34	0 00
Chamber Music Northwest 522 SW 5th Avenue, Suite 920 Portland, OR 97204 General Support \$400 00 2011	509(a)i	0 00	400 00	0 00	400 00	0 00

The Ford Family Foundation Schedule 10 - Grants & Contributions



	Beginning Balance Newly Allocated		Amended	Amount Paid	Ending Balance	
Recipient and/or Purpose	Tax Status	2011	2011	2011	2011	2011
Pacific Fisheries Enhancement, Inc. PO Box 5941 Charleston, OR 97420 <i>Holiday Giving Program</i> \$4,500 00 2011	501(c)3	0 00	4,500 00	0 00	4,500 00	0 00
Chehalem Park Foundation 125 S Elliott Road Newberg, OR 97132 Newberg Class 2 Chehalem Paddle Launch \$5,000 00 2011	509(a)1	0 00	5,000 00	0 00	5,000 00	0 00
Mental Health for Children Inc 3995 Marcola Road Springfield, OR 97477 <i>General Support</i> \$400 00 2011	501(c)3	0 00	400 00	0 00	400 00	0 00
Children's Center of Clackamas County 1713 Penn Lane Oregon City, OR 97045-1528 Operating and Capital \$14,000 00 2011	509(a)1	0 00	14,000 00	0 00	14,000 00	0 00
Children's Center of Clackamas County 1713 Penn Lane Oregon City, OR 97045-1528 <i>Capital Campaign</i> \$10,000 00 2011	509(a)I	0 00	10,000 00	0 00	10,000 00	0 00
Children's Center of Clackamas County 713 Penn Lane Dregon City, OR 97045-1528 Foundations of Hope Initiative 5200,000 00	509(a)1	0 00	200,000 00	0 00	100,000 00	100,000 00
Church of Jesus Christ of Latter-Day Saints P O Box 27188 Provo, UT 84602-7188 Perpetual Ed Fd, Humanitarian Γd, Travel d 34,900 00 2011	501(c)3	0 00	4,900 00	0 00	4,900 00	0 00
Church Resource Ministries 1240 N Lakeview Avenue, Suite 120 Anaheim, CA 92807 <i>CRM Empowering Leaders Missions</i> 54,000 00 2011	509(a)1	0 00	4,000 00	0 00	4,000 00	0 00
City of Cottage Grove 100 E Main Street Cottage Grove, OR 97424 Community Objectives for Restoration of Cottage Grove Armory 55,000 00	Government Agency	0 00	5,000 00	0 00	5,000 00	0 00
2011				TI	ne Ford Family Fou	indation 93-60261

he Ford Family Foundation Schedule 10 - Grants & Contributions



	T O	Beginning Balance N		Amended	Amount Paid 2011	Ending Balance 2011
Recipient and/or Purpose	Tax Status	2011	2011	2011	2011	2011
City of Cottage Grove 400 E Main Street Cottage Grove, OR 97424 Bohemia Park Gathering Space Project \$250,000 00 2011	Government Agency	0 00	250,000 00	0 00	250,000 00	0 00
City of Toledo P O Box 220 Toledo, OR 97391 RARE Program Participation for Main Street Program \$9,500 00 2011	Government Agency	0 00	9,500 00	0 00	9,500 00	0 00
Cobb Street Children's Learning Center 1281 NE Walnut Street Roseburg, OR 97470 <i>General Support</i> \$100 00 2011	501(c)3	0 00	100 00	0 00	100 00	0 00
Columbia Arts PO Box 1543 Hood River, OR 97031 Pacific Northwest Plein Air 2011 Paintout & Exhibition \$3,600 00 2011	509(a)l	0 00	3,600 00	0 00	3,600 00	0 00
Columbia Gorge Arts In Education 1009 Eugene Street Hood River, OR 97031-0030 Strategic Marketing Plan \$4,000 00 2011	509(a)2	0 00	4,000 00	0 00	0 00	4,000 00
Columbia River Community Health Services PO Box 397 Boardman, OR 97818-0397 Investing in Boardman's Healthy Future \$250,000 00 2011	501(c)3	0 00	250 000 00	0 00	0 00	250,000 00
Community Health Center, Inc. 19 Myrtle Street Medford, OR 97504 Improving Health Access for Rural Underserved Children \$50,000 00 2011	509(a)!	0 00	50,000 00	0 00	50,000 00	0 00
Community In Action 49 NW 1st Street, # 6 Ontario, OR 97914 Charrette to End Homelessness in Rural Oregon \$5,000 00 2011	501(c)(3)	0 00	5,000 00	0 00	5,000 00	0 00

he Ford Family Foundation Schedule 10 - Grants & Contributions



		December 31	2011				
Recipient and/or Purpose	Tax Status	Beginning Balance New 2011	ly Allocated 2011	Amended 2011	Amount Paid 2011	Ending Balance 2011	
City of Coos Bay 500 Central Avenue Coos Bay, OR 97420-8914 Child Forensic AV Recording System for Custodial Interviews \$6,503 00 2011	Government Agency	0 00	6,503 00	0 00	6,503 00	0 00	
Coos Council Knights of Columbus 1439 Union North Bend, OR 97459 <i>Holiday Giving Program</i> \$8,145 00 2010	501(c)(8)	0 00	0 00	(355 00)	(355 00)	0 00	
Coos Council Knights of Columbus 1439 Union North Bend, OR 97459 Holiday Giving Program \$8,500 00 2011	501(c)(8)	0 00	8,500 00	0 00	8,500 00	0 00	
Coos County Historical Society 1220 Sherman Avenue North Bend, OR 97459 Coos Historical & Maritime Center \$250,000 00 2010	509(a)I	250,000 00	0 00	0 00	0 00	250,000 00	
Coos Douglas Neighbor to Neighbor P O Box 635 North Bend, OR 97459 Youth Conflict Resolution & Violence Prevention Program \$5,000 00 2010	509(a)I	5,000 00 -	0 00	0 00	\$,000 00	0 00	
Coquille Seventh-Day Adventist Church 1051 N Cedar Point Road Coquille, OR 97423 <i>Holiday Giving Program</i> \$6,000 00 2011	501(c)3	0 00	6,000 00	0 00	6,000 00	0 00	
Coquille Valley Art Association 10144 Highway 42 Coquille, OR 97423 General Support \$1,000 00 2011	509(a)2	0 00	1,000 00	0 00	1,000 00	0 00	
Benevolent & Protective Order of Elks of the USA PO Box 428 Coquile, OR 97423 <i>Holiday Giving Program</i> \$5,000 00 2011	501(c)3	0 00	5,000 00	0 00	5,000 00	0 00	
Cornell University 130 E Seneca Street, Suite 400 Ithaca, NY 14850 General Support \$3,000 00 2011	501(c)3	0 00	3,000 00	0 00	3,000 00	0 00	

he Ford Family Foundation Schedule 10 - Grants & Contributions December 31, 2011



December 31, 2011								
		Beginning Balance New		Amended	Amount Paid	Ending Balance		
Recipient and/or Purpose	Tax Status	2011	2011	2011	2011	2011		
Cottage Theatre, Inc. 700 Village Drive Cottage Grove, OR 97424 <i>Strategic Planning</i> \$3,500 00 2011	509(a)1	0 00	3,500 00	0 00	3,500 00	0 00		
Council on Foundations, Inc. 2121 Crystal Drive, Suite 700 Arlington, VA 22202 Supporting Membership \$39,500 00 2011	501(c)3	0 00	39,500 00	0 00	39,500 00	0 00		
Creative Advocacy Network 3242 NE 12th Avenue Portland, OR 97212 <i>General Support</i> \$400 00 2011	501(c)3	0 00	400 00	0 00	400 00	0 00		
Crook County Crook County Courthouse 300 NE 3rd Street, Rm 10 Prineville, OR 97754 <i>Crook County Open Campus Building</i> \$125,000 00 2010	Government Agency	125,000 00	0 00	0 00	125,000 00	0 00		
Crossroads Creative and Performing Arts Center, Inc. 2020 Auburn Avenue Baker City, OR 97814 <i>The Chicken or the Egg</i> \$7,381 00 2011	509(a)I	0 00	7,381 00	0 00	7,381 00	0 00		
Crossroads Creative and Performing Arts Center, Inc. 2020 Auburn Avenue Baker City, OR 97814 Images of Baker County by Rich Bergemun \$2,000 00 2011	509(a)1	0 00	2,000 00	0 00	2,000 00	0 00		
Crows Shadow Institute 48004 St Andrews Road Pendleton, OR 97801 Artists in Residence 2010 - Over 2 Years \$40,000 00 2010	509(a)l	20,000 00	0 00	0 00	20,000 00	0 00		
Crows Shadow Institute 48004 St Andrews Road Pendleton, OR 97801 Studio and Gallery Enhancements Project \$3,000 00 2011	509(a)i	0 00	3,000 00	0 00	3,000 00	0 00		
Curry County Juvenile Department PO Box 746 Gold Beach, OR 97444 <i>CASA Operations</i> \$10,000 00 2010	Government Agency	2,050 00	0 00	0 00	2,050 00	0 00		
				т	be Ford Family For	undation 93-60261		

the Ford Family Foundation Schedule 10 - Grants & Contributions December 31, 2011



	Beginning Balance Newly Allocated			Amended	Amount Paid	Ending Balance
Recipient and/or Purpose	Tax Status	2011	2011	2011	2011	2011
The Dalles-Wasco County Library Foundation 722 Court Street The Dalles, OR 97058 Strategic Plan for The Dalles Library Children's Area \$5,000 00 2011	501(c)3	0 00	5,000 00	0 00	5,000 00	0 00
United Methodist Church PO Box 277 Dillard, OR 97432 Holiday Giving Program \$3,000 00 2011	Other	0 00	3,000 00	0 00	3,000 00	0 00
Disjecta Interdisciplinary Arts Center Inc. 8371 N Interstate Avenue Portland, OR 97217 Portland2012 A Biennial of Contemporary Art \$28,850 00 2011	509(a)!	0 00	28,850 00	0 00	28,850 00	0 00
Doernbecher Children's Hospital Foundation 1121 SW Salmon, Suite 201 Portland, OR 97205-2021 General Support - Douglas County \$7,000 00 2011	509(a)2	0 00	7,000 00	0 00	7,000 00	0 00
Douglas County Children's Center, Inc. 256 SE Stephens Street Roseburg, OR 97470 Holiday Giving Program \$1,750 00 2011	501(c)3	0 00	1,750 00	0 00	1,750 00	0 00
Douglas County Children's Center, Inc. 256 SE Stephens Street Roseburg, OR 97470 General Support \$100 00 2011	501(c)3	0 00	100 00	0 00	100 00	0 00
Douglas County Children's Center, Inc. 256 SE Stephens Street Roseburg, OR 97470 <i>General Support</i> 8670 00 2011	501(c)3	0 00	670 00	0 00	670 00	0 00
Douglas Consumer Credit Counseling Service, Inc. 20 Box 1011 Roseburg, OR 97470 Strategic Plan 52,080 00 1011	501(c)(3)	0 00	2,080 00	0 00	2,080 00	0 00

The Ford Family Foundation Schedule 10 - Grants & Contributions December 31, 2011



		December					
	Tau Status	Beginning Balance N 2011	ewly Allocated 2011	Amended 2011	Amount Paid 2011	Ending Balance 2011	
Recipient and/or Purpose Douglas County Cancer Screening Committee 2880 NW Stewart Parkway, Suite 202 Roseburg, OR 97471 Holiday Giving Program	Tax Status	0 00	3,000 00	0 00	3,000 00	0 00	
\$3,000 00 2011 Douglas County Commission on Children and Families 1036 SE Douglas, Room 7 Roseburg, OR 97470 Asset Building Trainings \$5,000 00 2011	Government Agency	0 00	5,000 00	0 00	5,000 00	0 00	
Douglas County Fire District 2 1290 NE Cedar Roseburg, OR 97470 Holiday Giving Program \$5,000 00 2011	Government Agency	0 00	5,000 00	0 00	5,000 00	0 00	
Douglas County Library Foundation 1409 NE Diamond Lake Blvd Roseburg, OR 97470-0101 General Support \$666 00 2011	509(a)3	0 00	666 00	0 00	666 00	0 00	
Douglas County Library Foundation 1409 NE Diamond Lake Blvd Roseburg, OR 97470-0101 Public Awareness Campaign \$10,000 00 2011	509(a)3	0 00	10,000 00	0 00	10,000 00	0 00	
The Dougy Center PO Box 86852 Portland, OR 97286 <i>General Support</i> \$400 00 2011	501(c)3	0 00	400 00	0 00	400 00	0 00	
Eastern Oregon Regional Arts Council, Inc. P O Box 541 La Grande, OR 97850 <i>Professional Board Development</i> \$1,000 00 2011	509(a)1	0 00	1,000 00	0 00	1,000 00	0 00	
Egyptian Theatre Preservation Association 255 N Broadway Coos Bay, OR 97420 Egyptian Theatre Restoration Project Master Plan \$6,700 00 2011	501(c)(3)	0 00	6,700 00	0 00	6,700 00	0 00	

The Ford Family Foundation



Schedule 10 - Grants & Contributions December 31, 2011

	Beginning Balance Newly Allocated			Amended	Amount Paid	Ending Balance
Recipient and/or Purpose	Tax Status	2011	2011	2011	2011	2011
Elgin Economic Development and Growth Endeavor PO Box 387 Elgin, OR 97827 <i>Opera House Renovation Project</i> \$175,000 00 2011	509(a)l	0 00	175,000 00	0 00	0 00	175,000 00
Emmanuel Episcopal Church PO Box 1028 Coos Bay, OR 97420 Emmanuel Episcopal Preschool General Support 1,200 00 1011	501(c)3	0 00	1,200 00	0 00	1,200 00	0 00
Emmanuel Episcopal Church PO Box 1028 Coos Bay, OR 97420 Emmanuel Episcopal Preschool General Support 11,200 00 011	501(c)3	0 00	1,200 00	0 00	1,200 00	0 00
Ethos Inc N Killingsworth Street Iortland, OR 97217 Ausic Across Oregon Program Expansion 95,000 00 011	501(c)3	0 00	95,000 00	0 00	45,000 00	50,000 00
Cugene Education Fund O Box 1015 Sugene, OR 97440 Irl & Music Science, Literacy 668 00 011	501(c)3	0 00	668 00	0 00	668 00	0 00
Sugene Hearing & Speech Center 500 West 12th Ave ugene, OR 97402 Seneral Support 400 00 011	501(c)3	0 00	400 00	0 00	400 00	0 00
Eugene Symphony Association Inc. 15 West 8th Avenue, Suite 115 Jugene, OR 97401 Seneral Support 800 00 011	509(a)I	0 00	800 00	0 00	800 00	0 00
Eugene Symphony Association Inc. 15 West 8th Avenue, Suite 115 Eugene, OR 97401 <i>Teneral Support</i> 1,666 68 011	509(a)1	0 00	1,666 68	0 00	1,666 68	0 00
Families First of Grant County, Inc. 01 S Canyon Boulevard ohn Day, OR 97845 Parents as Teachers Born to Learn" and Make Parenting A Pleasure" Outreach Project	509(a)l	0 00	0 00	13,788 00	13,788 00	0 00
\$247,851 00 2006				r	The Ford Family Fou	undation 93-60261 Schedule

The Ford Family Foundation Schedule 10 - Grants & Contributions December 31, 2011



Recipient and/or Purpose	Tax Status	Beginning Balance Net 2011	wly Allocated 2011	Amended 2011	Amount Paid 2011	Ending Balance 2011
Family Development Center 300 Jerry's Drive Roseburg, OR 97470-1132 <i>General Support</i> \$20,000 00 2011	501(c)3	0 00	20,000 00	0 00	20,000 00	0 00
Family Development Center 300 Jerry's Drive Roseburg, OR 97470-1132 General Support \$900 00 2011	501(c)3	0 00	900 00	0 00	900 00	0 00
Family Development Center 300 Jerry's Drive Roseburg, OR 97470-1132 Programmatic Funding to Prevent Child Abuse & Neglect \$180,000 00 2011	501(c)3	0 00	180,000 00	0 00	70,000 00	110,000 00
Family Development Center 300 Jerry's Drive Roseburg, OR 97470-1132 Holiday Giving Program \$2,500 00 2011	501(c)3	0 00	2,500 00	0 00	2,500 00	0 00
South Lane Family Nursery PO Box 1207 Cottage Grove, OR 97424 Strategic Business Plan \$5,000 00 2011	509(a)1	0 00	5,000 00	0 00	5,000 00	0 00
Fanconi Anemia Research Fund, Inc. 1801 Willamette Street, Suite 200 Eugene, OR 97401 General Support \$400 00 2011	501(c)3	0 00	400 00	0 00	400 00	0 00
Fanconi Anemia Research Fund, Inc. 1801 Willamette Street, Sutte 200 Eugene, OR 97401 Adult Family Meeting Scholarship (Alex Norris Memorial Scholarship Fund) \$600 00 2011	501(c)3	0 00	600 00	0 00	600 00	0 00
Fanconi Anemia Research Fund, Inc. 1801 Willamette Street, Suite 200 Eugene, OR 97401 Advanced Translational Therapies \$10,000 00 2011	501(c)3	0 00	10,000 00	0 00	10,000 00	0 00

The Ford Family Foundation Schedule 10 - Grants & Contributions December 31, 2011



		December 3				
Recipient and/or Purpose	Tax Status	Beginning Balance New 2011	viy Allocated 2011	Amended 2011	Amount Paid 2011	Ending Balance 2011
Fanconi Anemia Research Fund, Inc. 1801 Willamette Street, Suite 200 Eugene, OR 97401 <i>General Support</i> \$2,000 00 2011	501(c)3	0 00	2,000 00	0 00	2,000 00	0 00
Fanconi Anemia Research Fund, Inc. 1801 Willamette Street, Suite 200 Eugene, OR 97401 General Support \$670 00 2011	501(c)3	0 00	670 00	0 00	670 00	0 00
Fancon Anemia Research Fund, Inc. 1801 Willamette Street, Suite 200 Eugene, OR 97401 General Support \$1,000 00 2011	501(c)3	0 00	1,000 00	0 00	1,000 00	0 00
First Harvest Of Rotary District 5110 PO Box 341 Medford, OR 97501 Strategic Planning & Leadership Training \$2,420 00 2010	501(c)(3)	2,420 00	0 00	0 00	2,420 00	0 00
The FISH of Roseburg PO Box 1162 Roseburg, OR 97470 Holiday Giving Program \$7,300 00 2011	501(c)3 -	0 00	7,300 00	0 00	7,300 00	0 00
The FISH of Roseburg PO Box 1162 Roseburg, OR 97470 Food Pantry Response to Increased Need \$9,000 00 2011	501(c)3	0 00	9,000 00	0 00	0 00	9,000 00
Food for Lane County 770 Bailey Hill Road Eugene, OR 97402 General Support \$500 00 2011	509(a)I	0 00	500 00	0 00	500 00	0 00
Four Rivers Healthy Community Inc. 351 SW 9th Street Ontario, OR 97914 Four Rivers Sustainability Planning \$5,000 00 2011	501(c)3	0 00	5,000 00	0 00	5,000 00	0 00
Friendly Kitchen 1033 NE Post Roseburg, OR 97470 Holiday Giving Program \$3,500 00 2011	501(c)3	0 00	3,500 00	0 00	3,500 00	0 00

he Ford Family Foundation Schedule 10 - Grants & Contributions December 31, 2011



		December 31	, 2011				
Recipient and/or Purpose	Tax Status	Beginning Balance New 2011	iy Allocated 2011	Amended 2011	Amount Paid 2011	Ending Balance 2011	
Friends of La Grande Main Street P O Box 3321 La Grande, OR 97850 Union County Class 3 Gangloff Park Enhancement \$5,000 00 2011	501(c)3	0 00	5,000 00	0 00	0 00	5,000 00	
Friends of the Cornelius Public Library P O Box 145 Cornelius, OR 97113 <i>Planning A New Library</i> \$5,000 00 2011	501(c)(3)	0 00	5,000 00	0 00	5,000 00	0 00	
Friends of the Curry Public Library 94341 3rd Street Gold Beach, OR 97444 North Curry County Class 2 Water Catchment Demonstrations \$5,000 00 2011	509(a)2	0 00	5,000 00	0 00	5,000 00	0 00	
FSG, Inc 20 Park Plaza Suite 320 Boston, MA 02116 <i>Board Training - Nonprofit Financial</i> <i>Model</i> S6,000 00 2010	509(a)2	6,000 00	0 00	0 00	6,000 00	0 00	
Gates Fire District Emergency Services Support PO Box 594 Gates, OR 97346 Gates Fire Hall and Community Center Phase 2 \$100,000 00 2010	501(c)3	100,000 00	0 00	0 00	100,000 00	0 00	
Give A Little P O Box 232 McMinnville, OR 97128 General Support \$400 00 2011	509(a)1	0 00	400 00	0 00	400 00	0 00	
Glass Rail Outfit PO Box 872 Cave Junction, OR 97523-0872 Illinois Valley Jubilee Park Project \$2,250 00 2011	501(c)(3)	0 00	2,250 00	0 00	2,250 00	0 00	
General Conference of Seventh Day Adventists PO Box 48 Glide, OR 97443 <i>Holiday Giving Program</i> \$4,500 00 2011	501(c)3	0 00	4,500 00	0 00	4,500 00	0 00	

The Ford Family Foundation



Schedule 10 - Grants & Contributions December 31, 2011

Amount Paid Ending Balance Beginning Balance Newly Allocated Amended 2011 2011 2011 2011 **Recipient and/or Purpose** Tax Status 2011 509(a)1 0 00 950 00 0 00 950 00 0 00 Grace Chapel 28925 SW Boberg Road Wilsonville, OR 97070 Community Programs - Wilsonville \$950 00 2011 0 00 0 00 4,400 00 0 00 4,400 00 **Grant County** Government 201 S Humbolt Street Agency Canyon City, OR 97820 Grant County Fairgrounds Strategic Plan \$4,400 00 2011 **Grants Managers Network** 501(c)3 0 00 2,500 00 0 00 2,500 00 0 00 1666 K Street, NW Suite 440 Washington, DC 20006 Membership Support \$2,500 00 2011 Grantmakers of Oregon and SW 509(a)1 0 00 6,637 50 0 00 6,637 50 0 00 Washington 425 NW 10th, Suite 400 Portland, OR 97209 Supporting Membership \$6,637 50 2011 4,000 00 0 00 4,000 00 0 00 City of Grass Valley Government 0 00 Agency PO Box 191 Grass Valley, OR 97029 City of Grass Valley Pavilion Restoration Project \$4,000 00 2011 0 00 Greater Jefferson Community Center 501(c)(3) 0 00 4,000 00 0 00 4,000 00 PO Box 355 Jefferson, OR 97352 Rural Marion and Linn County Grant Workshop Series \$4,000 00 2011 International Mountain Bicycling 509(a)1 5,000 00 0 00 0 00 5,000 00 0 00 Association P O Box 584 Oakridge, OR 97463 Oakridge/Westfir Class 2 Salmon Creek Park Bathroom Renovation \$5,000 00 2010 0 00 0 00 3,009 00 3,009 00 0 00 Guardian Care Center Inc 501(c)(3) 431 SE 3rd St Pendleton, OR 97801 Strategic Planning - Capacity Building/Sustainability \$3,009 00 2011

The Ford Family Foundation



Schedule 10 - Grants & Contributions December 31, 2011

Beginning Balance Newly Allocated Amended Amount Paid Ending Balance **Recipient and/or Purpose** Tax Status 2011 2011 2011 2011 2011 Habitat for Humanity Portland/Metro East 501(c)3 0 00 700 00 0 00 700 00 0 00 P O Box 11527 Portland, OR 97211 General Support \$700 00 2011 Hacienda Community Development 501(c)(3) 0 00 45,000 00 0 00 20,000 00 25,000 00 Corporation 5136 NE 42nd Street Portland, OR 97218 Expresiones Afterschool Program Expansion \$45,000 00 2011 Harney County Senior and Community 501(c)(3) 0 00 4,300 00 0 00 4,300 00 0 00 Services Center PO Box 728 Burns, OR 97720 Senior and Community Services Capital and Sustainability Campaign \$4,300 00 2011 Haven From Domestic Violence 0 00 5,000 00 501(c)(3) 0 00 5,000 00 0 00 PO Box 576 The Dalles, OR 97058 Strategic Planning and Board Development \$5,000 00 2011 Healing Reins Therapeutic Riding Center 1,955 00 0 00 501(c)3 0 00 1,955 00 0 00 PO Box 5593 Bend, OR 97708 Fundraising Training \$1,955.00 2011 Heifer Project International 509(a)l 0 00 100 00 0 00 100 00 0 00 1 World Avenue Little Rock, AR 72202 Heifer Project in Ukraine \$100.00 2011 Henderson-Norwester Camp 501(c)3 0 00 0 00 2,000 00 2,000 00 0 00 PO Box 668 Lopez Island, WA 98261 General Support \$2,000 00 2011 High Desert Partnership 501(c)3 0 00 3,209 00 0 00 3,209 00 0 00 PO Box 55 Hines, OR 97738 Collaboration Summit \$3,209 00 2011

The Ford Family Foundation Schedule 10 - Grants & Contributions December 31, 2011



Recipient and/or Purpose	Tax Status	Beginning Balance N 2011	lewly Allocated 2011	Amended 2011	Amount Paid	Ending Balance 2011
Holy Name Catholic Church 22 South Dean Street Coquilie, OR 97423-1838 St Ann & Michael's Food Bank, Capital Improvements \$2,000 00	501(c)3	0 00	2,000 00	0 00	2,000 00	0 00
2011 Holy Name Catholic Church 22 South Dean Street Coquilie, OR 97423-1838 Holiday Food Items for the Poor \$2,000 00 2011	501(c)3	0 00	2,000 00	0 00	2,000 00	0 00
Adopt A Dog Inc 3910 Heron Drive Hood River, OR 97031 Strategic Planning Assistance \$2,080 00 2010	501(c)(3)	2,080 00	0 00	0 00	2,080 00	0 00
Hood River County School District Foundation Inc 1009 Eugene St Hood River, OR 97031 Building the Foundation for Education \$2,250 00 2011	501(c)3	0 00	2,250 00	0 00	2,250 00	0 00
Housing and Community Services Department 725 Summer Street NE, Suite B Salem, OR 97301 <i>Toward One Oregon Book Purchase</i> \$4,600 00 2011	Government Agency	0 00	4,600 00	0 00	4,600 00	0 00
Inner Court Family Center PO Box 111 Paisley, OR 97636 <i>CASA Capacuy Building</i> \$7,500 00 2010	509(a)I	1,500 00	0 00	0 00	1,500 00	0 00
Integral Youth Services PO Box 1385 Klamath Falls, OR 97601 <i>Funding Strategies Training</i> \$2,369 41 2008	509(a)I	0 00	0 00	(5,190 59)	(5,190 59)	0 00
Jackson County Child Abuse Task Force, Inc. 816 West 10th Street Medford, OR 97501 Program Expansion \$150,000 00 2011	509(a)l	0 00	150,000 00	0 00	60,000 00	90,000 00
Janet Zalewski P O Box 1082 Mt Shasta, CA 96067 <i>Ford Community Fellows</i> \$12,000 00 2011	Other	0 00	12,000 00	0 00	12,000 00	0 00

.

The Ford Family Foundation



Schedule 10 - Grants & Contributions

				······		
Recipient and/or Purpose	Tax Status	Beginning Balance 2011	Newly Allocated 2011	Amended 2011	Amount Paid	Ending Balance 2011
Jefferson County Library District 241 SE 7th Street Madras, OR 97741 Board of Directors Development Training \$1,410 00 2010	Government Agency	1,410 00	0 00	0 00	1,410 00	0 00
JPR Foundation, Inc. 1250 Siskiyou Blvd Ashland, OR 97520 General Support \$670 00 2011	501(c)3	0 00	670 00	0 00	670 00	0 00
Junction City/Harrisburg Habitat for Humanity PO Box 171 Junction City, OR 97448-0171 Youth United Program Development \$7,500 00 2011	509(a)1	0 00	7,500 00	0 00	7,500 00	0 00
Kathy Rementeria P O Box 963 Hine, OR 97738 Ford Community Fellows \$12,000 00 2011	Other	0 00	12,000 00	0 00	12,000 00	0 00
Kellogg Fellows Leadership Alliance, Inc. 1420 Ogden Street Denver, CO 80218 General Support \$330 00 2011	501(c)3	0 00	330 00	0 00	330 00	0 00
Kellogg Rural Fire District 15214 Hwy 138 West Oakland, OR 97462 General Support in Memory of Nina Leonard \$50 00 2011	Government Agency	0 00	50 00	0 00	50 00	0 00
Kelly Poe 1178 SW 4th Street #2 Ontario, OR 97914 Ford Community l'ellows \$12,000 00 2011	Other	0 00	12,000 00	0 00	12,000 00	0 00
Kenilworth Presbyterian Church 4028 SE 34th Avenue Portland, OR 97202-3304 <i>Scholarship Fund</i> \$400 00 2011	Non-Profit Organization	0 00	400 00	0 00	400 00	0 00
Kids Intervention & Diagnostic Service Center, Inc 1375 NW Kingston Avenue Bend, OR 97701 <i>KIDS Center Rural Initiative</i> \$100,000 00 2011	501(c)3	0 00	100,000 00	0 00	40,000 00	60,000 00

he Ford Family Foundation



Schedule 10 - Grants & Contributions December 31, 2011

Beginning Balance Newly Allocated Amended Amount Paid Ending Balance Recipient and/or Purpose Tax Status 2011 2011 2011 2011 2011 0 00 (250 00) 1,550 00 509(a)2 0 00 Klamath Wingwatchers Inc 1,800 00 PO Box 251 Klamath Falls, OR 97601 Klamath Falls Klosk Project \$1,550 00 2010 4,800 00 0 00 4,800 00 0 00 La Clinica del Carino Family Health Care 501(c)3 0 00 Center Inc. 849 Pacific Avenue Hood River, OR 97031 Expanding Healthcare Services in Mid-Columbia Gorge Community \$4,800 00 2011 200,000 00 La Pine Park & Recreation District Government 0 00 200,000 00 0 00 0 00 PO Box 664 Agency La Pine, OR 97739 La Pine Community and Teen Center \$200,000 00 2011 0 00 La Pine Park & Recreation Foundation 509(a)l 0 00 50 00 0 00 50 00 P O Box 664 La Pine, OR 97739 Capital Campaign, White School Renovation \$50 00 2011 La Pine Park & Recreation Foundation 509(a)l 0 00 5,000 00 0 00 5,000 00 0 00 P O Box 664 La Pine, OR 97739 La Pine Class 2 New Park Project \$5,000 00 2011 0 00 5,000 00 0 00 5,000 00 0 00 Lake County Resources Initiative 501(c)(3) 100 North D Street, Suite 202 Lakeview, OR 97630 Lakeview All American City Finalist \$5,000.00 2011 0 00 Lake County Resources Initiative 501(c)(3) 0 00 40,000 00 0 00 40,000 00 100 North D Street, Suite 202 Lakeview, OR 97630 Lake County Renewable Energy Development Project

2011 Lane Community College Foundation 509(a)I 0 00 120 00 0 00 120 00 4000 East 30th Avenue Eugene, OR 97405-0640 General Support for KLCC

\$120 00 2011

\$40,000 00

0 00

The Ford Family Foundation



Schedule 10 - Grants & Contributions December 31, 2011

Amount Paid Ending Balance Beginning Balance Newly Allocated Amended Recipient and/or Purpose Tax Status 2011 2011 2011 2011 2011 0.00 2,000 00 0 00 2,000 00 0 00 Las Gaviotas Foundation Inc 501(c)3 955 Open Plains Way Henderson, NV 89002 General Support \$2,000 00 2011 0 00 2,000 00 0 00 2,000 00 0 00 509(a)1 Trustees of the Lawrenceville School PO Box 6125 Lawrenceville, NJ 08648 General Support \$2,000 00 2011 Lewis & Clark College 0 00 10,000 00 0 00 10,000 00 0 00 Government 0615 SW Palatine Hill Road Agency Portland, OR 97219-7899 Bonnie Bronson Fellows 20 Year Exhibition \$10,000 00 2011 0 00 0 00 75,000 00 Liberty Restoration, Inc. 509(a)I 0 00 75,000 00 1203 Commercial Astoria, OR 97103 Liberty Theater Multi-use Convening Facility \$75,000 00 2011 **Coastal Communities Cultural Center** 501(c)3 0 00 500 00 0 00 500 00 0 00 PO Box 752 Lincoln City, OR 97367 General Support \$500 00 2011 Lincoln County Child and Family Day 0 00 2,800 00 0 00 2,800 00 0 00 501(c)(3) **Treatment Center** P O Box 893 Toledo, OR 97391 Olalla-Toledo Community Center Expansion \$2,800 00 2011 Linfield College 501(c)3 0 00 400 00 0 00 400 00 0 00 900 SE Baker Street McMinnville, OR 97128-6894 Pamela Harris Scholarship Fund \$400 00 2011 0 00 400 00 0 00 400 00 0 00 Linfield College 501(c)3 900 SE Baker Street McMinnville, OR 97128-6894 Linfield Chamber Orchestra General Support \$400 00 2011



		December 3				
Recipient and/or Purpose	Tax Status	Beginning Balance New 2011	vly Allocated 2011	Amended 2011	Amount Paid 2011	Ending Balance 2011
Linfield College 900 SE Baker Street McMinnville, OR 97128-6894 Writing Program \$3,400 00 2011	501(c)3	0 00	3,400 00	0 00	3,400 00	0 00
Lower Umpqua Community Center Inc 460 Winchester Avenue Reedsport, OR 97467 Kitchen Fire Suppression System \$935 00 2011	509(a)(1)	0 00	935 00	0 00	935 00	0 00
Loyola University 7214 St Charles Avenue, Box 909 New Orleans, LA 70118 Frohnmayer Legacy Fund \$2,000 00 2011	509(a)1	0 00	2,000 00	0 00	2,000 00	0 00
Lucky Duck Foundation 2683 Via De La Valle Ste G259 Del Mar, CA 92014 <i>General Support</i> \$2,000 00 2011	501(c)3	0 00	2,000 00	0 00	2,000 00	0 00
The Lunch Buddy Mentoring Program 88732 Dawson Road Gearhart, OR 97138 Program Operating Expenses \$6,500 00 2011	501(c)(3)	0 00	6,500 00	0 00	6,500 00 ,	0 00
Marist High School Foundation P O Box 41165 Eugene, OR 97404 <i>Scholarship</i> \$1,000 00 2011	501(c)3	0 00	1,000 00	0 00	1,000 00	0 00
Marist High School Foundation P O Box 41165 Eugene, OR 97404 Kevin Gallagher Scholarship Fund \$200 00 2011	501(c)3	0 00	200 00	0 00	200 00	0 00
Marylhurst Early Education Center, Inc 817 12th Street Oregon City, OR 97045 <i>Outdoor Space & General Support</i> \$3,000 00 2011	509(a)1	0 00	3,000 00	0 00	3,000 00	0 00
Marylhurst University 17600 Pacific Highway Marylhurst, OR 97036 Bonnie Bronson Exhibition - David Eckard Deployment \$5,000 00 2011	509(a)I	0 00	5,000 00	0 00	5,000 00	0 00



	December 51, 2011					
Recipient and/or Purpose	Tax Status	Beginning Balance N 2011	lewly Allocated 2011	Amended 2011	Amount Paid	Ending Balance 2011
Marylhurst University 17600 Pacific Highway Marylhurst, OR 97036 Renovation of the Art Gym at Marylhurst University \$21,000 00 2011	509(a)1	0 00	21,000 00	0 00	21,000 00	0 00
McMinnville School District 40 Education Foundation 1500 NE Baker Street McMinnville, OR 97128 General Support \$400 00 2011	501(c)3	0 00	400 00	0 00	400 00	0 00
Community Dispute Resolution Center, Inc. 33 North Central, Suite 219 Medford, OR 97501 Strategic Planning Process \$4,000 00 2011	509(a)i	0 00	4,000 00	0 00	4,000 00	0 00
Mercy Corps 45 SW Ankeny Portland, OR 97204 Japan Earthquake and Tsunami Relief Effort \$200 00 2011	509(a)1	0 00	200 00	0 00	200 00	0 00
Mercy Foundation, Inc. 2700 Stewart Parkway Roseburg, OR 97348 Douglas County Dental Health Initiative \$66,000 00 2011	501(c)3	0 00	66,000 00	0 00	66,000 00	0 00
Mercy Foundation, Inc. 2700 Stewart Parkway Roseburg, OR 97348 <i>Linus Oaks General Support</i> \$5,000 00 2011	501(c)3	0 00	5,000 00	0 00	5,000 00	0 00
City of Metolius 636 Jefferson Avenue Metolius, OR 97741 <i>Metolius Rail Depot Preservation Project</i> \$5,500 00 2011	Government Agency	0 00	5,500 00	0 00	0 00	5,500 00
Mid-Valley Rehabilitation, Inc. 16700 S Hwy 99 W Amity, OR 97101 <i>Fund for Older Clients</i> \$400 00 2011	501(c)3	0 00	400 00	0 00	400 00	0 00
Molalla Communities That Care P O Box 248 Molalla, OR 97038 <i>Molalla Fox Park Pavilion</i> \$5,000 00 2011	509(a)1	0 00	5,000 00	0 00	5,000 00	0 00
				T	he Ford Family Fou	undation 93-602615



Recipient and/or Purpose	Tax Status	Beginning Balance Newly Allocated s 2011 2011		Amended 2011	Amount Paid 2011	Ending Balance 2011
Monmouth-Independence Community Foundation PO Box 368 Monmouth, OR 97361 General Support \$1,000 00 2011	501(c)3	0 00	1,000 00	0 00	1,000 00	0 00
Monmouth-Independence Community Foundation PO Box 368 Monmouth, OR 97361 <i>General Support</i> \$400 00 2011	501(c)3	0 00	400 00	0 00	400 00	0 00
Family Young Mens Christian Association of Marion & Polk County 1389 Monmouth Street Independence, OR 97351 General Support for Monmouth-Independence YMCA \$500 00 2011	509(a)2	0 00	500 00	0 00	500 00	0 00
Family Young Mens Christian Association of Marion & Polk County 1389 Monmouth Street Independence, OR 97351 General Support for Monmouth/Independence YMCA \$700 00 2011	509(a)2	0 00	700 00	0 00	700 00	0 00
Morrow County PO Box 788 Heppner, OR 97836 Morrow County Backpack Program \$4,400 00 2011	Government Agency	0 00	4,400 00	0 00	4,400 00	0 00
Mount St Marys College 10 Chester Place Los Angeles, CA 90007-2598 Scholarship Fund \$2,600 00 2011	509(a)1	0 00	2,600 00	0 00	2,600 00	0 00
Mt Angel Community Foundation P O Box 881 Mt Angel, OR 97362 Community Building, Mt Angel \$250,000 00 2010	509(a)1	250,000 00	0 00	0 00	250,000 00	0 00
Mt. Emily Safe Center PO Box 146 La Grande, OR 97850 <i>Capacity Building/Stabilization</i> \$46,000 00 2011	509(a)1	0 00	46,000 00	0 00	46,000 00	0 00



		December 3	1, 2011				
Recipient and/or Purpose	Tax Status	Beginning Balance New 2011	wly Allocated 2011	Amended 2011	Amount Paid 2011	Ending Balance 2011	
Muscular Dystrophy Association 1500 Valley River Drive, #300 Eugene, OR 97401 General Support \$50 00 2011	501(c)3	0 00	50 00	0 00	50 00	0 00	
Muscular Dystrophy Association 1500 Valley River Drive, #300 Eugene, OR 97401 General Support \$50 00 2011	501(c)3	0 00	50 00	0 00	50 00	0 00	
Museum of Contemporary Craft 724 NW Davis Street Portland, OR 97209 Laurie Herrick Weaving Yesterday, Today and Tomorrow \$50,000 00 2010	509(a)l	50,000 00	0 00	0 00	50,000 00	0 00	
Music on the Half Shell PO Box 2010 Roseburg, OR 97470 2011 Concei i Series \$10,000 00 2011	501(c)3	0 00	10,000 00	0 00	10,000 00	0 00	
Music on the Half Shell PO Box 2010 Roseburg, OR 97470 General Support \$670 00 2011	501(c)3	0 00	670 00	0 00	670 00	0 00	
Benevolent & Protective Order of Elks PO Box 703 Myrtle Creek, OR 97457 <i>Holiday Giving Program</i> 54,000 00 2011	501(c)3	0 00	4,000 00	0 00	4,000 00	0 00	
City of Myrtle Creek PO Box 940 Myrtle Creek, OR 97457 South Umpqua Memorial Pool Repairs 510,000 00 2011	Government Agency	0 00	10,000 00	0 00	10,000 00	0 00	
City of Myrtle Creek PO Box 940 Myrtle Creek, OR 97457 <i>Holiday Giving Program</i> 55,000 00 2011	Government Agency	0 00	5,000 00	0 00	5,000 00	0 00	
National CASA Association 100 West Harrison Street North Tower Suite 500 Seattle, WA 98119 National CASA Assoc /Launch of Oregon CASA Network 5120,000 00	501(c)3	0 00	455,000 00	(335,000 00)	0 00	120,000 00	
2011				т	he Ford Family Fou	Indation 93-602615 Schedule 1	

he Ford Family Foundation



Schedule 10 - Grants & Contributions December 31, 2011

Amount Paid Ending Balance Beginning Balance Newly Allocated Amended 2011 2011 2011 Recipient and/or Purpose Tax Status 2011 2011 0 00 400 00 0 00 400 00 0 00 The Nature Conservancy, Inc. 509(a)l 821 SE 14th Avenue Portland, OR 97214-2537 General Support \$400 00 2011 5,000 00 0 00 5,000 00 0 00 NeighborImpact 509(a)1 0 00 2303 SW First Street Redmond, OR 97756 Fund Development Planning and Training \$5,000 00 2011 0 00 5,000 00 0 00 509(a)l 0 00 5,000 00 **Neighbors for Kids** PO Box 942 Depoe Bay, OR 97341 Business Plan/Strategic Plan Development \$5,000 00 2011 NeighborWorks Umpqua 0 00 0 00 16,000 00 0 00 16,000 00 501(c)3 605 SE Kane Street Roseburg, OR 97470 Youth DreamSavers IDA - Over 2 Years \$32,000 00 2010 NeighborWorks Umpqua 501(c)3 0 00 200 00 0 00 200 00 0 00 605 SE Kane Street Roseburg, OR 97470 General Support \$200 00 2011 0 00 161,250 00 813,750 00 0 00 975,000 00 NeighborWorks Umpqua 501(c)3 605 SE Kane Street Roseburg, OR 97470 Individual Development Accounts (IDAs) \$975,000 00 2011 0 00 8,280 00 0 00 8,280 00 0 00 NeighborWorks Umpqua 501(c)3 605 SE Kane Street Roseburg, OR 97470 Holiday Giving Program \$8,280 00 2011 300 00 0 00 300 00 0 00 NeighborWorks Umpqua 501(c)3 0 00 605 SE Kane Street Roseburg, OR 97470 General Support \$300.00 2011 0 00 509(a)I 0 00 1,000 00 0 00 1,000 00 Neskowin Chamber Music, Inc. P O Box 1044 Pacific City, OR 97135 General Support \$1,000 00 2011



	<u> </u>	December 3		·····		
Recipient and/or Purpose	Tax Status	Beginning Balance Net 2011	wly Allocated2011	Amended 2011	Amount Paid 2011	Ending Balance 2011
Neskowin Valley School 10005 Slab Creek Road Neskowin, OR 97149 Grant-Writing Workshop \$1,050 00 2011	509(a)l	0 00	1,050 00	0 00	1,050 00	0 00
Network of Oregon Watershed Councils PO Box 10027 Eugene, OR 97440 Oregon Watershed Management Camp \$5,000 00 2011	501(c)(3)	0 00	5,000 00	0 00	5,000 00	0 00
The Next Door Inc. PO Box 661 Hood River, OR 97031 Facility Renovation - Consolidate Agency Services \$150,000 00 2011	509(a)1	0 00	150,000 00	0 00	150,000 00	0 00
Technical Assistance for Community Services 5100 SW Macadam Avenue, Suite 360 Portland, OR 97239 Rural Training Initiative \$5,000 00 2010	501(c)3	5,000 00	0 00	0 00	5,000 00	0 00
Nonprofit Finance Fund 28 Second Street, Suite 600 San Francisco, CA 94105 Boaid Training - Nonprofit Finance Model \$4,500 00 2011	501(c)3	0 00	4,500 00	0 00	4,500 00	0 00
Nonprofit Finance Fund 28 Second Street, Suite 600 San Francisco, CA 94105 Staff Training - Nonprofit Finance Model 515,500 00 2011	501(c)3	0 00	15,500 00	0 00	15,500 00	0 00
North County Recreation District PO Box 207 Nehalem, OR 97131 Youth Programs 550,000 00 1011	Government Agency	0 00	50,000 00	0 00	50,000 00	0 00
North Douglas Betterment PO Box 508 Yoncalla, OR 97499 Yoncalla Elementary School Greenhouse 53,200 00 2011	501(c)(3)	0 00	3,200 00	0 00	3,200 00	0 00
North Lincoln Hospital Foundation PO Box 767 Lincoln City, OR 97367 Samaritan Early Learning Center Construction 100,000 00 011	509(a)3	0 00	100,000 00	0 00	100,000 00	0 00



		December 31, 2011				
Declaration D		Beginning Balance Newly Allocated Tax Status 2011 2011		Amended 2011	Amount Paid 2011	Ending Balance 2011
Recipient and/or Purpose	Tax Status	2011	2011	2011	2011	
Northwest Youth Corps 2621 Augusta Street Eugene, OR 97403 <i>OutDoor Oregon Program Expansion</i> \$120,000 00 2010	509(a)1	60,000 00	0 00	0 00	60,000 00	0 00
Northwestern University 2020 Ridge Avenue, Suite 230 Evanston, IL 60208-4305 School of Communications \$670 00 2011	501(c)3	0 00	670 00	0 00	670 00	0 00
City of Nyssa 301 Main Street Nyssa, OR 97913 <i>Nyssa Library Facility Improvements</i> \$18,500 00 2011	Government Agency	0 00	18,500 00	0 00	18,500 00	0 00
Oakland Booster Club P O Box 665 Oakland, OR 97462 <i>Oakland Community Activity Project</i> <i>(OCAP)</i> \$40,000 00 2011	501(c)3	0 00	40,000 00	0 00	0 00	40,000 00
Oakland Booster Club P O Box 665 Oakland, OR 97462 <i>OCAP Project</i> \$500 00 2011	501(c)3	0 00	500 00	0 00	500 00	0 00
Oakland Booster Club P O Box 665 Oakland, OR 97462 <i>OCAP Project</i> \$300 00 2011	501(c)3	0 00	300 00	0 00	300 00	0 00
Oakland Booster Club P O Box 665 Oakland, OR 97462 <i>Community Facility</i> \$670 00 2011	501(c)3	0 00	670 00	0 00	670 00	0 00
Dakland Booster Club P O Box 665 Dakland, OR 97462 <i>General Support of Stadium Project</i> 5500 00 2011	501(c)3	0 00	500 00	0 00	500 00	0 00
Dakland School District #1 PO Box 390 Dakland, OR 97462 <i>High School Math Books</i> \$100 00 2011	Government Agency	0 00	100 00	0 00	100 00	0 00



Recipient and/or Purpose	Tax Status	Beginning Balance New 2011	wly Allocated 2011	Amended 2011	Amount Paid 2011	Ending Balance 201		
Operation Coquille Inc PO Box 525 Coquille, OR 97423 <i>Aquatic Center Renovation - Coquille</i> \$335,733 00 2010	509(a)2	250,000 00	0 00	85,733 00	335,733 00	0 00		
The Oregon 4-H Foundation, Inc. Dregon State University Extension 19 Ballard Extension Hall Corvallis, OR 97331-3608 Youth Infusion Collaboration 53,964 00	501(c)3	0 00	3,964 00	0 00	3,964 00	0 00		
Dregon Arts Commission 75 Summer Street NE, Suite 200 alem, OR 97301-1284 <i>rt Acquisition Fund</i> 300,000 00 010	Government Agency	285,000 00	0 00	0 00	35,000 00	250,000 00		
Dregon Arts Commission 175 Summer Street NE, Suite 200 Salem, OR 97301-1284 <i>Jnanticipated Opportunity Grants</i> 5250,000 00 1010	Government Agency	225,000 00	0 00	0 00	25,000 00	200,000 00		
Dregon Arts Commission 75 Summer Street NE, Suite 200 alem, OR 97301-1284 <i>Dregon State Capitol Art Collection</i> <i>Catalog</i> 9,668 00 011	Government Agency	0 00	9,668 00	0 00	9,668 00	0 00		
Pregon Children's Foundation MART (Start Making A Reader Today) 01 SW Market Street ortland, OR 97201 Seneral Support for Douglas County 670 00 011	501(c)3	0 00	670 00	0 00	670 00	0 00		
Pregon Coast Arts O Box 112 orth Bend, OR 97459 RCO Arts Visioning Session and Board raining 2,132 00 D11	509(a)I	0 00	2,132 00	0 00	2,132 00	0 00		
Oregon Coast Children's Theatre O Box 538 foledo,, OR 97391 rts in Education & Community Aits nutrative 10,000 00 010	509(a)2	10,000 00	0 00	0 00	10,000 00	0 00		



		December 5				
Recipient and/or Purpose	Tax Status	Beginning Balance Nev 2011	wly Allocated 2011	Amended 2011	Amount Paid 2011	Ending Balance 2011
Oregon Coast Community Action 2110 Newmark Ave Coos Bay, OR 97420 Great Afternoons Afterschool Program Expansion \$120,000 00 2011	501(c)3	0 00	120,000 00	0 00	50,000 00	70,000 00
Oregon Coast Community Action 2110 Newmark Ave Coos Bay, OR 97420 <i>Holiday Giving Program</i> \$16,000 00 2011	501(c)3	0 00	16,000 00	0 00	16,000 00	0 00
Oregon Coast Council of the Arts PO Box 1315 Newport, OR 97365 <i>Coos/Coastal Douglas County Grant</i> <i>Writing Workshop Series</i> \$5,000 00 2011	509(a)1	0 00	5,000 00	0 00	5,000 00	0 00
Oregon Coast Council of the Arts PO Box 1315 Newport, OR 97365 <i>Coastal Oregon Visual Artists' Showcase</i> \$4,333 00 2011	509(a)l	0 00	4,333 00	0 00	4,333 00	0 00
Oregon Commission on Children and Families 530 Center Street, NE, Suite 405 Salem, OR 97301 Planning Together for Oregon CASA \$10,000 00 2010	Government Agency	10,000 00	0 00	0 00	10,000 00	0 00
Oregon Community Foundation 1221 SW Yamhill, Suite 100 Portland, OR 97205 Children's Denial Health Initiative, South Coast \$240,000 00 2010	509(a)I	160,000 00	0 00	0 00	80,000 00	80,000 00
Oregon Community Foundation 1221 SW Yamhill, Suite 100 Portland, OR 97205 OCF Eastern Oregon Training Workshops for Youth-serving Organizations \$8,000 00 2011	509(a)1	0 00	8,000 00	0 00	8,000 00	0 00
Oregon Community Foundation 1221 SW Yamhill, Suite 100 Portland, OR 97205 Community 101- Over 3 Years \$114,000 00 2011	509(a)l	0 00	114,000 00	0 00	38,000 00	76,000 00



· · · · · · · · · · · · · · · · · · ·		December 3	· · · · · · · · · · · · · · · · · · ·	A	Amount David	Endung Balanco
Recipient and/or Purpose	Tax Status	Beginning Balance Ne	2011	Amended 2011	Amount Paid 2011	Ending Balance 2011
Oregon Community Foundation 1221 SW Yamhill, Suite 100 Portland, OR 97205 <i>OPEC Hub Funding</i> \$1,500,000 00 2011	509(a)I	0 00	1,500,000 00	0 00	500,000 00	1,000,000 00
Dregon Community Foundation 221 SW Yamhill, Suite 100 ortland, OR 97205 SPPII-to-OPEC Technical Assistance Grant 36,750 00 011	509(a)l	0 00	36,750 00	0 00	36,750 00	0 00
Dregon Community Foundation 221 SW Yamhill, Suite 100 ortland, OR 97205 <i>dvised Fund - 2011 Payout</i> 4,300,000 00 011	509(a)1	0 00	4,300,000 00	0 00	4,300,000 00	0 00
Dregon Cultural Trust 75 Summer Street NE, Suite 200 ialem, OR 97301 <i>General Support</i> 2,000 00 011	Government Agency	0 00	2,000 00	0 00	2,000 00	0 00
Pregon Cultural Trust 75 Summer Street NE, Suite 200 alem, OR 97301 <i>jenes al Support</i> 2,000 00 211	Government Agency	0 00	2,000 00	0 00	2,000 00-	0 00
Pregon Cultural Trust 75 Summer Street NE, Suite 200 alem, OR 97301 <i>eneral Support</i> 2,000 00 111	Government Agency	0 00	2,000 00	0 00	2,000 00	0 00
Pregon Cultural Trust 75 Summer Street NE, Suite 200 alem, OR 97301 <i>eneral Support</i> 2,000 00 111	Government Agency	0 00	2,000 00	0 00	2,000 00	0 00
Pregon Cultural Trust 75 Summer Street NE, Suite 200 alem, OR 97301 eneral Support 200 00	Government Agency	0 00	200 00	0 00	200 00	0 00
he Dental Foundation of Oregon O Box 2448 /ilsonville, OR 97070-2448 poth Taxi Free Mobile Dental Clinic 100,000 00)]]	501(c)3	0 00	100,000 00	0 00	50,000 00	50,000 00

he Ford Family Foundation



Schedule 10 - Grants & Contributions December 31, 2011

Beginning Balance Newly Allocated Amended Amount Paid Ending Balance **Recipient and/or Purpose** Tax Status 2011 2011 2011 2011 2011 0 00 700 00 0 00 700 00 0 00 Oregon Food Bank Inc. 501(c)3 PO Box 55370 Portland, OR 97238-5370 General Support \$700 00 2011 0 00 0 00 0 00 Oregon Health and Science University 501(c)3 2,000 00 2,000 00 Foundation 1121 SW Salmon Street, Suite 200 Portland, OR 97205 Cardio Research \$2,000 00 2011 **Oregon Health and Science University** 501(c)3 0 00 668 00 0 00 668 00 0 00 Foundation 1121 SW Salmon Street, Suite 200 Portland, OR 97205 Knight Cancer Institute \$668 00 2011 **Oregon Health and Science University** 501(c)3 0 00 4,000 00 0 00 0 00 4,000 00 Foundation 1121 SW Salmon Street, Suite 200 Portland, OR 97205 General Support \$4,000 00 2011 Oregon Lions Sight and Hearing 501(c)3 0 00 150,000 00 0 00 75,000 00 75,000 00 Foundation 1010 NW 22nd Avenue #144 Portland, OR 97210 Mobile Health Screening in Rural Oregon Schools \$150,000 00 2011 **Oregon Mozart Players** 509(a)l 0 00 668 00 0 00 668 00 0 00 PO Box 11474 Eugene, OR 97440 General Support \$668 00 2011 **Oregon Progress Forum** 501(c)3 0 00 10,000 00 0 00 0 00 10,000 00 333 SE 2nd Avenue Portland, OR 97214 Next Generation of Oregon Engagement Project \$10,000 00 2011 **Oregon Public Broadcasting** 501(c)3 0 00 500 00 0 00 500 00 0 00 7140 SW Macadam Avenue Portland, OR 97219-3099 General Support \$500 00 2011



December 31, 2011

December 31, 2011								
Recipient and/or Purpose	Tax Status	Beginning Balance Ner 2011	wly Allocated 2011	Amended 2011	Amount Paid 2011	Ending Balance 2011		
Oregon Public Broadcasting 7140 SW Macadam Avenue Portland, OR 97219-3099 General Support \$700 00 2011	501(c)3	0 00	700 00	0 00	700 00	0 00		
Oregon Public Broadcasting 7140 SW Macadam Avenue Portland, OR 97219-3099 <i>General Support</i> \$500 00 2011	501(c)3	0 00	500 00	0 00	500 00	0 00		
Oregon Public Broadcasting 7140 SW Macadam Avenue Portland, OR 97219-3099 Facilitation for SOP1V - OPB Board-to-Board Strategic Discussion \$5,000 00 2011	501(c)3	0 00	5,000 00	0 00	0 00	5,000 00		
Oregon State Police Foundation Inc P O Box 2074 Salem, OR 97308 <i>General Support</i> \$400 00 2011	509(a)I	0 00	400 00	0 00	400 00	0 00		
Oregon State University Family Policy Program 202 Bates Family Study Center Corvallis, OR 97331-5151 Early Childhood Leadership Directions \$47,014 55 2008	Government Agency	0 00	0 00	(1,145 45)	(1,145 45)	0 00		
Oregon Student Assistance Commission 1500 Valley River Drive, Suite 100 Eugene, OR 97401-2185 ASPIRE Program Focus in Eastern Oregon \$150,000 00 2011	Government Agency	0 00	1 50,000 00	0 00	75,000 00	75,000 00		
Oregon Symphony Association 921 SW Washington, Suite 200 Portland, OR 97205-2800 General Support \$700 00 2011	509(a)i	0 00	700 00	0 00	700 00	0 00		
Oregon Symphony Association 921 SW Washington Suite 200 Portland, OR 97205-2800 General Support \$4,000 00 2011	509(a)1	0 00	4,000 00	0 00	4,000 00	0 00		
Boy Scouts of America 2525 Martin Luther King Jr Blvd Eugene, OR 97401-5898 General Support \$1,200 00 2011	509(a)I	0 00	1,200 00	0 00	1,200 00	0 00		

2011



	Beginning Balance Newly Allocated			Amended	Ending Balance	
Recipient and/or Purpose	Tax Status	2011	2011	2011	Amount Paid	201
Oregon Trail Library District PO Box 107 Boardman, OR 97818 New Public Library at Irrigon \$250,000 00 2008	Government Agency	250,000 00	0 00	0 00	0 00	250,000 00
Dregon University System PO Box 3175 Eugene, OR 97403 FORD GEAR UP 54,740,175 00 2010	Government Agency	4,740,175 00	0 00	0 00	830,480 00	3,909,695 00
Dregon Wildlife Heritage Foundation PO Box 30406 Portland, OR 97294-3406 General Support 17,000 00	509(a)1	0 00	7,000 00	0 00	7,000 00	0 00
Dur Coastal Village Foundation, Inc P O Box 108 Yachats, OR 97498 South Lincoln County Class 3 Community Garden Enhancements 55,000 00 2011	509(a)1	0 00	5,000 00	0 00	5,000 00	0 00
ur Lady of Malıbu 525 Winter Canyon Road Ialibu, CA 90265 <i>cholarship/Education Project</i> 4,000 00 011	Other	0 00	4,000 00	0 00	4,000 00	0 00
acific International Livestock Exposition foundation 380 NE Pettibone Drive forvallis, OR 97330 elt Buckles/Showmanship wards/Promotion/Special Needs 2,000 00	509(a)2	0 00	2,000 00	0 00	2,000 00	0 00
actfic Northwest College of Art 241 NW Johnson ortland, OR 97209 onnie Bronson A Retrospective 5,000 00 011	509(a)I	0 00	5,000 00	0 00	5,000 00	0 00
actic Northwest College of Art 241 NW Johnson ortland, OR 97209 ighting Improvements for Swigert iommons and Gallery 214 10,000 00 D11	509(a)1	0 00	10,000 00	0 00	10,000 00	0 00



Ending Balance

2011

0 00

0 00

0 00

December 31, 2011

		Beginning Balance Net	-	Amended	Amount Paid
Recipient and/or Purpose	Tax Status	2011	2011	2011	2011
Pacific Northwest College of Art 1241 NW Johnson Portland, OR 97209 Scholarship Fund \$680 00 2011	509(a)I	0 00	680 00	0 00	680 00
Pacific Northwest College of Art 1241 NW Johnson Portland, OR 97209 2011 PNCA Faculty Biennial \$17,000 00 2011	509(a)1	0 00	17,000 00	0 00	17,000 00
Pacific Northwest College of Art 1241 NW Johnson Portland, OR 97209 Scholarship Fund \$1,000 00 2011	509(a)1	0 00	1,000 00	0 00	1,000 00

Scholarship Fund \$1,000 00 2011						
Partnership to End Poverty PO Box 147 Redmond, OR 97756 <i>Thurd Annual High Desert Resource</i>	509(a)I	0 00	2,500 00	0 00	2,500 00	0 00

Conference \$2,500 00 2011						
Peace Village, Inc. PO Box 2635 Eugene, OR 97402 General Support \$400 00 2011	· 501(c)3	0 00	400 00	0 00	400 00	0 00
Philanthropy Northwest 2101 Fourth Avenue, Suite 650 Seattle, WA 98121 Supporting Membership \$17,905 00 2011	501(c)3	0 00	17,905 00	0 00	17,905 00	0 00
Philanthropy Northwest 2101 Fourth Avenue, Suite 650 Seattle, WA 98121 General Support \$670 00 2011	501(c)3	0 00	670 00	0 00	670 00	0 00
Philomath Downtown Association Inc PO Box 864 Philomath, OR 97370 Philomath Class 3 Flavor of Philomath Mural Project \$1,118 00	501(c)3	0 00	1,118 00	0 00	0 00	1,118 00

2011 Philomath School District #17J Government 0 00 33,281 00 1620 Applegate Street Agency Philomath, OR 97370 Clemens Community Pool Maintenance Project \$33,281.00 2011

0 00

33,281 00

0 00



		December 51					
Recipient and/or Purpose	Tax Status	Beginning Balance New 2011	ly Allocated 2011	Amended 2011	Amount Paid 2011	Ending Balance 2011	
Pine Eagle Economic Development Corporation 37566 Woods Lane Richland, OR 97870 Richland School Multi-Use Conversion Project \$45,000 00 2010	501(c)3	45,000 00	0 00	0 00	45,000 00	0 00	
A Place of Hope P O Box 162 Rıddle, OR 97469 Strategic, Business Plan and Board Development \$4,506 00 2011	501(c)(3)	0 00	4,506 00	0 00	4,506 00	0 00	
Policy Consensus Initiative Inc PO Box 1762 Portland, OR 97207 Engaging Oregonians The Citizen Cabinet Project \$10,000 00 2011	501(c)(3)	0 00	10,000 00	0 00	10,000 00	0 00	
Portland Art Museum 1219 SW Park Avenue Portland, OR 97205 Bonnie Bronson In Recognition of the 20th Anniversary of the Bonnie Bronson Award \$1,000 00 2011	509(a)1	0 00	1,000 00	0 00	1,000 00	0 00	
Portland Art Museum 1219 SW Park Avenue Portland, OR 97205 Oregon Art Storage Optimization \$22,000 00 2011	509(a)1	0 00	22,000 00	0 00	22,000 00	0 00	
Portland State University Foundation PO Box 243 Portland, OR 97207-0243 <i>City Solutions Pilot Program Pendleton</i> \$10,000 00 2011	509(a)I	0 00	10,000 00	0 00	10,000 00	0 00	
Powers Church of God PO Box 503 Powers, OR 97466 <i>Holiday Giving Program</i> \$1,200 00 2011	501(c)3	0 00	1,200 00	0 00	1,200 00	0 00	
Greater Prairie City Community Association PO Box 758 Prairie City, OR 97869 Strategic and Sustainability Planning \$5,000 00 2011	501(c)(3)	0 00	5,000 00	0 00	5,000 00	0 00	



December 31, 2011										
Recipient and/or Purpose	B Tax Status	eginning Balance New 2011	ly Allocated 2011	Amended 2011	Amount Paid 2011	Ending Balance 2011				
Prayer Rock Academy P O Box 5 Umpqua, OR 97486 General Support \$410 00 2011	501(c)3	0 00	410 00	0 00	410 00	0 00				
Prayer Rock Academy P O Box 5 Umpqua, OR 97486 General Support \$1,800 00 2011	501(c)3	0 00	1,800 00	0 00	1,800 00	0 00				
Reed Institute 3203 SE Woodstock Boulevard Portland, OR 97202-8199 General Support \$4,000 00 2011	509(a)l	0 00	4,000 00	0 00	4,000 00	0 00				
Reed Institute 3203 SE Woodstock Boulevard Portland, OR 97202-8199 Bonnie Bronson Fellowship's 20th Anniversary Celebration \$5,000 00 2011	509(a)1	0 00	5,000 00	0 00	5,000 00	0 00				
City of Reedsport 451 Winchester Avenue Reedsport, OR 97467 <i>Reedsport Branch Library Renovation</i> \$50,000 00 2010	Government Agency	50,000 00	0 00	- 0 00	50,000 00	0 00				
Relief Nursery, Inc. 1720 W 25th Avenue Eugene, OR 97405 General Support \$400 00 2011	501(c)3	0 00	400 00	0 00	400 00	0 00				
Riverbend Live! PO Box 2438 Winston, OR 97496 Summer Concert Series and Youth Theater \$5,000 00 2011	509(a)l	0 00	5,000 00	0 00	5,000 00	0 00				
Rogue Valley Art Association 40 South Bartlett Street Medford, OR 97501 Updated Gallery Lighting Fixtures \$1,000 00 2011	509(a)2	0 00	1,000 00	0 00	1,000 00	0 00				
Rogue Valley Art Association 40 South Bartlett Street Medford, OR 97501 Men Going to Pieces Exhibition and Documentary Brochure \$2,000 00 2011	509(a)2	0 00	2,000 00	0 00	2,000 00	0 00				



chedule 10 - Grants & Contributio December 31, 2011

		December :	31, 2011			
Recipient and/or Purpose	Tax Status	Beginning Balance Ne 2011	ewly Allocated 2011	Amended	Amount Paid 2011	Ending Balance 2011
Roseburg Hometown 4th of July Fireworks Inc P O Box 1351 Roseburg, OR 97470-1351 2011 Support \$50 00 2011	509(a)!	0 00	50 00	0 00	50 00	0 00
Douglas County School District #4 1419 NW Valley View Drive Roseburg, OR 97471 <i>Middle School Challenge for Change</i> \$47,535 00 2011	Government Agency	0 00	47,535 00	0 00	15,845 00	31,690 00
Roseburg Rescue Mission, Inc. PO Box 1937 Roseburg, OR 97470 Holiday Giving Program \$2,325 00 2011	501(c)3	0 00	2,325 00	0 00	2,325 00	0 00
Roseburg Rescue Mission, Inc. PO Box 1937 Roseburg, OR 97470 Meals \$100 00 2011	501(c)3	0 00	100 00	0 00	100 00	0 00
Roseburg Soccer Association 1030 W Harvard Ave PMB 5228 Roseburg, OR 97471 Program Maintenance Improvement and Expansion \$4,662 00 2010	509(a)2	4,662 00	0 00	0 00	4,662 00	0 00
City of Roseburg 900 SE Douglas Avenue Roseburg, OR 97470-3396 <i>Police Department K-9 Unit Dog Purchase</i> \$200 00 2011	Government Agency	0 00	200 00	0 00	200 00	0 00
City of Roseburg 900 SE Douglas Avenue Roseburg, OR 97470-3396 <i>Police Department K-9 Unit Dog Purchase</i> \$50 00 2011	Government Agency	0 00	50 00	0 00	50 00	0 00
City of Roseburg 900 SE Douglas Avenue Roseburg, OR 97470-3396 <i>Police Department K-9 Unit Dog Purchase</i> \$50 00 2011	Government Agency	0 00	50 00	0 00	50 00	0 00
C ity of Roseburg 900 SE Douglas Avenue Roseburg, OR 97470-3396 Police Department K-9 Unit Dog Purchase \$100 00 2011	Government Agency	0 00	100 00	0 00	100 00	0 00



bedule 10 - Grants & Contributio December 31, 2011

					· · · · ·		
	Beginning Balance Newly Allocated			Amended	Amount Paid	-	
Recipient and/or Purpose	Tax Status	2011	2011	2011	2011	2011	
City of Roseburg 900 SE Douglas Avenue Roseburg, OR 97470-3396 Roseburg Police Department K-9 Unit \$3,500 00	Government Agency	0 00	3,500 00	0 00	3,500 00	0 00	
2011 Safari Game Search Foundation, Inc. dba Wildlife Safari PO Box 1600 Winston, OR 97496-0231 General Support \$10,000 00 2011	501(c)3	0 00	10,000 00	0 00	10,000 00	0 00	
Safarı Game Search Foundation, Inc. dba Wildlife Safarı PO Box 1600 Winston, OR 97496-0231 <i>General Support</i> \$780 00 2011	501(c)3	0 00	780 00	0 00	780 00	0 00	
Safari Game Search Foundation, Inc. dba Wildlife Safari PO Box 1600 Winston, OR 97496-0231 General Support \$402 00 2011	501(c)3	0 00	402 00	0 00	402 00	0 00	
Safe Haven Maternity Home PO Box 1822 Roseburg, OR 97470 Shelter Bed Nights \$25,000 00 2011	501(c)3	0 00	25,000 00	0 00	25,000 00	0 00	
Safe Haven Maternity Home PO Box 1822 Roseburg, OR 97470 General Support \$100 00 2011	501(c)3	0 00	100 00	0 00	100 00	0 00	
Supporting Access To Independent Living 975 Oak St Ste 1050 Eugene, OR 97401 General Support \$50 00 2011	501(c)3	0 00	50 00	0 00	50 00	0 00	
Salem Art Association 600 Mission Street SE Salem, OR 97302 Bush Barn Improvements Project - Track Lighting \$12,000 00 2011	509(a)1	0 00	12,000 00	0 00	12,000 00	0 00	



hedule 10 - Grants & Contribution December 31, 2011

		December 3				
Recipient and/or Purpose	Tax Status	Beginning Balance Nev 2011	wiy Allocated 2011	Amended 2011	Amount Paid 2011	Ending Balanc 201
Salem Art Association 600 Mission Street SE Salem, OR 97302 2011-2012 Sculpture Initiative \$5,000 00 2011	509(a)1	0 00	5,000 00	0 00	5,000 00	0 00
Salvation Army PO Box 3537 Coos Bay, OR 97420-0418 Holiday Giving Program \$10,000 00 2011	501(c)3	0 00	10,000 00	0 00	10,000 00	0.00
Salvation Army of Roseburg PO Box 187 Roseburg, OR 97470-0034 <i>Holiday Giving Program</i> \$10,000 00 2011	501(c)3	0 00	10,000 00	0 00	10,000 00	0.00
The Salvation Army 180 E Ocean Blvd, Suite 500 Long Beach, CA 90802 <i>General Support</i> \$400 00 2011	501(c)3	0 00	400 00	0 00	400 00	0 00
City of Sandy Public Library PO Box 578 Sandy, OR 97055 <i>Community Room Addition/Renovation</i> \$247,000 00 2011	Government Agency	0 00	247,000 00	0 00	247,000 00	0 00
Sanford Health Foundation PO Box 5039 Sioux Falls, SD 57117-5039 Pediatric Care Facility for Klamath Basin/Siskiyou County \$500,000 00 2010	501(c)(3)	500,000 00	0 00	0 00	500,000 00	0 00
Sang-ah Choi 18387 SW Santoro Drive Beaverton, OR 97007 Hallie Ford Fellow in the Visual Arts 525,000 00 2011	Other	0 00	25,000 00	0 00	25,000 00	0 00
Santiam Christian Schools 7220 NE Arnold Avenue Corvallis, OR 97330-9443 <i>New Building Library, Community Building Project</i> 528,666 00 2011	509(a)1	0 00	28,666 00	0 00	28,666 00	0 00
Santiam Christian Schools 7220 NE Arnold Avenue Corvallis, OR 97330-9443 Phase II & III High School Expansion General Support - Anthony Baugher to Direct - 525,000 00 2011	509(a)1	0 00	25,000 00	0 00	25,000 00 he Ford Family Fou	0.00



December 31, 2011									
Recipient and/or Purpose	B Tax Status	eginning Balance New 2011	viy Allocated 2011	Amended 2011	Amount Paid 2011	Ending Balanc 201			
Saving Grace Inc. PO Box 803 Winchester, OR 97495 General Support 5200 00 2011	509(a)2	0 00	200 00	0 00	200 00	0 00			
Saving Grace Inc. PO Box 803 Winchester, OR 97495 Dog and Cat Food, in Memory of Nancy Smith 1670 00	509(a)2	0 00	670 00	0 00	670 00	0 00			
Saving Grace Inc. 20 Box 803 Winchester, OR 97495 General Support 5100 00 011	509(a)2	0 00	100 00	0 00	100 00	0 00			
Cott Valley Unified School District O Box 687 ort Jones, CA 96032 Community Climbing Wall and Parcourse 10,000 00 011	Government Agency	0 00	10,000 00	0 00	10,000 00	0 00			
eashore Family Literacy O Box 266 Valdport, OR 97394 <i>ireen Bike Program</i> 50 00 011	509(a)2	0 00	50 00	0 00	50 00	0 00			
Ilverton Together, Inc. O Box 114 Ilverton, OR 97381 <i>each and Teach</i> 250,520 00 006	509(a)I	0 00	0 00	25,000 00	25,000 00	0 00			
iskuyou Community Health Center O Box 1850 'ave Junction, OR 97523 <i>roject Baby Check</i> 120,000 00 010	501(c)3	70,000 00	0 00	0 00	40,000 00	30,000 00			
iskiyou Community Services Council 10 N Mt Shasta Boulevard, Suite 7 1t Shasta, CA 96067 iskiyou County Enhancing the Skills of arents 258,429 00 206	501(c)3	0 00	0 00	21,612 00	21,612 00	0 00			
skiyou Community Services Council 10 N Mt Shasta Boulevard, Suite 7 It Shasta, CA 96067 oliday Giving Program 5,000 00 J11	501(c)3	0 00	6,000 00	0 00	6,000 00	0 00			



		December 51, 2011						
		Beginning Balance Newl	y Allocated	Amended	Amount Paid	Ending Balance		
Recipient and/or Purpose	Tax Status	2011	2011	2011	2011	2011		
			· · · · · · · · · · · · · · · · · · ·					
Siskiyou County Job Council 1512 S Oregon Street Yreka, CA 96097	501(c)3	0 00	4,800 00	0 00	4,800 00	0 00		
Tourism Marketing Strategy for Siskiyou County \$4,800 00 2011								
Yreka Family YMCA Inc. 350 Foothill Drive Yreka, CA 96097 Holiday Giving Program \$1,500 00 2011	501(c)3	0 00	1,500 00	0 00	1,500 00	0 00		
Siskiyou Food Assistance Corporation 298 Main Street Weed, CA 96094 <i>Holiday Giving Program</i> \$9,000 00 2011	501(c)3	0 00	9,000 00	0 00	9,000 00	0 00		
Siskiyou Opportunity Center PO Box 304 Mt Shasta, CA 96067 South Siskiyou County Class 2 Mt Shasta Recycling Bins \$1,863 00 2011	501(c)3 -	0 00	1,863 00	0 00	1,863 00	0 00		
Sisters Folk Festival PO Box 3500, PMB 304 Sisters, OR 97759 Strategic and Fund Development Planning \$4,500 00 2011	501(c)3	0 00	4,500 00	0 00	0 00	4,500 00		
Sisters Park and Recreation District PO Box 2215 Sisters, OR 97759 Strategic Recreation and Fund Development Plan \$5,000 00 2011	Government Agency	0 00	5,000 00	0 00	5,000 00	0 00		
Neskow in Coast Foundation PO Box 65 Otis, OR 97368 Artists in Residence 2010 - Over 2 Years \$40,000 00 2010	509(a)2	20,000 00	0 00	0 00	20,000 00	0 00		
Suslaw Regional Aquatic Center PO Box 291 Mapleton, OR 97453 Strategic Planning & Sustainability Planning \$5,000 00 2011	509(a)1	0 00	5,000 00	0 00	5,000 00	0 00		



		Beginning Balance Ne	ewly Allocated	Amended	Amount Paid	Ending Balance
Recipient and/or Purpose	Tax Status	2011	2011	2011	2011	2011
Siuslaw Regional Aquatic Center PO Box 291 Mapleton, OR 97453 Florence Class 3 Revitalize Mapleton Outdoor Basketball Facility \$5,000 00 2011	509(a)1	0 00	5,000 00	0 00	5,000 00	0 00
Sky Lakes Medical Center Foundation 2865 Daggett Avenue Klamath Falls, OR 97601 Klamath-Lake Child Abuse Prevention & Intervention Programs \$220,000 00 2011	501(c)3	0 00	220,000 00	0 00	95,000 00	125,000 00
South Benton Community Enhancement Association 25184 Webster Ave Monroe, OR 97456-9782 Library and Community Center Construction \$250,000 00 2011	501(c)3	0 00	250,000 00	0 00	250,000 00	0 00
South Benton Community Enhancement Association 25184 Webster Ave Monroe, OR 97456-9782 South Benton County Monroe Street Banners \$3,819 00	501(c)3	0 00	3,819 00	0 00	3,819 00	0 00
2011		5,000 00				5,000 00
South Benton Community Enhancement Association 25184 Webster Ave Monroe, OR 97456-9782 Art in the Park \$10,000 00 2011	501(c)3	0 00	10,000 00	0 00	10,000 00	0 00
South Coast Business Employment Corporation PO Box 1118 Coos Bay, OR 97420 <i>General - memorial</i> \$100 00 2011	509(a)1	0 00	100 00	0 00	100 00	0 00



		December				
Recipient and/or Purpose	Tax Status	Beginning Balance 1 2011	Newly Allocated 2011	Amended 2011	Amount Paid 2011	Ending Balance 2011
Southern Oregon Association of Christian Churches P O Box 317 Winston, OR 97496 Little River Christian Camp, Ed Sanders Memorial \$100 00 2011	509(a)I	0 00	100 00	0 00	100 00	0 00
Southern Oregon Association of Christian Churches P O Box 317 Winston, OR 97496 Little River Christian Camp General Support \$860 00 2011	509(a)I	0 00	860 00	0 00	860 00	0 00
Southern Oregon Child and Family Council, Inc. PO Box 3697 Central Point, OR 97502 Listo Family Literacy Program in White City \$45,000 00 2011	501(c)3	0 00	45,000 00	0 00	25,000 00	20,000 00
Southern Oregon Child Study and Treatment Center 1836 Fremont Street Ashland, OR 97520 <i>Program Expansion</i> \$10,000 00 2010	501(c)3	10,000 00	0 00	0 00	10,000 00	0 00
Southern Oregon Land Conservancy Inc PO Box 954 Ashland, OR 97520 Board & Staff Fundraising Training & Consultation \$4,960 00 2011	501(c)(3)	0 00	4,960 00	0 00	4,960 00	0 00
Southern Oregon Public Television, Inc. P O Box 4688 Medford, OR 97501 General Support \$670 00 2011	509(a)1	0 00	670 00	0 00	670 00	0 00
Southwest Colorado Mental Health Center Inc P O Box 1328 Durango, CO 81302 General Support of Empowerment Center \$50 00 2011	509(a)i	0 00	50 00	0 00	50 00	0 00
Southwestern Oregon Community College 1988 Newmark Avenue Coos Bay, OR 97420 <i>The New Curry Campus</i> \$300,000 00 2011	Government Agency	0 00	300,000 00	0 00	300,000 00	0 00



December 31, 2011								
Recipient and/or Purpose	Tax Status	Beginning Balance New 2011	ly Allocated 2011	Amended 2011	Amount Paid 2011	Ending Balanc 201		
Special Olympics Oregon Inc. 5901 SW Macadam Avenue, Suite 200 Portland, OR 97239 Douglas County Special Olympics Walk-a-thon \$50 00 2011	509(a)1	0 00	50 00	0 00	50 00	0 00		
Special Olympics Oregon Inc. 5901 SW Macadam Avenue, Suite 200 Portland, OR 97239 Douglas County Special Olympics Walk-a-thon \$50 00 2011	509(a)I	0 00	50 00	0 00	50 00	0.00		
Spondylitis Association of America P O Box 5872 Sherman Oaks, CA 91413 <i>General Support</i> \$400 00 2011	501(c)3	0 00	400 00	0 00	400 00	0 00		
Ci ty of Spray PO Box 83 Spray, OR 97874 S <i>pray Pioneer Museum Porch</i> \$5,000 00 2011	Government Agency	0 00	5,000 00	0 00	5,000 00	0 00		
Habitat for Humanity Springfield/Eugene 210 Oak Patch Road Eugene, OR 97402 <i>Vomen Build Project</i> 60 00 011	501(c)3	0 00	60 00	0 00	60 00	0.00		
Habitat for Humanity Springfield/Eugene 210 Oak Patch Road Eugene, OR 97402 <i>Springfield - Eugene Habitat</i> 400 00 011	501(c)3	0 00	400 00	0 00	400 00	0 00		
labitat for Humanity Springfield/Eugene 210 Oak Patch Road Sugene, OR 97402 <i>wilding Project</i> 600 00 011	501(c)3	0 00	600 00	0 00	600 00	0 00		
31 Francis Community Kitchen 31 West Fir Avenue autherlin, OR 97479 <i>31 Francis Community Kitchen Freezer</i> <i>Beplacement</i> 3,000 00 010	501(c)3	3,000 00	0 00	0 00	3,000 00	0 00		
it. Francis Community Kitchen 31 West Fir Avenue Sutherlin, OR 97479 <i>General Support, Kitchen and Meals</i> 100 00 011	501(c)3	0 00	100 00	0 00	100 00	0 00		
				Th	e Ford Family Fou	Indation 93-6026		



Recipient and/or Purpose	Tax Status	Beginning Balance Nev 2011	wiy Allocated 2011	Amended 2011	Amount Paid 2011	Ending Balance 2011
Archdiocese of Portland in Oregon 800 West Stanton Street Roseburg, OR 97471 Holiday Giving Program \$2,000 00 2011	501(c)3	0 00	2,000 00	0 00	2,000 00	0 00
St. Marys Home 16535 SW Tualatın Valley Hwy Beaverton, OR 97006-5143 <i>General Support</i> \$400 00 2011	501(c)3	0 00	400 00	0 00	400 00	0 00
St. Marys Home 16535 SW Tualatın Valley Hwy Beaverton, OR 97006-5143 <i>General Support</i> \$2,000 00 2011	501(c)3	0 00	2,000 00	0 00	2,000 00	0 00
St. Marys Home 16535 SW Tualatın Valley Hwy Beaverton, OR 97006-5143 <i>General Support</i> \$670 00 2011	501(c)3	0 00	670 00	0 00	670 00	0 00
St. Vincent de Paul Society of Lane County, Inc. PO Box 24608 Eugene, OR 97402 <i>General Support</i> \$400 00 2011	509(a)I	0 00	400 00	0 00	400 00	0 00
St. Vincent de Paul Society of Lane County, Inc. PO Box 24608 Eugene, OR 97402 <i>Oakridge Service Center</i> \$45,000 00 2011	509(a)1	0 00	45,000 00	0 00	45,000 00	0 00
Leland Stanford Jr. University PO Box 5069 Stanford, CA 94309 <i>General Support</i> 52,000 00 2011	509(a)1	0 00	2,000 00	0 00	2,000 00	0 00
Stephen Hayes 3705 SE 11th Avenue Portland, OR 97202 Hallie Ford Fellow in the Visual Arts 525,000 00 2011	Other	0 00	25,000 00	0 00	25,000 00	0 00
Stoveteam International P O Box 51025 Sugene, OR 97405 General Support 4000 00 4011	509(a)1	0 00	400 00	0 00	400 00	0 00



		Beginning Balance Ne	wiy Allocated	Amended	Amount Paid	Ending Balance	
Recipient and/or Purpose	Tax Status	2011	2011	2011	2011	2011	
Strengthening Rural Families P O Box 1528 Philomath, OR 97370 Rural Benton County Promise Project \$35,000 00 2011	509(a)i	0 00	35,000 00	0 00	0 00	35,000 00	
Sutherlin School District #130 531 East Central Sutherlin, OR 97479 Woods Program \$1,000 00 2011	Government Agency	0 00	1,000 00	0 00	1,000 00	0 00	
Sweet Home Community Foundation P O Box 24 Sweet Home, OR 97386 East Linn County Class 3 Foster Lake Trail Improvement \$3,279 26 2010	509(a)}	0 00	0 00	(1,720 74)	(1,720 74)	0 00	
Sweet Home School District #55 1920 Long Street Sweet Home, OR 97386 <i>Outdoor School</i> \$5,000 00 2010	Government Agency	5,000 00	0 00	0 00	5,000 00	0 00	
Temporary Help in Emergency House Inc. 745 Koos Bay Blvd Coos Bay, OR 97420 <i>Holiday Giving Program</i> \$1,500 00 2011	- 501(c)3	0 00	1,500 00	0 00	1,500 00	0 00	
Ten Rivers Food Web PO Box 2680 Corvallis, OR 97339 <i>Development of Fundraising Strategy and</i> <i>Action Plan</i> \$2,685 00 2011	501(c)(3)	0 00	2,685 00	0 00	2,685 00	0 00	
County of Tillamook 201 Laurel Avenue Tillamook, OR 97141 <i>4-H Livestock Pavilion</i> \$200,000 00 2011	Government Agency	0 00	200,000 00	0 00	200,000 00	0 00	
County of Tillamook 201 Laurel Avenue Tillamook, OR 97141 <i>NCHC Project</i> \$500 00 2011	Government Agency	0 00	500 00	0 00	500 00	0 00	



		Beginning Balance New	viy Allocated	Amended	Amount Paid	Ending Balance
Recipient and/or Purpose	Tax Status	2011	2011	2011	2011	201
Tillamook County Pioneer Museum Foundation 2106 Second Street Tillamook, OR 97141 Tillamook Class 3 Kilchis Point Trailhead Project \$3,100 00 2010	509(a)1	3,100 00	0 00	0 00	3,100 00	0 00
Touching Our Community Inc PO Box 1027 Jefferson, OR 97352 <i>K- 8 After School Programs</i> \$10,000 00 2011	501(c)3	0 00	10,000 00	0 00	10,000 00	0 00
The Treva Hoffman Foundation For Breast Cancer Reserach and Patient Assistance P O Box 367 Winchester, OR 97495 <i>General Support</i> \$400 00 2011	501(c)3	0 00	400 00	0 00	400 00	0 00
Umpqua Community College P O Box 967 Roseburg, OR 97470 Event Center at UCC \$350,000 00 2010	Government Agency	350,000 00	0 00	0 00	350,000 00	0 00
Umpqua College Foundation PO Box 967 Roseburg, OR 97470 <i>Scholarships</i> \$500 00 2011	509(a)l	0 00	500 00	0 00	500 00	0 00
Umpqua Community Health Center Inc. 150 Kenneth Ford Drive Roseburg, OR 97470 Got Smile? Dental Program \$70,140 00 2011	501(c)3	0 00	70,140 00	0 00	70,140 00	0 00
Umpqua Community Health Center Inc. 150 Kenneth Ford Drive Roseburg, OR 97470 Children's Reading Program 5400 00 2011	501(c)3	0 00	400 00	0 00	400 00	0 00
Future Farmers of America Oregon Association P O Box 205 Days Creek, OR 97429 Umpqua District ITTA Leadership Conference \$\$,000 00 2011	509(a)2	0 00	5,000 00	0 00	5,000 00	0 00



chedule 10 - Grants & Contributions December 31, 2011

December 31, 2011						
Recipient and/or Purpose	Tax Status	Beginning Balance Nev 2011	vly Allocated 2011	Amended 2011	Amount Paid 2011	Ending Balance 2011
Umpqua Symphony Association PO Box 241 Roseburg, OR 97470 Board of Directors Strategic Planning \$5,000 00 2011	509(a)1	0 00	5,000 00	0 00	5,000 00	0 00
Umpqua Symphony Association PO Box 241 Roseburg, OR 97470 Douglas County Youth Orchestra \$200 00 2011	509(a)1	0 00	200 00	0 00	200 00	0 00
Umpqua Valley Arts Association 1624 W Harvard Avenue Roseburg, OR 97470 Weatherization and Lighting Improvements, Second Floor Gallery Updates \$11,000 00 2011	509(a)2	0 00	11,000 00	0 00	11,000 00	0 00
Umpqua Valley Arts Association 1624 W Harvard Avenue Roseburg, OR 97470 Leadership and Organizational Development \$3,680 00 2011	509(a)2	0 00	3,680 00	0 00	3,680 00	0 00
Umpqua Valley Arts Association 1624 W Harvard Avenue Roseburg, OR 97470 <i>General Support</i> \$2,000 00 2011	509(a)2	0 00	2,000 00	0 00	2,000 00	0 00
Umpqua Valley Tennis Center 1200 NW Stewart Parkway Roseburg, OR 97471 <i>Tennis Complex Expansion Stewart Park</i> \$300,000 00 2010	501(c)(3)	100,000 00	0 00	0 00	100,000 00	0 00
Union County Court Appointed Special Advocates Inc PO Box 3052 La Grande, OR 97850 Volunteer Recruitment & Program Support \$15,000 00 2010	501(c)(3)	5,000 00	0 00	0 00	5,000 00	0 00
United Community Action Network 280 Kenneth Ford Drive Roseburg, OR 97470 <i>Holiday Giving Program</i> \$16,845 00 2011	501(c)3	0 00	16 845 00	0 00	16,845 00	0 00
Greater Douglas United Way PO Box 2329 Roseburg, OR 97470 D C Nonprofit Collaboration Increasing Efficiencies \$1,500 00	501(c)3	0 00	1,500 00	0 00	1,500 00	0 00
2011				т	he Ford Family Fou	Indation 93-6026156 Schedule 10



December 51, 2011						
Recipient and/or Purpose	Be Tax Status	ginning Balance New 2011	ly Allocated 2011	Amended 2011	Amount Paid 2011	Ending Balance 2011
		2011	2011	2011	2011	
Greater Douglas United Way PO Box 2329 Roseburg, OR 97470 General Support \$5,000 00 2011	501(c)3	0 00	5,000 00	0 00	5,000 00	0 00
Greater Douglas United Way PO Box 2329 Roseburg, OR 97470 General Support \$500 00 2011	501(c)3	0 00	500 00	0 00	500 00	0 00
Greater Douglas United Way PO Box 2329 Roseburg, OR 97470 <i>General Support</i> \$600 00 2011	501(c)3	0 00	600 00	0 00	600 00	0 00
Greater Douglas United Way PO Box 2329 Roseburg, OR 97470 <i>General Support</i> \$3,600 00 2011	501(c)3	0 00	3,600 00	0 00	3,600 00	0 00
Greater Douglas United Way PO Box 2329 Roseburg, OR 97470 General Support \$360 00 2011	501(c)3	-0 00	360 00	0 00	360 00	0 00
Greater Douglas United Way PO Box 2329 Roseburg, OR 97470 <i>General Support</i> 5480 00 2011	501(c)3	0 00	480 00	0 00	480 00	0 00
Greater Douglas United Way PO Box 2329 Roseburg, OR 97470 General Support \$1,200 00 2011	501(c)3	0 00	1 200 00	0 00	1,200 00	0 00
Greater Douglas United Way PO Box 2329 Roseburg, OR 97470 General Support 11,440 00 1011	501(c)3	0 00	1,440 00	0 00	1,440 00	0 00
Greater Douglas United Way 10 Box 2329 Roseburg, OR 97470 General Support 240 00 011	501(c)3	0 00	240 00	0 00	240 00	0 00



		December 5	.,			
		Beginning Balance New	-	Amended	Amount Paid	Ending Balance
Recipient and/or Purpose	Tax Status	2011	2011	2011	2011	2011
Greater Douglas United Way PO Box 2329 Roseburg, OR 97470 Battered Persons Advocacy \$1,200 00 2011	501(c)3	0 00	1,200 00	0 00	1,200 00	0 00
United Way of Jackson County, Inc. 769 Spring Street Medford, OR 97504 Jackson County Child Abuse Network \$50,000 00 2010	501(c)(3)	50,000 00	0 00	0 00	25,000 00	25,000 00
United Way of Jackson County, Inc. 769 Spring Street Medford, OR 97504 22nd Annual Oregon Nonprofit Leaders Conference \$5,000 00 2010	501(c)(3)	5,000 00	0 00	0 00	5,000 00	0 00
United Way of Lane County 3171 Gateway Loop Springfield, OR 97477 50% of contribution to Birth to 3 and 50% to NAMI \$720 00 2011	509(a)1 -	0 00	720 00	0 00	720 00	0 00
University of Oregon Foundation 1720 E 13th Avenue, Suite 410 Eugene, OR 97403-2253 General Support \$2,000 00 2011	501(c)3	0 00	2,000 00	0 00	2,000 00	0 00
University of Oregon Foundation 1720 E 13th Avenue, Suite 410 Eugene, OR 97403-2253 Visiting Artist Project Space 522,000 00 2011	501(c)3	0 00	22,000 00	0 00	22,000 00	0 00
University of Oregon Foundation 1720 E 13th Avenue, Suite 410 Eugene, OR 97403-2253 Gray Box A Laboratory for New Media Exhibitions 55,646 00 2011	501(c)3	0 00	5,646 00	0 00	5,646 00	0 00
Jniversity of Oregon Foundation 720 E 13th Avenue, Suite 410 Eugene, OR 97403-2253 Publication of Catalog for Tough by Vature 15,000 00 011	501(c)3	0 00	15,000 00	0 00	15,000 00	0 00



	December 51, 2011						
Recipient and/or Purpose	Tax Status	Beginning Balance Ne 2011	wly Allocated 2011	Amended 2011	Amount Paid 2011	Ending Balance 2011	
University of Oregon Foundation 1720 E 13th Avenue, Suite 410 Eugene, OR 97403-2253 Biannual White Box Exhibition Documentation 2009 to 2011 \$10,550 00 2011	501(c)3	0 00	10,550 00	0 00	10,550 00	0 00	
University of Oregon Foundation 1720 E 13th Avenue, Suite 410 Eugene, OR 97403-2253 General Support for KWAX \$668 00 2011	501(c)3	0 00	668 00	0 00	668 00	0 00	
University of Oregon 585 East 13th Avenue Eugene, OR 97403 Critic & Curator Tour 2011-12 \$43,000 00 2011	Government Agency	0 00	40,000 00	3,000 00	31,800 00	11,200 00	
University of Oregon Foundation 1720 E 13th Avenue, Suite 410 Eugene, OR 97403-2253 Oregon Bach Festival \$500 00 2011	501(c)3	0 00	500 00	0 00	500 00	0 00	
University of Oregon Foundation 1720 E 13th Avenue, Suite 410 Eugene, OR 97403-2253 School of Law Dean's Distcretionary Fund \$700 00 2011	501(c)3	0 00	700 00	0 00	700 00	0 00	
University of Oregon Foundation 1720 E 13th Avenue, Suite 410 Eugene, OR 97403-2253 Iudaic Studies Program in Honor of Harold Schnitzer 5668 00 2011	501(c)3	0 00	668 00	0 00	668 00	0 00	
Vale School District #84 103 E Street W Vale, OR 97918-1599 <i>AED Units</i> 53,000 00 1010	Government Agency	3,000 00	0 00	0 00	3,000 00	0 00	
Valley Christian Church, Inc. 1188 SW WilsonVille Road Wilsonville, OR 97070 .oving Liberia General Support 2,000 00	Other	0 00	2,000 00	0 00	2,000 00	0 00	
City of Veneta 10 Box 458 Veneta, OR 97487 Fern Ridge Service Center Construction 250,000 00 011	Government Agency	0 00	250,000 00	0 00	250,000 00	0 00	



Chedule 10 - Grants & Contribution: December 31, 2011

		December 3	1, 2011			
Recipient and/or Purpose	Tax Status	Beginning Balance Net 2011	wiy Allocated 2011	Amended 2011	Amount Paid 2011	Ending Balance 201 ⁴
Vernonia Health Center 14426 Keasey Rd Vernonia, OR 97064 Strategic Planning & Capital Campaign \$5,000 00 2010	501(c)(3)	5,000 00	0 00	0 00	5,000 00	0 00
Vernonia Health Center 14426 Keasey Rd Vernonia, OR 97064 Vernonia Class 3 Community Garden 54,595 00 2011	501(c)(3)	0 00	4,595 00	0 00	4,595 00	0 00
Vernonia School District 175 Bridge Street Vernonia, OR 97064 The Campaign to Rebuild Vernonia Tchools 1,000,000 00 010	Government Agency	1,000,000 00	0 00	0 00	0 00	1,000,000 00
Virginia Garcia Memorial Foundation O Box 486 Comelius, OR 97113 Cornelius Wellness Center Construction 250,000 00 011	501(c)3	0 00	250,000 00	0 00	0 00	250,000 00
he Volunteer Foundation of Douglas ounty O Box 102 oseburg, OR 97470 enior Services Support 160 00 111	509(a)I	0 00	160 00	0 00	160 00	0 00
olunteers in Medicine Clinic 260 Marcola Road oringfield, OR 97477 <i>eneral Support</i> 200 00	501(c)3	0 00	400 00	0 00	400 00	0 00
/allowa School Foundation Inc O Box 229 /allowa, OR 97885 unding Critical Educational Programs nd Activities 10,000 00 111	501(c)(3)	0 00	10,000 00	0 00	5,000 00	5,000 00
Vallowa Valley Music Alliance O Box 148 interprise, OR 97828 <i>irategic Plan and Capacity Building</i> 5,000 00 011	501(c)(3)	0 00	5,000 00	0 00	5,000 00	0 00



Recipient and/or Purpose	Tax Status	Beginning Balance Nev 2011	wly Allocated 2011	Amended 2011	Amount Paid 2011	Ending Balance 2011
Wasco County Commission on Children & Families 610 Court Street The Dalles, OR 97058 Strategic Planning & Organizational Sustainability \$2,664 00 2010	Government Agency	2,664 00	0 00	0 00	2,664 00	0 00
Wesley United Methodist Church 1385 Oakway Road Eugene, OR 97401 Sunshine Fund Emergency Funds for Those in Need \$50 00 2011	501(c)3	0 00	50 00	0 00	50 00	0 00
Western Oregon University Development Foundation 345 North Monmouth Avenue Monmouth, OR 97361 Parents and Educators Together - Over 4 Years \$167,059 83 2005	Government Agency	0 00	0 00	(3,452 17)	(3,452 17)	0 00
Western Oregon University Development Foundation 345 North Monmouth Avenue Monmouth, OR 97361 Jensen Arctic Museum Facilitation and Action Plan \$5,000 00 2011	Government Agency 	0 00	5,000 00	0 00	5,000 00	0 00
Westside Christian Church 2712 W Harvard Blvd Roseburg, OR 97471 Community Outreach Program \$1,288 00 2011	Non-Profit Organization	0 00	1,288 00	0 00	1,288 00	0 00
Westside Christian Church 2712 W Harvard Blvd Roseburg, OR 97471 Equipment Fund \$2,000 00 2011	Non-Profit Organization	0 00	2,000 00	0 00	2,000 00	0 00
Westwind Stewardship Group PO Box 408 Otis, OR 97368 Fundraising Audit, Strategies & 3-Year Plan \$5,000 00 2011	501(cX3)	0 00	5,000 00	0 00	5,000 00	0 00
Wheeler County PO Box 447 Fossil, OR 97830 Glover Community Center Chairs \$1,000 00 2010	Government Agency	1,000 00	0 00	0 00	1,000 00	0 00



		December o					
Recipient and/or Purpose	Tax Status	Beginning Balance New 2011	wly Allocated 2011	Amended 2011	Amount Paid 2011	Ending Balance 2011	
Wheeler County Development Corporation P O Box 447 Fossil, OR 97830 Wheeler County Unification Through Beautification \$2,295 00 2011	509(a)2	0 00	2,295 00	0 00	2,295 00	0 00	
White City Charitable Foundation PO Box 2796 White City, OR 97503 White City - Burns Park Tables \$2,370 00 2011	509(a)2	0 00	2,370 00	0 00	2,370 00	0 00	
Humboldt Area Foundation 373 Indianola Road Bayside, CA 95524 Wild Rivers Coast (South Curry/Del Norte) Class 2 Wild Rivers Ports Beautification Project \$5,000 00 2011	509(a)1	0 00	5,000 00	0 00	5,000 00	0 00	
Willamette University 900 State Street Salem, OR 97301-3922 <i>Marie Watt Lodge</i> \$25,000 00 2011	509(a)I	0 00	25,000 00	0 00	25,000 00	0 00	
Willamette University 2000 State Street Salem, OR 97301-3922 <i>Law School</i> 5670 00 2011	509(a)1	0 00	670 00	0 00	670 00	0 00	
Willamette University 2000 State Street Salem, OR 97301-3922 <i>aw School</i> 3670 00 2011	509(a)1	0 00	670 00	0 00	670 00	0 00	
Heppner Economic Development Corp PO Box 756 Heppner, OR 97836 Marrow County Covered Picnic Skeliei at Marrow County Fairgrounds 55,000 00 2011	509(a)1	0 00	5,000 00	0 00	5,000 00	0 00	
Vinston Arca Community Partnership PO Box 2613 Winston, OR 97496 Build Our Kids 1150,000 00	501(c)3	0 00	150,000 00	0 00	150,000 00	0 00	



		Beginning Balance	Newly Allocated	Amended	Amount Paid	Ending Balance
Recipient and/or Purpose	Tax Status	2011	2011	2011	2011	2011
Winston Area Community Partnership PO Box 2613 Winston, OR 97496 Winston Class 3 Winston Civic Wayside Park Renovation \$5,000 00 2011	501(c)3	0 00	5,000 00	0 00	5,000 00	0 00
Vomen's Safety & Resource Center, Inc. 681 Newmark Avenue Coos Bay, OR 97420 Shelter House Play Yard 8,415 00 011	509(a)1	0 00	8,415 00	0 00	8,415 00	0 00
Vorld Forestry Center, Inc. 033 SW Canyon Road Portland, OR 97221-2798 <i>General Support</i> 3,000 00 011	509(a)1	0 00	3,000 00	0 00	3,000 00	0 00
Vyeast Resource Conservation and Development Area Council Inc. 25 SE Salmon Ave #7 Ledmond, OR 97756 <i>ioard Leadership Training & Development</i> 2,140 00 011	509(a)1 -	0 00	2,140 00	0 00	2,140 00	0 00
achats Lions Charities Inc D Box 66 achats, OR 97498 movaie Oui Kitchen 0,000 00 11	501(c)3	0 00	10,000 00	0 00	0 00	10,000 00
ale University D Box 2038 ew Haven, CT 06521-2038 eneral Support ,000 00 11	501(c)3	0 00	2,000 00	0 00	2,000 00	0 00
outh Villages, Inc. D Box 368 arylhurst, OR 97036 <i>ne Turning Point Campaign</i> 150,000 00	501(c)3	0 00	250,000 00	0 00	0 00	250,000 00
011 irand Totals (498 items)		9,488,761 00	16,381,749 52	(194,971 95)	13,922,577 57	11,752,961 00
Community Connection of NE OR, Inc Amended in 2011, Awarded in 2010)		<u>36,333 00</u>	0	<u>(36,333.00)</u>	<u>0 00</u>	<u>0 00</u>
		9,525,094 00	16,381,749 52	(<u>231,304 95</u>)	13,922,577.57	<u>11,752,961.00</u>

The Ford Family Foundation Form 990PF 12/31/2011

Report on Expenditure Responsibility Grants - FYE 12/31/2011

The information regarding the below listed grant is being provided pursuant to Regulations Section 53.4945-5(d).

Grantee Name and Address:	Coos Councıl Knights of Columbus 1439 Union North Bend, OR 97459
Date of Grant:	October 10, 2011
Purpose of Grant:	Holiday Giving Program
Amount of Grant Awarded:	\$8,500.00
Funds expended for purpose of grant:	\$32,264.00

Reports Received: Reports were due from the grantee as of February 29, 2012. All reports were received as of February 29, 2012.

Diversions: The Foundation has no reason to believe that any of the grant funds have been diverted from the grant purpose, therefore no verification work on the part of The Foundation has been considered necessary.

Scholarship Disbursements to Individuals 990PF Schedule 12 For the year ended December 31, 2011

Last Name	<u>First Initial</u>	<u>Amount</u>	<u>Scholaraship Program</u>
Abildayeva	L	20,736	Ford Scholar
Adamec	Н	3,324	Ford Scholar
Albertson	Z	11,394	Ford Scholar
Allen	S	11,942	Ford Scholar
Alonso	М	8,824	Ford Scholar
Ananouko	А	22,720	Ford Scholar
Angel	М	667	Ford Scholar
Applegate	А	20,919	Ford Scholar
Appler	Т	22,335	Ford Scholar
Armato	J	4,468	Ford Scholar
Arredondo	R	8,456	Ford Scholar
Ashley	S	2,518	Ford Scholar
Aurdahl	Z	3,712	Ford Scholar
Austin	М	12,106	Ford Scholar
Avalos	J	1,393	Ford Scholar
Avellaneda	Y	4,468	Ford Scholar
Backes	М	5,781	Ford Scholar
Baird	Р	9,130	Ford Scholar
Balcita, Jr	В	8,495	Ford Scholar
Barajas	М	3,279	Ford Scholar
Bascom	J	10,372	Ford Scholar
Beam	С	2,658	Ford Scholar
Beaudet	М	8,077	Ford Scholar
Bechtel	J	2,938	Ford Scholar
Beck	Т	6,024	Ford Scholar
Belle-Isle	А	6,442	Ford Scholar
Bellew	А	13,545	Ford Scholar
Bennett	Р	6,286	Ford Scholar
Benzar	R	14,646	Ford Scholar
Bernard	N	11,432	Ford Scholar
Berrett	R	4,977	Ford Scholar
Berthold	D	8,982	Ford Scholar
Bishop	E	8,112	Ford Scholar
Bittner	Н	10,641	Ford Scholar
Bixby	R	15,179	Ford Scholar
Bjork	S	3,955	Ford Scholar
Blakeney	Т	4,604	Ford Scholar
Blanton	Q	13,392	Ford Scholar
Blazinski	А	10,730	Ford Scholar
Blew	D	10,599	Ford Scholar
Blockman	S	13,893	Ford Scholar

The Ford Family Foundation 93-6026156 Schedule 12 Page 1 of 33

Scholarship Disbursements to Individuals

990PF Schedule 12

For the year ended December 31, 2011

BochslerE4,496Ford ScholarBodnarJ15,433Ford Scholar	
Bodnar J 15,433 Ford Scholar	
Borlak A 8,282 Ford Scholar	
Bott J 36,927 Ford Scholar	
Bowdoin B 4,252 Ford Scholar	
Brady F 702 Ford Scholar	
Brandenburg K 16,256 Ford Scholar	
Brill E 11,062 Ford Scholar	
Broggi S 1,269 Ford Scholar	
Brooks B 4,455 Ford Scholar	
Brown T 4,362 Ford Scholar	
Brown R 2,488 Ford Scholar	
Bruneau S 5,441 Ford Scholar	
Bryan S 2,871 Ford Scholar	
Buchan E 4,453 Ford Scholar	
Burchell D 22,334 Ford Scholar	
Burchett J 9,656 Ford Scholar	
Burrell I 9,912 Ford Scholar	
Busse C 1,507 Ford Scholar	
Butchas M 9,608 Ford Scholar	
Caldwell M 9,844 Ford Scholar	
Callahan K 9,005 Ford Scholar	
Campbell R 10,873 Ford Scholar	
Campbell B 7,547 Ford Scholar	
Cardenas D 4,385 Ford Scholar	
Carey H 8,806 Ford Scholar	
Carrillo M 11,422 Ford Scholar	
Carrillo Ma 667 Ford Scholar	
Carter C 7,111 Ford Scholar	
Casarez D 16,060 Ford Scholar	
Castro D 5,860 Ford Scholar	
Cavener E 11,316 Ford Scholar	
Cha M 12,268 Ford Scholar	
Chacon D 10,905 Ford Scholar	
Chambers D 6,216 Ford Scholar	
Chao V 6,471 Ford Scholar	
Chen L 6,067 Ford Scholar	
Chung R 2,597 Ford Scholar	
Church K 7,794 Ford Scholar	
Cilione T 11,597 Ford Scholar	
Cobian A 7,502 Ford Scholar	
Cochran J 11,030 Ford Scholar	

The Ford Family Foundation 93-6026156 Schedule 12 Page 2 of 33

Scholarship Disbursements to Individuals

990PF Schedule 12

For the year ended December 31, 2011

<u>Last Name</u>	<u>First Initial</u>	Amount	Scholaraship Program
Cole	Н	23,086	Ford Scholar
Collins	М	6,839	Ford Scholar
Collins	S	9,603	Ford Scholar
Connor	М	667	Ford Scholar
Cooney	S	5,391	Ford Scholar
Cooper	A	6,228	Ford Scholar
Corlis	К	(2,931)	Ford Scholar
Cortez Hernandez	Μ	4,780	Ford Scholar
Coultas	С	5,955	Ford Scholar
Cox	н	16,794	Ford Scholar
Cox	Ι	7,310	Ford Scholar
Crader	S	9,011	Ford Scholar
Cramer	R	8,521	Ford Scholar
Critchett	К	6,368	Ford Scholar
Crocker	М	6,690	Ford Scholar
Crocker	Ma	7,928	Ford Scholar
Culp	К	9,970	Ford Scholar
Cummings	Н	11,464	Ford Scholar
Cunningham	R	11,765	Ford Scholar
Curley	А	7,595	Ford Scholar
Curran	М	7,416	Ford Scholar
Curry	М	10,473	Ford Scholar
Dalbey	В	18,961	Ford Scholar
Darby	К	6,208	Ford Scholar
Darnell	Н	8,923	Ford Scholar
Davidson	K	333	Ford Scholar
Davis	J	7,755	Ford Scholar
Dawson	С	7,970	Ford Scholar
de Villier	С	587	Ford Scholar
Dean	А	5,302	Ford Scholar
Defrees	D	6,550	Ford Scholar
DeLap	С	20,979	Ford Scholar
Demidovich	0	4,365	Ford Scholar
Denoble	A	3,669	Ford Scholar
DeSautel	А	8,192	Ford Scholar
Dewberry	С	1,000	Ford Scholar
Diaz-Haro	E	36,518	Ford Scholar
Dietrich	K	11,943	Ford Scholar
Dillard	R	11,443	Ford Scholar
Dobbins	Μ	3,424	Ford Scholar
Downer	Μ	500	Ford Scholar
Dubovoy	Μ	7,345	Ford Scholar

The Ford Family Foundation 93-6026156 Schedule 12 Page 3 of 33

-

-

Scholarship Disbursements to Individuals

990PF Schedule 12

For the year ended December 31, 2011

<u>Last Name</u>	<u>First Initial</u>	Amount	Scholaraship Program
Dugonjevac	Ι	5,819	Ford Scholar
Duong	V	21,328	Ford Scholar
Duong	L	6,554	Ford Scholar
DuVal	А	2,760	Ford Scholar
Dyer	Α	4,006	Ford Scholar
Dyke	Α	13,550	Ford Scholar
Eastlick	М	12,255	Ford Scholar
Eberhardt	М	12,174	Ford Scholar
Eidem	D	9,517	Ford Scholar
Eiler	К	4,403	Ford Scholar
Ekelund	В	11,610	Ford Scholar
Elder	М	5,965	Ford Scholar
Elizondo	K	25,000	Ford Scholar
Ellis	В	8,153	Ford Scholar
Epstein	В	6,929	Ford Scholar
Estigarribia	Y	3,305	Ford Scholar
Estrada	v	6,122	Ford Scholar
Etchison	S	7,726	Ford Scholar
Ewing	S	15,647	Ford Scholar
- Fairclo	W	1,841	Ford Scholar
Fakhoury	K	9,878	Ford Scholar
Falade	R	4,883	Ford Scholar
Fauley	K	4,597	Ford Scholar
Ferrer	R	86	Ford Scholar
Fitzpatrick	W	14,741	Ford Scholar
Fluke	Н	12,672	Ford Scholar
Fortner	J	7,567	Ford Scholar
Foster	К	22,291	Ford Scholar
France	J	16,413	Ford Scholar
Freckman	А	8,181	Ford Scholar
Frerichs	Μ	3,917	Ford Scholar
Fritsch	А	6,432	Ford Scholar
Fritz	S	8,390	Ford Scholar
Froese	Т	9,643	Ford Scholar
Gabriel	Α	722	Ford Scholar
Galarza	С	16,937	Ford Scholar
Galvan	А	15,825	Ford Scholar
Galvan	V	18,344	Ford Scholar
Gamez	0	3,705	Ford Scholar
Garcia	J	11,313	Ford Scholar
Garcia-Alcala	М	3,892	Ford Scholar
Garman	А	25,000	Ford Scholar

The Ford Family Foundation 93-6026156 Schedule 12 Page 4 of 33 -

-

Scholarship Disbursements to Individuals

990PF Schedule 12 For the year ended December 31, 2011

Last Name	<u>First Initial</u>	Amount	Scholaraship Program
Gessese	Т	6,357	Ford Scholar
Gibson	А	7,898	Ford Scholar
Giess	S	14,552	Ford Scholar
Gigstad	А	8,137	Ford Scholar
Gilbert	С	1,272	Ford Scholar
Girdner	R	7,156	Ford Scholar
Glasscock	R	7,674	Ford Scholar
Glover	Е	5,231	Ford Scholar
Goldashkin	N	9,688	Ford Scholar
Goltz	К	3,098	Ford Scholar
Gomez	K	2,481	Ford Scholar
Gonzalez	J	25,000	Ford Scholar
Gonzalez	E	2,975	Ford Scholar
Gonzalez	L	5,864	Ford Scholar
Goodwin	А	9,305	Ford Scholar
Gramson	Н	11,626	Ford Scholar
Grant	J	11,725	Ford Scholar
Griffith	В	16,200	Ford Scholar
Griggs	– T	8,992	Ford Scholar
Gritzmacher	Ē	12,387	Ford Scholar
Guest	А	2,377	Ford Scholar
Guldager	К	17,509	Ford Scholar
Gutierrez	М	21,228	Ford Scholar
Gutierrez	Ma	7,956	Ford Scholar
Gutierrez Lemus	А	8,027	Ford Scholar
Guyota	В	2,537	Ford Scholar
Guzman	М	10,895	Ford Scholar
Habte	Т	15,996	Ford Scholar
Hacking	S	13,364	Ford Scholar
Hainey	М	1,921	Ford Scholar
Halemeier	J	8,618	Ford Scholar
Hall	К	11,219	Ford Scholar
Hall	А	4,863	Ford Scholar
Hammon	С	3,870	Ford Scholar
Hansen	J	10,803	Ford Scholar
Harper	S	3,449	Ford Scholar
Harrington	A	829	Ford Scholar
Harrison	K	11,274	Ford Scholar
Harrison	J	7,104	Ford Scholar
Harshman	S	12,169	Ford Scholar
Harvey	M	7,126	Ford Scholar
Havill	T	21,682	Ford Scholar
1 400 7 113	*	21,002	~ ~ ~ ~ ~ ~ ~ ~ ~ ~ ~ ~ ~ ~ ~ ~ ~

The Ford Family Foundation 93-6026156 Schedule 12 Page 5 of 33

-

-

Scholarship Disbursements to Individuals

990PF Schedule 12

For the year ended December 31, 2011

Last Name	<u>First Initial</u>	Amount	Scholaraship Program
Haworth	J	3,432	Ford Scholar
Healey	С	6,580	Ford Scholar
Hebert	L	3,268	Ford Scholar
Heidy	Е	9,662	Ford Scholar
Heisler	L	(3,400)	Ford Scholar
Henshaw	J	6,625	Ford Scholar
Herbes	R	9,406	Ford Scholar
Hernandez	I	1,000	Ford Scholar
Hernandez	С	4,254	Ford Scholar
Hernandez	М	566	Ford Scholar
Hernandez	Е	13,185	Ford Scholar
Hirte	С	7,328	Ford Scholar
Hoang	Н	8,080	Ford Scholar
Hoang	Y	13,432	Ford Scholar
Hoang	Т	18,848	Ford Scholar
Hoeffner	М	500	Ford Scholar
Holbrook	А	7,403	Ford Scholar
Hollamon	W	3,234	Ford Scholar
Holleman	К	10,832	Ford Scholar
Holliday	R	5,789	Ford Scholar
Holmes	J	11,570	Ford Scholar
Holmes	R	2,336	Ford Scholar
Hoover	К	22,349	Ford Scholar
Норе	J	11,776	Ford Scholar
Howard	А	23,324	Ford Scholar
Hubbard	D	20,009	Ford Scholar
Hughes	М	4,237	Ford Scholar
Hunt	А	8,198	Ford Scholar
Hurst	К	8,822	Ford Scholar
Ibarra	S	7,388	Ford Scholar
Ickler	М	15,109	Ford Scholar
Ionescu	J	3,357	Ford Scholar
Jacobson	М	19,971	Ford Scholar
Jensen	E	24,882	Ford Scholar
Johnsen	А	6,137	Ford Scholar
Johnson	Р	3,515	Ford Scholar
Jones	J	2,914	Ford Scholar
Jones	Z	5,157	Ford Scholar
Kasner	А	8,838	Ford Scholar
Katherman	К	6,719	Ford Scholar
Kayser	А	8,083	Ford Scholar
Kean	J	13,963	Ford Scholar

The Ford Family Foundation 93-6026156 Schedule 12 Page 6 of 33

Scholarship Disbursements to Individuals

990PF Schedule 12

For the year ended December 31, 2011

Last Name	<u>First Initial</u>	Amount	Scholaraship Program
Keithley	В	16,316	Ford Scholar
Kellum	К	9,399	Ford Scholar
Kenyon	S	13,585	Ford Scholar
Ketten	Н	15,626	Ford Scholar
Kiester	D	10,818	Ford Scholar
Kihn-Stang	А	10,486	Ford Scholar
King	R	10,877	Ford Scholar
Kirk	Н	11,747	Ford Scholar
Kirshner-Lira	С	11,704	Ford Scholar
Knaak	R	8,413	Ford Scholar
Knotts	Ε	17,964	Ford Scholar
Koenig	С	7,740	Ford Scholar
Koho	К	10,319	Ford Scholar
Kolar	J	9,967	Ford Scholar
Kreizenbeck	М	3,468	Ford Scholar
Kresse	L	6,932	Ford Scholar
Krykun	А	11,133	Ford Scholar
Kuenzi	Н	5,595	Ford Scholar
Kuryluk	W	23,685	Ford Scholar
Kyle-Milward	Т	11,952	Ford Scholar
LaPierre	Μ	7,631	Ford Scholar
Larios	С	7,445	Ford Scholar
LaRossa	L	4,106	Ford Scholar
Leeland	Μ	6,509	Ford Scholar
Lefor	J	11,345	Ford Scholar
Leggett	Ι	8,942	Ford Scholar
Lepe	А	6,130	Ford Scholar
Lewis	С	10,586	Ford Scholar
Liao	А	6,148	Ford Scholar
Liao	S	1,845	Ford Scholar
Lippert	J	14,850	Ford Scholar
Longley	V	5,172	Ford Scholar
Longwell	Т	10,666	Ford Scholar
Loogman	E	18,961	Ford Scholar
Loomis	K	3,060	Ford Scholar
Lopez	С	15,043	Ford Scholar
Lopez Lomeli	V	3,868	Ford Scholar
Lora	А	7,755	Ford Scholar
Louderback	S	12,045	Ford Scholar
Lyn-Metz	S	8,178	Ford Scholar
Ma	А	5,688	Ford Scholar
Maddi	Р	8,515	Ford Scholar

.

The Ford Family Foundation 93-6026156 Schedule 12 Page 7 of 33

Scholarship Disbursements to Individuals

990PF Schedule 12

For the year ended December 31, 2011

Last Name	<u>First Initial</u>	Amount	Scholaraship Program
Makin	С	13,306	Ford Scholar
Manning	Т	5,335	Ford Scholar
Mariscal	С	5,797	Ford Scholar
Marquez	С	9,171	Ford Scholar
Marquez	N	9,608	Ford Scholar
Marquez-Mendez	Н	3,257	Ford Scholar
Marrs	А	13,288	Ford Scholar
Marshall	А	5,188	Ford Scholar
Martin	А	13,182	Ford Scholar
Martin	Т	3,065	Ford Scholar
Martinez Montes De Oca	Е	1,986	Ford Scholar
Maxwell	R	24,029	Ford Scholar
May	С	15,916	Ford Scholar
May	J	667	Ford Scholar
May-Fitch	В	1,976	Ford Scholar
McBride	М	4,405	Ford Scholar
McClaran	М	3,723	Ford Scholar
McCombs	А	12,657	Ford Scholar
McDowell	Т	: 7,231	Ford Scholar
McDowell	D	1,000	Ford Scholar
McGowan	С	9,663	Ford Scholar
McGuire	D	3,661	Ford Scholar
McKenzie	В	4,724	Ford Scholar
McKinley	Ι	12,958	Ford Scholar
McNamara	S	9,446	Ford Scholar
McSharry	S	3,114	Ford Scholar
Mechling	Н	9,382	Ford Scholar
Meekins	Н	7,254	Ford Scholar
Melton	Z	26,870	Ford Scholar
Mendenhall	G	1,000	Ford Scholar
Merryman	J	5,345	Ford Scholar
Meza	Y	7,051	Ford Scholar
Michaels	V	17,126	Ford Scholar
Mikels	А	899	Ford Scholar
Miles	N	20,799	Ford Scholar
Miles	D	5,167	Ford Scholar
Miller	М	6,680	Ford Scholar
Miller	S	6,665	Ford Scholar
Moan	D	5,245	Ford Scholar
Morales	G	14,359	Ford Scholar
Morales	С	19,469	Ford Scholar
Morales	Ch	2,995	Ford Scholar

The Ford Family Foundation 93-6026156 Schedule 12 Page 8 of 33

Scholarship Disbursements to Individuals 990PF Schedule 12 For the year ended December 31, 2011

Morales-AyalaM3,223Ford ScholarMorganR667Ford ScholarMorningstarA7,740Ford ScholarMoroL10,408Ford ScholarMorrisZ4,729Ford ScholarMoserT7,200Ford ScholarMoss-StrongA1,244Ford ScholarMunozC16,430Ford ScholarMunozL8,382Ford ScholarMunozL10,283Ford ScholarMurilloL10,283Ford ScholarNachtmannC9,129Ford ScholarNavarreteM9,366Ford Scholar
MorningstarA7,740Ford ScholarMoroL10,408Ford ScholarMorrisZ4,729Ford ScholarMoserT7,200Ford ScholarMoss-StrongA1,244Ford ScholarMunozC16,430Ford ScholarMunozL8,382Ford ScholarMunsonK5,055Ford ScholarMurilloL10,283Ford ScholarNachtmannC9,129Ford ScholarNavarreteM9,366Ford Scholar
MoroL10,408Ford ScholarMorrisZ4,729Ford ScholarMoserT7,200Ford ScholarMoss-StrongA1,244Ford ScholarMunozC16,430Ford ScholarMunozL8,382Ford ScholarMunsonK5,055Ford ScholarMurilloL10,283Ford ScholarNachtmannC9,129Ford ScholarNavarreteM9,366Ford Scholar
MorrisZ4,729Ford ScholarMoserT7,200Ford ScholarMoss-StrongA1,244Ford ScholarMunozC16,430Ford ScholarMunozL8,382Ford ScholarMunsonK5,055Ford ScholarMurilloL10,283Ford ScholarNachtmannC9,129Ford ScholarNavarreteM9,366Ford Scholar
MoserT7,200Ford ScholarMoss-StrongA1,244Ford ScholarMunozC16,430Ford ScholarMunozL8,382Ford ScholarMunsonK5,055Ford ScholarMurilloL10,283Ford ScholarNachtmannC9,129Ford ScholarNavarreteM9,366Ford Scholar
Moss-StrongA1,244Ford ScholarMunozC16,430Ford ScholarMunozL8,382Ford ScholarMunsonK5,055Ford ScholarMurilloL10,283Ford ScholarNachtmannC9,129Ford ScholarNavarreteM9,366Ford Scholar
MunozC16,430Ford ScholarMunozL8,382Ford ScholarMunsonK5,055Ford ScholarMurilloL10,283Ford ScholarNachtmannC9,129Ford ScholarNavarreteM9,366Ford Scholar
MunozL8,382Ford ScholarMunsonK5,055Ford ScholarMurilloL10,283Ford ScholarNachtmannC9,129Ford ScholarNavarreteM9,366Ford Scholar
MunsonK5,055Ford ScholarMurilloL10,283Ford ScholarNachtmannC9,129Ford ScholarNavarreteM9,366Ford Scholar
MurilloL10,283Ford ScholarNachtmannC9,129Ford ScholarNavarreteM9,366Ford Scholar
NachtmannC9,129Ford ScholarNavarreteM9,366Ford Scholar
Navarrete M 9,366 Ford Scholar
mining
Nelson D 17,986 Ford Scholar
Nevin B 8,149 Ford Scholar
Newman L 19,735 Ford Scholar
Ngo K 11,284 Ford Scholar
Nguyen P 333 Ford Scholar
Nibler N 12,729 Ford Scholar
Nichols K 9,911 Ford Scholar
Nichols J 5,432 Ford Scholar
Noggle T 4,042 Ford Scholar
Noor A 25,000 Ford Scholar
Nordstrom K 7,457 Ford Scholar
Nyman G 15,919 Ford Scholar
Ochoa C 3,883 Ford Scholar
O'Donovan M 10,524 Ford Scholar
Ohlde B 13,553 Ford Scholar
O'Leary H 1,000 Ford Scholar
Olivera M 6,632 Ford Scholar
Olivera-Gutierrez B 4,841 Ford Scholar
Olson B 20,986 Ford Scholar
Ondris C 2,715 Ford Scholar
O'Neil D 17,705 Ford Scholar
O'Neill C 9,411 Ford Scholar
Ontiveros Galindo T 7,113 Ford Scholar
Oreck A 11,578 Ford Scholar
Osborn M 3,204 Ford Scholar
Oveson K 2,474 Ford Scholar
PahlS3,621Ford Scholar
Palmer R 11,175 Ford Scholar
PalmerJ4,920Ford Scholar

The Ford Family Foundation 93-6026156 Schedule 12 Page 9 of 33

Scholarship Disbursements to Individuals

990PF Schedule 12 For the year ended December 31, 2011

Last Name	<u>First Initial</u>	Amount	<u>Scholaraship Program</u>
Parker	Т	12,002	Ford Scholar
Parkin	М	11,315	Ford Scholar
Parks	K	7,715	Ford Scholar
Patel	К	4,893	Ford Scholar
Patrick	R	667	Ford Scholar
Pavlenko	A	8,117	Ford Scholar
Payghambari	Н	2,216	Ford Scholar
Pederson	Т	500	Ford Scholar
Pehle	Т	2,630	Ford Scholar
Peluso	А	11,887	Ford Scholar
Peña	А	4,348	Ford Scholar
Peregrine	Е	765	Ford Scholar
Perez	А	5,715	Ford Scholar
Perez	L	7,912	Ford Scholar
Perez Mulet	J	15,766	Ford Scholar
Perez Yepiz	L	5,166	Ford Scholar
Регту	R	9,805	Ford Scholar
Peterman	А	4,047	Ford Scholar
Petersen	Н	2,512	Ford Scholar
Pflueger	D	8,422	Ford Scholar
Phillips	J	11,085	Ford Scholar
Piscitelli	А	6,115	Ford Scholar
Plass	L	3,754	Ford Scholar
Poncé	0	6,161	Ford Scholar
Porter	Е	5,549	Ford Scholar
Preciado-Gonzalez	М	10,973	Ford Scholar
Preston	Т	9,826	Ford Scholar
Pritchett	М	10,108	Ford Scholar
Puckett	Т	13,679	Ford Scholar
Quigley	Н	7,589	Ford Scholar
Quiroz	J	3,310	Ford Scholar
Ragghianti	С	695	Ford Scholar
Ramp	К	5,158	Ford Scholar
Rascon-Garcia	К	2,121	Ford Scholar
Redding	Е	2,947	Ford Scholar
Reed	S	18,311	Ford Scholar
Reed	М	24,553	Ford Scholar
Reed Jr.	R	3,714	Ford Scholar
Reynolds	Р	9,815	Ford Scholar
Rezayee Bessed	М	9,693	Ford Scholar
Rinehart	А	19,578	Ford Scholar
Rivas	S	5,662	Ford Scholar

The Ford Family Foundation 93-6026156 Schedule 12 Page 10 of 33

Scholarship Disbursements to Individuals

990PF Schedule 12 For the year ended December 31, 2011

<u>Last Name</u>	<u>First Initial</u>	Amount	Scholaraship Program
Rivera	M	8,299	Ford Scholar
Roberts	D	1,287	Ford Scholar
Roberts	М	6,652	Ford Scholar
Robertson	S	10,523	Ford Scholar
Robinson	М	3,344	Ford Scholar
Robinson	D	3,532	Ford Scholar
Robinson	К	3,933	Ford Scholar
Rodriguez	S	9,238	Ford Scholar
Rogers	S	11,957	Ford Scholar
Rojo-Castro	J	12,740	Ford Scholar
Rojo-Castro	Α	7,200	Ford Scholar
Rubidoux	С	5,097	Ford Scholar
Saito	Н	7,334	Ford Scholar
Salazar	G	8,758	Ford Scholar
Saldana	I	7,987	Ford Scholar
Sampson	J	8,628	Ford Scholar
Sanchez	М	3,167	Ford Scholar
Sanchez	E	17,529	Ford Scholar
Sanchez	G	3,310	Ford Scholar
Sanchez-Mexicano	V	6,916	Ford Scholar
Sathrum	L	10,383	Ford Scholar
Schmidt	D	3,260	Ford Scholar
Schultheis	М	18,258	Ford Scholar
Schuyler	R	8,383	Ford Scholar
Schwartz	J	5,961	Ford Scholar
Seibert	J	(450)	Ford Scholar
Sellers	S	11,982	Ford Scholar
Shelley	J	6,688	Ford Scholar
Shepherd	W	8,048	Ford Scholar
Shorey	L	8,646	Ford Scholar
Silver	L	23,084	Ford Scholar
Skillings	С	8,430	Ford Scholar
Smith	S	9,774	Ford Scholar
Smith	А	9,197	Ford Scholar
Smith	N	9,617	Ford Scholar
Smith	С	16,643	Ford Scholar
Smith	М	15,714	Ford Scholar
Snell	К	3,070	Ford Scholar
So	Μ	18,468	Ford Scholar
Solano Molina	М	9,540	Ford Scholar
Soto	Т	8,089	Ford Scholar
Spain	В	6,300	Ford Scholar

The Ford Family Foundation 93-6026156 Schedule 12 Page 11 of 33

Scholarship Disbursements to Individuals

990PF Schedule 12 For the year ended December 31, 2011

Last Name	<u>First Initial</u>	<u>Amount</u>	Scholaraship Program
Spaulding	ĸ	21,988	Ford Scholar
Spriggs	S	4,415	Ford Scholar
Springer	В	9,291	Ford Scholar
Stephenson	М	13,060	Ford Scholar
Stewart	W	6,987	Ford Scholar
Straub	А	667	Ford Scholar
Strong	С	5,903	Ford Scholar
Stubblefield	М	4,939	Ford Scholar
Stubblefield	Α	10,592	Ford Scholar
Studnick	S	1,865	Ford Scholar
Sturgill	С	19,264	Ford Scholar
Sullivan	L	7,380	Ford Scholar
Sullivan	S	5,505	Ford Scholar
Swearingen	С	11,096	Ford Scholar
Swenson	J	10,367	Ford Scholar
Swenson	Р	7,989	Ford Scholar
Swindler	K	15,985	Ford Scholar
Ta Hoang	Т	13,676	Ford Scholar
Tague	D	4,244	Ford Scholar
Tan	Y	5,083	Ford Scholar
Taylor	А	9,632	Ford Scholar
Teixeira	R	19,518	Ford Scholar
Terhune	С	2,400	Ford Scholar
Thorsen	E	9,085	Ford Scholar
Timofeyev	D	500	Ford Scholar
Towle	S	3,339	Ford Scholar
Towne	R	10,211	Ford Scholar
Trammell	С	2,662	Ford Scholar
Trivett	Н	8,796	Ford Scholar
Trotter	Ν	6,443	Ford Scholar
Trowbridge	С	12,086	Ford Scholar
Truong	С	852	Ford Scholar
Turner	J	18,259	Ford Scholar
Tuttle	А	12,184	Ford Scholar
Twitchell	Μ	6,380	Ford Scholar
Tyler	K	6,988	Ford Scholar
Ursu	V	6,536	Ford Scholar
Valadez Findlay	А	8,141	Ford Scholar
Valerio	Ν	3,260	Ford Scholar
Varin	S	2,124	Ford Scholar
Varin	J	2,153	Ford Scholar
Venegas	Α	500	Ford Scholar

The Ford Family Foundation 93-6026156 Schedule 12 Page 12 of 33

Scholarship Disbursements to Individuals 990PF Schedule 12 For the year ended December 31, 2011

Last Name	<u>First Initial</u>	Amount	<u>Scholaraship Program</u>
Vidrio Palomino	M	25,000	Ford Scholar
Villalpando	М	4,126	Ford Scholar
Vincent	S	3,290	Ford Scholar
Vo	Т	7,732	Ford Scholar
Voss	J	1,712	Ford Scholar
Voss	М	12,405	Ford Scholar
Vuong	Н	10,167	Ford Scholar
Wako	S	2,464	Ford Scholar
Walker	D	11,196	Ford Scholar
Wang	В	1,630	Ford Scholar
Wanser	S	5,466	Ford Scholar
Ward	М	8,322	Ford Scholar
Warden	К	9,826	Ford Scholar
Warden	R	4,606	Ford Scholar
Waritu	S	2,469	Ford Scholar
Waroff	А	3,292	Ford Scholar
Warren	K	16,167	Ford Scholar
Warren	А	1,471	Ford Scholar
Warren	v	10,026	Ford Scholar
Watkins	J	1,000	Ford Scholar
Watkins	K	5,968	Ford Scholar
Watson	А	9,249	Ford Scholar
Weikel	N	9,482	Ford Scholar
White	E	9,570	Ford Scholar
White	K	334	Ford Scholar
White	K	333	Ford Scholar
White	K	667	Ford Scholar
Williams	N	13,299	Ford Scholar
Williams	Ni	3,909	Ford Scholar
Williford	J	8,884	Ford Scholar
Wilson	J	4,421	Ford Scholar
Wilson	S	1,483	Ford Scholar
Wilson	K	3,330	Ford Scholar
Wisler	K	3,936	Ford Scholar
Witbeck	S	2,686	Ford Scholar
Withee	K	19,559	Ford Scholar
Witte	S	11,942	Ford Scholar
Woldesenbet	S	12,059	Ford Scholar
Wolfe	W	2,930	Ford Scholar
Womack	К	4,340	Ford Scholar
Woods	Т	10,721	Ford Scholar
Woolley	В	15,188	Ford Scholar

The Ford Family Foundation 93-6026156 Schedule 12 Page 13 of 33

Scholarship Disbursements to Individuals

990PF Schedule 12 For the year ended December 31, 2011

<u>Last Name</u>	<u>First Initial</u>	Amount	Scholaraship Program
Worthing	S	23,906	Ford Scholar
Worthington	K	10,082	Ford Scholar
Wright	L	6,880	Ford Scholar
Wright	С	7,199	Ford Scholar
Wroten	S	2,974	Ford Scholar
Wynegar	L	7,143	Ford Scholar
Wysocki	А	6,374	Ford Scholar
Xeros	А	17,412	Ford Scholar
Ye	S	5,807	Ford Scholar
Yerke	R	16,894	Ford Scholar
Young	S	3,751	Ford Scholar
Young	L	21,707	Ford Scholar
Zhan	L	667	Ford Scholar
Zylstra	А	2,368	Ford Scholar
Abbott	S	7,500	Ford Scholar Graduate
Addis	К	7,500	Ford Scholar Graduate
Agner	J	12,906	Ford Scholar Graduate
Allen	Е	15,000	Ford Scholar Graduate
Beckett-Weiszbrod	Е	10,000	Ford Scholar Graduate
Black	В	15,000	Ford Scholar Graduate
Bochsler	R	15,000	Ford Scholar Graduate
Brookins	L	7,500	Ford Scholar Graduate
Brown	С	15,000	Ford Scholar Graduate
Cervantes	А	7,500	Ford Scholar Graduate
Cheung	S	5,000	Ford Scholar Graduate
Clother	С	5,000	Ford Scholar Graduate
Cole	А	7,500	Ford Scholar Graduate
Cook	А	15,000	Ford Scholar Graduate
DeFillipo	С	9,224	Ford Scholar Graduate
Defrees	N	15,000	Ford Scholar Graduate
DeRoss	С	4,529	Ford Scholar Graduate
Diakoff	Т	15,000	Ford Scholar Graduate
Dimitrov	I	4,603	Ford Scholar Graduate
Duby	R	10,000	Ford Scholar Graduate
Eastlick	D	6,102	Ford Scholar Graduate
Ecklund	А	14,957	Ford Scholar Graduate
Edgar	D	15,000	Ford Scholar Graduate
Freeman	S	15,000	Ford Scholar Graduate
Genzoli	L	12,817	Ford Scholar Graduate
George	А	6,785	Ford Scholar Graduate
Handtmann	М	15,000	Ford Scholar Graduate
Harris	Μ	10,000	Ford Scholar Graduate

The Ford Family Foundation 93-6026156 Schedule 12 Page 14 of 33

Scholarship Disbursements to Individuals 990PF Schedule 12 For the year ended December 31, 2011

<u>Last Name</u>	<u>First Initial</u>	Amount	<u>Scholaraship Program</u>
Hava	Н	21,695	Ford Scholar Graduate
Henderson	R	15,000	Ford Scholar Graduate
Homrichhausen	Т	5,000	Ford Scholar Graduate
Johnson	Р	7,500	Ford Scholar Graduate
Johnson	R	15,000	Ford Scholar Graduate
Kirshner-Lira	С	10,000	Ford Scholar Graduate
Kozachenko	S	7,500	Ford Scholar Graduate
Kresse	L	7,500	Ford Scholar Graduate
Lebowitz	D	8,867	Ford Scholar Graduate
Lehi	S	17,961	Ford Scholar Graduate
Louie	С	5,822	Ford Scholar Graduate
Mason	В	15,000	Ford Scholar Graduate
McGuire	D	8,719	Ford Scholar Graduate
Nguyen	Р	10,000	Ford Scholar Graduate
Nguyen	Т	15,000	Ford Scholar Graduate
Niculescu	Α	7,500	Ford Scholar Graduate
Olds	Т	5,000	Ford Scholar Graduate
Olson	J	5,000	Ford Scholar Graduate
Pattan	Т	10,000	Ford Scholar Graduate
Putintsev	J	7,500	Ford Scholar Graduate
Riel	J	15,000	Ford Scholar Graduate
Rose	А	11,886	Ford Scholar Graduate
Savey	J	7,500	Ford Scholar Graduate
Schas	D	14,591	Ford Scholar Graduate
Schulz	S	14,800	Ford Scholar Graduate
Seaver	D	5,000	Ford Scholar Graduate
Speer	V	10,922	Ford Scholar Graduate
Stuchlik	S	7,500	Ford Scholar Graduate
Tobiska	С	10,000	Ford Scholar Graduate
Tran	K	20,000	Ford Scholar Graduate
Trigg	E	9,096	Ford Scholar Graduate
Vo	Т	10,000	Ford Scholar Graduate
Vogel	М	15,000	Ford Scholar Graduate
Wang	В	10,000	Ford Scholar Graduate
Ward	К	10,000	Ford Scholar Graduate
Ward	Μ	15,000	Ford Scholar Graduate
Williams	А	7,500	Ford Scholar Graduate
Winegar-Thurston	N	7,500	Ford Scholar Graduate
Gamez	0	15,000	Ford Scholar Graduate 5th yr
Noland	С	5,000	Ford Scholar Graduate 5th yr
Oveson	K	10,000	Ford Scholar Graduate 5th yr
Ye	S	7,500	Ford Scholar Graduate 5th yr

The Ford Family Foundation 93-6026156 Schedule 12 Page 15 of 33

Scholarship Disbursements to Individuals

990PF Schedule 12

For the year ended December 31, 2011

AimoneD12,603Ford OpportunityAllenD28,805Ford OpportunityAlmeidaK15,226Ford OpportunityAndersonA9,947Ford OpportunityAndersonM4,252Ford OpportunityAndersonD9,948Ford OpportunityAndersonA3,197Ford Opportunity
AlmeidaK15,226Ford OpportunityAndersonA9,947Ford OpportunityAndersonM4,252Ford OpportunityAndersonD9,948Ford OpportunityAshcroftA3,197Ford Opportunity
AndersonA9,947Ford OpportunityAndersonM4,252Ford OpportunityAndersonD9,948Ford OpportunityAshcroftA3,197Ford Opportunity
AndersonM4,252Ford OpportunityAndersonD9,948Ford OpportunityAshcroftA3,197Ford Opportunity
AndersonD9,948Ford OpportunityAshcroftA3,197Ford Opportunity
Ashcroft A 3,197 Ford Opportunity
Bailey E 12,303 Ford Opportunity
Baker C 8,047 Ford Opportunity
Bakhtina T 3,639 Ford Opportunity
Ballard M 23,637 Ford Opportunity
Bancroft T 6,871 Ford Opportunity
Bennett A 17,483 Ford Opportunity
Bernardino J 1,250 Ford Opportunity
Black M 14,572 Ford Opportunity
Blue S 7,413 Ford Opportunity
Bray M 4,849 Ford Opportunity
Broncheau S 7,746 Ford Opportunity
Brown K 10,060 Ford Opportunity
Brown T 8,660 Ford Opportunity
Bulkley K 5,244 Ford Opportunity
Butcher-Houston C 26,127 Ford Opportunity
Calacin A 34,910 Ford Opportunity
Camp S 12,500 Ford Opportunity
Castillo N 8,639 Ford Opportunity
Cerf J 16,981 Ford Opportunity
Chen L 16,803 Ford Opportunity
Clarkson L 7,996 Ford Opportunity
Cook C 4,007 Ford Opportunity
Cotler N 6,857 Ford Opportunity
Cracknell A (3,165) Ford Opportunity
Crawford A 4,893 Ford Opportunity
Cripe A 7,583 Ford Opportunity
Crone S 19,492 Ford Opportunity
Cyrus H 4,581 Ford Opportunity
Daniels E 12,350 Ford Opportunity
Davis A 8,189 Ford Opportunity
Davis M 6,710 Ford Opportunity
Davis S 34,032 Ford Opportunity
Davis U 13,655 Ford Opportunity
DeGue A 4,386 Ford Opportunity
DeHaas N 6,763 Ford Opportunity

The Ford Family Foundation 93-6026156 Schedule 12 Page 16 of 33

Scholarship Disbursements to Individuals

990PF Schedule 12 For the year ended December 31, 2011

<u>Last Name</u>	<u>First Initial</u>	Amount	Scholaraship Program
Ellsworth	R	11,645	Ford Opportunity
Ensign	J	27,173	Ford Opportunity
Fabian Alvizo	Μ	9,778	Ford Opportunity
Fierro	S	7,752	Ford Opportunity
Foust	J	3,112	Ford Opportunity
Fredrickson	D	12,500	Ford Opportunity
Gardner	J	8,781	Ford Opportunity
Glenn	Ν	7,768	Ford Opportunity
Gomez	0	14,995	Ford Opportunity
Guske	R	28,266	Ford Opportunity
Hancock	S	7,051	Ford Opportunity
Hardwick	W	7,378	Ford Opportunity
Hawk	D	6,451	Ford Opportunity
Helm	М	12,365	Ford Opportunity
Hernandez-Copley	S	12,366	Ford Opportunity
Hinze	L	22,434	Ford Opportunity
Hull	Е	8,439	Ford Opportunity
Hunter	Т	14,052	Ford Opportunity
Ihrig	W	11,795	Ford Opportunity
Jaramillo	L	17,331	Ford Opportunity
Johnson-Sternenberg	А	8,786	Ford Opportunity
Jones	L	13,159	Ford Opportunity
Jones	Α	9,662	Ford Opportunity
Kaur	R	32,471	Ford Opportunity
Kelley	В	7,056	Ford Opportunity
Laird	Α	6,724	Ford Opportunity
Lovett	L	9,729	Ford Opportunity
Lowry	В	10,320	Ford Opportunity
Luquin Alvarez	E	9,625	Ford Opportunity
Lutz	Н	10,894	Ford Opportunity
Marie	G	19,551	Ford Opportunity
Martinez	Т	9,948	Ford Opportunity
McKeen	Т	23,683	Ford Opportunity
Mentzer	K	10,518	Ford Opportunity
Merrill	L	11,455	Ford Opportunity
Meza Ramirez	М	11,808	Ford Opportunity
Miles	L	5,972	Ford Opportunity
Miller	L	4,572	Ford Opportunity
Miller	Т	5,675	Ford Opportunity
Milligan	L	14,616	Ford Opportunity
Mills	S	9,477	Ford Opportunity
Morrison	С	12,847	Ford Opportunity

The Ford Family Foundation 93-6026156 Schedule 12 Page 17 of 33

Scholarship Disbursements to Individuals 990PF Schedule 12 For the year ended December 31, 2011

Last Name	<u>First Initial</u>	Amount	<u>Scholaraship Program</u>
Morrissey-Steele	C	25,699	Ford Opportunity
Mosso	J	13,846	Ford Opportunity
Munoz	E	6,598	Ford Opportunity
Osborne	J	9,177	Ford Opportunity
Owens	А	23,720	Ford Opportunity
Patel	С	11,968	Ford Opportunity
Payne	K	5,651	Ford Opportunity
Pirnat	J	8,184	Ford Opportunity
Preciado	R	6,092	Ford Opportunity
Prindle	А	4,636	Ford Opportunity
Ralph	R	6,691	Ford Opportunity
Rivera	R	19,946	Ford Opportunity
Rivera	Р	7,173	Ford Opportunity
Robrecht-Weick	L	7,185	Ford Opportunity
Ruffa	Р	13,006	Ford Opportunity
Saavedra	С	14,019	Ford Opportunity
Santiago-Hernandez	N	17,618	Ford Opportunity
Sattler	J	9,792	Ford Opportunity
Saxton	М	13,554	Ford Opportunity
Schiewe	К	6,995	Ford Opportunity
Shields	J	8,071	Ford Opportunity
Slate	М	7,361	Ford Opportunity
Slembrouck	Т	3,177	Ford Opportunity
Smith	J	4,112	Ford Opportunity
Smith	М	23,836	Ford Opportunity
Snyder	N	1,074	Ford Opportunity
Spenst	S	12,673	Ford Opportunity
Springfield	S	13,963	Ford Opportunity
Stafford	J	15,053	Ford Opportunity
Staley	К	4,436	Ford Opportunity
Stewart	В	23,412	Ford Opportunity
Stewart	L	23,672	Ford Opportunity
Stewart	Т	7,095	Ford Opportunity
Stonum	М	6,153	Ford Opportunity
Thomas	С	4,646	Ford Opportunity
Thomas	S	4,773	Ford Opportunity
Thompson	G	12,500	Ford Opportunity
Vega	J	12,342	Ford Opportunity
Vetter	А	10,910	Ford Opportunity
Villanueva	N	8,888	Ford Opportunity
Wardrop	С	23,596	Ford Opportunity
White	J	6,636	Ford Opportunity

The Ford Family Foundation 93-6026156 Schedule 12 Page 18 of 33

Scholarship Disbursements to Individuals

990PF Schedule 12

For the year ended December 31, 2011

<u>Last Name</u>	<u>First Initial</u>	Amount	Scholaraship Program
Whitten	J	17,686	Ford Opportunity
Yeager	D	29,267	Ford Opportunity
Andrukaitis	Ν	15,000	Ford Opportunity Graduate
Ballenger	S	5,000	Ford Opportunity Graduate
Brock	J	15,000	Ford Opportunity Graduate
Castaneda	Z	15,000	Ford Opportunity Graduate
Crawford	Α	9,212	Ford Opportunity Graduate
Donnelly	N	5,000	Ford Opportunity Graduate
Gates	J	14,838	Ford Opportunity Graduate
Gonzalez	K	10,000	Ford Opportunity Graduate
Hagy Ferguson	А	15,000	Ford Opportunity Graduate
Hartley-Jonason	N	7,500	Ford Opportunity Graduate
Hereford	J	4,116	Ford Opportunity Graduate
Houston	L	7,500	Ford Opportunity Graduate
Jaster	А	15,000	Ford Opportunity Graduate
Kramer	L	20,000	Ford Opportunity Graduate
Lewis	S	5,000	Ford Opportunity Graduate
Mattiazzi	А	5,000	Ford Opportunity Graduate
Moon	_ R	_ 15,000	Ford Opportunity Graduate
Nielsen	К	7,500	Ford Opportunity Graduate
Ochoa	N	7,500	Ford Opportunity Graduate
Opiela	L	15,000	Ford Opportunity Graduate
Paris	Y	5,000	Ford Opportunity Graduate
Ralph	R	7,500	Ford Opportunity Graduate
Roberts	Т	5,000	Ford Opportunity Graduate
Schiewe	K	7,500	Ford Opportunity Graduate
Shollenberger	K	5,000	Ford Opportunity Graduate
Sims	N	10,000	Ford Opportunity Graduate
Slembrouck	Т	15,000	Ford Opportunity Graduate
Smith	D	7,500	Ford Opportunity Graduate
Spencer	Т	15,000	Ford Opportunity Graduate
Swank	М	14,175	Ford Opportunity Graduate
Vincent	А	5,000	Ford Opportunity Graduate
Waight	L	5,000	Ford Opportunity Graduate
Woods	R	20,000	Ford Opportunity Graduate
Tresidder	А	5,000	year
Adams	N	5,000	Sons & Daughters
Allen	С	3,000	Sons & Daughters
Andy	С	2,500	Sons & Daughters
Appelgate	E	5,000	Sons & Daughters
Atkins	J	5,000	Sons & Daughters
Atwood	К	5,000	Sons & Daughters
		•	-

The Ford Family Foundation 93-6026156 Schedule 12 Page 19 of 33

Scholarship Disbursements to Individuals 990PF Schedule 12 For the year ended December 31, 2011

Last Name	<u>First Initial</u>	Amount	Scholaraship Program
Aviles-Leon	G	2,000	Sons & Daughters
Backes	S	7,500	Sons & Daughters
Bakker	Е	3,000	Sons & Daughters
Banzet	М	5,000	Sons & Daughters
Barron	В	3,000	Sons & Daughters
Bentley	L	5,000	Sons & Daughters
Bice	J	3,000	Sons & Daughters
Blanchard	R	3,000	Sons & Daughters
Bloom	А	3,334	Sons & Daughters
Boerste	S	3,334	Sons & Daughters
Booker	W	5,000	Sons & Daughters
Boykin	А	3,000	Sons & Daughters
Bradley	R	3,333	Sons & Daughters
Brandt	J	5,000	Sons & Daughters
Brown	А	5,000	Sons & Daughters
Bruggeman	J	1,666	Sons & Daughters
Cain	С	3,334	Sons & Daughters
Campbell	В	5,000	Sons & Daughters
Campbell	. A	2,500	Sons & Daughters
Carroll	D	5,000	Sons & Daughters
Carroll	В	5,000	Sons & Daughters
Carter	С	3,000	Sons & Daughters
Case	J	5,000	Sons & Daughters
Chamberlain	S	2,000	Sons & Daughters
Chandler	J	2,000	Sons & Daughters
Clardy	Т	3,000	Sons & Daughters
Clark	D	1,500	Sons & Daughters
Claughton	K	4,333	Sons & Daughters
Cole	J	5,000	Sons & Daughters
Cox	Q	1,500	Sons & Daughters
Cramsey	S	2,000	Sons & Daughters
Crane	Т	6,667	Sons & Daughters
Dahl	Т	3,334	Sons & Daughters
Daily	М	2,500	Sons & Daughters
Dalziel	R	3,000	Sons & Daughters
Davis	В	3,000	Sons & Daughters
Delamater	J	5,000	Sons & Daughters
Dennis	С	3,334	Sons & Daughters
Doll	Е	4,000	Sons & Daughters
Donaldson	В	5,000	Sons & Daughters
Doud	В	5,000	Sons & Daughters
Dreier	C	2,000	Sons & Daughters

The Ford Family Foundation 93-6026156 Schedule 12 Page 20 of 33

Scholarship Disbursements to Individuals

990PF Schedule 12 For the year ended December 31, 2011

<u>Last Name</u>	<u>First Initial</u>	Amount	Scholaraship Program
Driscoll	D	2,500	Sons & Daughters
Dunn	J	4,000	Sons & Daughters
Duong	L	2,500	Sons & Daughters
Eibel	J	2,000	Sons & Daughters
Elst	С	2,000	Sons & Daughters
Ely	М	3,000	Sons & Daughters
Erickson	R	5,000	Sons & Daughters
Escalante	С	5,000	Sons & Daughters
Farley	К	5,000	Sons & Daughters
Fitchett	М	5,000	Sons & Daughters
Fitchett	В	2,000	Sons & Daughters
Flores	Е	3,334	Sons & Daughters
Flores	K	1,000	Sons & Daughters
Flores	D	1,000	Sons & Daughters
Forbes	С	2,000	Sons & Daughters
Foster	D	1,666	Sons & Daughters
Fowler	J	5,000	Sons & Daughters
Fowler	Jo	3,333	Sons & Daughters
Frick	B	2,500	Sons & Daughters
Frost	М	2,500	Sons & Daughters
Fuentes	А	5,000	Sons & Daughters
Gaeckle	E	5,000	Sons & Daughters
Garcia	L	2,000	Sons & Daughters
Gibson	С	1,000	Sons & Daughters
Gilbert	М	2,000	Sons & Daughters
Gilreath	L	3,000	Sons & Daughters
Girod	А	3,334	Sons & Daughters
Goddard	С	5,000	Sons & Daughters
Goodson	L	1,000	Sons & Daughters
Goude	С	5,000	Sons & Daughters
Graf	В	5,000	Sons & Daughters
Graham	J	2,500	Sons & Daughters
Hardekopf	S	1,666	Sons & Daughters
Harmon	R	5,000	Sons & Daughters
Harp	K	3,000	Sons & Daughters
Harp	М	3,000	Sons & Daughters
Harris	М	3,000	Sons & Daughters
Harrison	К	2,500	Sons & Daughters
Harvey	А	3,334	Sons & Daughters
Harvey	S	5,000	Sons & Daughters
Henson	С	5,000	Sons & Daughters
Hill	Μ	2,667	Sons & Daughters

The Ford Family Foundation 93-6026156 Schedule 12 Page 21 of 33

Scholarship Disbursements to Individuals

990PF Schedule 12

For the year ended December 31, 2011

Last Name	First Initial	Amount	Scholaraship Program
Hogan	D	2,000	Sons & Daughters
Holland	К	2,000	Sons & Daughters
Hughes	Т	3,000	Sons & Daughters
Indreland	Е	5,000	Sons & Daughters
Jacobs	А	3,334	Sons & Daughters
Johnson	J	(1,000)	Sons & Daughters
Jones	К	1,500	Sons & Daughters
Judson	Т	3,000	Sons & Daughters
Kasal	Н	1,666	Sons & Daughters
Kateley	С	5,000	Sons & Daughters
Kawamura	С	5,000	Sons & Daughters
Keller	N	1,666	Sons & Daughters
Kennedy	R	3,000	Sons & Daughters
Kingry	W	3,666	Sons & Daughters
Kischel	Р	1,000	Sons & Daughters
Koch	Н	2,000	Sons & Daughters
Kummrow	D	5,000	Sons & Daughters
Langston	С	3,333	Sons & Daughters
Lautenschlager	А	5,000	Sons & Daughters
Lawhorn	J	5,000	Sons & Daughters
Ledbetter	К	8,334	Sons & Daughters
Leist	L	5,000	Sons & Daughters
Lent	С	5,000	Sons & Daughters
Lewis	С	1,666	Sons & Daughters
Long	J	3,000	Sons & Daughters
Loveday	С	5,000	Sons & Daughters
Mabie	В	3,333	Sons & Daughters
Mack	W	2,500	Sons & Daughters
Mattson	K	1,000	Sons & Daughters
Maurer	S	2,000	Sons & Daughters
McCalvin	Т	5,000	Sons & Daughters
McCraw	Т	2,000	Sons & Daughters
McKnight	S	5,000	Sons & Daughters
McLean	J	7,500	Sons & Daughters
McLean	Н	3,000	Sons & Daughters
McMillan	А	5,000	Sons & Daughters
Miller	0	2,500	Sons & Daughters
Minter	J	2,000	Sons & Daughters
Montonini	М	5,000	Sons & Daughters
Moore	Т	2,000	Sons & Daughters
Morton	Т	1,000	Sons & Daughters
Murphy	С	3,333	Sons & Daughters

The Ford Family Foundation 93-6026156 Schedule 12 Page 22 of 33

Scholarship Disbursements to Individuals 990PF Schedule 12

For the year ended December 31, 2011

<u>Last Name</u>	<u>First Initial</u>	Amount	<u>Scholaraship Program</u>
Nimocks	C	7,500	Sons & Daughters
Nordlund	К	3,334	Sons & Daughters
O'Brien	С	2,500	Sons & Daughters
Osborne	J	2,000	Sons & Daughters
O'Toole	R	5,000	Sons & Daughters
O'Toole	Т	2,500	Sons & Daughters
Painter	S	5,000	Sons & Daughters
Pedersen	D	2,000	Sons & Daughters
Pelc	Т	3,334	Sons & Daughters
Penton	А	5,000	Sons & Daughters
Phariss	К	5,000	Sons & Daughters
Pittam	А	1,000	Sons & Daughters
Pope	К	5,000	Sons & Daughters
Powell	К	1,000	Sons & Daughters
Pruitt	А	4,334	Sons & Daughters
Radford	J	5,000	Sons & Daughters
Ragan	Ε	5,000	Sons & Daughters
Rainey	Т	5,000	Sons & Daughters
Randall	M	_ 5,000	Sons & Daughters
Reardon	С	2,500	Sons & Daughters
Richardson	К	5,000	Sons & Daughters
Richardson	S	2,500	Sons & Daughters
Riekeman	Т	1,000	Sons & Daughters
Roberson	К	5,000	Sons & Daughters
Roberts	В	5,000	Sons & Daughters
Roberts	J	5,000	Sons & Daughters
Robinson	К	5,000	Sons & Daughters
Rubio Gomez	R	5,000	Sons & Daughters
Russell	С	1,666	Sons & Daughters
Sanchez-Fernandez	U	1,500	Sons & Daughters
Sasser	F	1,000	Sons & Daughters
Schiermeister	К	2,667	Sons & Daughters
Schoonhoven	К	2,000	Sons & Daughters
Schroeder	N	3,000	Sons & Daughters
Schroeder	J	3,333	Sons & Daughters
Scott	Μ	7,500	Sons & Daughters
Scott	D	2,500	Sons & Daughters
Shackelford	K	5,000	Sons & Daughters
Shaffer	В	5,000	Sons & Daughters
Sisk	М	1,500	Sons & Daughters
Slone	Ν	1,000	Sons & Daughters
Smith	Т	3,000	Sons & Daughters

The Ford Family Foundation 93-6026156 Schedule 12 Page 23 of 33

Scholarship Disbursements to Individuals

990PF Schedule 12 For the year ended December 31, 2011

Last Name	<u>First Initial</u>	<u>Amount</u>	<u>Scholaraship Program</u>
Smith	F	1,000	Sons & Daughters
Smith	J	5,000	Sons & Daughters
Snyder	Е	2,000	Sons & Daughters
Spaulding	Z	2,667	Sons & Daughters
Sterling	В	3,000	Sons & Daughters
Stidham	S	3,000	Sons & Daughters
Stoltenburg	С	3,000	Sons & Daughters
Stotler	Α	5,000	Sons & Daughters
Stott	А	1,500	Sons & Daughters
Tally	М	5,000	Sons & Daughters
Taylor	N	1,666	Sons & Daughters
Terhune	D	1,666	Sons & Daughters
Tice	В	1,666	Sons & Daughters
Tommasini	J	3,334	Sons & Daughters
Trimnell	S	5,000	Sons & Daughters
Trimnell	В	1,000	Sons & Daughters
Trullinger	S	5,000	Sons & Daughters
Valdovinos Chavez	М	2,000	Sons & Daughters
Valencia	J	5,000	Sons & Daughters
Vanderhoof	А	5,000	Sons & Daughters
Vanderhoof	E	5,000	Sons & Daughters
Vijay	С	6,667	Sons & Daughters
Vijay	Ca	3,000	Sons & Daughters
Walters	К	5,000	Sons & Daughters
Walters	Н	5,000	Sons & Daughters
Walton	S	3,000	Sons & Daughters
Watts	А	2,500	Sons & Daughters
Welcher	D	5,000	Sons & Daughters
West	К	4,334	Sons & Daughters
White	R	2,000	Sons & Daughters
White	В	2,000	Sons & Daughters
White	С	5,000	Sons & Daughters
Whiteley	E	1,666	Sons & Daughters
Wilson	S	5,000	Sons & Daughters
Wisbey	Z	1,666	Sons & Daughters
Wolleat	А	2,000	Sons & Daughters
Wright	М	1,500	Sons & Daughters
Wynegar	К	6,667	Sons & Daughters
Young	D	5,000	Sons & Daughters
Ziegler	J	3,333	Sons & Daughters
Adair	К	8,333	Ford ReStart
Adams	Α	16,372	Ford ReStart

The Ford Family Foundation 93-6026156 Schedule 12 Page 24 of 33

Scholarship Disbursements to Individuals

990PF Schedule 12

For the year ended December 31, 2011

Last Name	<u>First Initial</u>	Amount	Scholaraship Program
Aldrich	s	8,974	Ford ReStart
Allen	N	13,969	Ford ReStart
Ankle	Е	12,611	Ford ReStart
Araujo	S	5,096	Ford ReStart
Armstrong	Е	21,794	Ford ReStart
Ashbaugh	J	9,754	Ford ReStart
Aviles	Ι	9,220	Ford ReStart
Baird	К	9,452	Ford ReStart
Baller	М	7,640	Ford ReStart
Barron	М	8,655	Ford ReStart
Beattie	М	12,292	Ford ReStart
Beeman	К	6,631	Ford ReStart
Belden	J	6,669	Ford ReStart
Belden	J	19,518	Ford ReStart
Benedict	D	21,142	Ford ReStart
Bengtson	Н	12,763	Ford ReStart
Bergman	D	6,355	Ford ReStart
Boettcher	С	19,160	Ford ReStart
Braden	Т	16,666	Ford ReStart
Broady	J	21,287	Ford ReStart
Buell	К	18,479	Ford ReStart
Byers	К	23,446	Ford ReStart
Campbell	J	12,441	Ford ReStart
Carrillo	S	8,775	Ford ReStart
Cavalli	К	9,678	Ford ReStart
Charpentier Philippi	E	9,008	Ford ReStart
Cheney	К	12,330	Ford ReStart
Clayton	Т	9,913	Ford ReStart
Cocheu	R	5,787	Ford ReStart
Conway	К	7,210	Ford ReStart
Coppock	М	27,937	Ford ReStart
Covarrubias	J	4,703	Ford ReStart
Crumrine	Е	13,532	Ford ReStart
Cupp	L	20,635	Ford ReStart
Darabi	F	20,627	Ford ReStart
Davis	J	22,309	Ford ReStart
Davis	S	13,698	Ford ReStart
DeGreef	J	4,746	Ford ReStart
Delatorre	М	23,715	Ford ReStart
Deruyter	R	24,426	Ford ReStart
Dexter	E	7,089	Ford ReStart
Dirren	С	19,856	Ford ReStart

The Ford Family Foundation 93-6026156 Schedule 12 Page 25 of 33

Scholarship Disbursements to Individuals

990PF Schedule 12

For the year ended December 31, 2011

Last Name	<u>First Initial</u>	Amount	<u>Scholaraship Program</u>
Douglas	 T	16,248	Ford ReStart
Duncanson	L	12,500	Ford ReStart
Duwell II	V	7,593	Ford ReStart
Fast	С	4,275	Ford ReStart
Frawley	Н	31,915	Ford ReStart
Frost	D	22,748	Ford ReStart
Gao	Y	9,787	Ford ReStart
Gibbons	А	4,279	Ford ReStart
Gierga	S	9,771	Ford ReStart
Gomez	С	7,044	Ford ReStart
Goodman	Т	14,783	Ford ReStart
Gross	М	4,365	Ford ReStart
Halfmoon	G	12,178	Ford ReStart
Harris	А	9,247	Ford ReStart
Hastings	J	24,028	Ford ReStart
Hill	С	16,349	Ford ReStart
Huffstutter	L	23,540	Ford ReStart
Irish	К	17,926	Ford ReStart
James	Е	12,136	Ford ReStart
Johnson	J	8,333	Ford ReStart
Johnson	К	12,068	Ford ReStart
Jolly	R	5,627	Ford ReStart
Jones	К	12,285	Ford ReStart
Jones	В	3,766	Ford ReStart
Kaine Drake	Μ	7,641	Ford ReStart
Kampstra	S	15,098	Ford ReStart
Kanne	G	26,389	Ford ReStart
Kashubin	S	9,933	Ford ReStart
Kenner	К	4,648	Ford ReStart
Kilpatrick	Н	8,826	Ford ReStart
Kitumba	R	23,969	Ford ReStart
Knapp	J	18,523	Ford ReStart
Knechtges	L	15,198	Ford ReStart
Kobrin	E	15,001	Ford ReStart
Kropp	Т	11,498	Ford ReStart
Krueger	С	3,918	Ford ReStart
Kurtzbein	D	13,452	Ford ReStart
Kutmanalieva	N	12,500	Ford ReStart
Kutsev	N	7,602	Ford ReStart
Kyllingmark	Н	20,495	Ford ReStart
Lalonde	В	6,185	Ford ReStart
Lamp	Р	10,844	Ford ReStart

The Ford Family Foundation 93-6026156 Schedule 12 Page 26 of 33

Scholarship Disbursements to Individuals

990PF Schedule 12

For the year ended December 31, 2011

Last Name	First Initial	Amount	<u>Scholaraship Program</u>
Landolt	K	11,078	Ford ReStart
LaRoque	Е	15,662	Ford ReStart
Lauritzen	Е	7,898	Ford ReStart
Lee	В	3,918	Ford ReStart
Levison	L	7,196	Ford ReStart
Lilley	С	10,352	Ford ReStart
Limbrunner-Bartlett	v	1,997	Ford ReStart
Lininger	К	11,955	Ford ReStart
Lloyd	М	17,059	Ford ReStart
Lor	J	8,630	Ford ReStart
Lougee	S	12,370	Ford ReStart
Lund	R	2,606	Ford ReStart
Marberry	L	10,804	Ford ReStart
Mathias	А	17,330	Ford ReStart
Matocha	Μ	4,667	Ford ReStart
McCulley	Н	18,324	Ford ReStart
McKinney	М	13,066	Ford ReStart
Michie	М	15,438	Ford ReStart
Morris	G	11,295	Ford ReStart
Morris	S	1,894	Ford ReStart
Morton	J	4,089	Ford ReStart
Mosquera-Mena	G	9,794	Ford ReStart
Munoz	М	14,385	Ford ReStart
Murphy	С	5,322	Ford ReStart
Neal	N	19,269	Ford ReStart
Newbold	J	8,219	Ford ReStart
Newton	S	3,052	Ford ReStart
Ningsih	L	8,649	Ford ReStart
Noble	М	4,174	Ford ReStart
O'Dell	С	9,002	Ford ReStart
O'Leary-Hunter	С	7,744	Ford ReStart
Olsen	Т	25,514	Ford ReStart
O'Quinn	N	9,938	Ford ReStart
O'Sullivan	J	14,476	Ford ReStart
Pennington	А	10,572	Ford ReStart
Pich	М	8,639	Ford ReStart
Pilafian	J	20,354	Ford ReStart
Pinard	Т	10,501	Ford ReStart
Post	В	2,534	Ford ReStart
Ramos	0	23,222	Ford ReStart
Razoto	D	6,968	Ford ReStart
Riedel	Т	4,242	Ford ReStart

The Ford Family Foundation 93-6026156 Schedule 12 Page 27 of 33

Scholarship Disbursements to Individuals

990PF Schedule 12 For the year ended December 31, 2011

RobbinsN14,726Ford ReStartRobinson RaslerR10,895Ford ReStartRodgersC11,239Ford ReStartRodriguezP7,672Ford ReStartRoskottS16,659Ford ReStartRussellS6,661Ford ReStartSanchezI22,331Ford ReStartSandoval ArreolaM5,107Ford ReStartSarabiaA9,714Ford ReStartSatterJ(1,071)Ford ReStartSchmidtF14,954Ford ReStartSevilla-BazanT11,901Ford ReStart	Last Name	<u>First Initial</u>	<u>Amount</u>	Scholaraship Program
RodgersC11,239Ford ReStartRodriguezP7,672Ford ReStartRoskottS16,659Ford ReStartRussellS6,661Ford ReStartSanchezI22,331Ford ReStartSandoval ArreolaM5,107Ford ReStartSarabiaA9,714Ford ReStartSatterJ(1,071)Ford ReStartSchmidtF14,954Ford ReStart	Robbins	Ν	14,726	Ford ReStart
RodriguezP7,672Ford ReStartRoskottS16,659Ford ReStartRussellS6,661Ford ReStartSanchezI22,331Ford ReStartSandoval ArreolaM5,107Ford ReStartSarabiaA9,714Ford ReStartSatterJ(1,071)Ford ReStartSchmidtF14,954Ford ReStart	Robinson Rasler	R	10,895	Ford ReStart
RoskottS16,659Ford ReStartRussellS6,661Ford ReStartSanchezI22,331Ford ReStartSandoval ArreolaM5,107Ford ReStartSarabiaA9,714Ford ReStartSatterJ(1,071)Ford ReStartSchmidtF14,954Ford ReStart	Rodgers	С	11,239	Ford ReStart
RussellS6,661Ford ReStartSanchezI22,331Ford ReStartSandoval ArreolaM5,107Ford ReStartSarabiaA9,714Ford ReStartSatterJ(1,071)Ford ReStartSchmidtF14,954Ford ReStart	Rodriguez	Р	7,672	Ford ReStart
SanchezI22,331Ford ReStartSandoval ArreolaM5,107Ford ReStartSarabiaA9,714Ford ReStartSatterJ(1,071)Ford ReStartSchmidtF14,954Ford ReStart	Roskott	S	16,659	Ford ReStart
Sandoval ArreolaM5,107Ford ReStartSarabiaA9,714Ford ReStartSatterJ(1,071)Ford ReStartSchmidtF14,954Ford ReStart	Russell	S	6,661	Ford ReStart
SarabiaA9,714Ford ReStartSatterJ(1,071)Ford ReStartSchmidtF14,954Ford ReStart	Sanchez	Ι	22,331	
SatterJ(1,071)Ford ReStartSchmidtF14,954Ford ReStart	Sandoval Arreola	Μ	5,107	
Schmidt F 14,954 Ford ReStart	Sarabia	Α	9,714	Ford ReStart
	Satter	J	(1,071)	Ford ReStart
Sevilla-Bazan T 11 901 Ford ReStart	Schmidt	F	14,954	
	Sevilla-Bazan	Т	11,901	Ford ReStart
Sexton J 8,358 Ford ReStart	Sexton	J	8,358	Ford ReStart
Shull A 15,128 Ford ReStart	Shull	Α	15,128	Ford ReStart
Silva-Horta V 14,770 Ford ReStart	Silva-Horta	V	14,770	Ford ReStart
Smothers S 333 Ford ReStart	Smothers	S	333	Ford ReStart
Sorenson E 18,003 Ford ReStart	Sorenson	Е	18,003	Ford ReStart
Sperry-Hudson M 3,646 Ford ReStart	Sperry-Hudson	Μ	3,646	Ford ReStart
Squire M 3,814 Ford ReStart	Squire	Μ	3,814	Ford ReStart
Stauss T 4,923 Ford ReStart	Stauss	Т	4,923	Ford ReStart
Stetson D 3,442 Ford ReStart	Stetson	D	3,442	Ford ReStart
Stevens S 10,515 Ford ReStart	Stevens	S	10,515	Ford ReStart
Stewart V 26,139 Ford ReStart	Stewart	V	26,139	Ford ReStart
Stirling J 3,604 Ford ReStart	Stirling	J	3,604	Ford ReStart
Struckman B 15,037 Ford ReStart	Struckman	В	15,037	Ford ReStart
Stuck R 4,945 Ford ReStart	Stuck	R	4,945	Ford ReStart
Thackeray B 8,505 Ford ReStart	Thackeray	В	8,505	Ford ReStart
Thogmartin A 16,702 Ford ReStart	Thogmartin	А	16,702	Ford ReStart
Thompson B 3,504 Ford ReStart	Thompson	В	3,504	Ford ReStart
Tibbitts J 27,304 Ford ReStart	Tibbitts	J	27,304	Ford ReStart
Tinkham G 16,629 Ford ReStart	Tinkham	G	16,629	Ford ReStart
Traufler M 10,231 Ford ReStart	Traufler	М	10,231	Ford ReStart
Tumblin R 9,917 Ford ReStart	Tumblin	R	9,917	Ford ReStart
Ujakovich Gometz M 23,134 Ford ReStart	Ujakovich Gometz	М	23,134	Ford ReStart
van Lienden A 1,217 Ford ReStart	van Lienden	А	1,217	Ford ReStart
Walinski E 12,500 Ford ReStart	Walinski	E	12,500	Ford ReStart
Walker M 8,127 Ford ReStart	Walker	М	8,127	Ford ReStart
Walker Mi 7,960 Ford ReStart	Walker	Mi		Ford ReStart
Watson C 19,349 Ford ReStart	Watson	С	19,349	Ford ReStart
Weimer A 8,333 Ford ReStart	Weimer	А		Ford ReStart
Welch N 21,746 Ford ReStart	Welch	N		Ford ReStart
Westbrooks K 20,968 Ford ReStart	Westbrooks	K	20,968	Ford ReStart

The Ford Family Foundation 93-6026156 Schedule 12 Page 28 of 33

Scholarship Disbursements to Individuals

990PF Schedule 12 For the year ended December 31, 2011

Last <u>Name</u>	<u>First Initial</u>	Amount	Scholaraship Program
Wheeler	J	20,581	Ford ReStart
Whiteid	K	18,025	Ford ReStart
Wilhite	К	23,740	Ford ReStart
Williams	Т	12,526	Ford ReStart
Williams	D	6,186	Ford ReStart
Williams	К	16,622	Ford ReStart
Williams	J	11,024	Ford ReStart
Williams	S	7,220	Ford ReStart
Wilson	J	10,117	Ford ReStart
Wilson	R	3,346	Ford ReStart
Wilson	К	12,472	Ford ReStart
Wimer	В	4,559	Ford ReStart
Winchester	J	17,105	Ford ReStart
Wisniewski	J	13,666	Ford ReStart
Wold	R	9,158	Ford ReStart
Wood	L	17,035	Ford ReStart
Wood	А	6,316	Ford ReStart
Wright	А	16,605	Ford ReStart
Wytcherley	S	12,500	Ford ReStart
Beeman	K	15,000	Ford Restart Graduate
Clayton	Т	7,500	Ford Restart Graduate
Davis	R	15,000	Ford Restart Graduate
Gray	А	15,000	Ford Restart Graduate
Kjosness	D	14,100	Ford Restart Graduate
Lee	В	5,000	Ford Restart Graduate
Limbrunner-Bartlett	V	8,430	Ford Restart Graduate
Matocha	М	15,000	Ford Restart Graduate
McKee	М	(192)	Ford Restart Graduate
McPartland	М	7,500	Ford Restart Graduate
Meyers	G	13,048	Ford Restart Graduate
Mong	J	5,131	Ford Restart Graduate
Ogle	D	5,000	Ford Restart Graduate
Russell	S	10,000	Ford Restart Graduate
Stafford	Н	15,000	Ford Restart Graduate
Steiner	В	9,920 ;	Ford Restart Graduate
Strickland	J	15,000	Ford Restart Graduate
Warner	R	15,000	Ford Restart Graduate
Wimer	В	10,000	Ford Restart Graduate
Morris	J	10,000	Ford Restart Graduate
Morton	J	7,500	Ford Restart Graduate
Abban	N	1,500	Ford Jumpstart
Abrao	С	3,000	Ford Jumpstart

The Ford Family Foundation 93-6026156 Schedule 12 Page 29 of 33

Scholarship Disbursements to Individuals

990PF Schedule 12 For the year ended December 31, 2011

Last Name	<u>First Initial</u>	Amount	Scholaraship Program
Adams	S	1,000	Ford JumpStart
Aldrich	E	1,500	Ford Jumpstart
Alford	J	1,500	Ford Jumpstart
Allen	В	1,500	Ford Jumpstart
Baca	Н	3,000	Ford Jumpstart
Barke	S	3,000	Ford Jumpstart
Beam	С	1,500	Ford Jumpstart
Bittner	Ν	3,000	Ford Jumpstart
Blankenship	К	1,000	Ford Jumpstart
Bly	М	3,000	Ford Jumpstart
Brown	Е	3,000 ,	Ford Jumpstart
Brown	С	4,334	Ford Jumpstart
Buckley	Е	3,000	Ford Jumpstart
Buckley	М	1,000	Ford Jumpstart
Callaway	Н	1,000	Ford Jumpstart
Candelaria	D	3,000	Ford Jumpstart
Carlson	С	5,000	Ford Jumpstart
Castaneda	А	1,500 '	Ford Jumpstart
Chaffee	J	3,000	Ford Jumpstart
Cole	V	1,500	Ford Jumpstart
Cooper	С	1,000	Ford Jumpstart
Culler	С	1,000	Ford JumpStart
Daniels	А	1,500	Ford Jumpstart
Day	R	6,667	Ford JumpStart
Dingus	А	3,000	Ford JumpStart
Eastlick	С	3,000	Ford JumpStart
Evers	В	2,000	Ford JumpStart
Feger	В	1,666	Ford JumpStart
Feger	С	3,333	Ford JumpStart
Ferguson	S	1,500	Ford JumpStart
Fisher	E	1,000	Ford JumpStart
Flores	J	2,000	Ford JumpStart
Foster	E	3,000	Ford JumpStart
Francis	Н	3,000	Ford JumpStart
Furlow	Н	2,000	Ford JumpStart
Garcia	М	3,000	Ford JumpStart
Gill	С	3,000	Ford JumpStart
Goforth	Е	5,000	Ford JumpStart
Gonzales	R	1,500	Ford JumpStart
Gray	К	2,000	Ford JumpStart
Greene	А	1,666	Ford JumpStart
Hall	С	2,000	Ford JumpStart
		•	-

The Ford Family Foundation 93-6026156 Schedule 12 Page 30 of 33

Scholarship Disbursements to Individuals

990PF Schedule 12

For the year ended December 31, 2011

Last Name	<u>First Initial</u>	Amount	Scholaraship Program
Hall	ĸ	1,000	Ford JumpStart
Hammon	С	2,500	Ford JumpStart
Hammon	R	1,666	Ford JumpStart
Hanna	J	1,500	Ford JumpStart
Hartwick	А	2,000	Ford JumpStart
Hawkins	Н	2,000	Ford JumpStart
Heineman	Т	3,000	Ford JumpStart
Henkel	N	3,000	Ford JumpStart
Humbert	Т	3,000	Ford JumpStart
Kerns	Е	1,500	Ford JumpStart
Kindel	М	1,000	Ford JumpStart
Kinyoun	K	3,000	Ford JumpStart
Kissinger	К	3,000	Ford JumpStart
Kusler	А	2,000	Ford JumpStart
Lamanna	N	1,500	Ford JumpStart
Layfield	В	1,000	Ford JumpStart
LeRoy	К	3,000	Ford JumpStart
Lesher	J	3,000	Ford JumpStart
Liu	N	2,000	Ford JumpStart
Marney	S	2,000	Ford JumpStart
McBride	R	1,500	Ford JumpStart
McCann	J	6,667	Ford JumpStart
McGiffin	N	1,500	Ford JumpStart
Meacham	N	5,000	Ford JumpStart
Meigs	С	2,000	Ford JumpStart
Meil	J	1,000	Ford JumpStart
Meza	E	3,000	Ford JumpStart
Middleton	А	1,667	Ford JumpStart
Miller	N	2,000	Ford JumpStart
Minor	М	3,000	Ford JumpStart
Mitchell	Ν	1,500	Ford JumpStart
Mobley	К	5,334	Ford JumpStart
Morales	М	1,500	Ford JumpStart
Moreno	А	1,666	Ford JumpStart
Moreno Luna	А	5,000	Ford JumpStart
Moreno-Luna	Н	3,333	Ford JumpStart
Mozingo	J	2,000	Ford JumpStart
Nadig	А	3,000	Ford JumpStart
Ngouyaphanh	К	1,500	Ford JumpStart
Norris	Н	1,666	Ford JumpStart
Ochoa	Е	6,666	Ford JumpStart
O'Connell	S	1,000	Ford JumpStart

The Ford Family Foundation 93-6026156 Schedule 12 Page 31 of 33

Scholarship Disbursements to Individuals

990PF Schedule 12 For the year ended December 31, 2011

Last Name	<u>First Initial</u>	Amount	Scholaraship Program
Odle	K	3,000	Ford JumpStart
Olson	J	3,000	Ford JumpStart
Onsurez	V	3,000	Ford JumpStart
Ott	С	1,500	Ford JumpStart
Pantekoek	С	2,000	Ford JumpStart
Pantekoek	С	1,000	Ford JumpStart
		3,000	Ford JumpStart
Patel	Р	1,500	Ford JumpStart
Payne	Α	1,500	Ford JumpStart
Pena	D	1,500	Ford JumpStart
Phillips	J	1,500	Ford JumpStart
Quigley	С	1,500	Ford JumpStart
Richards	K	1,000	Ford JumpStart
Rocco	D	1,000	Ford JumpStart
Rocco	D	2,000	Ford JumpStart
		3,000	Ford JumpStart
Rocco	Do	2,000	Ford JumpStart
Rodriguez	Z	2,000	Ford JumpStart
Rojas	С	2,000	_ Ford JumpStart
Roque	С	2,000	Ford JumpStart
Scalera	K	1,500	Ford JumpStart
Schnack	Т	1,500	Ford JumpStart
Schroeder	S	3,000	Ford JumpStart
Schroeder	U	1,000	Ford JumpStart
Settle	А	1,666	Ford JumpStart
Sifers	S	1,000	Ford JumpStart
Smith	F	2,000	Ford JumpStart
Smith	S	3,000	Ford JumpStart
Smith	T	3,000	Ford JumpStart
Spangle	Т	3,000	Ford JumpStart
Standley	С	3,000	Ford JumpStart
Stanley	Е	2,000	Ford JumpStart
Tavalero	А	1,500	Ford JumpStart
Tenbrook	W	3,000	Ford JumpStart
Tessman	А	3,000	Ford JumpStart
Toloy	Т	3,000	Ford JumpStart
Trevino	В	1,500	Ford JumpStart
Unicume	J	2,000	Ford JumpStart
Unicume	А	4,334	Ford JumpStart
Vargas-Whitherell	J	1,500	Ford JumpStart
Vasser	М	1,000	Ford JumpStart
VonSaggern	N	2,000	Ford JumpStart

The Ford Family Foundation 93-6026156 Schedule 12 Page 32 of 33

Scholarship Disbursements to Individuals

990PF Schedule 12 For the year ended December 31, 2011

<u>Last Name</u>	<u>First Initial</u>	Amount	Scholaraship Program
Wathen	М	3,000	Ford JumpStart
Welch	К	3,000	Ford JumpStart
Wheelock	К	1,000	Ford JumpStart
White	Μ	1,500	Ford JumpStart
Williams	D	3,000	Ford JumpStart
Williams	С	2,500	Ford JumpStart
Wyckoff	А	3,000	Ford JumpStart

Scholarship Payments to Individuals

1, 2011 through December 31, 2011

January

10,999,301

The Ford Family Foundation Schedule 13 - 990PF Part VII-A December 31, 2011

The Ford Family Foundation made a \$4,300,000 grant to an advised fund at the Oregon Community Foundation in 2011. The funds will be used to further the Ford Family Foundation's mission of "successful citizens and vital rural communities". The funds will be directed to public charities supporting their projects in areas such as:

Access to Health and Dental Services Child Abuse prevention and Intervention Public Convening Spaces Positive Youth Development Technical Assistance Critical Needs



.

THE FORD FAMILY FOUNDATION

Financial Statements

December 31, 2011 and 2010

(With Independent Auditors' Report Thereon)

.



KPMG LLP Suite 3800 1300 South West Fifth Avenue Portland, OR 97201

Independent Auditors' Report

The Board of Directors The Ford Family Foundation:

We have audited the accompanying statements of financial position of The Ford Family Foundation (an Oregon not-for-profit corporation) (the Foundation) as of December 31, 2011 and 2010 and the related statements of activities and cash flows for the years then ended. These financial statements are the responsibility of the Foundation's management. Our responsibility is to express an opinion on these financial statements based on our audits.

We conducted our audits in accordance with auditing standards generally accepted in the United States of America. Those standards require that we plan and perform the audit to obtain reasonable assurance about whether the financial statements are free of material misstatement. An audit includes consideration of internal control over financial reporting as a basis for designing audit procedures that are appropriate in the circumstances, but not for the purpose of expressing an opinion on the effectiveness of the Foundation's internal control over financial reporting. Accordingly, we express no such opinion. An audit also includes examining, on a test basis, evidence supporting the amounts and disclosures in the financial statements, as well as evaluating the overall financial statement presentation. We believe that our audits provide a reasonable basis for our opinion.

In our opinion, the financial statements referred to above present fairly, in all material respects, the financial position of The Ford Family Foundation as of December 31, 2011 and 2010, and its change in net assets and its cash flows for the years then ended, in conformity with U.S. generally accepted accounting principles.

KPMG LIP

September 24, 2012



Statements of Financial Position

December 31, 2011 and 2010

Assets	2011	2010
Cash and cash equivalents	\$ 3,541,734	8,285,721
Interest and dividends receivable	753,878	363,230
Prepaid expenses and other assets	665,141	572,921
Investments	664,856,247	732,312,301
Property and equipment, net	3,545,024	3,651,539
Total assets	\$ 673,362,024	745,185,712
Liabilities and Unrestricted Net Assets		
Accounts payable and accrued expenses	\$ 847,466	697,278
Deferred excise tax payable	3,061,046	4,468,705
Grants and scholarships payable	29,026,593	25,912,543
Total liabilities	32,935,105	31,078,526
Unrestricted net assets	640,426,919	714,107,186
Total liabilities and unrestricted net assets	\$ 673,362,024	745,185,712

-

.

- 4 -

See accompanying notes to financial statements.

Statements of Activities

Years ended December 31, 2011 and 2010

	_	2011	2010
Net investment income: Interest and dividends Net (depreciation) appreciation in fair value of investments Other investment expense Less investment-related fees	\$	10,856,002 (46,735,708) (74,013) (2,999,655)	11,433,151 79,347,793 (3,035) (2,740,162)
Total net investment (loss) income	-	(38,953,374)	88,037,747
Expenses: Grants and scholarships awarded Program and administrative Excise tax (benefit) provision	-	28,035,929 7,446,662 (755,698)	27,216,160 7,038,142 1,695,509
Total expenses	-	34,726,893	35,949,811
Change in unrestricted net assets		(73,680,267)	52,087,936
Unrestricted net assets, beginning of year	_	714,107,186	662,019,250
Unrestricted net assets, end of year	\$ =	640,426,919	714,107,186

See accompanying notes to financial statements.

Statements of Cash Flows

Years ended December 31, 2011 and 2010

	2011	2010
Cash flows from operating activities:		
Change in unrestricted net assets	\$ (73,680,267)	52,087,936
Adjustments to reconcile change in unrestricted net assets to net		
cash used in operating activities:		
Net change in fair value of investments	46,735,708	(79,357,218)
Depreciation and amortization expense	194,955	188,938
Change in deferred excise taxes payable	(1,407,659)	1,098,715
(Increase) decrease in interest and dividends receivable	(390,648)	146,096
Increase in grants and scholarships payable	3,114,050	6,039,045
(Increase) decrease in prepaid expenses and other assets	(92,220)	279,699
Increase in accounts payable and accrued expenses	150,188	243,403
Net cash used in operating activities	(25,375,893)	(19,273,386)
Cash flows from investing activities:		
Proceeds from sales of investments	304,359,115	264,721,898
Purchases of investments	(283,638,769)	(270,693,910)
Purchases of property and equipment	(88,440)	(90,928)
Net cash provided by (used in) investing activities	20,631,906	(6,062,940)
Net decrease in cash and cash equivalents	(4,743,987)	(25,336,326)
Cash and cash equivalents at beginning of year	8,285,721	33,622,047
Cash and cash equivalents at end of year	\$ 3,541,734	8,285,721
Supplemental disclosure of cash flow information: Cash paid for taxes	\$ 752,000	401,000

See accompanying notes to financial statements.

-

Notes to Financial Statements

December 31, 2011 and 2010

(1) Organization

In 1957, Kenneth W. and Hallie Ford created the Kenneth W. Ford Foundation (the Foundation), which received its Internal Revenue Service (IRS) determination letter dated October 1957.

In 1996, restated articles of incorporation were filed with the State of Oregon, renaming the nonprofit corporation as The Ford Family Foundation. In 2003 and 2008, the Foundation's mission was further refined and the articles restated in conformance with the Oregon Nonprofit Corporation Act.

The Foundation's geographical emphasis is on rural communities in Oregon and Siskiyou County, California. It operates large, internal initiatives such as scholarship programs, The Ford Institute for Community Building, and it awards grants in several categories. The Foundation's mission is "successful citizens and vital rural communities."

(2) Summary of Significant Accounting Policies

(a) Classification of Unrestricted Net Assets

The Articles of Incorporation include a provision whereby an Advisory Committee may make recommendations regarding charitable distributions from a fund established within the Foundation. The assets of this special fund are commingled with the assets of the Foundation and are classified as unrestricted net assets since recommendations of the Advisory Committee must meet the mission of

unrestricted net assets since recommendations of the Advisory Committee must meet th the Foundation.

(b) Contributions

Contributions are recorded at their estimated fair value on the date of receipt of the assets or unconditional promise to give.

(c) Cash and Cash Equivalents

Cash and cash equivalents consist of highly liquid, temporary cash investments with original maturity dates of less than three months from the date of purchase.

(d) Investments

Investments in marketable equity securities and fixed income securities are stated at fair value. The fair value of all fixed income and equity securities with a readily determinable fair value are based on quotations obtained from national securities exchanges. The Foundation considers investments in common and collective trusts, limited partnerships, and venture capital funds to be alternative investments. Alternative investments are valued at the net asset value (NAV) of the investment. U.S. generally accepted accounting principles allows for the use of NAV as a practical expedient for the estimation of the fair value of the investments in investment companies for which the investment does not have a readily determinable fair value. Those estimated fair values may differ significantly from the values that would have been used had a ready market for those securities existed.

The increase or decrease in the fair value of assets that occurs during the year, including realized and unrealized gains and losses, is reflected in the statement of activities.

Notes to Financial Statements

December 31, 2011 and 2010

Purchases and sales of investments are recorded on a trade-date basis

(e) **Property and Equipment**

17

Property and equipment consist primarily of land, the Foundation's office building, office furnishings, and equipment. All depreciable assets are recorded at cost and depreciated using the straight-line method over their estimated useful lives. The Foundation capitalizes all depreciable assets in excess of \$500. The average useful lives assigned to property and equipment are as follows:

Land improvements	15 – 20 years
Building structure	40 years
Fencing and gates	7 – 15 years
Office furniture	2 – 10 years
Computers	3 – 7 years
Software	5 years
Office equipment	3 – 7 years
Automobiles	3 – 5 years

(f) Grants and Scholarships

Grants and scholarships are recorded on the date the grants and scholarships are approved by the Foundation's board of directors or its president. Scholarships payable are recorded based on the current known number of scholarship participants and future estimated educational expenses. Actual payments may differ from these estimates due to attrition and the variable nature of educational costs. These differences are accounted for prospectively as a change in estimate.

(g) Excise Taxes

The Foundation has received a determination letter from the Internal Revenue Service (IRS) stating that it is exempt from federal income taxes as an organization described in Section 501(c)(3) of the Internal Revenue Code (the Code). In management's opinion, the Foundation operates in a manner that qualifies it for tax-exempt status. Additionally, the Foundation is subject to income taxes on any net income that is derived from a trade or business, regularly carried on, and not in furtherance of the purposes for which it was granted exemption. No income tax provision has been recorded as the net income, if any, from any unrelated trade or business, in the opinion of management, is not material to the basic financial statements taken as a whole. Deferred excise taxes result when unrealized gains create a tax obligation; however, current taxes are not due until such gains are realized.

As a private foundation, the Foundation is subject to a 2% excise tax on net investment income, which is accrued in the statements of financial position and includes realized gains, interest and dividend income less any investment fees, unless it qualifies under Section 4940(e) of the Code, under the provisions of which the excise tax on net investment income is reduced to 1%. The Foundation did not meet the requirements of Section 4940(e) for either the years ended December 31, 2011 and 2010. Thus, a 2% excise tax (benefit) on net investment income (loss) is reflected in the accompanying statements of activities for the years ended December 31, 2011 and 2010.

Notes to Financial Statements

December 31, 2011 and 2010

Accounting principles generally accepted in the United States of America require foundation management to evaluate tax positions taken by the Foundation and recognize a tax liability (or asset) if the Foundation has taken an uncertain position that more likely than not would not be sustained upon examination by the Internal Revenue Service. The foundation administrator has analyzed the tax positions taken by the Foundation, and has concluded that as of December 31, 2011, there are no uncertain positions taken or expected to be taken that would require recognition of a liability (or asset) or disclosure in the financial statements.

(h) Estimates

The preparation of financial statements in conformity with U.S. generally accepted accounting principles requires management to make estimates and assumptions that affect the reported amounts of assets and liabilities and disclosure of contingent assets and liabilities at the date of the financial statements and the reported amounts of revenues and expenses during the reporting period. Actual results could differ from those estimates.

(i) Fair Value of Financial Instruments

The Foundation has estimated fair values of financial instruments using available market information and appropriate valuation methodologies. At December 31, 2011 and 2010, the carrying values of cash and cash equivalents, receivables, accounts payable and accrued expenses, excise tax payable, and grants and scholarships payable approximate fair value due to the nature of these instruments.

(3) Contribution Held in Escrow

The Foundation is the remainder beneficiary of the estate of Hallie Ford, which is currently in probate. The Foundation received no cash from the estate of Hallie Ford in 2011 or 2010. The Foundation expects to receive additional funds upon the final settlement of the estate, which primarily consists of nonvoting shares of preferred stock in RLC Industries Co.

Notes to Financial Statements

December 31, 2011 and 2010

(4) Investments

The following is a summary of investments as of December 31, 2011 and 2010:

	_	2011	2010
Cash	\$	350,968	100,015
Bonds:			
Short term		6,286,176	18,906,715
Intermediate		9,240,387	44,918,552
Inflationary hedge		6,066,297	8,174,302
Equity securities:			
Mid cap		12,753,466	12,449,890
Large cap		230,235,342	254,740,954
Real estate		33,474,076	36,647,950
Strategic value		33,446,865	32,924,898
Common collective trusts:			
Growth		47,132,596	60,066,686
Hedge funds		194,373,518	174,836,714
Inflationary hedge funds		25,683,102	22,587,426
Partnerships – Venture capital and buyout		65,640,147	65,784,892
Other		173,307	173,307
Total investments	\$ _	664,856,247	732,312,301

At December 31, 2011 and 2010, the Foundation had approximately \$246 million and \$232 million, respectively, in investments, which are not readily marketable. These investments represented approximately 37% of both total investments and total net assets at December 31, 2011 and approximately 31% of both total investments and total net assets at December 31, 2010. These investment instruments may contain elements of both credit and market risk Such risks include, but are not limited to, limited liquidity, absence of regulatory oversight, dependence upon key individuals, emphasis on speculative investments (both derivatives and nonmarketable investments), and nondisclosure of portfolio composition Because these investments are not readily marketable, their estimated value is subject to uncertainty and therefore may differ from the value that would have been used had a ready market for such investments existed. Such difference could be material.

At December 31, 2011 and 2010, the Foundation had committed \$173,890,000 and \$140,215,021, respectively, to private equity funds in the form of limited partnership/trust investments. As of December 31, 2011 and 2010, the Foundation had funded \$104,224,449 and \$94,140,633, respectively, of these commitments. These commitments are due on demand from the general partners/advisors. These partnerships/trusts invest in emerging growth technology companies, venture capital funds, and other alternative investments. The termination of these partnerships/trusts is based upon specific provisions in the agreements.

All investments are held in trust with an institutional custodian and are in managed investment accounts.

Notes to Financial Statements

December 31, 2011 and 2010

(5) Fair Value of Financial Statements

The Foundation has estimated fair values of financial instruments using available market information and appropriate valuation methodologies.

(a) Fair Value Hierarchy

The Foundation follows Accounting Standards Codification (ASC) Topic 820, *Fair Value Measurements and Disclosures* (Topic 820), for fair value measurements of financial assets and financial liabilities. Topic 820 establishes a fair value hierarchy that prioritizes the inputs to valuation techniques used to measure fair value. The hierarchy gives the highest priority to unadjusted quoted prices in active markets for identical assets or liabilities (Level 1 measurements) and the lowest priority to measurements involving significant unobservable inputs (Level 3 measurements). The three levels of the fair value hierarchy are as follows:

- Level 1 inputs are quoted prices (unadjusted) in active markets for identical assets or liabilities that the Foundation has the ability to access at the measurement date. Level 1 includes the Foundation's money market funds, certain equity securities, and fixed income securities purchased via actively traded mutual funds.
- Level 2 inputs are inputs other than quoted prices included within Level 1 that are observable for the asset or liability, either directly or indirectly. Level 2 primarily includes the Foundation's investments in common and collective trusts, commingled funds and certain hedge funds.
 - Level 3 inputs are unobservable inputs for the asset or liability. Level 3 primarily includes the Foundation's alternative investments in private equity investments and certain hedge funds.

The level in the fair value hierarchy within which a fair value measurement in its entirety falls is based on the lowest level input that is significant to the fair value measurement in its entirety.

Notes to Financial Statements

December 31, 2011 and 2010

The following table presents assets and liabilities that are measured at fair value on a recurring basis at December 31, 2011:

	Assets at fair value as of December 31, 2011				2011
	-	Level 1	Level 2	Level 3	Total
Cash	\$	350,968			350,968
Bonds:		·			,
Short term		6,286,176			6,286,176
Intermediate		9,240,387			9,240,387
Inflationary hedge		6,066,297			6,066,297
Equity securities:					
Mid cap		12,753,466			12,753,466
Large cap		197,363,365	32,871,976		230,235,341
Real estate		33,474,076			33,474,076
Strategic value		33,446,865	<u> </u>	—	33,446,865
Common collective trusts:					
Growth			47,132,596		47,132,596
Hedge funds			22,442,469	171,931,050	194,373,519
Inflationary hedge funds			11,103,755	14,579,347	25,683,102
Partnerships – venture					
capital and buyout			—	65,640,147	65,640,147-
Other	_	<u> </u>		173,307	173,307
Total investments	\$_	298,981,600	113,550,796	252,323,851	664,856,247

.

Notes to Financial Statements

December 31, 2011 and 2010

The following table presents assets and liabilities that are measured at fair value on a recurring basis at December 31, 2010:

		Assets at fair value as of December 31, 2010			
	-	Level 1	Level 2	Level 3	Total
Cash	\$	100,015			100,015
Bonds:					
Short term		18,906,715			18,906,715
Intermediate		44,918,552	—		44,918,552
Inflationary hedge		8,174,302			8,174,302
Equity securities:					
Mid cap		12,449,890		<u> </u>	12,449,890
Large cap		254,740,954		<u> </u>	254,740,954
Real estate		36,647,950			36,647,950
Strategic value		32,924,898			32,924,898
Common collective trusts:					
Growth			60,066,686	— <u>—</u>	60,066,686
Hedge funds			19,666,417	155,170,297	174,836,714
Inflationary hedge funds			12,028,315	10,559,111	22,587,426
Partnerships – venture					
capital and buyout				65,784,892	65,784,892
Other	-			173,307	173,307
Total investments	\$_	408,863,276	91,761,418	231,687,607	732,312,301

The following table presents the Foundation's activity for assets measured at fair value on a recurring basis using significant unobservable inputs (Level 3) for the years ended December 31, 2011 and 2010:

Balance at December 31, 2009 Net realized and unrealized gains	\$	182,995,511
and losses		19,563,815
Purchases		37,677,035
Settlements	_	(8,548,754)
Balance at December 31, 2010		231,687,607
Net realized and unrealized gains		
and losses		(4,725,336)
Purchases		95,009,132
Settlements	_	(69,647,552)
Balance at December 31, 2011	\$_	252,323,851

Notes to Financial Statements

December 31, 2011 and 2010

The following table presents information for investments where the NAV was used as a practical expedient to measure fair value at December 31, 2011:

	-	Fair value	Lock-up period	Redemption frequency	Redemption notice period
Common/Collective					
trusts	\$	47,132,596	None	Daily	3 – 31 days
Hedge funds		149,947,266	None	Monthly annually	30 – 90 days
Hedge funds		28,467,320	rolling	Every 24 to 36 months	45 – 90 days
Hedge funds		14,059,381	24-36 months	Every 24 months	30 – 90 days
Hedge funds		2,072,858	0-29 months	NA	NA
Inflationary hedge		11,103,755	None	Monthly annually	5 days

The Foundation holds investments in private equity and inflationary hedge limited partnerships where NAV is used as a practical expedient to measure fair value at December 31, 2011. These partnerships do not allow for periodic redemptions, but rather liquidate upon the termination date as stated in the partnership agreement. As of December 31, 2011, \$57,664,604 of private equity limited partnerships and \$14,757,347 of inflationary hedge limited partnerships had termination dates that ranged from 2012 to 2022.

(6) **Property and Equipment, Net**

Property and equipment, net consisted of the following as of December 31, 2011 and 2010:

	. <u> </u>	2011	2010
Land	\$	400,285	400,285
Land improvements		421,559	421,559
Building		3,864,999	3,864,998
Leasehold improvements		31,641	19,786
Fencing and gates		227,671	227,671
Office furniture and equipment		723,955	792,668
Automobiles		106,455	106,456
Accumulated depreciation	_	(2,231,541)	(2,181,884)
Total property and equipment, net	\$ _	3,545,024	3,651,539

(7) Grants and Scholarships Payable

As of December 31, 2011 and 2010, grants and scholarships payable included \$11,752,961 and \$9,520,094, respectively, of grants approved but not yet disbursed.

As of December 31, 2011 and 2010, grants and scholarships payable included \$17,273,632 and \$16,392,449, respectively, of scholarships awarded but unpaid under five scholarship programs for higher education.

Notes to Financial Statements

December 31, 2011 and 2010

Grants and scholarships awarded but unpaid as of December 31, 2011 are estimated to be paid out in the following fiscal years ending December 31:

2012	\$ 15,573,327
2013	7,625,585
2014	3,496,510
2015	1,377,479
Thereafter	 953,692
	\$ 29,026,593

(8) Related Parties

In instances where a member of the board of directors is an affiliate of a grantee, the board member may participate in the discussion and abstain from voting on that particular grant.

(9) Commitments and Contingencies

The Foundation leases office space in Oregon under noncancelable operating leases requiring a fixed monthly payment. Rent expense for the year ended December 31, 2011 was approximately \$53,450.

Future minimum lease payments due at December 31, 2011 are as follows:

Year ending December 31:	
2012	\$ 66,000
2013	66,000
2014	66,000
2015	66,000
Thereafter	 43,974
	\$ 307,974

(10) Retirement Plans

The Foundation offers a 401(k) plan (the Plan) for all employees who have completed 1 year of service and have reached 21 years of age. Participants can contribute up to 100% of earnings subject to IRS limitations. The Foundation makes a 10% contribution to each participant based on gross wages as well as matches 100% of the first 5% contributed by the participant. During the years ended December 31, 2011 and 2010, the Foundation contributed approximately \$194,174 and \$187,200, respectively, to the Plan.

The Foundation adopted a defined benefit offset plan (pension plan), effective January 1, 2006. Employees 21 years of age are eligible upon completing 1,000 hours after the inception date of the pension plan.

The funded status of the Plan was a net asset of approximately \$501,983 and \$412,532 at December 31, 2011 and 2010, respectively, which is included in prepaid expenses, in the accompanying statements of financial position. The disclosures under ASC Topic 715, *Compensation – Retirement Benefits*, have been omitted given their inconsequential nature to the financial statements.

Notes to Financial Statements December 31, 2011 and 2010

(11) Subsequent Events

The Foundation has performed an evaluation of subsequent events through September 24, 2012, which is the date these financial statements were available to be issued.

	OTO 4 Contract Contract Section							OMB No 1545-0644				
Form		Contracts and Straddles									2011	
Department of the Treasury Internal Revenue Service			Attach to your tax return.								Attachment Sequence No 82	
									ntifying number			
	E FORD FAMILY			F - T		<u> </u>					93-6026156	
Che	ck all applicable boxes	(see instructions)	A B								account election 56 contracts loss election	
Ра	rt I Section 12	56 Contracts	Marke	d to Ma	rket							
(a) Identifi				ication of account					(b) (Loss)		(c) Gain	
1 PASSTHROUGH FROM PARTNE			NERSHI	RSHIPS					302,	469		
											······································	
2	Add the amounts on	line 1 in columns	(b) and (c	.)			. 2	(302,	469)		
3	Net gain or (loss) Co	dd the amounts on line 1 in columns (b) and (c) 2 2 302,4 et gain or (loss) Combine line 2, columns (b) and (c) 3 3 3						3	(302,469)			
4	Form 1099-B adjustments See instructions and attach schedule											
	Combine lines 3 and 4										(302,469)	
6	If you have a net so carried back Enter the									6		
	Carried Dack Enter Inc										<u> </u>	
	Combine lines 5 and 0									7	(302,469)	
8	Short-term capital gain or (loss). Multiply line 7 by 40% (40) Enter here and include on the appropriate line											
9	of Schedule D (see instructions)										(120,988)	
9	of Schedule D (see instructions).							9	(181,481)			
Pa	rt II Gains and L	osses From S	Straddl	es. Atta	ch a separa	te schedule lis	ting ead	ch str	addle and its	comp		
Sec	tion A - Losses Fi	rom Straddles	;	-								
	(a) Description of j				(d) Gross sales price		other basis is more plus (d), e expense of differe		mn (e) (9) re than Unrecognize enter gain on <i>ence</i> offsetting rwise, positions		(h) Recognized loss d If column (f) is more than (g), enter difference Otherwise, enter -0-	
10	·						0.1101	<u> </u>				
11 a	Enter the short-term	•		-	• • •							
_	Schedule D (see insti										a ()	
b	Enter the long-term Schedule D (see insti	-										
Sec	tion B - Gains Fro		<u>· · · · ·</u>	<u></u>	<u></u>	· · · · · · · · · · · · · · · · · · ·	<u></u>	· · ·	<u></u>	<u>. </u>	<u>, , , , , , , , , , , , , , , , , , , </u>	
	(a) Description of property		(b) Date entered into or acquired	intered (C) Date into or closed out		(d) Gross sales price		(e) Cost or other basis plus expense of sale			(f) Gain If column (d) is more than (e), enter difference Otherwise, enter -0-	
12												
 13a	Enter the short-term		s from I	 ine 12 c	l olumn (f) he	ere and include	on the	appr	onriate line of	F		
104	13a Enter the short-term portion of gains from line 12, column (f), here and include on the appropriate line of Schedule D (see instructions) 13a											
b Enter the long-term portion of gains from line 12, column (f), here and include on the appropriate line of Schedule D (see instructions)												
Pa												
Part III Unrecognized Gains From Positions Held on Last Day of Tax Year. Memo Entry Only (see instructions) (e) Unrecognized (e) Unrecognized										(e) Unrecognized gain.		
	(a) Description of property			(b) Dai acquire		(C) Fair market value on last business day of tax year			Cost or other ba as adjusted	asis	If column (c) is more than (d), enter difference Otherwise, enter -0-	
14			_									
			_						·			
						· <u> </u>						

For Paperwork Reduction Act Notice, see instructions.

Form 6781 (2011)