

Fast scanning. Superb results. Legendary HP reliability. HP ScanJet Enterprise Flow 5000 s5





Peak workflow performance, smarter scanning



Fast, smooth scanning even unattended



Professional-grade scanning—simplified

Peak workflow performance, smarter scanning



Save time and improve performance with customized workflows. Seamlessly capture a wide range of paper types in a single operation and send information where you need to.



Convenient delivery

Scan images directly into popular applications without having to open another program, with included and full-featured TWAIN and ISIS® drivers.

Send scans directly to popular cloud destinations—such as Dropbox and Google Drive™—with HP Scan Premium software.



Built-in OCR

Use built-in optical character recognition (OCR) technology to easily transfer scans into editable text, encrypted PDF files, and a wide variety of additional file types.



Centralize control of your devices

Easily integrate devices and gain fresh insight into your scanning. HP Web Jetadmin remote discovery and monitoring features make it easy to onboard and monitor this device.¹




Fast, smooth scanning—even unattended

Keep business moving

Handle large volumes at blazing speeds. Capture entire documents with single-pass, two-sided scanning up to 130 images per minute (ipm).² Recommended for up to 7,500 pages per day.

Built-in software and an 80-sheet automatic document feeder (ADF) deliver smooth paper handling.



Capture a wide range of document sizes and types with HP EveryPage and an ultrasonic sensor. This scanner supports media sizes up to 122 inches (309.9 cm) and paper weights up to 93.3 lb (350 g/m²).

Scan a range of media sizes—including folded A3-size documents in folio mode without a carrier sheet.

Improve performance

Save time with customizable scan shortcuts. Create shortcuts for recurring tasks, and make selections from the 2-line, 16-character LCD.

With up to 1200 dpi resolution, you'll ensure high image quality for all your scans.



Advanced scanning features allow you to detect barcodes for use in file naming, batch separation, and metadata; set misfeed detection; automatically delete blank pages; separate large scan jobs into documents by number of pages, barcode, blank pages, and document separator pages; apply digital stamps; and merge pages in duplex scanning.

Designed to conserve

Support your business' environmental initiatives with a scanner designed to use energy efficiently. This scanner is ENERGY STAR[®] 3.0 certified and includes environmental specifications of CECP and EPEAT^{®3} Silver.





Save energy and help cut costs with HP Instant-on Technology⁴ and HP Auto-Off Technology⁵—intelligence that readies your scanner when you need it and turns it off when you don't.

Professionalgrade scanning simplified



Count on accurate, enhanced images and text with every scan. Simplify scanning with one-touch settings on the control panel, HP Scan Premium software, and batch processing.



Tackle tasks quickly and easily

Create one-button scan settings on the LCD control panel—including scan to computer, scan to email, scan to network folder, scan to Microsoft[®] SharePoint[®], scan to shortcut, and scan to USB drive.



Easily manage digital documents

Capture and organize documents, business cards, and other file types with feature-rich HP Scan Premium software, including I.R.I.S. Readiris[™] Pro and Cardiris[™]. Send to multiple destinations without user intervention.



Handle groups of documents

Batch processing features include detecting barcodes for use in file naming and automatically saving to a metadata XML file; set misfeed detection; automatically delete blank pages; separate large scan jobs into documents by number of pages, barcode, blank pages, and document separator pages; apply digital stamps; and merge pages in duplex scanning.



Enjoy peace of mind with legendary HP reliability

Prior to its introduction, a new HP ScanJet device undergoes rigorous HP testing to provide consistent, high-quality scans. Tests are performed with a large sample of devices through each step of the design process to be certain that the device measures up to HP standards. The result is a solid, reliable product that produces consistent, excellent scan quality over its entire life.

HP Scan Premium software

Fast and easy, HP Scan Premium software lets you scan with a single touch, capture text with OCR, create custom shortcuts, and take advantage of automated processes that simplify and improve workflows. Scan-to-cloud capabilities make it simple to capture and send information where you need it. You can even send to multiple destinations simultaneously. For added security, include a digital signature in a PDF file or apply a digital stamp to each scanned page.

To download the software, go to <u>hp.com/support</u> and search using the scanner's part number.

Optimize workflows with one-touch scanning

- Use convenient built-in shortcuts for typical scanning tasks.
- Specify the most common scan settings.
- Create a custom shortcut.
- Streamline tasks with automated processes.

Scan Shortcuts		Scan Shortcut Settings:		More
Select a task and press the Scan button.	Modified	Save as PDF		
Save as PDF		Scan Item Type	Page Sides	
		Document	1 - sided (front)	~
Save as JPEG		Page Size		
Email as PDF	8 4	Detect Size	- Auto Orient	
Email as JPEG				
OCB Save as Editable Text (OCR)				
Send to Cloud		Image Color Mode		
🚃 Everyday Scan		Color	✓ Multi Streaming	I.
	,	Destination		
		File Type	Send To	
		PDF	- Local or Network for	older +
Create New Scan Shortcut 🗘 😃		Show Viewer After Scan		

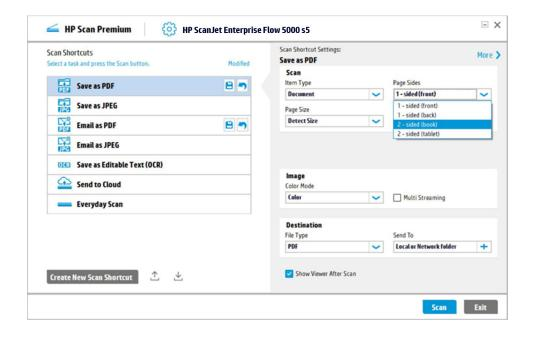
Choose basic scan settings

On the HP Scan Premium main menu, there are options for the most basic scan settings, which are easily changed to suit your needs.

Under Scan Shortcut Settings, you can choose the Item Type (either document or photo), Page Size, Image Color Mode, File Type, and Send To destination.

The **Page Sides** option is available in the initial scan window. You can select:

- **1-sided** scans only the side of the sheet that is facing up in the ADF.
- **2-sided (book)** scans so you can turn the pages on the "long-edge" similar to a book or magazine.
- **2-sided (tablet)** scans so you can turn the pages on the "short edge," similar to pages on a conventional notepad or tablet.



Attach scans to email

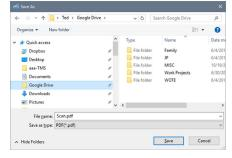
When you select **Email as PDF** or **Email as JPEG**, HP Scan Premium opens your default email application and attaches the image to a new email. Just fill in the recipient, the subject, and any message, and click **Send**.

Save as PDF Scan Page Sides Save as JPEG Document 2-sided (book) Email as JPEG Tot MISSOR FORM THOT FORMATION Tot Something Email as JPEG Tot MISSOR FORM THOT FORMATION Tot Something Save as Editable Text (OCR) Send to Cloud Send to Cloud Send to Cloud Send to Cloud Send to Cloud	can Shortcuts elect a task and press the Scan button.		Scan Shortcut Settings: Email as PDF			м	lore
Save as JPEG Image: Construction of the second of the se					Page Sides		
Control of the start of the			Document	~	2 - sided (book)		~
Price Second Price Second Price Second Price				ML)	8	2 7 00	
Send to Cloud Partie Pa		m X Cu		1 🔤 🕞			
Send to Cloud Image: Send to Cloud	Email as JPEG	Paste → ♂ Format Painter B I U 型 ·	Book Names Fi	e item	Low Importance		
Send to Cloud	Save as Editable Text (OCR)	Tom					
	Send to Cloud	Send St-					
Everyday Scan		Aftached Scan pdf (1 M8)					
	Everyday Scan	-					
	eate New Scan Shortcut						
eate New Scan Shortcut							

Send scans directly to the cloud

HP Scan Premium allows you to easily send your scans to the cloud via cloud-based storage locations.

Send to Cloud lets you choose a destination such as Dropbox, Google Drive, Microsoft SharePoint or OneDrive. HP Scan Premium may display a sign-in screen. Once you are authenticated, you will simply see a local Save as destination window as shown below:



can Shortcuts elect a task and press the Scan button.		Detailed Scan Shortcut Sett Send to Cloud	ings:	🕻 Less
Save as PDF		Scan Document 2 - sided (book) Detect Size	Send To Destinations	
Save as JPEG	dd Destination	Same as innut		
Email as PDF				
Email as JPEG	Destination			
• Save as Editable Text (OCR)	Local or Network folder	✓ New		19
Send to Cloud	Email Printer/Fax OneDrive			J.
🚃 Everyday Scan	SharePoint			
	SugarSync GoogleDrive FTP SFTP	Cancel		
Create New Scan Shortcut	<u>↓</u>	Destination POF DropBox	Ð	OK Cancel

Turn scans into editable/searchable text (OCR)

HP Scan Premium's OCR technology allows you to convert scanned images to common file types with editable and searchable text. OCR capabilities also enhance the indexing and retrieval of documents.

- When you select **Save as Editable Text**, you can choose between **Rich Text (.rtf)** and plain **Text (.txt)** format.
- When you choose to scan as a PDF file, you have the option to select Searchable PDF, which also uses OCR and will preserve formatting of the original file; the text content is searchable in PDF readers, such as Adobe[®] Reader or Acrobat[®].

Destination

File Type	
Searchable PDF(.pdf)	

🗕 HP Scan Premium 🛛 👸 HP ScanJet E	nterprise Flow 5000 s5	-
can Shortcuts elect a task and press the Scan button.	Scan Shortcut Settings: Save as Editable Text (OCR)	More
	Scan Item Type	Page Sides
Save as PDF	Document	
Save as JPEG	Page Size	
Email as PDF	Detect Size	Auto Orient
Email as JPEG		
Save as Editable Text (OCR)		
💁 Send to Cloud	Image Color Mode	
Everyday Scan	Color	Multi Streaming
	Destination	7
	File Type	Send To
	Rich Text(.rtf)	Local or Network folder +
	Text(.txt)	
	Rich Text(.rtf)	
reate New Scan Shortcut 🏾 🛧 🕹	Word (*.doc) Word (.docx)	
	Excel (xls)	
	Excel (.xlsx)	Scan Exit
	CSV (.csv)	Scall EXIL
	XML (.xmD)	

Select the OCR language

HP Scan Premium's OCR software is able to recognize 36 different languages. To access the language drop-down list, click **More, File Type, Set OCR language**.

Select a task and press the Scan button. Select a task and press the Scan butt	etailed Scan Shortcut Settings: ave as Editable Text (OCR) Scan Scan Document - sided Book) Bett Size Same as input for Edge First mage 00 Cider (24 bit RGB) Betwill Exposure	Finnish (Finland) French (France) German (Germany) Greek (Greece) Hungarian (Hungary) Indonesian (Hongary) Italian (Italy) Japanese (Japan) Korean (Korea) Lithuanian (Lithuania)
Send to Cloud		Norwegian , Bokmal (Norway) Polish (Poland) Portuguese (Brazil) Portuguese (Portugal)
- Everyday Scan	Document	Romanian (Romania) Russian (Russia)
	Destination Both Text(rtf) Local or Network Tolder	English (United States)

HP Scan Premium file formats

Whether you need image-only files or optical character recognition, HP Scan Premium has you covered with multiple file type options:

- **PDF image (.pdf)** is an image file. You cannot search for text inside this file type.
- Searchable PDF (.pdf) contains searchable text. Document appearance is preserved.
- **PDF/A (.pdf)** meets ISO requirements for long-term archival of electronic documents.
- Rich Text Format (.rtf) can be edited by most word processing programs.
- Text (.txt) creates a plain text file that can be opened in any word processing program.
- JPEG image (.jpg) is a compression method commonly used for digital photos. The amount of compression can be specified.
- **TIFF (.tif)** is the Tagged Image File Format. You can also choose single or multi-page output.
- Bitmap image (.bmp) is a raster graphics image file format used to store bitmap digital images.
- **Portable Network Graphics (.png)** is a raster graphics file format that supports lossless data compression. It was designed for transferring images on the Internet.

About Everyday Scan

This predefined shortcut is intended for quick one-time tasks. All scan settings are available in this shortcut, giving you the flexibility to modify any settings needed. After using, you can quickly undo any changes or save them for the next session.

8 5

🛑 Everyday Scan

Save customized shortcuts

Quickly scan using your most-used settings—then save the settings as a new shortcut. Now you can consistently execute jobs at the touch of a button.

- Fast way to create new scan shortcut: specify desired settings and click the icon Scan modifications to this scan.
- Another method is to click **Create New Scan Shortcut** at any time.

can Shortcuts elect a task and press the Scan button.	Detailed Scan Shortcut Settings: Everyday Scan	🕻 Less
Save as PDF	Scan Document 2 sided book() Detect Size Surge A found	
Save as JPEG	Portrait File Type Top Edge First PDF	~
Email as PDF	PDF JPEG	
Email as JPEG	200 PNG Color (24 bit RGB) Default Exposure BMP	
Save as Editable Text (OCR)	TIF Text(.txt)	
📤 Send to Cloud	Rich Text(.rtf) Searchable PD	F(.pdf)
	Document PDF/A (_pdf) Word ('_doc)	
•	Word (.docx)	
	Excel (.xls) Excel (.xlsx)	
	(SV (csv)	
	Destination XML (.xml)	
Create New Scan Shortcut 🗘 🖄	PDF Local or Network folder	OV Count
Create New Scan Shortcut 了 🖄		OK Cancel

HP Scan Premium 🔅 HP ScanJet En	Iterprise Flow 5000 s5 Dutch (netherlands) English (United Kingdom)
Scan Shortcuts Select a task and press the Scan button.	Detailed Scan Shortcut Settings: Save as Editable Text (OCR) Scan Finnish (Finland)
Save as PDF	Decomment French (France) 2* sided (book) Overes Size Seme as Input Greek (Greece)
Save as JPEG	Portrait Top Edge First Indonesian (Indonesia)
Email as PDF	Italian (Italy) Image Japanese (Japan)
Email as JPEG	300 Korean (Korea) Caler (74 bit RGB) Default Exposure Lithuanian (Lithuania)
OCC Save as Editable Text (OCR)	Norwegian, Bokmal (Norway) Polish (Poland) Portuguese (Brazil)
Send to Cloud	Portuguese (Portugal) Romanian (Romania)
Everyday Scan	Document Russian (Russia)
	Lingson (Vince Force)
Create New Scan Shortcut	Destination Rich Test.rtf) Local or Network folder OK Cancel
	Scan Exit

Detect and scan a barcode

HP Scan Premium lets you detect a barcode in a document and use its information to name the file.

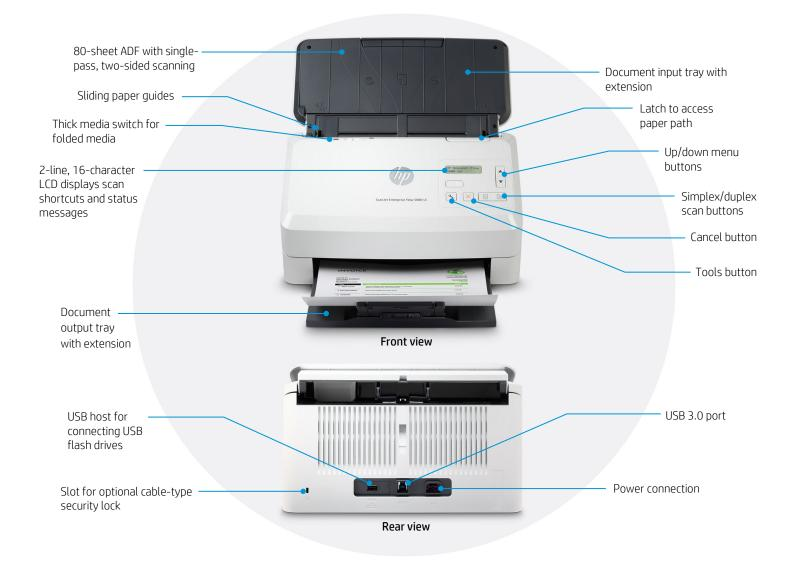
- 1. Select Select Zone.
- 2. Click Zonal Barcode.
- 3. Click Enable Zonal Barcode Detection.
- 4. Click Select Zone.
- 5. Click Scan button.
- 6. Move the rectangle to barcode zone and click the **Done** button.
- 7. Click **Barcode Value** button at Destination.
- 8. Save metadata to XML file.

Scan Shortcuts	Modified	Detailed Scan Shortcut S Save as PDF	settings:	🗸 Les
elect a task and press the Scan button.		Scan Document	Select Zone	
Save as PDF	8 5	2 - sided (book) Detect Size Same as Input		
Save as JPEG		Auto Orient	Zonal Text	Zonal Barcode
Email as PDF			🛃 Enable Zonal Ba	rcode Detection
		Image		Select Zone
Email as JPEG		200 Color (24 bit RGB) Default Exposure		
OGR Save as Editable Text (OCR)			X (Left)	Y (Top)
Send to Cloud			1.71	9.78
Send to Cloud			Width	Height
🚃 Everyday Scan		Document Barcode	2.71	0.84
		Darcoue	Units	
			inches	~
		Destination PDF		
Create New Scan Shortcut 🗘 😃		Local or Network folder		OK Cance

ion
~
Cancel
t 1

Scan Shortcuts Select a task and press the Scan button.	Modified	Detailed Scan Shortcut Setti Save as PDF	ngs:		< Les
Save as PDF		Scan Document 2-sided (book)	Metadata		
Save as JPEG		Detect Size Same as Input Portrait Top Edge First	XML Save metada	PDF	
Email as PDF			Metadata Fields:	Ita to APIL file	
Email as JPEG		Image 200 Color (24 bit RGB) Default Exposure	Name	Туре	
OER Save as Editable Text (OCR)					1
📤 Send to Cloud					
Everyday Scan		Document			
			+		
		Destination	Include scan		
Create New Scan Shortcut 🗘 🕹		PDF XML - Metadata Local or Network folder	Include barco	ode information	Cance

Get to know the HP ScanJet Enterprise Flow 5000 s5



At a glance

Model (product number)	HP ScanJet Enterprise Flow 5000 s5 (6FW09A)
Scan speeds (simplex/duplex)	Up to 65 pages per minute (ppm)/130 ipm ²
ADF capacity	80-sheet ADF; scans media sizes up to 122 inches (309.9 cm)
Recommended daily duty cycle	Up to 7,500 pages
Connectivity	USB 3.0
Scan destinations	Scan to PC via USB, Scan to USB Drive
Software included	HP Scan Premium (with built-in OCR), WIA, TWAIN, ISIS, I.R.I.S. Readiris Pro and Cardiris (Win only)
Media weight supported	11.4 to 93.3 lb (43 to 350 g/m ²)

What's new?



HP ScanJet Enterprise Flow 5000 s5 (6FW09A)



HP ScanJet Enterprise Flow 5000 s4 (L2755A)

HP Scan Premium software

HP Smart Document Scan software Improved software experience—send to multiple destinations without user intervention; added security features Scan speeds up to 65 ppm/130 ipm² Scan speeds up to 50 ppm/100 ipm² Blazing-fast scan speeds 80-sheet ADF 80-sheet ADF Scan jobs easily with a large ADF 7,500-page daily duty cycle 6,000-page daily duty cycle Increased duty cycle Supports 11.4 to 93.3 lb (43 to 350 g/m²) media Supports 10.7 to 110 lb (40 to 413 g/m²) media Slightly reduced range of media weight capacities weight weight

Technical specifications

	HP ScanJet Enterprise Flow 5000 s5		
Product number	6FW09A		
Scanner type and modes supported	Sheet-feed scanning with ADF, single-pass two-sided scanning, color, grayscale, or black-and-white		
Scan technology	CMOS Contact Image Sensor (CIS) using LED light source		
Other advanced features	Auto-color detect, auto-crop, auto-exposure, auto orient, OCR, zonal OCR, zonal barcode, edge removal, background cleanup, remove hole, color drop out, straighten the page, scan to cloud, scan to email, PDF security, misfeed detection advance setting, advanced misfeed detection, batch processing, barcode, scan to multiple destinations		
Duty cycle (recommended)	7,500 pages per day		
Control panel	2-line, 16 character per line LCD display, Simplex button, Duplex button, Cancel button, Power button with LED, Up bu Down button, and Tool button		
Scan speed at 300 dpi ²	Up to 65 ppm/130 ipm (black-and-white, grayscale, and color)		
Scan resolution	Optical: up to 600 dpi; Output dpi settings: 75, 150, 200, 240, 300, 400, 500, 600, 1200 ppi		
Bit depth and grayscale	24-bit external; 48-bit internal; 256 grayscale levels		
Compatibility	TWAIN certified version 2.1, ISIS, WIA		
File formats (text and images)	For text and images: PDF, PDF/A, encrypted PDF, JPEG, PNG, BMP, TIFF, Word, Excel, PowerPoint, Text (.txt), Rich Tex and searchable PDF		
Scan input modes	Shortcuts selected from list on front panel for HP Scan Premium in Win OS, HP Easy Scan/ICA in Mac OS and third-party applications via TWAIN, ISIS and WIA		
Memory	512 MB		
Processor	666 MHz		
ADF media specifications			
Input capacity	Up to 80 sheets (80 g/m²)		
Custom sizes	2.0 x 2.9 in to 8.5 x 122 in (5.08 x 7.36 cm to 21.6 x 309.9 cm)		
Standard sizes	Letter, legal, executive; A4, A5, A6, A7, A8, B5, B5 (JIS); long page support up to 122 in (309.9 cm)		
Media weights	11.4 to 93.3 lb (43 to 350 g/m²)		
Media types	Cut sheet paper, printed paper (laser and ink), pre-punched paper, bank checks, business cards, freight bills, carbonless forms, plastic carrier sheets for easily damaged documents, previously stapled media with staple removed, plastic cards up to 0.05 inches (1.24 mm)		
Connectivity	USB 3.0		
Scan destinations	Scan to PC via USB, Scan to USB Drive		
Compatible operating systems	Microsoft® Windows®: 10, 8.1, 7, XP: 32-bit and 64-bit, 2008 R2, 2012 R2, 2016, 2019 MacOS: Catalina 10.15, Mojave 10.14, High Sierra 10.13 Linux® and Citrix® ready		
Minimum system requirements, Windows	Compatible Windows OS, 2 GB available hard disk space, CD-ROM/DVD drive or Internet connection, USB port, Microsoft Internet Explorer		
Minimum system requirements, Mac	Compatible Mac OS, 1 GB HD, Internet required, USB		
Dimensions (width x depth x height)	12.2 x 7.8 x 7.5 in (310 x 198 x 190 mm) ⁶		
Weight	8.4 lb (3.8 kg)		
What's in the box	HP ScanJet Enterprise Flow 5000 s5 Sheet-feed scanner, installed roller kit (~100,000 pages), power cord, power adapter, USB cable, support flyers, install guide		
Software included	HP Scan Premium (with built-in OCR), WIA, TWAIN, ISIS, I.R.I.S. Readiris Pro and Cardiris (Win only)		
Warranty	One-year bench limited warranty whole unit replacement, phone and Web support included. Warranty may vary by country as required by law. Go to <u>hp.com/support</u> to learn about HP world-class service and support options in your region.		

Environmental specifications

	HP ScanJet Enterprise Flow 5000 s5
Environmental ranges	
Temperatures	Operating: 50 to 95° F (10 to 35° C); Recommended operating: 63.5 to 77° F (17.5 to 25° C); Storage: -40 to 140° F (-40 to 60° C)
Relative humidity range	Operating range: 15 to 80% RH (non-condensing); Recommended operating range: 30 to 70% RH (non-condensing); Storage range: 0 to 90% RH (non-condensing)
Acoustic sound power emissions	7.0 B(A)
Power specifications ⁷	
Power supply	External power adaptor; Input: 90 to 264 VAC (50/60 Hz)
Power consumption	Ready: 4.1 watts, Sleep: 1.3 watts, Off/Auto-off: 0.1 watts
Energy-saving features	HP Instant-on Technology; ⁴ HP Auto-Off Technology ⁵
Environmental specifications	ENERGY STAR 3.0 certified, CECP, EPEAT ³ Silver; RoHS-compliant
Safety and regulatory compliance	IEC 60950-1:2005 +A1:2009+A2:2013/EN60950-1:2006 +A11:2009 +A1:2010+A12:2011+A2:2013; IEC 62479:2010 / EN 62479:2010; IEC 62471:2006/ EN62471:2008; GB4943-2011
Electromagnetic emission standard	CISPR 22:2008 & CISPR 32: 2012/ EN 55032:2012 - Class B, EN 61000-3-2: 2014, EN 61000-3-3: 2013, EN 55024: 2010, FCC Title 47 CFR, Part 15 Class B / ICES-003, Issue 6, GB9254-2008, GB17625.1-2012

Ordering information

Use accessories and supplies specifically designed for the scanner to help provide efficient performance. To order the accessories and supplies listed here, go to <u>hp.com</u>. To contact HP by country, please visit <u>hp.com/qo/contact</u>. If you don't have access to the Internet, contact your qualified HP dealer, or call HP (U.S.) at (800) 474-6836.

Scanner	HP ScanJet Enterprise Flow 5000 s5 Sheet-feed scanner	6FW09A
Long life consumables	HP ScanJet Ent Flow 5000 s4/5000 s5/7000 s3/N7000 snw1 roller replacement kit (~100,000 pages)	L2756A
Accessories	Carrier sheet kit 10-pack cleaning cloth kit	8PA50A C9943B
HP Care Pack Services ⁸	HP 3 year Standard Exchange ScanJet 5xxx Service HP 3 year Next Business Day Exchange ScanJet 5xxx Service HP 4 year Next Business Day Exchange Scanjet 5xxx Service HP 5 year Next Business Day Exchange Scanjet 5xxx Service HP 3 year Next Business Day Onsite Exchange Scanjet 5xxx Service HP 4 year Next Business Day Onsite Exchange Scanjet 5xxx Service HP 5 year Next Business Day Onsite Exchange Scanjet 5xxx Service HP 5 year Next Business Day Onsite Exchange Scanjet 5xxx Service HP 5 year Next Business Day Onsite Exchange Scanjet 5xxx Service HP 3 year Return to Depot Scanjet 5xxx Service HP 1 year Post Warranty Standard Exchange Scanjet 5xxx Service HP 1 year Post Warranty Next Business Day Exchange Scanjet 5xxx Service HP 1 year Post Warranty Next Business Day Onsite Exchange Scanjet 5xxx Service HP 3 year Return to Depot Scanjet 5xxx Service HP 1 year Post Warranty Next Business Day Onsite Exchange Scanjet 5xxx Service HP 1 year Post Warranty Next Business Day Onsite Exchange Scanjet 5xxx Service HP 1 year Post Warranty Next Business Day Onsite Exchange Scanjet 5xxx Service HP 1 year Return to Depot Scanjet 5xxx Service HP 1 year Return to Depot Scanjet 5xxx Service HP 1 year Return to Depot Scanjet 5xxx Service	UK001E UH370E U0MF6E UH372E U0MF7E U0QN0E UH369E UK513PE UH373PE UH374PE UH374PE UH369E U9JT2E

¹ HP Web Jetadmin is available for download at no additional charge at <u>hp.com/qo/wja</u>.

² Scan speed measured at 300 dpi (black-and-white, grayscale, and color). Actual processing speeds may vary depending on scan resolution, network conditions, computer performance, and application software.

³ EPEAT registered where applicable. EPEAT registration varies by country. See <u>epeat.net</u> for registration status by country.

⁴ The HP ScanJet Enterprise Flow 5000 s5 uses an LED light source with no warm-up time required, helping you conserve energy compared with products that use cold cathode fluorescent lamp (CCFL) copying.

 $^{\scriptscriptstyle 5}$ HP Auto-Off Technology capabilities are subject to device and settings.

⁶ Product dimensions reflect device with input and output trays folded and covers closed.

⁷ Power requirements are based on the country/region where the scanner is sold. Do not convert operating voltages. This will damage the device and void the product warranty. Power consumption value typically based on measurement of 115V device.

⁸ To view entire list of HP Care Pack Services, visit <u>hp.com/qo/cpc</u>.

Sign up for updates hp.com/go/getupdated



© Copyright 2020 HP Development Company, L.P. The information contained herein is subject to change without notice. The only warranties for HP products and services are set forth in the express warranty statements accompanying such products and services. Nothing herein should be construed as constituting an additional warranty. HP shall not be liable for technical or editorial errors or omissions contained herein.

Acrobat and Adobe are trademarks of Adobe Systems Incorporated. Google Drive is a trademark of Google Inc. Citrix is a registered trademark of Citrix Systems, Inc. and/or one or more of its subsidiaries, and may be registered in the United States Patent and Trademark Office and in other countries. ENERGY STAR is a registered trademark owned by the U.S. Environmental Protection Agency. Linux is the registered trademark of Linus Torvalds in the U.S. and other countries. Microsoft, SharePoint, and Windows are U.S. registered trademarks of the Microsoft group of companies.