Comparative phylogeography of two symbiotic dorvilleid polychaetes (*Iphitime cuenoti* and *Ophryotrocha mediterranea*) with contrasting host and bathymetric patterns

Patricia Lattig (PL)¹, Isabel Muñoz (IM)², Daniel Martin (DM)³, Pere Abelló (PA)⁴, Annie Machordom (AM)¹

¹ Museo Nacional de Ciencias Naturales (MNCN-CSIC), C. José Gutiérrez Abascal 2, 28006, Madrid-Spain

². Instituto Español de Oceanografía, Centro Oceanográfico de Santander (IEO). Promontorio San Martín s/n. 39004, Santander (CANTABRIA)-ESPAÑA

³. Centre d'Estudis Avançats de Blanes (CEAB–CSIC), Carrer d'accés a la Cala Sant Francesc 14, 17300 Blanes (Girona), Catalunya, Spain.

⁴. Institut de Ciències del Mar (ICM-CSIC), Passeig Marítim de la Barceloneta, 37-49. E-08003 Barcelona, Catalunya, Spain.

Corresponding author: PL. Museo Nacional de Ciencias Naturales (MNCN-CSIC), C. José Gutiérrez Abascal 2, 28006, Madrid-Spain. Corresponding mail address: plattig@gmail.com, fax: 915645078

Running tittle: Phylogeography of two crab-associated Dorvilleidae

Abstract

Two symbiotic polychaetes living in brachyuran crabs in the western Mediterranean and nearby Atlantic were analysed to determine their phylogeographical patterns and the possible effects of known oceanographic barriers in the study area. The analysed species live in hosts inhabiting well-differentiated depths, a factor which may be crucial for understanding the different patterns observed in each species. *Iphitime cuenoti* was found in four different host crabs between 100 and 600 m depth and showed some level of genetic homogeneity, reflected in a star-like haplotype network. Furthermore, barrier effects were not observed. In contrast, *Ophryotrocha mediterranea* was exclusively found in a single host crab species living between 600 and 1200 m depth. Phylogeographical analyses showed two lineages that predate the existence of current barriers. The geological history of the study area, including the most recent glaciation events, likely led to a secondary contact between the lineages, thus forming a unique metapopulation. The phylogeographic pattern found in each species may be explained by differences in dispersal ability, habitat, and host crab specificity that has led them to be differentially affected by historical events. This study represents the first phylogeographic approach on symbiotic polychaetes.

Introduction

Population genetic studies of differentiation are particularly helpful in establishing links between a species ecology and evolution (Bohonak 1999). The population genetic structure is determined by historical events and contemporary factors, such as dispersal ability and oceanographic currents that can act as gene barriers. Altogether, these factors may help infer the historical patterns of populations and their current geographic distribution.

In marine species, dispersal is a key factor for explaining genetic diversity. Populations of benthic species with long-living planktonic larvae are hypothesized to be weakly structured, while brooding species or those with short-living planktonic larvae are hypothesized to have limited gene flow and, consequently, high genetic diversity (Palumbi 1994). Similarly, species affected by permeable barriers to gene flow, such as those with strong swimming abilities, tend to have large, weakly structured populations, acting as panmictic units (Palumbi 1994). Nevertheless, in the ocean, there are well-known gene flow barriers, generating different levels of population structure in marine species (Jolly et al. 2005; Pérez-Portela et al. 2010).

The Mediterranean Sea is a semi-enclosed sea, connected to the Atlantic Ocean by the Gibraltar Strait (GS) Figure 1. Through GS, surface Atlantic waters enter the Mediterranean, while deep Mediterranean waters flow into the Atlantic (Tintore et al. 1998; Millot 1999; Bianchi & Morri 2000).

Consequently, GS acts as a strong barrier to gene flow for some Western Mediterranean invertebrate and fish species (Domingues et al. 2007; Palero et al. 2008; Pérez-Portela & Turon 2008; García-Merchán et al. 2012). A second barrier is the Almería-Oran Front (AOF), a semi-permanent dynamic oceanographic front formed by the convergence of two distinct water masses, which is often considered as the main boundary between Atlantic and Mediterranean surface waters (Tintore et al. 1998). Finally, the current flowing southwestwardly along the continental slope of the NE Iberian Peninsula towards the Ibiza Channel (IC) (Millot 1999) generates a disruptive effect on the circulation in the NW Mediterranean basin (Astraldi et al. 1999), which may restrict the movement of some species (Mokhtar-Jamaï et al. 2011). In contrast to AOF and GS, this current is generally not known to have strong effects on population dynamics. However, IC has been implicated in the high degree of genetic structure observed in some species (García-Merchán et al. 2012), including one of the host species of this work, the crab *Liocarcinus depurator*.

Nevertheless, it is unclear whether or how these three oceanographic fronts affect deep-water species. GS sill is approximately 300 m deep (Astraldi et al. 1999) and AOF is limited to the upper 300 m (Tintore et al. 1998). However, both fronts could affect deep-sea species with larval phases that develop in epipelagic waters.

In addition to the different fronts occurring in present times, recurrent events following the Messinian salinity crisis, including sea level fluctuations and climate changes during the Pleistocene (Emig & Geistdoerfer 2004) have had significant contributions in shaping the present distribution of Mediterranean species, including deep-sea ones.

Brachyuran crabs are common inhabitants of the Atlantic-Mediterranean continental shelf and slope, becoming scarcer in deep-sea basins. Therefore, we expect similar factors to be driving the populations associated with these organisms. Well-known brachyuran crab symbionts include polychaete species of the genus *Iphitime* and two species (out of the 60 known to date) of the genus *Ophryotrocha* (Martin & Britayev 1998). Most studies investigating the relationship of these species with their host crabs have focused on describing the patterns of polychaete infestation (Mori & Belloni 1985; Abelló & Masales 1988; Comely & Ansell 1989; Martin et al. 1991; Høisaeter & Samuelsen 2006). However, nothing is known about the genetic diversity within their distributional areas, the evolutionary relationships with host crabs, and in general, the biotic and abiotic factors that play a role in the life history of these polychaete species.

Although different in many aspects, *Iphitime cuenoti* Fauvel, 1914 and *Ophryotrocha mediterranea* Martin, Abelló and Cartes, 1991 are both symbionts inside the branchial chambers of brachyuran crabs. *Iphitime cuenoti* is found in the North Atlantic Ocean and Mediterranean Sea inside different brachyuran hosts, including *Liocarcinus depurator* (Linnaeus, 1758), *Goneplax rhomboides* (Linnaeus, 1758), *Macropipus tuberculatus* (Roux, 1830) and *Bathynectes maravigna* (Prestandrea, 1839) (Abelló & Masales et al. 1988; Comely & Ansell 1989). In contrast, *O. mediterranea* is known only from the Mediterranean Sea, and only from the host *Geryon longipes* A. Milne-Edwards, 1882 (Mori & Belloni 1985; Martin et al. 1991). *Iphitime cuenoti* presents a wide bathymetric distribution, being commonly found at 100 to 400 m depth, but reaching up to 600 m, while *O. mediterranea* is a strictly deep-sea species found between 600 and 1200 m depth.

The reproductive cycle and larval type of both species is unknown. *Iphitime cuenoti* has a characteristic sexual dimorphism: females are longer than males, and their dorsum is covered by bifurcate branchiae that sometimes contain eggs (Comely & Ansell 1989). Although it has been suggested that females and males of some free-living *Ophryotrocha* species can be distinguished by size (Åkesson 1984), the symbiotic *O. mediterranea* does not have an apparent sexual dimorphism (Martin et al. 1991). *Ophryotrocha geryonicola* (Esmark, 1878), which closely resembles *O. mediterranea*, both in morphology and behaviour, is a gonochoric species in which oocytes float freely in the coelomic cavity (Pfannenstiel et al. 1982). However, nothing is known about its larval morphology and dispersion.

The systematics of *Iphitime* and *Ophryotrocha* has been controversial during the last decade. *Iphitime*, which consists of only seven species, all symbionts of brachyuran crabs, had been placed in different families (Høisaeter & Samuelsen 2006). However, a recent phylogenetic analysis showed that *Ophryotrocha* appears monophyletic only when *Iphitime* is included in the analysis (Wiklund et al. 2009; Wiklund et al. 2012), grouping *Iphitime* with *O. geryonicola* in the same clade. Therefore, currently both genera are included within the family Dorvilleidae (Read & Fauchald 2014).

Specimens of symbiotic *Iphitime* and *Ophryotrocha* are difficult to obtain given the deep-sea habitat of the host crabs, which must first be collected. However, by analysing the population structure of these species, we expect to contribute significantly to the understanding of the recent evolution of species with different bathymetric patterns and the relationships between symbionts and hosts. The close phylogenetic relationship (see figure 5 in Wiklund et al. 2009) and common characteristics of these polychaete species, such as living in similar hosts in nearly the same regions, but at different depths, may

help separate factors that have influenced their evolutionary histories. Consequently, in the present study, we compare the population genetic structure of *I. cuenoti* and *O. mediterranea* in the Western Mediterranean Sea and nearby Atlantic waters, analysing potential contemporary genetic breaks and historical events, as determined by current genetic diversity. For these analyses, we use the mitochondrial cytochrome oxidase c subunit I (COI) gene, which has proved useful for assessing relationships among conspecific populations (Avise et al. 1984) and has been extensively used to barcode marine invertebrates (Bucklin et al. 2011).

Material and methods

Study area and sample collection

Mediterranean *Iphitime cuenoti* (Figure 1A, 2B) and *Ophryotrocha. mediterranea* (Figure 1C) specimens were obtained during the MEDITS_ES surveys performed by the Spanish Oceanographic Institute (IEO) on board the R/V Cornide Saavedra in May 2012 (Bertrand et al. 2002) along the Mediterranean coasts of the Iberian Peninsula. The stations were based on a sampling scheme randomly stratified by bathymetric limits (50, 100, 200, 500 and 800 m depth) and geographical sectors. The bottom trawl gear used had a cod-end mesh size of 20 mm, allowing the capture of demersal species.

The Atlantic specimens of *Iphitime cuenoti* were obtained during the ARSA annual bottom trawls surveys also performed by the IEO on board R/V Cornide Saavedra in March 2013 in the Gulf of Cadiz (Silva et al. 2011). The sampled depths in this cruise did not reach the deeper habitat of *Geryon longipes*. These Atlantic samples correspond to the continental shelf and upper-middle slope and were obtained by a random stratified design with five depth strata (15-30, 31-100, 101-200, 201-500 and 500-700 m depth).

Samples from geographically close locations were grouped together into nine populations according to the geomorphology of the area, and previous biogeographic studies (Abelló et al. 2002; Rufino et al. 2005): Gulf of Cádiz (CADI); Western Alborán (WALB) from Gibraltar to Cape Sacratif; Eastern Alborán (EALB) from Cape Sacratif to Cape Gata; Alborán Island (ALBI); Alacant (ALAC) from Cape Palos to Cape La Nao; Valencia (VALE) from Cape La Nao to the Castelló/Columbretes Islands; Ebro Delta region (DELT) from the Castelló/Columbretes Islands to Cape Salou/Tarragona; Central Catalonia (CCAT) from Cape Salou/Tarragona to Barcelona and North Catalonia (NCAT), from Barcelona to Cape Creus (Figure 2; Table 1). For genetic analyses, only five and one *Iphitime* samples could be obtained from the DELT and CCAT regions, respectively.

The polychaetes were found inside the branchial chambers of their host brachyuran crabs. *Iphitime cuenoti* was found inside *Liocarcinus depurator* (Figure 1D), *Goneplax rhomboides* (Figure 1E), *Macropipus tuberculatus* (Figure 1F) and *Bathynectes maravigna* (Figure 1G), while *Ophryotrocha mediterranea* occurred only inside *Geryon Longipes* (Figure 1H). For all crabs caught, sex and size were measured as in Martin et al. (1991). The carapace of the crab was separated from the body to check for the presence of the polychaetes, which were preserved in absolute ethanol for molecular studies. The prevalence, defined as the ratio between the total number of hosts and those infested with the polychaetes, was examined for *L. depurator*, *M. tuberculatus* and *G. longipes* as a function of its geographic area. Given the low number of polychaetes found inside *G. rhomboides* and *B. maravigna*, prevalence could not be estimated. Significance of infestation prevalence between sexes was assessed with a heterogeneity G-test (Sokal & Rohlf 1981).

DNA extraction, PCR amplification and sequencing

DNA extraction was performed using the QIAGEN Biosprint 15 DNA Blood Kit (Qiagen Iberia S.L., Madrid), following the manufacturer's instructions, with an extended period of proteinase K lysis (about 15 hours incubation at 55°C). Partial fragments for mitochondrial cytochrome oxidase c subunit I (COI) were amplified using the primers LCO1490 5'-GGTCAACAAATCATAAAGATATTGG-3' (Folmer et al. 1994) and COI-H 5'-TCAGGGTGACCAAAAAATCA-3' (Machordom et al. 2003). The following thermal cycle conditions were used: an initial denaturation step at 94°C (4 min), followed by 40 cycles of 94°C (45 s), 46-48°C (1 min), 72°C (1 min) and a final extension at 72°C (10 min). The PCR mix contained 2 µl of DNA template, 0.16 µM of both primers, 0.2 mM of each dNTP, 5 µl of buffer with final concentration of 2 mM MgCl2, 1.5 U of *Taq* DNA Polymerase (Biotools, Madrid, Spain) and ddH2O for a total volume of 50 µl. The amplified fragments (658 base pairs) were cleaned by ethanol precipitation prior to sequencing both strands using the same PCR primers and Big Dye Terminator (Applied Biosystems). Sequences were run in an ABI 3730 Genetic Analyzer (Applied Biosystems).

The DNA sequences obtained were verified, cleaned at the primer ends and edited using the Sequencher program (Gene Code Corporation). Indels were not present for the alignment of the obtained

sequences. The obtained sequences have been deposited in GenBank (reference numbers KR004611 - KR004790) and respective voucher specimens at the Museo Nacional de Ciencias Naturales of Madrid (reference numbers (MNCN 16.01/17001 – MNCN 16.01/17180).

Diversity estimates and genetic differentiation

Number of haplotypes (Nh), haplotype diversity (h) and nucleotide diversity (π) were calculated for both species with the Arlequin v3.5 software (Excoffier et al. 2005). Given the low number of *Iphitime cuenoti* individuals collected from DELT, CCAT and NCAT, and the geographical proximity of these populations coupled with the absence of any putative oceanographic barrier, individuals were grouped as a single population to obtain diversity estimates. The analysis of molecular variance (AMOVA) was also performed with Arlequin to investigate the hierarchical population structure among and within populations, based on haplotype frequencies.

Two approaches were performed for *Iphitime cuenoti*. First, we defined four geographical groups according to possible oceanographic barriers: 1) CADI: west GS Atlantic waters; 2) West AOF: including WALB, EALB and ALBI (which are located between the GS and AOF); 3) ALAC (region from north AOF to south IC) and 4) North of the IC (VALE, DELT, CCAT and NCAT). Second, we defined two groups separated by the AOF: CADI, WALB, EALB and ALBI to the west, and all remaining locations north of the AOF.

Two approaches were also performed for *Ophryotrocha mediterranea*. First, we compared the populations from the Alborán sectors (EALB, WALB, and ALBI) with the Western Mediterranean ones. Second, we compared EALB with all other populations together.

For further analyses of population genetic structure, the pairwise Fst values between populations based on haplotype frequencies were assessed by performing 10,000 permutations using Arlequin.

Haplotype networks were constructed for each species using the Median Joining Network algorithm (Bandelt et al. 1999) implemented in Network v4.6.1.2 (Fluxus Technology). The obtained networks allowed examining the geographical distribution of mtDNA haplotypes, and the distribution by depth and brachyuran host (for *Iphitime cuenoti* only).

Due to the divergence and patterns found between two *Ophryotrocha mediterranea* lineages, species differentiation was addressed by adding sequences from GenBank for closely related *Ophryotrocha* species: *O. geryonicola* (GQ415476), *O. adherens* Paavo, Bailey-Brock and Akesson, 2000 (JQ310756) and *O. puerilis* Claparède & Metschnikow, 1869 (GQ415486).

Historical demography

Historical population demography patterns were tested by mismatch distribution, analysing pairwise differences among haplotypes using the model of sudden expansion (Slatkin & Hudson 1991; Rogers & Harpending 1992) and testing the null hypothesis of population growth in Arlequin (Excoffier et al. 2005). Patterns were also assessed by Tajima's D test and Fu's Fs test (Fu 1997), implemented in DnaSP (Librado & Rozas 2009).

The time since the most recent expansion (t) was calculated from mismatch distribution analysis of parameter τ based on the equation $\tau = 2\mu k t \tau$ (Rogers & Harpending 1992), where μ is 1.9% per million years (the nucleotide mutation rate (Hickerson et al. 2003) and k is the sequence length of the analysed fragment (658 bp for COI in both species).

Results

Infestation rates

Of the 1023 *Liocarcinus depurator* and 830 *Macropipus tuberculatus* crabs collected, 67 and 96, respectively, contained the polychaete *I. cuenoti* (Table 2). Thus, the overall prevalence rate was 6.55% in *L. depurator* and 11.57% in *M. tuberculatus*. In *L. depurator*, females showed a significantly (p<0.001) higher prevalence (9.80%) than males (3.44%); in *M. tuberculatus*, there were no significant differences between the sexes (12.04% for males; 10.88% for females; p>0.05). In relation to geographic area, infestation in *L. depurator* was higher in the Alborán Sea sectors (WALB, EALB and ALBI) and in Valencia (VALE), while *M. tuberculatus* showed the highest infestation in the Alborán Island samples, followed by CADI, VALE and ALAC. Infestation was low in the Catalan sectors (DELT, CCAT and NCAT).

The occurrence of *Ophryotrocha mediterranea* was detected in 38 of the 130 male *Geryon longipes* individuals collected. It was not detected in any of the 26 female crabs examined. Thus, the overall prevalence was 24.39%. The highest rates of infestation in *G. longipes* were detected in the

Alborán Sea region (WALB, EALB and ALBI). Rates were much lower in the other geographic sectors sampled (Table 2).

Genetic diversity

A total of 59 and 22 COI haplotypes were detected among 108 and 72 individuals of *Iphitime cuenoti* and *Ophryotrocha mediterranea*, respectively. Polymorphisms were observed at 21 of the 658 bp sequenced in both species. Haplotype diversity was high in both species, but higher in *I. cuenoti* than in *O. mediterranea*, while nucleotide diversity was low in both species (Table 3). Similarly, haplotype and nucleotide diversity of *I. cuenoti* in relation to three of the brachyuran hosts were high and low, respectively (Table 3).

Population differentiation

The AMOVA approaches for *Iphitime cuenoti* and *Ophryotrocha mediterranea* revealed a low, nonsignificant (p > 0.05) percentage of variance among groups and among populations within groups (Tables 4 and 5). In contrast, the percentages of variance within populations were high (94.06 and 91.60% in *I. cuenoti*, and 88.82 and 82.02% in *O. mediterranea* for each approach, respectively) with a significant (p < 0.05) amount of explained variance.

In the case of *Iphitime cuenoti*, however, the percentage of variance tended to be slightly higher when comparing the two groups separated by the AOF (7.67%). For *Ophryotrocha mediterranea*, this trend was slightly more marked (8.52%). Interestingly, this variance was much more evident when comparing EALB with all other populations (16.23%).

The pairwise Fst for *Iphitime cuenoti* (Table 6) were mainly low and non-significant, except when comparing CADI and WALB with ALAC, VALE and NORTH (DELT+CCAT+NCAT), and ALBI with ALAC and VALE. When grouping VALE and NORTH (to obtain a more representative population), significant values were found with respect to CADI, WALB and ALBI.

In the case of *Ophryotrocha mediterranea*, the only significant, high pairwise Fst values observed were those comparing EALB with VALE and NCAT (0.21667 and 0.32788, respectively). Although the Fst obtained when comparing EALB with WALB and ALAC were relatively high (0.17066 and 0.15315, respectively), they were not significant (Table 6).

The network of *Iphitime cuenoti* showed a dominant haplotype, common in all localities, together with several derived ones with low frequencies (Figure 3). Most derived haplotypes occurred in one specimen, and differed from the dominant one in just one or two mutational steps. Nevertheless, some singleton-derived haplotypes from the AOF (CADI and populations around the Alborán Island) were separated up to 13-14 mutational steps from the dominant one. In addition, the haplotype network did not show any evident structure related with the brachyuran hosts (Figure 4).

The haplotype network of *Ophryotrocha mediterranea* showed two main groups of haplotypes (L1 and L2) separated by at least four mutational steps (Figure 5). Each group has two common haplotypes occurring in all localities and several haplotypes derived from each common haplotype, mostly occurring in single individuals.

The genetic divergences found between *Ophryotrocha mediterranea* individuals belonging to L1 and L2, and those between *O. geryonicola* (the Atlantic species) and L2, were close to 1%, while the divergence between *O. geryonicola* and L1 was less than 1%. In contrast, the genetic divergence between *O. geryonicola* and *O. puerilis* were 23 and 31%, respectively.

Historical demography

The sums of squared deviations of mismatch distribution for *Iphitime. cuenoti* and *Ophryotrocha mediterranea* were not significantly different, indicating a fit to the demographic expansion model tested (Figure 6). Nevertheless, the entire sample of *O. mediterranea* displayed a distinctive bimodal pattern with distant peaks, implying a significant deviation from the distribution expected under the sudden expansion model (as supported by the lack of significance of the Tajima's D test, Table 7). The separate analysis of L1 and L2 did not allow rejecting the hypothesis of sudden expansion (Figure 6).

Both Tajima's D and Fu's Fs tests were high, negative and significant for *Iphitime cuenoti*, in agreement with the sudden expansion model. In *Ophryotrocha mediterranea* (with L1 and L2 either pooled together or separated), only the Fu's Fs tests were negative and significant, but lower than in *I. cuenoti* (Table 7).

Estimates of the approximate time since the most recent expansion suggest that demographic expansion events occurred 85.746 and 250.115 years ago for *Iphitime cuenoti* and *Ophryotrocha mediterranea*, respectively. In the case of the two lineages of *O. mediterranea*, expansion events were estimated to have occurred 72.488 and 88.733 years ago for L1 and L2, respectively (Figure 6).

Discussion

The present study is the first in comparing the phylogeography and genetic structure of two symbiotic polychaete species, *Iphitime cuenoti* and *Ophryotrocha mediterranea*, which lives in association with brachyuran crabs. We used the mitochondrial COI gene, a marker that allows the detection of both historical processes and contemporary gene flow barriers (Avise, et al. 1987) to study patterns of species genetic structure. Our results show that both polychaetes present a weak genetic structure, though higher in *O. mediterranea*. AOF was identified as a weak barrier to gene flow for *I. cuenoti*, in agreement with the AMOVA that revealed a higher among-group variation percentage when comparing the Atlantic and the Mediterranean populations. In contrast, *O. mediterranea* showed a higher among-group genetic structure, especially when the Eastern Alborán population was considered. More interestingly, *O. mediterranea* showed two distinctive haplotype groups in all studied geographic areas. The different patterns may have been driven by both historical and contemporary factors, including behavioural, oceanographic, and climatic processes, which are discussed below.

1. Population structure affected by oceanographic discontinuities and other contemporary effects

The high haplotype and low nucleotide diversities in *Iphitime cuenoti* and *Ophryotrocha mediterranea* indicate a high degree of genetic homogeneity among the studied populations. Nevertheless, the genetic differentiation differed for each species. *Iphitime cuenoti* showed a star-shaped haplotype network, with some derived haplotypes almost exclusively in individuals from the Atlantic and Mediterranean transition zone and, according to the population structure analysis, a certain geographic structuring. The significant Fst of the NW Mediterranean vs. the Atlantic and Alborán region populations could result from an effect of AOF on gene flow. This front is considered a barrier of gene flow for various marine organisms (Zane et al. 2000; Patarnello et al. 2007; Pérez-Losada et al. 2007; Galarza et al. 2009; Mokhtar-Jamaï et al. 2011; Palero et al. 2011), but apparently has no effect for many others (Patarnello et al. 2007; Zulliger et al. 2009; Boissin et al. 2011; Borrero-Pérez et al. 2011). The effect of AOF is therefore species-specific and likely depends on the main dispersion mechanism and coupling behaviour characteristics of each species.

GS and IC do not affect the genetic structure of *Iphitime cuenoti*. The effect of GS as a gene flow barrier for marine species has been controversial due to the discordant results, which includes null or very weak effects (Calderón et al. 2008; Guerra-García et al. 2009; Pérez-Portela et al. 2013), obtained for different Atlantic-Mediterranean species (Bargelloni et al. 2003; Patarnello et al. 2007). GS was reported as a barrier for only seven species among the thirty published papers examined since 2008, which included studies of marine invertebrates and fishes (Table 8). Supporting this finding, a high percentage of species are common to the western Mediterranean and GS (Carballo et al. 1997). The possible influence of GS seems weak in shaping population structure compared with other factors, such as reproductive biology, behaviour, bathymetric distribution or historical events. In particular, the recolonization events after the Messinian salinity crisis (García-Castellanos et al. 2009) and during the Pleistocene interglacial periods (Bianchi et al. 2012) certainly contributed to the Atlantic-Mediterranean faunal similarities.

The dumbbell-like haplotype network of *Ophryotrocha mediterranea* is typical for species with two distinctive lineages (see below for detailed discussion). This species appears to be genetically more structured than *Iphitime cuenoti*, as indicated by the high and significant Fst values of EALB vs. NCAT and VAL, and the AMOVA results. Although non-significant, the percentage of variation between EALB and all other populations was high (> 16%). The percentage of variation of all Alborán populations vs. the NW Mediterranean ones was lower but still higher than that for *I. cuenoti* (> 8%). The bathymetric distribution of *O. mediterranea*, a deep-water species typically found between 600 and 1200 m depth, prevents acting the shallower AOF as a gene flow barrier. Therefore, the results suggest that isolation of the EALB populations of *O. mediterranea* may be related to a particular deep-sea circulation system in the area.

Besides the possible barrier effect of the oceanographic configuration of the area, biology may also play a relevant role in understanding the current population structure. The peculiarities of the symbiotic relationships of *Iphitime cuenoti* and *Ophryotrocha mediterranea* with their host crabs may also affect or determine their distributions. *Iphitime cuenoti* occurs inside various host species (Abelló et al. 1988; Comely & Ansell 1989; Høisaeter & Samuelsen 2006), whereas *O. mediterranea* only occurs inside *Geryon longipes. Liocarcinus depurator* and *Macropipus tuberculatus*, the most frequent *I. cuenoti* hosts, are swimming crabs that inhabit muddy bottoms. The former is found more frequently and abundantly over the continental shelf (< 200 m depth), and the latter between 200 and 400 m depth (Abelló et al. 2002; Rufino et al. 2005). In contrast, *G. longipes* inhabits characteristically waters deeper than 500 m (Abelló & Valladares 1988; Cartes 1993). According to our results, *I. cuenoti* did not show a

defined population structure in relation to host species. In other words, there are no haplotypes that are preferentially distributed in one host species. Furthermore, the population genetic structure of *L. depurator* and *M. tuberculatus* did not show any similarity to that of *I. cuenoti*: for both crab species, GS was detected as gene barrier, as well as IC for *L. depurator* (García-Merchán et al. 2012). The low infestation percentage of the crabs, which would likely be higher in the case of a strict species-specific endosymbiotic relationship, supports these findings. Therefore, *I. cuenoti* seems to be an opportunistic symbiont that evolved independently from each host crab. Some *I. cuenoti* hosts are portunid, or swimming crabs (Abelló et al. 1988), at least in their early crab juvenile stages, implying they are able to move vertically in the water column, and thus may account for the wider distribution and higher gene flow of *I. cuenoti*.

Unlike Iphitime cuenoti, Ophryotrocha mediterranea is considered a Mediterranean, speciesspecific symbiont, currently known from a single host crab, Geryon longipes, whose bathymetric distribution ranges from 450 to almost 2000 m depth (Desportes et al. 1977; Mori & Belloni 1985; Martin et al. 1991; Cartes & Sardà 1992). Conversely, the closely related species, O. geryonicola, is known to live inside three North Atlantic crabs, G. tridens Krøyer, 1837, G. quinquedens Smith, 1897 and Cancer borealis Stimpson, 1859 (Gaston & Benner 1981; Pfannenstiel et al. 1982). Two Geryonidae crabs, Chaceon mediterraneus Manning and Holthuis, 1989 and Zariquievon inflatus Manning and Holthuis, 1989, are known to occur in the Mediterranean, although very scarcely in waters deeper than 2000 m. However, the presence of *Ophrvotrocha* spp. within these species has not been reported to date. Ophryotrocha mediterranea is thus more specific in choice of host crab than O. gervonicola and I. *cuenoti*, suggesting that the bathymetric distribution of the species and the relatively larger crab size may, in part, explain host specificity. It should be noted that O. mediterranea is much larger in size than I. cuenoti and is usually present in a higher number of individuals within its host. Unfortunately, the genetic population structure of G. longipes remains yet unknown, preventing co-evolutionary inferences on the host/symbiont relationship or on common biogeographic influences (such as barriers to gene flow). Geryon longipes, like O. mediterranea, is widely distributed in the Mediterranean Sea (Company et al. 2008; Di Camillo et al. 2008; Follesa et al. 2009). However, it is also found in adjacent Atlantic waters, from Morocco to the Bay of Biscay (Orsi-Relini & Mori 1979; Guerao et al. 1996), which does not seem to be the case for O. mediterranea (Martin et al. 1991). Ophryotrocha mediterranea were found exclusively in male crabs, and with low infestation rates. The low number of total females found and the larger size of the males may account for these observations. Therefore, the symbiotic and evolutionary relationships between this species and its host crab are certainly an interesting topic for future studies.

Unfortunately, little information is available about the reproductive cycle of these polychaete species. Iphitime cuenoti is sexually dimorphic: males and females differ in size and type of branchiae, similar to I. paguri Fage and Legendre, 1934 (a similar species from North Atlantic waters, commensal of hermit crabs). Females apparently use branchiae as pouches for the developing gametes (Comely & Ansell 1989; Høisaeter & Samuelsen 2006). We did not observe females with gametes, but juveniles were found in some samples. According to Abelló et al. (1988), Comely & Ansell (1989) and our own observations, there may be from one to four, or rarely five, I. cuenoti individuals inside a branchial chamber, some of which were juveniles. Both characteristics (i.e., gamete development close to or on females and the presence of juveniles) suggest larval development inside the branchial chambers, although a more complex mechanism, including a planktonic phase and a chemically mediated hostattraction driving settlement, cannot be fully discarded. In fact, this second possibility agrees well with the finding that the haplotypes from pairs of worms sharing the same host crab were always different. Therefore, it seems evident that I. cuenoti is able to leave its host to infest other crabs. However, we cannot assess at which stage (i.e., larvae, juvenile or adult) this may occur as the life cycle of *I. cuenoti* is currently unknown. The moulting and mating behaviour of the host may also be connected to the reproductive cycle of I. cuenoti. However, at present, we have no data to support this interesting possibility.

Information on the reproductive cycle of *Ophryotrocha mediterranea* is also scarce. In contrast, it is well known that *O. geryonicola* is gonochoric, has oocytes that float freely in the coelom, and does not form egg masses, like other species of the genus (Åkesson 1973; Pfannenstiel et al. 1982). Most species of *Ophryotrocha* are continuous breeders: fertilization seems to be a kind of pseudocopulation where eggs and sperm are spawned together in a gelatinous matrix, and the free-swimming larval stage is short, with the larvae sometimes laying in the vicinity of the egg case (Åkesson 1984; Paavo et al. 2000; Paxton & Åkesson 2007). However, there are many different reproduction strategies within the genus (Åkesson, 1984), which prevent attributing one to *O. mediterranea*. The presence of juveniles, the number of worms per crab (up to 15) and the fact that all crabs hosted several different haplotypes, including representatives of the two lineages identified in the haplotype network, all strongly suggest the lack of a recent selective process in *O. mediterranea* and the presence of a homogenized stable

metapopulation. A long-lasting planktonic stage contributing to this homogenization could be logically inferred, but further studies are required to define the links between reproduction and the genetic structure of this symbiotic polychaete. Whether the life cycle of the symbiont is connected with peculiarities of the host is also an open question. The fact that all infested hosts were males suggests that such a link may be more than a simple hypothesis.

2. *Demographic history and genetic diversity*

The COI sequences of both symbiotic worms were characterized by high haplotype diversity (higher in *Iphitime cuenoti*) and low nucleotide diversity, like in other Atlantic-Mediterranean invertebrates (Pérez-Portela et al. 2010; Borrero-Pérez et al. 2011; García-Merchán et al. 2012; Pérez-Portela et al. 2013), including polychaetes (Jolly et al. 2006; Iannotta et al. 2007). Interestingly, the demographic history of both species seems to be different. The star-shaped network, the significant Fu's Fs and Tajima's D indexes and the unimodal mismatch distribution of *I. cuenoti*, are characteristic of species that have undergone a recent expansion (since selection must not be considered if COI acts as a neutral marker) (Rogers & Harpending 1992). Conversely, the bimodal mismatch distribution in *Ophryotrocha mediterranea* and the non-significant Tajima's D index indicate a long-term stable population, according to Rogers & Harpending (1992) and Slatkin & Hudson (1991). In addition, the presence of two groups of haplotypes in all localities with no obvious morphologically distinct characters suggests that *O. mediterranea* may currently have a Western Mediterranea panmictic population.

The dumbbell-like haplotype network and the bimodal distribution of *Ophryotrocha mediterranea* follow the same pattern as populations that have experienced a secondary contact between two genetically differentiated populations (Avise 2000; Avise et al. 1992; Tabata & Watanabe 2013). If two long-term isolated populations experienced population expansions, the species should display a dumbbell-shaped gene tree with two star-bursts connected by a longer branch (Avise 2000), as is observed in the case of *O. mediterranea*. Moreover, these potential expansions may have occurred during the same period of expansion of *Iphitime cuenoti*.

According to the estimates for both species, expansion probably happened after the late Pleistocene, when drastic climatic changes occurred in both the Atlantic and Mediterranean basins, and the sea level dropped 100 to 120 m below current levels, limiting the entrance of Atlantic species into the Mediterranean basin (Emig & Geistdoerfer 2004). Following this period, Mediterranean marine conditions were restored with the flow of Atlantic waters through GS, and the Mediterranean Sea was recolonized by species of Atlantic origin or those that found refuge there during such periods (Bianchi et al. 2012). These past events support the hypothesis of a secondary contact between allopatrically divergent lineages of *Ophryotrocha mediterranea*, which probably evolved from an originally Atlantic population, as discussed below. However, these climatic changes seem not to have similarly affected *Iphitime cuenoti*, as it showed a star-like network, which might indicate a reduction of two lineages as in *O. mediterranea*. The genetic structure observed for the two analysed species are likely a result of contrasting features (mainly depth range and host specificity), which have led the species to be differentially affected by historical events.

Lineages of Ophyrotrocha mediterranea

Ophryotrocha mediterranea shares many features with the Atlantic species *O. geryonicola*. Their morphology is very similar: both have long bodies and a large number of segments (Martin et al. 1991). Both are also deep-sea species living commensally with Geryonid crabs. However, there are a number of taxonomically robust morphological characters that differentiate both species (Table 9).

The low molecular divergences found between the two Mediterranean lineages and the Atlantic species support the hypothesis of a unique metapopulation, in which the two lineages experienced a secondary contact, and suggest that *Ophryotrocha mediterranea* and *O. geryonicola* may have a common ancestor. The similar behavioural features and low molecular divergence between *O. geryonicola* and *O. mediterranea* may indicate the possible existence of a single species, widely distributed from the NE Atlantic Ocean to the Mediterranean Sea. Accepting this hypothesis means that *O. mediterranea* would be considered a junior synonymy of *O. geryonicola*. However, further research must be addressed to validate this hypothesized synonymy. In particular, it must be determined whether the two lineages occur within Atlantic populations and whether the characteristic morphological features reported in the original description of *O. mediterranea* are insufficient for distinguishing these two species.

Conclusions

This research compares the phylogeography of two symbiotic polychaetes found in brachyuran crabs that show distinctive evolutionary histories, as well as different phylogeographic patterns based on haplotype networks and mismatch distributions.

Iphitime cuenoti has a weak population structure, with highly homogenized gene flow between Mediterranean and near Atlantic waters. Populations from Cádiz and Western Alborán showed the highest and significant Fst when compared with the Western Mediterranean ones, indicating that AOF has been a weak gene flow barrier for the species. The wide bathymetric distribution (caused by a low host specificity), together with the vertical swimming capacity of the main host crabs, may have contributed to this gene flow homogenization.

A star-like network and unimodal distribution of haplotypes in *Iphitime cuenoti* likely indicates a recent population expansion, which may have occurred after the Pleistocene glaciations. Further analysis of the genetic structure and phylogeographic patterns of the North Atlantic populations of the species would shed light on its evolutionary history.

Ophryotrocha mediterranea also showed a homogenized gene flow; however, in this case, the Eastern Alborán population can be well distinguished from all the other populations (according to AMOVA and Fst results), probably a result of local oceanographic constraints such as a deep-sea current system.

The dumbbell-like haplotype network and bimodal distribution observed for *Ophryotrocha mediterranea* typically indicate the existence of a unique metapopulation with two distinctive lineages that had secondary contact as a result of an expansion after isolation event, likely during the Pleistocene glaciations, and subsequently gave rise to homogenized gene flow.

The low molecular divergence between the Atlantic and Mediterranean species of *Ophryotrocha* associated with brachyuran hosts, together with the historical demography of *O. mediterranea*, suggest that this species may be a junior synonymy of *O. geryonicola*, which would then have a wide Atlantic-Mediterranean distribution similar to that of *Iphitime cuenoti*. To confirm this synonymy, however, it is necessary to perform a more extensive population study along the entire distribution area of both species, to determine if a barrier exists to separate the species or if a cline exists in which only the extremes have been studied.

Acknowledgements

P.L. currently holds a postdoctoral contract under the JAE-DOC program of the Consejo Superior de Investigaciones Científicas in the Museo Nacional de Ciencias Naturales of Madrid (MNCN-CSIC). This paper has been supported by the projects CTM2010-22218, CGL2011-23306, and CTM2013-43287-P, funded by the Spanish State Research Plan, and the Consolidated Research Group on Marine Benthic Ecology of the Generalitat de Catalunya (2014SGR120). We would like to thank Dr. Markus Böggemann and a second anonymous reviewer who proposed important modifications for the manuscript.

References

- Abelló P, Carbonell A, Torres P. 2002. Biogeography of epibenthic crustaceans on the shelf and upper slope off the Iberian Peninsula Mediterranean coasts: implications for the establishment of natural management areas Scientia Marina 66:183-198.
- Abelló P, R. S, Masales D. 1988. Infestation of some Mediterranean brachyuran crabs by the polychaete *Iphitime cuenoti*. Cahiers de Biologie Marine 29:149-162.
- Abelló P, Valladares F. 1988. Bathyal decapod crustaceans of the Catalan Sea (Northwestern Mediterranean). Mesogée 48:97-102.

Abelló P, Valladares F, Castellón A. 1988. Analysis of the structure of decapod crustacean assemblages off the Catalan coast (North-West Mediterranean). Marine Biology 98:39-49.

Åkesson B. 1973. Reproduction and larval morphology of five *Ophryotrocha* species (Polychaeta, Dorvilleidae). Zoologica Scripta 2:145-155.

Åkesson B. 1984. Speciation in the genus *Ophryotrocha* (Polychaeta: Dorvilleidae). Fortschritte der Zoologie 29:299-316.

- Astraldi M, Balopoulos S, Candela J, Font J, Gacic M, Gasparini GP, Manca B, Theocharis A, Tintore J. 1999. The role of straits and channels in understanding the characteristics of Mediterranean circulation. Progress in Oceanography 44:65-108.
- Avise JC. 2000. Phylogeography: the history and formation of species. Cambridge, Massachusetts: Harvard University Press.

- Avise JC, Alisauskas RT, Nelson WN, Ankney CD. 1992. Matriarchal population genetic structure in an avian species with female natal philopatry. Evolution 46(4): 1084-1096.
- Avise JC, Arnold A, Ball RM, Bermingham E, Lamb T, Neigell JE, Reeb CA, Saunders NC. 1987. Intraspecific phylogeography: The mitochondrial DNA bridge between population genetics and systematics. Annual Review Ecology and Systematics 18:489-522.
- Avise JC, Neigel JE, Arnold J. 1984. Demographic influences on mitochondrial DNA lineage survivorship in animal populations. Journal of Molecular Evolution 20:99-105.
- Bandelt HJ, Forster P, Rohl A. 1999. Median-joining networks for inferring intraspecific phylogenies. Molecular Biology and Evolution 16:37-48.
- Bargelloni L, Alarcón JA, Álvarez MC, Penzo E, Magoulas A, Reis C, Patarnello T. 2003. Discord in the family Sparidae (Teleostei): divergent phylogeographical patterns across the Atlantic–Mediterranean divide. Journal Evolutionary Biology 16:1149-1158.
- Bertrand JA, De Sola LG, Papaconstantinou C, Relini G, Souplet A. 2002. The General specifications of the MEDITS surveys. Scientia Marina 66:9-17.
- Bianchi CN, Morri C. 2000. Marine biodiversity of the Mediterranean Sea: Situation, problems and prospects for future research. Marine Pollution Bulletin 40:367-376.
- Bianchi CN, Morri C, Chiantore M, Montefalcone M, Parravicini V, Rovere A. 2012. Mediterranean Sea biodiversity between the legacy from the past and a future of change In: Stambler N, editor. Life in the Mediterranean Sea: A Look at Habitat Changes. New York: Nova Science Publishers, Inc.
- Bohonak AJ. 1999. Dispersal, gene flow, and population structure. The Quarterly Review of Biology 74:21-45.
- Boissin E, Stöhr S, Chenuil A. 2011. Did vicariance and adaptation drive cryptic speciation and evolution of brooding in *Ophioderma longicauda* (Echinodermata: Ophiuroidea), a common Atlanto-Mediterranean ophiuroid? Molecular Ecology 2:4737-4755.
- Borrero-Pérez GH, González-Wangüemert M, Marcos C, Pérez-Ruzafa A. 2011. Phylogeography of the Atlanto-Mediterranean sea cucumber *Holothuria (Holothuria) mammata*: the combined effects of historical processes and current oceanographical pattern. Molecular Ecology 20:1964-1975.
- Bucklin A, Steinke D, Blanco-Bercial L. 2011. DNA barcoding of marine Metazoa. The Annual Review of Marine Science 3:471-508.
- Calderón I, Giribet G, Turon X. 2008. Two markers and one history: phylogeography of the edible common sea urchin *Paracentrotus lividus* in the Lusitanian region. Marine Biology 154:137-151.
- Carballo JL, Naranjo S, García-Gómez JC. 1997. Where does the Mediterranean Sea Begin? Zoogeographical affinities of the littoral sponges of the Straits of Gibraltar. Journal of Biogeography 24:223-232.
- Cartes JE. 1993. Deep-sea decapod fauna of the western Mediterranean: bathymetric distribution and biogeographic aspects. Crustaceana 65:29-40.
- Cartes J, Sardà F. 1992. Abundance and diversity of decapod crustaceans in the deep-Catalan Sea (Western Mediterranean). Journal of Natural History 26:1305-1323.
- Comely CA, Ansell AD. 1989. The ocurrence of the Eunicid Polychaetes Iphitime *cuenoti* Fauvel and *I. paguri* Fage & Legendre in crabs from the Scottish west coast. Ophelia 31:59-76.
- Company JB, Thuesen EV, Childress JJ, Rotllant G, Zal F. 2008. Effects of food deprivation on enzymatic activities of the Mediterranean deep-sea crab, *Geryon longipes* a. Milne-Edwards, 1882 and the pacific hydrothermal vent crab, *Bythograea thermydron* Williams, 1980 (Decapoda, Brachyura). Crustaceana 81:67-85.
- Costantini F, Rossi S, Pintus E, Cerrano C, Gili JM, Abbiati M. 2011. Low connectivity and declining genetic variability along a depth gradient in Corallium rubrum populations. Coral Reefs 30:991-1003.
- Desportes I, Laubier L, Théodoridès J. 1977. Présence d'*Ophryotrocha geryonicola* (Esmark) (Polychète: Dorvilleidae) en Mèditerranée occidentale. Vie et Milieu 27(1):131-133.
- Di Camillo C, Bo M, Puce S, Tazioli S, Froglia C, Bavestrello G. 2008. The epibiontic assemblage of *Geryon longipes* (Crustacea: Decapoda: Geryonidae) from the Southern Adriatic Sea. Italian Journal of Zoology 75:29-35.
- Domingues VS, Faria C, Stefanni S, Santos RS, Brito A, Almada VC. 2007. Genetic divergence in the Atlantic–Mediterranean Montagu's blenny, *Coryphoblennius galerita* (Linnaeus 1758) revealed by molecular and morphological characters. Molecular Ecology 16:3592-3605.
- Domingues VS, Stefanni S, Brito A, Santos RS, Almada VC. 2008. Phylogeography and demography of the Blenniid *Parablennius parvicornis* and its sister species *P. sanguinolentus* from the northeastern Atlantic Ocean and the western Mediterranean Sea. Molecular Phylogenetics and Evolution 46:397-402.
- Emig CC, Geistdoerfer P. 2004. The Mediterranean deep-sea fauna: Historical evolution, bathymetric variations and geographical changes. Carnets de Géologie / Notebooks on Geology 2004.

- Excoffier L, Laval G, Schneider S. 2005. Arlequin (version 3.0): An integrated software package for population genetics data analysis. Evolutionary Bioinformatics Online 1:47-50.
- Fernández MV, Heras S, Maltagliati F, Turco A, Roldán MI. 2011. Genetic structure in the blue and red shrimp *Aristeus antennatus* and the role played by hydrographical and oceanographical barriers. Marine Ecology Progress Series 421:163-171.
- Follesa MC, Porcu C, Gastoni A, Mulas A, Sabatini A, Cau A. 2009. Community structure of bathyal decapod crustaceans off South-Eastern Sardinian deep-waters (Central-Western Mediterranean). Marine Ecology 30:188-199.
- Folmer O, Black M, Hoeh W, Lutz R, Vrijenhoek R. 1994. DNA primers for amplification of mitochondrial cytochrome *c* oxidase subunit I from diverse metazoan invertebrates. Molecular Marine Biology and Biotechnology 3:294-299.
- Fu YX. 1997. Statistical test of neutrality of mutations against population growth, hitchhiking and background selection. Genetics 147:915-925.
- Galarza JA, Carreras-Carbonell J, Macpherson E, Pascual M, Roques S, Turner GF. 2009. The influence of oceanographic fronts and early-life-history traits on connectivity among littoral fish species. Proceedings of the National Academy of Science of the U.S. America 106:1473-1478.
- García-Castellanos D, Estrada F, Jiménez-Munt I, Gorini C, Fernández M, Vergés J, De Vicente R. 2009. Catastrophic flood of the Mediterranean after the Messinian salinity crisis. Nature 462:778-781.
- García-Merchán VH, Robainas-Barcia A, Abelló P, Macpherson E, Palero F, García-Rodríguez M, De Sola LG, Pascual M. 2012. Phylogeographic patterns of decapod crustaceans at the Atlantic– Mediterranean transition. Molecular Phylogenetics and Evolution 62:664-672.
- Gaston GR, Benner DA. 1981. On Dorvilleidae and Iphitimidae (Annelida: Polychaeta) with a redescription of *Eteonopsis geryonicola* and a new host record. Proceedings of the Biological Society of Washington 94:76-87.
- Guerao G, Abelló P, Castejón MR. 1996. Morphology of the larval stages of the deep-sea crab *Geryon longipes* (Brachyura: Geryonidae). Journal of Natural History 30:505-521.
- Guerra-García JM, Cabezas P, Baeza-Rojano E, Espinosa F, García-Gómez C. 2009. Is the north side of the Strait of Gibraltar more diverse than the south side? A case study using the intertidal peracarids (Crustacea: Malacostraca) associated to the seaweed *Corallina elongata*. Journal of the Marine Biological Association of the United Kingdom 89:387-397.
- Hickerson MJ, Gilchrist MA Takebayashi N. 2003. Calibrating a molecular clock from phylogeographic data: moments and likelihood estimators. Evolution, 57, 2216–2225.
- Høisaeter T, Samuelsen TJ. 2006. Taxonomic and biological notes on a species of *Iphitime* (Polychaeta, Eunicida) associated with *Pagurus prideaux* from Western Norway. Marine Biological Research 2:333-354
- Iannotta MA, Gambi MC, Patti FP. 2009. Molecular evidence of intraspecific variability in *Lysidice ninetta* (Polychaeta: Eunicidae) in the Mediterranean Sea. Aquatic Biology 6:121–132.
- Iannotta MA, Patti FP, Ambrosino M, Procaccini G, Gambi MC. 2007. Phylogeography of two species of Lysidice (Polychaeta, Eunicidae) associated to the seagrass Posidonia oceanica in the Mediterranean Sea. Marine Biology 150:1115-1126.
- Jolly MT, Jollivet D, Gentil F, Thiébaut E, Viard F. 2005. Sharp genetic break between Atlantic and English Channel populations of the polychaete *Pectinaria koreni*, along the North coast of France. Heredity 94:23-32.
- Jolly MT, Viard F, Gentil F, Thiébaut E, Jollivet D. 2006. Comparative phylogeography of two coastal polychaete tubeworms in the Northeast Atlantic supports shared history and vicariant events. Molecular Ecology 15:1851-1855.
- Librado P, Rozas J. 2009. DnaSP v5: A software for comprehensive analysis of polymorphism data. Bioinformatics 25:1451-1452.
- Lo Brutto S, Maggio T, Deiana AM, Cannas R, Arculeo M. 2012. Further investigations on populations of the deep-water blue and red shrimp *Aristeus antennatus* (Risso, 1816)(Decapoda, Dendrobranchiata), as inferred from Amplified Fragment Length Polymorphism (AFLP) and mtDNA analyses. Crustaceana 85:1393-1408.
- Luttikhuizen PC, Campos J, van Bleijswijk J, Peijnenburg KT, van der Veer HW. 2008. Phylogeography of the common shrimp, *Crangon crangon* (L.) across its distribution range. Molecular Phylogenetics and Evolution 46:1015-1030.
- Machordom A, Araujo R, Erpenbeck D, Ramos MA. (co-authors). 2003. Phylogeography and conservation genetics of endangered European Margaritiferidae (Bivalvia: Unionoidea). Biological Journal of the Linnean Society 78:235-252.

- Maggio T, Lo Brutto S, Cannas R, Deiana AM, Arculeo M. 2009. Environmental features of deep-sea habitats linked to the genetic population structure of a crustacean species in the Mediterranean Sea. Marine Ecology 30:354-365.
- Maltagliati F, Di Giuseppe G, Barbieri M, Castelli A, Dini F. 2010. Phylogeography and genetic structure of the edible sea urchin *Paracentrotus lividus* (Echinodermata: Echinoidea) inferred from the mitochondrial cytochrome b gene. Biological Journal of the Linnean Society 100:910-923.
- Martin D, Abelló P, Cartes J. 1991. A new species of *Ophryotrocha* (Polychaeta: Dorvilleidae) commensal in *Geryon longipes* (Crustacea: Brachyura) from the Western Mediterranean Sea. Journal of Natural History 25:279-292.
- Martin D, Britayev TA. 1998. Symbiotic Polychaetes: Review of known species. Oceanographic Marine Biology Annual Review 36:217-340.
- Millot C. 1999. Circulation in the Western Mediterranean Sea. Journal of Marine Systems 20:423-442.
- Mokhtar-Jamaï K, Pascual M, Ledoux JB, Coma R, Féral JP, Garrabou J, Aurelle D. 2011. From global to local genetic structuring in the red gorgonian *Paramuricea clavata*: the interplay between oceanographic conditions and limited larval dispersal. Molecular Ecology 20:3291-3305.
- Mori M, Belloni S. 1985. Distribution, abundace and infestation of *Ophryotrocha geryonicola* (Annelida: Dorvilleidae) in *Geryon longipes* (Crustacea: Decapoda: Geryonidae) of Ligurian bathyal bottoms. Oebalia XI:277-287.
- Orsi-Relini L, Mori M. 1979. Biologia riproduttiva della femmina del granchio edule batiale *Geryon longipes* A. Milne Edwards. Quaderni della Civica stazione idrobiologica di Milano 7:9-37.
- Paavo B, Bailey-Brock JH, Åkesson B. 2000. Morphology and life history of *Ophryotrocha adherens* sp nov (Polychaeta, Dorvilleidae). Sarsia 85:251-264.
- Palero F, Abelló P, Macpherson E, Beaumont M, Pascual M. 2011. Effect of oceanographic barriers and overfishing on the population genetic structure of the European spiny lobster (*Palinurus elephas*) Biological Journal of the Linnean Society 104:407-418.
- Palero F, Abelló P, Macpherson E, Gristina M, Pascual M. 2008. Phylogeography of the European spiny lobster (*Palinurus elephas*): Influence of current oceanographical features and historical processes. Molecular Phylogenetics and Evolution 48:708-717.
- Palumbi SR. 1994. Genetic divergence, reproductive isolation, and marine speciation. Annual Review of Ecology and Systematics 25:547-572.
- Patarnello T, Volckaert FAMJ, Castilho R. 2007. Pillars of Hercules: is the Atlantic–Mediterranean transition a phylogeographical break? Molecular Ecology 16:4426-4444.
- Paxton H, Åkesson B. 2007. Redescription of *Ophryotrocha puerilis* and *O. labronica* (Annelida, Dorvilleidae). Marine Biology Research 3:3-19.
- Pérez-Losada M, Nolte MJ, Crandall KA, Shaw PW. 2007. Testing hypotheses of population structuring in the Northeast Atlantic Ocean and Mediterranean Sea using the common cuttlefish *Sepia officinalis*. Molecular Ecology 16:2667-2679.
- Pérez-Portela R, Almada V, Turon X. 2013. Cryptic speciation and genetic structure of widely distributed brittle stars (Ophiuroidea) in Europe. Zoologica Scripta 42:151-169.
- Pérez-Portela R, Turon X. 2008. Cryptic divergence and strong population structure in the colonial invertebrate *Pycnoclavella communis* (Ascidiacea) inferred from molecular data. Zoology 111:163-178.
- Pérez-Portela R, Villamor A, Almada V. 2010. Phylogeography of the sea star *Marthasterias glacialis* (Asteroidea, Echinodermata): Deep genetic divergence between mitochondrial lineages in the North-Western Mediterranean. Marine Biology 157:2015-2028.
- Pfannenstiel HD, Grothe C, Kegel B. 1982. Studies on *Ophryotrocha geryonicola* (Polychaeta: Dorvilleidae). Helgoländer Meeresuntersuchungen 35:119-125.
- Tabata R, Watanabe K. 2013. Hidden mitochondrial DNA divergence in the Lake Biwa endemic goby Gymnogobius isaza: implications for its evolutionary history. Environl Biol Fish 96: 701-712.
- Read G, Fauchald K. 2015. World Polychaeta database. Accessed at http://www.marinespecies.org/polychaeta/aphia.php?p=taxdetails&id=129262
- Rogers AR, Harpending H. 1992. Population-growth makes waves in the distribution of pairwise geneticdifferences. Molecular Biology and Evolution 9:552-569.
- Rufino MM, Abelló P, Yule AB, Torres P. 2005. Geographic, bathymetric and inter-annual variability in the distribution of *Liocarcinus depurator* (Brachyura: Portunidae) along the Mediterranean coast of the Iberian Peninsula. Scientia Marina 69:503-518.
- Sala-Bozano M, Ketmaier V, Mariani S. 2009. Contrasting signals from multiple markers illuminate population connectivity in a marine fish. Molecular Ecology 18:4811-4826.

- Sardà F, Roldán MI, Heras S, Maltagliati F. 2010. Influence of the genetic structure of the red and blue shrimp, *Aristeus antennatus* (Risso, 1816), on the sustainability of a deep-sea population along a depth gradient in the western Mediterranean. Scientia Marina 74:569-575.
- Schunter C, Carreras-Carbonell J, Macpherson E, Tintore J, Vidal-Vijande E, Pascual A, Guidetti P, Pascual M. 2011. Matching genetics with oceanography: directional gene flow in a Mediterranean fish species. Molecular Ecology 20:5167-5181.
- Silva L, Vila Y, Torres MA, Sobrino I, Acosta JJ. 2011. Cephalopod assemblages, abundance and species distribution in the Gulf of Cadiz (SW Spain). Aquatic Living Resourses 24:13-26.
- Slatkin M, Hudson RR. 1991. Pairwise comparisons of mitochondrial DNA sequences in stable and exponentially growing populations. Genetics 129:555–562.
- Sokal RR, Rohlf FJ. 1981. Biometry, 2nd edition. New York: W.H. Freeman and Company.
- Tintore J, La Violette PE, Blade I, Cruzado A. 1998. A study of an Intense density front in the Eastern Alboran Sea: The Almería-Oran Front. Journal of Physical Oceanography 18:1384-1396.
- Wiklund H, Altamira IV, Glover AG, Smith CR, Baco AR. 2012. Systematics and biodiversity of *Ophryotrocha* (Annelida, Dorvilleidae) with descriptions of six new species from deep-sea whale-fall and wood-fall habitats in the North-East Pacific. Systematics and Biodiversity 10:243-259.
- Wiklund H, Glover AG, Dahlgren TG. 2009. Three new species of *Ophryotrocha* (Annelida: Dorvilleidae) from a whale-fall in the North-East Atlantic. Zootaxa 2228:43-56.
- Zane L, Ostellari L, Maccatrozzo L, Bargelloni L, Cuzin-Roudy J, Buchholz F, Patarnello T. 2000. Genetic differentiation in a pelagic crustacean (*Meganyctiphanes norvegica*: Euphausiacea) from the North East Atlantic and the Mediterranean Sea. Marine Biology 136:191-199.
- Zulliger DE, Tanner S, Ruch M, Ribi G. 2009. Genetic structure of the high dispersal Atlanto-Mediterreanean sea star Astropecten aranciacus revealed by mitochondrial DNA sequences and microsatellite loci. Marine Biology 156:597-610.

Figure 1. Map of Western Mediterranean and Cadiz showing sampled localities of I. cuenoti and O. mediterranea. The major oceanographic fronts showed in black lines (GS: Gibraltar Strait, AOF: Almería-Oran front; IC: Ibiza Channel). Studied populations: CADI: Gulf of Cádiz, WALB: Western Alborán, EALB: Eastern Alborán, ALBI: Alborán Island, ALAC: Alacant; VALE: Valencia; DELT: Ebro delta region, CCAT: Central Catalonia and NCAT: Northern Catalonia.

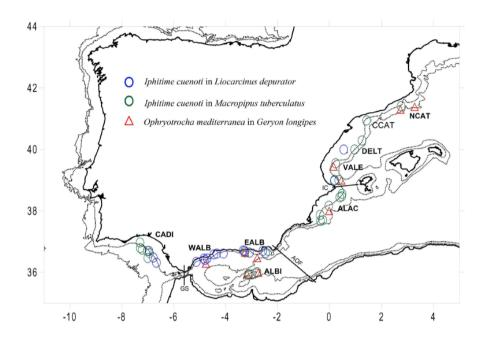


Figure 2. A. *Iphitime cuenoti*, male. B. *Iphitime cuenoti*, female. C. *Ophryotrocha mediterranea*. D. *Liocarcinus depurator*. E. *Goneplax rhomboides*. F. *Macropipus tuberculatus*. G. *Bathynectes maravigna*. H *Geryon longipes*.




Figure 3. Median Joinin haplotype networks of mtDNA COI sequences for *Iphitime cuenoti*. Empty circles represent missing haplotypes. Black points represent mutational steps. Circle size and pie size are proportional to the haplotype frequency. Alborán includes WALB, EALB and ALBI. WALB: Western Alborán, EALB: Eastern Alborán, ALBI: Alborán Island, CADI: Gulf of Cádiz (Atlantic), VALE: Valencia, DELT: Ebro Delta region, CCAT: Central Catalonia, NCAT: Northern Catalonia, ALAC: Alicante.

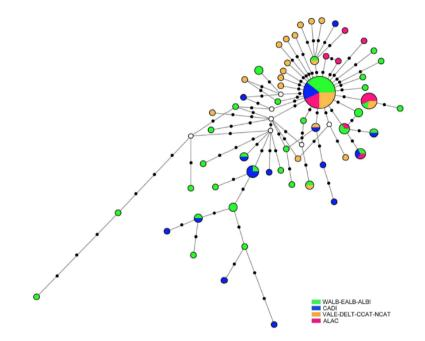


Figure 4. Median Joining haplotype networks of mtDNA COI sequences for *Iphitime cuenoti* in relation to its host crab. Empty circles represent missing haplotypes. Black points represent mutational steps. Circle size and pie size are proportional to the haplotype frequency.




Figure 5. A: Median Joining haplotype networks of mtDNA COI sequences for *Ophryotrocha mediterranea*. Empty circles represent missing haplotypes. Black points represent mutational steps. Circle size and pie size are proportional to the haplotype frequency. B. Haplotype distribution in the studied populations of both lineages 1 and 2. WALB: Western Alborán, EALB: Eastern Alborán, ALBI: Alborán Island, VALE: Valencia, NCAT: Northern Catalonia, ALAC: Alicante.

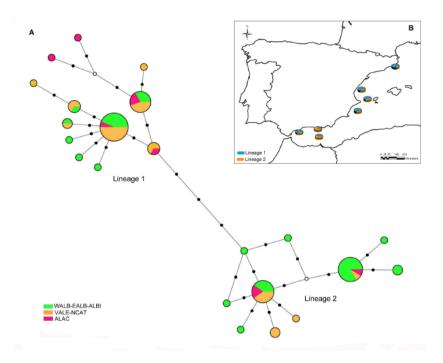


Figure 6. Mismatch distributions. Graph for *Iphitime cuenoti* represent the mismatch distribution for W. Mediterranean basin and Atlantic waters. Graphs for *Ophryotrocha mediterranea* include the whole population from W. Mediterranean and lineages 1 and 2.

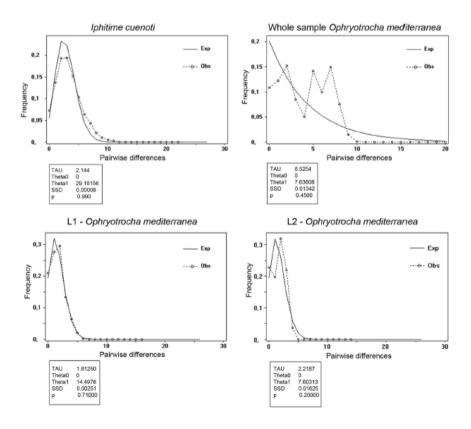


Table 1. Sequenced samples of *Iphitime cuenoti* (found inside *Liocarcinus depurator*, *Macropipus tuberculatus*, *Bathynectes maravigna* and *Goneplax rhomboides*) from Western Mediterranean and Gulf of Cádiz, and *Ophryotrocha mediterranea* (found inside *Geryon longipes*) from Western Mediterranean. In COI column, the number of individuals sequenced. CADI: Gulf of Cádiz (Atlantic); WALB: Western Alborán; EALB: Eastern Alborán; ALBI; Alborán Island; ALAC: Alicante; VALE: VALENCIA; DELT: Ebro Delta region; CCAT: Central Catalonia; NCAT: Northern Catalonia. GenBank sequence numbers: KR004611-KR004790. Voucher specimens at MNCN, Madrid: MNCN 16.01/17001 to 16.01/17180.

Study Area	COI	Polychaete species	Brachyuran host	Depth (m)
	7	I. cuenoti	L. depurator	92-404
CADIZ	8	I. cuenoti	M. tuberculatus	92-486
	5	I. cuenoti	B. maravigna	530-640
	13	I. cuenoti	L. depurator	85
WALB	1	I. cuenoti	B. maravigna	540
	8	O. mediterranea	G. longipes	759
	11	I. cuenoti	L. depurator	131-340
EALB	2	I. cuenoti	M. tuberculatus	240-551
EALB	2	I. cuenoti	G. rhomboides	68-340
	12	O. mediterranea	G. longipes	551-774
	4	I. cuenoti	L. depurator	329
ATDI	13	I. cuenoti	M. tuberculatus	117-330
ALBI	3	I. cuenoti	B. maravigna	545
	16	O. mediterranea	G. longipes	764-791
	2	I. cuenoti	L. depurator	111
ALAC	12	I. cuenoti	M. tuberculatus	175-414
ALAC	1	I. cuenoti	G. rhomboides	591
	9	O. mediterranea	G. longipes	591
	7	I. cuenoti	L. depurator	111-345
VAL	10	I. cuenoti	M. tuberculatus	298-367
	17	O. mediterranea	G. longipes	739-581
DELT	4	I. cuenoti	L. depurator	73
	1	I. cuenoti	M. tuberculatus	108
CCAT	1	I. cuenoti	M. tuberculatus	330
NCAT	1	I. cuenoti	M. tuberculatus	274
NCAT	10	O. mediterranea	G. longipes	622-657

Table 2. Infestation rates of the polychaetes *Iphitime cuenoti* and *Ophryotrocha Mediterranea* for the crabs *Liocarcinus depurator*, *Macropipus tuberculatus* and *Geryon longipes* in function of their geographic area.

		Males				Fen	nales		Overall	
GEOGRAPHIC AREA	non- infested	Infested	Total males	% Infested	non- infested	Infested	Total females	% Infested	Total	% Infested
CADI	56	5	61	8,2	63	2	65	3,1	126	5,6
WALB	144	7	151	4,6	167	25	192	13,0	343	9,3
EALB	43	4	47	8,5	44	9	53	17,0	100	13,0
ALBI	4	0	4	0,0	1	2	3	66,7	7	28,6
ALAC	15	0	15	0,0	12	2	14	14,3	29	6,9
VALE	46	2	48	4,2	28	6	34	17,6	82	9,8
DELT	184	0	184	0,0	120	3	123	2,4	307	1,0
CCAT	9	0	9	0,0	4	0	4	0,0	13	0,0
NCAT	4	0	4	0,0	12	0	12	0,0	16	0,0
Total	505	18	523	3,4	451	49	500	9,8	1023	

Liocarcinus depurator (+ Iphitime cuenoti)

		Ma	les			Fen	nales		Overall	
GEOGRAPHIC	non-		Total	%	non-		Total	%		
AREA	infested	infested	males	infested	infested	infested	females	infested	Total	% infested
CADI	35	4	39	10,3	15	4	19	21,1	58	13,8
WALB	0	0	0		0	0	0		0	
EALB	7	2	9	22,2	2	0	2	0,0	11	18,2
ALBI	10	30	40	75,0	16	14	30	46,7	70	62,9
ALAC	77	11	88	12,5	63	6	69	8,7	157	10,8
VALE	68	10	78	12,8	84	12	96	12,5	174	12,6
DELT	203	0	203	0,0	94	1	95	1,1	298	0,3
CCAT	6	1	7	14,3	5	0	5	0,0	12	8,3
NCAT	25	1	26	3,8	24	0	24	0,0	50	2,0
Total	431	59	490	12,0	303	37	340	10,9	830	

Geryon longipes (+ Ophryotrocha mediterranea)

	Males					Fen	nales		Overall	
GEOGRAPHIC	non-		Total	%	non-		Total	%	T . 1	0/ 1 0 1 1
AREA	infested	infested	males	infested	infested	infested	females	infested	Total	% infested
CADI	0	0	0		0	0	0		0	
WALB	0	2	2	100,0	1	0	1	0,0	3	66,7
EALB	3	6	9	66,7	1	0	1	0,0	10	60,0
ALBI	13	14	27	51,9	1	0	1	0,0	28	50,0
ALAC	26	3	29	10,3	11	0	11	0,0	40	7,5
VALE	31	9	40	22,5	4	0	4	0,0	44	20,5
DELT	0	0	0		0	0	0		0	
CCAT	0	0	0		0	0	0		0	
NCAT	19	4	23	17,4	8	0	8	0,0	31	12,9
Total	92	38	130	29,2	26	0	26	0,0	156	

Table 3: Diversity measures for populations of *Iphitime cuenoti* and *Ophryotrocha mediterranea* in relation to geographical location and brachyuran hosts. N, number of individuals; Nh, number of haplotypes; h, haplotype diversity; π , Nucleotide diversity. LIODEP: *Liocarcinus depurator*; MACTUB: *Macropipus tuberculatus*; BATMAR: *Bathynectes maravigna*. Abbreviations of localities as in Table 1.

Population		Ν	Nh	Н	π
CADI	I. cuenoti	20	14	0.9316 +- 0.0438	0.0058+- 0.00348
WALB	I. cuenoti	14	11	0.9560 +/- 0.0447	0.0069 +- 0.0040
	O. mediterranea	8	5	0.8571+/- 0.1083	0.0065 +- 0.0041
EALB	I. cuenoti	14	11	0.9341 +/- 0.0542	0.0057 +- 0.0033
	O. mediterranea	12	5	0.8333+/- 0.0691	0.0054 +- 0.0033
ALBI	I. cuenoti	20	14	0.9158 +/- 0.0546	0.0042 +- 0.0026
	O. mediterranea	16	9	0.8917+/- 0.0543	0.0062 +- 0.0036
ALAC	I. cuenoti	15	8	0.8476 +- 0.0712	0.0024 +- 0.0017
	O. mediterranea	9	7	0.9444+/- 0.0702	0.0059 +- 0.0037
VALE	I. cuenoti	17	13	0.9265 +- 0.0579	0.0036 +- 0.0023
	O. mediterranea	17	10	0.8676+/- 0.0543	0.0054 +- 0.0036
NCAT+DELT +CCAT	I. cuenoti	7	6	0.9524 +- 0.0955	0.0051 +- 0.0034
NCAT	O. mediterranea	10	6	0.8889+/- 0.0754	0.0045 +- 0.0029
TOTAL	I. cuenoti	108	59	0.9273 +- 0.0207	0.0049 +- 0.0028
	O. mediterranea	72	22	0.8920+/- 0.0192	0.0061 +- 0.0034
LIODEP	I. cuenoti	50	33	0.9486 +- 0.0236	0.0055 +- 0.0031
MACTUB	I. cuenoti	46	27	0.9140 +- 0.0342	0.0042 +- 0.0025
BATMAR	I. cuenoti	9	7	0.9167 +- 0.0920	0.0062 +- 0.0038

Table 4. Molecular variance analyses (AMOVA) for *Iphitime cuenoti*. First approach, four groups: CADI; WEST AOF; south to IC (ALAC); NORTH to IC. Second approach, two groups: CADI+west AOF vs. north to AOF.

STRUCTURE	Source of variation	d.f.	Sum of squares	Variance components	Variation %	Fixation indices	P-value
First approach,	Among groups	3	11.618	0.1002	4.88	Fct:0.0594	0.1300
four groups	Among populations within groups	2	3.404	0.0079	1.06	Fsc:0.0111	0.2678
	Within populations	102	159.932	1.5646	94.06	Fst:0.0594	0.0029
Second	Among groups	1	8.283	0.1321	7.67	Fct:0.0767	0.1241
approach, two groups	Among populations within groups	5	8.769	0.0067	0.74	Fsc:0.0079	0.2052
0 1	Within populations	101	157.902	1.5679	91.60	Fst:0.0841	0.0000

 Table 5. Molecular variance analyses (AMOVA) for *Ophryotrocha mediterranea*. First approach Alborán region vs. western Mediterranean. Second approach: EALB vs. all other populations.

STRUCTURE	Source of variation	d.f.	Sum of squares	Variance components	Variation %	Fixation indices	P-value
Alborán region	Among groups	1	8.986	0.17804	8.52	Fct: 0.0852	0.1144
Vs. W.	Among populations within groups	4	9.983	0.05554	2.66	Fsc:0.0291	0.2170
Mediterranean	Within populations	66	122.517	1.85632	88.82	Fst:0.1117	0.0362
EALB Vs all	Among groups	1	9.686	0.3673	16.23	Fct: 0.1623	0.1808
other	Among populations	4	9.283	0.0397	1.75	Fsc: 0.0209	0.2805
populations	within groups Within populations	66	122.517	1.8563	82.02	Fst: 0.1798	0.0195

Table 6. Pairwise estimates of Fst between samples of *Iphitime cuenoti* (below diagonal) and *Ophryotrocha mediterranea* (above diagonal) based on mtDNA COI. Significant values (p < 0.05) indicated in bold. For *I. cuentoi*, NORTH includes DELT+CCAT+NCAT. Abbreviations of localities as in Table 1.

Localities	CADI	ALBI	WALB	EALB	ALAC	VALE	NORTH	NCAT
CADI	-	-	-	-	-	-	-	
ALBI	0.0092		0.0158	0.0000	0.06362	0.02353	-	0.12993
WALB	0.0000	0		0.17066	0.03273	0	-	0.00994
EALB	0.0187	0.06091	0.0007		0.15315	0.21667	-	0.32788
ALAC	0.1578	0.0716	0.1316	0.0447		0.00323	-	0
VALE	0.1281	0.0512	0.0999	0.0213	0.0423		-	0
NORTH	0.1091	0.0466	0.0702	0.0000	0.0169	0.0364		
NCAT	-	-	-	-	-	-	-	
VALE+NORTH	0.12715	0.0424	0.10171	0.0123	0.01256	-	-	

Table 7. Neutrality tests for all populations together *of Iphitime cuenoti* and *Ophryotrocha mediterranea*, and for both lineages of *O. mediterranea*. Significance values by P<0.02.

	Tajima's D	Tajima's D p-	Fu's Fs	Fs p-value
		value		_
I. cuenoti	-2.3095	0.001	-78.350	0.0000
O. mediterranea	-0.3731	0.422	-6.787	0.0180
<i>O. mediterranea</i> L1	-1.1119	0.142	-5.637	0.0020
<i>O. mediterranea</i> L2	-0.8164	0.234	-3.927	0.0091

Table 8. Review of papers related to studies on the phylogeography of Atlantic-Mediterranean species. GT: Strait of Gibraltar.AOF: Almería-Orán Front. PEL: Peloponnese break. ISB: Isolation by distance. IC: Ibiza Channel. ST: Siculo-Tunisian Strait.Localities: WM: Western Mediterranean; EM: Eastern Mediterranean; NWM: North Western Mediterranean; At: Atlantic; Nat;North Atlantic; NEAt: North East Atlantic; Wat: Western Atlantic; AS: Adriatic Sea; BS: Black Sea

Author	Especie	Group	Molecular Marker	Locality	Structure	Barriers	Depth
Borrero Pérez et al. (2011)	Holothuria (H.) mammata	Echinodermata	16S, COI	WM, EM, At.	No	ST	0-30 m
Calderon et al.	Paracentrotus lividus	Echinodermata	16S, nuclear ANT	NEAt., At., WM, EM	YES	GS, AOF	0-7 m
(2008) Perez-Portela <i>et</i> <i>al.</i> (2010)	Marthasterias glacialis	Echinodermata	COI	NWM, EM NWM, NAt.,	NO	NO	5-25 m
Pérez-Portela et al. (2013)	Ophiothrix fragilis, O. quinquemaculata	Echinodermata	16S, COI	NWM, NEAt	NO	NO	5-65 m
Maltagliati <i>et</i> al. (2010)	Paracentrotus lividus	Echinodermata	Cyt b	EM, Wat.	NO	ISB	0,5-7 m.
Zulliger <i>et al.</i> (2009)	Astropecten aranciacus	Echinodermata	COI, Microsatellite loci	EM, WM, At.	YES	ISB	0-200 m
Boissin <i>et al.</i> (2011)	Ophioderma longicauda	Echinodermata	COI	WM, EM, At.	NO	PEL	Shallow water
Costantini <i>et al.</i> (2011)	Corallium rubrun	Cnidaria	Microsatellite loci	NWM	YES	Depth cline	20-70 m
Mokhtar-Jamai et al. (2011)	Paramuricea clavata	Cnidaria	Microsatellite loci	NEAt., WM	YES	IC: Strong AOF: weak	10-40 m
Palero <i>et al.</i> (2011)	Palinurus elephas	Crustacea	Microsatellite loci	NEAt, WM, EM	NO	AOF: Weak	20-80 m
Palero <i>et al.</i> (2008)	Palinurus elephas	Crustacea	COI	NEAt, WM, EM	NO	GS	20-80 m
Zane <i>et al.</i> (2000)	Meganyctiphanes norvegica	Crustacea	COI	NEAt., CADI, WM	YES	AOF	100-400 m.
García- Merchán <i>et al</i> .	L. depurator	Crustacea	COI	CADI	NO	GS, IC	25-400
(2012) García- Merchán <i>et al.</i> (2012)	M. tuberculatus	Crustacea	COI	CADI, WM	NO	GS	150-500 m.
(2012) Fernandez <i>et al.</i> (2011)	Aristeus antennatus	Crustacea	16S - COI	CADI, WM, EM	NO	GS	Deep- water
Luttikhuizen <i>et</i> al.(2008)	Crangon crangon	Crustacea	COI	NEAt, WM, AS, BS	YES	GS, AOF	< 2 m.
Sardá <i>et al.</i>	Aristeus antennatus	Crustacea	16S	NWM	NO	-	350-150
(2010) Maggio <i>et al.</i> (2009)	Aristeus antennatus	Crustacea	mtDNA non-coding CR	WM, EM.	NO	NO	m 450-550 m.
Lo Brutto <i>et al.</i> (2012)	Aristeus antennatus	Crustacea	AFLP	At., WM, EM	NO	NO	450-550 m.
Pérez-Portela & Turon (2008)	Pycnoclavella communis	Ascidiacea	COI	WM, At.	YES	SG, AOF	5-30 m.
Pérez-Losada <i>et</i> al. (2007)	Sepia officinalis	Molusca	COI	NEAt., WM, EM	YES	AOF	2-200 m
(annotta <i>et al.</i> (2009)	Lysidice ninetta	Polychaeta	16S	WM, EM	NO	NO	11-28 m
(2007) (2007)	Lysidice ninetta	Polychaeta	COI, ITS1	WM, EM	NO	NO	11-28 m
Dominguez et al. (2008)	Parablennius parvicornis (A), P. sanguinolentus (M)	Fish	COI	NEAt. WM	NO	-	0-2 m
Dominguez <i>et</i> al. (2007)	Coryphoblennius galerita	Fish	12S, 16S rDNA	EAt., WM	YES	GS, AOF	collecte in
Galarza <i>et al.</i> (2009)	7 littoral fish	Fish	Microsatellite loci	WM	YES	AOF (6 species), BL (5	tidepool 5-10 m
Sala-Bozano <i>et</i> al. (2009)	Lithognathus mormyrus	Fish	MtDNA, Microsatellite loci	WM; EM; At.	YES	species) AOF	< 50 m
(2009) Schunter <i>et al.</i> (2011)	Serranus cabrilla	Fish	Microsatellite loci	At. WM, EM	YES	OAF, IC	< 30 m

	O. mediterranea	O. geryonicola
Distribution	Mediterranean Sea	Atlantic Ocean
Host species	Geryon tridens, Geryon longipes, Geryon quinquedens, Cancer borealis	Geryon longipes
Maxillary plates	7 (7th one bidentate)	6 (from 3 to 14 but bidentate plates absent)
Maxillae	posterior end with a thick aileron	thick aileron absent
Maxillary carriers	oblong and wide laterally, typically thin in frontal view	typically thin
Chaetae	strongly spinulate	smooth
Anal cirrus	3 (middle one similar in size to the lateral ones)	2-3 (when present, middle one shorter tha lateral ones)
Gut	annular (one ring per segment)	two laterally extended branches per segment
Dorsal ciri	conical, longer than ventral cirri and parapodial lobes	conical or ovoid, but shorter than ventral cirri and parapodial lobes
Ventral cirri	ovoid, shorter than dorsal cirri	absent (if present ovoid or conical, but longer than dorsal cirri)

 Table 9. Main differences observed between Ophryotrocha mediterranea and O. geryonicola according to Martin et al. (1991).