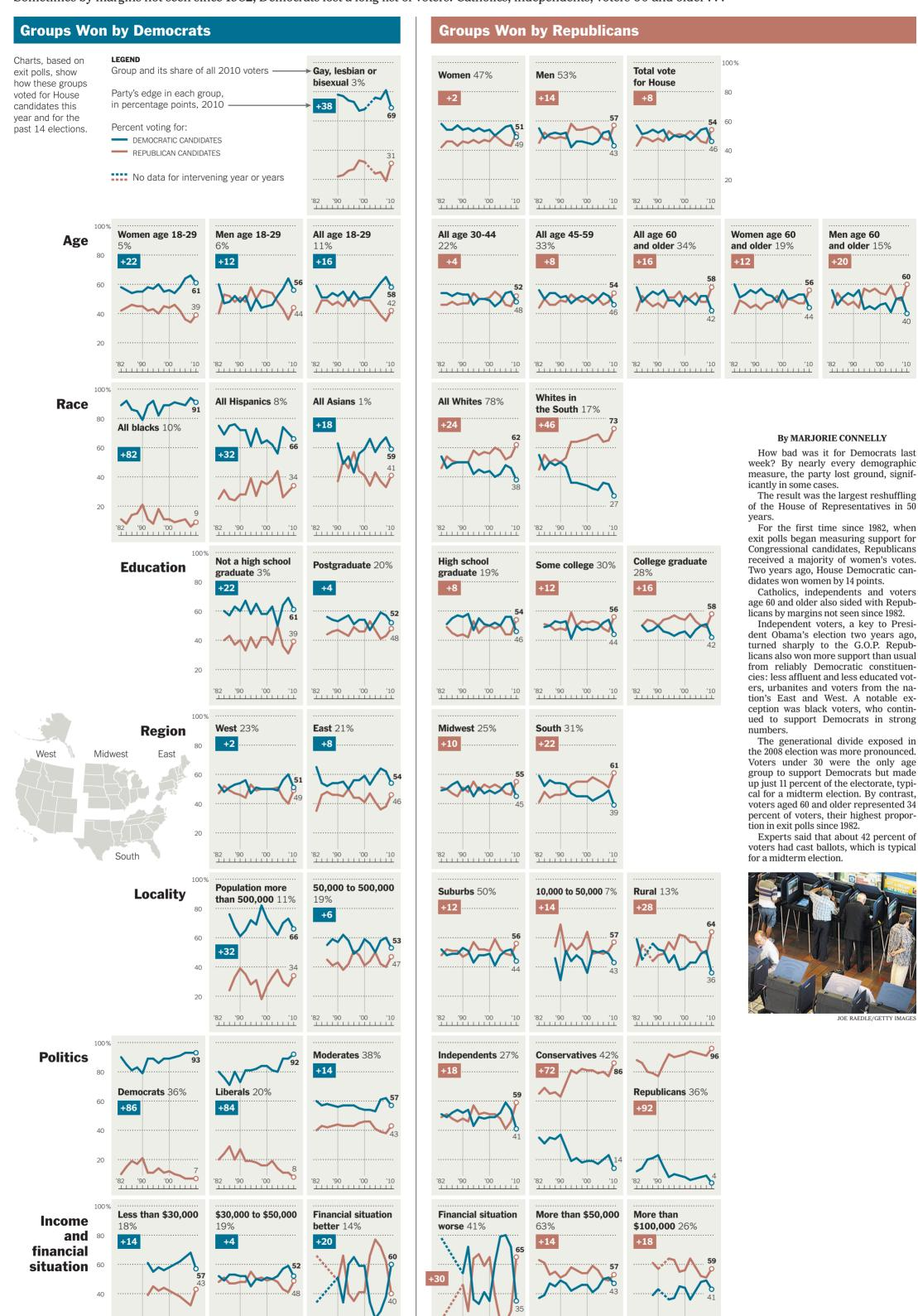
Rightward, March

Sometimes by margins not seen since 1982, Democrats lost a long list of voters: Catholics, independents, voters 60 and older . . .



Religion

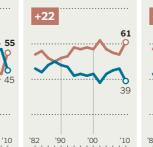
Data for 2010 was collected by Edison Research for the National Election Pool, a consortium of ABC News, CBS News, CNN, Fox News, NBC News and The Associated Press. The voter survey was based on questionnaires completed by 17,504 voters leaving 268 polling places around the nation on Election Day and

20

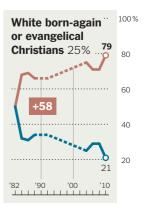
The surveys in 2004, 2006, and 2008 were conducted by Edison Media Research and Mitofsky International; from 1994 through 2002 the polls were conducted by Voter News Service; in 1990 and 1992 by Voter Research and Surveys; and in earlier years by The New York Times and CBS News.

Direct comparisons from year to year should factor in differences in how the questions were asked. Those who voted for third-party candidates are not included

Catholics 25% **Protestants** 54%







BILL MARSH AND MARJORIE CONNELLY/THE NEW YORK TIMES

JOE RAEDLE/GETTY IMAGES

Men age 60

and older 15%