



DOI: https://doi.org/10.24941/ijcr.35834.07.2019

RESEARCH ARTICLE

VARIABILITY IN ICHTHYOFAUNAL DIVERSITY INDICES AND SPECIES DISTRIBUTION WITHIN THE DIFFERENT STRETCHES OF DOYANG RESERVOIR, NAGALAND, INDIA

¹Rongsenkumzuk, ²Deep Sankar Chini, ³Manojit Bhattacharya, ²Avijit Kar, ²Niladri Mondal, ³B. C. Jha, ^{2,*}Bidhan Chandra Patra

¹Centre for Aquaculture Research, Extension and Livelihood, Department of Aquaculture Management and Technology, Vidyasagar University, Midnapore, West Bengal 721 102, India ² Department of Zoology, Vidyasagar University, Midnapore, West Bengal 721 102, India ³ ICAR- Central Inland Fisheries Research Institute, Barrackpore, Kolkata-700120, West Bengal, India

ARTICLE INFO

Article History:

Received 10th April, 2019 Received in revised form 17th May, 2019 Accepted 19th June, 2019 Published online 25th July, 2019

Key Words:

Ichthyofaunal diversity, Distribution, Diversity indices, Doyang Reservoir, Nagaland.

ABSTRACT

The scientific assessment is included with freshwater ichthyofaunal diversity, distribution and evaluation of diversity indices analysis which are found in Doyang reservoir's different distinct stretches, Nagaland in between the year 2015 to 2018. Total 64 numbers of freshwater fishes in which 6 order and 16 families were found where most dominated order is Cypriniformes and family is Cyprinidae. Depending on fish distribution in distinct three stretches of the reservoir diversity indices like Shannon diversity index (H), Margalef's richness index, Simpson's Diversity Index (1-D), Chao-1, Dominance Indices, Species evenness has been analyzed which shows a significant result regarding that facts. These works also found out that due to the introduction and culture practices of IMC and other introduced carp species, the main reservoir fish diversity has been reduced. Introduced fish species are destroying endemic fish species habitat. Due to the less stress towards the upper stretch of reservoir (towards the Doyang River) endemic species are much more available rather than other stretches of the reservoir. The specified fishes need immediate proper scientific management and conservation strategies for future availability of these freshwater fish species.

*Corresponding author:

Copyright © 2019, Rongsenkumzuk et al. This is an open access article distributed under the Creative Commons Attribution License, which permits unrestricted use, distribution, and reproduction in any medium, provided the original work is properly cited.

Citation: Rongsenkumzuk, Deep Sankar Chini, Manojit Bhattacharya, Avijit Kar, Niladri Mondal, B. C. Jha, Bidhan Chandra Patra, 2019. "Variability in ichthyofaunal diversity indices and species distribution within the different stretches of Doyang Reservoir, Nagaland, India", International Journal of Current Research, 11, (07), 5127-5134.

INTRODUCTION

The biodiversity of aquatic water bodies has changed and is depleting very rapidly due to the anthropogenic activity, pollution, habitat loss, introduction of exotic species and other biological and non-biological factors (Moyle and Moyle 1995). Fishes are the key species in an ecosystem which determine the abundance and distribution of other aquatic organisms in the food web. It is also helpful to verify the ecosystem health and water quality (Moyle and Leidy 1992). In India, the freshwater resources are ponds, freshwater lakes, reservoirs, rivers, tanks, etc. The data discovered that about 19,370 numbers of reservoirs (with surface area of 3.15 million ha) are available across the India (Ayyappan, Jena et al. 2006). Besides, reservoirs play the crucial role in inland fish production, providing as vital sources of nutrients and also an important field for employment generation and livelihood formation (Bhattacharya, Chini et al. 2018).

In north-east region, Nagaland is one of the most well known states which have wide variety of topographical conditions, comprising of huge numbers of perennial and seasonal rivers, diverse weather conditions and inland water bodies which leads to considerable variety of native fresh water fish diversity (Ao, Dey et al. 2008, Odyuo and Nagesh 2012). In north-east region of India, the Doyang Reservoir (Latitude 26°13'10" N and Longitude 94°17'90" E) is one of the largest freshwater reservoir which is situated in Wokha District, Nagaland. The catchment area of reservoir is 2,258 ha which is enriched with Chumeya, Chubi, Djupvu, Tzuza and Doyang rivers. Due to the water resources, vast area and its small extensions, the ichthyofaunal diversity of this reservoir has become massive (Haldar, Vass et al. 2006). The main focus in this work was to find out the variability of ichthyofaunal diversity, their distribution, diversity indices analysis in three distinct stretches of Doyang reservoir.

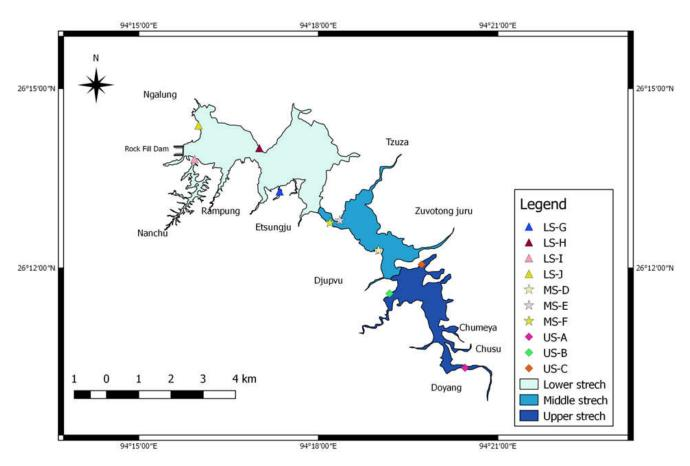



Fig. 1. Map showing different sampling sites and three stretches at Doyang Reservoir, Nagaland, India



Continue



10. Chagunius nicholsi (Myers, 1924)



11. Cirrhinus mrigala (Hamilton, 1822)



12. Crossocheilus burmanicus (Hora, 1936)



13. Crossocheilus latius (Hamilton, 1822)



14. Ctenopharyngodon idella (Valenciennes, 1844)



15. Cyprinion semiplotum (McClelland, 1839)



16. Cyprinus carpio (Linnaeus, 1758) ver. communis



17. Danio dangila (Hamilton, 1822)



18. Devario aequipinnatus (McClelland, 1839)



19. Devario devario (Hamilton, 1822)



20. Devario naganensis (Chaudhuri, 1912)



21. Esomus danrica (Hamilton, 1822)



22. Garra annandalei (Hora, 1921)



23. Garra gotyla (Gray, 1830)



24. Garra lissorhynchus (McClelland, 1842)

Continue....



25. Garra mcclellandi (Jerdon, 1849)



28. Hypophthalmichthys molitrix (Valenciennes, 1844)



31. Pethia ticto (Hamilton, 1822)



34. Schizothorax richardsonii (Gray, 1832)



37. Tor tor (Hamilton, 1822)



40. Labeo gonius (Hamilton, 1822)



26. Garra naganensis (Hora, 1921)



29. Labeo bata (Hamilton, 1822)



32. Puntius chola (Hamilton, 1822)



35. Systomus sarana (Hamilton, 1822)



38.Labeo calbasu (Hamilton, 1822)



41. Labeo pangusia (Hamilton, 1822)



27. Gibelion catla (Hamilton, 1822)



30. Opsarius barna (Hamilton, 1822)



33. Puntius sophore (Hamilton, 1822)



36. Tor putitora (Hamilton, 1822)



39. Labeo dyocheilus (McClelland, 1839)



42. Labeo rohita (Hamilton, 1822)



43. Neolissochilus hexagonolepis (McClelland, 1839)



44. Schistura manipurensis (Chaudhuri, 1912)



45. Schistura multifasciata (Day, 1878)



46. Schistura reticulofasciata (Singh & Banarescu, 1982)



47. Psilorhynchus homaloptera (Hora & Mukerji, 1935)



48. Anabas testudineus (Bloch, 1792)



49. Badis badis (Hamilton, 1822)



50. Channa punctata (Bloch, 1793)



51. Channa orientalis (Bloch & Schneider, 1801)



52. Channa stewartii (Playfair, 1867)



53. Channa striata (Bloch, 1793)



54. Oreochromis mossambicus (Peters, 1852)




55. Clarias batrachus (Linnaeus, 1758)



56. Heteropneustes fossilis (Bloch, 1794)



57. Ompok bimaculatus (Bloch, 1794)



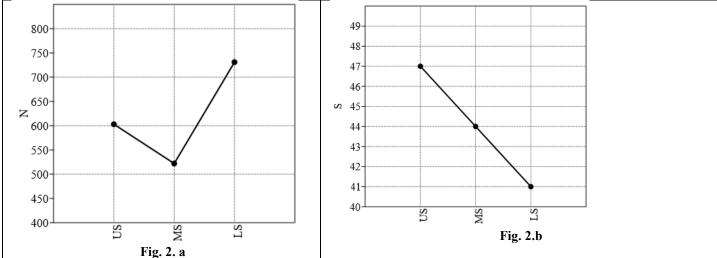


Fig. 2. a. Number of fish species (N) sampling in different sites of Doyang reservoir. (b.) Diversity indices of fish species availability in different study sites of the Doyang reservoir. (US-Upper Stretch, MS- Middle Stretch, LS- Lower Stretch)

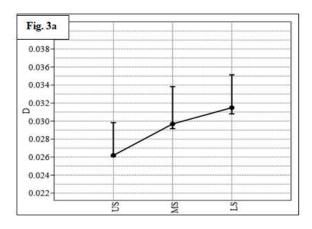
MATERIALS AND METHODS

The Doyang reservoir (Fig. 1) was principally focused to find out the freshwater fish diversity and distribution in different random sampling sites from 2015 to 2018 (about 3 years of study). The fish samples were collected by gillnets, cast nets and also from the local fish market and local fishermen with the help of mechanized and non-mechanized boat. After the collection of fish sample, fishes were identified up to species level with the help of standard protocol and online servers

(Talwar 1991, Jayaram 1999, Froese and Pauly 2000, Nelson, Grande *et al.* 2016). Depending on fish distribution in distinct three stretches of the reservoir, diversity indices like Shannon diversity index (H), Margalef's richness index, Simpson's Diversity Index (1-D), Chao-1, Dominance Indices, Species evenness has been analyzed.

RESULTS AND DISCUSSION

The reservoir was categorized into three distinct areas for the proper assessment.



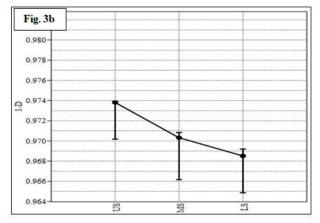
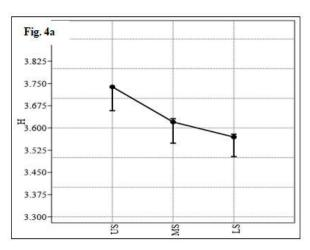


Fig. 3. (a.) Species dominance index (D) of fish species at three different study sites at Doyang reservoir. (b.) Simpson Dominance index (1-D) of fish species at different sites of Doyang reservoir



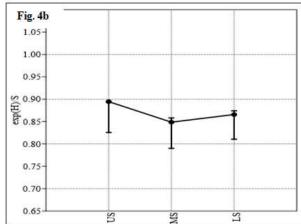
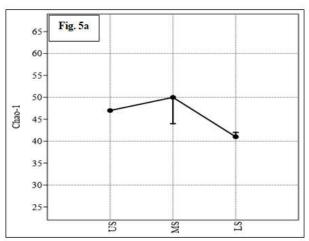


Fig. 4. (a.) Shannon Diversity indices (H) of fish fishes in respective study sites at Doyang reservoir. (b.) Evenness index (expH/s) of fish species at three different study sites at Doyang reservoir



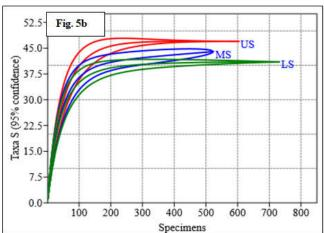


Fig. 5. (a.) Chao-1 diversity indexing depending on three study areas of Doyang reservoir (b.) Individual rarefaction index between total numbers of individual (total specimen) with available fish species (Taxa.) in different study sites

Towards the Doyang river site denoted as 'upper stretch', the main Doyang reservoir denoted as 'lower stretch' and the rest of the middle part of the reservoir mentioned as 'middle stretch'. This work points out that a total 64 numbers of freshwater fish species are found in this reservoir and its extensions where the most distinct fish order is Cypriniformes and fish family is Cyprinidae.

Depending on availability of the freshwater species in three different stretches, the species diversity indices has been calculated. About 1900 number of fish sample has been assessed from the distinct areas stretch (Fig. 2a). The result shows that the total number of species is higher in upper stretch and lower in lower stretch due to presence of wild/endemic species towards the Doyang River and higher

abundance of Cypriniformes in main reservoir is due to the introduction of exotic carp species (Fig. 2b). The species dominance index ranges from 0.026 to 0.035 (higher value in LS and lower value in US) where as the Simpson dominance index (1-D) of fish species shows the range from 0.965 to 0.974 (higher value in US and lower value in LS) with significant impact (Fig. 3a and 3b). The Shannon diversity index (H) value is measured between 3.75 to 3.525 whereas, evenness index confirmed the range from 0.90 to 0.79 (Fig. 4a and 4b). The chao-1 and individual rarefaction index of available fish taxa has been also assessed (Fig. 5a and 5b).

Conclusion

The Doyang Reservoir comprises of huge variety of endemic species diversity of freshwater icthyo-fauna and is not only helpful for fish production but also important for diverse aquatic organism to stabilize the local reservoir ecosystem. These works also found out that due to the introduction and culture practices of IMC and other introduced carp species, the main reservoir fish diversity has been reduced. Introduced exotic fish species are gradually destroying endemic fish species habitat. Due to the less stress towards the upper stretch of reservoir (towards the Doyang River), endemic species are much more available rather than other stretches of the reservoir. So, there is an urgent need of proper scientific management plans for future availability of endemic fish population.

Acknowledgement

At the outset, we would like to acknowledge the Director and Staffs of Department of Fisheries and Aquaculture Resources, Nagaland for rendering their support and encouragement. In addition, special gratitude goes to Department of Aquaculture Management & Technology and Department of Zoology, Vidyasagar University for their kind support and assistance throughout our research work.

REFERENCES

- Ao. S., S. Dey and S. Sarmah, 2008. "Fish and fisheries of Nagaland." Inland Fisheries Society of India 26: 1-19.
- Ayyappan, S., J. Jena, A. Gopalakrishnan and A. Pandey 2006. "Handbook of fisheries and aquaculture." Directorate of Information and Publications of Agriculture, Indian Council of Agricultural Research: p755
- Bhattacharya, M., D. S. Chini, A. Kar, B. C. Patra, R. C. Malick and B. K. Das 2018. "Assessment and modeling of fish diversity related to water bodies of Bankura district, West Bengal, India, for sustainable management of culture practices." Environment, Development and Sustainability: 1-14
- Froese, R. and D. Pauly 2000. FishBase 2000: concepts designs and data sources, WorldFish.
- Haldar, R., K. Vass and H. Raina 2006. "Limnology and fisheries of Doyang reservoir inNagaland, India." Indian Journal of Fisheries 53(4): 475-479.
- Jayaram, K. 1999. "The freshwater fishes of the Indian region." Narendra Publ. House, New Delhi, India, 551 pp.
- Moyle, P. B. and P. R. Moyle 1995. "Endangered fishes and economics: intergenerational obligations." Environmental Biology of Fishes 43(1): 29-37.
- Moyle, P. B. and R. A. Leidy 1992. Loss of biodiversity in aquatic ecosystems: evidence from fish faunas. Conservation biology, Springer: 127-169.
- Nelson, J. S., T. C. Grande and M. V. Wilson 2016. Fishes of the World, John Wiley & Sons.
- Odyuo, N. S. and T. Nagesh 2012. "Fisheries and management status of Doyang Reservoir, Nagaland, north-east India." Indian Journal of Fisheries 59(2): 1-6.
- Talwar, P. K. and Jhingran, A. G. 1991. Inland fishes of India and adjacent countries, Vol. I and II. Oxford and IBH Co. Pvt. Ltd., New Delhi, 1158 pp.
