


* Color Options

Thank You for downloading!



Directions:


I write this poem on sentence strips and place it in the pocket chart, for us to practice during Shared Reading time.

When the time comes to create this keepsake, I have students fill in the missing words. Next, I have students come back to a table where I paint their hands and place the print on their particular paper. After it dries, students use a sharpie to add the waddle, legs, beak, and eye.

I laminate each poem and punch 2 holes in the top. Together, each student and I use a pipe cleaner as the 'hanger' and string beads and add a raffia bow.

I do this project every year and my parents love this keepsake!!

Enjoy and don't forget to follow my blog, kindergartenchaos.com and all of my social media channels!








Poem with various levels of missing sight word text. (Plain; black/white)




Poem with various levels of missing sight word text.
(Colored background for handprint)



Poem with various levels of missing sight word text. (ALL versions with framed border)



This isn't just turkey,
as anyone
_ made with hand,
which is _ part of me!
comes with lots love,
especially say,
_ hope have _ very
Happy Thanksaivina Day!!






This isn't just __ turkey,
as anyone ____.
made __ with __ hand,
which is _ part of me!
_ comes with lots __ love,
especially __ say,
hope ___ have _ very
Happy Thanksgiving Day!!



This isn't just __ turkey,
as anyone ____.

_ made __ with __ hand,
which is _ part of me!
__ comes with lots __ love,
especially __ say,
_ hope ___ have _ very
Happy Thanksgiving Day!!



This isn't just __ turkey,
as anyone ____
made __ with __ hand,
which is _ part of me!
comes with lots __ love,
especially __ say,
hope ___ have _ very
Happy Thanksgiving Day!!