A review on the distribution of Phylum Phoronida from India with recent observations on *Phoronis psammophila*

Jyoti Mulik¹, Christian C. Emig² & Soniya Sukumaran¹*

CSIR-National Institute of Oceanography, Regional Centre, Mumbai 400 053, India
BranchNet, 20 rue Chaix F-13007 Marseille, France

*[E-mail: soniya@nio.org]

Received 14 July 2015 ; revised 12 September 2016

Phoronida is one of the smallest and least familiar phyla. A brief review on the distribution of Phylum Phoronida from India along with current observations on *Phoronis psammophila* is presented in this article. The aim of the study is to document the records of phoronids from Indian coast.

[Keywords: Phoronis psammophila, Phoronida, distribution, India]

Introduction

Phoronida, comprising of two genera, Phoronis and Phoronopsis and 11 species are characterized by the absence or presence of an epidermal collar fold at the base of the lophophore^{1,2}. All species have a wide geographical range; most are cosmopolitan. The objective of the present study is to summarize all the available information on distribution of phoronids from India along with description of species their habitats. Two have been recorded along the Indian coast (Figure 1) namely Phoronis australis and Phoronis psammophila. Additionally, recent observations on the distribution of *P. psammophila* along with its morphology and ecology are also included.

Materials and Methods

For the current study, bottom water samples were collected in duplicate for analyzing various physico-chemical parameters such as depth, water temperature and salinity. Sediment samples were collected by using van Veen grab sampler of $0.04m^2$ area for macrobenthos and texture analyses. The animals retained after sieving the sediment samples through 0.5 mm mesh sieve were fixed in 5% buffered formalin mixed with Rose Bengal. Phoronids were carefully removed from the tubes with the help of a fine forceps for further taxonomic identification.

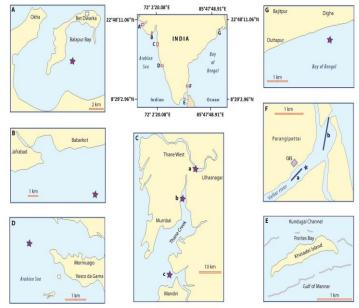


Fig.1- Records of phoronids along the Indian coast

A- Balapur Bay; B- Jafrabad (Gujrat); C- a (Ulhas estuary), b (Thane creek) and c (Amba estuary); D; Mormugao Bay, Goa; E; Krusadai island; F- Vellar estuary: a (CAS= Center of Advanced Science in marine biology), b (Mouth region); G- Beach of Old Digha Current observations were made on the occurence of *Phoronis psammophila* (Figure 2A) at 3 different localities (Figures 1B and 1C). Cross sections (Figure 2B) were made through the muscle layer so as to identify the species.

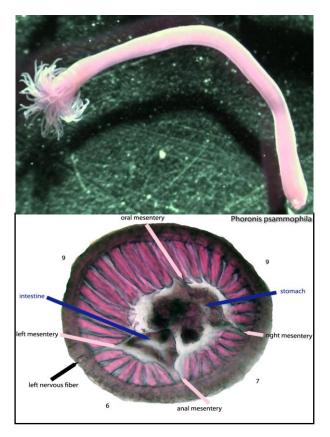


Fig. 2- (A) *Phoronis psammophila* removed from its tube and (B) Cross section through *P. psammophila*

Results and Discussion

Many specimens of *Phoronis psammophila* (identified by Emig) were obtained

from the present collection. The description on longitudinal muscle formulae and hydrosedimentological parameters of the current study sites are detailed in Tables 1 and 2 respectively. Following are the different species of *Phoronis* recorded from the different geographic areas of India.

Phoronis sp.

A single specimen of *Phoronis* sp. was described by Gravely³ from Porites Bay in Krusadai island (Figure 1E). Nair⁴ had recorded actinotrocha, the phoronid larvae, along the east coast of India during 1974. Recently (2011), Sivadas *et al.*⁵ had recorded phoronids in the Mormugao Bay, Goa (Figure 1D).

Phoronis australis.

Nair and Shaw⁶ described *Phoronis australis* in association with cerianthids at Beyet island (today Bet Dwarka) in Balapur Bay at shallow depths. One specimen collected by Haldar⁷ from the same locality (Figure 1A) from sandy bottom where temperature ranged between 20-30°C and salinity 35.4 to 36.7 psu was identified as *P. australis* (by C. Emig on behalf of P. Haldar). Ganguly and Majumdar⁸ had described a new phoronid species as *Phoronis bhadurii* which was considered as synonym of *P. australis* by Emig¹. The specimens were collected from the beach of Old Digha in a shelly muddy sediment (Figure 1G).

Table 1- Longitudinal muscle formulae of *Phoronis psammophila* from Indian waters. N= number of specimens examined.

Locality	Latitude & Longitude	N	No. of individuals/m ²	Mean	General Formula
Jafrabad-coastal (Gujarat)	20°50'06.0"N 71°25'48.0"E	7	200	$33 = \frac{10 \mid 10}{6 \mid 7}$	<u>9-11 9-11</u> [31-36] 5-8 5-8
Ulhas estuary (Thane)	19°12'02.3"N 73°01'34.0"E	1	800	$31 = \frac{9 \mid 9}{6 \mid 7}$	-
Thane creek (Thane)	19°06'04.5"N 72°58'14.3"E	3	1131	$35 = \frac{10 \mid 10}{7 \mid 8}$	<u>10-10 9-10 [</u> 33-36] 7-8 7-8
Amba estuary (Rewas)	18°50'11.8"N 72°54'42.5"E	1	6	$28 = \frac{9 \mid 9}{5 \mid 5}$	-

Table 2- Hydrosedimentological parameters of current study sites								
Locality	Date of collection	Depth (m)	Water Temperature (°C)	Salinity (psu)	Texture			
Jafrabad- coastal (Gujarat)	November 2011	17	28.9-29.0	34.8-35.0	Sandy Silt			
Ulhas estuary (Thane)	May 2013	14	32.6-32.8	17.1-17.3	Sandy Silt			
Thane creek (Thane)	October 2010	10	31.0-31.1	28.5-28.7	Sandy Clay			
Amba estuary (Rewas)	December 2013	6	28.6-28.7	34.0-34.2	Sandy Silt			

Phoronis psammophila.

In the Vellar estuary (Figure 1F), the phoronid specimens were identified as *Phoronis architecta* (a synonym of *psammophila*) by Balasubrahmanyan⁹ at 3-4 m depth. He also noted that actinotrochs were quite common in the plankton samples. Balasubrahmanyan¹⁰ during a preliminary survey in the same estuary, observed *Phoronis psammophila* (density 24 ind./m² on a global density of 60) at 1.8 m depth from sandy mud. Actinotroch larvae of Phylum Phoronida were recorded from the mouth of the Vellar estuary by Subbaraju and Krishnamurthy¹¹.

Khan *et al.*¹² recorded *Phoronis* sp., from two areas of the Vellar estuary (Figure 1F): (a) from Jetty to Biological Station (today Center of Advanced Study in Marine Biology, Annamalai University, Perrangipettai – former Porto Novo); and (b) situated near the mouth in a marine zone¹³. Sampling was carried out by using a Petersen grab along 5 transects (10 stations) in sandy sediment at 3-4 m depth where temperature ranged between 26-32°C and salinity 28-32 psu. A subsequent study by Murugesan *et al.*¹⁴ did not record any phoronid specimen during the survey in the Vellar estuary. The *Phoronis* sp. were considered as crustaceans by Khan *et al.*¹².

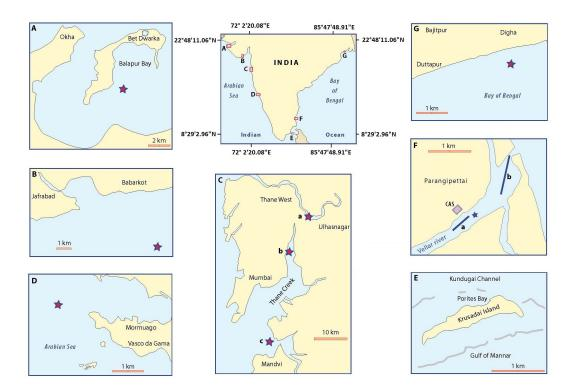
Acknowledgment

Authors are grateful for the support and facilities provided by CSIR-NIO RC Mumbai. This is CSIR-NIO contribution No. 5943.

References

- Emig, C. C., Taxonomie et systématique des Phoronidiens. *Bull. Mus. Nat. Hist. Nat. Paris*, Zool., 8 (1971) 469-568.
- 2 Emig, C. C., The biology of Phoronida. *Adv. mar. Biol.*, 19 (1982) 1-89.
- 3 Gravely, F. H., Gephyrea and *Phoronis. Bull. Madras.Mus.*, 1 (1927) 87-88.
- 4 Nair, V. R., Discontinuity in the larval distribution of Phoronida and Brachiopoda in the Indian Ocean. *Curr.* Sci., 43 (1974) 676-678.
- 5 Sivadas, S., Ingole B. & Nanajkar, M., Temporal variability of macrofauna from a disturbed habitat in Zuari estuary, west coast of India. *Environ. Monit. Assess*, 173 (2011) 65-78.
- 6 Nair, K. K. & Shaw, J. S., The occurrence of *Phoronis australis*, off the coast of Port Okha (Okhamandal, India). *J. Univer. Bombay.*, 25(1956) 66-69.
- 7 Haldar, P. B., On the climatology of the Beyt Island, western India, with special reference to the systematics of *Phoronis australis* Haswell (Phoronida). *Indian J. Zootomy.*, 22 (1981) 59-63.
- 8 Ganguly, D. N. & Majumdar, N., On a new species of *Phoronis* (Phoronida) from India. *J. Zool. Soc. India.*, (1967) 7-11.
- 9 Balasubrahmanyan, K., *Phoronis architecta* Andrews from the Vellar estuary at Porto-Novo, *Curr. Sci.*, 28 (1959) 495-496.
- 10 Balasubrahmanyan, K., Studies in the ecology of the Vellar estuary. I. A premiminary survey of the estuarine bottoms and its fauna conducted on 11-9-59. *J. Zool. Soc. India.*, 12 (1960) 209-215.
- 11 Subbaraju, R. C. & Krishnamurthy, K., Ecological aspects of plankton production. *Mar. Biol.*, 14 (1972) 25-31.
- 12 Khan, S. A., Vivekanandan, E. & Balasubrahmanyan, K., Bottom fauna in two regions of the Vellar estuary. In: Recent Research Estuarine Biology, Ed. R. Natarajan, *Hindustan Publ. Co(I), Delhi.*, (1975) 255-272.
- 13 Rammamurthy, K., A preliminary study of the hydrology and fauna of vellar estuary. Proc. 9th Indo-Pacific Fisheries Council Smp., (1954) 9.
- 14 Murugesan, P., Khan S. A. & Ajithkumar, T. T., Temporal changes in the benthic community structure of the marine zone of Vellar estuary southeast coast of India. J. Mar. Biol. Assoc. India., (2007) 154-158.

Original figure which has been incorrectly reduced by the editors



[added by C. C. Emig]