# Ethnomedicinal plants survey in Kurunthamalai Hill, Coimbatore District, Tamil Nadu, India

# T. Kavitha, R. Prabakaran\*, S. Deepa and M. Harshini

PSG College of Arts and Science. PG and Research Department of Botany. Coimbatore-641014. India. \*Email: raju.prabakaran@gmail.com.

**Abstract**. An ethnomedicinal plants survey was carried out in Kurunthamalai Hill, Metuppalayam Taluk, Coimbatore District, Tamil Nadu, India. Plants are the significant source of therapeutic drugs. It plays important role in human's survival. In India above 3,000 plants for their medicinal value, is generally estimated that over 6,000 plants in India are in use in traditional, folk and herbal medicine, representing about 75% of the medicinal needs of the Third World countries. The present study investigated that 70 plants belonging to 39 families. In these families leguminosae held the dominant position.

**Keywords**: Survey; Medicinal plants; Kurunthamalai Hill; Therapeutic use.

Received January 22, 2021

Accepted March 30, 2021

Released April 30, 2021



Full Text Article



#### ORCID

- © 0000-0002-5138-154X T. Kavitha
- © 0000-0002-7104-6183 R. Prabakaran
- © 0000-0002-9338-4925 S. Deepa
- © 0000-0002-5224-2090 M. Harshini

#### Introduction

Medicinal plants are played an important role, to treating various diseases throughout the world. India possesses almost 8% of the estimated biodiversity of the world with around 1,260,000 species. This is because of its varied geographical and climatic conditions. A vast knowledge of how to use the plants against different illness may be expected to have accumulated in areas of where the use of the plant is still of great importance. The plants used in ethno medicine contain a wide range of substances that can be used to treat chronic as well infectious diseases.

Ethnomedicinal practices are preferred largely because medicinal plants are less expensive, readily available and reliable and they are considered to have fewer side effects than modern medicines. Medicinal plants are the wealthy bio-resources of drugs of traditional medicinal systems, modern medicines, nutraceuticals, food supplements and folk medicines, pharmaceuticals, intermediate and chemical entitled for synthetic drugs (Abraham, 1981). As per our knowledge there is no reports in this study area.

#### Materials and methods

#### Study area

Kurunthamalai hill situated in geographical position of 15° 41′ N Longitude and 73° 56′ E Latitude in Kurunthamalai small village in Metuppalayam Taluk, Coimbatore District of Tamil Nadu. It comes under Metuppalayam forest range. It is located 24 km from the City of Coimbatore and 4 km from Karamadai. In This village is 15 km from the Western Ghats of Tamil Nadu. It has a highest elevation of hill is 375 m above MSL. The forest type of this region is dry deciduous or scrub jungle. Annual rainfall is around 450 mm and temperature in a year is varying between 18 °C and 38 °C. The soil is look like shallow with sandy loam and Red soil. The plant population was not static which changed according to the climate and the rainfall. The important crops which are cultivated like cotton and coriander leaves.

#### Collection and identification of medicinal plants

The present study was performed by 16 field surveys during the period of May 2018 to February 2019. The plant materials with flower and fruits were photographed and collected for further study. Collected plants are pressed with the help of a wooden press. After drying, the plant specimens are mounted on herbarium sheet with the help of glue and stitched with threads. The specimens are treated with 2% mercuric chloride solution to avoid Fungus and insect attacks. Prepared herbarium deposited at the department of Botany, PSG College of Arts and Science, Coimbatore. The collected plant specimens are taxonomically identified with the help of following floras, Flora of the Presidency of Madras (Gamble, 1935), Flora of Coimbatore (Chandra Bose and Nair, 1987), Flora of Tamil Nadu (Nair and Henry, 1983). The plants were enumerated following the Natural system of Classification of Bentham & Hooker with binomial, local name, description of the plant and uses.

#### Result and discussion

The variability in altitude, climate, and rainfall has contributed to the rich floristic diversity of this region which can rightly be called a treasure house of medicinal plants. The soil is of sandy loam type with approximately neutral pH. The soil is in fact the very hearts of the life layer known as the biosphere because it represents a zone, where in plant materials are produced, held, maintained and are available to plants through their roots and the soil is a natural body of vegetation, mineral and organic constituents as reported by Joffe (1949).

### Some important medicinal plants in Kurunthamalai Hill

In the Present survey reported that a total of 70 plants (Figure 1) belonging to 39 families, from those families Leguminosae held the dominant position. Almost all parts of the plant from subterranean roots to flowers at top are used to treat various human ailments. Part wise analysis of the drug indicates the dominance of leaf as a source of drug followed by stems and stem barks, roots and root barks, fruits, seeds, flowers and bulbs.

- 1. *Cocculus hirsutus* (L.) Diels. The leaf is used to treat polyuria, eczema, dysuria, abdominal disorders.
- 2. Cissampelos pareira L. Fever, Skin diseases, Piles, Diarrhea, Dyspnea, Rheumatism.
- 3. *Michelia champaca* L. Flower oil is used to cure rheumatism, opthalmia and Headache.
  - 4. *Cleome viscosa* L. Leaf juice is used for Earache and eye troubles.
- 5. *Capparis divaricata* Lam. antirheumatic, tonic, expectorant, antispasmodic and analgesic agents.
- 6. *Hybanthus enneaspermus* (L.) F. Muell. Entire plant is shade dried, powdered and administered with honey for Immunity.
- 7. *Malvastrum cromandelicum* (L.) Garcke. used as an anti-inflammatory, analgesic, and anti-dysenteric.
  - 8. Pavonia odorata Willd. Anti-inflammatory.
- 9. *Thespesia populnea* (L.) Sol. ex Correa. Treatment of fracture wounds, ulcers and boils.
  - 10. *Hugonia mystax* Linn. Roots were used as anthelmintic, astringent.
  - 11. Tribulus terrestris L. Urinary disorders, Diabetes, Piles, Heart diseases.
  - 12. Aegle marmelos (L.) Correa. Diarrhea, Dysentery, Emesis, Insomnia.
  - 13. *Pleiospermium alatum* (Wight & Arm.) Swingle. Cure rheumatic pain.
  - 14. Simaruba galuca DC. Anthelminthic, Antidysentric and Antihypertic action.
- 15. *Ziziphus glabrata* Heyne *ex* Roth. Used to treat inflammation, to relieve pain, convulsions and viral infections.
  - 16. Dodonaea viscosa (L.) Jacq. Leaf juice is used for Earache and eye troubles.
  - 17. Mangifera indica L. Diarrhea, vomiting, diabetes and uterine bleeding.
  - 18. Indigofera linnaei Ali. Antitumor and cytotoxic activities.
  - 19. Abrus precatorius L. Leprosy, Skin diseases, Intestinal parasite, Worms.
  - 20. Vigna trilobata L. Leaves & fruits are used to cure fever.
- 21. *Albizia amara* (Roxb.) Boiv. The leaves and flowers have been applied to boils, burns, eruptions.
  - 22. Caesalpinia pulcherrima Swartz. Anti-inflammatory and Antibacterial activity.
  - 23. Cassia absus Linn. Eye diseases, Anti poisonous, Cure Ulcers.
  - 24. Coccinia grandis (L.) Voigt. Diabetes, Stomatitis, Dyspnea, Cough, Jaundice.
  - 25. Spermacoce ocymoides Burn.f. Leaf is used as cure the diabetes mellitus.
- 26. Catunaregam spinosa (Thumb.) Tirveng. Inflammations, ulcers, wounds and tumors.
  - 27. Vernonia cinerea Less. Intermittent fever, Malaria, Skin eruptions.
  - 28. Ageratum conyzoides Linn. Leaf paste used for Headache.
- 29. Chromolaena odorata (L.) King & Robins. Leaves and stem is used for skin diseases.
  - 30. *Plumbago zeylanica* L. Skin diseases, Intestinal parasite, Piles and Cancer.
  - 31. *Mimusops elengi* L. The bark is used for high fever.
  - 32. *Diospyrous montana* Roxb. Leaves decoction used treat boils.
  - 33. Jasminum auriculatum Vahl. Leaves are taken to oral ulcer.
  - 34. Rouwolfia teteraphylla L. Root is used to treat muscular and rheumatism pain.
- 35. *Catharanthus roseus* (L). G. Don. Used for the treatment of diabetes, fever, malaria, throat infections.
- 36. *Tabernaeamontana divaricata* (L) R.Br. ex Roem. & Schult. The flower juice can be mixed with oil and used as eye drops.
  - 37. Thevetia peruviana (Pers.) K. Schum. Heart diseases, Urinary disorders.
  - 38. Wrightia tinctoria R.Br. Leaves is directly applied on inflammation.
  - 39. Cryptolepis grandiflora Wight. Leaf decoction cure gastrointestinal disorders.

40. Caralluma umbellata Haw. It cures Ulcer.

60

- 41. *Pergularia daemia* (Forrsk). Chiov. Used as anthelmintic, laxative, antipyretic, expectorant.
  - 42. Trichodesma indicum (L.) Lehm. Leaves and rhizome are used to heal wounds.
  - 43. Evolvulus alsinoides (L.) Brain tonic, Epilepsy and Insomnia.
  - 44. Ipomoea obscura (L.) Ker Gawl. Leaves are used for ulcer.
  - 45. *Ipomea pes-tigridis* L. Leaves are used for dog bite and in boils.
- 46. *Tecoma stans* (L.) Juss. ex Kunth. The roots are used as a powerful diuretic, vermifuge and tonic.
  - 47. Pedalium murex L. Leaves are used for reduce itching.
  - 48. *Martynia annua* L. Leaves used for scorpion sting.
- 49. Dicliptera paniculata (Forssk.) I. Darbysh. Leucorrhoea, Tuberculosis and Wounds.
- 50. *Blepharis maderaspatensis* (L.) B. Heyne ex Roth. Leaf juice with lime juice mixed and applying for cure cuts.
  - 51. Andrographis echioides (L.) Nees. Cures malarial and fungal disorders.
  - 52. Barleria prionitis Linn. Nervous disorders, Anti poisonous and Uterine Tonic.
  - 53. Barleria buxifolia L. Roots and leaves paste cure to stomach ache.
- 54. *Lantana camera* L. Leaves has been used as an antitumor, antibacterial and antihypertensive agent.
  - 55. Priva cordifolia (L.f.) Druce. Act as mosquito repellent.
  - 56. *Ocimum filamentosum* Forssk. Leaves is used for Gout.
- 57. *Orthosiphon thymiflorus* (Roth), Sleensen. Used for asthma, hepatitis, liver injury and immune deficiency diseases.
  - 58. Anisochilus carnosus (L.f.) Wall. Antimicrobial activity.
  - 59. *Hyptis suaveolens* Poit. Antimicrobial activity and Anti-fungal activity.
  - 60. Anisomeles malabarica R.Br., Leaf juice is used for cough and Fever.
- 61. Boerhavia diffusa (L.) Rottb. Swelling, Tonic, Urinary disorders and Uterine bleeding.
- 62. Aerva tomentosa Forsk. Plant used against snake bites, breast cancer and rheumatism.
  - 63. Aristolochia indica L. Cure snake bites.
  - 64. Santalum album L. Antiseptic, antipyretic, expectorant and diuretic.
  - 65. *Holoptelea integrifolia* Planch. Leaf juice applied for hair loss area.
- 66. Ficus benghalensis L. Leaves, fruits and latex are used in diabetes, dysentery and ulcers.
  - 67. Euphorbia heterophylla L. Stomach problems and to treat dysentery.
- 68. *Phyllanthus maderaspandensis* L. Plant extracts have shown anti-hepatotoxic, hepatoprotective, and choleretic activities.
  - 69. Commelina benghalensis L. Leaf is used for scorpion and fleabites.
- 70. *Kyllinga triceps* Rottb. Decoction of roots is used in diabetes and to relieve thirst in fevers.

# **Conservation status of the plants**

In this study, collected plant species were compared with IUCN Red List in order to identify their status (Table 1). Conservation status of the listed medicinal plants at local level was measured following the IUCN Red List Categories and Criteria.

**Table 1**. IUCN red listed medicinal plants recorded in study area.

1       Aegle marmelos (L.) Correa.       Rutaceae       Vulnerable         2       Andrographis echioides (L.) Nees.       Acanthaceae       Rare in Maruthamalai         3       Anisochilus carnosus (L.f.) Wall.       Lamiaceae       Vulnerable in Pudukkottai	Divya et al., 2018 Subbaiyan et al., 2014; Aadhan and Anand, 2017 Narayanaswamy 2015 Aadhan and Anand, 2017
Nees. Maruthamalai  3 Anisochilus carnosus (L.f.) Wall. Lamiaceae Vulnerable in Pudukkottai	2014; Aadhan and Anand, 2017 Narayanaswamy 2015 Aadhan and Anand,
3 Anisochilus carnosus (L.f.) Wall. Lamiaceae Vulnerable in Pudukkottai	Anand, 2017 Narayanaswamy 2015 Aadhan and Anand,
Pudukkottai	Narayanaswamy 2015 Aadhan and Anand,
Pudukkottai	2015 Aadhan and Anand,
	Aadhan and Anand,
4 Aristolochia indica L. Aristolochiaceae Rare in	•
Sadhuragiri Hills	
5 Barleria buxifolia L. Acanthaceae Endemic to	Kumar et al, 2012
Peninsular India	·
6 Barleria prionitis L. Acanthaceae Least concern	Moe, 2012
7 Caralluma umbellata Haw. Asclepidaceae Endangered	Moe, 2012
Catunaregam spinosa (Thumb.) Rubiaceae Least concern Tirveng.	Moe, 2012
8 Cissampelos pareira L. Menispermaceae Least concern in Sri Lanka	Moe, 2012
9 Cocculus hirsutus(L.) Diels Menispermaceae Endangered	Moe, 2012
10 Diospyrous montana Roxb. Ebenaceae Near Threatened	Moe, 2012
in Sri Lanka	
11 Dodonaea viscosa (L.) Jacq. Sapindaceae Least concern in	Narayanaswamy,
Pudukkottai.  12 Evolvulus alsinoides L. Convolvulaceae Vulnerable	2015
	Murugeswaran et al., 2014
13   Holoptelea integrifolia Planch.   Ulmaceae   Endangered in Karnataka	Khan and Hussain, 2013
14 Hugonia mystax Linn. Linaceae Least concern	Moe, 2012
15 Hybanthus enneaspermus (L.) F. Violaceae Rare Muell.	Priya et al., 2011
16 Ipomoea obscura (L.) Ker Gawl. Convolvulaceae Least concern	Moe, 2012
17 <i>Martynia annua</i> L. Pedaliaceae Least Concern Pudukkottai	Narayanaswamy, 2015.
18 Orthosiphon thymiflorus (Roth), Lamiaceae Near Threatened Sleensen.	MOE, 2012
19 Pavonia odorata Willd. Malvaceae Rare to Coimbatore	Chandrabose and Nair, 1987
20 Phyllanthus maderaspatensis L. Euphorbiaceae Least concern	MOE, 2012
21 Plumbago zeylanica L. Plumbaginaceae Vulnerable in Jawathu hills	Vijaya Sankar et al., 2008
22 Priva cordifolia (L.f.) Druce Verbinaceae Endangered	MOE, 2012
23 Santalum album L. Santalaceae Near	Subbaiyan et al.,
threatened/	2014; Aadhan and
Endangered	Anand, 2017
Maruthamalai   Maruthamalai   24   Trichodesma indicum (L.)   Boraginaceae   Vulnerable	MOE, 2012
24   Trichodesma indicum (L.)   Boraginaceae   Vulnerable   Lehm.	MOE, 2012
25 Vernonia cinerea Less. Asteraceae Least concern	MOE, 2012
26 <i>Vigna trilobata</i> L. Verdc. Fabaceae Near Threatened	MOE, 2012

62



Figure 1. Some important medicinal plants in Kurunthamalai Hill.



16. Dodonaea viscosa (L.) Jacq.

Figure 1. Continued.

15. Ziziphus glabrata Heyne ex Roth





Figure 1. Continued.



32. Diospyrous montana Roxb.

Figure 1. Continued.

31. Mimusops elengi L.



33. Jasminum auriculatum Vahl.



34. Rouwolfia teteraphylla L.



35. Catharanthus roseus (L). G.Don



36. Tabernaeamontana divaricata (L).R.Br.



37. Thevetia peruviana (Pers.)K.Schum



38. Wrightia tinctoria R.Br.



39. Cryptolepis grandiflora Wight.



40. Caralluma umbellata Haw.

Figure 1. Continued.



Figure 1. Continued.

68




Figure 1. Continued.

55. Priva cordifolia (L.f.) Druce

56. Ocimum filamentosum Forssk.



Figure 1. Continued.



65. Holoptelea integrifolia Planch.



66. Ficus benghalensis L. B. Heyne.



67. Euphorbia heterophylla L.



68. Phyllanthus maderaspandensis L.



69. Commelina benghalensis L.



70. Kyllinga triceps Rottb.

Figure 1. Continued.

Survey of active principles of plants through the literature confirmed the medicinal uses of plants were used to treat different diseases such as diarrhea, dysentery, headache, inflammation, fever, cold, cough, diabetes, oedema, allergic, rheumatism, chronic bronchitis, piles, Urinary infections, oliguria, hypertension, kidney problems, hoarseness and jaundice, ulcers, wounds tuberculosis, menorrhagia, epitasis, Kidney and bladder ailments. Habit wise analysis indicates the dominance of herbs followed by trees, shrubs and under shrubs and climbers and twinners. This study found that the whole plants and different parts of the medicinal plants are used as medicine, but the most commonly used plant part was leaves.

#### Conclusion

Our study reveals that medicinal plants are major source of medicine for the local people living in Kurunthamalai village. Results obtained in this study represents a useful and long lasting information about the medicinal plants, which can contribute to preserve the indigenous knowledge on the use of medicinal plants in this region and also attract the future generations towards the traditional healing practices.

Through this study we found that a great variety of medicinal plants were used by village peoples for the treatment of numerous diseases and ailments but several peoples only have the appropriate knowledge on the plants and their medicinal properties. There are 57 species used for medicinal purposes. Some are *Evolvulus alsinoides* used as brain tonic agent. *Trichodesma indicum, Barleria buxifolia, Catunaregam spinosa* are used for fever. *Trichodesma indicum* is used cure dysentery.

Bone fracture was cured by *Dicliptera paniculata*. Stomac disorders cured plant namely *Euphorbia heterophylla, Barleria buxifolia* and *Cryptolepis grandiflora. Pavonia odorata* used as anti-inflammatory agent. *Aristolochia indica* used to cure the snake bite. The present study on Kurunthamalai hill 26 plants comes under IUCN red list category they are least concern (9), vulnerable (5), rare (4), endangered (4), near threatened (4). Therefore, the results of this survey can be included into future conservation of plants.

## Acknowledgment

The authors record their sincere gratitude to Principal, Head of the Department of Botany, PSG College of Arts & Science, Coimbatore for granting permission to undertake this study.

#### **Conflicts of interest**

The authors declare that they have no conflicts of interest.

#### References

Aadhan, K.; Anand, S. P. Documentation of rare, endanger and threatened medicinal plants species in Sadhuragiri Hills, Tamil Nadu, India. **International Journal of Botany Studies**, v. 22, n. 1, 32-37, 2017.

Abraham, Z. **Glimpses of Indian Ethnobotany**. New Delhi: Oxford and IBH Publishing, 1981.

Amutha Priya, D.; Ranganayaki, S.; Suganya Devi, P. Phytochemical screening and antioxidant potential of *Hybanthus enneaspermus*: A rare ethano botanical herb. **Journal of Pharmacy Research**, v. 4, no. 5, p. 1497-1502, 2011.

Chandrabose, M.; Nair, N. C. Flora of Coimbatore. New Delhi: Bishen Singh Mahendra Pal Singh, 1988.

Divya, K. G.; Rubeena, M.; Sunil Kumar, K. N.; Sathiyarajeshwaran, P. IUCN Red Listed Medicinal Plants of Siddha. **Journal of Research in Siddha Medicine**, v. 1, no. 1, p. 15-22, 2018.

Gamble, J. S.; Fischer C. E. C. **Flora of the Presidency of Madras**. Calcutta: Botanical Survey of India, 1957. v. 1-3.

Joffe, M. E. **Pedology**. New Jerrsey: University Press, 1949.

Khan, M.; Hussain, F. Conservation status of plant species in Tehsil Takht-e-Nasrati, District Karak, Khyber Pakhtun Khawa, Pakistan. **International Journal of Biodiversity and Conservation**, v. 5, no. 1, p. 20-26, 2013.

Matthew K. M. **An excursion flora of Central Tamilnadu, India**. New Delhi: Oxford & IBH Publishing, 1991.

MOE - Ministry of Environment. **The National Red List 2012 of Sri Lanka**: Conservation status of the fauna and flora. Colombo, Sri Lanka: Ministry of Environment, 2012.

Murugeswaran, R.; Rajendran, A.; Venkatesan, K.; Aslam, H. C. Diversity of Unani Medicinal Plants in Southern Western Ghats of Coimbatore District, Tamil Nadu, India. **International Journal of Herbal Medicine**, v. 2, no. 1, p. 29-38, 2014.

Nair, N. C.; Henry, A. N. **Flora of Tamil Nadu**. Calcutta: Botanical Survey of India, 1983. v. 1-3.

Narayanaswamy, K. Floristic diversity and conservation status of Ammankkuruchi Reserve Forest, Pudukkottai District, Tamilnadu. **Malaya Journal of Biosciences**, v. 2, no. 4, p. 198-208, 2015

Prabhu Kumar, K. M.; Sreeraj, V.; Binu, T.; Manudev, K. M.; Rajendran, A. Validation and documentation of rare endemic and threatened (RET) plants from Nilgiri, Kanuvai and Madukkarai Forest of Southern Western Ghats, India. **Journal of Threatened Taxa**, v. 4, no. 15, p. 3436-3442, 2012. https://doi.org/10.11609/JoTT.o3145.3436-42

Subbaiyan, B.; Samydurai, P.; Karthik Prabu, M.; Ramakrishnan, R.; Thangapandian, V. Inventory of rare, endangered and threatened (RET) plant species in Maruthamalai Hills, Western Ghats of Tamilnadu, South India. **Our Nature**, v. 12, no. 1, p. 37-43, 2014.

Vijaya Sankar, R.; Ravikumar, K.; Goraya, G. S. Floristic wealth of Javvadhu Hills, Eastern Ghats, With Special Emphasis on Threatened Plants. **ENVIS Bulletin: Wildlife and Protected Areas**, v. 11, no. 1, p. 187-193, 2008.



License information: This is an open-access article distributed under the terms of the Creative Commons Attribution License, which permits unrestricted use, distribution, and reproduction in any medium, provided the original work is properly cited.