## <u>St. Mary's Primary School</u> Suggested Activities for Week beginning May 5<sup>th</sup> – May 15<sup>th</sup>

# Junior Infants

Dear Junior Infant parents,

Please find below suggested activities for your child:

1. Continue with homework booklet (if not complete)

2. Continue with Sounds in Action book (if not complete)

3. Continue with reader, flashcards & reading sheets. If your child can read these with confidence, you can set up an online account with Folens and this will allow you to access all subsequent readers on <u>www.folensonline.ie</u>. The reading order is as follows

- Look Out Teddy! Supplementary Readers A. Look Out Kitty! B. No Finn! No!
- The Lost Ball Supplementary Readers A. Teddy Is Lost! B. The Big Box
- Splash A. Finn Jumps In! B. Little Zack

The supplementary readers do not contain any new words and allow your child to develop their reading fluency so please read in the above order.

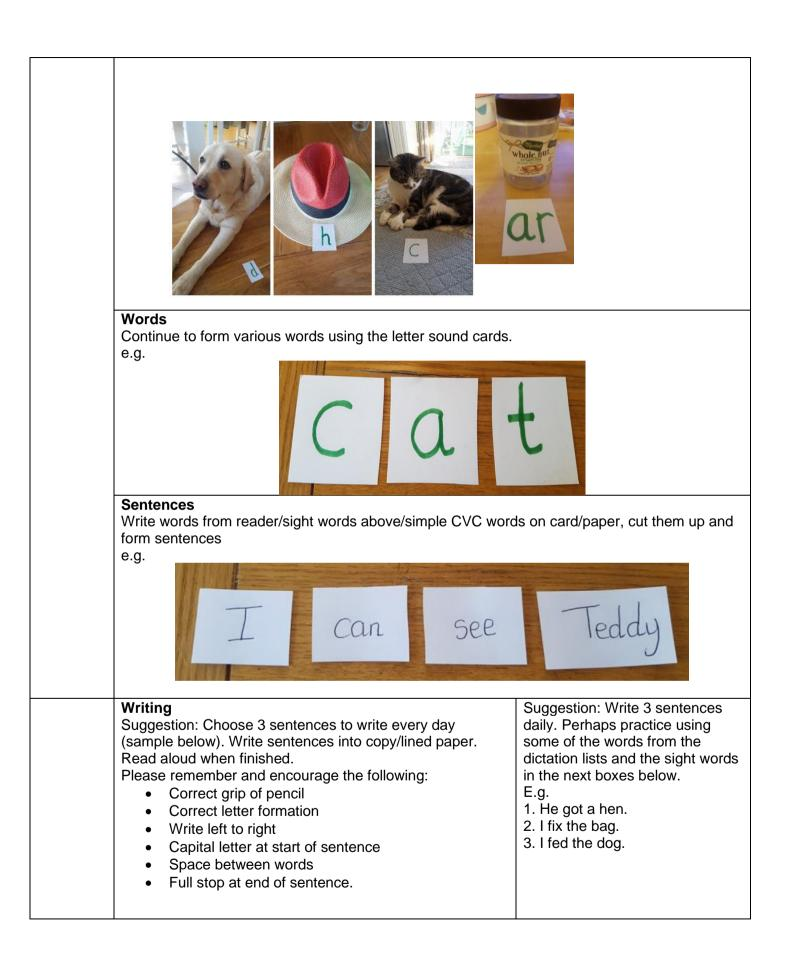
4. Updated Home Activities sheet below

As stated in our telephone call with you last week, if you have any queries in relation to your child in Junior Infants or would like additional help please send an email to: stmarysjuniorinfants@gmail.com

We are delighted to have made contact and have a conversation with most parents last week on the telephone. Sorry we were unable to make contact with some of you. We will try again this week.

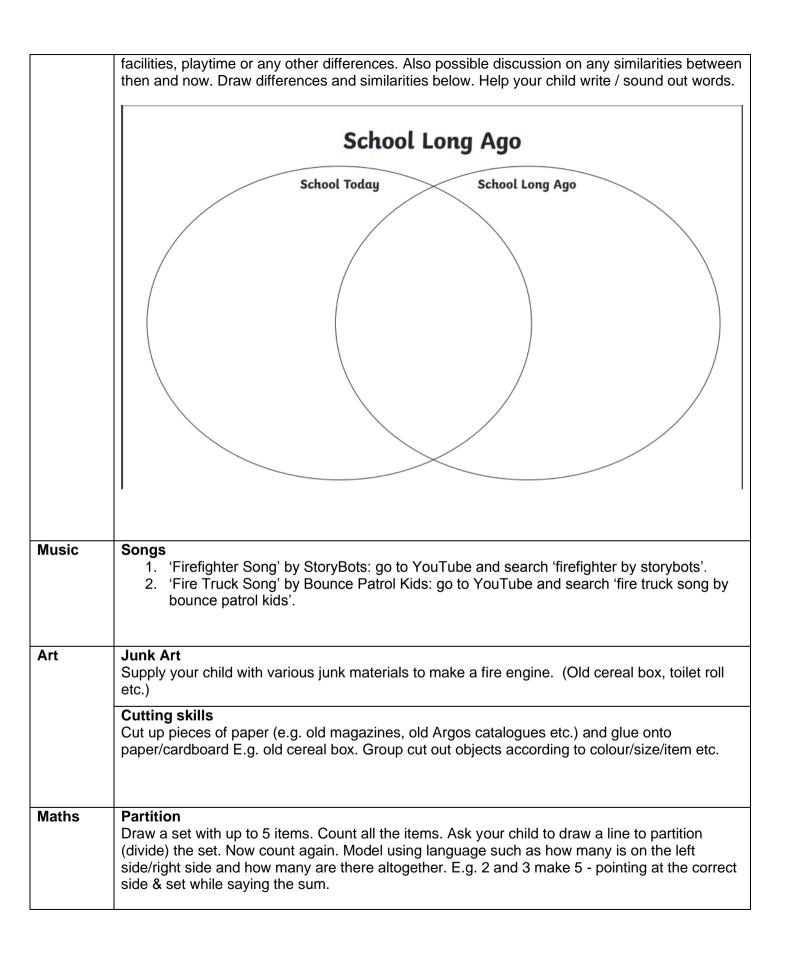
Take care & stay safeMs. CurleyMr. Lennon

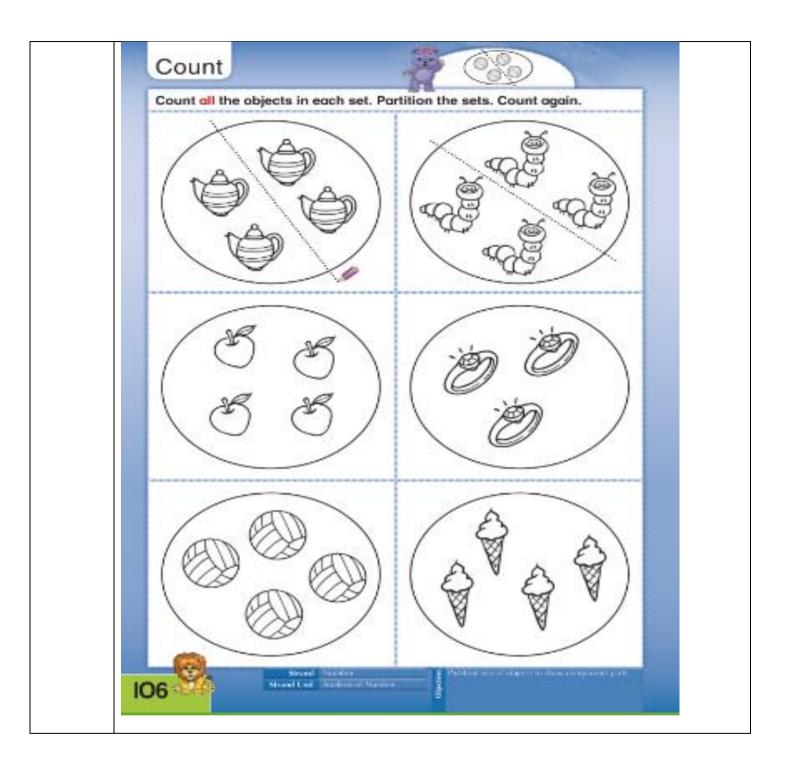
P.E.	<b>P.E. with Joe on Youtube</b> Search 'PE with Joe' on YouTube and complete a P.E session with Joe every morning @ 9am (Monday – Friday)	<b>Cosmic Kids Yoga</b> Search 'Cosmic Kids Yoga' on YouTube and try some of the many great lessons that are available. They are a fantastic resource for your children.	
Literacy	<b>Sound Hunt</b> If you haven't had a chance to do a Sound Hunt yet you might like to give it a go this fortnight. Write and cut out the 42 Jolly Phonics sounds as below or focus on all the single letter sounds. Look for items around your home that either start with or contain the chosen letters. Examples below (d-dog, h-hat, c-cat, ar-jar)		




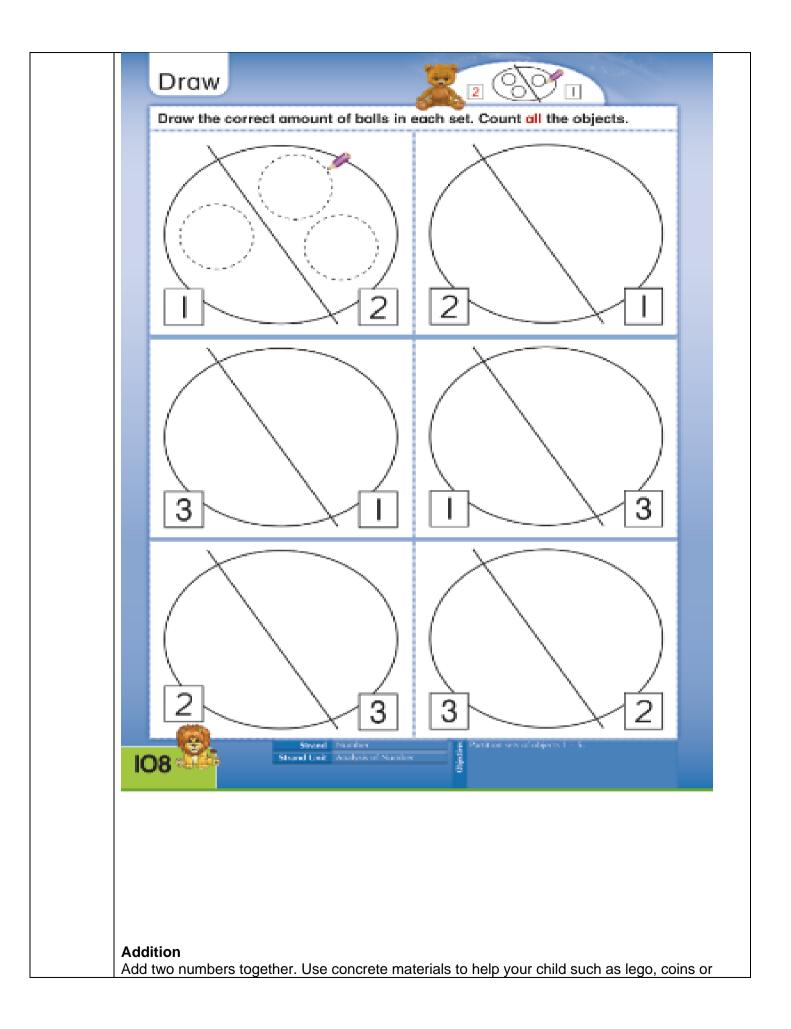
		ok a see	<u>is Mo</u> t me a	nday cat.	•			
Sow	rite these wo	ords by ther	these words nselves as lo ounds. Dicta	ng as they	can hear th	e sounds ir	n them and k	know how to
th		List 7 log jam rug net lip tip hug got dig lot	List 8 big bag ox am if cod bud gap mug an	List 9 dug mix fed din pop bus gas fix pod nut	List 10 run bad get jog bug met lit pot us but	List 11 can hen fit mad ten pit fox cup rat jet	List 12 rub man vet cut pan fat map rip rob pin	
P			ing the follow ne familiar wi					
Fi Fi U D R	<b>Dem</b> refighters! refighters we limb up ladd se big hoses rive big truck ACE when the b help keep to	ers to rescu to spray o ks with big t hey hear a	ue cats, n fires, black tyres, fire alarm					

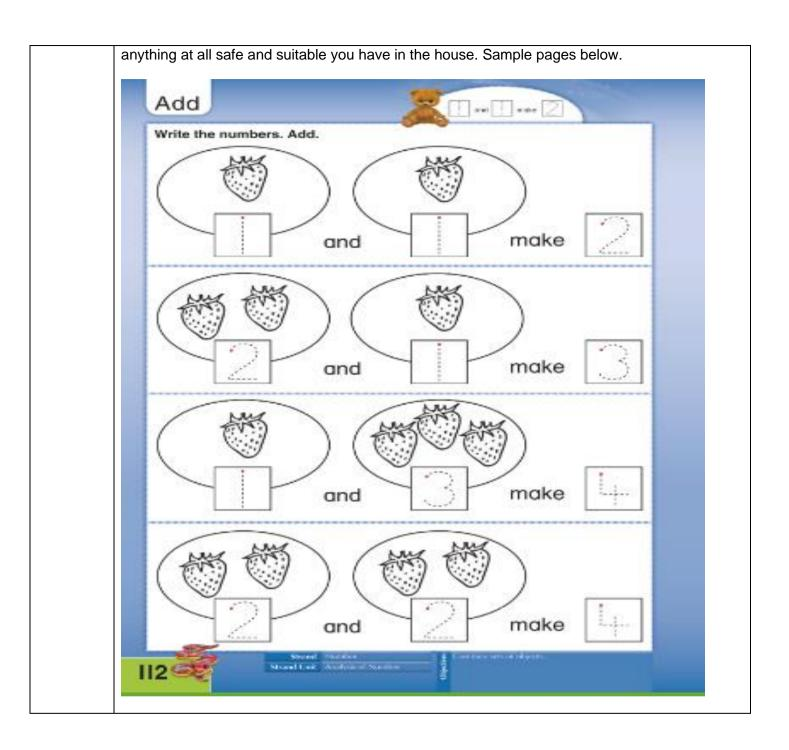
	Oral Language: Discuss picture and use questions below to encourage talk and discussion around new vocabulary.					
	Summer					
	Look at the picture. Talk about what is going on in the picture.					
	<ol> <li>What time of year is it? How do you know this? What clues can you find in the picture?</li> </ol>					
	2. What do you notice about the colours found in nature in this picture? What do the colours tell you about what is going on?					
	3. Who is in the picture and what are they doing?					
	4. How is the man cooking and how is this different to normal cooking indoors?					
	5. What things would the man need to cook food on the barbecue?					
	6. What foods would cook well on the barbeque?					
	7. What food would you most like to eat if you were at a barbecue?					
	8. Where will the people eat their food once it is cooked?					
	9. Why do the children enjoy playing in the pool and water so much?					
SESE	10. What activities do you enjoy doing most during the summer?					
History	11. The people in this picture are enjoying being in the garden during summer. What other places do people like to visit during the summer?					
	12. Which season will come next after summer is over? What will this season be like?					
	13. Why do most children like summer?					
	14. Why do most adults like summer?					
	15. What special events happen in summer? How do we celebrate these special occasions?					
	Discuss the differences between school long ago and now. E.g. Technology, school buildings,					

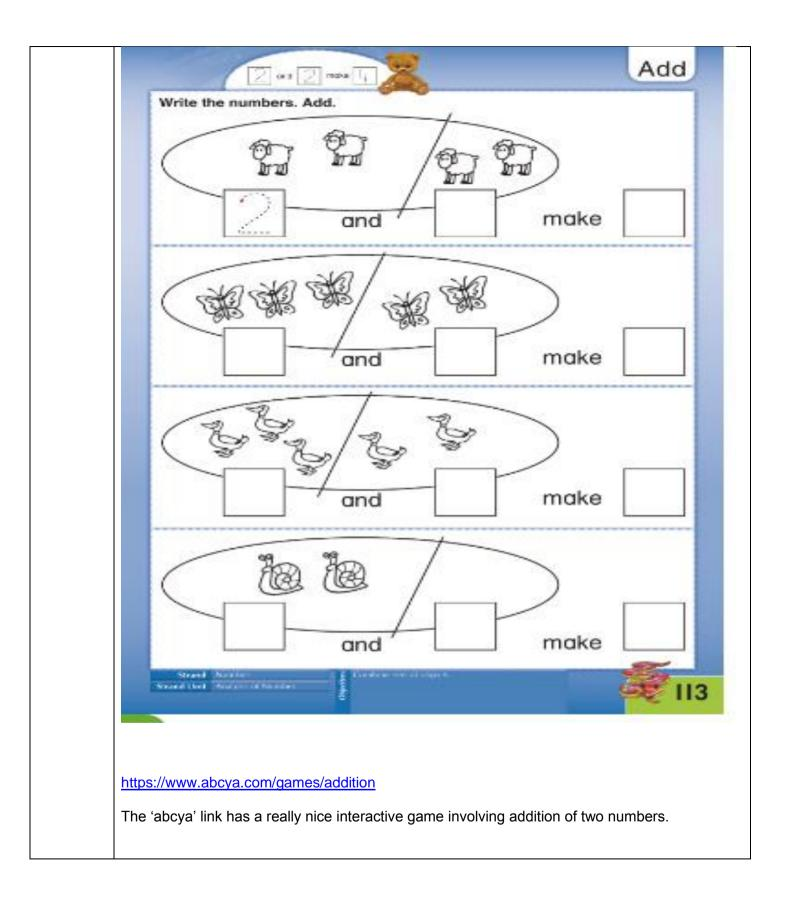












S	ck	g	ai	Z	у	qu
а	e	0	j	w	x	ou
t	h	u	оа	ng	ch	oi
i	r	I	ie	v	sh	ue
p	m	f	ee	00	th	er
n	d	b	or	00	th	ar

Senior Infants Suggested Activities

# Senior Infants Suggested Activities <u>5<sup>th</sup> May-18<sup>th</sup> May</u>

Please remember that the ideas below are only suggestions. Think of them as a menu for you to pick and choose from. Don't worry or stress about getting everything done, we do not expect you to! Whatever you can is enough, we will all catch up together when this is over. Remember imaginative play is particularly important in infant education so encourage it - if they are playing, they are learning!

For those who have access to the internet we mention "Twinkl" a lot below. If needed, use the website <u>www.twinkl.ie</u> for sourcing games, activities and worksheets. It's brilliant for all subjects and class levels. Teachers use it all the time and it's free for the month. To set up a free Twinkl account go to <u>www.twinkl.ie/offer</u> and enter the code IRLTWINKLHELPS. To set up an account on folensonline.ie select teacher, fill in a username, email and password and for roll number use the code Prim20.

We have left our teacher emails below to answer any questions or worries you may have.

Ms Carey – <u>mscareyseniorinfants@gmail.com</u>

• Ms Mc Dermott – <u>msmcdermott25@gmail.com</u>

English
Reading
<ul> <li>Try to do a bit of reading everyday – independent or via audiobook etc. For those who brought home their reader aim for about 4 – 8 pages per week. Can access all readers on www.folensonline.ie once you've set up your account. If finished with these books use ones you have at home or try ebooks (information below).</li> <li>Revise sounds and tricky words with your child in their red sound copy. Go on a tricky word scavenger hunt. Hide tricky words around your house/garden. Try and find the words as fast as you can. Can you say the word? Can you put it in a sentence?</li> <li>Revise blending sounds using the board game pages in the Over the Moon book/ Word boxes in their red sound copy.</li> <li>Substituting sounds game – Ask your child the following type of questions; I am thinking of the word "hat", what happens if I change /t/ to /m/ etc</li> <li>Cut out simple sentences and ask your child to put them back in the correct order</li> <li>Ask your child to think of some animals that they might see in the zoo. How many syllables in each word? Can you clap how many syllables are in the word? <u>https://www.ixl.com/ela/grade-1/sort-by-the-number-of-syllables</u></li> </ul>
<ul> <li>Below are extra resources, ideas and games from online sources if you have internet access:</li> <li>https://drive.google.com/open?id=1E8DQ_56JZK476zDMI-Hoci5ZUtRL54T0</li> <li>Reading games: search Twinkl for boardgames like "Read and Race" or "Roll and Read". There are so many activities for reading and sounds – pick and choose yourself! <u>https://www.starfall.com/h/ltr-classic/</u>, <u>https://www.ictgames.com/dinosaurEggs_phonics/mobile/https://www.phonicsbloom.com/uk/game/list/phonics-games-phase-1</u> <u>https://www.ictgames.com/mobilePage/helpAHedgehog/index.html</u></li> <li>Free ebook library; <u>https://www.oxfordowl.co.uk/</u></li> <li><u>https://www.storylineonline.net/</u> - videos of children's books read by actors</li> <li><u>https://stories.audible.com/start-listen</u> - Free streaming of all stories</li> <li>Gill education is another book company which has opened access to its resources. Just follow this link <u>https://www.etsopeersmSPPGcpPcemiwyZNoHtiwuAdOODIp9f75/8H7_10</u></li> </ul>
<u>ODDASgE8SW-oEXoDser8mSRRGpRcmjwxZNoHtjyuAdOODlp9fZ5V8H7J0</u> Select the Over the Moon Skills Book. Has lots of interactive resources, worksheets, games and ebooks too. Resource types most useful to you would be "Genre Story ebooks", "Non Fiction Reader eBooks" and "Oral Language & Interactive Resources" Over the Moon Pg. 110,112 & 113
Over the Moon <mark>Pg. 110,112 &amp; 113</mark> Oral Language
Theme: The Zoo
<ul> <li>Listen to the poem 'The Zoo'. What is your favourite zoo animal? Can you describe a zoo animal without saying it's name?</li> <li>Link to 'The Zoo' can be found here <a href="https://www.gillexplore.ie/gill-explore-resources/over-">https://www.gillexplore.ie/gill-explore-resources/over-</a></li> </ul>
the-moon-senior-infants-skills-book?Chapters=7661&ResourceTypes=11535
Listen to the story 'Dear Greenpeace' without looking at the pictures. Try and

imagine the pictures in your head. Draw your favourite part. Ask your child to retell the story in their own words.

Dear Greenpeace book link:

https://www.slideshare.net/LouiseVanLaar/dear-greenpeace https://www.youtube.com/watch?v=IJbEtAthaPk

• Ask your child to imagine an uninvited animal came to the house. Describe what would happen.

Over the Moon Pg. 109 & 111

## Writing

- Motor skills activities cutting and sticking, playing with playdough, making puzzles, drawing, colouring, dot to dot pages. Twinkl provide a lot of the above.
- Our new capital letters this fortnight are **capital E and H.** Fun ideas include making the letter using playdough/cubes/counters/stones anything! Trace the letter into sand or paint the letter.
- Try a simple dictation activity with your child call out words which follow the phonics rules (use word lists in red copy for ideas), ask them to "say it slowly like a snail" and write down all the sounds they hear. Could progress to simple sentences if that's too easy.
- Try and find an old copy for writing practice. Encourage your child to complete a piece of free writing, daily if possible. This can range from 1-2 sentences to as many as the child feels comfortable completing. It is important for this task that we do not correct spellings, just praise them for their efforts and encourage the children to write. If they're stuck for ideas: write their news, a letter to teacher, draw a picture and write about it, make a front cover for a book, write a recipe you did together anything that motivates your child!
- Watch the following video <a href="https://www.youtube.com/watch?v=dciLg3Zm1hl">https://www.youtube.com/watch?v=dciLg3Zm1hl</a> and write a report on the blue whale. If your child is finding it hard to write a sentence, pictures and labels are just as good. Don't worry too much about spelling just encourage the writing!

All Write Now pages 39,40 & 41 Reading Zone pages 53-60 Over the Moon pages 112 & 114

### Maths

The topic for this fortnight is length. The skills we are going to focus on are

- 1. Comparing and ordering objects according to height and length.
- 2. Estimating and measuring length using non-standard units.
- 3. Comparing their estimates and actual measurements.

# Activity 1:

Hold up a number of items, e.g. a book, a copy, a pencil or a ruler, and invite your child to name an item which is longer/shorter/wider/narrower than the focal item. Ask your child to place the objects in order according to their height/length.

# Activity 2:

Try to find some objects around the house that look similar but are of differing lengths, e.g. three belts, three ribbons, three pieces of thread, etc. Place the three belts on the table in any order. Ask some questions, such as: Is the first candle as tall as the middle candle? Is the middle candle taller than the last candle? Which candle is the shortest/tallest of all? Is the last candle shorter than the first candle?

# Activity 3:

Pair Work: Talk to your child about objects in the home, ask him/her to think of some things that are short, tall, wide or narrow. Now let's measure to discover which object is the shortest, tallest etc.

Collect some items that can be used as non-standard units of measurement (cubes, pencils, lollipop sticks, straws, markers, crayons, books, etc.). Ask your child to estimate the length and width of some objects in the home, e.g. the table, using one of the non-standard units of measurement, e.g. lollipop sticks. Get him/her to record his/her estimate, e.g. eight lollipop sticks long and six lollipop sticks wide. Now get him/her to actually measure the length and width of the table using lollipop sticks. Have him/her compare his/her estimate with the actual measurement of the table.

# Activity 4:

Give each child some playdough and a board. The first child makes an object on the lefthand side of the board, e.g. a snake, road or box, and invites his/her partner to make a longer/shorter/wider/narrower/taller/ shorter object on the right-hand side. This activity can also be completed individually, ask your child to show you the longest/make a wider road etc.

# Activity 5:

Game-The Three Pencils: Make an imaginary pencil by holding up your two index fingers about 8/10cm wide and say: My pencil is long. Have your child copy/mirror your actions and say: My pencil is long. Now put your arms out about 20cm wide and say: This pencil is longer than my pencil. Have your child mirror your actions and repeat the phrase. Now place your arms as far as they can go and holding up your index fingers, say: The giant's pencil is the longest of all. Again, have your child mirror your actions and repeat the phrase. The same can be done using the words short, shorter and shortest.

Pages in Planet Maths book: pages 104,105,106,107,115,116,117.

Below are extra resources, ideas and games from online sources as well as the relevant page numbers if your child brought their book home:

https://www.twinkl.ie/resource/au-n-601-year-1-length-powerpoint https://ie.ixl.com/math/sr-infants/long-and-short https://ie.ixl.com/math/sr-infants/tall-and-short

# Irish

If you have Irish maybe focus on teaching a phrase or two per day and encourage the kids to use it throughout the day. If you know what something is in Irish, use it! We're expected to do very little in written Irish with children in senior infants so just focus on speaking it if you can.

- If possible, use the free language learning app <u>Duolingo</u> and select Irish. Your child can win hearts for correct answers.
- Listen to the story-<u>https://www.seideansi.ie/dep/files/connacht/Gug\_ag\_Siopadoireacht.html</u>
- Ask your child to perform the rhymes and songs they remember from school
- Watch something on Cula 4/TG 4 on tv:

https://www.cula4.com/en/?gclid=EAIaIQobChMIn9v4zf-U6AIVwbHtCh222wOZEAAYASAAEgIZMPD\_BwE

SESE

History/Drama

Stories make up a big part of the history curriculum in senior infants so continue reading stories with your child

Suggested activities:

- Look at the front cover, predict what it might be about, you could do a picture walk look at the pictures on each page first and then use these to guess what might happen in the story
- Read book and can stop at times to talk about characters, what might happen next, how \_\_\_\_\_ is feeling etc
- Ask questions after reading to check understanding
- Put pictures from the story in order (can find pictures to a lot of well-known stories on Twinkl and a lot of websites have similar activities – see below)
- Retell the story in their own words (can use the pictures from the story to help if struggling)
- Ask your child to act out the story. You can print out puppet templates to re-enact the story if you wish or they could make puppets themselves by drawing characters and sticking them onto lollipop sticks. Puppet templates available here: <u>https://www.worldbookday.com/wp-content/uploads/2014/01/BLBC-Dear-Zoo.pdf</u>
- Draw pictures from the story

Suggested story for this week is "**Dear Zoo**". You may have the book or, if you have access to the internet, there are lots of versions and related activities online. Links to book is below: <u>https://www.storyjumper.com/book/read/16585452/Dear-Zoo#</u> <u>https://www.youtube.com/watch?v=rudDGRQ9QGA</u>

If neither of these options is possible just pick a storybook you do have at home.

Extra resources:

- Dear Zoo games and activities: <u>http://www.dearzooandfriends.com/activities</u>
  Extra resources here:
- <u>https://drive.google.com/open?id=1VgLU1AF438NyvJVfgNo2wXx8UXC4-q6-</u> pgraphy:

# Geography:

Topic: Serengeti Safari

# Suggested activities

- Watch this video to learn about the Serengeti Safari <u>https://www.youtube.com/watch?v=v7F3eaQ89kl</u>
- Can you find more facts or videos about animals that live in the Serengeti? Use books or the internet adult supervision needed!
- Draw your favourite animal that lives in the Serengeti. Can you add labels to your drawing?
- Write a report on one of the animals you learned about. If your child is finding it hard to write a sentence, pictures and labels are just as good. Don't worry too much about spelling just encourage the writing! What does it look like? Eat? Where does it live? See an example of a simple report on page 107 of Over the Moon Skills Book

# Extra Resources:

https://www.twinkl.ie/resource/au-sc-2001-parts-of-african-animals-cut-and-paste-activitysheets https://www.twinkl.ie/resource/t-t-5226-safari-video-powerpoint https://www.twinkl.ie/resource/t-t-5719-safari-animals-whats-behind-the-binocularspowerpoint-game https://www.twinkl.ie/resource/t-t-11683-safari-activity-pack Small World page 54 and 55 Science

#### Topic: Animal Homes

- Ask your child can they name any animals that live in the sea, on a farm, in a jungle etc.
- Watch the following video <u>https://www.youtube.com/watch?v=Xj1ASC-TIsI</u>
- Can all animals live in the sea? Name some animals that can. Who looks after the animals on the farm? How does the farmer do that? Can you think of any animals that can live in more than one place? ( A frog/crocodile can live on land or water; a cat can live on a fame, in a house in the wild.) Why is the North Pole the best place for a polar bear to live?
- Talk about the differences between animals that live in the sea and animals that live on a farm/underground. Can your child draw a set of animals that live in the sea and a set of animals that live on a farm?

### Small World page 26

### Art

• Why not try make some wild animals? Here are some ideas:





• Have a fork and some paint-why

not try making some fork paintings? <u>https://www.shelterness.com/diy-fork-painted-animals/</u>





- Junk art use recyclable materials (cardboard boxes, plastic bottles etc), glue, sellotape, markers etc and your imagination!
- For other ideas search animal art on Twinkl, Google, Pinterest or try <u>https://www.redtedart.com/easter-crafts-challenge</u>
- https://www.twinkl.ie/resource/t-t-2546633-animal-masks-to-colour

# Music

- Dabbledoo music is a brilliant new music programme that is offering free subscription <u>https://dabbledoomusic.com/p/parents</u> Try out January's lessons 16 - 19
- Listen to the following video: <u>https://www.youtube.com/watch?v=ucuXAYMYttc</u> can your child guess which animal makes the sound?
- Play this song and try sing along: <u>https://www.youtube.com/watch?v=kGO2se-tjBo</u> Draw a picture of your favourite part.

<ul> <li>If little or no access to internet ask your child to perform some of the songs we learned this year (eg: Gotta Build a House, Slap the Sillies Out, I Can Sing a</li> </ul>					
Rainbow). Maybe mum or dad knows a song they can teach you?					
PE					
<ul> <li><u>www.gonoodle.com</u> – has lots of excellent videos for movement breaks including dancing, yoga, mindfulness activities, all child friendly</li> </ul>					
<ul> <li>Joe Wicks aka The Body Coach has launched 10 minute online videos for children called "PE with Joe". You can access a video per day on his Youtube channel "The Body Coach TV"</li> </ul>					
• Think about some of the animals that we have been learning about this week. How do they move? Why don't you try walking like some of the animals?					
https://www.youtube.com/watch?v=vHaSyDLUd1s					
Make an obstacle course in your back garden					
Play hopscotch					
Practice skipping					
Go for a family walk, run or cycle					
Religion					
Our religion programme is also offering parents free access.					
Login on the <u>www.growinlove.ie</u> website with the following details					
Email: trial@growinlove.ie					
Password: growinlove					
-					
Select Senior Infants, Topic 8: The Church for stories and related activities/songs					

# Ms Waldron 1<sup>st</sup> Class

Dear parents/guardians, boys and girls

I hope you are all healthy and safe. Below I have given a list of suggested work. Do not worry if you cannot complete it, it is given as a guideline only.

# English:

- Continue to write a short diary about each day.
- Write a letter to someone. You could write one to me and email it to misswaldron2020@gmail.com
   I will send an email back to you. You could also write a letter to a friend or a relative.
- Continue to learn the next 5 spellings each day from the spelling book.
- Please register online at the Folen's website. <u>https://www.folensonline.ie/registration/</u> For the roll number, enter Prim20. Once registered, search 'Reading Zone 1<sup>st</sup> class'

Read two stories each week from whichever book you were working on in class; Finn's Dream, The Four Friends or Two Little Frogs and answer the questions orally or in a copy, after each story. Try to predict (make a good guess) what will happen in the story and summarize (tell it in your own words) what you have read. Practise reading/ talking about new words before the story and put them into your own sentences if you wish.

### Maths:

- Continue to learn 3 tables each day from the blue section in the Fallon's spelling book.
- Complete daily section in Master your Maths book.

- Complete p86 p96 in the Planet Maths 1 book online. As above, this can be accessed online on Folensonline.ie or by clicking https://www.folensonline.ie/home/library/programmes/planet-maths1/ebook/
- If you have time or want to challenge yourself, try practising skills you have learned or new skills, using this website: <u>https://ie.ixl.com/math/class-1</u>

\*If you cannot access these websites, I can email you the pages. Please email me to let me know.

## Gaeilge:

- Access Bua na Cainte book online at <u>www.edcolearning.ie/login</u> Username: primaryedcobooks password: edco2020 Revise second chapter 2 'An Scoil' and try to use the vocabulary throughout the week.
- <u>https://www.cula4.com/en/</u> This website has great activities in Irish that children can enjoy and learn from.

## Small World:

• The Small World book can be accessed online at cjfallon.ie Complete p80 - p83 orally or write it in a copy. Learn all about your family and how your grandparents may have had different experiences than you.

PE:

• Keep active each day. Get outside, play and get lots of fresh air, if you can. You can do inside workouts by following Joe Wicks workouts online:

https://www.youtube.com/channel/UCAxW1XT0iEJo0TYIRfn6rYQ

If you wish to contact me regarding any of the work or if you have any questions, please email <u>misswaldron2020@gmail.com</u>

Miss Waldron

# Ms Lawlor 1<sup>st</sup> class

Below are some suggested activities for the next two weeks. Please do not worry or stress about getting everything done. Just do what you can <sup>(C)</sup> For those who have access to the internet "Twinkl" is a fantastic online resource for sourcing fun games, activities and worksheets. It has brilliant ideas for all subject areas and class levels. <u>To set up a free</u>

#### Twinkl account go to www.twinkl.ie/offer and enter the code IRLTWINKLHELPS.

You can also sign up to Folens for free. This will give you access to the Planet Maths book we use in class, Handwriting book and English readers and workbooks. To set up an account on folensonline.ie select teacher, fill in a username, email and password and for roll number use the code Prim20.

I have left my email below – please do not hesitate to contact me with any questions or concerns you may have – I am more than happy to help in any way I can.

#### lawloraideen@gmail.com

### <u>English</u>

- □ Try to do a bit of reading everyday
- Encourage writing, a little bit everyday if possible. This writing could be about anything their news, things they got up to that day, a cycle or walk they went on the things they saw, a letter to a friend/teacher/relative, make up a story, draw a picture and write about it, keep a diary and write about their day to day life during quarantine. (TwinkI has some lovely writing ideas)
- □ Write a Summer Acrostic poem we have done a few of these in class so the kids should know what to do. Here are some samples and a writing template.

Image result for summer acrostic poem preschool | Acrostic poem ... AWISDoha on Twitter: "Y3 can't wait for the long summer break and ...

Try to encourage nice descriptive sentences about Summer 😳

Summer Acrostic Poem Template | Free Printable Papercraft Templates

- □ Continue with Sounds in Action book.
- □ Motor skills activities– cutting and sticking, playing with playdough, making puzzles, drawing, colouring.

#### <u>Maths</u>

For the next two week focus on 2D and 3D shapes. (Twinkl has some lovely activities based on shape, you can also sign up to folens as mentioned above and gain access to the Planet maths book we use in class to give you some ideas)

Activities:

- □ Investigate shapes
- □ how many faces, sides, corners do they have?
- $\Box$  Are they flat or solid?
- □ Can they stack or roll?
- Go on a shape hunt around the house / garden

- Draw something I see everyday that is the same shape as a triangle/ sphere/ cube/ rectangle, etc
- □ Build with shapes use building block to build castles, forts, house, farm, city, etc
- □ Continue with Master your maths 1 page daily if possible.

## <u>Irish</u>

- □ Cula4 have loads of short cartoons online.
- □ Encourage children to watch TG4.
- □ Access Bua na Cainte book online at www.edcolearning.ie/login

Username: primaryedcobooks password: edco2020

### Geography/History/Science

- □ Geography/History/Science (SESE) You can now access FirstClass 'Small World' book online at <u>https://www.cjfallon.ie</u>.
- If we were in school we would be focussing on 'Family Photograph' on page 80 and 81 and 'The Life of my Grandparents' on page 82 and 83. However, you can pick and choose topics to discuss with your children. Youtube is a great resource for educational videos on a variety of topics.
- $\square$  Below are some scavenger hunt ideas you could also do with your children  $\bigcirc$

Find	Draw it!
1. Something that is round	
1. Something that smells nice	
1. A weed	
1. A bug	
1. Something smooth	
1.3 kinds of leaves	
1. A flower	

### Outdoor scavenger hunt

### Colour Walk

Take a walk outside and look at all the things around you. Look for things on your walk that represent each colour. Draw them as you find them. Have fun ©

Orange Crayons Clipart	Clip Art: Crayon Red Color I abcteach.com   abcteach
Clip Art: Crayon Yellow Color I abcteach.com   abcteach	Green Crayons Clipart
Clip Art: Crayon Blue Color I abcteach.com	Clip Art: Crayon Purple Color I abcteach.com   abcteach
Clip Art: Crayon Brown Color I abcteach.com   abcteach	Clip Art: Crayon Black Color I abcteach.com   abcteach

# PE

www.gonoodle.com – has lots of excellent videos for movement breaks including dancing, yoga, mindfulness activities, all child friendly

□ The Body Coach has launched 10 minute online videos for children called "PE with Joe".

- Practice skipping
- □ Go for a family walk

# <u>Art</u>

□ Encourage your child to get creative with whatever resource you have available

- □ Paint/draw a spring picture or something they saw on a cycle or walk
- □ Create a summer picture
- □ Pinterest has some really great and very simple art ideas.
- □ Junk art is fantastic and allows children to be very creative. They can create anything using recyclable materials (bottles, cereal boxes, etc)

### I hope you are all well and keeping safe 😳

## Ms. Coen's Second Class

## Ms. Coen's Second Class: Week beginning on the 5th May

English

<u>Handwriting</u>: Continue with the next five pages of handwriting in 'All Write Now'. <u>Reading and Activities</u>: <u>Green Genie</u> - pages 48-51 "The Go-Cart".

"Going Places" Pages 52-55.

Write a short story titled "A Day to Remember". Write about a journey you went on. Include the following: Where did you go? How did you travel there? Who went with you? What did you see and do? What was memorable about the trip? How did you feel? etc.

If you do not have the book, go

to FolensOnline @ <u>https://www.folensonline.ie/registration/?r=t</u> and sign up as a teacher and use the special code for Roll Number: Prim20)

<u>Sentences and Spellings:</u> Week 34 p21. Your child can continue on with their sentences and spellings (5 sentences a day). Word of the Week: impossible: *something cannot be done.* Encourage children to use this word in some of their sentences.

#### Gaeilge

www.culra4.com (Nice online activities to do with your child)

<u>'Bua na Cainte' book</u>: Encourage your child to go over all previously learned material. I understand this is a topic that parents might find hard to teach alongside their child but if you feel your child is able, you can continue on with the Bua na Cainte book with the following themes: An Teilifís /Siopadóireacht.

<u>Litriú</u>: Continue with Litriú at the back of the Bua na Cainte book from page 127 onwards and complete the activities.

You can access the book online as well as flashcards etc to use with your child

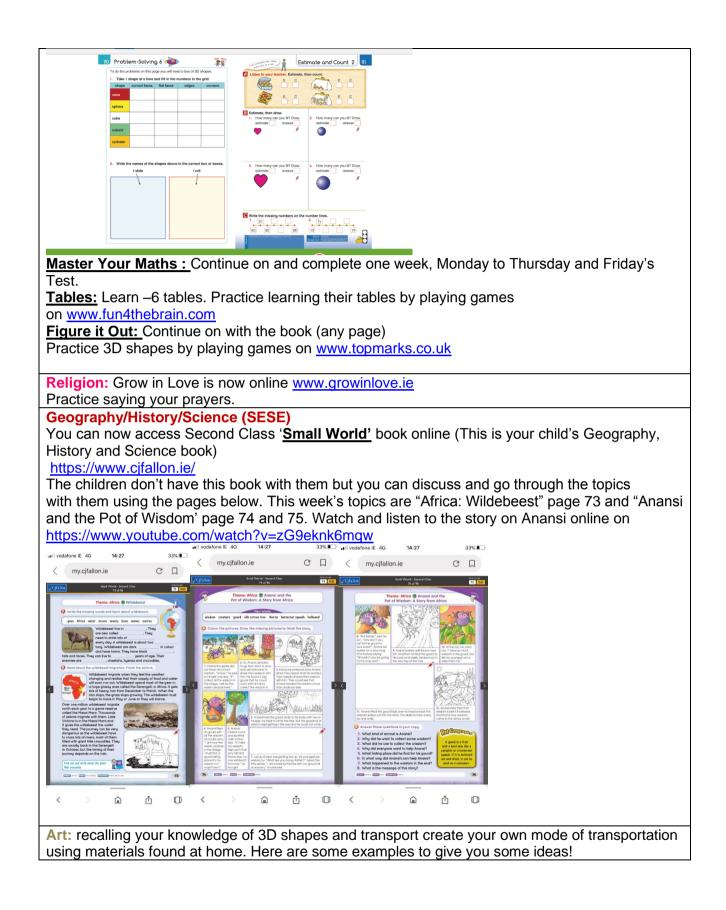
: www.edcolearning.ie

Username: primaryedcobooks Password: edco2020

### Maths

<u>Planet Maths:</u> complete pages 106-111. Below are pictures of the pages if your child does not have the book.







Our school website has a list of websites that you can look through if you would like to do more with your child. Websites important for 2<sup>nd</sup> Class are

www.topmarks.co.uk <u>http://www.twinkl.ie/offer</u> <u>www.spellingcity.com</u> <u>www.gonoodl</u> <u>e.com</u> <u>www.dabbledomusic.com</u> PE with Joe Wicks on Youtube <u>www.rte.ie</u> (school hub}

If you have any questions regarding work for your child or you would like to send pictures of your child's work, feel free to email at <a href="mailto:msccoen@hotmail.com">msccoen@hotmail.com</a>

Thank you and keep safe,

Ms. Coen

# Ms. Mc Donnell 2nd Class

Dear Parent(s)/Guardians,

Due to the extension of school closures, below is a guide of work for you to complete with your child.

I hope you are all keeping well. Thank you to those of you who emailed on pictures of your child's work – They were fantastic! Well done!

Our school website has lots of super educational websites for you to use so please take time to have a look at these. You can now access most online books under <u>www.folens.ie</u> and <u>www.cifallon.ie</u>

<u>Cúlra4 ar Scoil</u> Monday – Friday 10:00 am on TG4.

<u>RTE Home School</u> have amazing lessons and is on weekdays on <u>RTE 2 from 11am –</u> <u>12am</u> and if you miss episodes you can see it anytime on <u>RTE Player</u> and get all the resources at <u>rte.ie/learn</u>

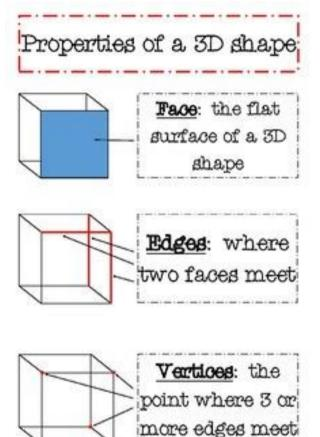
Please continue with the following work over the oncoming weeks.

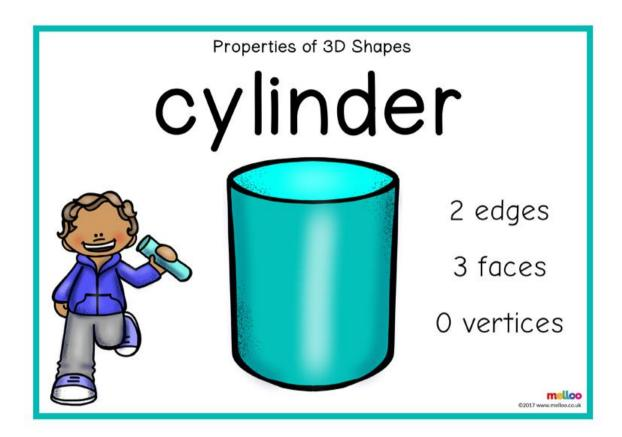
# <u>Maths</u>:

Continue with '<u>Figure it Out'</u>, any page is fine as a lot of the work will be revision. Please access <u>www.topmarks.co.uk</u> and choose different topics for your child each week. Please practise the adding, subtracting and multiplication train on this website as it great for your child's maths tables.

Please focus on <u>3D shapes</u> with your child this week. They must know the name of each shape, how many faces/corners or vertices/edges each shape has and also if it stacks, rolls or slides.

3D shapes to know for 2<sup>nd</sup> class are **CUBE**, **CUBOID**, **CONE**, **CYLINDER**, **SPHERE** and of course if you want to challenge your child and include other 3Ds shapes, please do.





Example of the properties of a cylinder.

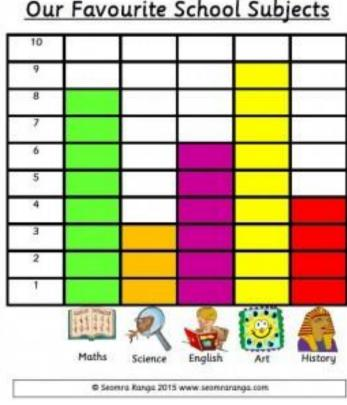
A nice activity to do with 3D shapes is to make the 3D shapes with matchsticks and marshmallows or blu tack.



Some parents have mentioned that they are using **ixl.com** website for English and Maths also and it is divided into each class grouping.

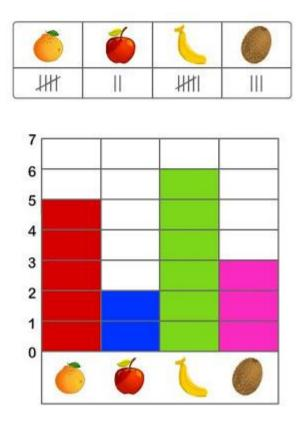
Data is another topic to focus on in the next couple of weeks. Collecting data and representing it on a graph. (block graph and pictogram).Topmarks have some nice data

activities on their website. https://www.topmarks.co.uk/maths-games/5-7-years/datahandling

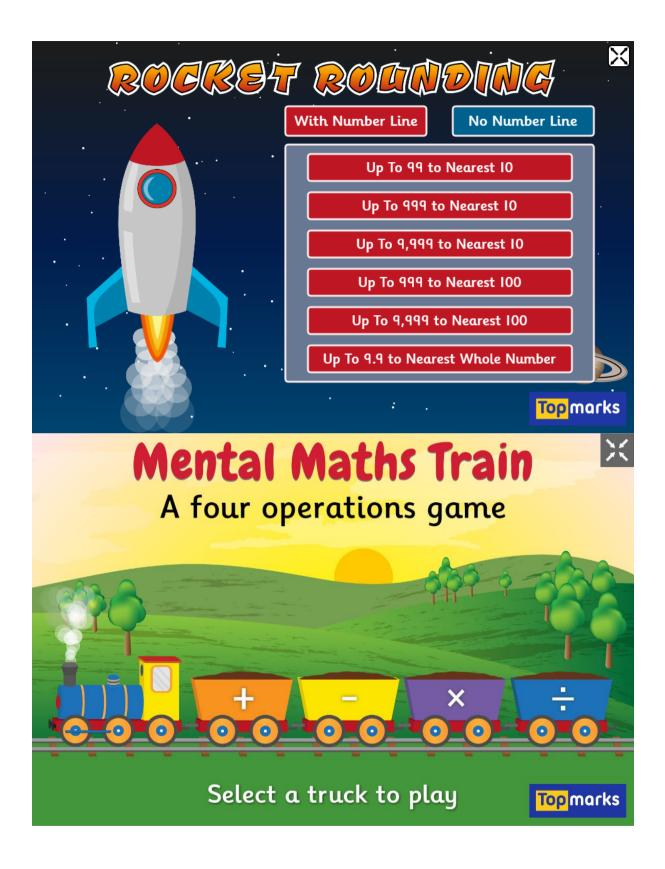


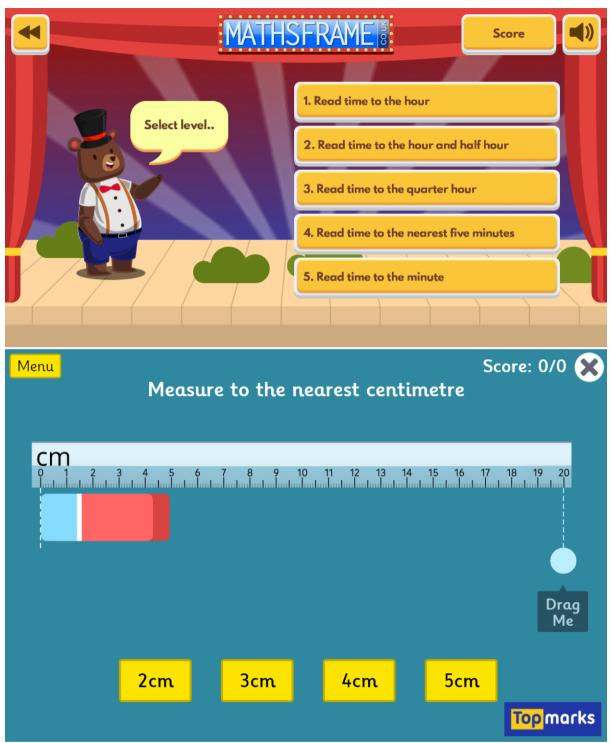
Our Favourite School Subjects

Color according to the tally marks.



Below are some nice actvities from Topmarks Maths Games for to complete with your children online.





Please continue to practise skip counting with your child for example, skip counting in 6's, 6,12,18,24,30 or in 4's 4, 8, 12, 16, 20.

Master your Maths: Continue with the book.

# Gaeilge:

Continue with the 'Bua na Cainte' book and again any page is fine. <u>Litriú</u>: Continue with Litriú at the back of the Bua na Cainte book from page 127 onwards. You can access the book online as well as flashcards etc to use with your child : <u>www.edcolearning.ie</u> <u>Username</u>: primaryedcobooks

## Password: edco2020

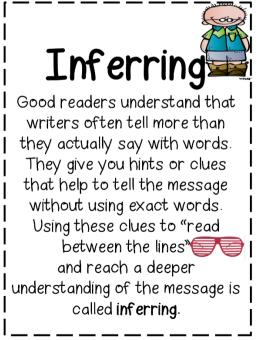
Cúlra 4 are also doing some lovely Irish activities for primary school children now called <u>Cúlra 4 ar scoil on TG4 at 10:00 Monday to Friday</u> and also you can go onto their website on <u>www.cúlra4.com</u>



# English:

Continue with the 'Green Geenie' reading and activities. Continue with the handwriting book 'All Write Now'. After each story, encourage your child to complete projects and write letters or questions to the author or characters. Also, encourage your child to highlight the nouns/verbs/pronouns in the story.

Focus on 'Inferring' with your child to help with their speaking and listening skills.



Ν	Jame	© Annie Moffatt @ The Moffatt Girls 2015
		Making Inferences the sentence and picture clues to help you make an inference. What can you infer? Write it on the lines.
		Jill put on her pajamas and brushed her teeth. Inference:
		Jim headed out with his tackle box and rod. Inference:
		The chrysalis began to shake and quiver. Inference:
		The baby birds chirped and opened their mouths. Inference:
Vottatt Girls 2014		The bird went in and out of the birdhouse. Inference:
©Annie Moltatt @ The Moltatt Gi		Hannah opened up her umbrella just in time! Inference:

Writing this term focuses on *Procedural Writing.* This includes recipe writing and giving instructions on how to do a given thing. Twinkl have some fantastic ideas on procedural writing such as 'How to Make a Parachute', 'How to Make a Summer Smoothie' and 'How to Plant a Seed'. Click on the link help you with the steps for procedural writing,


https://www.twinkl.ie/resource/roi-au-I-53325-procedural-writing-powerpoint



Summer activities would be nice do complete at home: A summer acrostic poem is a nice activity.



A blank acrostic poem template is available on <u>www.twinkl.ie</u> or your child can create their own.

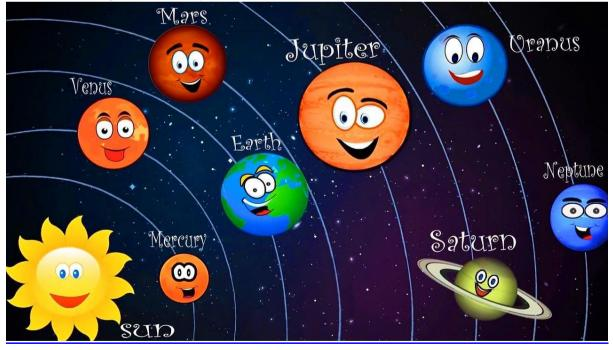


Online stories: http://stories.audible.com/start-listen

# Geography/History/Science:

Continue with 'Small World' activities online under cjfallon website. **Life cycle of a butterfly** is a nice activity to complete with your child page 81 and the butterfly bush page 82. The Solar system page 86 – 91. Encourage your child to complete a planet project based on information from the small world.

The Planet Song <a href="https://www.youtube.com/watch?v=noiwY7kQ5NQEnvp">https://www.youtube.com/watch?v=noiwY7kQ5NQEnvp</a>



## Religion:

Our religion programme Grow in Love is also offering parents free access to their online resources while includes religious stories and games. Login on the <u>www.growinlove.ie</u> website with the following details

Email: trial@growinlove.ie

Password: growinlove

If you would like to contact me by email over the next couple of weeks with questions regarding your child's work or to send on samples of your child's work, you can email me @ <u>msmcdonnellsecondclass@gmail.com</u>.

Thank you and I hope you all stay safe, Ms.McDonnell.

## 3rd Class Ms. McLoughlin

## Suggested Scheme of Work 5-15 May

### <u>Maths:</u>

- Do the next two weeks in Master Your Maths
- Planet Maths: Number Patterns and Sequences: Pg128-132
- Figure It out Big Numbers Pg15-20

   (If you don't have the book you can access Figure It Out here: <u>https://my.cjfallon.ie/preview/student/1314/</u> You will have to enter your name, email and click parent. You can then continue as you wish.)
- Here are a variety of Number Pattern online games here: <u>https://www.topmarks.co.uk/maths-games/7-11-years/ordering-and-sequencing-numbers</u>
- Supplementary Work (This is <u>only to be done if you have already completed the</u> <u>work from your book!</u>)
   Busy at Maths 3 Patterns All Around Us Pg148-150, <u>https://my.cjfallon.ie/preview/student/16845</u>

# English:

 Week 1: 'Two Games to Make and Play' reading Pg106-107, Activities Pg108-109 (Talking Horse)

*Week 2: 'The Frog Prince'* reading Pg110-112, Activities Pg113-114 -Dictionary Work: look up red words from the story (this can be done online if you don't have your dictionary at home) • Spellings & Sentences:

Group 1:
----------

Croup II.				
Week 1	wing	song	hung	swing
	ring	long	stung	sting
	king	gang	flung	boring
	sing	fang	wedding	fling
Week 2	beach	spade	swimsuit	picnic
	boat	seaside	towel	lifeguard
	bucket	seagull	sunglasses	suntan
	cave	tide	holidays	lighthouse
			-	-

Group 2: Do the next 2 weeks from your Spelling Book.

# <u>Gaeilge:</u> There is a list of vocabulary below to help you with the reading and activities for this chapter. You don't have to do everything, just try your best!

- Abair Liom reading: Week 1 Pg142 'Lá sa Pháirc' Week 2 Pg143 Comhrá
- Questions Pg 142, C Pg143, D-E Pg144, F Pg145, H Pg146
- Spellings & Sentences: F & F: Aonad 28 lgh85-87 (just one Aonad!)

Gaeilge	Béarla	Gaeilge	Béarla
An dtaitníonn_leat?	Do you like?	Tá mé go maith ag	I am good at
Isbreáliom	Hove		Which do you prefer, or
Taitníonn / Ní thaitníonn	l like / don't like	ls fearr liomná	I preferto
Taitníonn go mór liom.	I really like	Cad é an caitheamh aimsire is fearr leat?	What is your favourite pastime?
Bainim taitneamh as a bheith ag 	lenjoy	An caitheamh aimsire is fearr liom ná	My favourite pastime is
An bhfuil suim agat sa_?	Are you interested in ?	Imrím/Seinnim	l play
Tá suim mhór agam sa	I am very interested in	Téim ag traenáil gach	I go training every
Níl suim agam sa	I am not interested in	Bíonn cluiche agam gach	I have a match every

Gaeilge	Béarla	Gaeilge	Béarla
peil	football	ceol	music

sacar	soccer	giotár	guitar
rugbaí	rugby	feadóg stáin	tin whistle
iománaíocht	hurling	drumaí	drums
camógaíocht	camogie	bosca ceoil	accordion
cispheil	basketball	pianó	piano
leadóg	tennis	trumpa	trumpet
snámh	swimming	fidil	fiddle
haca	hockey	dordveidhil	cello
gleacaíocht	gymnastics	damhsa	dancing
júdó	judo	léitheoireacht	reading
cearáité	karate	ealaín	art
galf	golf	drámaíocht	drama
marcaíocht capall	horse riding	ceacht	class
traenáil	training	ceolchoirm	concert
cluiche	match	canúáil	canoeing

# History:

• The Normans Pg64 Small World, A & B Pg69

# <u>Science</u>

- *Electricity* Pg88-92 Small World. Don't worry about the experiments but try the activities on P90 and P92.
- <u>PE:</u> Joe Wicks is still doing daily PE classes online: <a href="https://www.youtube.com/playlist?list=PLyCLoPd4VxBudCnXPQCehUq4iBnmPTKZm">https://www.youtube.com/playlist?list=PLyCLoPd4VxBudCnXPQCehUq4iBnmPTKZm</a>

   This is a LES MILS class you might like to try: <a href="https://www.youtube.com/watch?v=9WgkiB-GQMI&list=PLWdOE2WgqFYYoVdHUA4NK1sJ57sd6736R&index=3">https://www.youtube.com/watch?v=9WgkiB-GQMI&list=PLWdOE2WgqFYYoVdHUA4NK1sJ57sd6736R&index=3</a>

# • <u>Tables:</u> Keep practising:

https://www.timestables.co.uk/ https://snappymaths.com

<u>Handwriting:</u> All Write Now – do 2 more pages

# Oral Language:

 Click on this link to listen to a story about Fantastic Characters: <u>https://content.folensonline.ie/programmes/Starlight/3rd\_class/resources/activities/</u> <u>SL\_03\_ACT\_CH11\_001/index.html</u> 1. Click on the 'Starters' button and press play. 2. Listen to the story. 3. Click on the 'Questions' button. There are 10 questions to answer. Click No.1 to begin.

• Choose your favourite character from a book you have read. Pick 3 adjectives from the list below to describe him/her.

calm	aggressive	daunting	idiotic	
wicked	polite	sinister	irresponsible	
friendly	ambitious	fiery	cheery	
shy	deceptive	anxious	calamitous	
grateful	modest	self-assured	awkward	
reckless	serious	gentle	honest	
thoughtful	lively	lazy	despondent	

• <u>Art</u>

Think about what your character looks like- Are they tall/short? Real or imaginary? Human or other? Draw a picture of your favourite character. Here is some inspiration:

-Harry Potter <u>https://www.youtube.com/watch?v=fqYdXMtm8cE</u> -Plop the Owl <u>https://www.youtube.com/watch?v=QZAy6UYT\_Y</u> -Peter Rabbit <u>https://www.youtube.com/watch?v=T09wASboW5Q</u>

I am sorry that we won't be back in the classroom soon but remember you can contact me at any time at <a href="mailto:msmcloughlin3@gmail.com">msmcloughlin3@gmail.com</a>

# <u>3rd Class Ms. Cox</u> Scheme of Work 3rd Class Ms. Cox 05/05/20- 15/05/20

Email Address: <u>thirdclassmscox@gmail.com</u> <u>English:</u>

- Reading Zone Unit 26- 'Two Games to make and play' Read story P 106 + 107. Look up new words (in red) in dictionary. Activities P 108 + 109
- Reading Zone Unit 27- 'The Frog Prince' Read story P 110, 111,112. Look up new words (in red) in dictionary. Activities P 113 + 114
- Spellings & Sentences: Week beginning 05/05/20

wing	ring	song	gang	hung	flung	swing	boring
king	sing	long	fang	stung	wedding	sting	fling
	-			10		le meete	
	-	5/20		- Constanting		and the second	
	nning 11/05	5/20	Wee	an I Bach	* *	* '	
	nning 11/05	5/20	<b>W</b> ou	rel List	* * 8 *	*	0
	-	5/20 spade	e Seagull	rel Lisi swimsuit	e sunglasses	picnic	<b>O</b> suntan

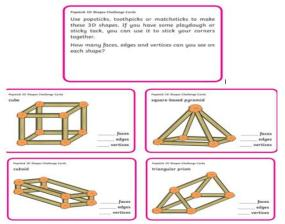
#### <u>Maths:</u>

• Master Your Maths- the next two weeks.

Planet Maths Topic 25 '3D Shapes' P152-156.
 \*Games and resources can be accessed through the Folens website (register as a Teacher and for Roll Number use the code <u>'Prim20'</u>)

3D Shapes							
Name	Surfaces		Edges		Vertices	Picture	
Name	Flat	Curved	Flat	Curved	vertices	Picture	
sphere	0	1	0	0	0		
cube	6	0	12	0	8		
cuboid	6	0	12	0	8		
cone	1	1	0	1	0	$\bigtriangledown$	
cylinder	2	1	0	2	0		
square-based pyramid	5	0	8	0	5		
triangular prism	5	0	9	0	6		

3D Shape Maths Activity (optional):



- *Tables* Division- division by 4
- Use the game 'Hit the Button' on topmarks.co.uk to practice tables <u>https://www.topmarks.co.uk/maths-games/hit-the-button</u>

#### <u>Gaeilge</u>

- Spellings & Sentences: Fuaimeanna & Focail: Aonad 28 P85 +86
- Abair Liom Aonad 18 'An Bradán Feasa' P 148-155 Phrases in Irish/ English associated with this topic

# Caitheamh aimsire

Gaeilge	<u>Béarla</u>	Gaeilge	<b>Béarla</b>	
An dtaitníonn leat?	Do you like?	Támégomaithag	I am good at	
Is <u>breáliom</u> .	Ilove	<u>Céacuisfearrleat</u> <u>nó</u> ?	Which do you prefer, or	
Taitníonn/Ní thaitníonn liom.	Ilike/don'tlike	Is <u>fearr liom ná</u> .	I preferto	
<u>Taitníonn go mór liom</u> .	Ireally like	Cad é an <u>caitheamh aimsire</u> is <u>fearr leat</u> ?	What is your favourite pastime?	
Bainim taitneamh as a bheith ag	Ienjoy	An <u>caitheamh aimsire</u> is fearr liom ná	My favourite pastime is	
An bhfuil suim agat sa?	Are you interested in?	Imrím/Seinnim	I play	
Tá suim mhór agam sa	I am very interested in	Téim ag traenáil gach	I go training every	
<u>Níl suim agam sa</u>	I am not interested in	Bíonn cluiche agam gach	Ihave a matchevery	
Gaeilge	Béarla	Gaeilge	Béarla	
peil	football	ceol	music	
sacar	soccer	giotár	guitar	
rugbai	rugby	feadóg stáin	tin whistle	
iománaíocht	hurling	drumaí	drums	
<u>camógaíocht</u>	camogie	<u>boscaceoil</u>	accordion	
cispheil	basketball	pianó	piano	
leadóg	tennis	trumpa	trumpet	
snámh	swimming	fidil	fiddle	
haca	hockey	dordveidhil	cello	
gleacaíocht	gymnastics	<u>damhsa</u>	dancing	
júdó	judo	léitheoireacht	reading	
cearáité	karate	ealain	art	
galf	golf	drámaíocht	drama	
marcaíocht capall	horse riding	ceacht	class	
traenáil	training	ceolchoirm	concert	
cluiche	match	canúáil	canoeing	

# <u>SESE</u>

 Geography/Science: Small World Geography/ Science Unit 17 Heat P100-104 and Activities on P102 + 104 Investigations listed in the chapter may also be carried with adult supervision.



# Handwriting:

- All Write Now-4 more pages.
- Children can complete all work in their copies in cursive writing.

#### <u>PE:</u>

- There are a variety of websites which may help with some PE activities-GoNoodle
  - The Body Coach-Live YouTube lessons 9am daily Cosmic Kids Yoga

#### Music:

 Dabledoo music are giving parents access through their website <u>https://dabbledoomusic.com/p/parents</u>


# Religion:

Our Religion programme is available through the Grow in Love website website: www.growinlove.ie email: trial@growinlove.ie Password: growinlove

# <u>Art:</u>

Here are some ideas for Art (Adult Supervision required)

# Soccer Pitch Craft



**What you need:** Shoe Box or Cereal Box (any box will work!), Straws, hole puncher/ knife (adults only!) to put holes in side of the box, Stapler, Glue, Cardboard (cereal box), markers/paint/colouring pencils, ping-pong ball or tin foil rolled into a ball. **Method:** 

# 1. Use a kinfe or hole puncher to make holes in the sides of the boxes to fit the straws.

2. Make goals by cutting a hole in each end of the box.

3. You can paint the inside of the box green like a pitch if you wish and even paint on some lines to mark out the pitch!

4. Cut rectangles from cardboard/cereal box to hold the players. Design your player on white paper, colour, decorate etc. and then stick onto the cardboard. Players can be glued or stapled onto the straw to hold the player.

5. Once the straws and players move easily you are ready to play! Use a ping-pong ball or some tin foil rolled up into a ball to see who can score a goal- challenge your Mum or Dad or brother or sister!

3D Tulip Craft



Create a 3D Tulip picture by following the instructions in this video. Don't worry if you don't have coloured paper- you can colour or paint a sheet of white paper any colour you want! (Press ctrl on the keyboard and click the link to follow) https://www.youtube.com/watch?time\_continue=37&v=oeERIWSbYck&feature=emb\_logo

# Animal newspaper craft

Use newspaper to cut out the shape of the dog/ cat/ shark, add ears/eyes/mouth and any other features using black paper.



# Extra Material

RTÉ School Hub

RTÉ School Hub is an excellent programme on every day at 11am on RTÉ2.

It can also be accessed on RTE Player online (<u>https://www.rte.ie/player/series/rt%C3%A9-home-school-hub/SI0000006854?epguid=IP000065950</u>).

There are lots of fun activities to complete and you can follow the link below to find activities associated with the topics covered throughout the week.

https://www.rte.ie/learn/3rd-and-4th-class/

# Duolingo (<u>www.duolingo.com</u>)

Duolingo is a free language-learning programme. Select 'Irish' as the language you want to learn and 'School' as the reason you want to learn. You will need an adult to help you create

an account. Then, you will need to complete a short placement test but this will only take a few minutes.

#### <u>Timetable</u>

I have included a sample timetable which may help you to structure your days at home. Please note Monday the 4<sup>th</sup> is a Bank Holiday so you do not have to complete work included there, unless you wish to.

· · · ·				
Monday	Tuesday	Wednesday	Thursday	Friday
Mental Maths - 1 Day	Mental Maths - 1 Day	Mental Maths - 1 Day	Mental Maths - 1 Day	Mental Maths - Friday Test
Spellings and Sentences - 1 Box	Spellings and Sentences - 1 Box	Spellings and Sentences - 1 Box	Spellings and Sentences - 1 Box	Planet Maths - 1 Activity
Planet Maths - 1 Activity	Planet Maths - 1 Activity	Planet Maths - 1 Activity	Planet Maths - 1 Activity	Reading Zone - Reading & 1 Activity
Reading Zone - Reading & 1 Activity	Reading Zone - Reading & 1 Activity	Reading Zone - Reading & 1 Activity	Reading Zone - Reading & 1 Activity	Art - Try 1 Activity
F + F - Learn 1 Box Complete 1 Activity	F + F - Learn 1 Box Complete 1 Activity	F + F - Learn 1 Box Complete 1 Activity	F + F - Learn 1 Box Complete 1 Activity	
Science/ Geography work P100-102	Abair Liom - Reading & 1 or 2 Activities	Science/ Geography work P100-102	Abair Liom - Reading & 1 or 2 Activities	
Handwriting - ½ a page	Handwriting - ½ a page	Handwriting - ½ a page	Handwriting - ½ a page	
Additional Activities:	Additional Activities:	Additional Activities:	Additional Activities:	Additional Activities:
Duolingo	Duolingo	Duolingo	Duolingo	Duolingo
RTÉ School Hub	RTÉ School Hub	RTÉ School Hub	RTÉ School Hub	RTÉ School Hub - Friday Quiz
Monday	Tuesday	Wednesday	Thursday	Friday
Mental Maths - 1 Day	Mental Maths - 1 Day	Mental Maths - 1 Day	Mental Maths - 1 Day	Mental Maths - Friday Test
Spellings and Sentences - 1 Box	Spellings and Sentences - 1 Box	Spellings and Sentences - 1 Box	Spellings and Sentences - 1 Box	Planet Maths - check up P156
Planet Maths - 1 Activity	Planet Maths - 1 Activity	Planet Maths - 1 Activity	Planet Maths - 1 Activity	Reading Zone - Reading & 1 Activity
Reading Zone - Reading & 1 Activity	Reading Zone - Reading & 1 Activity	Reading Zone - Reading & 1 Activity	Reading Zone - Reading & 1 Activity	Art - Try 1 Activity
F + F - Learn 1 Box Complete 1 Activity	F + F - Learn 1 Box Complete 1 Activity	F + F - Learn 1 Box Complete 1 Activity	F + F - Learn 1 Box Complete 1 Activity	Maths 3D Shape Activity
Science/ Geography work P103-104	Abair Liom - Reading & 1 or 2 Activities	Science/ Geography work P103-104	Abair Liom - Reading & 1 or 2 Activities	
Handwriting - ½ a page	Handwriting - ½ a page	Handwriting - ½ a page	Handwriting - ½ a page	
Additional Activities:	Additional Activities:	Additional Activities:	Additional Activities:	Additional Activities:
Duolingo	Duolingo	Duolingo	Duolingo	Duolingo
RTÉ School Hub	RTÉ School Hub	RTÉ School Hub	RTÉ School Hub	RTÉ School Hub - Friday Quiz

<u>Note:</u> If you have any queries/questions, or wish to send me samples of the children's work you can email me at <u>thirdclassmscox@gmail.com</u>. I would love to hear from you! I will be in touch by phone again this week. Take care and stay safe. Ms. Cox

# Mr. McHugh's 3rd Class

Scheme of work for Mr. McHugh's 3rd Class

Dear Parents/Guardians. I hope you are all keeping safe and healthy. The following is a suggested scheme of work for the next two weeks for your child to work on at home. (Week 1: May 5th – May 8th. Week 2: May 11th – May 15th).

Maths:

- Complete the next week in Master Your Maths
- Planet Maths

Week 1 :3D Shapes: Pg152-156,

Week 2: Time Pg162 - 165

• Figure It out Pg83, Pg86-88 (If you do not have the book, you can see this page here: https://my.cjfallon.ie/preview/student/1314/88 Enter your name, email and click on parent

• Here are some online games to help you learn more about 3D shapes: https://www.topmarks.co.uk/Flash.aspx?a=activity20 https://www.nctm.org/Classroom-Resources/Illuminations/Interactives/Cube-Nets/

• Here are some online games to help you learn more about Time: https://www.splashlearn.com/time-games https://www.education.com/games/time/

English:

• Week 1: 'Dad, Sam and Blacky' reading Pg101-103, Activities Pg104-105

Week 2: 'Two Games to Make and Play' reading Pg 106-107. Activities Pg 108-109

-Dictionary Work: look up the red words from the stories (this can be done online if you do not have your dictionary

at home)

• Spellings & Sentences: Folens Spellbound Book C and start with Week 27. Do 4 spellings a day and put these spellings into sentences. If you don not have the book at home, it can be accessed through the Folens website (details on how to log in are at the bottom of this scheme of work).

Gaeilge: Here is a list of vocabulary below to help you with the reading and activities for this chapter.

You don't have to do everything, just try to give it your best shot!

• Abair Liom reading:

Week 1 Pg 130 'Conas a bhíonn an aimsir agatsa?'

Week 2 Pg133 Comhrá

• A & B Pg131, D Pg132, F Pg133, G Pg134

• Fuaimeanna agus Focail: Week 1. Aonad 27

Week 2: Aonad 28

History:

• Unit 15 – Christopher Columbus – Read Pg 76-78. Activities Pg 79 Questions A-C

Science:

• Sound Pg78-82 Small World (If you don't have this book home you can access it here https://my.cjfallon.ie/preview/student/4145/85)

PE: There are a range of websites that will help with some PE work at home. These include:

- The Body Coach – Live YouTube lessons at 9am daily.

- Cosmic Kids Yoga

- Go Noodle

- Try to get outside and enjoy the sunny weather as best you can

Tables: Please revise as many as you can. Use the following links to practise: https://www.timestables.co.uk/ https://www.topmarks.co.uk/maths-games/hit-the-button

• Handwriting: All Write Now – do 2 pages each week.

Art: • The website https://babbledabbledo.com/12-easy-art-ideas-for-kids/ has some amazing art works that you can complete at home.

For those who have access to the internet – I would recommend 'Twinkl', as it is a wonderful online resource for sourcing fun games, activities and worksheets across all subjects and class levels. To set up a free Twinkl account, go to www.twinkl.ie/offer and enter the code: IRLTWINKLHELPS.

You can also sign up to Folens for free. This will give you full access to the Planet Maths book we use in class, our handwriting book, English readers, workbooks and spelling books. To set up an account on folensonline.ie, select teacher, fill in a username, email and password and for the roll number use the code Prim20.

If you wish to contact me with any queries, please don't hesitate to email me at shanemchugh8@hotmail.com and I would be more than happy to help.

# 4th Class Mrs. Robbins and Ms. Phillips

# 4/5/20-15/5/20

Email:msrobbins4th@gmail.comEmail:ms.phillips.st.marys@gmail.comEnglish:

• Reading Zone; all children to read:

Unit 30; Fooled by Words Please complete all activities that you are able to do, to the best of your ability. Link here if you don't have the book; https://www.folensonline.ie/home/library/programmes/rz4thegoldenharp/ebook/

Some children may also complete Unit 22; Stone Soup
 <u>Alternatively:</u>
 As some children are now finished the Reading Zone book we have chosen a
 supplementary program called Starlight which can also be found on the Folens
 website.

 Follow this link for the book;
 https://www.folensonline.ie/home/library/programmes/starlight\_4th\_reader/ebook/

Starlight Combined Reader 4th class

Unit 1a; The Race to Space

Please complete all activities that you are able to do, to the best of your ability from either Reading Zone or Starlight.

- Spellings and sentences page 40 week 35- do all sentences in your English Copies As we are now finished the assigned spellings from this book, we have supplemented it with another spelling program. Please see attached your set of 16 spellings for week 2- do all sentences in copy.
- Handwriting books; If have your Handwriting Book, complete four pages. Otherwise, take a paragraph from your book and practice rewriting it using your cursive handwriting.
- A nice website to listen to audio stories is; <u>https://www.worldofdavidwalliams.com/elevenses/</u> David Walliams is releasing an audio story every day.
- If you have a library card you can access e-books on this website; <u>https://www.borrowbox.com/</u>

#### Maths:

 Planet Maths –Unit Operations- Page 152 Link here if don't have book; <u>https://www.folensonline.ie/home/library/programmes/planet-maths4/ebook/</u>

All children complete activities page 152, 153, 154. Page 155 might be challengingsome long multiplication but try your best! There are more activity options at the end of the page.

\*Tips to remember- always complete the brackets first

- don't forget your magic zero in long multiplication
- if you have your copy look back at examples for help

If you are finding long multiplication tricky check out this video on YouTube https://www.google.com/search?q=simple+video+on+long+multiplication+with+magic +zero&rlz=1C1XYJR enIE786IE787&oq=simple+video+on+long+multiplication+with +magic+zero&aqs=chrome..69i57.10090j0j7&sourceid=chrome&ie=UTF-8#kpvalbx=\_BLOqXt2uKsyr1fAPvPOz0AQ23

- Everyone to complete the next two weeks of their mental Maths book. If you don't have one, complete a daily mental Maths challenges here; <u>https://www.topmarks.co.uk/maths-games/daily10</u>
- Revise tables lots of online games such as <u>https://www.topmarks.co.uk/maths-games/hit-the-button</u>

#### Gaeilge:

- Fuaimeanna agus Focail Aonad 27 and 28-pages 82-87 learn spellings and complete 12 sentences for each unit. Link here if you don't have the book; <u>https://www.folensonline.ie/home/library/programmes/fuaimeannaagusfocail-4thclass/ebook/</u>
- Selection of Irish games here <u>https://www.seideansi.ie/rang-a-tri-se.php</u>
- Duolingo <u>https://www.duolingo.com/course/ga/en/Learn-Irish</u>
- Children could also practice their Mé Féin vocabulary, link to Abair Liom here for revision <u>https://www.folensonline.ie/home/library/programmes/abair-liom-4thclass/ebook/</u>

# <u>History</u>

History Unit; Unit 11, The Sage of Leif Erickson page 54
 -Read the unit
 -Complete Activities A, B and C on page 57
 (Additional extra: If you would like, you can write a summary to the story with
 pictures, or write the story in the form of a comic strip)

#### <u>Science</u>

- The Solar System
  - Read pages 98 and 99 and learn all about the solar system
  - complete the solar system fact hunt below
  - create your own planet using the template below.

#### <u>Art</u>

• Lots of possible art ideas around the solar system such as; drawing or painting a planet or the solar system, making your own solar system using different materials and recyclable materials around the home or some mindfulness colouring. We have included some ideas for inspiration below.

# **Freewriting**

• As we know, lots of children in our class love freewriting so why not use our "space theme" to do just that and write your own Space Story. We have included a checklist and some vocabulary to help you.

# <u>PE</u>

- Enjoy the amazing weather and, if possible, get outside to play as much as you can!
- The Body Coach is still running exercise classes each morning- live at 9am. You can watch them on Youtube at anytime.
- Cosmic Yoga on YouTube or GoNoodle are also lots of fun!


# Roots of Empathy (Ms. Phillips class)

Lisa (Charlie's Mum) emailed me a picture of Charlie. She also sent an update of how he has grown, and what he has learned since we saw him last. I would love to email the picture and news to everyone in my class, so you can see how big he is now! Lisa also asked could we all please write a wish for Charlie, for what we hope will happen in his life by the time he is in 4<sup>th</sup> Class. It was due to be our last session with Charlie in June, but she is worried it might not happen and she will miss getting all your beautiful wishes for him. Could you all please email your wish for Charlie to <u>ms.phillips.st.marys@gmail.com</u> and I will add them all together for her. When I get your email, I will have your email address and will be able to send you the picture and note from Lisa.

Try to have fun with your family, baking, cooking, learning a new skill from your parents and try to help them around the house as much as you can! We were delighted to get to speak to lots of parents and children in the last couple of weeks and we are delighted and proud to hear all the great work you are doing. If you have any questions or would like to get in touch our emails are included here. We are looking forward to seeing you all soon ©

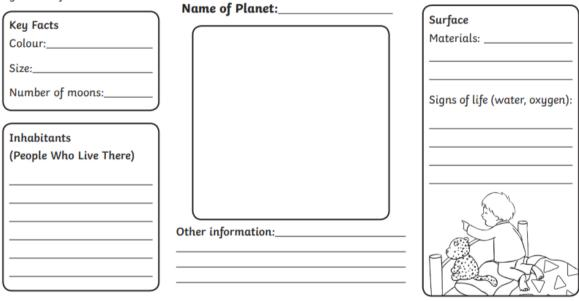
openinge	0			ા નાચર	6	0	2
oil	soil	spoil	coil	coins	noise	moist	choice
boil	f <mark>oi</mark> l	toilet	j <mark>oi</mark> n	point	av <mark>oi</mark> d	voice	p <mark>oi</mark> son
•							
<b>6.</b> 12 + 24		<b>7.</b> 2573 + 3198		3728 4593	<b>q.</b> 485 + 298		6785 + 1947
11. 30		<b>2.</b> 2739	13.		<b>14.</b> 549		2809
+ 45	588	+ 6857	+	5378	+ 392	8	+ 5766
<b>16.</b> 5 – 2	938 <b>1</b> 527	1 <b>7.</b> 6843 – 2586		8937 2469	<b>19.</b> 785 - 376		9725 - 3786
<b>21.</b> 6	357 <b>2</b>	<b>.</b>	23.	9435	<b>24.</b> 754	+2 <b>25</b> .	5208
- 2	436	<u>- 2538</u>	=	3864	- 586	59	<u>– 2935</u>
	48 8	<b>17.</b> 39 × 4	18.	67 × 5	<b>19.</b> 7 ×		84 × 9
_	_					_	
	87	<b>22.</b> 96	23.	98 × 8	<b>24.</b> 7		60 × 7
-		12				-	

Spellings and sentences for week 2



🛞 🔆 Design a Planet 🔆

You have discovered a brand new planet! Complete an astronaut report to send to Mission Control about what you have found.



twinkl


visit twinkl.com

# Solar System Fact Hunt

Use books, the Internet or the Solar System Fact Cards to find the answers to the following questions.



Which planet orbits closest to the Sun?	Which planet has the highest maximum temperature?
Which planet's atmosphere contains the highest percentage of carbon dioxide?	How much bigger is Earth than Mars?
Which planet has the shortest day?	Which planets are made of gas?
Which planet has the most moons?	What is the Earth's atmosphere made mostly of?





- 1. Blow up **balloon** and place in a large bowl for stability. ...
- 2. Dip newspaper strips into glue mixture and **papier-mache** 3 layers of newspaper onto **balloon**. ...

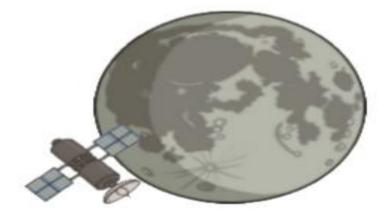


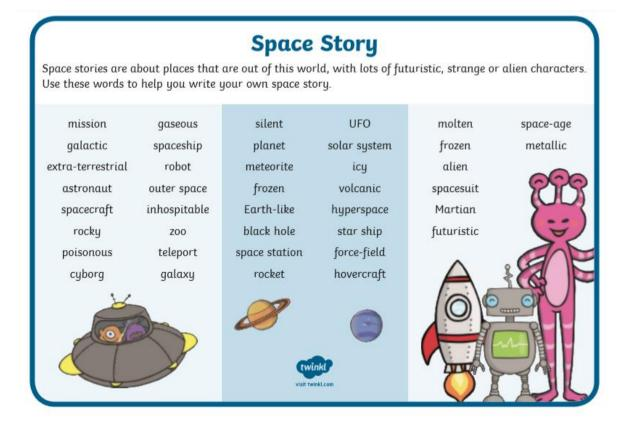


# **Space Story Writing Checklist**

Did I include	Did	1	ind	lude	
---------------	-----	---	-----	------	--

- a futuristic setting of a place in space?
- a main character like an astronaut or alien who has a problem?
- adjectives to describe characters and places, e.g. the slimy, green alien; a mysterious, blue planet?
- a mysterious ending?





# 5th Class Suggested Activities 5th-15th May 2020

Hi Everyone,

It was great getting to talk to so many of you last week and we were sorry to miss some of you. However, we will try you again this week. We will be calling off a private number so please keep this in mind. If you have a new number or didn't receive a voicemail please contact us through the email addresses at the bottom of the document.

# English

- Writing Every day/ second day write a one page diary entry about what you got up to. We are living through History and this will be great to look back on in the future. Some questions to help you:
  - □ What did you do today?
  - □ What did your parents/ siblings do? Anything different to you?
  - U Were you talking to any of your classmates? What are they up to?
  - Did you bake/ cook anything? Write out the recipe.
  - □ How do you feel today?
  - □ Make a prediction as to when we will be back to school.
  - U What will be the first thing you will do once we are back to normality?
  - U Watch the news and write down some pieces of information.
  - Did you watch a movie? Write a review on it,

# Reading

- Reading Zone: Call of the Sea Unit 28: "Go Bananas" Complete all activities https://www.folensonline.ie/home/library/programmes/rz5-callofthesea/ebook/
- 2. Continue reading a novel (at least 30 minutes per day). If you don't have a novel at home please tune into the author David Walliam's daily audio story at <a href="https://www.worldofdavidwalliams.com/elevenses/">https://www.worldofdavidwalliams.com/elevenses/</a>.
- Handwriting Complete 2 copy pages of your best cursive handwriting. Re- write a passage from your reading zone or any book into your English copy.
- Spellings: Learn the following spellings (Week 2, pages 6 & 7) and pick any 10 to write sentences or complete some of the activities in the book <u>https://my.cjfallon.ie/preview/student/1382/8</u>

# Irish

- Complete the comprehension sheets (Lth 5 8): https://my.cjfallon.ie/preview/student/16879/15
- Write "An Aimsir Fhásitineach Briathra Rialta An Chéad Réimniú" Glan agus Caith (Abair Liom Lth 84) into your Irish copy/ Complete Lth 84 Activity G: <u>https://www.folensonline.ie/home/library/programmes/abair-liom-5th-class/ebook/</u>.

(This activity may have been completed by some pupils already, but please repeat it again as a revision activity).

- Mrs. Dillon's Class Link to Duolingo: <u>https://www.duolingo.com/o/vjjbqr</u>
- Mrs. Murphy's Class Link to Duolingo: Please go to **join.duolingo.com** and enter the code **RMUAFA** when prompted. Please try to work through the assignments on this page. I will track your progress and see your completed assignments.

#### Maths

- Master Your Maths: Complete the next two weeks. If you don't have the book, you can find it on CJ Fallon <u>MyCJFallon</u> (Print off the page or write down the answers in your copy)
- Planet Maths: Topic 24 Weight (Pg 152 156) <u>https://www.folensonline.ie/home/library/programmes/planet-maths5/ebook/</u> Online interactive activity based on measurement and weight; <u>http://flash.topmarks.co.uk/4769</u>

• Online interactive activity converting grams to kilograms. <u>https://content.folensonline.ie/programmes/PlanetMaths/PM5/resources/activities/pm</u> <u>5c\_153/weight.html</u>

• Tables: Revise all your division tables - <u>https://www.multiplication.com/games/division-games</u>

# History

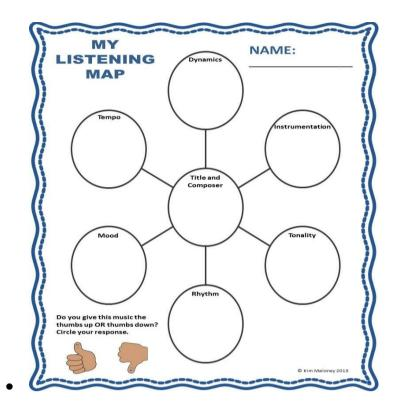
- The Great Famine -Part 1 Unit 16 p.76
   <a href="https://my.cjfallon.ie/preview/index/7425/78">https://my.cjfallon.ie/preview/index/7425/78</a>
- Read the chapter and complete all activities on p.76.
- More information can be found here <a href="https://kids.kiddle.co/Irish\_Potato\_Famine">https://kids.kiddle.co/Irish\_Potato\_Famine</a>. You can also search more videos and articles on the topic of The Famine safely using this website.

# **Geography & Science**

Famine-Unit 17 p,94
 <u>https://my.cjfallon.ie/preview/index/7424/96</u>
 Read the chapter and complete all activities on p.96 and p.98

#### Music

- Listen to 'Carnival of The Animals' Camille Saint-Saëns
   <u>https://www.youtube.com/watch?v=1L993HNAa8M</u>
- Complete the worksheet below on a page as you listen to the music.



# Art

- Spring Season Scenery Drawing Using Perspective. <u>https://www.youtube.com/watch?v=uSlg2pCOK8I</u>
   Use the above video as a pause and play guide to help you to draw a spring scene.
   Colour in using materials of your choice!
- Mrs. Dillon would love to see some of your Artwork uploaded to your Portfolio in Class Dojo Email her to set you up, if you haven't already done so
- Mrs Murphy's Class can email photos of their artwork to me at the email address below if they wish!

#### PΕ

- Joe Wicks aka The Body Coach has launched 10 minute online videos for children called 'PE With Joe'. You can access a video per day on his Youtube channel 'The Body Coach TV'.
- There are also 10 minute workouts available on <a href="https://rtejr.rte.ie/10at10">https://rtejr.rte.ie/10at10</a>

# Religion

• May is the month of Mary. Learn about how to create a May altar in your home this year.

https://www.twinkl.ie/resource/roi-re-3-creating-a-may-altar-powerpoint

• There is also a template that you can use to create your own prayer to Mary to include on your altar.

<u>https://www.twinkl.ie/resource/roi-t-208-prayer-template-my-prayer-to-mary-our-mother</u> \*\*Remember, Twinkl accounts are free to use for parents and students during this time; please go to <u>www.twinkl.ie</u> to register to access the above links.\*\*

#### SPHE

• Daily guided children's meditations are available to view here; <u>https://insighttimer.com/meditation-topics/kids-meditation</u>

• Media Studies

Watch these videos:

1.<u>https://www.safefood.eu/Education/Primary-(ROI)/MediaWise/What is the media 5 6.aspx</u> 2.<u>https://www.safefood.eu/Education/Primary-(ROI)/MediaWise/The\_message\_5\_6.aspx</u> 3.<u>https://www.safefood.eu/Education/Primary-(ROI)/MediaWise/Who\_is\_the\_Target\_5\_6.aspx</u> 4.<u>https://www.safefood.eu/Education/Primary-(ROI)/MediaWise/Medias\_influence\_5\_6.aspx</u>

Complete this activity;
 <u>https://www.safefood.eu/SafeFood/media/SafeFoodLibrary/MediaWise/download/5-6/topic-1/MediaWise-5th-6th\_Activity1-2.pdf</u>

# How to access Folens books online

Parents can follow the steps below to get access:

- 1. Go to FolensOnline.ie and click register
- 2. Select Teacher
- 3. Fill in a username, email and password
- 4. For Roll Number use the code: Prim20

#### Twinkl:

 For parents who wish to access extra resources to support their child's learning, <u>www.twinkl.ie</u> are offering free parent trials for the duration of the Covid-19 school closures.

# Teacher Email Addresses:

- Mrs Murphy mrsmurphy5thclass@gmail.com
- Mrs Dillon- mrsdillons5thclass@gmail.com

#### Mrs. Dillon's QR Code for Class Dojo



#### **Student instructions:**

- 1. Open ClassDojo app or website: dojo.me
- 2. Click "Use QR Code", OR tap "I'm a student" on the app
- 3. Scan DojoCode to join class

Ms. Croghan's Sixth Class - Week beginning Monday 20th April 2020

# Ms. Croghan's Sixth Class - Week beginning Tuesday 5th May 2020

Hello everyone, hope you are all safe and well. This week could you do the following:

Maths: Keep working through Master Your Maths (available for free on CJ Fallon website) (If you're finding Master Your Maths 6 too tricky to do by yourself it is ok to do a page from Master Your Maths 5 or 4 instead, just write what book and what page on top of your work)

Happy to see most of you are set up on Mangahigh now, there will be a new set of assignments on directed numbers up for everyone this week. If you haven't e-mailed me for your log in details yet, get in touch as soon as you can. If you cannot do your maths online could you please work through the chapter on **directed numbers** (page 136) Planet Maths (do what you can). Practice your 6X tables each day.

English: Continue with next story on Reading Zone (Unit 27)

- Irish: Cula4 have loads of short cartoons online. Please watch one each day! I know many of you don't have your Abair Liom at home so I have a page of phrases and spellings below for you to learn off. Knowing these will be a big help next year.
- SESE: Small World Geography and Science (available for free on CJ Fallon website) Unit 13 – The Moon

Read through this chapter during the **fortnight**, complete activities in copy. THERE IS A LOT IN THIS CHAPTER, SO YOU HAVE TWO WEEKS TO COMPLETE IT ALL!

- Art: Page 78, Part C in small world.
- PE: Search "The Body Coach TV" on youtube. He has a series called "P.E. with Joe", try do one episode every day. Get your family involved if you can ☺ <u>https://www.youtube.com/results?search\_query=pe+with+joe</u>

**RTÉ School:** Tune into RTÉ 2 each day at 11am to see RTÉ School! If you can't see it live it will be available on RTÉ player later on in the day.

If you want to learn a new skill that will really help you in secondary school, create an account on typing.com and learn how to type on a laptop or computer!

My e-mail is <u>misscroghan@gmail.com</u>, get in touch for your maths log in details or if you need help with any of the work. I will be giving each of you a phone call during the week to see how you are getting on, so talk to you then.

All the best,

Ms. Croghan

# Ms. Croghan's Sixth Class - Week beginning Monday 11th May 2020

This week could you do the following:

Maths: Keep working through Master Your Maths (available for free on CJ Fallon website) (If you're finding Master Your Maths 6 too tricky to do by yourself it is ok to do a page from Master Your Maths 5 or 4 instead, just write what book and what page on top of your work)
 MANGAHIGH – new set of assignments on number rules. If you cannot do your maths online could you please work through the chapter on number rules (page 165) Planet Maths.
 Practice your 5X tables each day.

English: Continue with next story on Reading Zone (Unit 28)

- Irish: Cula4 have loads of short cartoons online. Please watch one each day! Learn off Seachtain 2 Phrases and spellings.
- SESE: Small World Geography and Science(available for free on CJ Fallon website) Unit 13 – The moon

Read through this chapter during the week, complete activities in copy.

**Religion:** I know it is disappointing that the confirmations have been postponed. We can still look forward to it and spend time preparing for it, this week I want you to write down what name you might like to take and a paragraph on why (remember, a person who has inspired you in some way).

PE: Search "The Body Coach TV" on youtube. He has a series called "P.E. with Joe", try do one episode every day. Get your family involved if you can 😊 https://www.youtube.com/results?search\_query=pe+with+joe

RTÉ School: Tune into RTÉ 2 each day at 11am to see RTÉ School! If you can't see it live it will be available on RTÉ player later on in the day.

If you want to learn a new skill that will really help you in secondary school, create an account on typing.com and learn how to type on a laptop or computer!

My e-mail is <u>misscroghan@gmail.com</u>, get in touch if you need help with any of the work.

All the best, Ms. Croghan

# Phrases to learn

Seachtain 1 (week 1)

#### Seachtain 2 (week 2)

Gaeilge	Béarla	Gaeilge	Béarla		
Cén sórt aimsire atá ann inniu?	What is the weather like today?	Cén sórt aimsire atá ann inniu?	What is the weather like today?		
Tá an aimsir inniu. / Tá sé	The weather is today. / It is 	Tá an aimsir inniu. / Tá sé	The weather is today. / It is		
Cén sórt lae atá ann?	What sort of day is it?	Cén sórt lae atá ann?	What sort of day is it?		
Lá atá ann.	It is a day.	Lá atá ann.	It is a day.		
Tá sé ag dul i bhfeabhas / ag dul in olcas.	It is getting better / worse.	Tá sé ag dul i bhfeabhas / ag dul in olcas.	It is getting better / worse.		
Tá sé fós.	It is still	Tá sé fós.	It is still		
Beidh / Ní bheidh amárach.	It will be / will not be tomorrow.	Beidh / Ní bheidh amárach.	It will be / will not be tomorrow.		
Tá súil agam go mbeidh sé amárach.	I hope it will be tomorrow.	Tá súil agam go mbeidh sé amárach.	I hope it will be tomorrow.		

#### Seachtain 1 Seachtain 2

# SPELLINGS

U	_	_	_	 ν.	Ś

Gaeilge	Béarla	Gaeilge	Béarla		
sioc	frost	álainn / deas	lovely / nice		

leac oighir	ice	drochlá	bad day
fuar	cold	ag taitneamh	shining
grianmhar	sunny	ag spalpadh anuas	beating down
scamallach	cloudy	ag cur báistí / fearthainne	raining
fliuch	wet	ag séideadh	blowing
tirim	dry	ag cur sneachta	snowing
gaofar	windy	ag plúchadh sneachta	snowing heavily (blizzard)
ceomhar	foggy	stoirm	storm
grian	sun	fiáin	wild
scamall	cloud	toirneach	thunder
báisteach	rain	tintreach	lightning
gaoth	wind	tornádó	tornado

#### <u>Ms. Browne's 6<sup>th</sup> Class</u> <u>Ms. Browne's 6<sup>th</sup> Class</u> Classwork Schedule for 05/05/2020 – 15/05/2020

Gaeilge:

Abair Liom: Aonad 16 (leathanach 114) – An Ghaoth Read and complete activities on Pages 114 – 123. \*(See accompanying pages for assistance with translation). Learn the spellings in <u>Units 1 & 2 Ceartlitriú 6 (Pages 1-6).</u> Complete all activities in these units (Pages 1-6). \*(See accompanying pages for assistance with translation).

English:

<u>Read Unit 29: "An Accident at the Power Station " - Reading Zone (Pages 141-144)</u>. <u>Read Unit 30: "The Conger Eel" – Reading Zone (Pages 147-150).</u>

Complete activities A-G based on these units (Pages 145-146 & 151-152).

English Spellings: Units 4 & 5 <u>\*(See accompanying worksheets for list of spellings and</u> <u>complete activities 1-10 only). Learn the list words for spellings – not the revision</u> <u>words).</u>

Complete the English Grammar Revision Sheets – Days 121 – 130 & 131-140 and 141-150. **\*(See accompanying pages).** 

Maths:

Master Your Maths 6: Complete Weeks 19 & 20 Monday – Friday (Pages 42,43,84) and (Pages 44,45,85).

Revise 9 times division tables. <u>Planet Maths: Topic 23: The Circle - Pages 141-144</u> <u>Topic 26: Weight – Pages 160-163</u>

<u>History:</u> <u>Unit 14: The Irish Language – Small World Pages 76-79</u> Read and complete activities A and B on Page 79

# <u>Geography/Science:</u> <u>Unit 16: Transport – Small World Pages 89-93</u> Read and complete questions 1-6 on Page 91 and Q.A 1-7 on Page 93 (<u>No need to write</u> <u>the questions - answers only).</u>

\*Should you have any queries regarding the above work, or if additional work is required, e-mail: 6thclassschoolwork@gmail.com.

# Abair Liom – Page 114

# An Ghaoth (The Wind)

# Dán (Poem): Chuala mé an Ghaoth (I heard the Wind) - by Colm McLoughlin

I heard the wind, Hitting the window, Knocking on the doors, Blowing the leaves.

I heard the wind, Swinging the tree, Knocking the tiles, Down from the roof.

I heard the wind, The whole night long, Blowing the rain, Through the air.

#### A. <u>Answer the questions</u>

- 1. What is the title of the poem?
- 2. Who wrote the poem?
- 3. What does the wind do to the tiles?

4. Finish the sentence: The poet heard the wind blowing the \_\_\_\_\_.

#### B. True or False

- 1. The poet heard lightning and thunder.
- 2. The wind was swinging the tree.
- 3. The poet heard the wind the whole day.
- 4. It was raining.

<u>Abair Liom – Page 115</u> <u>Dán (Poem): The Song of the Wind – by Patrick Dineen</u> I am running, Over and back, In country and on the sea, Without tiredness.

> My voice is loud outside, In the dark night, Everywhere.

I catch the boat and the ship, Over on the sea easily.

I was on the mountain before, Outside blowing strongly.

#### C. Answer the questions

1. What is the title of the poem?

- 2. Who wrote the poem?
- 3. What kind of weather is spoken about in the poem?
- 4. What does the wind catch?

#### D. True or False

- 1. The wind is blowing on the sea.
- 2. The wind has a quiet voice.
- 3. The wind catches a boat.
- 4. The wind blows on the mountain now and again.

# Abair Liom – Page 116

# E. Comhrá (Conversation)

Síofra: Wasn't the storm last night terrible? I couldn't go to sleep.

Magda: I looked out during the night and all of the trees were swinging, from side to side. It was lashing rain, also.

Síofra: I heard it. The wind was blowing the rain against my windows.

Magda: And what about the lightning and thunder? I nearly screamed. Did your electricity go?

Síofra: It did. I wasn't able to do anything this morning.

Magda: Did you hear about Salthill?

Síofra: I didn't hear. What happened?

Magda: The road is completely underwater.

Síofra: Really? And I heard that a tree fell on O'Neill's house. The roof is destroyed.

Magda: I hope that nobody was hurt.

Síofra: I think that they are all safe.

Magda: Thank God. It is wild out there still.

Síofra: I hope that the weather will be kinder tomorrow.

# F. <u>Did you hear about....?</u>

Did you hear about the city of Galway? There was a terrible storm there last night. People were able to hear the wind the whole night.

\*More than 30cm of snow fell.

\*There was a forest fire there.

\*It rained heavily for the whole week.

\*An earthquake happened there yesterday.

#### \*Using these four sentences, complete sentences 1-4.

- 1. Did you hear about Sumatra in Indonesia? <u>An earthquake happenened</u> <u>there yesterday.</u> People in Singapore were able to feel the aftershock.
- 2. Did you hear <u>about</u> Scotland? <u>More than 30cm of snow fell</u>. People were not <u>able to</u> use the roads because they were covered in snow.
- 3. Did <u>you hear about</u> the city of Cork? <u>It rained heavily for the whole week</u>. People were not <u>able to</u> go out because the roads were under water.
- 4. <u>Did you hear about</u> Victoria in Southern Australia? <u>There was a forest fire</u> <u>there</u>. People were not able to extinguish it for two weeks.

Abair Liom – Page 117

# H. Finish the sentences

- \*The sun was shining high in the sky. \*go láidir=strongly \*go dian = working hard/diligently \*go trom= heavily \*go geal=brightly
- \*go ciúin=quietly
- \*go tapa=quickly
- \*go héasca=easily

\*go tobann=suddenly

1. I heard the wind blowing strongly during the storm.

2. The fire brigade worked hard/diligently, to extinguish the forest fire.

3. There were no clouds in the sky last night and I saw the stars shining brightly.

4. The electricity went <u>suddenly</u> during the night.

5. The children didn't know that it was snowing because the snow fell <u>quietly</u>.

6. The ground was soaking this morning because it was raining <u>heavily</u> the whole night.

7. The strong wind knocked the trees <u>easily</u>.

8. The snow went <u>quickly</u>, when the sun came out.

# Abair Liom – Page 118

I. Briathra (Verbs): An Aimsir Fháistineach (The Future Tense) – Briathra Neamhrialta (Irregular Verbs). \*Tabhair (to give) Tabharfaidh mé = I will give Tabharfaidh tú= You will give Tabharfaidh sé/sí = He/She will give Tabharfaimid= We will give Tabharfaidh sibh= Ye will give Tabharfaidh siad = They will give An dtabharfaidh....? Will....give? Tabharfaidh..../ Ní thabharfaidh....= ....will give / ....will not give.

<u>\*Tar (to come)</u>

Tiocfaidh mé= I will come Tiocfaidh tú= You will come Tiocfaidh sé/sí= He/She will come Tiocfaimid= We will come Tiocfaidh sibh= Ye will come Tiocfaidh siad= They will come An dtiocfaidh....? Will....come? Tiocfaidh..../Ni thiocfaidh....= ....will come/....will not come.

# Abair Liom – Page 118 (continued)

\*<u>Téigh (to go)</u> Rachaidh mé= I will go Rachaidh tú= You will go Rachaidh sé/sí= He/She will go Rachaimid= We will go Rachaidh sibh= Ye will go Rachaidh siad= They will go An rachaidh....? Will....go? Rachaidh..../Ní rachaidh....= ....will go/....will not go

1. <u>He will give</u> me a lift tomorrow, because it will be raining.

- 2. <u>I will come home, Mum, straight after school.</u>
- 3. <u>They will go</u> to the beach tomorrow, if it is sunny.
- 4. I hope that the sun <u>will come</u> out tomorrow.
- 5. <u>We will go out to make a snowman.</u>
- 6. <u>I will give</u> ye help , to repair the tiles on the roof.
- 7. Will the teacher give us homework tonight, do you think?
- 8. <u>They will go home quickly</u>, if it starts raining.
- 9. <u>She will not go</u> to sleep tonight, if she is afraid of the thunder.
- 10. Will ye go home before or after the game?
- 11. Will you give that book to me, when you have read it?
- 12. <u>Dad will come home from work early tomorrow and we will go to the cinema</u> together.

#### Abair Liom – Page 119

\*Faoi about / under fúm= about me fút= about you faoi= about him fúithi= about her fúinn= about us

- fúibh= about ye fúthu= about them
  - J. 1. There was a storm last night and everyone was talking <u>about her</u> this morning.
- 2. Tafaí stayed under the table, during the storm.
- 3. My Mum started asking me questions about you.
- 4. I have heard a lot of stories about ye.
- 5. Don't be making fun <u>of us</u>, we are doing our best.
- 6. I slipped on ice and Liam started laughing at me.

7. There was a paragraph <u>about David</u> in the local newspaper, when he won the Art competition.

8. The tight rope man fell at the circus. He wasn't injured because there was a soft mat <u>under him</u>.

K. The sounds "m" and "mh"

Stoir\_= a storm Grian\_\_ar= sunny Sca\_allach= cloudy

Foirgnea\_\_= a building

Tá súil aga\_ go \_beidh an ghrian ag taitnea\_\_ a\_árach = I hope that the sun will be shining tomorrow.

Beidh an tala\_\_ fliuch ar \_aidin, \_ar tá sé ag cur báistí go trom= The ground will be wet in the morning, because it is raining heavily.

# Abair Liom – Page 120

Μ.

Read the plan and finish the poem about the wind.

(Use the words provided to fill in the blank spaces).

# An Ghaoth

<u>Láidir, ard, fuar,</u> Ag <u>séideadh</u> go <u>hard</u>, Nó ag <u>séideadh</u> go <u>trom</u>, Cosúil le <u>duine ag cnagadh ar an doras.</u>

> Duilleoga ag damhsa, Fuinneoga ag bualadh, Crainn ag luascadh, Báid ag seoladh.

Bíonn sí ann <u>go minic,</u> I <u>rith an Fhómhair agus an Gheimhridh</u>. Cad é? <u>An Ghaoth</u>.

<u>Abair Liom – Page 121</u> N. Read the plan and finish the poem about the rain.

(Using the words provided to fill in the blank spaces). (Use the example of the poem about the wind to plan the poem out).

# Abair Liom – Page 122

<u>Súil Siar C</u> <u>\*Rewrite this conversation into your Irish copy.</u> A. Briathra (Verbs) – An Aimsir Fháistineach (The Future Tense). Niamh: Ar chuala tú an réamhaisnéis? <u>Beidh</u> sé fiáin amárach.

Síofra: Bhuel, ní <u>rachaimid</u> go dtí an pháirc, mar sin.

Niamh: Ó, tá plean agam! Rachaidh mé go dtí do theach agus <u>féachfaimid</u> ar fhíseán ar line.

Síofra: Smaoineamh maith! Imrímid an cluiche ríomhaire nua freisin.

Niamh: <u>Gheobhaidh</u> mé m'airgead póca ó mo Mham amárach. <u>Ceannóidh</u> mé bia blasta dúinn sa siopa.

Síofra: Go hiontach! Tá plúr, siúcra, im agus uibheacha agam anseo. <u>Déanfaimid</u> borróga freisin.

Niamh: Eum! <u>Íosfaimid</u> iad agus scannán na seachtaine ar siúl.

Síofra: Smaoineamh maith eile, a Niamh.

Niamh: Ba mhaith liom m'fháinní cluaise nua a thaispeáint duit. <u>Caithfidh mé</u>amárach iad.

Síofra: <u>Cuirfidh mé</u> mo chuid gruaige i mo stíl nua chun é a thaispeáint duit freisin.

Niamh: Seolta! An dtiocfaidh mé timpeall a dó a chlog?

Síofra: Foirfe! Feicfidh mé amárach thú!

# B. Grammar: Match and answer the questions

- \*Match the question word with the correct question.
- 1. Cé hé an duine is sine i do theaghlach?
- (Who is the oldest person in your family?)
- 2. Cad = what
- 3. Cá = What
- 4. Cathain = when
- 5. Cén = what
- 6. Cén fáth = why

A bhíonn do bhreithlá ann = is your birthday

A úsáideann tú chun féachaint ar fhíseán ar line = do you use to watch videos online. Sórt aimsire is fearr leat = kind of weather do you prefer

A mbíonn dóiteán foraoise ann go minic san Astráil = are there often forest fires in Australia

Háit in Éirinn a bhfuil Baile Átha Cliath = place in Ireland is Dublin

<u> Abair Liom – Page 123</u>

#### C. An Ceann Corr (The Odd One Out)

vest	t-shirt	skirt	jumper
kilt	kimono	jumper	sari
rings	handbags	earrings	bracelet
wool	animal skins	cotton	glass
terrible	lovely	nice	elegant
laptop	smartphone	speakers	tablet
sad	nervous	satisfied	angry
sunny	cold	wet	windy
snowballs	umbrella	snowman	skating

# Ceartlitriú 6 – Aonad a hAon – Leathanach 1

<u>An Luan</u> ochtar = eight people triúr = three people seisear = six people

#### An Mháirt

deartháir = a brother deirfiúr = a sister ficheall = chess

#### An Chéadaoin

pictiúrlann = cinema scannán = film/movie monarcha = factory

#### An Déardaoin

siúlaim = I walk níos sine = older níos óige = younger

#### <u>Page 2</u>

Q.B Scríobh an chéad litir = Write the first letter Scríobh an litir deireanach = Write the last letter Cé mhéad guta = How many vowels Cé mhéad consain = How many consonants Cé mhéad siolla = How many syllables Q.D. Scríobh na litreacha atá in easnamh = Write the missing letters Q.C &E. Scríobh an freagra ceart = Write the correct answer Q.F. Cuir na focail seo in ord A,B,C. = Put the following words in alphabetical order

> <u>Ceartlitriú 6 – Aonad a Dó – Leathanach 4</u> <u>An Luan</u> margadh bia = a food market stalla éisc = a fish stall stalla feola = a meat stall

> > <u>An Mháirt</u> stalla glasraí = a vegetable stall stall torthaí = a fruit stall liamhás = ham

### An Chéadaoin

cairéid = carrots anraith = soup cáis = cheese

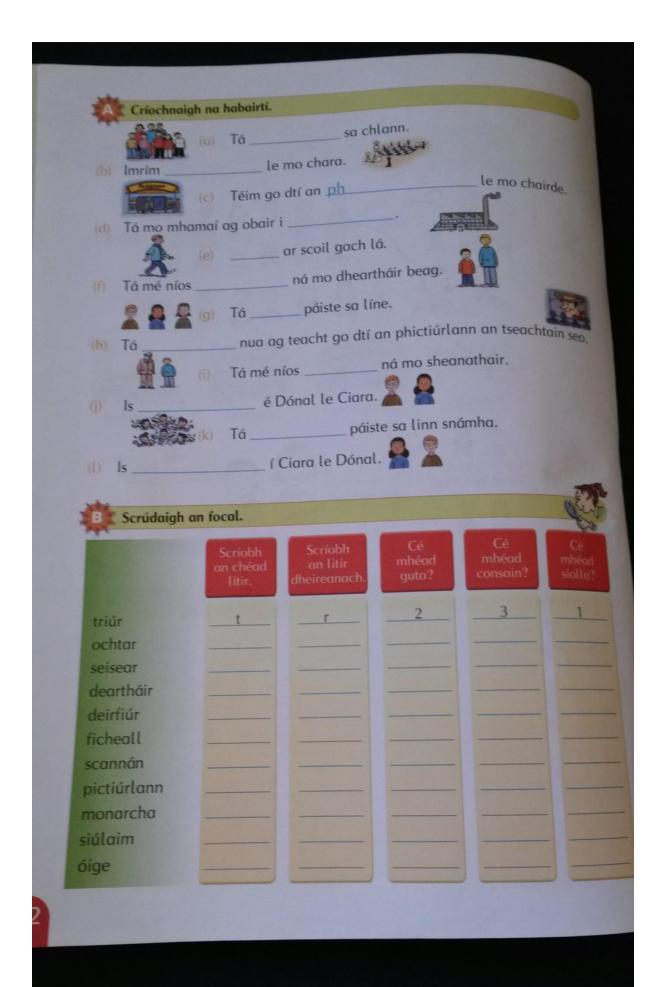
#### An Déardaoin

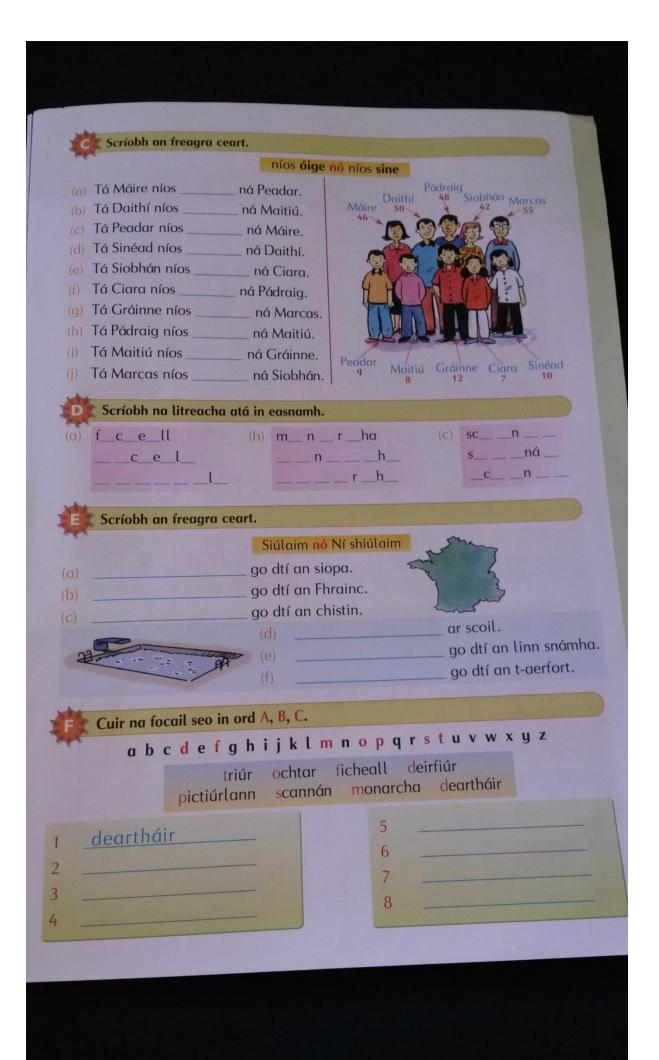
an t-airgead = the money chuaigh siad = they went cheannaigh siad = they bought

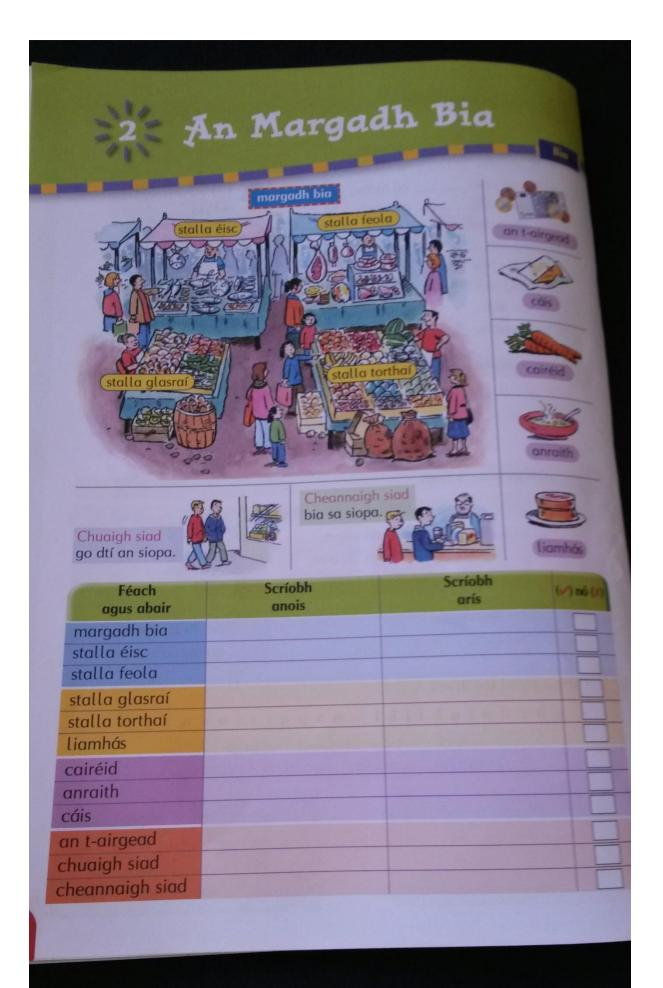
## <u> Page 6</u>

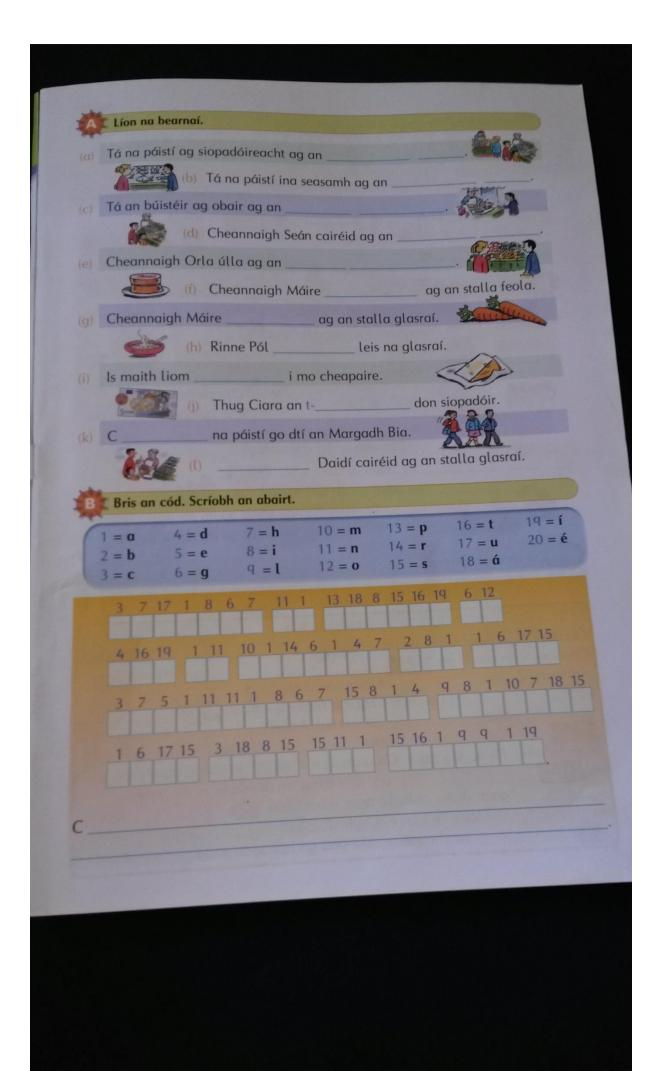
Q.E. Críochnaigh an scéal = Finish the story \*Fill in the missing words, using the pictures to complete the story.

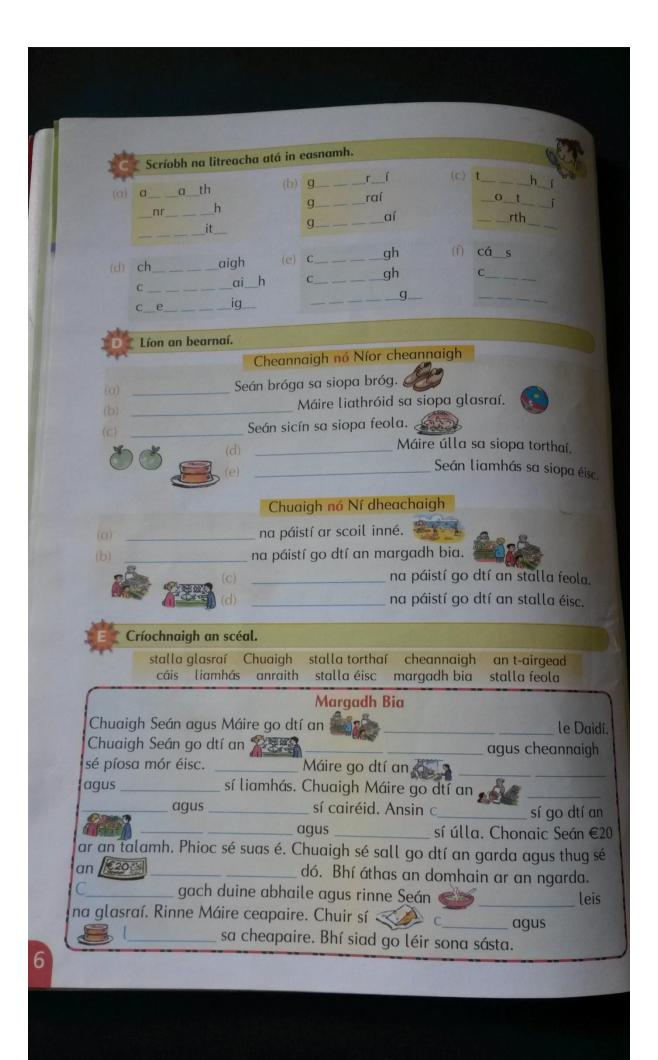




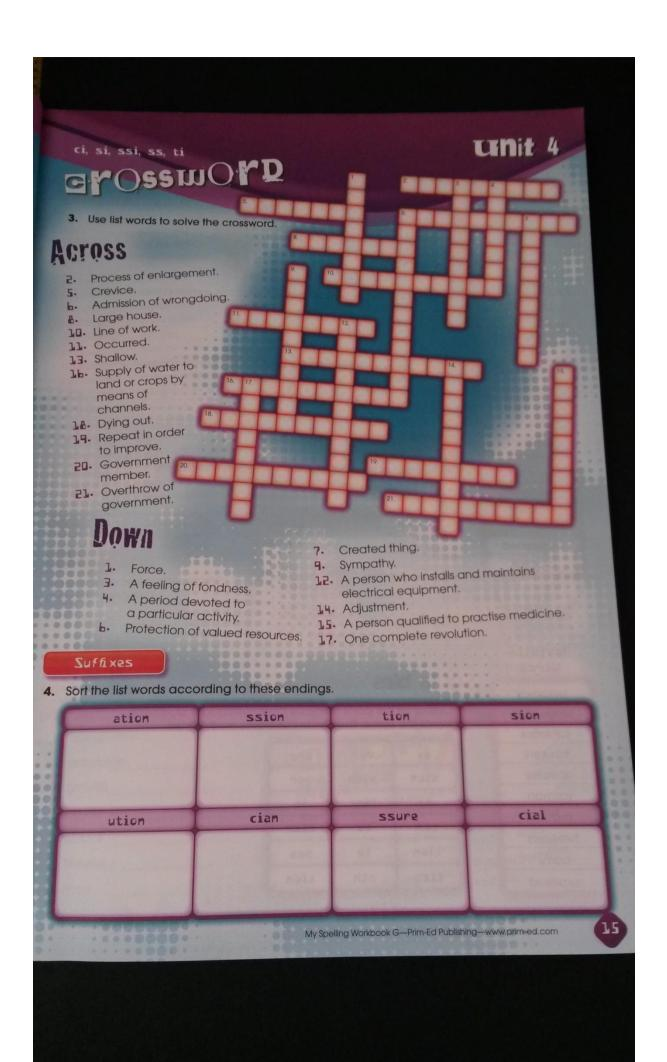




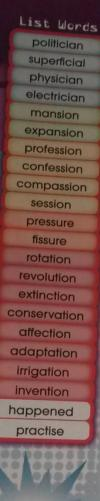




un	)it 4				ssi, ss, <sub>tj</sub> T D	
	List Words	Practise	Practise			1
	politician				-	
10	superficial					
	physician				-	1
2	electrician			-+	-	1
1	mansion			-+-		-
F	expansion			-+		-
æ	profession	+		-+		-
200	confession			-+		
Chan	compassion		an arrest of	-+	-	-
KWM	session pressure		CON STREET	-+		-
KI)	fissure	-	CI STATE STATE	-+		-
-	rotation	1	Constanting of	-+		-
1250	revolution	Contraction of the local division of the loc		-		-
	extinction	1				-
	conservation	Constant of the local division of the local	CONTRACTOR OF		+	-
57	affection	1		-		
110)	adaptation	1		-		
	irrigation			Section 1	-	
		1				
	invention					
100 ···	happened			Constant of the second		
	practise	S.C.M.		COLUMN TO	ROLANDO	7 5
issing V	owels					
Fill in the	missing vowels fr	om these list words.				
		A CONTRACTOR OF CONTRACTOR		(1) vt	nct	n
a)nv.	ntn	(e)dpt	+	(i) XT.	1 +	n
b) pl.	<u>t</u> cn	(1)	n		lt	
	gn	(F) sss	)	(k) pr	cts	
c) II		(g) sprfc	2 1		-	n
d)l	n	(h) prfss		(1) ph	ysC	
and the second second		pr	·n			
A CARE OF						
all Wor	ds					
	and the second se	tain these small word	S.			
rite the lis						
		(b) man		(c) act		
) pen .		(b) man (e) it				



# Unit 4



Revision

Words

pyjamas

binoculars

athletics trousers species salmon moose tweezers carry surprised

16

roc	freading	that have been incorre	ectly spelt.
Circ	cle the list or r vrite the sente	evision words that have been incorre onces correctly. lektrshian several days to rewire the r	nanshon.
(a)	It took the i		
(b)	Despite the extinshon.	work on conserfashon the samon in	that river face
(c)	We put pres afletics club	shure on the politishin to change his o.	views on our

#### Sentences

6. Write each of these list or revision words in a sentence.

(a)	binoculars	
(b)	rotation	
(c)	expansion	
d)	superficial	
		A

OM

# Syl la bles

- y la ples
- 7. Colour all the parts of the six three-syllable list or revision words the same. Then write the words on the lines.

ex	ven	phy
sion	sion	pan
si	tinc	in
com	ex	cian
tion	le	pas
tics	ath	tion

My Spelling Workbook G-Prim-Ed Publishing-www.prim-ed.com

ci, si, ssi, ss, ti



Find the list and revision words in the word search.

politician physician mansion profession compassion pressure rotation extinction affection irrigation happened pyjamas athletics species moose carry

superficial electrician expansion confession session fissure revolution conservation adaptation invention practise binoculars trousers salmon tweezers surprised

unit 4 d n Ь a 5 C n a e 0 d 0 t d u 0 0 n t n n m n e t p u n p u a 0 h h V a C 0 n t r 0 m p 5 n b e k a r Z r e 5 m u V 0 5 0 5 Ь a u 5 a 9 9 5 5 5 5 0 9 e 9 9 e 0 n p n 0 r 9 n t u m h P Ь 9 n 5 0 9 0 Z m e h k h n n 0 e 0 d n 9 Base Words 10. Write th

#### Synonyms

Write a list or revision word with a similiar meaning.

(a)	doctor	
(b)	sympathy	
(c)	creation	
(d)	astonished	····· ¾
(e)	alteration	
(f)	occupation	٦
(g)	admission	
(h)	growth	
(i)	house	
(j)	official	
(k)	transfer	
(1)	force	

. write	e ine base wa	ords from wh	nich th	nese words	are made.
(a)	conservation	n	(b)	politician	
	irrigation				
(e)	rotation		(f)	electrician	
(g)	adaptation		(h)	expansion	
	revolution				
	confession				
mmmm	uuuuuuuuuuuuuuuuuuuuuuuuuuuuu	annan an a	mmm		

Write the revision words in reverse alphabetical order.

Sort the list words according to the

number of vowels in each word. Write eight true or false statements

using list or revision words.

My Spelling Workbook G-Prim-Ed Publishing-www.prim-ed.com

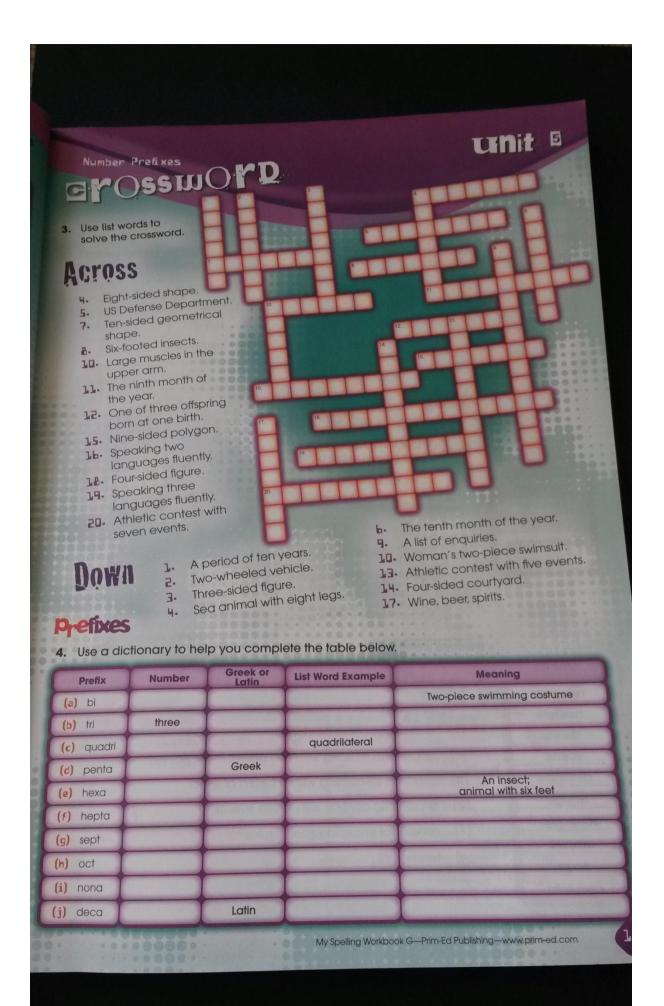
aDDitiOnal activities

11. (a)

(b)

(c)

UI	nit B		1		Number Pr	etixat
	List Words	Practise	Pro	ctise		0
	bicycle					
	biceps	A REAL PROPERTY.	+			3.
	bikini		+			
12	bilingual		+			
	triangle		+			
F	triplet trilingual	+	1		+	
R	quadrangle	Contraction of the	1		+	
	quadrilateral				+ +	
1/000	pentagon				+ +	
R	pentathlon	Constant and the second second			1	
	hexapod					
and a	heptathlon					
	September					
R	Octopus					
	October					
	octagon					
	nonagon decade		+			
	decagon		+			
	questionnaire		+			
8999	alcohol	A draw and and the second	+			
· · · · · <b>b</b> -4				-		
			1		10000	
	History	Accessor .	Ma	tching		
<b>Pefixe</b>			2. Mat	ch the pref	ixes and n	umbers.
	orrect prefix to the list words.		(a)	hexa •		• 5
(a)	rangle		(b)	deca •		• 3
(b)		(h)opus	(c)	bi •		• 4
		i)lingual	(d)	penta •		• 10
(c)	plet (	guai	(e)	oct •		• 7
(d)	rilateral (k		(۴)	tri •		• 6
(e)	cycle (1)		(g)	quad •		• 8
(f)		gaar	(h)	nona •		• 7
(g)	agon (m)		(i)	sept		• 2
100	) (n)	ober	(j)	hepta		• 9
						. 4



# unit B

bicycle

biceps bikini bilingual

triangle triplet trilingual quadrangle

quadrilateral pentagon pentathlon hexapod

heptathlon

September

octopus

October

octagon

nonagon

decade decagon

questionnaire alcohol

Re

a

h

scene

describe refuge

schedule

umpire

Ir	ncorr	rect Words		orrectly.	
	Write	e the list and	revision words c	(b)	pentafelo
	(a)	qestonaire		(d)	nunogon
		shedoule		(6)	biseps
		sirculat		(h)	setembe
	(q)	seen			hesistate
	(i)	acurat			trylingal
	(k)	oktopas		(5)	heptathi
		kwadrlatera			

## Lettel into III()

6. Write four list or revision words using the letters on the octagon.

g a C d n 0 0 u

lon

Number Prefix

8.

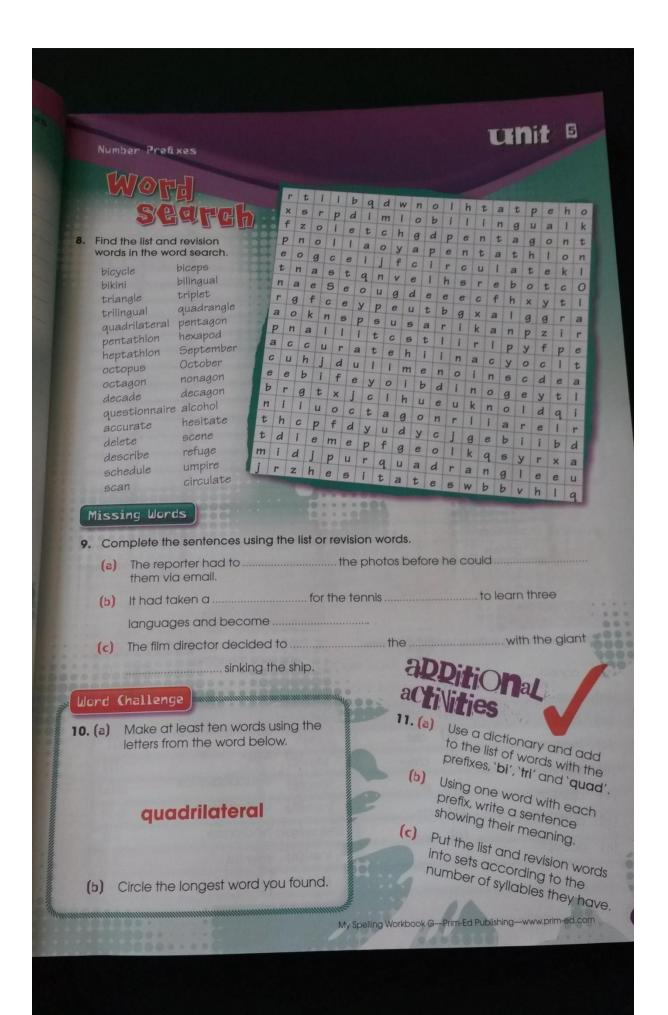
lords	word meanings			
DUPUS	7.	Whi	ch list or revision word means	
ccurate		(a)	able to speak three languages	
esitate delete		(b)	a plan of work to be done?	
		11	the second s	

- f work to be done?
- upper arm muscles with two attachment points? (c)
- (d) examine something with a beam of light?
- an athletic contest with seven events? (e)
- (F) an official enforcing sport's rules?
  - ten years?

scan circulate

20

My Spelling Workbook G-Prim-Ed Publishing-www.prim-ed.com



REVISION D	AVS 121-130
<ol> <li>Circle the correct spelling. parallel parallel circle the incorrect spelling. separately separately</li> <li>Circle the incorrect spelling. assthma asthma</li> <li>Circle the incorrect spelling. assthma asthma</li> <li>A synonym for sufficient is:         <ul> <li>superfluous</li> <li>adequate</li> <li>adjacent</li> </ul> </li> <li>Use the prefixes inter and trans to make two new words. action formula</li> <li>Write the plural or singular of each word. deer formula</li> <li>Circle the correct homophones. <u>Check/Cheque</u> your wallet for the <u>check/Cheque</u>.</li> <li>Count the syllables. fascinate glossary</li> <li>Write the adverb and noun from the adjective disastrous. adverb noun</li> <li>Write the adverb and noun from the adjective disastrous. adverb noun</li> <li>Write the adverb and noun from the adjective disastrous. adverb noun</li> <li>The dash shows: repetition interruption '</li></ol>	1       Circle the integrated spelling       Burgler       Burgler         2       Circle the integrated spelling       Bisseletition       Bisseletition         3       Circle the integrated spelling       Bisseletition       Bisseletition         3       Circle the integrated spelling       Bisseletition       Bisseletition         3       Circle the integrated spelling       Bisseletition       Bisseletition         4       Circle the cerreet spelling       Bisseletition       Bisseletition         5       An antennym for perfeet is       Bisseletition       Bisseletition         6       Add the suffix ment to give the noun.       Bisseletition       Bisseletition         9       Perform       Intend       Intend         1       Bisseletition       Bisseletition       Bisseletition         1       Bisseletition       Bisseletition
<ul> <li>9. Circle the verb. <i>The Philippines received support from around the glob</i></li> <li>9. Circle the adjective and its intensifier. <i>Organisations collected urgently needed supplies.</i></li> </ul>	<ul> <li>He eventually admitted he had used drugs.</li> <li>40. Circle the abstract noun.</li> <li>His confession upset many people.</li> </ul>

87

NEM MARE EURINA IN MAR

REVISION	DAYS 131-140
	alialo the incorrect spelling. emidstasting chinusiosin
1. Circle the correct spelling. desperate desparate	citate the correct spennes
2. Circle the incorrect spelling. acquisition aquisition	oixalo the incorrect sponted
3. Circle the correct spelling. humilaty humility	oircle the correct spenning
4. Circle the incorrect spelling. repetition repatition	tor deline is.
5. A synonym for <i>synthetic</i> is:	25. An antonym is generous ferocious festive
synchronised artistic artificial	and the suffix al or ous to give me dujective.
6. Use the prefixes <i>sub</i> and <i>super</i> to make two new words.	testuro Culturo
conscious charge	27. their or they're or there?
7. Write the plural or singular of each word.	and the COL
fungus pianos	to not polite is i
8. Circle the correct homophones.	Listed alphabetically, the second word is
I'm <u>hoarse/horse</u> from calling my <u>hoarse/horse</u> .	adlant guieon guioro
9. Count the syllables. omnivorous nocturnal	20 Circle the word that does not belong in the word group.
10. Write the adverb and noun from the adjective certain.	defence deficient defensive defend
adverb noun	31. Add apostrophes as needed.
11. Punctuate the sentence.	Saturdays and Sundays weather was terrible.
is it true that if you dont have a healthy diet your body will suffer in the future	32. How many meteorologists? O one more than one
12. Correct any punctuation errors.	Add the apostrophe.
These days Dads favourite hobby is gardening.	Many meteorologists predictions are accurate.
<ol> <li>Add a full stop (.) question (?) or exclamation (!) mark.</li> </ol>	33. Rewrite the phrase with an apostrophe.
Gardening can be relaxing Have you tried it	the plans of the weekend
14. Circle the three prepositions.	
During WW I, countries involved in the fighting used the	34. Circle the superlative adjective.
services of a canine army.	Every year, Rio de Janeiro hosts the world's biggest carnival.
15. Circle the verb group.	
There were many ranks in this army and dogs were trained to serve in a specific one.	35. Circle the verb group. Rio has been holding festivals for almost two hundred
16. Circle the infinitive verb.	years.
Sentry dogs were trained to react when an intruder	36. Circle the verb infinitive.
approached a secure area.	About two million revellers crowd the streets each day
17. Insert its or it's.	to witness the amazing spectacle.
On foot patrol, a scout dog would stiffen and point	37. Circle the verb.
	Groups design floats for the carnival parade.
8. Circle the plural nouns.	38. Circle the plural nouns.
Casualty dogs, equipped with medical supplies were trained to find the wounded and dying.	The singers and dancers must perform for the whole time while the floats are on parade.
9. Circle the prepositions.	39. Circle the adjective intensifier.
Communication between the trenches was carried out	Costumes are elaborate and can be extremely heavy.
most efficiently by messenger dogs.	40. Circle the nouns with common gender.
. This sentence is in the tense.	The dancer and singer water
Dogs were pets to the troops who needed them.	The dancer and singer were exhausted at the end of the parade.
MY SCO	DRE

1	REVISION DA	YS 141	-150	-
1	Circle the energy is	5		REVISION
	Circle the income in	21. Cicle	the incorrect spelling, reclamation reclamation	SIO
	Circle the correct coalling		the correct spelling, optimism optimism	ž
	Circle the incorrect condition		the incorrect spelling, desicive decisive	
	A synonym for embarrass is	24. Circle	the correct spelling, consequently consequently	
	embassy humility humilidie	25. An an	Itonym for abundant is:	
6	. Use the prefixes post and pre to make two new words.	0.	bolition Omeasure Omeagre	
	mature script	26. Add 1	the suffix <b>clique</b> or <b>flique</b> to give the adjective.	
7	Write the plural or singular of each word.		22	
	radius ancilyses	27. gern	anent or temporary?	
8	Circle the correct homophones.			
	As winter war/wore on, the war/wore continued.	28. The met	vord stellar comes from the Latin word stella ning:	
			diditubelically the third word is	
	Count the syllables. tragedy sediment	kind		
30	Write the adverb and noun from the adjective grateful.	30. Cick	e the word that does not belong in the word group.	
	adverb noun	obje	d ablige abjectively abjective	
11.	Add a comma or commas to the sentence.		capital letters where needed.	
	Before the arrival of the railways people did not stray very far from their home towns.	The	Nile was very inputant to uncent egypt.	
12	Correct any punctuation errors in the sentence.		the missing punctuation mark.	
	many people believed the railways would destray the		n it flooded it left a layer of lettile soil.	
	countryside.		r the missing punctuation mark.	
13.	Punctuate.	Dd)	you know this tertile soil is called alluvium	
	The teacher explained The railways didni destroy the countryside		e the web goug.	
114	Circle the proper nouns.		wing things have been classified into groups.	
	Each summer, Pamplona in northern Spain is the venue		e the proper adjective and the verb infinitive. vedish scientist designed a way to alassify living	
	for a crazy, possibly lethal festival.	ittin		N
15.	Circle the word that means a very large area of land.	36. Cici	e the grancoun.	13
	A seven-day 'running of the bulls' festival is held in honour of the patron saint of the region.	W/7te	en new species were discovered they could	
	Circle the conjunction and the phrases it connects.		itessified by answering yes or no to a series of stions.	
16.	Human competitors run through the streets just ahead		r un appapriate ward.	
	of six adult bulls and a few young steers.		e were two main plants and	1000
17.	Circle a word that means viewers	ani	mols, which were then turther divided.	
	Spectators are kept safe behind barriers but hundreds		le the plural natural.	
	of runners are injured each year.		entists have since agrees that there should be mare	
18.	An infinitive A preposition follows the web		ugs. ar kingdons.	
	group. The bulls are destined to die in the bullfight.		אין אין אלאמלאען אמאלי	
	Write 14th in words	Sol	ne scientists work on linguouns of linguouns of ungel profisite and moment.	
17.	The festival tradition dates back to the 14th century.	IIIE	a prepasition product of infinitive	-
			e di prepusition di animal kingktom.	-
20.	Circle the conjunction. Runners wear a red bandiana tied around the head ar	Thur a		
	Runners wear o reo pontante necesaria waist.			
	(	)		-
-		DTUR		