# High Performance Air Conditioning



**Residential Air Conditioners** 



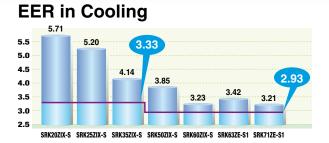




# High Efficiency

## The industry's highest EER COP levels

The ZIX, ZG and ZE series clear the 2010 MEPS.

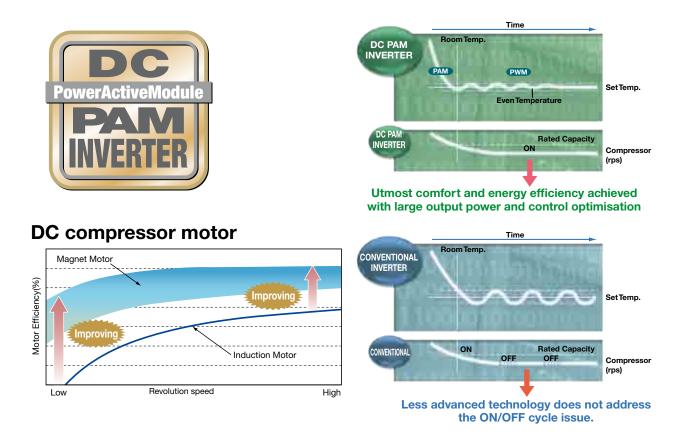


## COP in Heating



# DC PAM inverter

An inverter system has a number of advantages over a constant speed system. Its variable speed compressor outputs can ensure quick cooling or heating after start up and attains a set temperature more quickly. The air conditioner can slow down the compressor speed to save energy whilst keeping comfortable conditions. The compressor is DC motor driven so it provides higher performance.



## New Inverter Control (Vector control)

New Inverter Control has applied the new advanced technology of Vector control enabling:-

- Smooth operation from low to high speed
- Smooth Sine Voltage Wave form is achieved
- Energy efficiency has improved in low speed range

# High Efficiency

## **Our Latest Technologies**

#### New propeller fan

The new propeller fan was carefully matched with a fan motor in order to keep the same capacity as that of previous models with less electrical consumption. In synergy with the leaf shape grill has seen an improvement of energy efficiency by 5% and a decrease of sound level.(SRC50/60ZIX-S)



#### Energy saving leaf shape grill -

The leaf shape grill was developed in order to maximize natural air flow sent by the propeller fan along the grill. The airflow is very smooth with minimum air resistance. This has lead to a decreased fan motor load and improvement of energy efficiency.





## ZAM steel sheet

ZAM steel sheet is used on the base of the outdoor units. ZAM has superior corrosion resistance and scratch resistance properties compared to conventional materials. 1) ZAM is a registered trademark of Nissin Steel Co., Ltd.

2) ZAM is a coined name applied to hotdipped zinc-aluminum-magnesium-alloycoated steel sheet developed by Nissin Steel Co., Ltd.

## Indoor unit

A combination of fin configuration and copper tube has enabled maximum air flow whille keeping the same size width of the indoor unit.

Efficiency rate of heat exchanger has been drastically improved by 30% compared with previous models. The new fin design allows maximum air flow and saving energy simultaneously.





## Silicon-coated PCB

The printed circuit board of the outdoor unit is coated by silicon. The coating ensures longevity of the board in humid conditions.



## - High efficiency scroll compressor. Low vibration and low sound revel

By using a scroll compressor there has been an improvement of energy efficiency. Lower vibration and lower sound level have been achieved. Further improvement to efficiency was realized by use of a neodymium magnet applied in the compressor motor. (SRC50/60ZIX-S)





photo is composite image

## Outdoor unit

Redesigned by changing the fin configuration from flat sheet to new M shape fin, efficiency has been improved by 10%. An optimum balance of heat transfer and air flow has been achieved.






## Airflow

## 3D AUTO Vertical + Horizontal AIR SCROLL





3D AUTO is a one touch programme. Three motors (one vertical working motor + two horizontal working motors) make three independent air flow controls.

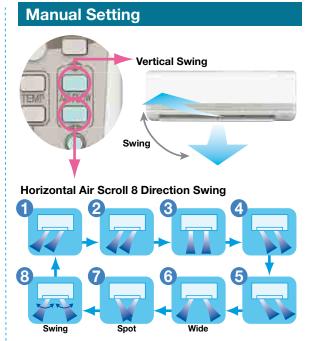
The airflow is uniform, quiet and reaches at long distance from the indoor unit.

# 

Automatic control of air flow volume and air flow direction enables comfortable air conditioning of the entire room.

In cooling operation, cooled air flows directly to the ceiling not directly onto the occupants of the room. The comfort cooled air flow comes down from the ceiling like a soft shower.

In heating operation, warm air flows to the floor directly and spreads along the floor. The concentration of the warm air at floor level increases comfort.



Individual control of right and left louver enables air flow direction from the right and the left side of the unit, setting the most preferable air flow direction and determining whether direct air flow is required or not. At the same time, this minimises energy loss.

SRK-ZIX, SRK-ZG, SKM-ZG SRK63/71ZE, Manual Setting only

# High Efficiency


#### Applied models Aircraft technology was used in the design of the air conditioner's airflow system AILSBK SKM

## Jet Air Scroll Long Reach & Silent Air Flow

We used the same aerodynamic analysis technology as used in developing jet engines.

CFD (computational fluid dynamics) is used for blade shape design and air channels for jet engines. The same technology has been used in our air conditioners. The airflow of the jets created in this system enables a large volume of air to be blown with a minimum amount of power consumption. The airflow is uniform, quiet and reaches a long distance from the indoor unit.





Fast • Slov Colors in the figure show the air s



#### Applied models Long Reach Air Flow

The jet technology enables powerful airflow ideal for large living areas and commercial premises, increasing your comfort.



SRK50/60ZIX (in cooling operation) SRK63/71/80ZE (in cooling operation)





#### Applied models SRK-ZIX, SRK-ZG SKM-ZG

#### **Positioning of Installation**

You can set the left-right air flow directions when you install the air conditioner near the side wall by remote controller operation.






#### SRK-ZIX

#### \_Applied models New louver

The new louver has a new design and shape. It has increased in surface area by 80%. In addition to improved control of the increased air flow volume, it has improved controllability of the right to left swing function.








#### Generates the same amount of negative ions as a forest environment

## 24-hour ION

The air conditioner body has a tourmaline coated sheet. Negative ions (2,500 -3,000/cc) are generated even when the air conditioner is not running, allowing you to experience them without incurring any electrical cost.



Stop run

Normal

operation

2hrs

Clean

operation

#### Keeping the indoor unit clean

## Self Clean operation

The 'self clean operation' is operated for 2 hours after the unit has ceased normal operation. The indoor fan continues to operate on ultra low speed to dry the unit. This restricts the growth of mould. This feature can be selected on the remote control.

#### Situation of mold after one week

When you don't execute "Self Clean Operation"

The air in your room is kept fresh

Fungal mycelia Fungal mycelia expand.



## The spore of mold doesn't germinate



When you execute "Self Clean Operation"

Applied models SRK-ZIX, SRK-ZG, SRK-ZE

surro CANCEL ALLEPGEN

Shuts off automatically

Push ALLERGEN Mode



Catching Allergen on the Filter





**Cooling Operation** To make condensing water.



**Heating Operation** To give moisture to the Filter to inactivate allergen



AIR Purify Self-Clean Operation To dry up the indoor unit



20 of Patent Pending

Applied models II SRK. SKN

Applied models AII SRK. SKM



This is the original and only technology to control the temperature and humidity for inactivating allergens

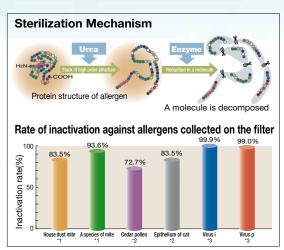
## Allergen Clear Filter

Enzyme + Urea deactivates allergens and kills bacteria

 Test method:
ELISA colorimetric method / ELISA fulucioscent method Laboratory:
Independent administrative agency national hospital methanism Sagamihara
Hespital No.1536
Test method:
ELISA colorimetric method Laboratory:
Independent administrative agency national hospital mechanism Sagamihara
Hespital No.1536
Test method:
Total (Indecton value 50%) Laboratory:
Foundation of Kitazato Environmental Science Center, No.16-0145



The allergen clear filter deactivates pollen lice and allergens that live on cat skin etc. The deactivation secret is the Enzyme-urea compound. It deactivates not only allergens but some bacteria, moulds and viruses. Even if allergen, mould, virus or bacteria fly off the filter they are deactivated so the air in your room is kept fresh.

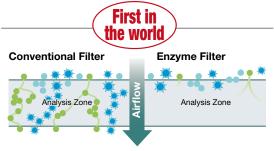


# Helps to destroy fungi and bacteria, also effective on viruses and allergenic compounds (Cat hair, dust mite, pollen etc.)

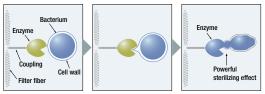
## Natural Enzyme Filter Enzyme filter



The enzymes used in these filters are naturally occurring lytic enzymes. Lytic enzymes attack cell walls of microorganisms trapped on the filter and destroy them. The Natural Enzyme Filter will clean and sanitize air passing through it.



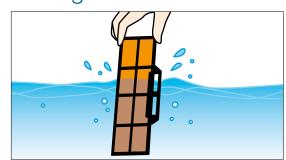
#### Enzyme's sterilizing mechanism



## The deodorizing ability of this filter can be easily restored simply by cleaning and exposing to the sunlight Photocatalytic Washable Deodorizing Filter



This filter will keep the air fresh by deodorizing the molecules that cause odours. The deodorizing effect can be restored by washing with water and then drying under the sun. This filter maintains its deodorizing effect even after many repeat uses.



#### Used in models


Filter Indoor Unit	SRK-ZIX	SRK-ZE	SRK-ZG	SRF-ZIX
Allergen Clear Filter	1pc	1pc	1pc	—
Natural Enzyme Filter	—	—	—	1pc
Photocatalytic Washable Deodorizing Filter	1pc	1pc	1pc	1pc

## Advanced Technology

Anti-microbial specifications and design will deliver cleanliness and safety

## Anti-microbial indoor fan

Applied models All SRK, SKM



#### Anti-microbial treatment

## Anti-microbial indoor fan

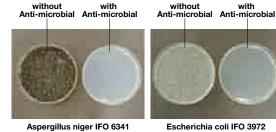
The indoor fan has undergone anti-microbial treatment to resist growth of mould and germs. Mould creating odours which can occur when an air conditioner are not in operation are prevented.



Comparison of growth of bacteria and mold on fan surfaces (microscopic image)



JIS Z 2801 2000 "Antimicrobial Products-Antimicrobial Test Method" -5.2 Antimicrobial Effects: Test Methods for Plastic Products, etc.





Escherichia coli IFO 3972

In tests conducted at the Mitsubishi Heavy Industries Nagoya Research Lab, 24 hrs after contact with bacteria, cultured on agar media.

Tested	Measurement	Test Pieces	Bacteria Count Per Test Piece			
Contaminant	WedSurement	IESI FIECES	Measurement 1	Measurement 2	Measurement 3	
Escherichia coli	Immediately after contact	Not treated	1.9×10 <sup>5</sup>	1.6×10 <sup>5</sup>	1.3×10 <sup>5</sup>	
IFO 3972 coli	After 24 hrs at 35°C	Test piece 1 Not treated	<10 3.8×10 <sup>6</sup>	<10 4.9×10 <sup>6</sup>	<10 7.2×10 <sup>6</sup>	
Chambulananau	Immediately after contact	Not treated	1.4×10 <sup>5</sup>	1.6×10 <sup>5</sup>	1.3×10 <sup>5</sup>	
Staphylococcus aureus	After 24 hrs at 35°C	Test piece 1 Not treated	<10 8.6×10⁵	<10 4.5×10 <sup>5</sup>	<10 3.6×10⁵	
Apparaillug	Immediately after contact	Not treated	1.5×10 <sup>4</sup>	2.2×10 <sup>4</sup>	1.6×10 <sup>4</sup>	
Aspergillus niger	After 24 hrs at 35°C	Test piece 1 Not treated	<10 1.0×10 <sup>4</sup>	<10 1.2×10 <sup>4</sup>	<10 2.5×10⁴	

#### Live Bacteria Count on Measured Test Pieces

Test Pieces 1) Products with Antimicrobial and Antifungal Treatment

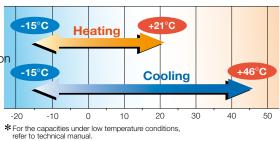
# Advanced Technology



## Wide Operation Range

# Heating and cooling operations are possible at an outdoor temperature as low as –15°C

Our new advanced technology has improved the heating and cooling operation range. Units can be installed when heating or cooling operation is required at low ambient conditions down to -15°C.



#### High quality air long reach & silent flow

## Quiet operation

#### This is the secret of quiet operation


The combination of the jet airflow system and serration stabilizer configuration ensures uniform breeze to every corner of the room. It also makes it possible to lower the operation noise further by minimizing the interaction between airflow and the fan.





## Three sensors

Control of room temperature and humidity is very important for people to live a comfortable life. Use of three sensors to control indoor temperature, indoor humidity and outdoor temperature enable the unit to obtain optimum air-conditioning.







## Washable filter and easy cleaning of air inlet panel

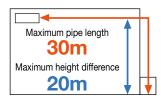
Removing the air filter is quite easy. Keeping the air filter clean is an effective way to save energy and keep the original powerful performance of your unit. The air inlet panel is also removable and can be cleaned easily.



Applied models SRK50/60ZIX, SRK-ZE

## Long piping length

Piping length has been extended and design flexibility has been improved.



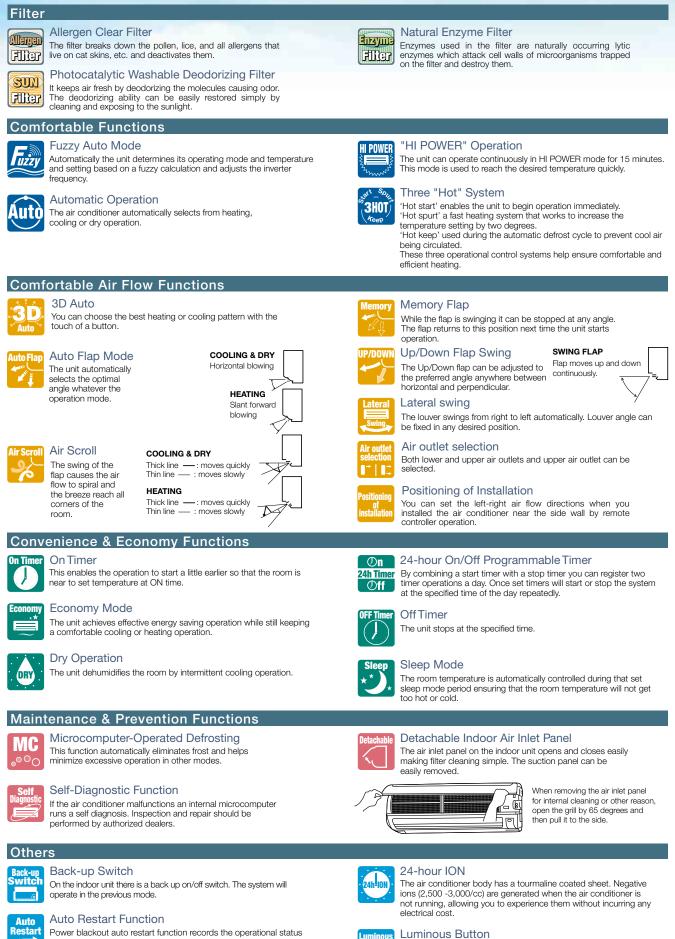


# Product line up



	Model			(	Capacity Ra	ange (kW : I	Rated cooli	ng capacity	/)			
	Model	2.0	2.5	2.8	3.5	4.0	5.0	5.6	6.0	6.3	7.1	8.0
	SRK-ZIX series	20ZIX-S	25ZIX-S		35ZIX-S		50ZIX-S		60ZIX-S			
HEAT PUMP	SRF-ZIX series		25ZIX-S		35ZIX-S		50ZIX-S					
DC INVERTER	SRK-ZE series									63ZE-S1	71ZE-S1	80ZS1-X
	SRK-ZG series	20ZG-S	25ZG-S		35ZG-S							

# **Functions**



#### Luminous Button



of the air conditioner immediately prior to being switched off by power supply interruption. The unit automatically resumes operations

in that mode and temperature set point after the power has been

With wireless "Luminous" remote controls that even "glow in the dark", it is possible to operate all desired functions of the unit with the click of a button.

restored.

# **SRK-ZIX** series





#### SPECIFICATIONS

	Model		SRK20ZIX-S	SRK25ZIX-S	SRK35ZIX-S	SRK50ZIX-S	SRK60ZIX-S	
	Rated Capacity Cool/Heat	kW	2.0/2.4	2.55/3.00	3.5/4.2	5.0/6.0	6.0/6.8	
щ	Power Input Cool/Heat	kW/h	0.35/0.435	0.48/0.57	0.845/0.945	1.30/1.35	1.86/1.67	
data	EER/COP Cool/Heat		5.71/5.52	5.21/5.26	4.14/4.44	3.85/4.44	3.23/4.07	
	Energy label Cool/Heat	Stars	6/6	6/6	6/6	6/6	4/5.5	
operational	Current Cool/Heat (MAX)	Amp	1.9/2.3	2.4/2.9	4.0/4.5	6.0/6.2 (10)	8.5/7.7 (12)	
erat	Sound Pressure Level Hi/Lo Fan		39/21	41/22	43/22	45/26	47/26	
ope	Airflow Cool/Heat Hi Fan	l/s	192/200	208/217	225/233	225/275	242/283	
	H2	kW	3.2	3.4	3.9	6.3	7.0	
	H2 Power Input	kW/h	0.96	1.04	1.23	2.06	2.45	
	H2 COP		3.33	2.86				
	Dimensions (hxwxd)	mm			309x890x220			
ndoor	Weight	kg			15			
ind	Filters		Alle	ergen Clear x 1 Ph	notocatalytic Wash	nable Deodorising	x 1	
	Drain Hose	mm ø			16			
	Power Source			1	Phase 240V 50H	Z		
	Dimensions (hxwxd)	mm		590x780(62)x290		640x800	(71)x290	
<u> </u>	Weight	kg		38		4	3	
outdoor	Sound Pressure Level		4	7	50	48	51	
outo	Sound Power Level (AS/NZS1217.4)	dB(A)	6	0	63	62	65	
0	Compressor			Rotary	Sc	roll		
	Refrigerant R410A	kg		1.2		1.4		
	Refrigerant Piping	mm ø		6.35/9.52		6.35/12.7		

## Industry leading COP levels

Our new models, SRK20/25/35ZIX-S have reached perhaps the highest level of COP (coefficient of performance) in the industry. There was a full model change both of indoor and outdoor units. Our advanced technologies have been applied to our larger models: SRK50/60ZIX-S.



## Movable air inlet panel

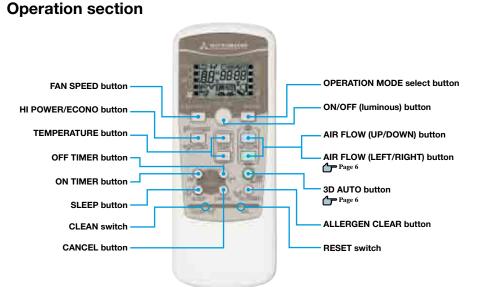
By applying a movable air inlet panel, minimization of air resistance and advanced design are achieved.

# Unification of indoor unit design

All the ZIX series have the same design for indoor units with a sophisticated flat front panel.



# Remote control



The above illustration shows all controls, but in practice only the relevant parts are shown.

# **SRF-ZIX** series







2.5

SRF25ZIX-S, SRF35ZIX-S, SRF50ZIX-S

## The highest COP level in the industry

SRC25ZIX-S, SRC35ZIX-S

Our experience, research and development efforts with the floor standing series have enabled us to reach the highest COP level in the industry. All models clear the 2010 MEPS level by a wide margin. Indoor units are totally new design with optimum balance of air outlet direction and sufficient air flow volume.





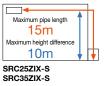
SRF25ZIX-S SRF35ZIX-S SRF50ZIX-S

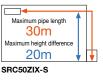
**EER in Cooling** 

#### **COP** in Heating



#### Refrigerant pipe length





#### SPECIFICATIONS

Model		SRF25ZIX-S	SRF35ZIX-S	SRF50ZIX-S		
Rated Capacity Cool/Heat	kW	2.5/3.4	3.5/4.5	5.0/6.0		
Power Input Cool/Heat	kW/h	0.521/0.723	0.980/1.124	1.390/1.540		
EER/COP Cool/Heat		4.80/4.70	3.93/4.00	3.60/3.90		
	Stars	6/6	6/6	5.5/5.5		
Energy label Cool/Heat Current Cool/Heat (MAX) Sound Pressure Level Hi/Lo Fan	Amp	2.6/3.6	4.1/5.2	6.4/7.1		
Sound Pressure Level Hi/Lo Fan		38/26	39/28	35/30		
Airflow Cool/Heat Hi Fan	l/s	150/175	153/178	192/200		
H2	kW	3.6	3.9	6.2		
H2 Power Input	kW/h	1.100	1,270	2.100		
H2 COP		3.273	3.071	2.952		
Dimensions (hxwxd)	mm	660x860x238				
Weight Filters	kg	18 19				
Filters		Natural E	nzyme x 1 Photocatalytic Wa	ishable x 1		
Drain Hose	mm ø		16			
Power Source			1 Phase 240V 50Hz			
Dimensions (hxwxd)	mm	590x780	(62)x290	640x800(71)x290		
Weight	kg	3	8	43		
Sound Pressure Level Sound Power Level (AS/NZS1217.4)		47	50	48		
Sound Power Level (AS/NZS1217.4)	dB(A)	60	63	62		
Compressor		Rot	tary	Scroll		
Refrigerant R410A	kg	1	.2	1.4		
Refrigerant Piping	mm ø	6.35/9.52		6.35/12.7		

## Sophisticated Design

With a classy semi flat front panel in chic white, the new series fits in all kinds of rooms and creates a relaxing atmosphere. Choice of wall hanging, floor standing or behind gallery installation is available.

## Quiet Operation

The optimum balance of air outlet direction and sufficient air flow volume means the sound level has been minimized. The level of SRF25ZIX-S in the cooling lo mode is 26dB(A) only.



## Auto air outlet selection

### Heating operation:

When both lower and upper outlets operation with Auto fan speed mode is selected, the lower outlet will be kept closed for twenty minutes after the start or until room temperature is close to reaching the set point. Then the air outlet will change to both outlets. That state will be maintained until the switch is turned off.

Automatic adjustment of lower air outlet direction prevents stirring up of warm air and keeps optimum comfort at floor level.

## **Cooling operation:**

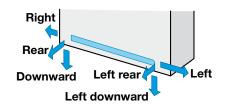
When both lower and upper outlets operation is selected in Cooling or Dry operation, both outlets are kept open for sixty minutes after the start or until room temperature is below set point. Then the air outlet will change to the upper outlet. That state will be maintained until unit is switched off. In case both outlets operation with Auto fan speed mode is selected, the upper outlet will be kept closed for ten minutes after the start or until room temperature is close to reaching the set point. Then the air outlet will change to both outlets in order to spread comfort air to every corner.





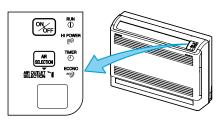
## Installation workability

Piping and drain hose connection can be selected out of 6-directions.



## Convenient to use operation

Besides on/off operation, simultaneous lower and upper air outlets or upper outlet can be selected by the air flow direction button. Further control can be arranged by a remote control.



# **SRK-ZE** series

Comfortable Functions





SRK63ZE-S1, SRK71ZE-S1 SRK80ZE-S1





SRC63ZE-S1, SRC71ZE-S1 SRC80ZE-S1



30m

Maximum height difference

20m

Maximum pipe length

Refrigerant pipe length

¥

#### SPECIFICATIONS

FUNCTION

	Model		SRK63ZEA-S1	SRK71ZEA-S1	SRK80ZEA-S1		
	Rated Capacity Cool/Heat	kW	6.3/7.1	7.1/8.0	8.0/9.0		
đ	Power Input Cool/Heat	kW/h	1.84/1.86	2.21/2.21	2.84/2.74		
data	EER/COP Cool/Heat		3.4/3.8	3.2/3.6	2.82/3.29		
	Energy label Cool/Heat	Stars	5/5	4.5/4.5	3/3.5		
operational	Current Cool/Heat (MAX)	Amp	8.0/8.1 (12)	9.6/9.6 (14)	12.5/11.7 (16)		
	Sound Pressure Level Hi/ULo Fan		43/26	45/26	46/26		
ope	Airflow Cool/Heat Hi Fan	l/s	310/350	333/375	350/375		
	H2	kW	7.0	7.3	7.8		
	H2 Power Input	kW/h	2.39	2.69	2.98		
	H2 COP		2.9	2.7	2.6		
	Dimensions (hxwxd)	mm	318x1098x248				
indoor	Weight	kg		15			
ind	Filters		Allergen Clear x	1 Photocatalytic Washab	le Deodorising x 1		
	Drain Hose	mm ø		16			
	Power Source		1 Phase 2	240V 50Hz	1 Phase 230V 50Hz		
	Dimensions (hxwxd)	mm		750x880x340			
_	Weight	kg		59			
000	Sound Pressure Level		47	56	58		
outdoor	Sound Power Level (AS/NZS1217.4)	dB(A)	58	67	69		
0	Compressor		Twin Rotary				
	Refrigerant R410A	kg		1.9			
	Refrigerant Piping	mm ø		6.35/15.88			



DRY

#### SPECIFICATIONS

	Model		SRK20ZG-S	SRK25ZGA-S	SRK35ZGA-S		
	Rated Capacity Cool/Heat	kW	2.0/2.7	2.5/3.4	3.5/4.2		
đ	Power Input Cool/Heat	kW/h	0.44/0.62	0.62/0.93	1.05/1.14		
data	EER/COP Cool/Heat		4.55/4.35	4.03/3.66	3.33/3.68		
operational o	Energy label Cool/Heat	Stars	6/6	6/5	5/5.5		
	Current Cool/Heat (MAX)	Amp	2.2/2.8	2.9/4.1	4.5/4.9		
	Sound Pressure Level Hi/Lo Fan		35/21	36/22	40/23		
	Airflow Cool/Heat Hi Fan	l/s	127	/145	141/180		
	H2	kW		3.0	3.7		
	H2 Power Input	kW/h		1.15	1.09		
	H2 COP			2.6	3.4		
	Power Source		1 Phase 240V 50Hz				
Ľ	Dimensions (hxwxd)	mm		268x790x199			
naoor	Weight	kg		8.5			
Ξ	Filters		Allergen Clear x	1 Photocatalytic Washable	Deodorising x 1		
	Drain Hose	mm ø		16			
	Dimensions (hxwxd)	mm		540x780x290			
	Weight	kg		35			
5 L	Sound Pressure Level		2	47	48		
ontaoor	Sound Power Level (AS/NZS1217.4)	dB(A)	Ę	58	62		
no	Compressor		Rotary				
	Refrigerant R410A	kg	C	).9	1.2		
	Refrigerant Piping	mm ø	6.35/9.52				

 $\left( \right)$ 

# Cool Only Wall Split System

# **SRK-CHVA** series

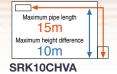


SRK10CHVA



SRC10CHVA

#### Refrigerant pipe length



#### FUNCTION

Enzyma SUN Filter Filter





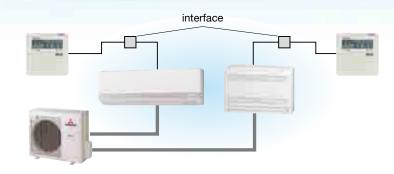
#### SPECIFICATIONS

	Model		SRK10CHVA
~	Rated Capacity Cool	kW	2.65
data	Power Input Cool	kW/h	0.77
	EER		3.44
erational	Energy Label Cool	Stars	5
rat	Current Cool	Amp	3.5
ope	Sound Pressure Level Hi/Lo Fan		36/22
0	Airflow Hi Fan	l/s	166
	Power Source		1 Phase 240V 50Hz
Z	Dimensions	mm	268x790x224
indoor	Weight	kg	8.5
. <b></b>	Filters		Natural Enzyme x 1, Photocatalytic Washable Deodorising x 1
	Drain Hose	mm ø	16
	Dimensions	mm	540x780x290
_	Weight	kg	30
100	Sound Power Level (AS/NZS1217.4)	dB(A)	58
outdoor	Compressor		Rotary
0	Refrigerant R22	kg	0.75
	Refrigerant Piping	mm ø	6.35/9.52

## Nired remote control can be connected

Vired remote control can be connected

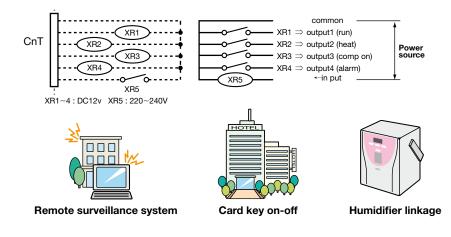
Model	Interface	Remote Control	
SRK63/71/80ZE-S1 SKM60/71ZG-S SRRM, STM	not required	RC-E1R	
SRK20~50ZG-S SKM20~50ZG-S	SC-BIK1-E		
SRK20~60ZIX-S SRF25~50ZIX-S	SC-BIKN-E	RC-E3	



# **Can be connected to SUPERLINK-II**

Model	Interface	Remote Contro	ol	
SRK20~60ZIX-S SRF25~50ZIX-S	SC-BIKN-E SC-ADN-E	RC-E3		
		RAC series (SRK20-60ZIX-S)	RAC series (SRF25/35/50ZIX-S	s) PAC VNV series
SC-SL2N-E	SC-BIKN-E SC-ADN-E	RC-E3	SC-BIKN-E RC-E3 SC-ADN-E	SC-ADN-E

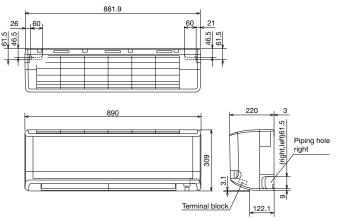
# **CnT terminal is equipped**



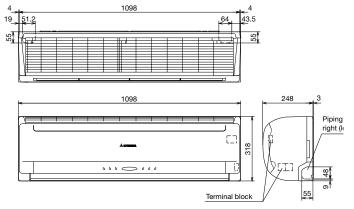
# **INDOOR UNIT**

### Wall mounted type

#### SRK20ZIX-S SRK25ZIX-S SRK35ZIX-S SRK50ZIX-S SRK60ZIX-S

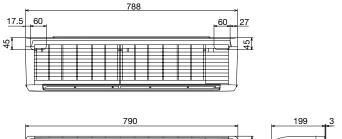


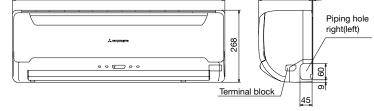
#### SRK63ZE-S1 SRK71ZE-S1 SRK80ZE-S1



Unit: mm

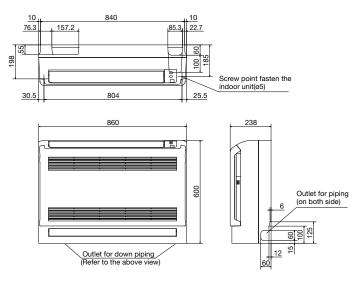
#### SRK20ZG-S SRK25ZG-S SRK35ZG-S





### Floor standing type

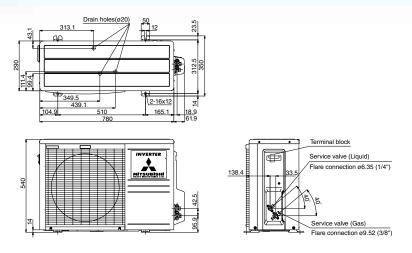
#### SRF25ZIX-S SRF35ZIX-S SRF50ZIX-S



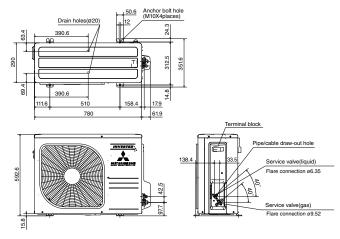
## Dimensions

## **OUTDOOR UNIT**

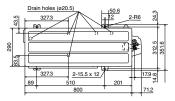
#### SRC20ZG-S SRC25ZG-S SRC35ZG-S

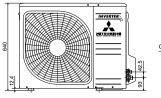


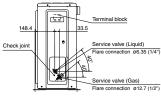
#### SRC20ZIX-S SRC25ZIX-S SRC35ZIX-S



#### SRC50ZIX-S SRC60ZIX-S

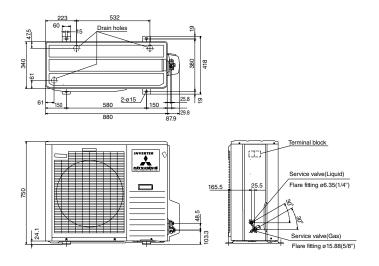






Unit: mm

#### SRC63ZE-S1 SRC71ZE-S1 SRC80ZE-S1



# Other Products **FD** series - Inverter Packaged System



**FDUM** 



**FDTC** 



**FDE** 



FDT

FDC

FDU

KX6 M series - VRF Inverter Multi System



## FDCKXEN6 1ø 11.2, 14.0 & 15.5kW (heat pump only)





- 11.2 to 136kW
- 2 and 3 pipe VRF systems
- Industry leading EER/COP
- Reduced footprint outdoors
- 69 indoor units available
- Power cost distribution
- Esolution design tool
- 3 year warranty (conditional)
- 1000m total pipe run
- All compressors are inverter control
- BAC net<sup>®</sup> LonWorks<sup>®</sup> interfaceWeb Gateway options
- New SLA3 colour touch screen controls up to 128 indoors

FDCKXES6 3ø 40.0 - 136.0kW





## Before starting use

#### **Heating performance**

The heating performance values (kW) described in catalog are the values obtained by operating at an outdoor temperature of 7 C and indoor temperature of 20°C as set forth in the ISO Standards. As the heating performance decreases as the outdoor temperature drops, if the outdoor temperature is too low and the heating performance is insufficient, use other heating appliances as well.

#### Indication of sound values

The sound values are the values (A scale) measured in a chamber such as an anechoic chamber following the ISO Standards. In the actual installation state, the value is normally larger than the values given in the catalog due to the effect of surrounding noise and echo. Take this into consideration when installing.

#### Use in oil atmosphere

Avoid installing this unit in as atmosphere where oil scatters or builds up, such as in a kitchen or machine factory.

If the oil adheres to the heat exchanger, the heat exchanging performance will drop, mist may be generated, and the synthetic resin parts may deform and break.

#### Use in acidic or alkaline atmosphere

If this unit is used in acidic atmosphere such as hot spring areas having high level of sulfuric gases or in alkaline atmosphere including ammonia or calcium chloride, places where the exhaust of the heat exchanger is sucked in, or at coastal areas where the unit is subject to salt breezes, the outer plate or heat exchanger, etc., will corrode. Please ask a dealer or specialist when you use an air conditioner in places differing from a general atmosphere.

#### Use in places with high ceilings

If the ceiling is high, install a circulator to improve the heat and air flow distribution when heating.

### ▲ Safety Precautions

#### Air-conditioner usage target

The air-conditioner described in this catalog is a dedicated cooling/heating device for human use.

Do not use it for special applications such as the storage of foodstuffs, animals or plants, precision devices or valuable art, etc.

This could cause the quality of the items to drop, etc. Do not use this for cooling vehicles or ships. Water leakage or current leaks could occur.

#### Before use

Always read the "User's Manual" thoroughly before starting use.

#### **Refrigerant leakage**

The refrigerant (R410A) used for Air conditioner is non-toxic and inflammable in its original state.

However, in consideration of a state where the refrigerant leaks into the room, measures against refrigerant leaks must be taken in small rooms where the tolerable level could be exceeded. Take measures by installing ventilation devices, etc.

#### Use in snowy areas

Take the following measures when installing the outdoor unit in snowy areas

#### Snow prevention

Install a snow-prevention hood so that the snow does not obstruct the air intake port or enter and freeze in the outdoor unit.

#### Snow piling

In areas with heavy snow fall, the piled snow could block the air intake port. In this case, a frame that is 50cm or higher than the estimated snow fall must be installed underneath the outdoor unit.

#### Automatic defrosting device

If the temperature is low, and the humidity is high, frost will stick to the heat exchanger of the outdoor unit. If use is continued, the heating performance will drop.

The "Automatic defrosting device" will function to remove this frost. After heating for approx, three to ten minutes, it will stop, and the frost will be removed. After defrosting, hot air will be blown again.

#### Servicing the air-conditioner

After the air-conditioner is used for several seasons, dirt will build up in the air-conditioner causing the performance to drop. In addition to regular servicing, we recommend the maintenance contract (charged for) by a specialist.

#### Installation

Always commission the installation to a dealer or specialist. Improper installation will lead to water leakage, electric shocks and fires. Make sure that the outdoor unit is stable in installation. Fix the unit to stable base.

#### Usage place

Do not install in places where combustible gas could leak or where there are sparks.

Installation in a place where combustible gas could be generated, flow or accumulate, or places containing carbon fibers could lead to fires.

www.mhiaa.com.au

Tel: +61 7 3865 8788

Fax: +61 7 3865 6533

2/27 Kingtell Place Geebung QLD 4034

PO Box 124, Virginia QLD 4014

**Brisbane Branch** 



Fax: 1800 644 329

Melbourne Branch

Tel: +61 3 9419 0699

Fax: +61 3 9419 0788

ISO14001

10 Derby Street, Collingwood VIC 3066

#### **National Contact Information:**

Phone: 1300 138 007

#### Head Office-Sydney

9C Commercial Road Kingsgrove NSW 2208 PO Box 318 Kingsgrove NSW 1480 Tel: 1300 138 007 Fax: 1800 644 329

#### **MRE SPARE PARTS**



pumps).

Our Air Conditioning & Refrigeration Systems Headquarters is an ISO9001 approved factory for residential air conditioners and commercial-use air conditioners (including heat



comply with the requirements of ISO14001

www.mrespareparts.com.au

Our Air Conditioning & Refrigeration Systems Headquarters has been assessed and found to



Fax: +61 (0) 2 9600 8044



Tel: +61 (0) 2 9600 7444