MAPPING OF SEDIMENTARY MARINE BIOTOPES AROUND LUNDY, UK

by

PHIL SMITH¹ AND ROB NUNNY²

¹Aquatonics Ltd, Glenthorne, Searle Street, Crediton, Devon ²Ambios Environmental Consultants Ltd, 16 Alexandra Road, Bridgwater, Somerset, TA6 3HE

¹Corresponding author, e-mail: phil@aquatonics.com

ABSTRACT

This paper presents the results of the first spatially continuous survey of subtidal sedimentary habitats and benthos around Lundy. The survey was undertaken in August 2007. A novel approach was used to provide a more cost-effective, objective and reliable method for biotope mapping. Spatial continuity of mapping was achieved by using GIS-modelled output of key physical parameters. Relationships between these physically defined polygons and benthic data from 49 grab samples were used to define the biotopes and their boundaries. Ten subtidal sedimentary biotopes were identified. A total of 478 invertebrate taxa and 9 seaweeds were recorded in the survey.

Keywords: Lundy, biotope mapping, benthos, sediment, marine, Bristol Channel. GIS.

INTRODUCTION

Biotopes are geographic units that contain broadly similar habitat characteristics and biota. Boundaries between adjacent biotopes can be very clear (as in the case of zonation of different fucoid seaweeds on a steep rocky shore) or very indistinct, as is commonly the case in marine sedimentary habitats. There is an increasing demand for biotope mapping from regulatory bodies who see it as a more practical tool for management than relying on biological data not specifically related to habitat. For example, natural fluctuations in recruitment success between years can affect the relative abundance of species at a location. Seasonal variations in the biota at a location can also result in different species being dominant in different seasons. These fluctuations in dominant species can make it extremely difficult to assess whether changes are natural or affected by human activities such as fishing or dredging. Biotope mapping can assist regulatory bodies to assess whether there have been changes in the potential of the site to support the biological community expected for a particular habitat type.

The aim of this study was to map subtidal sedimentary biotopes around Lundy based on the established biotope classification as described by the Joint Nature Conservation Committee (Connor *et al.*, 2004). Due to the restricted budget, the challenge was to produce a highly cost-effective method of sampling, sample processing and biotope matching.

Mapping of subtidal sedimentary biotopes is derived from analysis of the benthic biota (species living in or on the sediment), requiring sampling of the benthos at selected sites using grabs or corers, combined with information on habitat such as depth, sediment type and water energy (wave and tidal action). Unfortunately the high cost of analysing benthic samples means that relatively few samples can be processed, which means that the location of boundaries between different biotopes is often uncertain. In recent years biotope mapping using a combination of remotely sensed data (such as sidescan and high resolution multibeam depth) and ground-truthing using grab samples has become relatively common (e.g. Foster-Smith *et al.*, 2004; Mackie *et al.*, 2006; McGonigle *et al.*, 2009; Shumchenia & King, 2010). Combining the biological data from discrete points with physical data (either modelled or acquired by remote sensing) has not proved an easy task and is made more difficult when the desired end-point is a map showing biotopes that have previously been described and agreed at a national level. We report here on a novel approach to bringing biological and physical datasets together for subtidal biotope mapping that allows likely boundaries between biotopes to be mapped more accurately and objectively.

The marine fauna of Lundy has previously been described mainly from intertidal and dive surveys and the results have been summarised in a series of papers on various taxonomic groups (e.g. Hiscock, 1975; George, 1975; Brown and Hunnam, 1977; Hayward, 1977; King, 1977; Tyler, 1979; Atkinson and Schembri, 1981; Moore, 1981; Hiscock *et al.*, 1984). The full set of papers is available at *http://www.lundy.org.uk/island/marinebiol.html*. In addition, there was a survey in July 1975, mainly on the east coast of Lundy, which included sediment cores taken by divers (Hoare and Wilson, 1977).

METHODS

Primary Data Sources. Following a review of existing data in late August 2007, 52 sampling sites were identified and a field survey was undertaken during the period 31 August to 2 September 2007 from the survey vessel 'Datchet' operating from Bideford.

Guidance at sea was achieved using the vessel's GPS system. Positioning of each grab sample (landing on the seabed) was also taken using a Garmin 12XL GPS in standalone mode giving a nominal accuracy of ±5m. Positions were logged using the WGS84 and are available in both latitude and longitude or OSGB 1936 UTM projection (converted using standard settings).

Single grab samples were taken at each of 52 sites (Figure 1) using a Mini Hamon grab (0.04m²). Dips were repeated if necessary to try and collect a single representative sample of the sediment. Sites were positioned to give a good geographical coverage in relation to an initial assessment of the likely habitat distribution.

The Hamon grab was chosen to give the best chance of acquiring reasonable samples of the coarse (gravel/cobble) substrata thought to be common around Lundy. In the event, nine of the 52 sites could not be sampled for sediment (interpreted as sediment absence), and three could not be sampled for biota. Epiflora and epifauna were obtained at six of the sites that yielded no sediment.

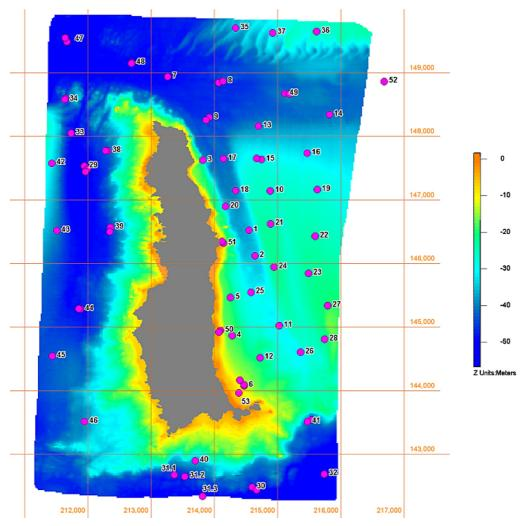


Figure 1: Sampling sites off Lundy, 2007. Seabed bathymety is shown (depth below Chart Datum)

Field processing of sediment samples. In order to retain particle-size accuracy (for gravel samples), but at the same time minimise the number of grab samples collected, a methodology was adopted whereby the coarser sediment fractions of the total sample collected were sieved for particle-size at sea, then examined for fauna. This required careful control of sieve cleaning, to ensure that biota was not lost during the sieving for particle-size. Each grab sample was examined and processed as follows:

- The full sample from the grab was emptied into a bin. A small (~250 ml) sample of the sand and fine gravel fraction (rejecting material >10mm approximately) was collected for laboratory particle-size analysis.
- The remaining sample was washed over a 4mm sieve into the receptor of a sieving table. The latter drained to the deck via a 0.5mm sieve. Thus the sample was split into two fractions (>4 mm, 4-0.5 mm) and the finer elements allowed to run to waste.

- The drained wet-weight of the 4-0.5mm fraction was recorded using a spring balance. This fraction was then examined for fauna.
- The >4 mm fraction was hand-sieved over a 0.5phi nest of sieves (-6 to -2phi, 90 to 4mm) and the weights retained on each recorded using a spring balance. These sediments were then returned to a single container and examined for fauna.

Laboratory analysis of sediments. Particle-size analysis (PSA), organic carbon (of sediments with >~5% mud) and photograph (gravel fraction, microscope images of sand) information was generated. The PSA of the fine sediment sample collected (<10mm) was analysed using standard laboratory methods. These data were combined with the field-sieved >4mm data based on the 4-10mm overlap, a method approved by The Centre for Environment, Fisheries and Aquaculture Science (CEFAS) for gravel PSA.

Field processing of biological material. After obtaining the grab sample a decision on how to process it was made, depending on the nature of the sediment. In most cases the sediment was gently agitated with seawater from a hose whilst the sample was still in a large plastic tray. The sediment was then transferred to the sieve table and the gentle washing continued until all the sediment had been thoroughly but carefully washed. During this process, just the seawater (and associated fauna) was carefully sieved over a 0.5mm mesh. Material retained on the sieve was transferred to a labelled screw-top container fixed, then preserved using 10% formalin, (buffered with borax to prevent dissolution of shell material). This 'first flush' technique has proved highly successful in previous surveys by Aquatonics Ltd as a method of obtaining small, delicate species in very good condition. The remainder of the sample was then sieved more conventionally, but using a relatively coarse mesh (1.8mm) to reduce the amount of material that had to be examined in the laboratory. Any live specimens seen on the sieve were removed, identified as far as possible and combined with the preserved material from the 0.5mm mesh. This continued until no more specimens were found. A varying proportion (5-100%, depending on volume and sediment type) of the >1.8mm fraction was then put in a labelled lidded bucket and 10% buffered formalin was added. The purpose of adding the sediment fraction was to check for any species that may be small (and therefore not visible) but dense and therefore not present in the 'first flush'. Later laboratory analysis confirmed that very few specimens were in the sediment fraction.

For samples that were mainly cobbles and coarse gravel, the material from the grab was placed onto the sieve table and hosed with water to remove surface-dwelling species, as these are often smaller and more delicate. This material was collected on a sieve with a mesh size of 0.5mm. This 'first flush' material was fixed and preserved in 10% buffered formalin in a labelled screw-top container. The remainder of the sample was then sieved through a 1.8mm mesh. Any specimens that could be seen on the 1.8mm mesh screen were removed and added to the 'first-flush' material. Representative pebbles and cobbles with attached macrofauna and species-rich stones were selected and put into a labelled lidded bucket and 10% buffered formalin was added. If sand and gravel was present a proportion (20-100%) was added to the lidded bucket.

The biota present in each sample were identified as far as practicable by eye in the field and this information was recorded on the survey log. Accurate counts were not attempted for numerous species, as they could be counted later in the laboratory. Some specimens that could be readily identified in the field were counted and returned alive, but most required laboratory checking to get an accurate identification. Any specimens returned alive were noted on the field log.

The field sampling techniques were suited to the main purpose of the survey, which was to provide a biotope map of sedimentary habitats around Lundy. Although it is likely to have recorded the majority of species present in a grab sample it will inevitably have missed some.

Laboratory examination of biota. Formalin was removed by washing each sample on a 0.5mm sieve with tap water. The 'first-flush' and hand-picked material was examined first, as this contained the majority of the specimens. With the exception of the largest cobbles, which were examined in a white tray by eye for specimens, all other material was examined under a binocular microscope, using magnifications of 7-45. Most specimens were identified by Aquatonics Ltd, using a range of taxonomic keys. Specimens which were difficult to identify in the short time available per sample were put aside and sent to Dr Peter Garwood of Identichaet for identification. Dr Garwood also provided QA advice for specimens for the voucher collection which has been produced for the Lundy study.

A modified version of the SACFOR scale was used to record the abundance of seaweeds and colonial invertebrates in the samples. The relative abundance of each taxon was assessed by eye, on a six point scale. Prior to exporting the spreadsheet to Primer®, all the taxa that were recorded on the modified SACFOR scale were assigned a score of 1 to 100, depending on their frequency in the sample.

S	Superabundant	100
A	Abundant	50
C	Common	20
F	Frequent	10
O	Occasional	5
R	Rare	1

Data were entered onto the Aquatonics Ltd Microsoft Access® database. Taxonomic nomenclature generally follows that in Howson and Picton (1997), but some taxa (e.g. some species of the polychaete genus *Syllis*) have not been described in the taxonomic literature and in these cases the most appropriate name has been used. Where available the Marine Conservation Society (MCS) code is shown (Howson and Picton, 1997), along with any common names. Data were exported to a Microsoft Excel® spreadsheet for statistical analysis.

Secondary data. A range of sources of secondary data were used to identify habitat conditions (e.g. bed sediments and tides), which included the following:

- Tides, sediments and biotopes in the outer Bristol Channel (Mackie et al., 2006).
- Diver and video observations of seabed type at the Lundy European Marine Site. (Mercer *et al.*, 2004)

- Multibeam bathymetric survey of the Lundy Marine Protected Area in 2005 (data provided by HydroSurveys).
- Admiralty chart tide data.

All data were entered into a MapInfo® GIS system. Grids were generated and analysed using Vertical Mapper software running within MapInfo. The data were interpreted and a map produced to (a) guide the field survey and (b) inform the final mapping process.

BIOLOGICAL DATA PROCESSING

Data manipulation. With such a large data set (49 sampled stations and almost 490 taxa) a statistical package was needed to determine the similarities between the fauna assemblages recorded. The analytical package used was Primer[®], the most commonly used statistical package for assessing benthic data. The biological data were analysed using two techniques, Cluster analysis and Multi-Dimensional Scaling (MDS), which show how similar sites are to each other (Clarke, 1993).

In Primer® the data were transformed to reduce the importance of the species that were numerous. The transformation chosen was log_{10} (N+1) where N is the number of individuals in a particular taxon. A similarity matrix was calculated in Primer® using the Bray-Curtis method. This similarity matrix was then used for Cluster Analysis and MDS.

Cluster analysis and MDS. Cluster analysis links sites that are most similar to each other in a dendrogram. The dendrogram was examined to determine clusters that could be related to JNCC biotopes. These clusters were plotted and were used as an aid in assigning biotopes.

MDS produces a two dimensional plot in which the sites most similar to each other occur closest together. The MDS plot is generally easier to interpret than the dendrogram from the cluster analysis, but there is still a subjective element in deciding which sites should be considered as a coherent group.

BIOTOPE DEFINITION

Assessing similarities between the biota at the sample stations was achieved by first examining the dendrogram to determine suitable clusters. These were then plotted onto the MDS figure to determine if the two methods produced similar groupings. However, cluster analysis and MDS do not give any additional weight to species that are important for biotope matching. There also has to be a subjective final sorting of the station groupings to take account of key characterising species and substratum type. All the sites from a cluster were grouped together on the Excel spreadsheet. Species that were characteristic of the cluster and other species that commonly occurred were listed.

With the habitat data derived from the primary and secondary data sources, a MapInfo GIS was created with eight layers of information (as polygons, described in results section below). From these layers, a series of eight grid files were created using Vertical Mapper (region to grid facility). The grid node spacing was 20m. With all grids open in Vertical Mapper, two types of analysis were performed to generate biotopes.

Step 1: The eight grids were interrogated and a dataset generated showing their value for every 20m spaced node across the survey area. These data were explored by sorting and generating subsets where different habitat conditions prevailed. The largest of these subsets were plotted to enable an understanding of how benthic conditions were varying within the study area. These were combined iteratively with the output of the faunal clusters to try and define the major associations between biotic assemblages and habitat type (see summary diagram in Appendix 1). This information was used to match to existing Joint Nature Conservation Committee (JNCC) biotopes where possible (Connor *et al.*, 2004). In some cases there was no good match, and the nearest JNCC biotope is shown. A few sites were not similar to any others in the survey and showed no match with any JNCC biotope. These are considered to be outliers that may require additional sampling before they can be matched.

Step 2: Once proto-biotopes had been identified, the range of habitat conditions found at each individual grab station were grouped and an envelope of conditions defined. These data were fed into the GIS as Grid Queries to generate maps of zones where the specified habitat conditions prevailed. The output of this exercise was a series of point samples where the biotope faunal assemblage was identified, and an associated polygon with comparable habitat conditions to those found at the point samples, where similar biotope conditions would therefore be expected. At most sites this process worked extremely well; at some sites the limiting conditions were not specific enough and no biotope habitat zone could be practically generated. This process was also only possible where several sites possessed the same cluster type; single-station biotopes have no spatial extent data associated with them. Also, there are zones in the survey area where sampling failed to provide information on bed conditions, primarily due to the hard nature of the substratum, and definition of biotope zones was not practical.

RESULTS

Flora and fauna. A total of 478 invertebrate taxa and 9 seaweed taxa were recorded (summarised in Table 1). The records will be added to the Marine Recorder database by Natural England. As expected, the greatest number of taxa was in the phylum Annelida (mainly polychaete worms), followed by Crustacea and Mollusca. Further taxa are likely to be present in the samples, especially amongst hydroids, encrusting bryozoans, sponges and nudibranchs. The full list of taxa recorded is shown in Appendix 2. The full data set of specimens found at each site is available from Aquatonics Ltd.

Some taxa were relatively ubiquitous, for example *Glycera lapidum* occurred at 63% of sites. Taxa that occurred at 10 or more sites are listed in Table 2.

Results from the cluster analysis and Multi-dimensional Scaling statistical analyses are shown in Figures 2 and 3 respectively.

Table 1: Summary of taxa recorded in the 2007 survey around Lundy

	NUMBER
PHYLUM	OF TAXA
Annelids (polychaete and oligochaete worms)	195
Crustaceans (e.g. shrimps, crabs and barnacles)	128
Molluscs (bivalves, snails and sea slugs)	68
Bryozoans (sea mats)	28
Echinoderms (brittlestars, sea urchins and starfish)	16
Hydroids and anemones	16
Nemertea (ribbon worms)	6
Chordates (tunicates or sea squirts)	5
Sipunculids	5
Chelicerates (sea spiders)	4
Sponges	2
Chaetognaths (arrow worms)	2
Others (1 each of flatworm, phoronid & Branchiostoma)	3
Total faunal taxa	478
Algae (seaweeds)	9

Rare and scarce species. The criteria to identify Rare and Scarce benthic species have been defined by Sanderson (1998):

- 'Nationally Rare' marine benthic species are those that occur in 8 or fewer of the 1546 10km x 10km squares within the 3-mile territorial limit of Great Britain and the Isle of Man.
- 'Nationally Scarce' marine benthic species are those that occur in 9-55 of the 1546 10km x 10km squares.

Unfortunately many marine species are small and easily overlooked in surveys and their true distribution is often only poorly known. The 'Rare and Scarce' concept is mainly useful for the more easily identifiable or larger species. Although this survey produced some unusual records, such as the capitellid polychaete *Peresiella clymenoides*, many would not be considered Rare or Scarce due to unreliability of the underlying marine datasets for small, difficult to identify species. For example *Peresiella clymenoides* has only recently been recorded from Irish waters (Dinneen, 1982) and may have been mis-identified in many surveys of UK benthos.

The Nationally Scarce 'thumbnail' crab *Thia scutellata* was recorded at Station 27 (Biotope 7A). This crab is a specialist burrower in loosely packed medium sands (Rees, 2001). It has also been recorded in similar sediments nearby by Mackie *et al.* (2006), but was not included in the list of decapods recorded around Lundy (Atkinson and Schembri, 1981).

The Nationally Scarce anemone *Mesacmaea mitchellii* was recorded at Station 19 (Biotope 5D), towards the northern end of the east coast sampling stations. It burrows in sand or gravel and has been recorded from depths of 15-100 m at locations near Plymouth, north Devon, south-west and mid Wales, the Isle of Man and West Ireland. It has previously been recorded by divers from muddy gravel and sand off the southern part of the east coast of Lundy (Hiscock, 1975).

Table 2: Taxa recorded at 10 or more stations in the 2007 survey

MCS Code	Latin name	Number of stations	% of stations
P 260	Glycera lapidum	31	63.3
P 579	Lumbrineris gracilis	29	59.2
ZB 212	Echinocyamus pusillus	27	55.1
G 1	Nemertea indeterminate	26	53.1
P 50	Harmothoe spp. (juv.)	25	51.0
S 539	Gammaropsis cornuta	24	49.0
Q 44	Anoplodactylus petiolatus	23	46.9
P 919	Mediomastus fragilis	22	44.9
S 440	Ampelisca tenuicornis	21	42.9
ZB 161	Amphipholis squamata	19	38.8
W 1702 P 699	Modiolus modiolus	19 19	38.8 38.8
S 248	Paradoneis lyra Urothoe elegans	19	38.8
P 766	Prionospio banyulensis	18	36.7
W 2059	Abra alba	17	34.7
ZB 154	Amphiura filiformis	17	34.7
W 1805	Anomiidae (saddle oysters)	17	34.7
P 1026	Scalibregma celticum	17	34.7
P 712	Apistobranchus tullbergi	16	32.7
S 1197	Bodotria scorpioides	16	32.7
P 380	Eusyllis blomstrandi	16	32.7
P 421	Exogone hebes	16	32.7
P 846	Tharyx killariensis	16	32.7
R 41	Verruca stroemia	16	32.7
S 503	Cheirocratus spp.	15	30.6
P 1117	Sabellaria spinulosa	15	30.6
P 789 W 2104	Spio decorata Timoclea ovata	15 15	30.6 30.6
Q 15	Achelia echinata	14	28.6
Q 13	Callipallene brevirostris	14	28.6
P 829	Caulleriella alata	14	28.6
Y 14	Crisia aculeata	14	28.6
P 804	Magelona alleni	14	28.6
ZB 166	Ophiura spp.(juv.)	14	28.6
S 262	Parametaphoxus pectinatus	14	28.6
P 94	Pholoe synophthalmica	14	28.6
P 718	Poecilochaetus serpens	14	28.6
S 138	Synchelidium maculatum	14	28.6
S 186 S 1208	Cressa dubia Eudorella truncatula	13	26.5 26.5
P 1093	Galathowenia oculata	13	26.5
S 254	Harpinia antennaria	13	26.5
P 1098	Owenia fusiformis	13	26.5
W 2006	Phaxas pellucidus	13	26.5
P 971	Praxillela affinis	13	26.5
P 321	Syllidia armata	13	26.5
S 438	Ampelisca spinipes	12	24.5
S 159	Amphilochus neopolitanus	12	24.5
D 649	Epizoanthus couchii	12	24.5
P 494	Nephtys spp. (juv.)	12	24.5
P 921	Notomastus latericeus	12 12	24.5
S 1482 W 491	Pisidia longicornis Polinices pulchellus	12	24.5 24.5
P 358	Syllis sp. E	12	24.5
S 498	Abludomelita obtusata	11	22.4
S 579	Aora gracilis	11	22.4
NONE	Branchiostoma lanceolatum	11	22.4
P 502	Nephtys kersivalensis	11	22.4
L 11	Sagitta spp.	11	22.4
P 430	Sphaerosyllis taylori	11	22.4
P 796	Spiophanes kroyeri	11	22.4
S 1142	Tanaopsis graciloides	11	22.4
S 423	Ampelisca spp. (juv.)	10	20.4
P 1139	Ampharete lindstroemi	10	20.4
Y 17	Crisia eburnea	10	20.4
P 422	Exogone naidina	10	20.4
S 651 P 925	Pariambus typicus Peresiella clymenoides	10 10	20.4
P 762	Polydora socialis	10	20.4
P 794	Spiophanes bombyx	10	20.4
- 1/4	оргорианез общоух		20.4

Seventy taxa were found at 10 or more sites. For each taxon the Marine Conservation Society Code (MCS) is shown.

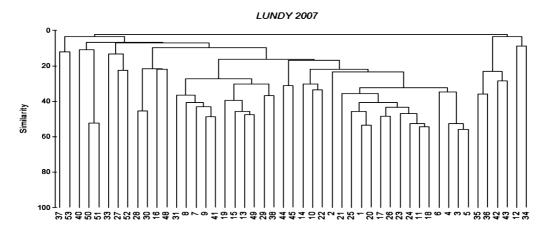


Figure 2: Dendrogram from Primer cluster analysis of community similarity between sample sites. The x axis shows the site number. The y-axis is the Bray Curtis % similarity coefficient

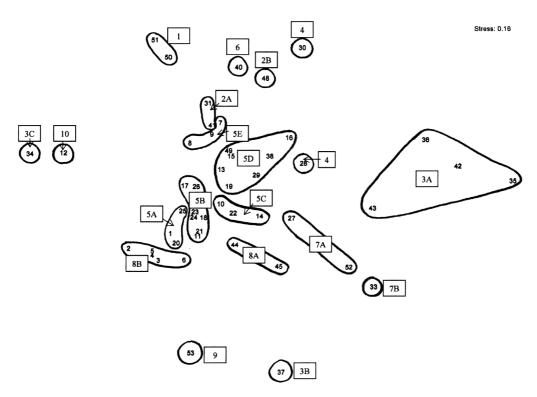


Figure 3: Multi-dimensional Scaling (MDS) plot. Polygons were drawn around sites that were considered to be in the same biotope. Labels in boxes are the biotope numbers used in Table 5

BIO-PHYSICAL PARAMETERS

Bed sediments. The particle-size and visual characteristics of the bed sediment provide:

- 1) A description of the physical substrata that the benthic fauna inhabit.
- 2) A guide to the sedimentary conditions (water column energy, sediment sources and transport, carbon input and accumulation), key factors controlling the type of fauna found. These data also provide information on the connectivity in time and space between sampled sites, linking zones where processes have created similar deposit characteristics.

The organic carbon of the mud fraction of the sediments was very constant (1.35 to 1.68%, eight analyses conducted), so mud content can be used as a good indicator of carbon content.

A series of indices were derived that would reflect key characteristics of the sediment in determining the faunal assemblages. These are listed in Figure 4 and Table 3, and explained here.

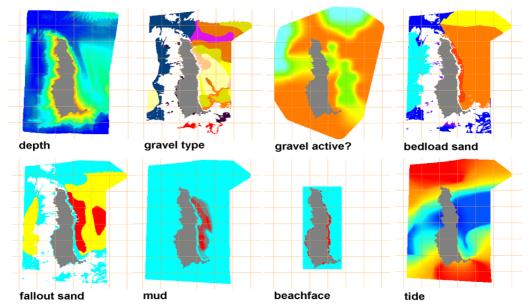


Figure 4: Habitat grids used for biotope definition. See Table 4 for colour codes

GRAVEL and COBBLES

- 1. The % content of material >2 mm, categories grouped as zero, 1-10%, 10-20% and then local higher ranges (e.g. 50-90%). At about 35% gravel, all finer sediment is essentially matrix material.
- 2. Whether the gravel was shell or of lithologic origin. Three categories were defined, all shell, shell with traces of stone, or mixed stone and shell. These distinctions have important implications for the stability of the sediments.
- 3. Whether the gravel was bright or dull that is it had been exposed at the sediment water interface or buried within the sediment (see Plate 1). Three indices were measured, bright, dull or an indeterminate mix, for purposes of the biotope map. The information indicates whether the benthic interface was gravel or not.





Plate 1: Photographs of buried gravel (dull, left) and active gravel (bright, right)

Table 3: Categories of physical habitat parameters used in the GIS analysis. A GIS layer was created for each of the seven 'variables' listed in the table. The range of values assignable to each variable is shown, together with the GIS search instruction that could be applied to that layer during grid analyses (e.g. equal to, less than). This Table is a key for Figure 6

DEPTH	= < >	Any value (m)
GRAVEL TYPE	and/or G	1-10%, shell with traces of lithogenoc material 1-10%, shell with traces of lithogenoc material 1-10%, mixed shell and lithogenic material 10-20% all shell 10-20% shell with traces of lithogenic material 10-20% mixed shell and lithogenic material 30-40% shell in sandy gravels amongst rock on W and S coast 20-30% mixed shell and lithogenic material, north of Lundy 30-70% mixed shell and lithogenic gravel, scour zone patchy deposits
GRAVEL ACTIVE?	= < > C 1 2 3	Dull (buried) gravel Intermediate/Indeterminate
BEDLOAD SAND	=<> C 1 2 3 4 5	West Coast, principally lithogenic mode 2.0-1.9 phi, well sorted Ridges to the north east of Lundy, principally lithogenic mode 1.5phi, very well sorted East coast, principally lithogenic, mode 2.0 phi, moderately to well sorted East coast, sand zone below beach foot, principally lithogenic, mode 0.2 - 1.5 phi moderately sorted
FINE FALLOUT SAND	=<> C	Fine/very fine sand population forms minor component of sand fraction
MUD	=<> C E 11 15 21	5-10% siltclay 10-15% siltclay 15-20% siltclay
BEACHFACE	Null or Any Value	Polygon of extents of subtidal beachface
TIDE	=<> 50 75 10 12 15	5 00 25

SAND

With the high tidal energy levels at Lundy, the sediments generally contained well defined lognormal sand grain populations. Examples are shown in Figure 5.

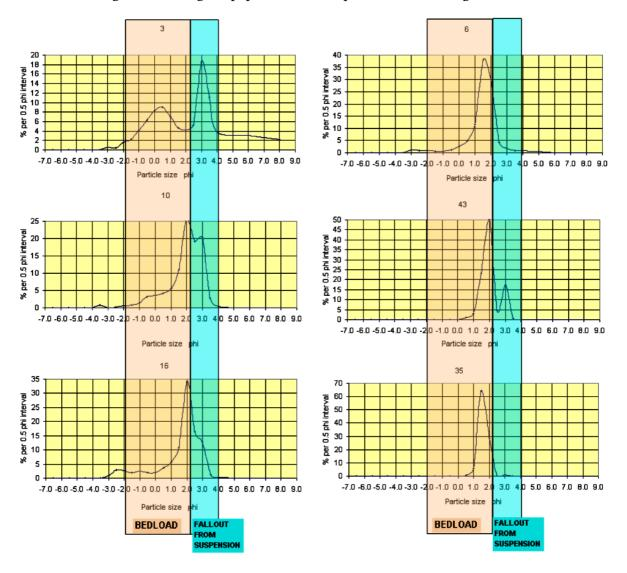


Figure 5: Examples of sand particle-size populations. For sample sites see Figure 1

4. Bedload sand population (sand mode in the range 200 to 2000µm). The presence of this population shows the occurrence of periods of bedload sand transport under tide or wave action. In general the frequency of occurrence of these episodes is indicated by the level of sorting, and the energy of the water movement by the modal size (coarser equals higher velocity). Five zones of consistent bedload type were identified for biotope mapping, with modes mostly in the range 1.5 to 2.0phi (355 to 250µm). In zones 1-4 the sands were of consistent nature, predominantly of lithogenic origin. In zone five the sands were composed of shell and bryozoan debris.

5. Suspended sand population (sand mode in the range 63 to $200\mu m$). A particle population with a mode at 3phi ($125\mu m$) was ubiquitous through much of the survey area. The presence of this population shows a fallout of fine sand from suspension. Seven levels of the relative contribution of this population to the sand fraction at each station were identified, from absent through to very dominant. This fine sand is being generated within the Lundy surf zone, from where it escapes to accumulate in deeper quieter waters, carried by the residual currents mostly to the east, much accumulating in the lee of Lundy (Figure 6). An index was prepared from this data (suspended sand population absent, subsidiary or dominant) for use in the habitat mapping.

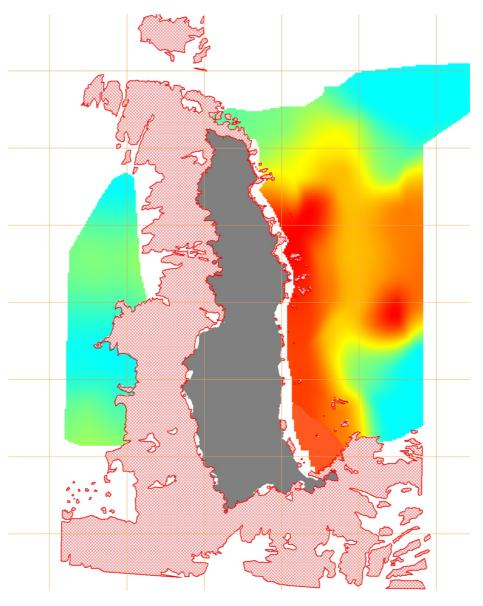


Figure 6: Fine/very fine sand accumulation around Lundy (blue is low level, red is high level, pink is rock outcrop). From GIS contouring of point sample data

SILTCLAY

6. Mud is only present in a restricted zone in the lee (east inshore) side of Lundy, where it can reach \sim 28% of the sediment. Five mud-content zones were created, defined by the minimum siltclay (material <63 μ m) content in the zone.

Water parameters, bathymetry and tide. Salinity and temperature were taken to be uniform across the survey area. Bathymetric data were available from the 2005 Hydrosurveys work. Depths are plotted in Figures 1 and 4. When mapping zones of bed sediment conditions as regions and grids in the GIS, information plotted from earlier surveys was used as a guide, together with (in the zone immediately east of Lundy), a map of bed backscatter values (see data sources). The high-resolution (1m bin) multibeam bathymetric data was used to plot the distribution of rock (based on recognition of strata). It was also possible to plot the extent of the subtidal beachface along the eastern shore of Lundy from this data, as the extensive coarse (boulder/cobble/gravel) beach has a distinct break of slope at its foot. Smaller beachface deposits elsewhere were 'guesstimated' from OS map data.

Peak tidal current values were derived from the BIOMOR4 study, originally predicted from a modelling study of the whole Bristol Channel. The isolines in this source of information stopped several kilometres short of the Lundy coast, but based on tide race information (Chart) an approximate map showing the peak depth-averaged flow velocities has been generated (Figure 4). Peak depth-averaged velocities range from 40-150 cm s⁻¹.

BIOTOPES RECORDED

The biotope map for grab sampling sites from the 2007 survey is shown in Figure 7 and the characteristics of each biotope are summarised in Table 4.

In the following biotope descriptions characterising taxa are listed in descending numerical combined counts for all sites in the biotope (or for colonial species the equivalent numerical value 1=Rare, 5=Occasional, 10=Frequent, 20=Common, 50=Abundant, 100=Superabundant). Where there is a tie in numerical value they are then listed alphabetically. More complete listings are provided in Appendix 2.

The JNCC biotope names used are shorthand versions of the full biotope name and start with the substratum type, which is either IR (for infralittoral rock) or SS (for subtidal sediments)

Biotope 1: Tide-swept mixed substrata. Stations 50 and 51. Cobbles and boulders in photic zone, east coast of Lundy.

Close match with JNCC biotope IR.MIR.KR.LhypTX *Laminaria hyperborea* on tide-swept, infralittoral mixed substrata. However, as there are a large number of JNCC biotopes that include *Laminaria hyperborea* it is possible that surveys by divers may record a slightly different biotope. 34-41 taxa recorded, total of 52 taxa at two stations.

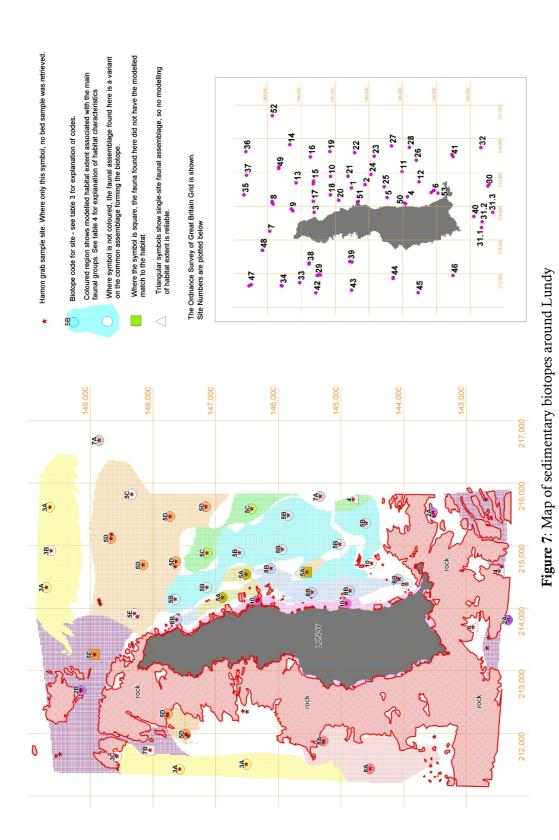
Characterising taxa - algae: Laminaria hyperborea, Membranipora membranacea, Phycodrys rubens, Membranoptera alata. Also recorded: Palmaria palmata, Cryptopleura ramosa, Rhodymenia pseudopalmata and Lomentaria articulata.

Table 4: Summary of biotopes recorded

NEAREST INCC BIOTOPE	a. IR.MIR.KR.LhypTX Laminaria hyperborea on tide-swept, infralittoral mixed substrata	Species rich version of SS.S.CS.CCS.PomB <i>Pomatoceros triqueter</i> with barnacles and bryozoan crusts on unstable circalittoral cobbles and pebbles hs	ella Some similarities with SS.S.CS.CCS.PomB <i>Pomutoceros triqueter</i> with barnacles and bryozoan crusts on unstable circalittoral cobbles and pebbles	SS.SSA.IFiSa.IMoSa Infralittoral mobile clean sand with sparse fauna	SS.SSA.IFiSa.IMoSa Infralittoral mobile clean sand with sparse fauna	SS.SSA.IFiSa.IMoSa Infralittoral mobile clean sand with sparse fauna	Similar to SS.SSA. IFiSa. ScupHyd <i>Serularia cupressina</i> and <i>Hydrallmania falcata</i> on tide-swept sublittoral sand with cobbles or pebbles. Note that <i>Hydrallmania falcata</i> not recorded	Station 25 had some similarities with SS.S.CS.CCS.MedLumVen Mediomastus fingilis, Lumbrineris spp. and venerid bivalves in circalittoral coarse sand or gravel, due to the presence of the venerid bivalve Timoclea ovata. Stations 1 & 20 shared many taxa with St 25, but also had similarities with Biotope 8B	Most stations were a good match with SS.SCS.CCS.MedLumVen Medionnastus fragilis, Lumbrineris spp. and venerid bivalves in circalittoral coarse sand or gravel	Stations 10 and 22 were a reasonably good match with SS.SCS.CCS.MedLumVen meis Mediomastus fragilis, Lumbrineris spp. and venerid bivalves in circalittoral coarse sand or gravel. The venerid bivalves were Timoclea ovata (St 10) and Circomphalus casina and Dosinia lupinus (both at St 22)	Some stations were a reasonably good match with SS.SCS.CCS.MedLumVen Mediomustus fragilis, Lumbrineris spp. and venerid bivalves in circalittoral coarse sand or gravel. The densities of Subellaria spinulosa were moderately high at 5 of the 6 stations, and it may be that this grouping represents a biotope complex of SS.SCS.CCS.MedLumVen and S.SBR.PoR.SspiMx Sabellaria spinulosa on stable circalitroral mixed sediment.
CHARACTERISING TAXA INCLUDE	Laminaria hyperborea, Membranipora membranacea, Phycodrys rubens, Membranopiera alata. Helcion pellucidum, Odontosyllis ctenostoma, Jassa falcata, Eusyllis blomstrandi, Orisia eburnea, Obelia geniculata, Aora gracilis, Electra pilosa and Alcyonidium gelatinosum	Bamacles (mainly Vernuca streenia, also B. crenatus), Anomiidae (saddle oysters), Psidia longicornis, Amphipholis squamata, Eusyllis blomstrandi, Epizcanthus couchti, Pomacoeros triqueter & P. tamarckii, Pseudoprotella phasma, Modiolus modiolus, Amphilochus manudens, Nudibranchs	Anomiidae, Puellina venusta, Eusyllis blomstrandi, Abietinaria abietina, Electra pilosa, Escharella variolosa, Sertularia cupressina, Sertularia spp. Tridentata distans and Pomatoceros lamarckii	Nephtys cirrosa, often with Glycera oxycephala, Magelona johnstoni and Scolelepis bonnieri	Magelona alleni, Magelona sp. and Echinocyamus pusillus	Caecum glabrum, Erichthonius spp. Lagis koreni, Mediomastus fragilis, Nephrys spp. (juv) and the brittlestar Ophiacis balli	Modiolus modiolus, Sertularia capressina, Dynamena pumila, Electra pilosa and Verruca stroemia. Single specimens of hermit crabs (Paguridae) and Amphioxus (Branchiostoma lanceolatum) were recorded at Station 28	Ampelisca tenuicornis, Apistobranchus tullbergi, Parametaphoxus pectinatus, Eudorella truncatula, Nemettea indeterminate, Mediomastus fragilis, Lumbrineris gracilis, Praxillela affinis, Exogone hebes, Harmothoe spp (juv)., Paradoneis lyra, Nephys kersivalensis, Tanaopsis graciloides, Spio decorata, Bedotria scorpioides and Spiophanes bombyx	47-100 (217) Characterising taxa: Ampelisca tenuicornis, Apistobranchus tullbergi, Urothoe elegans, Poecilochaetus serpens, Lumbrineris gracilis, Gammaropsis cornuta, Glycera lapidum, Harpinia antennaria. Timoclea ovata and Mediomastus fragilis	Abludomelita obtusata, Gammaropsis cornuta, Urothoe elegans, Giycera lapidum, Echinocyamus pusillus, Nemerea indereminate, Lumbrineris gracilis, Anoplodactylus petiolatus and Paradoneis lyra.	Gammaropsis comuta, Giycera lapidum and Echinoquamus pusillus. Usually present: Sabellaria spinulosa, Modiolus modiolus, Verruca stroemia, Anomiidae, Crisia aculeata, Achelia echinata, Prionospio banyulensis, Ampelisca spinipes, Syllis sp. E and Timoclea ovata
TAXA PER GRAB (AND TOTAL IN BIOTOPE)	34-41 (52)	60-100 (126)	23	2-12 (18)	3	4	7-26 (28)	46-66 (108)	47-100 (217)	32-63 (101)	23-78 (192)
STATIONS IN BIOTOPE	50 & 51	31 & 41	48	35, 36, 42 & 43	37	34	28 & 30	1, 20 & 2	11, 17, 18, 21, 23, 24,	10, 14 & 22	13, 15, 16, 19, 29, 38
BIOTOPE	1	2A	2B	3A	3B	3C	4	5A	5B	5C	SD.

Table 4: Summary of biotopes recorded (cont.)

NEAREST INCC BIOTOPE	SS.SBR.PoR.SspiMx Sabellaria spinulosa on stable circalittoral mixed sediment	f Unmatched to any JNCC biotope. The substrate was fine shell gravel, with the venerid Clusivialla fasciata present. The substrate and presence of venerid bivalves suggests some similarities with SS.SCS.CCS.MedLumVen Mediomastus fugilis, Lumbrineris spp. and venerid bivalves in circultitoral coarse sand or gravel, but M. fugilis and Lumbrineris spp. were absent	Similar to SS.SCS.ICS.HeloMsim Hesionura elongata and Microphthalmus similis with other interstitial polychaetes in infralittoral mobile coarse sand. In these examples the polychaete Microphthalmus similis was not recorded	Similar to SS.SCS.ICS.HeloMsim <i>Hesionum elonguta</i> and <i>Microphthalmus similis</i> with other interstitial polychaetes in infralittoral mobile coarse sand. In these examples the polychaete <i>Microphthalmus similis</i> was not recorded	No close match with any JNCC biotope. Intermediate between SS.SMU.CSaMu.LkorPpel <i>Logis koreni</i> and <i>Phaxas pellucidus</i> in circalittoral sandy mud and SS.SSA.CMuSa.AalbNuc <i>Abra alba</i> and <i>Nucula nitidosa</i> in circalittoral muddy sand or slightly mixed sediment	No close match with any JNCC biotope. Intermediate between SS.SMU CSaMu. IkoPpel Lagis koreni and Phaxas pallucidus in circalitroral sandy mud and SS.SSA. CMuSa. AalbNuc Abra alba and Nucula nitidosa in circalitroral muddy sand or slightly mixed sediment	No close match with any JNCC biotope. Intermediate between SS.SMU.CSaMu.LkorPpel <i>Logis koreni</i> and <i>Phaxas pellucidus</i> in circalittoral sandy mud and SS.SSA.IMuSa.SsubNhom <i>Spisula subtruncata</i> and <i>Nephtys hombergii</i> in shallow muddy sand. Note that neither <i>Lagis koreni</i> nor <i>Spisula subtruncata</i> were recorded	Species-poor variation of SS.SMX.OMx Offshore circalittoral mixed sediment?
CHARACTERISING TAXA INCLUDE	91-123 (208) Anomiidae (saddle oystexs), Sabellaria spinulosa, Modiolus modiolus, Veruca streenia, Pisidia longicornis, Harmothoe spp., Adrelia echinata, Eusyllis blomstrandi, Crisia aculeata, Cressa dubia, Chycra lapidam, Putisca marina, Amphipholis squamata, Nudibranchia indeterminate. Aova gracilis, Echinocyamus pusillus, Modiolara turnida, Syllidia armata, Lumbimers gardis, Eriothonius pundatus, Spinia binghani, Epizoanthus couchii, Hiada artica, Ampelisca tenuicomis, Ampharete lindsroomi, Callipollera berivostrs, Maera othonis, Gammaropsis.comta, Parvicardiun ovale, Crisia eburmea, Adyte pellucida, Pholos synophthalmica and Ampelisca spinipes	Large number of the gammarid amphipod Socarmes erythrophthalmus and high diversity of foliose bryozoans (Crisia aculeata, Crisia eburnea, Crisia denticulata and Crisidia comuta)	Glycera lapidum, Polygordius lacteus, Hesionura elongata, Pisione remota and Grania spp.	Single specimens each of Glycera lapidum, Hesionura elongata, Amphilochus neopolitanus and Ophiura sp.	Abra alba, Echinocyamus pusillus, Glycera lapidum, Spisula elliptica, Phaxas pellucidus, Sthenelais limicola, Sagitta Spp., Callianassa subterranea, Lagis koreni and Polinices pulchellus	Tubifocides amplivasatus, Parametaphosas pectinatus, Tharys killariensis, Spio decorata, Nemertea indeterminate, Ampelisca tenticornis, Ampelisca spp. (twv) and Lambrineris guallis. Usually present Hampinia antennaria, Eudorella truncatula, Abra alba, Pariambus typicus, Amplina filifornis, Perioalodes longimanus, Phaxas pellucidus, Anoplodactylus petiolatus, Nephys hombergii & Mediomastus fragilis	Ampelisca brevicornis, Magelona alleni, Marphysa bellii, Aricidea minuta, Lumbrineris gracilis, Nephys hombergii, Pariambus typicus, Phaxas pellucidus, Polydora socialis, Terebellides stroemi and Tharyx killariensis	Hydroides norvegica, Epizoanthus couchii, Golfingia vulgaris vulgaris, Notomastus latericeus, Ampelisca spinipes, Amphiura filiformis, Euchymene lumbricoides, Mediomastus fragilis, Nematonereis unicornis, Notomastus sp., Photis longicaudata, Terebellides stroemi, Trichobranchus roseus and Upogebia deltaura.
TAXA PER GRAB (AND TOTAL IN BIOTOPE)	91-123 (208)	25	13-30 (38)	4	36-37 (53)	30-52 (117)	11	14
BIOTOPE STATIONS IN BIOTOPE	7,8&9	40	27 & 52	33	44 & 45	2, 3, 4, 5, 6	53	12
BIOTOPE	5E	9	7A	7B	8A	8B	6	10



- 58 -

Characterising taxa - invertebrates: Helcion pellucidum, Odontosyllis ctenostoma, Jassa falcata, Eusyllis blomstrandi, Crisia eburnea, Obelia geniculata, Aora gracilis, Electra pilosa, Dexamine spinosa, Pseudoprotella phasma, Apherusa bispinosa, Ischyrocerus anguipes?, Autolytus spp., Phtisica marina, Caprella acanthifera, Oriopsis armandi, Modiolus modiolus, Ophiothrix fragilis and Alcyonidium gelatinosum.

Biotope 2 complex: Cobbles and pebbles. Similar to SS.SCS.CCS.PomB *Pomatoceros triqueter* with barnacles and bryozoan crusts on unstable circalittoral cobbles and pebbles.

<u>Biotope 2A</u>. Stations 31 & 41. Cobbles. Scoured cobble pavements at St 31; stable cobbles with some gravel/sand matrix at St 41.

Similar to SS.SCS.CCS.PomB *Pomatoceros triqueter* with barnacles and bryozoan crusts on unstable circalittoral cobbles and pebbles. This is a species-rich variation, suggesting that the cobbles are not regularly disturbed.

60-100 taxa per grab, total of 126 taxa recorded in three sites.

Similar to Assemblage V of Mackie *et al.* (2006), which they did not assign to a JNCC biotope and considered to be a biotope complex. However, they also stated that the presence of *Pomatoceros* spp., barnacles and bryozoans could be viewed as indicative of SS.SCS.CCS.PomB. Their nearest station in this Assemblage was OBC 28. This was their second closest station to Lundy, approximately due north.

Characterising taxa: Barnacles (mainly *Verruca stroemia*, also *B. crenatus* at Station 31), Anomiidae (saddle oysters), *Pisidia longicornis, Harmothoe* spp., *Amphipholis squamata, Eusyllis blomstrandi, Epizoanthus couchii, Pomatoceros triqueter, P. lamarckii, Pseudoprotella phasma, Modiolus modiolus, Amphilochus manudens, Cressa dubia,* Nudibranchia indeterminate, *Balanus crenatus, Ceradocus semiserratus, Janira maculosa, Cheirocratus* spp., *Stenothoe marina, Glycera lapidum, Callipallene brevirostris, Hinia incrassata, Pholoe synophthalmica, Sphaerosyllis bulbosa, Lepidonotus squamatus* and *Munna minuta*.

Biotope 2B. Station 48. Scoured cobble pavement.

Some similarities with SS.SCS.CCS.PomB *Pomatoceros triqueter* with barnacles and bryozoan crusts on unstable circalittoral cobbles and pebbles; however at Station 48 no barnacles were recorded.

23 taxa per grab.

Similar to Assemblage V of Mackie *et al.* (2006), which they did not assign to a JNCC biotope and considered to be a biotope complex (see above). Their nearest station in this Assemblage was OBC 28. This was their second closest station to Lundy, approximately due north of the island and close to Station 48.

The commonest (or, in the case of colonial bryozoans, the most widespread) taxa were Anomiidae, *Puellina venusta, Eusyllis blomstrandi, Abietinaria abietina, Electra pilosa, Escharella variolosa, Sertularia cupressina, Sertularia* spp. *Tridentata distans* and *Pomatoceros lamarckii*.

Biotope 3 complex: Mobile medium sand. SS.SSA.IFiSa.IMoSa

<u>Biotope 3A</u>. Stations 35, 36, 42 & 43. Well sorted medium sands with active bed transport. SS.SSA.IFiSa.IMoSa Infralittoral mobile clean sand with sparse fauna.

2-12 taxa per grab. Total of 18 taxa recorded at the four stations.

Characterising taxa: *Nephtys cirrosa*.

Other taxa recorded at 50% of stations: *Glycera oxycephala, Magelona johnstoni* and *Scolelepis bonnieri*.

<u>Biotope 3B</u>. Station 37. Well sorted medium sands with active bed transport. SS.SSA.IFiSa.IMoSa Infralittoral mobile clean sand with sparse fauna.

3 taxa per grab (Magelona alleni, Magelona sp. and Echinocyamus pusillus).

Due to the very sparse invertebrate fauna in this biotope it is possible that Station 37 was very similar to those in Biotope 3A, and that further grab samples at this location would have included specimens of, for example, *Nephtys cirrosa*.

Biotope 3C. Station 34. Well sorted medium sands with active bed transport.

SS.SSA.IFiSa.IMoSa Infralittoral mobile clean sand with sparse fauna.

The only taxa recorded were single specimens of *Caecum glabrum, Erichthonius* sp. *Lagis koreni, Mediomastus fragilis, Nephtys* sp. (juv) and the brittlestar *Ophiactis balli*.

Biotope 4: Tide-swept sand with cobbles or pebbles. Stations 28 & 30. Two different sediment types. Station 28 was 1-10% gravel (shell with some lithogenic) and medium sand bedload transport. Station 30 was sandy gravel with a 30-40% shell content.

Similar to SS.SSA.IFiSa.ScupHyd *Sertularia cupressina* and *Hydrallmania falcata* on tide-swept sublittoral sand with cobbles or pebbles. Note that *Hydrallmania falcate* was not recorded.

7-26 taxa per grab. Total of 28 taxa recorded at the three stations.

Similar to Assemblage IVc of Mackie et al. (2006).

Characterising taxa: Modiolus modiolus, Sertularia cupressina, Dynamena pumila, Electra pilosa and Verruca stroemia.

Single specimens of hermit crabs (Paguridae) and Amphioxus (*Branchiostoma lanceolatum*) were recorded at Station 28.

Biotope 5 complex: Coarse sand or gravel/mixed sediment. 5A-5D had similarities with SS.SCS.CCS.MedLumVen *Mediomastus fragilis, Lumbrineris* spp. and venerid bivalves in circalittoral coarse sand or gravel. Biotope 5D had relatively high densities of *Sabellaria spinulosa* and may be intermediate between S.SCS.CCS.MedLumVen and SS.SBR.PoR.SspiMx *Sabellaria spinulosa* on stable circalittoral mixed sediment. Biotope 5E had even higher densities of *Sabellaria spinulosa* and was a reasonable match with SS.SBR.PoR.SspiMx. One of the most interesting features of Biotopes 5A and 5B were the high densities of the polychaete *Apistobranchus tullbergi*, which was not recorded at any of the locations sampled by Mackie *et al.* (2006). This species is strongly associated with the higher mud fraction sediments that lie along the east coast of Lundy. It is possible that the presence of this species in high densities represents an entity that could be proposed to the JNCC as a new biotope.

Sabellaria spinulosa was recorded at 15 stations. The highest densities occurred at St 8 (218 individuals, equivalent to 5450 m⁻²), in Biotope 5E. The two other stations in Biotope 5E (St 7 and St 9) also had moderately high densities of *S. spinulosa*, equivalent to 525 and 875 m⁻² respectively. St 26 (Biotope 5B) had a density of 1975 m⁻². Using a proposed scoring system for evaluating *Sabellaria spinulosa* 'reefiness' (Hendrick & Foster-Smith, 2006) most of the locations where *Sabellaria spinulosa* was present in

reasonable numbers would be considered to belong to the 'low reefiness' category, but St 26 and St 8 were of 'medium reefiness'. The latter two stations were not in the 'high reefiness' category as the tubes did not extend more than 15 cm above the surface and there is no evidence that they were found 'persistently over time' at the same location.

<u>Biotope 5A</u>. Stations 1, 20 and 25. Three samples with various mixed sediments (St 1 mud with some medium sand and shell gravel; St 20 sand with some mud and some fine shell gravel; St 25 gravel with medium /coarse sand and some mud).

Station 25 had some similarities with SS.SCS.CCS.MedLumVen *Mediomastus fragilis, Lumbrineris* spp. and venerid bivalves in circalittoral coarse sand or gravel, due to the presence of the venerid bivalve *Timoclea ovata*.

Stations 1 & 20 shared many taxa with St 25, but also had similarities with Biotope 8B. 46-66 taxa per grab (mean 54 taxa). Total of 108 taxa at three stations.

Broad similarities with Assemblage IVa of Mackie et al. (2006).

Characterising taxa: Ampelisca tenuicornis, Apistobranchus tullbergi, Parametaphoxus pectinatus, Eudorella truncatula, Nemertea indeterminate, Mediomastus fragilis, Lumbrineris gracilis, Praxillela affinis, Exogone hebes, Harmothoe spp., Paradoneis lyra, Nephtys kersivalensis, Tanaopsis graciloides, Spio decorata, Bodotria scorpioides and Spiophanes bombyx. Taxa present at 67% of stations: Tubificoides amplivasatus, Anoplodactylus petiolatus, Spiophanes kroyeri, Peresiella clymenoides, Gammaropsis cornuta, Abra alba, Tharyx killariensis, Galathowenia oculata, Scalibregma celticum, Euclymene sp A, Notomastus latericeus, Sthenelais boa, Ampharete lindstroemi, Amphiura filiformis, Glycera alba, Glycera lapidum, Phyllodoce rosea, Diastylis sp (juv), Ebalia cranchii, Glycinde nordmanni, Nephtys spp. (juv), Phaxas pellucidus and Podarkeopsis capensis.

Biotope 5B. Stations 11, 17, 18, 21, 23, 24 & 26.

Most sites had 1-10% gravel (shell or mixed), 20-25% mud and bedload transport of medium sand. Most stations were a good match with SS.SCS.CCS.MedLumVen *Mediomastus fragilis*, *Lumbrineris* spp. and venerid bivalves in circalittoral coarse sand or gravel. As would be expected for this biotope the main venerid bivalve was *Timoclea ovata*. The high densities of the polychaete *Apistobranchus tullbergi* are probably unusual for this biotope, particularly considering that this species was not recorded at any locations in the nearby survey by Mackie *et al.* (2006).

47-100 taxa per grab (mean 78.4). Total of 217 taxa at seven stations.

Similar to Assemblage IVa of Mackie et al. (2006).

Characterising taxa: Ampelisca tenuicornis, Apistobranchus tullbergi, Urothoe elegans, Poecilochaetus serpens, Lumbrineris gracilis, Gammaropsis cornuta, Glycera lapidum and Harpinia antennaria.

Taxa present at 71% of stations included: Abra alba, Tubificoides diazi?, Praxillela affinis, Harmothoe spp., Tharyx killariensis, Anoplodactylus petiolatus, Nemertea indeterminate, Amphiura filiformis, Exogone hebes, Nephtys kersivalensis, Phoronis spp., Parametaphoxus pectinatus, Galathowenia oculata, Mediomastus fragilis, Echinocyamus pusillus, Pholoe synophthalmica, Photis longicaudata, Scalibregma inflatum, Eudorella truncatula, Paradoneis lyra, Amphipholis squamata, Caulleriella alata, Owenia fusiformis, Spiophanes kroyeri, Tanaopsis graciloides, Magelona alleni, Scalibregma celticum, Euclymene oerstedii, Prionospio banyulensis, Timoclea ovata, Bodotria scorpioides and Polinices pulchellus.

<u>Biotope 5C</u>. Stations 10, 14 and 22. Stations 10 and 22 had 1-10% mixed gravel, with bedload transport of medium sand and some fine sand fallout. Station 14 was broadly similar but had a higher proportion of gravel.

Sites 10 and 22 were a reasonably good match with SS.SCS.CCS.MedLumVen *Mediomastus fragilis, Lumbrineris* spp. and venerid bivalves in circalittoral coarse sand or gravel. The venerid bivalves were *Timoclea ovata* (Station 10) and *Circomphalus casina* and *Dosinia lupinus* (both at Station 22). Only Station 10 had *Mediomastus fragilis* present (a single specimen).

32-63 taxa (mean 46.0). Total of 101 taxa at three stations.

Broad similarities with Assemblage IVa of Mackie et al. (2006).

Characterising taxa: Abludomelita obtusata, Gammaropsis cornuta, Urothoe elegans Glycera lapidum, Echinocyamus pusillus, Nemertea indeterminate, Lumbrineris gracilis, Anoplodactylus petiolatus and Paradoneis lyra.

Taxa present at 67% of stations: Tubificoides diazi?, Apistobranchus tullbergi, Amphilochus neopolitanus, Exogone hebes, Notomastus sp. E, Phyllochaetopterus (socialis?), Galathowenia oculata, Owenia fusiformis, Amphipholis squamata, Amphiura filiformis, Syllides japonica, Synchelidium maculatum, Aglaophamus rubella, Aponuphis bilineata, Caulleriella alata, Guernea coalita, Marphysa bellii, Sphaerosyllis bulbosa, Syllis sp. D, and venerid bivalves (Timoclea ovata, Circomphalus casina & Dosinia lupinus).

<u>Biotope 5D</u>. Stations 13, 15, 16, 19, 29, 38 and 49. Most stations had 10-20% of mixed gravel, with bedload transport of medium sand and a zone of some fine sand fallout. Station 29 was similar but with 30-70% of mixed gravel.

Some stations were a reasonably good match with SS.SCS.CCS.MedLumVen *Mediomastus fragilis, Lumbrineris* spp. and venerid bivalves in circalittoral coarse sand or gravel. As would be expected for this biotope the main venerid bivalve was *Timoclea ovata*. The number of *Mediomastus fragilis* was lower than expected and this species was only recorded at Stations 13 and 29. The densities of *Sabellaria spinulosa* were moderately high at 5 of the 6 stations, and it may be that this grouping represents a biotope complex of SS.SCS.CCS.MedLumVen and S.SBR.PoR.SspiMx *Sabellaria spinulosa* on stable circalittoral mixed sediment.

23-78 taxa per grab (mean = 58). Total of 192 taxa at seven stations.

Similar to Assemblage IVe of Mackie et al. (2006).

Characterising taxa: Gammaropsis cornuta, Glycera lapidum and Echinocyamus pusillus. Taxa present at 71% of stations: Sabellaria spinulosa, Modiolus modiolus, Verruca stroemia, Anomiidae, Crisia aculeata, Amphilochus neopolitanus, Cheirocratus spp., Cressa dubia, Harmothoe spp. Achelia echinata, Leptocheirus hirsutimanus, Polydora socialis, Anoplodactylus petiolatus, Prionospio banyulensis, Ampelisca spinipes, Syllis sp. E and Timoclea ovata.

Other notable taxa: the Nationally Scarce burrowing anemone *Mesacmaea mitchellii* was recorded at Station 19.

<u>Biotope 5E</u>. Stations 7, 8, 9. Stations 8 & 9 had 20-30% mixed gravel, with bedload transport of medium sand and a zone of some fine sand fallout. Station 7 was different, possibly a patch of mobile gravel on scoured bed. SS.SBR.PoR.SspiMx *Sabellaria spinulosa* on stable circalittoral mixed sediment.

91-123 taxa per grab, total of 208 taxa recorded in three sites.

Very similar to Assemblage IVe of Mackie et al. (2006).

Characterising taxa: Anomiidae (saddle oysters), Sabellaria spinulosa, Modiolus modiolus, Verruca stroemia, Pisidia longicornis, Harmothoe spp., Achelia echinata, Eusyllis blomstrandi, Crisia aculeata, Cressa dubia, Glycera lapidum, Phtisica marina, Amphipholis squamata, Nudibranchia indeterminate, Aora gracilis, Echinocyamus pusillus, Modiolarca tumida, Syllidia armata, Lumbrineris gracilis.

Taxa present at 67% of stations: Erichthonius punctatus, Anomiidae, Sphenia binghami, Epizoanthus couchii, Cheirocratus spp., Hiatella arctica, Ampelisca tenuicornis, Ampharete lindstroemi, Callipallene brevirostris, Maera othonis, Gammaropsis cornuta, Parvicardium ovale, Crisia eburnea, Adyte pellucida, Pholoe synophthalmica and Ampelisca spinipes.

Biotope 6. Fine shell gravel. Station 40. Sandy gravel, with 30-40% shell and coarse shell sand. Unmatched to any JNCC biotope. The substratum was fine shell gravel, with the venerid *Clausinella fasciata* present. Further sampling is needed to accurately assess this biotope. The substratum and presence of venerid bivalves suggests some similarities with SS.SCS.CCS.MedLumVen *Mediomastus fragilis*, *Lumbrineris* spp. and venerid bivalves in circalittoral coarse sand or gravel, though neither *Mediomastus fragilis* nor *Lumbrineris* spp. were present in the sample.

25 taxa recorded at a single station.

The main characteristics of the fauna at Station 40 were the large number of the gammarid amphipod *Socarnes erythrophthalmus*, and the high diversity of turf-forming bryozoans (*Crisia aculeata, Crisia eburnea, Crisia denticulata* and *Crisidia cornuta*).

Biotope 7 complex. Mobile coarse sand. Similar to SS.SCS.ICS.HeloMsim *Hesionura elongata* and *Microphthalmus similis* with other interstitial polychaetes in infralittoral mobile coarse sand. In these examples the polychaete *Microphthalmus similis* was not recorded.

<u>Biotope 7A.</u> Stations 27 & 52. Both stations had some fine sand fallout. Station 27 had 20% shell gravel, with bedload transport of medium sand and some coarse sand. Station 52 had 1-10% mixed gravel, with bedload transport of medium-coarse sand. Similar to SS.SCS.ICS.HeloMsim *Hesionura elongata* and *Microphthalmus similis* with other interstitial polychaetes in infralittoral mobile coarse sand. In these examples the polychaete *Microphthalmus similis* was not recorded.

13-30 taxa per grab. Total of 38 taxa at two sites.

Similar to Assemblage IIIc of Mackie et al. (2006), which also lacked Microphthalmus similis.

Characterising taxa: Glycera lapidum, Polygordius lacteus, Hesionura elongata, Pisione remota and Grania spp.

Other notable taxa: Station 27 had the only record of the Nationally Scarce crab *Thia scutellata*. As this species is only found at sites with loosely packed medium sands that allow easy burrowing, it is likely that its distribution is closely linked to that of this biotope. Mackie *et al.* (2006) found most *Thia scutellata* in the equivalent assemblage (IIIa-d).

<u>Biotope 7B</u>. Station 33. Within a scoured zone of lag deposits, patchy sediment with 30-70% mixed gravel and some matrix sand. Similar to SS.SCS.ICS.HeloMsim *Hesionura elongata* and *Microphthalmus similis* with other interstitial polychaetes in infralittoral

mobile coarse sand. In these examples the polychaete *Microphthalmus similis* was not recorded. Similar to Assemblage IIIc of Mackie *et al.* (2006), which also lacked *Microphthalmus similis*.

4 taxa per grab (single specimens each of *Glycera lapidum*, *Hesionura elongata*, *Amphilochus neopolitanus* and *Ophiura* sp.).

Biotope 8 complex. Mud and sand. No close match with any JNCC biotope, but intermediate between SS.SMU.CSaMu.LkorPpel *Lagis koreni* and *Phaxas pellucidus* in circalittoral sandy mud and SS.SSA.CMuSa.AalbNuc *Abra alba* and *Nucula nitidosa* in circalittoral muddy sand or slightly mixed sediment.

Biotope 8A. Stations 44 & 45. Both stations had bedload transport of medium sand and traces of fine sand fallout. Station 44 had 30-70% mixed gravel; Station 45 had 1-10% shell gravel. No close match with any JNCC biotope, but intermediate between SS.SMU.CSaMu.LkorPpel *Lagis koreni* and *Phaxas pellucidus* in circalittoral sandy mud and SS.SSA.CMuSa.AalbNuc *Abra alba* and *Nucula nitidosa* in circalittoral muddy sand or slightly mixed sediment. Only single specimens of *Lagis koreni* were recorded at each station. *Nucula nitidosa* was not recorded. The JNCC biotope classification (Connor *et al.*, 2004) considers that these two biotopes and SS.SSA.IMuSa.SsubNhom *Spisula subtruncata* and *Nephtys hombergii* in shallow muddy sand may be found at the same locations in different years, due to differences in recruitment success of the dominant taxa.

36-37 taxa. Total of 53 taxa at two stations.

Similar to Assemblages IIb and IIc of Mackie et al. (2006).

Characterising taxa: Abra alba, Echinocyamus pusillus, Glycera lapidum, Spisula elliptica, Phaxas pellucidus, Sthenelais limicola, Sagitta spp., Callianassa subterranea, Lagis koreni and Polinices pulchellus.

Biotope 8B. Stations 2, 3, 4, 5 & 6. All sites had 1-10% gravel (shell or mixed) with bedload transport of medium and coarse sand, all dominated by fine sand fallout. No close match with any JNCC biotope, but intermediate between SS.SMU.CSaMu.LkorPpel Lagis koreni and Phaxas pellucidus in circalittoral sandy mud and SS.SSA.CMuSa.AalbNuc Abra alba and Nucula nitidosa in circalittoral muddy sand or slightly mixed sediment. Note that Lagis koreni was only recorded at Station 5 and Nucula nitidosa was not recorded. The JNCC biotope classification (Connor et al., 2004) considers that these two biotopes and SS.SSA.IMuSa.SsubNhom Spisula subtruncata and Nephtys hombergii in shallow muddy sand may be found at the same locations in different years, due to differences in recruitment success of the dominant taxa.

30-52 taxa per grab (mean 45.2). Total of 117 taxa at five stations.

Similar to Assemblages IIb and IIc of Mackie et al. (2006).

Characterising taxa: *Tubificoides amplivasatus, Parametaphoxus pectinatus, Tharyx killariensis, Spio decorata,* Nemertea indeterminate, *Ampelisca tenuicornis, Ampelisca* spp. (juv) & *Lumbrineris gracilis*.

Present at 80% of stations: Harpinia antennaria, Eudorella truncatula, Abra alba, Pariambus typicus, Amphiura filiformis, Perioculodes longimanus, Phaxas pellucidus, Anoplodactylus petiolatus, Nephtys hombergii & Mediomastus fragilis.

Biotope 9. Muddy sand. Station 53 (Mooring site). Gravelly sand with a small amount of silt and clay. This location was used to test the grab, and was not part of the main sampling program. However, the sample was preserved and analysed. Station 53 was well-separated from the other sampling stations on the cluster analysis and MDS. The MDS plot shows some affinities with Biotope 8B, which is geographically very close, immediately west of Station 53.

No close match with any JNCC biotope, but intermediate between SS.SMU.CSaMu.LkorPpel *Lagis koreni* and *Phaxas pellucidus* in circalittoral sandy mud and SS.SSA.IMuSa.SsubNhom *Spisula subtruncata* and *Nephtys hombergii* in shallow muddy sand. Note that neither *Lagis koreni* nor *Spisula subtruncata* were recorded.

11 taxa. In order of densities recorded (then alphabetically) these were *Ampelisca brevicornis*, *Magelona alleni*, *Marphysa bellii*, *Aricidea minuta*, *Lumbrineris gracilis*, *Nephtys hombergii*, *Pariambus typicus*, *Phaxas pellucidus*, *Polydora socialis*, *Terebellides stroemi* and *Tharvx killariensis*.

Station 53 was one of only two stations that had the amphipod *Ampelisca brevicornis* present, the other was Station 6, the closest station to the SW. Station 53 was also similar to Station 6 in the relatively high numbers (2 & 4 respectively) of the polychaete *Marphysa bellii*, which was only recorded at a few stations to the east of Lundy.

Biotope 10. Mixed sediment. Station 12. Sediment was 10-20% mixed gravel with some bedload medium sand, dominated by fallout sand. Unmatched with any JNCC biotope, but may perhaps be a species-poor variation of SS.SMX.OMx Offshore circalittoral mixed sediment. The substratum at Station 12 was sand, shell gravel and some mud. Normally this combination would support a relatively diverse fauna, but at Station 12 only 14 taxa were recorded. These included the burrowing shrimp *Upogebia deltaura*. This species and *U. stellata* were mainly recorded in the nearby Biotope 5A, but there were few other species in common.

14 taxa: Hydroides norvegica, Epizoanthus couchii, Golfingia vulgaris vulgaris, Notomastus latericeus, Ampelisca spinipes, Amphiura filiformis, Euclymene lumbricoides, Mediomastus fragilis, Nematonereis unicornis, Notomastus sp., Photis longicaudata, Terebellides stroemi, Trichobranchus roseus and Upogebia deltaura.

DISCUSSION

Comparison with previous surveys

The previous survey of the benthic macrofauna in sediments around Lundy in July 1975 used divers to take cores and identify or collect epifauna at eleven locations in shallow waters, mainly on the east coast (Hoare and Wilson, 1977). They recorded 81 invertebrate taxa, compared to 478 from 49 stations in our 2007 survey. There are likely to be several reasons for the large difference in the number of taxa, for example sampling method, sorting method, total amount of sediment sorted and the greater diversity of locations and substrata in our survey. Detailed comparison between the two surveys is not practical due to differences in methodology, but we have examined whether the most widespread species were similar and where the highest number of taxa occurred.

Of the 21 taxa that Hoare and Wilson (1977) found at 3 of more stations, 17 were recorded in the 2007 survey. However, many of the most common taxa in our survey (see Table 2) were not recorded by Hoare and Wilson (1977). For example, the small echinoderm *Echinocyamus pusillus* was recorded in 55% of samples in 2007 but was not recorded in 1975. In some cases the differences may be due to identifications of difficult groups. We did not record the capitellid polychaete *Capitella capitata*, but in July 1975 it was recorded at 4 stations. We recorded the capitellid *Mediomastus filiformis* at 45% of our stations, but this species was not recorded in 1975, so it is possible that it was mis-identified as *Capitella capitata*. In general, the 1975 survey did not record many of the smaller polychaetes and gammarid amphipods.

Hoare and Wilson (1977) found the greatest diversity at two stations on the central part of the east coast (Quarry Bay, 31 taxa and Halfway Bay 37 taxa). We recorded a broadly similar number of taxa at Stations 2, 4 & 5 (30-52 taxa per station). However, the highest numbers of taxa in our surveys were from two locations off the north coast. Station 8 had 105 taxa and St 9 123 taxa. With St 7 (91 taxa) these formed a very species-rich group, with a total of 208 taxa recorded at just three stations. These three sites formed Biotope 5E, which was a good match with the JNCC biotope SS.SBR.PoR.SspiMx *Sabellaria spinulosa* on stable circalittoral mixed sediment. The other stations with high numbers of taxa were all off the east coast of Lundy and mainly belonged to Biotopes 5B and 5D.

The marine fauna lists for Lundy provide information on 753 invertebrate taxa (see http://www.lundy.org.uk/island/marinebiol.html for details). The 2007 survey recorded 478 taxa, many of them apparently not previously recorded around Lundy. It is beyond the scope of this paper to provide a detailed update to each of these faunal lists for the various taxonomic groups. For some groups, grab sampling is a good method of obtaining specimens that are in a suitable condition for identification. For example, we identified 62 amphipod crustaceans in the 2007 survey, which compares well with the 59 amphipods listed by Moore (1981). For other groups, such as coelenterates and opisthobranchs, identification of fixed specimens is often very difficult and in these cases the 2007 survey adds little new information.

Biotope mapping

The biotope concept (understanding biological communities in relation to their habitat) is relied upon in marine environment management and impact-assessment legislative frameworks. The application of biotope identification processes is problematic in subtidal sedimentary areas where biological information is available only at restricted numbers of sampling points and transects (from diving, video and grabbing) and where highly mobile/variable phytoplankton provide the primary input to the ecosystems (cf rocky intertidal and terrestrial environments where static vegetation plays a key role in biotope definition). The high financial cost of sampling and identifying the benthos to species level (with statistical confidence) exacerbates the problem by limiting the number of point samples that can be taken. It is often not easy to identify biotopes, or assess the geographical significance of any biotopes that are identified (total area, juxtaposition) or be assured that all biotopes present have been sampled. Thus the

marine biotope maps we are generating today often fall short of providing the useful information for which the biotope concept was originally developed.

Acoustic seabed mapping projects around the world are now economically creating spatially continuous maps of sedimentary and geological features of the seabed. If specific benthic communities were associated with different sediment types, then the distribution of those sediments could be used as a proxy to provide spatially continuous maps of benthic biotopes, and provide a more reliable (temporally stable) basis for mapping (Roff et al., 2003). However, although species are adapted to live in different sediments, sediment type is not the only determinant of habitat suitability. Other factors such as depth and clarity of water, salinity and temperature regimes, and wave and current velocity (bed stability and dispersion) are also influential in defining the composition of benthic communities. These data are also relatively easy to measure or model to give spatial continuity of habitat information. However, even when taking all such bio-physical habitat characteristics into account, the species composition of benthic sediment communities will often vary as a function of purely biological factors (often cyclic or variable over periods of years to decades), which mean that through time any fixed benthic habitat may be 'home' for more than one community of species. Another important area of uncertainty is the extent to which fishing practices (particularly bottom trawling) modify biotopes. Such impacts may have implications for the mapped area east of Lundy, which includes an experimental no-take zone.

The novel aspects of this study have been 1) experimenting with field methods to increase cost-efficiency of data gathering, 2) reliance on detailed sediment properties as indicators of key benthic habitat conditions and 3) using GIS methods to bring together biological and physical data sets (matching communities to habitat). The key steps exemplifying the approaches used in this study can be summarised as follows:

- 1) It is important to initially make an effective study of readily available data to both guide survey design and input to the final database. In terms of physical habitat, recent (post this survey) government investment in freely available datasets has made this approach very effective in UK waters, providing spatially continuous data (often modelled but calibrated to field information) for parameters such as bathymetry, wave energy and tidal currents (Nunny, 2010).
- 2) Undertake necessary field and laboratory work to both identify infauna and characterise seabed conditions. Field surveys can effectively be run together, and can use innovative techniques to less precisely but much more cost effectively acquire data.
- 3) Independently analyse the habitat and biological data, the former on a spatially continuous and the latter on a clustered-point basis.
- 4) Examine the interaction between the two data sets using a GIS grid model, iteratively adjusting the fit to allow key parameters and relationships to emerge.
- 5) Once base relationships have emerged the spatially-consistent attributes of the infaunal assemblages can be readily described and applied to clearly defined seabed areas, using GIS interrogation and mapping methods.
- 6) Although the biotope descriptions that emerge often do not precisely conform to the growing national database, this is a healthy sign and producing locally valid biotope descriptions is internationally recognised best practice (ICES, 2008).

- 7) Final biotope descriptions can be 'tweaked' to best-fit the JNCC classification wherever possible, or if not the possible existence of a new biotope should be flagged.
- 8) Clear identification of how well observed biotopes 'fit' established categories (such as is presented in this paper) is important, as it will encourage ongoing revision and clarification of common biotope definitions.

ACKNOWLEDGEMENTS

We would like to thank Natural England for funding this study and providing permission for this work to be published. We would also like to thank two anonymous referees who provided very helpful comments.

REFERENCES

- Atkinson, R.J.A. & Schembri, P.J. 1981. The marine fauna of Lundy. Crustacea: Euphausiacea and Decapoda. *Annual Report of the Lundy Field Society 1980*, 31, 35-63.
- Brown, G.H. and Hunnam, P.J. 1977. The marine fauna of Lundy. Opisthobranchia. *Annual Report of the Lundy Field Society 1976*, 27, 37-47.
- Clarke, K.R. 1993. Non-parametric multivariate analyses of changes in community structure. *Australian Journal of Ecology*, 18: 117-143.
- Connor, D.W., Allen, J.H., Golding, N., Howell, K.L., Lieberknecht, L.M., Northen, K.O. & Reker, J.B. 2004. The Marine Habitat Classification for Britain and Ireland Version 04.05 JNCC, Peterborough ISBN 1 861 07561 8 (internet version). [cited 17/12/2010]. Available from www.jncc.gov.uk/MarineHabitatClassification.
- Dinneen, P. 1982. *Peresiella clymenoides* Harmelin, 1968; a capitellid polychaete new to Ireland and Great Britain. *Irish Naturalists' Journal* 20, 471-475.
- Foster-Smith, R.L., Brown, C.J., Meadows, W.J., White, W.H. & Limpenny, D.S. 2004. Mapping seabed biotopes at two spatial scales in the eastern English Channel. Part 2. Comparison of two acoustic ground discrimination systems. *Journal of the Marine Biological Association U.K.* 84, 489-500.
- George, J.D. 1975. The marine fauna of Lundy. Polychaeta (marine bristleworms). *Annual Report of the Lundy Field Society 1974*, 25, 33-48.
- Hayward, PJ. 1977. The marine fauna of Lundy. Bryozoa. *Annual Report of the Lundy Field Society 1976*, 27, 16-34.
- Hendrick, V.J. & Foster-Smith, R.I. 2006. *Sabellaria spinulosa* reef: a scoring system for evaluating 'reefiness' in the context of the Habitats Directive. *Journal of the Marine Biological Association U.K.* 86: 665-677.
- Hiscock, K. 1975. The marine fauna of Lundy. Coelenterata. *Annual Report of the Lundy Field Society 1974*, 25, 20-32.
- Hiscock, K., Stone, S.M.K. & George, J.D. 1984. The marine fauna of Lundy. Porifera: sponges. A preliminary study. *Annual Report of the Lundy Field Society 1983*, 34,16-35.
- Hoare, R. & Wilson, J. 1977. The macrofauna of soft substrates off the coast of Lundy. *Annual Report of the Lundy Field Society 1976*, 27, 53-58.
- Howson, C.M. & Picton, B.E. 1997. *The Species Directory of the Marine Fauna and Flora of the British Isles and Surrounding Seas*. Ulster Museum and Marine Conservation Society, Belfast and Ross-on-Wye.

- ICES. 2008. Report of the Working Group on Marine Habitat Mapping (WGMHM). 31 March-4 April 2008 ICES Marine Habitat Committee, CM 2008/MHC: 08 REF. FTC, ACOM
- King, P.E. 1977. The marine fauna of Lundy. Pycnogonida (sea spiders). *Annual Report of the Lundy Field Society 1976*, 27, 35-37.
- Mackie, A.S.Y., James, J.W.C., Rees, E.I.S., Darbyshire, T., Philpott, S.L., Mortimer, K., Jenkins, G.O. & Morando, A. 2006. *The Outer Bristol Channel Marine Habitat Study*. National Museum Wales, Cardiff.
- McGonigle, C., Brown, C., Quinn, R. & Grabowski, J. 2009. Evaluation of image-based multibeam sonar backscatter classification for benthic habitat discrimination and mapping at Stanton Banks, UK. *Estuarine, Coastal and Shelf Science* 81, 423-437.
- Mercer, T.S., Howson, C.M. & Bunker, F. St P.D. 2006. *Lundy European Marine Site Sublittoral Monitoring 2003/4*. Unpublished report to English Nature, Peterborough by Aquatic Survey and Monitoring Ltd. EN contract FST20/46/16.
- Moore, PG. 1981. The marine fauna of Lundy. Crustacea: Amphipoda. *Annual Report of the Lundy Field Society 1980*, 31, 52-63.
- Nunny R.S, 2010. *Devon's Undersea Landscapes: Habitat Mapping Strategy*. April 2010. Unpublished report to Devon Wildlife Trust.
- Rees, E.I.S. 2001. Habitat specialization by *Thia scutellata* (Decapoda: Brachyura) off Wales. *Journal of the Marine Biological Association of the U.K.*, 81, 697-698.
- Roff J.C., Taylor, M.E. & Laughren, J. 2003. Geophysical approaches to the classification, delineation and monitoring of marine habitats and their communities. *Aquatic Conservation: Marine and Freshwater Ecosystems* 13, 77-90
- Sanderson, W.G. 1998. Rarity of marine benthic species in Great Britain: development and application of assessment criteria. *Aquatic Conservation: Marine and Freshwater Ecosystems* 6, 245-256.
- Shumchenia, E.J. & King, J.W. 2010. Comparison of methods for integrating biological and physical data for marine habitat mapping and classification. *Continental Shelf Research* 30, 1717 -1729.
- Tyler, PA. 1979. The marine fauna of Lundy. Echinodermata. *Annual Report of the Lundy Field Society 1978*, 29, 34-37.

APPENDIX 1: GIS grid search parameters best corresponding to faunal assemblages. An 'x' in a column indicates the parameter was not used in defining that biotope

		GRID DEFI	NITION PA	RAMETERS	S	ı	ı	ı	ı	ı	ı
Sample Station	Biotope code	General Habitat	Depth m	Gravel type	Active gravel?	Bedload sand	Fallout sand	Mud	Beachface	Tide	
50 51	1 1	0,0m0 0,0m0	Х	Х	X	Х	Х	Х	Any	Х]
31 41 47 48 7	2 2A 2A 2B 2B 5E	G10,0,0m0 G9,0,0m0 G9,3,0m0	<-45	G9 or G7	X	X	X	X	X	>100	
35 36 42 43 37 34	3 3A 3A 3A 3A 3B 3C	,1,0m0 ,1,0m0 ,1,1m0 ,2,0m0 ,2,0m0 ,2,0m0	<-20 >-45	Null	X	>0.5 <2.5	X	X	X	X	-
28 30	4 4	G2,3,1m0 G7,0,0m0									
1 20 25	5A 5A 5A	G4,3,2m5 to m15 G4,4,2m15 G6,3,1m0	<-20 >-27	G2 or G3	>2.5	>2.5 <3.5	>0.5	0	X	Х	
11 17 18 21 23 24 26	5 5B 5B 5B 5B 5B 5B 5B 5B	G1,3,1mo to m15 G3,3,1m0 to some m15 G1,3,2m0 to m20 G1,3,1mo to m15 G1,3,2m0 to m20 G1,3,1mo to m15 G3,3,1m0 to some m15		G3 or G1	<2.5	>2.3 <3.5	>0.5	<10	×	X	-
10 22	5 5C 5C	G3,3,1m0 to some m1: G2,3,2m0	5 <-15 >-37	G4	<2	>2.5 <4.5	>1.5	<15 >9.5	Х	Х	-
	5 5E 5E 5D 5D 5D 5D 5C	G6,3,0m0 G8,3,1m0 G6,3,1m0 G6,3,1m0 G6,3,1m0 G6,3,1m0 G8,3,1m0 G8,3,1m0	<-25 >-50	G6 or G8	Х	>2.5 <3.5	<1.5	X	X	X	East coast
38 29	5 5D 5D	G10,1,0m0 G9,1,1m0	<40 >50	G9 or G10	>2.5	>0.5 <1.5	<1.5	Х	Х	>60	West coast
2 4 5 3 6	5 8B 8B 8B 8B 8B	G1,3,2m0 to m20 G2,4,2m15 t0 m20 G2,4,2m15 t0 m20 G3,4,1m0 to m15 G3,3,1m0 to some m19	<-10 >-36	G1 or G2 or G3 or G4	>2	>2.5	>0.5	>4.5	X	X	
40	6	G7,5,m0									
27 52	7 7A 7A	G4,3,1m0 to some 15 G3,2,1m0	terms. Pa	I rt of major b	l piotope sum	 ounding Lu 	l ndy? 				
33	7B	G9,0,0m0									
44 45	8 8A 8A	G9,1,1m0 G1,1,1m0	<40 >50	G1 or G9	>2.5	<1.5	<1.5	0	Х	<60	-
53	9 9	G5,3,0m0									
12	10 10	G5,3,2m0 to m10									

APPENDIX 2: Full list of taxa recorded

Phylum	MCS Code	Family	Taxon
Porifera	C 133	Sycettidae	Scypha ciliata
Porifera	C 480	Clionidae	Cliona celata
Anthozoa	D 407	Sertulariidae	Sertulariidae
Anthozoa	D 409	Sertulariidae	Abietinaria abietina
Anthozoa	D 422	Sertulariidae	Dynamena pumila
Anthozoa	D 424	Sertulariidae	Hydrallmania falcata
Anthozoa	D 430	Sertulariidae	Sertularella polyzonias
Anthozoa	D 433	Sertularidae	Sertularia spp.
Anthozoa	D 435	Sertulariidae	Sertularia cupressina
Anthozoa	D 445	Sertulariidae	Tridentata distans
Anthozoa	D 455	Plumulariidae	Kirchenpaueria pinnata
Anthozoa	D 466	Plumulariidae	Nemertesia ramosa
Anthozoa	D 520	Campanulariidae	Obelia geniculata
Anthozoa	D 597	Alcyoniidae	Alcyonium digitatum
Anthozoa	D 649	Epizoanthidae	Epizoanthus couchii
Anthozoa	D 673	Actiniidae	Actiniidae (indet.)
Anthozoa	D 743	Hormathiidae	Adamsia carciniopados
Anthozoa	D 753	Haloclavidae	Mesacmaea mitchelii
Turbellaria	F 2		Turbellaria (indet.)
Nemertea	G 1		Nemertea (indet.)
Nemertea	G 34	Tubulanidae	Tubulanus polymorphus
Nemertea	G 41	Cerebratulidae	Cerebratulus fuscus
Nemertea	G 60	Lineidae	Micrura sp. (possibly M.auriantica)
Nemertea	G 62	Lineidae	Micrura fasciolata
Nemertea	G 63	Lineidae	Micrura lactea?
Chaetognatha	L 11		Sagitta spp.
Chaetognatha	L 29		Spadella cephaloptera
Sipuncula	N 1	0.101	Sipuncula (indet.)
Sipuncula	N 17	Golfingiidae	Golfingia vulgaris vulgaris
Sipuncula	N 25	Golfingiidae	Nephasoma minutum
Sipuncula	N 28	Golfingiidae	Thysanocardia procera
Sipuncula	N 34	Phascolionidae	Phascolion strombus strombus
Annelida	P 15	Pisionidae	Pisione remota
Annelida	P 19	Aphroditidae	Aphrodita aculeata
Annelida Annelida	P 32	Polynoidae	Adyte pellucida
Annelida	P 49 P 50	Polynoidae	Gattyana cirrosa
Annelida	P 50	Polynoidae	Harmothoe pagenstecheri
Annelida	P 55	Polynoidae Polynoidae	Harmothoe spp. Malmgrenia castanea
Annelida	P 59	Polynoidae	Harmothoe fragilis
Annelida	P 65	Polynoidae	Harmothoe impar
Annelida	P 68	Polynoidae	Malmgrenia marphysae
Annelida	P 70	Polynoidae	Malmgrenia mcintoshi
Annelida	P 82	Polynoidae	Lepidonotus squamatus
Annelida	P 92	Pholoidae	Pholoe inornata
Annelida	P 93	Pholoidae	Pholoe pallida
Annelida	P 94	Pholoidae	Pholoe synophthalmica
Annelida	P 106	Sigalionidae	Sthenelais spp. (juv.)
Annelida	P 107	Sigalionidae	Sthenelais boa
Annelida	P 109	Sigalionidae	Sthenelais limicola
Annelida	P 122	Phyllodocidae	Hesionura elongata
Annelida	P 127	Phyllodocidae	Mysta picta
Annelida	P 130	Phyllodocidae	Mystides caeca
Annelida	P 136	Phyllodocidae	Pseudomystides limbata
Annelida	P 141	Phyllodocidae	Anaitides groenlandica
Annelida	P 142	Phyllodocidae	Anaitides lineata
Annelida	P 146	Phyllodocidae	Phyllodoce rosea
Annelida	P 151	Phyllodocidae	Eulalia aurea
Annelida	P 155	Phyllodocidae	Eulalia mustela
Annelida	P 156	Phyllodocidae	Eulalia ornata
Annelida	P 159	Phyllodocidae	Eulalia tripunctata
Annelida	P 163	Phyllodocidae	Eumida spp.
Annelida	P 164	Phyllodocidae	Eumida bahusiensis
Annelida	P 165	Phyllodocidae	Eumida ockelmanni
Annelida	P 167	Phyllodocidae	Eumida sanguinea
	1 107		

Phylum	MCS Code	Family	Taxon
Annelida	P 171	Phyllodocidae	Nereiphylla rubiginosa
Annelida	P 188	Phyllodocidae	Pterocirrus macroceros
Annelida	P 255	Glyceridae	Glycera spp.
Annelida	P 256	Glyceridae	Glycera alba
Annelida	P 257	Glyceridae	Glycera celtica
Annelida	P 260	Glyceridae	Glycera lapidum
Annelida	P 262	Glyceridae	Glycera oxycephala
Annelida	P 268	Goniadidae	Glycinde nordmanni
Annelida	P 271	Goniadidae	Goniada maculata
Annelida	P 291	Sphaerodoridae	Sphaerodorum gracilis
Annelida	P 319	Hesionidae	Podarkeopsis capensis
Annelida	P 321	Hesionidae	Syllidia armata
Annelida	P 350	Syllidae	Ehlersia ferruginea
Annelida	P 355	Syllidae	Eurysyllis tuberculata
Annelida	P 358	Syllidae	Syllis variegata (Syllis sp. C)
Annelida	P 358	Syllidae	Syllis sp. E
Annelida	P 358	Syllidae	Syllis sp. H
Annelida	P 358	Syllidae	Syllis sp. D
Annelida	P 358	Sylllidae	Syllis spp. (indet.)
Annelida	P 362	Syllidae	Trypanosyllis coeliaca
Annelida	P 375	Syllidae	Amblyosyllis formosa
Annelida	P 379	Syllidae	Eusyllis assimilis
Annelida	P 380	Syllidae	Eusyllis blomstrandi
Annelida	P 382	Sylllidae	Eusyllis lamelligera
Annelida	P 384	Iphimediidae	Iphimedia spatula
Annelida	P 386	Syllidae	Odontosyllis ctenostoma
Annelida	P 388	Syllidae	Odontosyllis gibba
Annelida	P 400	Syllidae	Pionosyllis pulligera
Annelida	P 405	Syllidae	Streptosyllis websteri
Annelida	P 406	Syllidae	Syllides japonica
Annelida	P 407	Syllidae	Syllides benedicti
Annelida	P 421	Syllidae	Exogone hebes
Annelida	P 422	Syllidae	Exogone naidina
Annelida	P 423	Syllidae	Exogone verugera
Annelida	P 424	Syllidae	Sphaerosyllis 'blobby'
Annelida	P 425	Syllidae	Sphaerosyllis bulbosa
Annelida	P 426	Syllidae	Sphaerosyllis erinaceus
Annelida	P 430	Syllidae	Sphaerosyllis taylori
Annelida	P 431	Syllidae	Sphaerosyllis tetralix
Annelida	P 434	Syllidae	Autolytus sp.indeterminate
Annelida	P 437	Syllidae	Autolytus brachycephalus
Annelida	P 440	Syllidae	Autolytus langerhansi
Annelida	P 444	Syllidae	Autolytus prolifera
Annelida	P 451	Syllidae	Proceraea spp.
Annelida	P 455	Sylllidae	Procerastea spp. (indet.)
Annelida	P 482	Nereididae	Platynereis spp.
Annelida	P 483	Nereididae	Platynereis coccinea
Annelida	P 484	Nereidae	Platynereis dumerilii
Annelida	P 487	Nereididae	Websterinereis glauca
Annelida	P 493	Nephtyidae	Aglaophamus rubella
Annelida	P 494	Nephtyidae	Nephtys spp. (juv.)
Annelida	P 498	Nephtyidae	Nephtys cirrosa
Annelida	P 499	Nephtyidae	Nephtys hombergii
Annelida	P 502	Nephtyidae	Nephtys kersivalensis
Annelida	P 526		Euphrosine borealis?
Annelida	P 539	Onuphidae	Aponuphis bilineata
Annelida	P 544	Onuphidae	Nothria britannica
Annelida	P 553	Eunicidae	Eunicidae (indet.)
Annelida	P 564	Eunicidae	Marphysa bellii
Annelida	P 566	Eunicidae	Marphysa sanguinea
Annelida	P 568	Eunicidae	Nematonereis unicornis
Annelida	P 571	Lumbrineridae	Lumbrineriopsis paradoxa
Annelida	P 579	Lumbrineridae	Lumbrineris gracilis
Annelida	P 591	Oenonidae	Drilonereis filum
Annelida	P 613	Dorvilleidae	Ophryotrocha spp.

APPENDIX 2: Full list of taxa recorded (cont.)

Phylum	м	CS Code	Family	Taxon
Annelida		638	Dorvilleidae	Protodorvillea kefersteini
Annelida		643	Dorvilleidae	Schistomeringos rudolphi
Annelida		665	Orbiniidae	Orbinia sertulata
Annelida		672	Orbiniidae	Scoloplos armiger
Annelida		676	Paraonidae	Aricidea spp.
Annelida		677	Paraonidae	Aricidea minuta
Annelida		685	Paraonidae	Aricidea cerrutii
Annelida		699	Paraonidae	Paradoneis lyra
Annelida		712		Apistobranchus tullbergi
Annelida	P	718	Poecilochaetidae	Poecilochaetus serpens
Annelida		722	Spionidae	Aonides oxycephala
Annelida	P	723	Spionidae	Aonides paucibranchiata
Annelida	P	733	Spionidae	Laonice bahusiensis
Annelida	P	744	Spionidae	Microspio mecznikowianus
Annelida	P	747	Spionidae	Minuspio cirrifera
Annelida	P	748	Spionidae	Polydora spp.
Annelida	P	750	Spionidae	Polydora caeca
Annelida	P	754	Spionidae	Polydora flava
Annelida	P	762	Spionidae	Polydora socialis
Annelida		766	Spionidae	Prionospio banyulensis
Annelida		773	Spionidae	Pseudopolydora paucibranchiata
Annelida		774	Spionidae	Pseudopolydora pulchra
Annelida	Р	778	Spionidae	Scolelepis spp.
Annelida		779	Spionidae	Scolelepis bonnieri
Annelida		787	Spionidae	Spio sp. 1
Annelida		788	Spionidae	Spio armata
Annelida		789	Spionidae	Spio decorata
Annelida	P	791	Spionidae	Spio martinensis
Annelida	P	794	Spionidae	Spiophanes bombyx
Annelida	P	796	Spionidae	Spiophanes kroyeri
Annelida	P	802	Magelonidae	Magelona johnstoni
Annelida		803	Magelonidae	Magelona spp.
Annelida	P	804	Magelonidae	Magelona alleni
Annelida	P	806	Magelonidae	Magelona minuta
Annelida	P	811	Chaetopteridae	Chaetopterus spp.
Annelida	P	817	Chaetopteridae	Phyllochaetopterus (P. socialis?)
Annelida	P	818	Spionidae	Scolelepis korsuni
Annelida	P	823	Cirratulidae	Aphelochaeta sp. A
Annelida	P	828	Cirratulidae	Caulleriella spp.
Annelida	P	829	Cirratulidae	Caulleriella alata
Annelida	P	833	Cirratulidae	Chaetozone gibber
Annelida	P	846	Cirratulidae	Tharyx killariensis
Annelida	P	878	Flabelligeridae	Diplocirrus glaucus
Annelida	P	907	Capitellidae	Capitella capitata
Annelida	P	913	Capitellidae	Dasybranchus spp.
Annelida	P	919	Capitellidae	Mediomastus fragilis
Annelida	P	920	Capitellidae	Notomastus spp.
Annelida	P	921	Capitellidae	Notomastus latericeus
Annelida		923	Capitellidae	Notomastus sp. E
Annelida		925	Capitellidae	Peresiella clymenoides
Annelida	n	927	Capitellidae	Pseudonotomastus southerni
Annelida	P	955	Maldanidae	Clymenura tricirrata
Annelida	P P	955	Maldanidae Maldanidae	Clymenura tricirrata Clymenura spp.
Annelida Annelida	P P P	955 963	Maldanidae Maldanidae Maldanidae	Clymenura tricirrata Clymenura spp. Euclymene lumbricoides
Annelida Annelida Annelida	P P P	955 963 964	Maldanidae Maldanidae Maldanidae Maldanidae	Clymenura tricirrata Clymenura spp. Euclymene lumbricoides Euclymene oerstedii
Annelida Annelida Annelida Annelida	P P P	955 963 964 965	Maldanidae Maldanidae Maldanidae Maldanidae Maldanidae	Clymenura tricirrata Clymenura spp. Euclymene lumbricoides Euclymene oerstedii Euclymene spp.
Annelida Annelida Annelida Annelida Annelida	P P P P	955 963 964 965 965	Maldanidae Maldanidae Maldanidae Maldanidae Maldanidae Maldanidae Maldanidae	Clymenura tricirrata Clymenura spp. Euclymene lumbricoides Euclymene oerstedii Euclymene spp. Euclymene sp. A
Annelida Annelida Annelida Annelida Annelida Annelida	P P P P	955 963 964 965 965 967	Maldanidae Maldanidae Maldanidae Maldanidae Maldanidae Maldanidae Maldanidae Maldanidae	Clymenura tricirrata Clymenura spp. Euclymene lumbricoides Euclymene oerstedii Euclymene spp. Euclymene sp. A Heteroclymene robusta
Annelida Annelida Annelida Annelida Annelida Annelida Annelida	P P P P P	955 963 964 965 965 967 970	Maldanidae	Clymenura tricirrata Clymenura spp. Euclymene lumbricoides Euclymene oerstedii Euclymene spp. Euclymene sp. A Heteroclymene robusta Praxillela spp.
Annelida Annelida Annelida Annelida Annelida Annelida Annelida Annelida	P P P P P P	955 963 964 965 965 967 970	Maldanidae	Clymenura tricirrata Clymenura spp. Euclymene lumbricoides Euclymene oerstedii Euclymene spp. Euclymene sp. A Heteroclymene robusta Praxillela spp. Praxillela affinis
Annelida Annelida Annelida Annelida Annelida Annelida Annelida Annelida	P P P P P P P P P	955 963 964 965 965 967 970 971	Maldanidae	Clymenura tricirrata Clymenura spp. Euclymene lumbricoides Euclymene oerstedii Euclymene spp. Euclymene spp. Euclymene robusta Praxillela spp. Praxillela affinis Petaloproctus spp.
Annelida Annelida Annelida Annelida Annelida Annelida Annelida Annelida Annelida	P P P P P P P P P P P P P P P P P P P	955 963 964 965 965 967 970 971 985 1012	Maldanidae Moldanidae Moldanidae Moldanidae Moldanidae	Clymenura tricirrata Clymenura spp. Euclymene lumbricoides Euclymene oerstedii Euclymene spp. Euclymene sp. A Heteroclymene robusta Praxillela spp. Praxillela affinis Petaloproctus spp. Ophelina spp.
Annelida Annelida Annelida Annelida Annelida Annelida Annelida Annelida Annelida Annelida Annelida	P P P P P P P P P P P P P P P P P P P	955 963 964 965 965 967 970 971 985 1012 1021	Maldanidae Opheliidae Scalibregmatidae	Clymenura tricirrata Clymenura spp. Euclymene lumbricoides Euclymene oerstedii Euclymene spp. Euclymene sp. A Heteroclymene robusta Praxillela spp. Praxillela affinis Petaloproctus spp. Ophelina spp. Asclerocheilus spp.
Annelida Annelida Annelida Annelida Annelida Annelida Annelida Annelida Annelida	P P P P P P P P P P P P P P P P P P P	955 963 964 965 965 967 970 971 985 1012 1021	Maldanidae Moldanidae Moldanidae Moldanidae Moldanidae	Clymenura tricirrata Clymenura spp. Euclymene lumbricoides Euclymene oerstedii Euclymene spp. Euclymene sp. A Heteroclymene robusta Praxillela spp. Praxillela affinis Petaloproctus spp. Ophelina spp.

Phylum	MCS Code	Family	Taxon
Annelida	P 1063	Polygordiidae	Polygordius appendiculatus
Annelida	P 1065	Polygordiidae	Polygordius lacteus
Annelida	P 1093	Oweniidae	Galothowenia oculata
Annelida	P 1098	Oweniidae	Owenia fusiformis
Annelida	P 1100	Pectinariidae	Pectinariidae (juv.)
Annelida	P 1107	Pectinariidae	Lagis koreni
Annelida	P 1117	Sabellaridae	Sabellaria spinulosa
Annelida	P 1133	Ampharetidae	Ampharete spp. (juv.)
Annelida	P 1139	Ampharetidae	Ampharete lindstroemi
Annelida	P 1175	Trichobranchidae	Terebellides stroemi
Annelida	P 1178	Trichobranchidae	Trichobranchus roseus
Annelida	P 1178	Terebellidae	Terebellidae (juv.)
Annelida	P 1187	Terebellidae	Axionice maculata
Annelida	P 1215	Terebellidae	Phisidia aurea
Annelida	P 1217	Terebellidae	Pista cristata
Annelida	P 1234 P 1242	Terebellidae	Lysilla nivea
Annelida		Terebellidae	Polycirrus medusa
Annelida	P 1243	Terebellidae	Polycirrus norvegicus
Annelida	P 1254	Terebellidae	Thelepus cincinnatus
Annelida Annelida	P 1263 P 1269	Sabellidae	Branchiomma bombyx
		Sabellidae	Chone filicaudata
Annelida	P 1290 P 1304	Sabellidae Sabellidae	Jasmineira elegans
Annelida			Oriopsis armandi Pseudopotamilla reniformis
Annelida	P 1316	Sabellidae	
Annelida Annelida	P 1334 P 1340	Serpulidae	Hydroides norvegica
-		Serpulidae	Pomatoceros lamarckii Pomatoceros triqueter
Annelida	P 1341 P 1343	Serpulidae Serpulidae	Serpula vermicularis
Annelida			
Annelida	P 1489	Tubificidae	Tubificoides amplivasatus Tubificoides brownae
Annelida	P 1491	Tubificidae	
Annelida	P 1494 P 1501	Tubificidae	Tubificoides diazi?
Annelida		Enchytraeidae	Enchytraeidae
Annelida	P 1524	Enchytraeidae	Grania spp.
Chelicerata	Q 15	Ammotheidae	Achelia echinata
Chelicerata	Q 33	Callipallenidae	Callipallene brevirostris
Chelicerata	Q 44	Phoxichilidiidae	Anoplodactylus petiolatus
Chelicerata	Q 51	Pycnogonidae	Pycnogonum littorale
Crustacea	R 41	Verrucidae	Verruca stroemia
Crustacea	R 68	Archaeobalanidae	
Crustacea	R 77	Balanidae	Balanus crenatus
Crustacea	S 25		Mysidacea (indet.)
Crustacea	S 92	Mysidae	Heteromysis formosa
Crustacea	S 102	Eusiridae	Apherusa bispinosa
Crustacea	S 131	Oedicerotidae	Perioculodes longimanus
Crustacea	S 137	Oedicerotidae	Synchelidium haplocheles
Crustacea	S 138	Oedicerotidae	Synchelidium maculatum
Crustacea	S 158	Amphilochidae	Amphilochus manudens
Crustacea	S 159	Amphilochidae	Amphilochus neopolitanus
Crustacea	S 164	Amphilochidae	Gitana sarsi
Crustacea	S 173	Amphilochidae	Peltocoxa brevirostris
Crustacea	S 177	Leucothoidae	Leucothoe incisa
Crustacea	S 178	Leucothoidae	Leucothoe lilljeborgi
Crustacea	S 186	Cressidae	Cressa dubia
Crustacea	S 191	Ischyroceridae	Microjassa cumbrensis
Crustacea	S 204	Stenothoidae	Parametopa kervillei
Crustacea	S 213	Stenothoidae	Stenothoe marina
Crustacea	S 214	Stenothoidae	Stenothoe monoculoides
Crustacea	S 216	Stenothoidae	Stenothoe cf tergestina
Crustacea	S 217	Stenothoidae	Stenothoe valida?
Crustacea	S 248	Urothoidae	Urothoe elegans
Crustacea	S 253	Phoxocephalidae	Harpinia spp. (juv.)
Crustacea	S 254	Phoxocephalidae	Harpinia antennaria
Crustacea	S 255	Phoxocephalidae	Harpinia crenulata
Crustacea	S 257	Phoxocephalidae	Harpinia pectinata
Crustacea	S 258	Phoxocephalidae	Harpinia serrata
		*	

APPENDIX 2: Full list of taxa recorded (cont.)

Phylum	MCS Code	Family	Taxon	Phylum	MCS Code	Family	Taxon
Crustacea	S 262		Parametaphoxus pectinatus	Crustacea	S 1224	Nannastacidae	Cumella pygmaea
Crustacea	S 330	Lysianassidae	Socarnes erythrophthalmus	Crustacea	S 1224	Pseudocumatidae	Pseudocuma longicornis
Crustacea	S 360	Argissidae	Argissa hamatipes	Crustacea	S 1237	Pseudocumatidae	Pseudocuma similis
Crustacea	S 378	Iphimediidae	Iphimedia spp. (indet.)	Crustacea	S 1247	Diastylidae	Diastylis spp. (juv.)
Crustacea	S 380	Iphimediidae	Iphimedia minuta	Crustacea	S 1247	Diastylidae	Diastylis laevis
Crustacea	S 381	Iphimediidae	Iphimedia nexa	Crustacea	S 1345	Hippolytidae	Eualus pusiolus
Crustacea	S 399	Liljeborgiidae	Listriella mollis	Crustacea	S 1350	Hippolytidae	Hippolyte varians
Crustacea	S 412	Dexaminidae	Atylus swammerdamei	Crustacea	S 1362	Processidae	Processa spp. (indet.)
Crustacea	S 413	Dexaminidae	Atylus vedlomensis	Crustacea	S 1374	Pandalidae	Pandalina brevirostris
Crustacea	S 415	Dexaminidae	Dexamine spinosa	Crustacea	S 1386	Crangonidae	Crangon bispinosus neglecta
Crustacea	S 418	Dexaminidae	Guernea coalita	Crustacea	S 1415	Callianassidae	Callianassa subterranea
Crustacea	S 423	Ampeliscidae	Ampelisca spp. (juv.)	Crustacea	S 1419	Upogebiidae	Upogebia deltaura
Crustacea	S 427	Ampeliscidae	Ampelisca brevicornis	Crustacea	S 1417	Upogebiidae	Upogebia stellata
Crustacea	S 438	Ampeliscidae	Ampelisca spinipes	Crustacea	S 1445	Paguridae	Paguridae (juv., indet.)
Crustacea	S 440	Ampeliscidae	Ampelisca tenuicornis	Crustacea	S 1448	Paguridae	Anapagurus hyndmanni
Crustacea	S 442	Ampeliscidae	Ampelisca typica	Crustacea	S 1462	Paguridae	Pagurus prideaux
Crustacea	S 452	Pontoporeiidae	Bathyporeia elegans	Crustacea	S 1470	Galatheidae	Galathea spp.
Crustacea	S 489	Melphidippidae	Megaluropus agilis	Crustacea	S 1472	Galatheidae	Galathea intermedia
Crustacea	S 493	Melphidippidae	Melphidippella macra	Crustacea	S 1478	Galatheidae	Munida rugosa
Crustacea	S 497	Melitidae	Abludomelita gladiosa	Crustacea	S 1470	Porcellanidae	Pisidia longicornis
Crustacea	S 498	Melitidae	Abludomelita obtusata	Crustacea	S 1485		Brachyura megalopa
Crustacea	S 502	Melitidae	Ceradocus semiserratus	Crustacea	S 1505	Leucosiidae	Ebalia cranchii
Crustacea	S 503	Melitidae	Cheirocratus spp. (indet.)	Crustacea	S 1508	Leucosiidae	Ebalia tuberosa
Crustacea	S 504	Melitidae	Cheirocratus assimilis	Crustacea	S 1518	Majidae	Hyas araneus
Crustacea	S 505	Melitidae	Cheirocratus intermedius	Crustacea	S 1524	Majidae	Dorhynchus thomsoni?
Crustacea	S 506	Melitidae	Cheirocratus sundevallii	Crustacea	S 1526	Majidae	Inachus dorsettensis
Crustacea	S 519	Melitidae	Maera othonis	Crustacea	S 1529	Majidae	Macropodia sp indeterminate
Crustacea	S 521	Melitidae	Maerella tenuimana	Crustacea	S 1531	Majidae	Macropodia linaresi
Crustacea	S 537	Isaeidae	Isaeidae (indet.)	Crustacea	S 1535	Majidae	Eurynome spp.
Crustacea	S 539	Isaeidae	Gammaropsis cornuta	Crustacea	S 1555	Atelecyclidae	Atelecylus rotundatus
Crustacea	S 541	Isaeidae	Gammaropsis maculata	Crustacea	S 1559	Thiidae	Thia scutellata
Crustacea	S 543	Isaeidae	Gammaropsis palmata	Crustacea	S 1577	Portunidae	Liocarcinus spp.
Crustacea	S 552	Isaeidae	Photis longicaudata	Crustacea	S 1584	Portunidae	Liocarcinus pusillus
Crustacea	S 558	Ischyroceridae	Ischyroceridae (indet.)	Crustacea	S 1606	Goneplacidae	Goneplax rhomboides
Crustacea	S 561	Ischyroceridae	Erichthonius spp. (indet.)	Crustacea	S 1615	Xanthidae	Pilumnus hirtellus
Crustacea	S 564	Ischyroceridae	Erichthonius punctatus	Mollusca	W 53	Leptochitonidae	Leptochiton asellus
Crustacea	S 567	Ischyroceridae	Ischyrocerus anguipes?	Mollusca	W 161	Trochidae	Gibbula tumida
Crustacea	S 568	Ischyroceridae	Jassa spp. (indet.)	Mollusca	W 234	Patellidae	Helcion pellucidum
Crustacea	S 569	Ischyroceridae	Jassa falcata	Mollusca	W 273	Cerithiopsidae	Cerithiopsis barleei
Crustacea	S 579	Aoridae	Aora gracilis	Mollusca	W 289	Littorinidae	Lacuna pallidula
Crustacea	S 588	Aoridae	Leptocheirus hirsutimanus	Mollusca	W 344	Rissoidae	Alvania punctura
Crustacea	S 605	Corophiidae	Corophium spp. (indet.)	Mollusca	W 376	Rissoidae	Pusillina inconspicua?
Crustacea	S 615	Corophiidae	Corophium sextonae	Mollusca	W 410	Iravadiidae	Hyala vitrea
Crustacea	S 621	Corophiidae	Unciola crenatipalma	Mollusca	W 418	Caecidae	Caecum glabrum
Crustacea	S 640	Caprellidae	Caprella spp.?	Mollusca	W 491	Naticidae	Polinices pulchellus
Crustacea	S 641	Caprellidae	Caprella acanthifera	Mollusca	W 603	Eulimidae	Eulima bilineata
Crustacea	S 651	Caprellidae	Pariambus typicus	Mollusca	W 669	Eulimidae	Vitreolina philippi
Crustacea	S 657	Phtisicidae	Phtisica marina	Mollusca	W 708	Buccinidae	Buccinum undatum
Crustacea	S 659	Phtisicidae	Pseudoprotella phasma	Mollusca	W 747	Buccinidae	Hinia incrassata
Crustacea	S 792	Gnathiidae	Gnathiidae (praniza)	Mollusca	W 965	Pyramidellidae	Partulida pellucida
Crustacea	S 796	Gnathiidae	Gnathia oxyuraea	Mollusca	W 1002	Philinidae/Diaphanidae	Philine sp./Diaphana minuta (juv.)
Crustacea	S 803	Anthuridae	Anthura gracilis	Mollusca	W 1028	Cylichnidae	Cylichna cylindracea
Crustacea	S 850	Cirolanidae	Eurydice spp.	Mollusca	W 1069	Haminoeidae	Haminoea navicula
Crustacea	S 892	Janiridae	Janira maculosa	Mollusca	W 1243	·	Nudibranch A (orange spots on
Crustacea	S 907	Munnidae	Munna minuta	wionusca	vv 1243		white)
Crustacea	S 950	Arcturidae	Arcturella damnoniensis	Mollusca	W 1243		Nudibranch B (red bands on
Crustacea	S 1140	Anarthruridae	Pseudoparatanais batei				rhinophores)
Crustacea	S 1142	Leptognathiidae	Tanaopsis graciloides	Mollusca	W 1243	Detides	Nudibranchia (indet.)
Crustacea	S 1154	Typhlotanaidae	Typhlotanais microcheles	Mollusca	W 1289	Dotidae	Doto tuberculata
Crustacea	S 1177	Apseudidae	Apseudes talpa	Mollusca	W 1302	Goniodorididae	Goniodoris nodosa
Crustacea	S 1184	Bodotriidae	Bodotriidae	Mollusca	W 1325	Onchidorididae	Onchidoris muricata
Crustacea	S 1187	Bodotriidae	Cumopsis fagei	Mollusca	W 1334	Onchidorididae	Adalaria spp.
Crustacea	S 1196	Bodotriidae	Bodotria pulchella	Mollusca	W 1349	Polyceridae	Polycera faeroensis?
Crustacea	S 1197	Bodotriidae	Bodotria scorpiodes	Mollusca	W 1560		Bivalvia (indet.) - with brown markings
Crustacea	S 1208	Leuconiidae	Eudorella truncatula				··

APPENDIX 2: Full list of taxa recorded (cont.)

Mollusca W 1566 Nuculidae Nuculoma tenuis Mollusca W 1688 Glycymerididae Olycymeris glycymeris Mollusca W 1691 Mytilidae Modiolus adriaticus Mollusca W 1700 Mytilidae Modiolus adriaticus Mollusca W 1702 Mytilidae Modiolus modiolus Mollusca W 1718 Mytilidae Modiolus modiolus Mollusca W 1718 Mytilidae Modiolus modiolus Mollusca W 1788 Pectinidae Pectinidae Mollusca W 1873 Pectinidae Pectinidae Mollusca W 1885 Anomiidae Anomiidae Mollusca W 1885 Anomiidae Anomiidae Mollusca W 1885 Anomiidae Anomiidae Mollusca W 1881 Thyasiridae Thyusira flexuosa Mollusca W 1906 Montacutidae Mysella bidentata Mollusca W 1906 Montacutidae Mysella bidentata Mollusca W 1951 Cardiidae Parvicardium voule Mollusca W 1952 Cardiidae Parvicardium scabrum Mollusca W 1959 Cardiidae Parvicardium scabrum Mollusca W 1959 Cardiidae Parvicardium covale Mollusca W 1975 Mactridae Spisula elliptica Mollusca W 1977 Mactridae Spisula elliptica Mollusca W 1978 Mactridae Spisula elliptica Mollusca W 1978 Mactridae Spisula elliptica Mollusca W 1996 Pharidae Ensis spp. (damaged, indet.) Mollusca W 2006 Pharidae Phacus pellucidus Mollusca W 2015 Tellinidae Moerella domacina Mollusca W 2015 Tellinidae Moerella pygmaea Mollusca W 2015 Psammobiidae Gari ferlinella Mollusca W 2016 Semelidae Abra nitida Mollusca W 2001 Semelidae Abra nitida Mollusca W 2001 Veneridae Gari ferlinella Mollusca W 2002 Semelidae Abra prismatica Mollusca W 2014 Veneridae Guida minima Mollusca W 2015 Semelidae Abra prismatica Mollusca W 2016 Semelidae Abra prismatica Mollusca W 2017 Cenidae Cincomphalus castina Mollusca W 2018 Veneridae Condida minima Mollusca W 2019 Veneridae Timoclea ovata Mollusca W 2010 Veneridae Timoclea ovata Mollusca W 2113 Veneridae Timoclea ovata Mollusca W 2124 Veneridae Dosinia lupinus Mollusca W 2135 Mydiae Sphenia binghami Mollusca W 2140 Veneridae Timoclea ovata Mollusca W 2151 Mydiae Sphenia binghami Mollusca W 2152 Mydiae Sphenia binghami Mollusca W 2154 Mydiae Sphenia binghami Mollusca W 2155 Mydiae Sphenia binghami Mollusca W 2156 Hiatelliae Hiatella	Phylum	MCS	Code	Family	Taxon
Mollusca W 1688 Glycymerididae Glycymeris glycymeris Mollusca W 1700 Mytilidae Mytilidae Mollusca W 1700 Mytilidae Modiolus adriaticus Mollusca W 1718 Mytilidae Modiolus adriaticus Mollusca W 1768 Pectinidae Pectinidae Mollusca W 1805 Anomiidae Anomiidae Mollusca W 1817 Pectinidae Aequipecten opercularis Mollusca W 1817 Thyasiridae Thyasira flexuosa Mollusca W 1817 Thyasiridae Thyasira flexuosa Mollusca W 1818 Galeommatidae Semierycina nitida Mollusca W 1943 Cardiidae Mysella bidentata Mollusca W 1951 Cardiidae Parvicardium ovale Mollusca W 1951 Cardiidae Parvicardium scabrum Mollusca W 1959 Cardiidae Parvicardium scabrum Mollusca W 1959 Cardiidae Laevicardium crassum Mollusca W 1975 Mactridae Spisula solida Mollusca W 1977 Mactridae Spisula solida Mollusca W 1978 Mactridae Spisula subtruncata Mollusca W 1996 Pharidae Ensis spp. (damaged, indet.) Mollusca W 2006 Pharidae Phaxas pellucidus Mollusca W 2015 Tellinidae Moerella donacina Mollusca W 2015 Tellinidae Moerella donacina Mollusca W 2021 Tellinidae Moerella donacina Mollusca W 2051 Semelidae Abra alba Mollusca W 2059 Semelidae Abra nitida Mollusca W 2059 Semelidae Abra nitida Mollusca W 2059 Semelidae Abra nitida Mollusca W 2091 Veneridae Clausinella fusciata Mollusca W 2091 Veneridae Clausinella fusciata Mollusca W 2104 Veneridae Chameleu gallina Mollusca W 2157 Moridiae Phase ovala Phase o	Mollusca	W 15	566	Nuculidae	Nucula spp.
Mollusca W 1700 Mytilidae Modiolus adriaticus Mollusca W 1702 Mytilidae Modiolus modiolus Mollusca W 1718 Mytilidae Modiolus modiolus Mollusca W 1718 Mytilidae Modiolus modiolus Mollusca W 1778 Pectinidae Pectinidae Mollusca W 1773 Pectinidae Pectinidae Mollusca W 1805 Anomiidae Anomiidae Mollusca W 1885 Galeommatidae Semieycina nitida Mollusca W 1882 Galeommatidae Semieycina nitida Mollusca W 1984 Cardiidae Parvicardium cehinata Mollusca W 1995 Cardiidae Parvicardium casubrum Mollusca W 1951 Cardiidae Parvicardium scabrum Mollusca W 1952 Cardiidae Parvicardium casusum Mollusca W 1953 Cardiidae Parvicardium casusum Mollusca W 1954 Cardiidae Parvicardium casusum Mollusca W 1975 Mactridae Spisula solida Mollusca W 1976 Mactridae Spisula subruncata Mollusca W 1977 Mactridae Spisula subruncata Mollusca W 1978 Mactridae Spisula subruncata Mollusca W 1976 Pharidae Ensis spp. (damaged, indet.) Mollusca W 2015 Tellinidae Moerella donacina Mollusca W 2015 Tellinidae Moerella donacina Mollusca W 2021 Tellinidae Moerella pygmaea Mollusca W 2021 Tellinidae Moerella pygmaea Mollusca W 2021 Psammobiidae Gari tellinella Mollusca W 2051 Psammobiidae Gari prevnsis Mollusca W 2061 Semelidae Abra nitida Mollusca W 2062 Semelidae Abra nitida Mollusca W 2095 Veneridae Chausinella fusciata Mollusca W 2098 Veneridae Chausinella fusciata Mollusca W 2010 Veneridae Chausinella fusciata Mollusca W 2104 Veneridae Timoclea ovata Mollusca W 2105 Mydae Sphenia binghami Mollusca W 2166 Hiatellidae Hiatella arctica Mollusca W 2167 Crisiidae Crisia deculeata Flyozoa Y 16 Crisiidae Crisia eburnea Flyozoa Y 17 Crisiidae Crisia eburnea Flyozoa Y 16 Crisiidae Crisia eburnea Flyozoa Y 17 Crisiidae Crisia eburnea Flyozoa Y 16 Ancetocymidae Bowerbankia imbricata Flyozoa Y 17 Crisiidae Crisia eburnea Flyozoa Y 18 Lectria del Ectera pilosa Flyozoa Y 17 Membraniporidae Membranipora membranacea Flyozoa Y 17 Membraniporidae Cellaria sinuosa Flyozoa Y 17 Membraniporidae Cellaria sinuosa Flyozoa Y 17 Membraniporidae Cellaria sinuosa Flyozoa Y 17 Membranipori	Mollusca	W 15	577	Nuculanidae	Nuculoma tenuis
Mollusca W 1700 Mytilidae Modiolus adriaticus Mollusca W 1702 Mytilidae Modiolus modiolus Mollusca W 1718 Mytilidae Modiolus modiolus Mollusca W 1718 Pectinidae Pectinidae Mollusca W 1805 Anomiidae Anomiidae Mollusca W 1882 Galeommatidae Smierycina nitida Mollusca W 1943 Cardiidae Aranthocardia echinata Mollusca W 1943 Cardiidae Parvicardium ovale Mollusca W 1951 Cardiidae Parvicardium crassum Mollusca W 1952 Cardiidae Parvicardium crassum Mollusca W 1975 Mactridae Spisula elliptica Mollusca W 1978 Mactridae Spisula solida Mollusca W 1978 Mactridae Spisula subtruncata Mollusca W 2006 Pharidae Ensis spp. (damaged, indet.) Mollusca W 2015 Tellinidae Arcopagia crassa Mollusca W 2021	Mollusca	W 16	688	Glycymerididae	Glycymeris glycymeris
Mollusca W 1702 Mytilidae Modiolar modiolus Mollusca W 1718 Pectinidae Modiolarca tumida Mollusca W 1718 Pectinidae Pectinidae Mollusca W 1805 Anomidae Anomidae Mollusca W 1805 Anomidae Anomidae Mollusca W 1882 Galeommatidae Semierycina nitida Mollusca W 1943 Cardiidae Acanthocardia echinata Mollusca W 1951 Cardiidae Parvicardium ovale Mollusca W 1952 Cardiidae Parvicardium crassum Mollusca W 1959 Cardiidae Parvicardium crassum Mollusca W 1975 Mactridae Spisula elliptica Mollusca W 1975 Mactridae Spisula subtruncata Mollusca W 1978 Mactridae Spisula subtruncata Mollusca W 2006 Pharidae Ensis spp. (damaged, indet.) Mollusca W 2011 Tellinidae Moreallo donacina Mollusca W 2021 T	Mollusca	W 16	591	Mytilidae	Mytilidae
Mollusca W 1718 Mytilidae Modiolarca tumida Mollusca W 1768 Pectinidae Pectinidae Mollusca W 1773 Pectinidae Aequipecten opercularis Mollusca W 1805 Anomiidae Anomiidae Mollusca W 1837 Thyasiridae Thyasira flexuosa Mollusca W 1882 Galeommatidae Semierycina nitida Mollusca W 1906 Montacutidae Mysella bidentata Mollusca W 1910 Cardiidae Parvicardium ovale Mollusca W 1951 Cardiidae Parvicardium ovale Mollusca W 1952 Cardiidae Parvicardium crassum Mollusca W 1959 Cardiidae Parvicardium crassum Mollusca W 1975 Mactridae Spisula sliptica Mollusca W 1977 Mactridae Spisula solida Mollusca W 1978 Mactridae Spisula subtruncata Mollusca W 1978 Mactridae Spisula subtruncata Mollusca W 1978 Mactridae Spisula subtruncata Mollusca W 2006 Pharidae Ensis spp. (damaged, indet.) Mollusca W 2015 Tellinidae Morella fonacina Mollusca W 2021 Tellinidae Morella fonacina Mollusca W 2021 Tellinidae Morella fonacina Mollusca W 2023 Tellinidae Gari tellinella Mollusca W 2059 Semelidae Morella prygmaea Mollusca W 2059 Semelidae Abra arhida Mollusca W 2059 Semelidae Abra arhida Mollusca W 2062 Semelidae Abra initida Mollusca W 2062 Semelidae Abra initida Mollusca W 2063 Semelidae Abra initida Mollusca W 2069 Veneridae Circomphalus casina Mollusca W 2099 Veneridae Clausinella fisciata Mollusca W 2099 Veneridae Clausinella fisciata Mollusca W 2104 Veneridae Timoclea ovata Mollusca W 2105 Myidae Sphenia binghami Mollusca W 2106 Veneridae Crisia denticulata Bryozoa Y 16 Crisiidae Crisia denticulata Bryozoa Y 17 Crisiidae Crisia denticulata Bryozoa Y 16 Crisiidae Crisia denticulata Bryozoa Y 16 Crisiidae Crisia denticulata Bryozoa Y 170 Membraniporidae Plagioecia patina? Bryozoa Y 171 Membraniporidae Bowerbankia citrina Bryozoa Y 171 Membraniporidae Plagioecia patina? Bryozoa Y 172 Membraniporidae Celleporella hyalina Bryozoa Y 173 Membraniporidae Celleporella hyalina	Mollusca	W 17	700	Mytilidae	Modiolus adriaticus
Mollusca W 1768 Pectinidae Pectinidae Mollusca W 1805 Anomiidae Anomiidae Mollusca W 18837 Thyasiridae Thyasira flexuosa Mollusca W 1882 Galeommatidae Smierycina nitida Mollusca W 1906 Montacutidae Mysella bidentata Mollusca W 1943 Cardiidae Parvicardium ovale Mollusca W 1951 Cardiidae Parvicardium crassum Mollusca W 1959 Cardiidae Parvicardium crassum Mollusca W 1975 Mactridae Spisula elliptica Mollusca W 1978 Mactridae Spisula solida Mollusca W 1978 Mactridae Spisula subtruncata Mollusca W 1978 Mactridae Spisula subtruncata Mollusca W 2006 Pharidae Ensis spp. (damaged, indet. Mollusca W 2001 Palinidae Moregla cassa Mollusca W 2021 Tellinidae Moregla conaciaa Mollusca W 2021 <td< td=""><td>Mollusca</td><td>W 17</td><td>702</td><td>Mytilidae</td><td>Modiolus modiolus</td></td<>	Mollusca	W 17	702	Mytilidae	Modiolus modiolus
Mollusca W 1773 Pectinidae Aequipecten opercularis Mollusca W 1805 Anomiidae Anomiidae Mollusca W 1887 Thyasiridae Thyusira flexuosa Mollusca W 1906 Montacutidae Mysella bidentata Mollusca W 1943 Cardiidae Acanthocardia echinata Mollusca W 1951 Cardiidae Parvicardium scabrum Mollusca W 1975 Cardiidae Parvicardium crassum Mollusca W 1975 Mactridae Spisula elliptica Mollusca W 1975 Mactridae Spisula subtruncata Mollusca W 1976 Phartidae Spisula subtruncata Mollusca W 1976 Pharidae Ensis spp. (damaged, indet.) Mollusca W 2006 Pharidae Ensis spp. (damaged, indet.) Mollusca W 2015 Tellinidae Morella donacina Mollusca W 2021 Tellinidae Moerella donacina Mollusca W 2023 Tellinidae Moerella pygmaea Mollusca	Mollusca	W 17	718	Mytilidae	Modiolarca tumida
Mollusca W 1805 Anomiidae Anomiidae Mollusca W 1887 Thyasiridae Thyasira flexuosa Mollusca W 1882 Galeommatidae Smierycina nitida Mollusca W 1906 Montacutidae Mysella bidentata Mollusca W 1951 Cardiidae Parvicardium scabrum Mollusca W 1951 Cardiidae Parvicardium crassum Mollusca W 1952 Cardiidae Parvicardium crassum Mollusca W 1975 Mactridae Spisula subtruncata Mollusca W 1978 Mactridae Spisula subtruncata Mollusca W 1978 Mactridae Spisula subtruncata Mollusca W 1978 Mactridae Spisula subtruncata Mollusca W 2006 Pharidae Phaxas pellucidus Mollusca W 2015 Tellinidae Arcopaja crassa Mollusca W 2021 Tellinidae Moerella donacina Mollusca W 2021 Peammobilidae Gari tellinella Mollusca W 2049	Mollusca	W 17	768	Pectinidae	Pectinidae
Mollusca W 1837 Thyasiridae Thyasira flexuosa Mollusca W 1882 Galeommatidae Semierycina nitida Mollusca W 1943 Cardiidae Acanthocardia echinata Mollusca W 1945 Cardiidae Parvicardium ovale Mollusca W 1952 Cardiidae Parvicardium scabrum Mollusca W 1959 Cardiidae Laevicardium crassum Mollusca W 1959 Cardiidae Spisula elliptica Mollusca W 1975 Mactridae Spisula elliptica Mollusca W 1977 Mactridae Spisula subtruncata Mollusca W 1978 Mactridae Spisula subtruncata Mollusca W 1978 Mactridae Spisula subtruncata Mollusca W 1978 Mactridae Spisula subtruncata Mollusca W 1996 Pharidae Ensis spp. (damaged, indet.) Mollusca W 2006 Pharidae Morella pygmaea Mollusca W 2011 Tellinidae Moerella donacina Mollusca W 2021 Tellinidae Moerella donacina Mollusca W 2023 Tellinidae Moerella pygmaea Mollusca W 2049 Psammobiidae Gari ferlinella Mollusca W 2051 Psammobiidae Gari fervensis Mollusca W 2051 Psammobiidae Gari fervensis Mollusca W 2051 Psammobiidae Gari fervensis Mollusca W 2061 Semelidae Abra alba Mollusca W 2062 Semelidae Abra prismatica Mollusca W 2091 Veneridae Circomphalus casina Mollusca W 2095 Veneridae Gouldia minima Mollusca W 2098 Veneridae Chamelea gallina Mollusca W 2099 Veneridae Chamelea gallina Mollusca W 2104 Veneridae Timoclea ovata Mollusca W 2113 Veneridae Tapes rhomboides Mollusca W 2128 Veneridae Dosinia lupinus Mollusca W 2128 Veneridae Cristia cornuta Mollusca W 2128 Veneridae Tapes rhomboides Mollusca W 2131 Veneridae Trapes rhomboides Mollusca W 2144 Crisiidae Crisida cornuta Bryozoa Y 14 Crisiidae Crisia denticulata Bryozoa Y 14 Crisiidae Crisia denticulata Bryozoa Y 15 Annectocymidae Entalephoroecia deflexa Bryozoa Y 16 Crisiidae Crisia denticulata Bryozoa Y 17 Crisiidae Crisia denticulata Bryozoa Y 17 Crisiidae Aleva aiguina Bryozoa Y 18 Annectocymidae Entalephoroecia deflexa Bryozoa Y 17 Aleyonidiidae Alevanidium gelatinosum Bryozoa Y 17 Aleyonidiidae Alevanidium gelatinosum Bryozoa Y 17 Membraniporidae Colopeum reticulum Bryozoa Y 170 Membraniporidae Colopeum reticulum Bryozoa Y 171 Membraniporidae	Mollusca	W 17	773	Pectinidae	Aequipecten opercularis
Mollusca W 1906 Montacutidae Mysella bidentata Mollusca W 1906 Montacutidae Mysella bidentata Mollusca W 1943 Cardiidae Parvicardium ovale Mollusca W 1951 Cardiidae Parvicardium scabrum Mollusca W 1959 Cardiidae Parvicardium scabrum Mollusca W 1959 Cardiidae Parvicardium crassum Mollusca W 1975 Mactridae Spisula elliptica Mollusca W 1977 Mactridae Spisula solida Mollusca W 1978 Mactridae Spisula subtruncata Mollusca W 1978 Mactridae Spisula subtruncata Mollusca W 1978 Mactridae Phaxas pellucidus Mollusca W 2006 Pharidae Ensis spb. (damaged, indet.) Mollusca W 2006 Pharidae Phaxas pellucidus Mollusca W 2001 Tellinidae Moerella donacina Mollusca W 2021 Tellinidae Moerella opsymaea Mollusca W 2023 Tellinidae Moerella pygmaea Mollusca W 2049 Psammobiidae Gari tellinella Mollusca W 2051 Psammobiidae Gari iellinella Mollusca W 2055 Semelidae Abra alba Mollusca W 2062 Semelidae Abra alba Mollusca W 2065 Semelidae Abra prismatica Mollusca W 2060 Semelidae Abra prismatica Mollusca W 2091 Veneridae Gouldia minima Mollusca W 2099 Veneridae Gouldia minima Mollusca W 2099 Veneridae Clausinella fasciata Mollusca W 2099 Veneridae Clausinella fasciata Mollusca W 2113 Veneridae Timoclea ovata Mollusca W 2113 Veneridae Dosinia lupinus Mollusca W 2124 Veneridae Dosinia lupinus Mollusca W 2157 Corbulidae Crisida comuta Mollusca W 2158 Myidae Sphenia binghami Mollusca W 2159 Torbulidae Crisida comuta Mollusca W 2157 Corbulidae Crisida comuta Mollusca W 2166 Hiatellidae Hiatella arctica Mollusca W 2166 Hiatellidae Hiatella arctica Mollusca W 2166 Hiatellidae Plagioecia samiensis Bryozoa Y 14 Crisiidae Crisia edunicala Bryozoa Y 14 Diastoporidae Plagioecia samiensis Bryozoa Y 14 Diastoporidae Disportella hispida? Bryozoa Y 15 Aeteidae Aetea sica Bryozoa Y 17 Aleyonidiidae Aleyonidium gelatinosum Bryozoa Y 17 Aleyonidiidae Bowerbankia imbricata Bryozoa Y 17 Membraniporidae Compeum reticulum Bryozoa Y 17 Membraniporidae Compeum reticulum Bryozoa Y 170 Membraniporidae Compeum reticulum Bryozoa Y 171 Membraniporidae Celleria fistulosa Br	Mollusca	W 18	305	Anomiidae	Anomiidae
Mollusca W 1906 Montacutidae Mysella bidentata Mollusca W 1943 Cardiidae Acanthocardia echinata Mollusca W 1951 Cardiidae Parvicardium ovale Mollusca W 1952 Cardiidae Parvicardium ovale Mollusca W 1959 Cardiidae Laevicardium scabrum Mollusca W 1975 Mactridae Spisula elliptica Mollusca W 1977 Mactridae Spisula solida Mollusca W 1978 Mactridae Spisula subtruncata Mollusca W 2006 Pharidae Ensis spp. (damaged, indet.) Mollusca W 2015 Tellinidae Arcopagia crassa Mollusca W 2015 Tellinidae Moerella donacina Mollusca W 2021 Tellinidae Moerella pygmaea Mollusca W 2021 Tellinidae Moerella pygmaea Mollusca W 2031 Felminidae Gari fervensis Mollusca W 2051 Psammobiidae Gari fervensis Mollusca W 2059 Semelidae Abra nitida Mollusca W 2059 Semelidae Abra nitida Mollusca W 2061 Semelidae Abra prismatica Mollusca W 2091 Veneridae Circomphalus casina Mollusca W 2092 Veneridae Chamelea gallina Mollusca W 2098 Veneridae Chamelea gallina Mollusca W 2100 Veneridae Chamelea gallina Mollusca W 2113 Veneridae Timoclea ovata Mollusca W 2113 Veneridae Timoclea ovata Mollusca W 2128 Veneridae Dostnia lupinus Mollusca W 2128 Veneridae Postnia lupinus Mollusca W 2157 Corbulidae Corbula gibba Mollusca W 2158 Myidae Sphenia binghami Mollusca W 2159 Corbulidae Crisia coruta Mollusca W 2150 Myidae Sphenia binghami Mollusca W 2151 Corbulidae Crisia coruta Mollusca W 2152 Myidae Sphenia binghami Mollusca W 2153 Corbulidae Plagioccia samiensis Bryozoa Y 14 Crisiidae Crisia coruta Bryozoa Y 15 Crisiidae Crisia colutae Bryozoa Y 16 Crisiidae Crisia colutae Bryozoa Y 17 Crisiidae Plagioccia samiensis Bryozoa Y 17 Alcyonidiidae Alcyonidium gelatinosum Bryozoa Y 17 Alcyonidiidae Bowerbankia citrina Bryozoa Y 17 Alcyonidiidae Alcyonidium gelatinosum Bryozoa Y 17 Membraniporidae Bowerbankia citrina Bryozoa	Mollusca	W 18	837	Thyasiridae	Thyasira flexuosa
Mollusca W 1943 Cardiidae Acanthocardia echinata Mollusca W 1951 Cardiidae Parvicardium ovale Mollusca W 1952 Cardiidae Parvicardium ovale Mollusca W 1952 Cardiidae Parvicardium scabrum Mollusca W 1959 Cardiidae Laevicardium crassum Mollusca W 1975 Mactridae Spisula elliptica Mollusca W 1977 Mactridae Spisula solida Mollusca W 1978 Mactridae Spisula subtruncata Mollusca W 1978 Mactridae Phaxis spellucidus Mollusca W 2006 Pharidae Phaxis pellucidus Mollusca W 2015 Tellinidae Arcopagia crassa Mollusca W 2015 Tellinidae Moerella donacina Mollusca W 2021 Tellinidae Moerella pygmaea Mollusca W 2023 Tellinidae Moerella pygmaea Mollusca W 2049 Psammobiidae Gari tellinella Mollusca W 2051 Psammobiidae Gari fervensis Mollusca W 2051 Psammobiidae Gari fervensis Mollusca W 2051 Semelidae Abra alba Mollusca W 2061 Semelidae Abra prismatica Mollusca W 2062 Semelidae Abra prismatica Mollusca W 2091 Veneridae Circomphalus casina Mollusca W 2091 Veneridae Circomphalus casina Mollusca W 2095 Veneridae Chamelea gallina Mollusca W 2100 Veneridae Clausinella fasciata Mollusca W 2113 Veneridae Timoclea ovata Mollusca W 2124 Veneridae Timoclea ovata Mollusca W 2125 Myidae Sphenia binghami Mollusca W 2125 Myidae Sphenia binghami Mollusca W 2126 Hiatelliade Hiatella arctica Mollusca W 2127 Corbulidae Crisida cornuta Mollusca W 2128 Veneridae Dosinia lupinus Mollusca W 2126 Hiatelliade Hiatella arctica Mollusca W 2137 Crisiidae Crisida cornuta Bryozoa Y 14 Crisiidae Crisia aculeata Fryozoa Y 14 Crisiidae Crisia culeata Fryozoa Y 15 Alexonidiidae Aleyonidum gletainosum Bryozoa Y 16 Crisiidae Crisia denticulata Bryozoa Y 17 Crisiidae Plagioecia patina? Bryozoa Y 18 Leichenoporidae Plagioecia patina? Bryozoa Y 17 Aleyonidiidae Aleyonidum gletainosum Bryozoa Y 17 Aleyonidiidae Aleyonidum gletainosum Bryozoa Y 17 Aleyonidiidae Aleyonidum miaphanum Bryozoa Y 17 Aleyonidiidae Alevonidum miaphanum Bryozoa Y 17 Aletidae Aetea anguina Bryo	Mollusca	W 18	882	Galeommatidae	Semierycina nitida
Mollusca W 1951 Cardiidae Parvicardium ovale Mollusca W 1952 Cardiidae Laevicardium crassum Mollusca W 1975 Mactridae Spisula elliptica Mollusca W 1977 Mactridae Spisula solida Mollusca W 1978 Mactridae Spisula subtruncata Mollusca W 1978 Mactridae Ensis spp. (damaged, indet.) Mollusca W 2006 Pharidae Phaxas pellucidus Mollusca W 2015 Tellinidae Arcopagia crassa Mollusca W 2021 Tellinidae Moerella donacina Mollusca W 2021 Tellinidae Moerella pygmaea Mollusca W 2049 Psammobiidae Gari felinella Mollusca W 2051 Psammobiidae Gari fervensis Mollusca W 2051 Psammobiidae Gari fervensis Mollusca W 2051 Semelidae Abra alba Mollusca W 2062 Semelidae Abra prismatica Mollusca W 2062 Semelidae Abra prismatica Mollusca W 2095 Veneridae Circomphalus casina Mollusca W 2091 Veneridae Circomphalus casina Mollusca W 2095 Veneridae Chamelea gallina Mollusca W 2100 Veneridae Clausinella fasciata Mollusca W 2104 Veneridae Timoclea ovata Mollusca W 2104 Veneridae Timoclea ovata Mollusca W 2113 Veneridae Tapes rhomboides Mollusca W 2128 Veneridae Dosinia lupinus Mollusca W 2128 Veneridae Corbula gibba Mollusca W 2152 Myidae Sphenia binghami Mollusca W 2166 Hiatellidae Hiatella arctica Mollusca W 217 Corbulidae Crisidae cornuta Bryozoa Y 14 Crisiidae Triacia villosiuscula Bryozoa Y 16 Crisiidae Crisia culeata Bryozoa Y 17 Crisiidae Crisia eburnea Bryozoa Y 17 Crisiidae Plagioecia patina? Bryozoa Y 18 Ancetocymidae Plagioecia patina? Bryozoa Y 17 Crisiidae Alevonidium gleatinosum Pryozoa Y 17 Crisiidae Pracia anguina Bryozoa Y 18 Acteidae Aetea anguina Bryozoa Y 17 Alcyonidiidae Alcyonidium glatinosum Bryozoa Y 18 Electridae Bowerbankia citrina Bryozoa Y 17 Membraniporidae Conopeum reticulum Bryozoa Y 17 Membraniporidae Conopeum reticulum Bryozoa Y 17 Membraniporidae Conopeum reticulum Bryozoa Y 17 Membraniporidae Cellaria fistulosa Bryozoa Y 17 Membraniporidae Cellaria fistulosa Bryozoa Y 300 Cellariidae Cellaria f	Mollusca	W 19	906	Montacutidae	Mysella bidentata
Mollusca W 1952 Cardiidae Parvicardium scabrum Mollusca W 1959 Cardiidae Laevicardium crassum Mollusca W 1975 Mactridae Spisula elliptica Mollusca W 1977 Mactridae Spisula solida Mollusca W 1978 Mactridae Spisula solida Mollusca W 1978 Mactridae Spisula solida Mollusca W 1978 Mactridae Ensis spp. (damaged, indet, Mollusca W 1996 Pharidae Phaxas pellucidus Mollusca W 2006 Pharidae Moerella donacina Mollusca W 2015 Tellinidae Moerella donacina Mollusca W 2021 Tellinidae Moerella pygmaea Mollusca W 2023 Tellinidae Gari tellinella Mollusca W 2049 Psammobiidae Gari fervensis Mollusca W 2051 Psammobiidae Gari fervensis Mollusca W 2059 Semelidae Abra alba Mollusca W 2061 Semelidae Abra nitida Mollusca W 2062 Semelidae Abra prismatica Mollusca W 2091 Veneridae Circomphalus casina Mollusca W 2092 Veneridae Couldia minima Mollusca W 2093 Veneridae Chamelea gallina Mollusca W 2094 Veneridae Clausinella fasciata Mollusca W 2100 Veneridae Timoclea ovata Mollusca W 21104 Veneridae Tapes rhomboides Mollusca W 2128 Veneridae Dosinia lupinus Mollusca W 2128 Veneridae Dosinia lupinus Mollusca W 2128 Veneridae Trapes rhomboides Mollusca W 2157 Corbulidae Phatalla arctica Mollusca W 2166 Hiatellidae Hiatella arctica Mollusca W 2166 Hiatellidae Phatalla arctica Mollusca W 2166 Crisiidae Crisida cornuta Traciidae Traciidae Traciidae Traciidae Traciidae Proyozoa Y 14 Crisiidae Crisia denticulata Bryozoa Y 15 Alexonidiidae Alexonidum gelatinosum Bryozoa Y 16 Alexonidiidae Alexonidum gelatinosum Bryozoa Y 17 Alexonidiidae Alexonidum diaphanum Bryozoa Y 18 Vesiculariidae Bowerbankia citrina Bryozoa Y 18 Selectridae Electra pilosa Bryozoa Y 170 Membraniporidae Conopeum reticulum Bryozoa Y 171 Membraniporidae Celluria fistulosa Bryozoa Y 172 Membraniporidae Celluria fistulosa Bryozoa Y 300 Cellariidae Celluria fistulosa Bryozoa Y 300 Cellariidae Celluria fistulosa Bryozoa Y 300 Cellariidae Celluria fistulosa Bryozo	Mollusca	W 19	943	Cardiidae	Acanthocardia echinata
Mollusca W 1952 Cardiidae Parvicardium scabrum Mollusca W 1959 Cardiidae Laevicardium crassum Mollusca W 1975 Mactridae Spisula elliptica Mollusca W 1977 Mactridae Spisula solida Mollusca W 1978 Mactridae Spisula subtruncata Mollusca W 1978 Mactridae Spisula subtruncata Mollusca W 1978 Mactridae Ensis spp. (damaged, indet, Mollusca W 2006 Pharidae Phaxas pellucidus Mollusca W 2015 Tellinidae Arcopagia crassa Mollusca W 2015 Tellinidae Moerella donacina Mollusca W 2021 Tellinidae Moerella pygmaea Mollusca W 2021 Tellinidae Gari felvensis Mollusca W 2023 Tellinidae Gari felvensis Mollusca W 2059 Psammobiidae Gari felvensis Mollusca W 2059 Semelidae Abra alba Mollusca W 2061 Semelidae Abra nitida Mollusca W 2062 Semelidae Abra prismatica Mollusca W 2099 Veneridae Circomphalus casina Mollusca W 2099 Veneridae Circomphalus casina Mollusca W 2099 Veneridae Chamelea gallina Mollusca W 2098 Veneridae Chamelea gallina Mollusca W 2100 Veneridae Clausinella fasciata Mollusca W 2110 Veneridae Timoclea ovata Mollusca W 2112 Veneridae Tapes rhomboides Mollusca W 2113 Veneridae Tapes rhomboides Mollusca W 2128 Veneridae Dosinia lupimus Mollusca W 2157 Corbulidae Corbula gibba Mollusca W 2166 Hiatellidae Hiatella arctica Mollusca W 2233 Thraciidae Thracia villosiuscula Bryozoa Y 14 Crisiidae Crisia denticulata Bryozoa Y 15 Alexendro Plagioecia patina? Bryozoa Y 16 Crisiidae Crisia denticulata Bryozoa Y 17 Crisiidae Crisia denticulata Bryozoa Y 18 Vesiculariidae Bowerbankia imbricata Bryozoa Y 17 Aleyonidiidae Aleyonidium gelatinosum Bryozoa Y 18 Seiculariidae Bowerbankia imbricata Bryozoa Y 17 Membraniporidae Renaujuma Bryozoa Y 170 Membraniporidae Conopeum reticulum Bryozoa Y 171 Membraniporidae Cellaria fistulosa Bryozoa Y 172 Membraniporidae Cellaria fistulosa Bryozoa Y 173 Occilariidae Cellaria fistulosa Bryozoa Y 300 Cellariidae Cellaria fistulosa Bryozoa Y 300 Cellariidae Cellaria fistulosa Bryozo	Mollusca	W 19	951	Cardiidae	Parvicardium ovale
Mollusca W 1959 Cardiidae Laevicardium crassum Mollusca W 1975 Mactridae Spisula elliptica Mollusca W 1977 Mactridae Spisula solida Mollusca W 1978 Mactridae Spisula solida Mollusca W 1978 Mactridae Spisula subtruncata Mollusca W 2096 Pharidae Ensis spp. (damaged, indet.) Mollusca W 2006 Pharidae Phaxas pellucidus Mollusca W 2015 Tellinidae Arcopagia crassa Mollusca W 2021 Tellinidae Moerella donacina Mollusca W 2021 Tellinidae Moerella pygmaea Mollusca W 2023 Tellinidae Gari fervensis Mollusca W 2049 Psammobiidae Gari fervensis Mollusca W 2051 Psammobiidae Gari fervensis Mollusca W 2051 Psammobiidae Gari fervensis Mollusca W 2062 Semelidae Abra alba Mollusca W 2062 Semelidae Abra prismatica Mollusca W 2062 Semelidae Abra prismatica Mollusca W 2095 Veneridae Circomphalus casina Mollusca W 2095 Veneridae Circomphalus casina Mollusca W 2095 Veneridae Chamelea gallina Mollusca W 2100 Veneridae Clausinella fasciata Mollusca W 2113 Veneridae Timoclea ovata Mollusca W 2128 Veneridae Dosinia lupinus Mollusca W 2157 Corbulidae Dosinia lupinus Mollusca W 2152 Myidae Sphenia binghami Mollusca W 2155 Corbulidae Crisidae cornuta Thracia villosiuscula Bryozoa Y 14 Crisiidae Thracia villosiuscula Bryozoa Y 14 Crisiidae Crisia denteutata Bryozoa Y 14 Crisiidae Crisia denteuta Bryozoa Y 14 Crisiidae Crisia denteuta Bryozoa Y 15 Annectocymidae Entalophoroecia deflexa Bryozoa Y 16 Crisiidae Crisia denteutata Bryozoa Y 17 Crisiidae Crisia denteutata Bryozoa Y 18 Vesiculariidae Bowerbankia stpp. Bryozoa Y 76 Alcyonidiidae Alcyonidium gelatinosum Bryozoa Y 170 Membraniporidae Bowerbankia citrina Bryozoa Y 155 Aeteidae Aetea sica Bryozoa Y 158 Lectidae Aetea sica Bryozoa Y 179 Membraniporidae Conpeun reticulum Bryozoa Y 170 Membraniporidae Cellaria fistulosa Bryozoa Y 300 Cellariidae Cellaria fistulosa Bryozoa Y 301 Cellariidae Cellaria fistulosa Bryozoa Y 302 Cellariidae Cellaria fistulosa Bryozoa Y 303 Cellariidae Cellaria fistulosa Bryozoa Y 305 Cribilinidae Cellaria fistulosa					Parvicardium scabrum
Mollusca W 1975 Mactridae Spisula solida Mollusca W 1977 Mactridae Spisula solida Mollusca W 1978 Mactridae Spisula subtruncata Mollusca W 1996 Pharidae Ensis spp. (damaged, indet.) Mollusca W 2006 Pharidae Phaxas pellucidus Mollusca W 2015 Tellinidae Moerella donacina Mollusca W 2021 Tellinidae Moerella donacina Mollusca W 2023 Tellinidae Moerella donacina Mollusca W 2049 Psammobiidae Gari fervensis Mollusca W 2051 Psammobiidae Gari fervensis Mollusca W 2061 Semelidae Abra alba Mollusca W 2061 Semelidae Abra prismatica Mollusca W 2062 Semelidae Abra prismatica Mollusca W 2091 Veneridae Circomphalus casina Mollusca W 2100 Veneridae Clausinella fisciata Mollusca W 2110 Venerid					Laevicardium crassum
Mollusca W 1977 Mactridae Spisula solida Mollusca W 1978 Mactridae Spisula subtruncata Mollusca W 1996 Pharidae Ensis spp. (damaged, indet.) Mollusca W 2006 Pharidae Phaxas pellucidus Mollusca W 2015 Tellinidae Moerella donacina Mollusca W 2021 Tellinidae Moerella pygmaea Mollusca W 2049 Psammobiidae Gari fervensis Mollusca W 2051 Psammobiidae Gari fervensis Mollusca W 2051 Psammobiidae Abra alba Mollusca W 2052 Semelidae Abra alba Mollusca W 2062 Semelidae Abra nitida Mollusca W 2091 Veneridae Circomphalus casina Mollusca W 2095 Veneridae Cohmleag gallina Mollusca W 2090 Veneridae Chamelea gallina Mollusca W 2100 Veneridae Chamelea gallina Mollusca W 2104 Veneridae					
Mollusca W 1978 Mactridae Spisula subtruncata Mollusca W 1996 Pharidae Ensis spp. (damaged, indet.) Mollusca W 2015 Tellinidae Phaxas pellucidus Mollusca W 2015 Tellinidae Morella donacina Mollusca W 2021 Tellinidae Morella pygmaea Mollusca W 2049 Psammobiidae Gari tellinella Mollusca W 2051 Psammobiidae Gari fervensis Mollusca W 2052 Semelidae Abra alba Mollusca W 2061 Semelidae Abra nitida Mollusca W 2061 Semelidae Abra nitida Mollusca W 2095 Veneridae Circomphatus casina Mollusca W 2095 Veneridae Circomphatus casina Mollusca W 2090 Veneridae Chamelea gallina Mollusca W 2100 Veneridae Chamelea gallina Mollusca W 2113 Veneridae Timoclea ovata Mollusca W 2128 Veneridae					
Mollusca W 1996 Pharidae Ensis spp. (damaged, indet.) Mollusca W 2006 Pharidae Phaxas pellucidus Mollusca W 2015 Tellinidae Arcopagia crassa Mollusca W 2021 Tellinidae Moerella donacina Mollusca W 2023 Tellinidae Moerella donacina Mollusca W 2049 Psammobiidae Gari tellinella Mollusca W 2051 Psammobiidae Gari fervensis Mollusca W 2052 Semelidae Abra aiba Mollusca W 2062 Semelidae Abra prismatica Mollusca W 2091 Veneridae Circomphalus casina Mollusca W 2092 Veneridae Chamelea gallina Mollusca W 2098 Veneridae Chamelea gallina Mollusca W 2100 Veneridae Timoclea ovata Mollusca W 2113 Veneridae Timoclea ovata Mollusca W 2125 Veneridae Timoclea ovata Mollusca W 2157 Corbulidae					
Mollusca W 2006 Pharidae Phaxas pellucidus Mollusca W 2015 Tellinidae Arcopagia crassa Mollusca W 2021 Tellinidae Moerella donacina Mollusca W 2023 Tellinidae Moerella pygmaea Mollusca W 2049 Psammobiidae Gari tellinella Mollusca W 2049 Psammobiidae Gari tellinella Mollusca W 2059 Semelidae Abra alba Mollusca W 2061 Semelidae Abra nitida Mollusca W 2062 Semelidae Abra prismatica Mollusca W 2091 Veneridae Circomphalus casina Mollusca W 2095 Veneridae Circomphalus casina Mollusca W 2095 Veneridae Chamelea gallina Mollusca W 2100 Veneridae Clausinella fasciata Mollusca W 2113 Veneridae Timoclea ovata Mollusca W 2128 Veneridae Tapes rhomboides Mollusca W 2157 Corbulidae					
Mollusca W 2015 Tellinidae Arcopagia crassa Mollusca W 2021 Tellinidae Moerella donacina Mollusca W 2023 Tellinidae Moerella pygmaea Mollusca W 2049 Psammobiidae Gari fervensis Mollusca W 2051 Psammobiidae Gari fervensis Mollusca W 2059 Semelidae Abra alba Mollusca W 2061 Semelidae Abra prismatica Mollusca W 2062 Semelidae Abra prismatica Mollusca W 2091 Veneridae Circomphalus casina Mollusca W 2095 Veneridae Conudia minima Mollusca W 2098 Veneridae Clausinella fasciata Mollusca W 2100 Veneridae Timoclea ovata Mollusca W 2112 Veneridae Timoclea ovata Mollusca W 2128 Veneridae Dosinia lupinus Mollusca W 2157 Corbulidae Dosinia lupinus Mollusca W 2157 Corbulidae <t< td=""><td></td><td></td><td></td><td></td><td></td></t<>					
Mollusca W 2021 Tellinidae Moerella donacina Mollusca W 2023 Tellinidae Moerella pygmaea Mollusca W 2049 Psammobiidae Gari lerlinella Mollusca W 2051 Psammobiidae Gari fervensis Mollusca W 2051 Psammobiidae Gari fervensis Mollusca W 2052 Semelidae Abra alba Mollusca W 2062 Semelidae Abra nitida Mollusca W 2095 Veneridae Circomphalus casina Mollusca W 2095 Veneridae Couldia minima Mollusca W 2098 Veneridae Chamelea gallina Mollusca W 2100 Veneridae Chamelea gallina Mollusca W 2110 Veneridae Chamelea gallina Mollusca W 2110 Veneridae Dramboides Mollusca W 2113 Veneridae Dosinia lupinus Mollusca W 2152 Myidae Sphenia binghami Mollusca W 2157 Corbulidae Corbula g					
Mollusca W 2023 Tellinidae Moerella pygmaea Mollusca W 2049 Psammobiidae Gari tellinella Mollusca W 2051 Psammobiidae Gari fervensis Mollusca W 2059 Semelidae Abra alba Mollusca W 2061 Semelidae Abra nitida Mollusca W 2091 Veneridae Circomphalus casina Mollusca W 2095 Veneridae Couldia minima Mollusca W 2098 Veneridae Chamelea gallina Mollusca W 2100 Veneridae Clausinella fissciata Mollusca W 2104 Veneridae Timoclea ovata Mollusca W 2104 Veneridae Dosinia lupinus Mollusca W 2128 Veneridae Dosinia lupinus Mollusca W 21252 Myidae Sphenia binghami Mollusca W 2157 Corbulidae Corbula gibba Mollusca W 2157 Corbulidae Forbula gibba Mollusca W 2166 Hiatellidae Thraci					
Mollusca W 2049 Psammobiidae Gari tellinella Mollusca W 2051 Psammobiidae Gari fervensis Mollusca W 2059 Semelidae Abra alba Mollusca W 2061 Semelidae Abra prismatica Mollusca W 2062 Semelidae Abra prismatica Mollusca W 2091 Veneridae Circomphalus casina Mollusca W 2095 Veneridae Chamelea gallina Mollusca W 2100 Veneridae Clausinella fasciata Mollusca W 2104 Veneridae Timoclea ovata Mollusca W 2113 Veneridae Dosinia lupinus Mollusca W 2122 Myidae Sphenia binghami Mollusca W 2157 Corbulidae Corbula gibba Mollusca W 2157 Corbulidae Fracia villosiuscula Bryozoa Y 8 Crisiidae Trisai aculeata Bryozoa Y 14 Crisiidae Crisida cornuta Bryozoa Y 14 Crisiidae Crisia cac					
Mollusca W 2051 Psammobiidae Gari fervensis Mollusca W 2059 Semelidae Abra alba Mollusca W 2061 Semelidae Abra nitida Mollusca W 2062 Semelidae Abra prismatica Mollusca W 2091 Veneridae Circomphalus casina Mollusca W 2098 Veneridae Chamelea gallina Mollusca W 2100 Veneridae Clausinella fasciata Mollusca W 2113 Veneridae Timoclea ovata Mollusca W 2113 Veneridae Tapes rhomboides Mollusca W 2128 Veneridae Dosinia lupimus Mollusca W 2157 Corbulidae Corbula gibba Mollusca W 2157 Corbulidae Corbula gibba Mollusca W 2123 Thraciidae Thracia villosiuscula Bryozoa Y 8 Crisiidae Crisida cornuta Bryozoa Y 14 Crisiidae Crisia denticulata Bryozoa Y 16 Crisiidae Crisia dent		W 20	023	Tellinidae	
Mollusca W 2059 Semelidae Abra alba Mollusca W 2061 Semelidae Abra nitida Mollusca W 2062 Semelidae Abra prismatica Mollusca W 2091 Veneridae Circomphalus casina Mollusca W 2095 Veneridae Gouldia minima Mollusca W 2098 Veneridae Chamelea gallina Mollusca W 2100 Veneridae Clausinella fasciata Mollusca W 2100 Veneridae Timoclea ovata Mollusca W 2110 Veneridae Tapes rhomboides Mollusca W 2113 Veneridae Tapes rhomboides Mollusca W 2128 Veneridae Dosinia lupinus Mollusca W 2128 Veneridae Dosinia lupinus Mollusca W 2157 Corbulidae Crbula gibba Mollusca W 2157 Corbulidae Crbula gibba Mollusca W 2166 Hiatellidae Hiatella arctica Mollusca W 2233 Thraciidae Thracia villosiuscula Bryozoa Y 8 Crisiidae Crisidia cornuta Bryozoa Y 14 Crisiidae Crisia deuteata Bryozoa Y 16 Crisiidae Crisia deuteata Bryozoa Y 17 Crisiidae Crisia deuticulata Bryozoa Y 41 Diastoporidae Plagioecia patina? Bryozoa Y 42 Diastoporidae Plagioecia samiensis Bryozoa Y 56 Lichenoporidae Bryozoa Y 66 Lichenoporidae Plagioecia deflexa Bryozoa Y 76 Alcyonidiidae Alcyonidium diaphanum Bryozoa Y 137 Vesiculariidae Bowerbankia citrina Bryozoa Y 138 Vesiculariidae Bowerbankia citrina Bryozoa Y 154 Aeteidae Aetea sica Bryozoa Y 154 Aeteidae Aetea sica Bryozoa Y 155 Aeteidae Aetea sica Bryozoa Y 170 Membraniporidae Conopeum reticulum Bryozoa Y 171 Membraniporidae Cellaria fistulosa Bryozoa Y 300 Cellariidae Cellaria sinuosa Bryozoa Y 301 Cellariidae Cellaria sinuosa Bryozoa Y 302 Cellariidae Cellaria sinuosa Bryozoa Y 302 Cellariidae Cellaria sinuosa Bryozoa Y 302 Cellariidae Cellaria sinuosa Bryozoa Y 303 Hippothoidae Celleporella hyalina	Mollusca	W 20	049	Psammobiidae	Gari tellinella
Mollusca W 2061 Semelidae Abra nitida Mollusca W 2062 Semelidae Abra prismatica Mollusca W 2091 Veneridae Circomphalus casina Mollusca W 2095 Veneridae Gouldia minima Mollusca W 2098 Veneridae Clausinella fasciata Mollusca W 2100 Veneridae Clausinella fasciata Mollusca W 2100 Veneridae Timoclea ovata Mollusca W 2113 Veneridae Tapes rhomboides Mollusca W 2113 Veneridae Dosinia lupinus Mollusca W 2113 Veneridae Dosinia lupinus Mollusca W 2128 Veneridae Dosinia lupinus Mollusca W 2157 Corbulidae Corbula gibba Mollusca W 2157 Corbulidae Crisia designami Mollusca W 2166 Hiatellidae Hiatella arctica Mollusca W 2233 Thraciidae Thracia villosiuscula Bryozoa Y 8 Crisiidae Crisidae cornuta Bryozoa Y 14 Crisiidae Crisia deuleata Bryozoa Y 16 Crisiidae Crisia deuleata Bryozoa Y 17 Crisiidae Crisia eburnea Bryozoa Y 41 Diastoporidae Plagioecia patina? Bryozoa Y 42 Diastoporidae Plagioecia samiensis Bryozoa Y 54 Annectocymidae Entalophoroecia deflexa Bryozoa Y 76 Alcyonidiidae Alcyonidium gelatinosum Bryozoa Y 137 Vesiculariidae Bowerbankia stpp. Bryozoa Y 154 Aeteidae Aetea sica Bryozoa Y 155 Aeteidae Aetea sica Bryozoa Y 170 Membraniporidae Conopeum reticulum Bryozoa Y 171 Membraniporidae Cellaria fistulosa Bryozoa Y 172 Membraniporidae Cellaria fistulosa Bryozoa Y 173 Ocellariidae Cellaria fistulosa Bryozoa Y 173 Cellariidae Cellaria fistulosa Bryozoa Y 174 Membraniporidae Cellaria fistulosa Bryozoa Y 175 Cellariidae Cellaria fistulosa Bryozoa Y 176 Cellariidae Cellaria fistulosa Bryozoa Y 177 Membraniporidae Cellaria fistulosa Bryozoa Y 178 Electridae Cellaria fistulosa Bryozoa Y 300 Cellariidae Cellaria fistulosa Bryozoa Y 302 Cellariidae Cellaria fistulosa Bryozoa Y 302 Cellariidae Cellaria fistulosa	Mollusca	W 20	051	Psammobiidae	Gari fervensis
Mollusca W 2062 Semelidae Abra prismatica Mollusca W 2091 Veneridae Circomphalus casina Mollusca W 2098 Veneridae Gouldia minima Mollusca W 2098 Veneridae Chamelea gallina Mollusca W 2100 Veneridae Clausinella fisciata Mollusca W 2100 Veneridae Timoclea ovata Mollusca W 2113 Veneridae Tapes rhomboides Mollusca W 2113 Veneridae Dosinia lupinus Mollusca W 2128 Veneridae Dosinia lupinus Mollusca W 2128 Veneridae Torbula gibba Mollusca W 2152 Myidae Sphenia binghami Mollusca W 2157 Corbulidae Corbula gibba Mollusca W 2156 Hiatellidae Hiatella arctica Mollusca W 2166 Hiatellidae Thracia villosiuscula Bryozoa Y 14 Crisiidae Crisia cornuta Bryozoa Y 16 Crisiidae Crisia eduntata Bryozoa Y 17 Crisiidae Crisia enticulata Bryozoa Y 17 Crisiidae Plagioecia patina? Bryozoa Y 42 Diastoporidae Plagioecia samiensis Bryozoa Y 43 Annectocymidae Entalophoroecia deflexa Bryozoa Y 76 Alcyonidiidae Alcyonidium gelatinosum Bryozoa Y 137 Vesiculariidae Bowerbankia citrina Bryozoa Y 154 Aeteidae Aetea anguina Bryozoa Y 155 Aeteidae Aetea anguina Bryozoa Y 154 Aeteidae Aetea anguina Bryozoa Y 154 Aeteidae Aetea anguina Bryozoa Y 155 Aeteidae Electra pilosa Bryozoa Y 170 Membraniporidae Conopeun reticulum Bryozoa Y 171 Membraniporidae Callopora rylandi Bryozoa Y 172 Membraniporidae Cellaria fistulosa Bryozoa Y 300 Cellariidae Cellaria simuosa Bryozoa Y 302 Cellariidae Cellaria simuosa Bryozoa Y 302 Cellariidae Cellaria simuosa Bryozoa Y 305 Cribilinidae Celleporella hyalina	Mollusca	W 20	059	Semelidae	Abra alba
Mollusca W 2091 Veneridae Circomphalus casina Mollusca W 2095 Veneridae Gouldia minima Mollusca W 2098 Veneridae Chamelea gallina Mollusca W 2100 Veneridae Clausinella fasciata Mollusca W 2100 Veneridae Clausinella fasciata Mollusca W 2104 Veneridae Timoclea ovata Mollusca W 2113 Veneridae Tapes rhomboides Mollusca W 2128 Veneridae Dosinia lupinus Mollusca W 2152 Myidae Sphenia binghami Mollusca W 2157 Corbulidae Corbula gibba Mollusca W 2157 Corbulidae Hiatella arctica Mollusca W 2157 Corbulidae Crisida cornuta Bryozoa Y 8 Crisiidae Thracia villosiuscula Bryozoa Y 8 Crisiidae Crisida cornuta Bryozoa Y 14 Crisiidae Crisia aculeata Bryozoa Y 16 Crisiidae Crisia ebumea Bryozoa Y 17 Crisiidae Crisia ebumea Bryozoa Y 17 Crisiidae Plagioecia patina? Bryozoa Y 41 Diastoporidae Plagioecia patina? Bryozoa Y 54 Annectocymidae Entalophoroecia deflexa Bryozoa Y 66 Lichenoporidae Disporella hispida? Bryozoa Y 137 Vesiculariidae Bowerbankia strina Bryozoa Y 137 Vesiculariidae Bowerbankia imbricata Bryozoa Y 138 Vesiculariidae Bowerbankia imbricata Bryozoa Y 154 Aeteidae Aetea anguina Bryozoa Y 154 Aeteidae Aetea sica Bryozoa Y 155 Aeteidae Aetea sica Bryozoa Y 170 Membraniporidae Conopeum reticulum Bryozoa Y 178 Electridae Electra pilosa Bryozoa Y 178 Electridae Cellaria fistulosa Bryozoa Y 300 Cellariidae Cellaria fistulosa Bryozoa Y 301 Cellariidae Cellaria fistulosa Bryozoa Y 302 Cellariidae Cellaria sinuosa	Mollusca	W 20	061	Semelidae	Abra nitida
Mollusca W 2095 Veneridae Gouldia minima Mollusca W 2098 Veneridae Chamelea gallina Mollusca W 2100 Veneridae Clausinella fasciata Mollusca W 2104 Veneridae Timoclea ovata Mollusca W 2113 Veneridae Timoclea ovata Mollusca W 2128 Veneridae Dosinia lupinus Mollusca W 2152 Myidae Sphenia binghami Mollusca W 2157 Corbulidae Corbula gibba Mollusca W 2166 Hiatelliaae Hiatella arctica Mollusca W 2133 Thraciidae Thracia villosiuscula Bryozoa Y 8 Crisiidae Crisida cornuta Bryozoa Y 14 Crisiidae Crisida cornuta Bryozoa Y 16 Crisiidae Crisia aculeata Bryozoa Y 17 Crisiidae Crisia denticulata Bryozoa Y 41 Diastoporidae Plagioecia patina? Bryozoa Y 42 Diastoporidae Plagio	Mollusca	W 20	062	Semelidae	Abra prismatica
Mollusca W 2098 Veneridae Chamelea gallina Mollusca W 2100 Veneridae Clausinella fasciata Mollusca W 2104 Veneridae Timoclea ovata Mollusca W 2113 Veneridae Tapes rhomboides Mollusca W 2128 Veneridae Dosinia lupimus Mollusca W 2152 Myidae Sphenia binghami Mollusca W 2166 Hiatellidae Hiatella arctica Mollusca W 2233 Thraciidae Thracia villosiuscula Bryozoa Y 14 Crisiidae Crisida cornuta Bryozoa Y 14 Crisiidae Crisia denticulata Bryozoa Y 16 Crisiidae Crisia denticulata Bryozoa Y 17 Crisiidae Crisia denticulata Bryozoa Y 17 Crisiidae Crisia denticulata Bryozoa Y 17 Crisiidae Crisia denticulata Bryozoa Y 42 Diastoporidae Plagioecia patina? Bryozoa Y 54 Annectocymidae	Mollusca	W 20	091	Veneridae	Circomphalus casina
Mollusca W 2100 Veneridae Clausinella fasciata Mollusca W 2113 Veneridae Timoclea ovata Mollusca W 2113 Veneridae Tapes rhomboides Mollusca W 2128 Veneridae Dosinia lupinus Mollusca W 2152 Myidae Sphenia binghami Mollusca W 2166 Hiatellidae Corbula gibba Mollusca W 2233 Thraciidae Thracia villosiuscula Bryozoa Y 8 Crisiidae Crisida cornuta Bryozoa Y 14 Crisiidae Crisia deuteata Bryozoa Y 14 Crisiidae Crisia deuteata Bryozoa Y 17 Crisiidae Crisia deuteata Bryozoa Y 41 Diastoporidae Plagioecia patina? Bryozoa Y 41 Diastoporidae Plagioecia samiensis Bryozoa Y 54 Annectocymidae Enlalophoroecia deflexa Bryozoa Y 54 Alcyonidiidae Alcyonidium gelatinosum Bryozoa Y 76 Alcyonidiidae </td <td>Mollusca</td> <td>W 20</td> <td>095</td> <td>Veneridae</td> <td>Gouldia minima</td>	Mollusca	W 20	095	Veneridae	Gouldia minima
Mollusca W 2104 Veneridae Timoclea ovata Mollusca W 2113 Veneridae Tapes rhomboides Mollusca W 2128 Veneridae Dosinia lupinus Mollusca W 2152 Myidae Sphenia binghami Mollusca W 2157 Corbulidae Corbula gibba Mollusca W 2166 Hiatellidae Hiatella arctica Mollusca W 2233 Thraciidae Thracia villosiuscula Bryozoa Y 8 Crisiidae Crisidae culeata Bryozoa Y 14 Crisiidae Crisia aculeata Bryozoa Y 16 Crisiidae Crisia deuleata Bryozoa Y 17 Crisiidae Plagioecia patina? Bryozoa Y 41 Diastoporidae Plagioecia patina? Bryozoa Y 42 Diastoporidae Plagioecia samiensis Bryozoa Y 54 Annectocymidae Entalophoroecia deflexa Bryozoa Y 76 Lichenoporidae Disporella hispida? Bryozoa Y 77 Alcyonidiidae Alcyonidium gelatinosum Bryozoa Y 137 Vesiculariidae Bowerbankia spp. Bryozoa Y 141 Vesiculariidae Bowerbankia citrina Bryozoa Y 154 Aeteidae Aetea anguina Bryozoa Y 155 Aeteidae Aetea sica Bryozoa Y 170 Membraniporidae Conopeun reticulum Bryozoa Y 178 Electridae Electra pilosa Bryozoa Y 178 Electridae Cellaria fisulosa Bryozoa Y 300 Cellariidae Cellaria fisulosa Bryozoa Y 300 Cellariidae Celleporella hyalina	Mollusca	W 20	098	Veneridae	Chamelea gallina
Mollusca W 2104 Veneridae Timoclea ovata Mollusca W 2113 Veneridae Tapes rhomboides Mollusca W 2128 Veneridae Dosinia lupinus Mollusca W 2152 Myidae Sphenia binghami Mollusca W 2157 Corbulidae Corbula gibba Mollusca W 2166 Hiatellidae Hiatella arctica Mollusca W 2233 Thraciidae Thracia villosiuscula Bryozoa Y 8 Crisiidae Crisidae culeata Bryozoa Y 14 Crisiidae Crisia aculeata Bryozoa Y 16 Crisiidae Crisia deuleata Bryozoa Y 17 Crisiidae Plagioecia patina? Bryozoa Y 41 Diastoporidae Plagioecia patina? Bryozoa Y 42 Diastoporidae Plagioecia samiensis Bryozoa Y 54 Annectocymidae Entalophoroecia deflexa Bryozoa Y 76 Lichenoporidae Disporella hispida? Bryozoa Y 77 Alcyonidiidae Alcyonidium gelatinosum Bryozoa Y 137 Vesiculariidae Bowerbankia spp. Bryozoa Y 141 Vesiculariidae Bowerbankia citrina Bryozoa Y 154 Aeteidae Aetea anguina Bryozoa Y 155 Aeteidae Aetea sica Bryozoa Y 170 Membraniporidae Conopeun reticulum Bryozoa Y 178 Electridae Electra pilosa Bryozoa Y 178 Electridae Cellaria fisulosa Bryozoa Y 300 Cellariidae Cellaria fisulosa Bryozoa Y 300 Cellariidae Celleporella hyalina	Mollusca			Veneridae	
Mollusca W 2113 Veneridae Tapes rhomboides Mollusca W 2128 Veneridae Dosinia lupinus Mollusca W 2152 Myidae Sphenia binghami Mollusca W 2157 Corbulidae Corbula gibba Mollusca W 2166 Hiatellidae Hiatella arctica Mollusca W 2233 Thraciidae Thracia villosiuscula Bryozoa Y 8 Crisiidae Crisida cornuta Bryozoa Y 14 Crisiidae Crisia aculeata Bryozoa Y 16 Crisiidae Crisia denticulata Bryozoa Y 17 Crisiidae Crisia eburnea Bryozoa Y 41 Diastoporidae Plagioecia patina? Bryozoa Y 42 Diastoporidae Plagioecia samiensis Bryozoa Y 54 Annectocymidae Entalophoroecia deflexa Bryozoa Y 66 Lichenoporidae Disporella hispida? Bryozoa Y 77 Alcyonidiidae Alcyonidium diaphanum Bryozoa Y 137 Vesiculariidae Bowerbankia spp. Bryozoa Y 138 Vesiculariidae Bowerbankia spp. Bryozoa Y 141 Vesiculariidae Bowerbankia intrina Bryozoa Y 155 Aeteidae Aetea anguina Bryozoa Y 170 Membraniporidae Conopeum reticulum Bryozoa Y 178 Electridae Electra pilosa Bryozoa Y 300 Cellariidae Cellaria fistulosa Bryozoa Y 300 Cellariidae Celleria sinuosa Bryozoa Y 301 Cellariidae Celleria sinuosa Bryozoa Y 302 Cribilinidae Celleria sinuosa Bryozoa Y 302 Cilariidae Celleria sinuosa Bryozoa Y 301 Cellariidae Celleria sinuosa Bryozoa Y 302 Cellariidae Celleria sinuosa Bryozoa Y 337 Hippothoidae Celleria sinuosa					<u> </u>
Mollusca W 2128 Veneridae Dosinia lupinus Mollusca W 2157 Orbulidae Sphenia binghami Mollusca W 2157 Corbulidae Corbula gibba Mollusca W 2157 Corbulidae Hiatella arctica Mollusca W 2166 Hiatellidae Hiatella arctica Mollusca W 2233 Thraciidae Thracia vilosiuscula Bryozoa Y 8 Crisiidae Crisida cornuta Bryozoa Y 14 Crisiidae Crisia aculeata Bryozoa Y 16 Crisiidae Crisia denticulata Bryozoa Y 17 Crisiidae Crisia eburnea Bryozoa Y 41 Diastoporidae Plagioecia patina? Bryozoa Y 42 Diastoporidae Plagioecia samiensis Bryozoa Y 54 Annectocymidae Entalophoroecia deflexa Bryozoa Y 66 Lichenoporidae Disporella hispida? Bryozoa Y 76 Alcyonidiidae Alcyonidium diaphanum Bryozoa Y 77 Alcyonidiidae Alcyonidium gelatinosum Bryozoa Y 137 Vesiculariidae Bowerbankia citrina Bryozoa Y 138 Vesiculariidae Bowerbankia spp. Bryozoa Y 141 Vesiculariidae Bowerbankia imbricata Bryozoa Y 154 Aeteidae Aetea anguina Bryozoa Y 155 Aeteidae Aetea anguina Bryozoa Y 170 Membraniporidae Conopeum reticulum Bryozoa Y 178 Electridae Electra pilosa Bryozoa Y 178 Electridae Cellaria fistulosa Bryozoa Y 300 Cellariidae Cellaria sinuosa Bryozoa Y 301 Cellariidae Cellaria sinuosa Bryozoa Y 302 Cellariidae Celleporella hyalina					
Mollusca W 2152 Myidae Sphenia binghami Mollusca W 2157 Corbulidae Corbula gibba Mollusca W 2166 Hiatellidae Hiatella arctica Mollusca W 2166 Hiatellidae Thracia villosiuscula Bryozoa Y 8 Crisiidae Thracia villosiuscula Bryozoa Y 14 Crisiidae Crisia aculeata Bryozoa Y 16 Crisiidae Crisia aculeata Bryozoa Y 17 Crisiidae Crisia denticulata Bryozoa Y 17 Crisiidae Plagioecia patina? Bryozoa Y 41 Diastoporidae Plagioecia patina? Bryozoa Y 54 Annectocymidae Entalophoroecia deflexa Bryozoa Y 66 Lichenoporidae Disporella hispida? Bryozoa Y 77 Alcyonidiidae Alcyonidium diaphanum Bryozoa Y 137 Vesiculariidae Bowerbankia stpp. Bryozoa Y 138 Vesiculariidae Bowerbankia citrina Bryozoa Y 141 Vesiculariidae Bowerbankia imbricata Bryozoa Y 154 Aeteidae Aetea anguina Bryozoa Y 170 Membraniporidae Conopeum reticulum Bryozoa Y 171 Membraniporidae Electra pilosa Bryozoa Y 172 Membraniporidae Callopora rylandi Bryozoa Y 300 Cellariidae Cellaria fistulosa Bryozoa Y 300 Cellariidae Cellaria sinuosa Bryozoa Y 300 Cellariidae Celleria fistulosa Bryozoa Y 301 Cilbilinidae Celleprella hyalina					
Mollusca W 2157 Corbulidae Corbula gibba Mollusca W 2166 Hiatellidae Hiatella arctica Mollusca W 2233 Thraciidae Thracia villosiuscula Bryozoa Y 14 Crisiidae Crisida cornuta Bryozoa Y 14 Crisiidae Crisia aculeata Bryozoa Y 16 Crisiidae Crisia denticulata Bryozoa Y 17 Crisiidae Crisia eburnea Bryozoa Y 41 Diastoporidae Plagioecia patina? Bryozoa Y 42 Diastoporidae Plagioecia suniensis Bryozoa Y 54 Annectocymidae Entalophoroecia deflexa Bryozoa Y 66 Lichenoporidae Disporella hispida? Bryozoa Y 77 Alcyonidiidae Alcyonidium gelatinosum Bryozoa Y 137 Vesiculariidae Bowerbankia spp. Bryozoa Y 137 Vesiculariidae Bowerbankia imbricata Bryozoa Y 154 Aeteidae Aetea anguina Bryozoa Y 155 <t< td=""><td></td><td></td><td></td><td></td><td></td></t<>					
Mollusca W 2166 Hiatellidae Hiatella arctica Mollusca W 2233 Thraciidae Thracia villosiuscula Bryozoa Y 8 Crisiidae Crisidia cornuta Bryozoa Y 14 Crisiidae Crisia deuleata Bryozoa Y 16 Crisiidae Crisia denticulata Bryozoa Y 17 Crisiidae Crisia denticulata Bryozoa Y 18 Diastoporidae Plagioecia patina? Bryozoa Y 42 Diastoporidae Plagioecia patina? Bryozoa Y 54 Annectocymidae Entalophoroecia deflexa Bryozoa Y 66 Lichenoporidae Disporella hispida? Bryozoa Y 76 Alcyonidiidae Alcyonidium diaphanum Bryozoa Y 77 Alcyonidiidae Alcyonidium gelatinosum Bryozoa Y 137 Vesiculariidae Bowerbankia spp. Bryozoa Y 138 Vesiculariidae Bowerbankia citrina Bryozoa Y 154 Aeteidae Bowerbankia citrina Bryozoa Y 155 Aeteidae Aetea anguina Bryozoa Y 170 Membraniporidae Membranipora membranacea Bryozoa Y 172 Membraniporidae Electra pilosa Bryozoa Y 178 Electridae Electra pilosa Bryozoa Y 300 Cellariidae Cellaria fistulosa Bryozoa Y 300 Cellariidae Cellaria fistulosa Bryozoa Y 302 Cribilinidae Puellina venusta Bryozoa Y 337 Hippothoidae Celleporella hyalina				*	
Mollusca W 2233 Thraciidae Thracia villosiuscula Bryozoa Y 8 Crisiidae Crisida cornuta Bryozoa Y 14 Crisiidae Crisia aculeata Bryozoa Y 16 Crisiidae Crisia aculeata Bryozoa Y 17 Crisiidae Crisia denticulata Bryozoa Y 17 Crisiidae Crisia betunea Bryozoa Y 41 Diastoporidae Plagioecia patina? Bryozoa Y 42 Diastoporidae Plagioecia samiensis Bryozoa Y 54 Annectocymidae Entalophoroecia deflexa Bryozoa Y 66 Lichenoporidae Disporella hispida? Bryozoa Y 76 Alcyonidiidae Alcyonidium diaphanum Bryozoa Y 77 Alcyonidiidae Alcyonidium gelatinosum Bryozoa Y 137 Vesiculariidae Bowerbankia spp. Bryozoa Y 138 Vesiculariidae Bowerbankia citrina Bryozoa Y 141 Vesiculariidae Bowerbankia imbricata Bryozoa Y 155 Aeteidae Aetea anguina Bryozoa Y 170 Membraniporidae Conopeun reticulum Bryozoa Y 178 Electridae Electra pilosa Bryozoa Y 178 Electridae Callopora rylandi Bryozoa Y 300 Cellariidae Cellaria fisulosa Bryozoa Y 302 Cellariidae Cellenia simuosa Bryozoa Y 337 Hippothoidae Celleporella hyalina					
Bryozoa Y 8 Crisiidae Crisida cornuta Bryozoa Y 14 Crisiidae Crisia aculeata Bryozoa Y 16 Crisiidae Crisia denticulata Bryozoa Y 17 Crisiidae Crisia denticulata Bryozoa Y 17 Crisiidae Crisia ehumea Bryozoa Y 41 Diastoporidae Plagioecia patina? Bryozoa Y 54 Diastoporidae Plagioecia samiensis Bryozoa Y 54 Annectocymidae Entalophoroecia deflexa Bryozoa Y 56 Lichenoporidae Disporella hispida? Bryozoa Y 76 Alcyonidiidae Alcyonidium diaphanum Bryozoa Y 77 Alcyonidiidae Alcyonidium gelatinosum Bryozoa Y 137 Vesiculariidae Bowerbankia spp. Bryozoa Y 138 Vesiculariidae Bowerbankia imbricata Bryozoa Y 141 Vesiculariidae Bowerbankia imbricata Bryozoa Y 155 Aeteidae Aetea anguina Bryozoa Y 170 Membraniporidae Membranipora membranacea Bryozoa Y 171 Membraniporidae Conopeum reticulum Bryozoa Y 178 Electridae Electra pilosa Bryozoa Y 300 Cellariidae Cellaria fistulosa Bryozoa Y 301 Cellariidae Cellaria sinuosa Bryozoa Y 325 Cribilinidae Puellina venusta Bryozoa Y 337 Hippothoidae Celleporella hyalina					
Bryozoa Y 14 Crisiidae Crisia aculeata Bryozoa Y 16 Crisiidae Crisia denticulata Bryozoa Y 17 Crisiidae Crisia denticulata Bryozoa Y 17 Crisiidae Crisia eburnea Bryozoa Y 41 Diastoporidae Plagioecia patina? Bryozoa Y 54 Diastoporidae Plagioecia samiensis Bryozoa Y 54 Annectocymidae Entalophoroecia deflexa Bryozoa Y 66 Lichenoporidae Disporella hispida? Bryozoa Y 76 Alcyonidiidae Alcyonidium diaphanum Bryozoa Y 77 Alcyonidiidae Alcyonidium gelatinosum Bryozoa Y 137 Vesiculariidae Bowerbankia spp. Bryozoa Y 138 Vesiculariidae Bowerbankia imbricata Bryozoa Y 141 Vesiculariidae Bowerbankia imbricata Bryozoa Y 155 Aeteidae Aetea anguina Bryozoa Y 170 Membraniporidae Membranipora membranacea Bryozoa Y 172 Membraniporidae Conopeum reticulum Bryozoa Y 178 Electridae Electra pilosa Bryozoa Y 300 Cellariidae Cellaria fistulosa Bryozoa Y 301 Cellariidae Cellaria sinuosa Bryozoa Y 325 Cribilinidae Puellina venusta Bryozoa Y 337 Hippothoidae Celleporella hyalina			233		
Bryozoa Y 16 Crisiidae Crisia denticulata Bryozoa Y 17 Crisiidae Crisia denticulata Bryozoa Y 41 Diastoporidae Plagioecia patina? Bryozoa Y 42 Diastoporidae Plagioecia samiensis Bryozoa Y 54 Annectocymidae Entalophoroecia deflexa Bryozoa Y 66 Lichenoporidae Disporella hispida? Bryozoa Y 76 Alcyonidiidae Alcyonidium diaphanum Bryozoa Y 77 Alcyonidiidae Alcyonidium gelatinosum Bryozoa Y 137 Vesiculariidae Bowerbankia spp. Bryozoa Y 138 Vesiculariidae Bowerbankia citrina Bryozoa Y 141 Vesiculariidae Bowerbankia imbricata Bryozoa Y 154 Aeteidae Aetea anguina Bryozoa Y 155 Aeteidae Aetea sica Bryozoa Y 170 Membraniporidae Membranipora membranacea Bryozoa Y 171 Membraniporidae Conopeum reticulum Bryozoa Y 178 Electridae Electra pilosa Bryozoa Y 206 Calloporidae Cellaria fistulosa Bryozoa Y 300 Cellariidae Cellaria fistulosa Bryozoa Y 302 Cilariidae Cellaria sinuosa Bryozoa Y 325 Cribilinidae Puellina venusta Bryozoa Y 337 Hippothoidae Celleporella hyalina	-				
Bryozoa Y 17 Crisiidae Crisia eburnea Bryozoa Y 41 Diastoporidae Plagioecia patina? Bryozoa Y 42 Diastoporidae Plagioecia samiensis Bryozoa Y 54 Annectocymidae Entalophoroecia deflexa Bryozoa Y 56 Lichenoporidae Disporella hispida? Bryozoa Y 76 Alcyonidiidae Alcyonidium diaphanum Bryozoa Y 77 Alcyonidiidae Alcyonidium gelatinosum Bryozoa Y 137 Vesiculariidae Bowerbankia spp. Bryozoa Y 138 Vesiculariidae Bowerbankia citrina Bryozoa Y 141 Vesiculariidae Bowerbankia imbricata Bryozoa Y 154 Aeteidae Aetea anguina Bryozoa Y 155 Aeteidae Aetea sica Bryozoa Y 170 Membraniporidae Membranipora membranacea Bryozoa Y 178 Electridae Electra pilosa Bryozoa Y 206 Calloporidae Callopora rylandi Bryozoa Y 300 Cellariidae Cellaria fistulosa Bryozoa Y 302 Cellariidae Cellaria sinuosa Bryozoa Y 325 Cribilinidae Puellina venusta Bryozoa Y 337 Hippothoidae Celleporella hyalina					
Bryozoa Y 41 Diastoporidae Plagioecia patina? Bryozoa Y 42 Diastoporidae Plagioecia samiensis Bryozoa Y 54 Annectocymidae Entalophoroecia deflexa Bryozoa Y 66 Lichenoporidae Disporella hispida? Bryozoa Y 76 Alcyonidiidae Alcyonidium diaphanum Bryozoa Y 77 Alcyonidiidae Alcyonidium gelatinosum Bryozoa Y 137 Vesiculariidae Bowerbankia spp. Bryozoa Y 138 Vesiculariidae Bowerbankia citrina Bryozoa Y 141 Vesiculariidae Bowerbankia imbricata Bryozoa Y 154 Aeteidae Aetea anguina Bryozoa Y 155 Aeteidae Aetea sica Bryozoa Y 170 Membraniporidae Conopeun reticulum Bryozoa Y 178 Electridae Electra pilosa Bryozoa Y 206 Calloporidae Callopora rylandi Bryozoa Y 300 Cellariidae Cellaria fistulosa Bryozoa Y 302 Cellariidae Cellaria simuosa Bryozoa Y 325 Cribilinidae Puellina venusta Bryozoa Y 337 Hippothoidae Celleporella hyalina					
Bryozoa Y 42 Diastoporidae Plagioecia samiensis Bryozoa Y 54 Annectocymidae Entalophoroecia deflexa Bryozoa Y 66 Lichenoporidae Disporella hispida? Bryozoa Y 76 Alcyonidiidae Alcyonidium diaphanum Bryozoa Y 137 Vesiculariidae Bowerbankia spp. Bryozoa Y 138 Vesiculariidae Bowerbankia citrina Bryozoa Y 141 Vesiculariidae Bowerbankia citrina Bryozoa Y 154 Aeteidae Aetea anguina Bryozoa Y 155 Aeteidae Aetea sica Bryozoa Y 170 Membraniporidae Membranipora membranacea Bryozoa Y 171 Membraniporidae Conopeum reticulum Bryozoa Y 172 Membraniporidae Cellaria fistulosa Bryozoa Y 300 Cellariidae Cellaria fistulosa Bryozoa Y 301 Cellariidae Cellaria sinuosa Bryozoa Y 302 Cellariidae Celleporella hyalina					
Bryozoa Y 54 Annectocymidae Entalophoroecia deflexa Bryozoa Y 66 Lichenoporidae Disporella hispida? Bryozoa Y 76 Alcyonidiidae Alcyonidium diaphanum Bryozoa Y 77 Alcyonidiidae Alcyonidium gelatinosum Bryozoa Y 137 Vesiculariidae Bowerbankia spp. Bryozoa Y 138 Vesiculariidae Bowerbankia imbricata Bryozoa Y 141 Vesiculariidae Bowerbankia imbricata Bryozoa Y 155 Aeteidae Aetea anguina Bryozoa Y 170 Membraniporidae Membranipora membranacea Bryozoa Y 172 Membraniporidae Conopeum reticulum Bryozoa Y 178 Electridae Electra pilosa Bryozoa Y 300 Cellariidae Cellaria fistulosa Bryozoa Y 301 Cellariidae Cellaria sinuosa Bryozoa Y 325 Cribilinidae Puellina venusta Bryozoa Y 337 Hippothoidae Celleporella hyalina					
Bryozoa Y 66 Lichenoporidae Disporella hispida? Bryozoa Y 76 Alcyonidiidae Alcyonidium diaphanum Bryozoa Y 77 Alcyonidiidae Alcyonidium gelatinosum Bryozoa Y 137 Vesiculariidae Bowerbankia spp. Bryozoa Y 138 Vesiculariidae Bowerbankia inbricata Bryozoa Y 141 Vesiculariidae Bowerbankia inbricata Bryozoa Y 154 Aeteidae Aetea anguina Bryozoa Y 155 Aeteidae Aetea sica Bryozoa Y 170 Membraniporidae Membranipora membranacea Bryozoa Y 171 Membraniporidae Conopeum reticulum Bryozoa Y 178 Electridae Electra pilosa Bryozoa Y 206 Calloporidae Callopora rylandi Bryozoa Y 300 Cellariidae Cellaria fistulosa Bryozoa Y 302 Cilariidae Cellaria sinuosa Bryozoa Y 325 Cribilinidae Puellina venusta Bryozoa Y 337 Hippothoidae Celleporella hyalina					
Bryozoa Y 76 Alcyonidiidae Alcyonidium diaphanum Bryozoa Y 77 Alcyonidiidae Alcyonidium diaphanum Bryozoa Y 137 Vesiculariidae Bowerbankia spp. Bryozoa Y 138 Vesiculariidae Bowerbankia citrina Bryozoa Y 141 Vesiculariidae Bowerbankia citrina Bryozoa Y 154 Aeteidae Aetea anguina Bryozoa Y 155 Aeteidae Aetea sica Bryozoa Y 170 Membraniporidae Membranipora membranacea Bryozoa Y 171 Membraniporidae Conopeum reticulum Bryozoa Y 172 Electridae Electra pilosa Bryozoa Y 178 Electridae Callopora rylandi Bryozoa Y 300 Cellariidae Cellaria fistulosa Bryozoa Y 302 Cellariidae Cellaria sinuosa Bryozoa Y 325 Cribilinidae Puellina venusta Bryozoa Y 337 Hippothoidae Celleporella hyalina	Bryozoa			Annectocymidae	
Bryozoa Y 77 Alcyonidiidae Alcyonidium gelatinosum Bryozoa Y 137 Vesiculariidae Bowerbankia spp. Bryozoa Y 138 Vesiculariidae Bowerbankia citrina Bryozoa Y 141 Vesiculariidae Bowerbankia citrina Bryozoa Y 154 Aeteidae Aetea anguina Bryozoa Y 155 Aeteidae Aetea sica Bryozoa Y 170 Membraniporidae Membranipora membranacea Bryozoa Y 172 Membraniporidae Conopeum reticulum Bryozoa Y 178 Electridae Electra pilosa Bryozoa Y 206 Calloporidae Callopora rylandi Bryozoa Y 300 Cellariidae Cellaria fistulosa Bryozoa Y 302 Cellariidae Cellaria sinuosa Bryozoa Y 325 Cribilinidae Puellina venusta Bryozoa Y 337 Hippothoidae Celleporella hyalina	Bryozoa	Y 66	6		Disporella hispida?
Bryozoa Y 137 Vesiculariidae Bowerbankia spp. Bryozoa Y 138 Vesiculariidae Bowerbankia citrina Bryozoa Y 141 Vesiculariidae Bowerbankia citrina Bryozoa Y 154 Aeteidae Aetea anguina Bryozoa Y 155 Aeteidae Aetea sica Bryozoa Y 170 Membraniporidae Membranipora membranacea Bryozoa Y 172 Membraniporidae Conopeun reticulum Bryozoa Y 178 Electridae Electra pilosa Bryozoa Y 206 Calloporidae Callopora rylandi Bryozoa Y 300 Cellariidae Cellaria fistulosa Bryozoa Y 302 Cellariidae Cellaria sinuosa Bryozoa Y 325 Cribilinidae Puellina venusta Bryozoa Y 337 Hippothoidae Celleporella hyalina	Bryozoa			Alcyonidiidae	Alcyonidium diaphanum
Bryozoa Y 138 Vesiculariidae Bowerbankia citrina Bryozoa Y 141 Vesiculariidae Bowerbankia imbricata Bryozoa Y 154 Aeteidae Aetea anguina Bryozoa Y 155 Aeteidae Aetea sica Bryozoa Y 170 Membraniporidae Membranipora membranacea Bryozoa Y 172 Membraniporidae Conopeum reticulum Bryozoa Y 178 Electridae Electra pilosa Bryozoa Y 206 Calloporidae Callopora rylandi Bryozoa Y 300 Cellariidae Cellaria fistulosa Bryozoa Y 302 Cellariidae Cellaria sinuosa Bryozoa Y 325 Cribilinidae Puellina venusta Bryozoa Y 337 Hippothoidae Celleporella hyalina	Bryozoa	Y 77	7	Alcyonidiidae	Alcyonidium gelatinosum
Bryozoa Y 138 Vesiculariidae Bowerbankia citrina Bryozoa Y 141 Vesiculariidae Bowerbankia imbricata Bryozoa Y 154 Aeteidae Aetea anguina Bryozoa Y 155 Aeteidae Aetea sica Bryozoa Y 170 Membraniporidae Membranipora membranacea Bryozoa Y 172 Membraniporidae Conopeum reticulum Bryozoa Y 178 Electridae Electra pilosa Bryozoa Y 206 Calloporidae Callopora rylandi Bryozoa Y 300 Cellariidae Cellaria fistulosa Bryozoa Y 302 Cellariidae Cellaria sinuosa Bryozoa Y 325 Cribilinidae Puellina venusta Bryozoa Y 337 Hippothoidae Celleporella hyalina	Bryozoa	Y 13	37	Vesiculariidae	Bowerbankia spp.
Bryozoa Y 141 Vesiculariidae Bowerbankia imbricata Bryozoa Y 154 Aeteidae Aetea anguina Bryozoa Y 155 Aeteidae Aetea sica Bryozoa Y 170 Membraniporidae Membranipora membranacea Bryozoa Y 172 Membraniporidae Conopeum reticulum Bryozoa Y 178 Electridae Electra pilosa Bryozoa Y 206 Calloporidae Callopora rylandi Bryozoa Y 300 Cellariidae Cellaria fistulosa Bryozoa Y 302 Cellariidae Cellaria simuosa Bryozoa Y 325 Cribilinidae Puellina venusta Bryozoa Y 337 Hippothoidae Celleporella hyalina		Y 13	38	Vesiculariidae	
Bryozoa Y 154 Aeteidae Aetea anguina Bryozoa Y 155 Aeteidae Aetea sica Bryozoa Y 170 Membraniporidae Membranipora membranacea Bryozoa Y 172 Membraniporidae Conopeum reticulum Bryozoa Y 178 Electridae Electra pilosa Bryozoa Y 206 Calloporidae Callopora rylandi Bryozoa Y 300 Cellariidae Cellaria fistulosa Bryozoa Y 302 Cellariidae Cellaria sinuosa Bryozoa Y 325 Cribilinidae Puellina venusta Bryozoa Y 337 Hippothoidae Celleporella hyalina					Bowerbankia imbricata
Bryozoa Y 155 Aeteidae Aetea sica Bryozoa Y 170 Membraniporidae Membranipora membranacea Bryozoa Y 172 Membraniporidae Conopeum reticulum Bryozoa Y 178 Electridae Electra pilosa Bryozoa Y 206 Calloporidae Callopora rylandi Bryozoa Y 300 Cellariidae Cellaria fistulosa Bryozoa Y 302 Cellariidae Cellaria sinuosa Bryozoa Y 325 Cribilinidae Puellina venusta Bryozoa Y 337 Hippothoidae Celleporella hyalina					
Bryozoa Y 170 Membraniporidae Membranipora membranacea Bryozoa Y 172 Membraniporidae Conopeum reticulum Bryozoa Y 178 Electridae Electra pilosa Bryozoa Y 206 Calloporidae Callopora rylandi Bryozoa Y 300 Cellariidae Cellaria fistulosa Bryozoa Y 302 Cellariidae Cellaria sinuosa Bryozoa Y 325 Cribilinidae Puellina venusta Bryozoa Y 337 Hippothoidae Celleporella hyalina					
Bryozoa Y 172 Membraniporidae Conopeum reticulum Bryozoa Y 178 Electridae Electra pilosa Bryozoa Y 206 Calloporidae Callopora rylandi Bryozoa Y 300 Cellariidae Cellaria fistulosa Bryozoa Y 302 Cellariidae Cellaria sinuosa Bryozoa Y 325 Cribilinidae Puellina venusta Bryozoa Y 337 Hippothoidae Celleporella hyalina					
Bryozoa Y 178 Electridae Electra pilosa Bryozoa Y 206 Calloporidae Callopora rylandi Bryozoa Y 300 Cellariidae Cellaria fistulosa Bryozoa Y 302 Cellariidae Cellaria simuosa Bryozoa Y 325 Cribilinidae Puellina venusta Bryozoa Y 337 Hippothoidae Celleporella hyalina					
Bryozoa Y 206 Calloporidae Callopora rylandi Bryozoa Y 300 Cellariidae Cellaria fistulosa Bryozoa Y 302 Cellariidae Cellaria sinuosa Bryozoa Y 325 Cribilinidae Puellina venusta Bryozoa Y 337 Hippothoidae Celleporella hyalina					
Bryozoa Y 300 Cellariidae Cellaria fistulosa Bryozoa Y 302 Cellariidae Cellaria sinuosa Bryozoa Y 325 Cribilinidae Puellina venusta Bryozoa Y 337 Hippothoidae Celleporella hyalina					
Bryozoa Y 302 Cellariidae Cellaria sinuosa Bryozoa Y 325 Cribilinidae Puellina venusta Bryozoa Y 337 Hippothoidae Celleporella hyalina					
Bryozoa Y 325 Cribilinidae Puellina venusta Bryozoa Y 337 Hippothoidae Celleporella hyalina					
Bryozoa Y 337 Hippothoidae Celleporella hyalina					
	Bryozoa				
Bryozoa Y 369 Escharellidae Escharella variolosa	Bryozoa				
	Bryozoa	Y 36	69	Escharellidae	Escharella variolosa

Phylum	MCS Code	Family	Taxon
Bryozoa	Y 401	Adeonidae	Reptadonella violacea
Bryozoa	Y 418	Hippoporinidae	Pentapora foliacea
Bryozoa	Y 425	Schizoporellidae	Schizoporella dunkeri
Bryozoa	Y 502	Celleporidae	Lagenipora lepralioides?
Phoronida	ZA 3	Phoronidae	Phoronis spp.
Echinodermata	ZB 75	Pterasteridae	Crossaster papposus
Echinodermata	ZB 100	Asteriidae	Asterias rubens
Echinodermata	ZB 124	Ophiotrichidae	Ophiothrix fragilis
Echinodermata	ZB 143	Ophiactidae	Ophiactis balli
Echinodermata	ZB 154	Amphiuridae	Amphiura filiformis
Echinodermata	ZB 161	Amphiuridae	Amphipholis squamata
Echinodermata	ZB 166	Ophiuridae	Ophiura spp.
Echinodermata	ZB 167	Ophiuridae	Ophiura affinis
Echinodermata	ZB 168	Ophiuridae	Ophiura albida
Echinodermata	ZB 170	Ophiuridae	Ophiura ophiura
Echinodermata	ZB 193	Parechinidae	Psammechinus miliaris
Echinodermata	ZB 212	Fibulariidae	Echinocyamus pusillus
Echinodermata	ZB 222	Loveniidae	Echinocardium spp. (juv.)
Echinodermata	ZB 224	Loveniidae	Echinocardium flavescens
Echinodermata	ZB 272	Cucumariidae	Paracucumaria hyndmani?
Echinodermata	ZB 280	Cucumariidae	Leptopentacta elongata
Echinodermata	ZD 85	Ascidiidae	Ascidiella scabra
Tunicata	ZD 110	Styelidae	Polycarpa spp.
Tunicata	ZD 120	Styelidae	Dendrodoa grossularia
Tunicata	ZD 145	Molgulidae	Molgulidae
Tunicata	ZD 152	Molgulidae	Molgula occulta
Chordata	None	Branchiostomatidae	Branchiostoma lanceolatum
Rhodophycota	ZM 1		Encrusting red algae
Rhodophycota	ZM 170	Palmariaceae	Palmaria palmata
Rhodophycota	ZM 455	Lomentariaceae	Lomentaria articulata
Rhodophycota	ZM 468	Rhodymeniaceae	Rhodymenia pseudopalmata
Rhodophycota	ZM 592	Delesseriaceae	Cryptopleura ramosa
Rhodophycota	ZM 611	Delesseriaceae	Membranoptera alata
Rhodophycota	ZM 616	Delesseriaceae	Phycodrys rubens
Chromophycota	ZR 351	Laminaraceae	Laminaria hyperborea