BATTERY ACCESSORIES

BULK BATTERY CABLES



Image Shown: 45102

DieHard Battery Cable: Bulk Cable, 12", 2 Gauge, For Positive or Negative, Sold by Foot CBA 45102

DieHard Battery Cable: Bulk Cable, 12", 4 Gauge, For Positive or Negative, Sold by Foot CBA 45103

DieHard Battery Cable: Bulk Cable, 12", 6 Gauge, For Positive or Negative, Sold by Foot CBA 45104

DieHard Battery Cable: Bulk Cable, 12", 8 Gauge, For Positive or Negative, Sold by Foot CBA 45105

BATTERY ACCESSORIES

DieHard Battery Cable: Side Post, 78", 4 Gauge, Image Shown: 45114

BATTERY ACCESSORIES

BATTERY BOLTS, TERMINALS AND ACCESSORIES

DieHard Battery Accessories: Side Post Battery Bolts,



2 Ea CBA 45172

DieHard Lawn & Garden Battery Accessories: Battery Bolts,

DieHard Battery Cable: Switch to Starter, 24", 4 Gauge, For Positive

or Negative CBA 45117

BATTERY CABLES

For Positive or Negative CBA 45114

For Positive or Negative CBA 45115

For Positive or Negative CBA 45116

DieHard Battery Cable: Side Post, 35", 4 Gauge,

DieHard Battery Cable: Side Post, 45", 4 Gauge,

DieHard Battery Cable: Switch to Starter, 32", 4 Gauge, For Positive or Negative CBA 45118

DieHard Battery Cable: Switch to Starter, 49", 4 Gauge, For Positive or Negative CBA 45119

Image Shown: 45117

DieHard Battery Cable: Switch to Starter, 19", 6 Gauge, For Positive or Negative CBA 45120

DieHard Battery Cable: Switch to Starter, 49", 6 Gauge, For Positive or Negative CBA 45121

DieHard Battery Cable: Top Post, 20", **2 Gauge, For Positive or Negative CBA** 45122

DieHard Battery Cable: Top Post, 30", 2 Gauge, For Positive or Negative CBA 45123

DieHard Battery Cable: Top Post, 26", 4 Gauge, For Positive or Negative CBA 45124

DieHard Battery Cable: Top Post, 36", 4 Gauge, For Positive or Negative CBA 45125

Image Shown: 45122

DieHard Battery Cable: Top Post, 56", 4 Gauge, For Positive or Negative CBA 45126

DieHard Battery Cable: Top Post, 78", 4 Gauge, For Positive or Negative CBA 45127

DieHard Battery Cable: Top Post, 15", 4 Gauge, For Positive or Negative CBA 45128

DieHard Battery Cable: DIN Style Top Post Splice Cable, 7.5", 2 Gauge, For Positive or Negative CBA 45130



DieHard Battery Accessories: Long Side Terminal Bolt Lead Spacer, 1 Ea CBA 45154

1/4-20 x 3/4", 2 Ea CBA 45177

DieHard Battery Cable: Top Post Splice Cable, 7.5", 4 Gauge, For

Positive or Negative, 2 Leads CBA 45129

DieHard Battery Accessories: Quick

Connect Cable, Ring Terminals, 6/12 V Batteries CBA 45157

DieHard Battery Terminal: Battery Bolt, Top Post, **2 Ea, 5/16"-18 x 1 1/4** CBA 45150



DieHard Battery Accessories: Bolt Extender, Brass, Long Side, 1 Ea CBA 45155

DieHard Battery Accessories: Bolt Extender, Brass, Short Side, 1 Ea CBA 45156



Image Shown: 45155

DieHard Battery Accessories: Group 31 HD Charging Posts CBA 45149



DieHard Battery Accessories: Side Terminal Charging Posts CBA 45132



DieHard Battery Accessories: Battery Post Shims, Rebuild Battery Post Connections CBA 45131



DieHard Battery Accessories: 2 Ea, Double Threaded







Threaded Bolt CBA 45153

DieHard Battery Accessories: 50A Battery Charger Clamp, For Charging or Testing CBA 45113



DieHard Battery Terminal: 6 to 1 Gauge, **Top Post, 2 Ea Epoxy Coated CBA 45136**



DieHard Battery Accessories: Copper Battery Lugs,

2 GA, 3/8 Stud, 2 Ea CBA 45161

DieHard Battery Accessories: Copper Battery Lugs,

2 GA, 5/16 Stud, 2 Ea CBA 45160

DieHard Battery Accessories: Copper Battery Lugs,

4 GA, 5/16 Stud, 2 Ea CBA 45158

DieHard Battery Accessories: Copper Battery Lugs,

4 to 6 GA, 3/8 Stud, 2 Ea CBA 45159



Image Shown: 45161

DieHard Quick Connect Terminal CBA 45135



DieHard Battery Terminal: Safety Switch, Side Post, Quick Disconnect Eliminates Battery Drain CBA 45148



DieHard Battery Accessories: Battery Terminal Protector Boots, Fits 4 to 6 GA CBA 45168



DieHard Battery Terminal: Safety Switch, Top Post, Quick Disconnect Eliminates Battery Drain CBA 45147



DieHard Battery Terminal: SAE/DIN/ISO Replacement Terminals, Top Post, 2 Ea, **OEM** CBA 45146



DieHard Battery Terminal: 6 to 1 Gauge, Top Post, Lead Free, Easily **Detaches to Prevent Drain CBA 45138**



DieHard HD Battery Terminal: 4 to 0 Gauge, **Top Post, 1 Ea** CBA 45141



DieHard Battery Terminal: Straight/Angled, Top Post, 2 Ea, Lead Free, Crimp Eyelets **Included CBA 45145**



DieHard Marine Battery Terminal: Wing Nut, Top Post, 1 Ea CBA 45143



DieHard Battery Terminal: Crimp Style, Top Post, 2 Ea, Lead Free, Color Coded Heat Shrink Tubing CBA 45144



DieHard Battery Accessories: Converts Top Post Battery to Side Terminal CBA 45133



DieHard Battery Terminal: Fits Most Side Post Batteries CBA 45142



AutoCraft Battery Terminals HD, Fleet, Lead, Top Post, 10 Pack BPA AC23107

AutoCraft Battery Terminals, HD, Marine, Lead, Top Post, 10 Pack BPA AC23104

DieHard Battery Terminal: 6 to 1 Gauge, Top Post, 1 Ea, Fits Most Top Post Batteries CBA 45140

DieHard Battery Terminal: 6 to 1 Gauge, Top Post, 10 Pack, Fits Most Top Post Batteries CBA 45134



DieHard Battery Accessories: Terminal Protectors & Grease, Helps Extend Battery Life CBA 45100



DieHard Battery Terminal: 6 to 1 Gauge, Top Post, **Brass, Fits Most Top Post Batteries CBA 45139**



DieHard Battery Accessories: Terminal Cleaning & Corrosion Protection Kit CBA 45101



DieHard Marine Battery Terminal: Wing Nut, Top Post, 2 Ea Epoxy Coated CBA 45137





ToughOne Battery Terminal Protectors, 20 Pack - (10) Positive and (10) Negative -Chemically treated felt washers keep away corrosion BPA T10





BATTERY TOOLS

DieHard Battery Accessories: 0E Battery Wrench, 5/16" and 10mm Reversible Ratcheting Box Wrench CBA 45170



CRC Battery Terminal Protect, 7.5 oz. CRC 05046



DieHard Battery Accessories: HD Battery Carrier CBA 45169



CRC Battery Cleaner w/Acid Indicator, 11 oz. CRC 05023



DieHard Battery Accessories: Battery Terminal Post & Clamp Cleaner, Two Part Design CBA 45171




BATTERY ACCESSORIES

BATTERY HOLD DOWNS

DieHard Battery Accessories: Rubber Hold Down, 6 7/8" Wide, Includes Bolts & Nuts CBA 45163



DieHard Battery Accessories: Universal Cross Bar Hold-Down, 6 7/8" Wide, Includes Bolts & Nuts CBA 45162



DieHard Battery Accessories: Battery Base Hold Down Kit, Includes Front & Side Base Mount CBA 45165



DieHard Battery Accessories: Adjustable Battery Hold Down, 5 1/8" - 7 5/8" Wide CBA 45164



DieHard Battery Accessories: J Type Battery Hold Down Bolts, 12 x 1/4". Includes Nuts & Washers CBA 45167



DieHard Battery Accessories: L Type Battery Hold Down Bolts, 10 x 1/4", Includes Nuts & Washers CBA 45166



BATTERY ACCESSORIES

BATTERY ACCESSORIES

Marine Battery Boxes

- · Includes Hardware
- · Vented for Safety
- · Fits Marine Group Size 24

DieHard Battery Accessories: Battery Box, 14-5/16" x 9-3/4" x 10-3/4" CBA 45175

- · Includes Hardware
- · Vented for Safety
- · Fits Marine 27/31 Group Size

DieHard Battery Accessories: Battery Box, 17" x 9-3/4" x 11" CBA 45176

BATTERY ACCESSORIES

BOOSTER CABIES

- · Specifically designed for maximum flexibility & easy handling.
- · Thermoplastic elastomer cable insulation protects against oil, grease, & abrasion.
- · 20 foot long.
- · 600P clamp.
- · Color-coded, tangle-free dual cable construction.

DieHard Booster Cables: 2 Gauge, 20 Ft CBA 45111



- · Made of copper clad aluminum.
- · Tough PVC insulation, color-coded tanglefree dual cable construction.

DieHard Booster Cables: 2 Gauge, 20 Ft CBA 45174

- · Copper clad aluminum.
- · Tough PVC insulation, color-coded tanglefree dual cable construction.

DieHard Booster Cables: 4 Gauge, 20 Ft CBA 45110



- · Copper clad aluminum.
- · Tough PVC insulation, color-coded tanglefree dual cable construction.

DieHard Booster Cables: 8 Gauge, **12 Ft** CBA 45173

DieHard Booster Cables: 8 Gauge, 16 Ft CBA 45108



- · Cables are made of 10 gauge 100% copper
- Tough PVC insulation, color-coded tangle-free dual cable construction.

DieHard Booster Cables: 10 Gauge, 10 Ft CBA 45106



- · Copper clad aluminum.
- · Tough PVC insulation, color-coded tanglefree dual cable construction.

DieHard Booster Cables: 10 Gauge, 12 Ft CBA 45107



- · E-Z Reach Type.
- · Grips to side and/or post terminals.
- For use with 4, 6, or 8 gauge cable.

DieHard Battery Accessories: 600P HD Booster Cable Clamps, For Side or Top Post CBA 45112

- · Tangle-free design.
- · PVC insulated cables remain flexible even at -40F for usage in cold environment.
- · Color-coded cables and clamps for easy polarity identification.
- · Heavy duty parrot clamps with height performance.

AutoCraft Heavy Duty Booster Cables, 4 Gauge, 20 ft. BPA AC3661



BATTERY ACCESSORIES

BATTERY TESTERS

- · Battery test range: 100-1400 CCA
- · Accurately tests discharged batteries
- · Displays measured battery voltage & condition LED
- · Reverse polarity protection
- Displays measured battery voltage, measured CCA battery condition LED, starting/charging system condition LED

Midtronics 12V Battery & Electrical System Tester MID PBT-300



- · Battery test range: 100-2000 CCA
- · Accurately tests discharged batteries
- · Rating standards: CCA, CA, MCA, JIS, SAE, EN, DIN, IEC
- · Modes: Automotive, Commercial Truck, Power-sports, Marine, Lawn & Garden
- · Tests conventional, AGM, Gel, and EFB batteries
- · Displays measured voltage, measured CCA, and battery condition
- · Starting system test captures voltage drop at start-up and crank time
- Extensive charging system test captures voltage at idle & rev with loads on & off, and measures Diode-Ripple to ID bad diodes, stator damage or bad windings
- · Tri-lingual: English, Spanish, and French-Canadian
- · Customize print header
- · Bad-cell detection & Reverse-polarity protection
- Voltmeter mode for real-time voltage readings of starting & charging systems
- QC Mode set minimum CCA and Voltage requirements to quickly assess a large quantity of batteries with the same rating (battery distribution, auto/light-truck fleets)
- · High-quality 10' field-replaceable cable/clamp set enables testing from the driver's seat
- · Midtronics' intermediate level battery/system analyzer with built-in printer
- · Includes tester, cable/clamp set, manual, case, and lead batter post adapters

Midtronics Digital Battery Tester MID MDX-222PCQ

- · Battery test range: 200-850 CCA
- · Accurately tests discharged batteries
- · Displays measured battery voltage and condition
- Reverse polarity protection
- · Voltmeter mode for real-time voltage readings of starting & charging systems

Midtronics 12V Battery Tester MID PBT100



- · Covers all typical cranking ratings and standards
- · Modes: Automotive, Commercial Truck, Power-sports, Marine, Lawn & Garden
- · Tests conventional lead-acid, AGM, and Gel batteries
- · Customize print header with your business info
- · Voltmeter mode

Midtronics 12V Battery/Electrical System Analyzer w/Built-in Printer, 1.5' Cables w/Standard Clamps MID MDX-P300



- · Designed to test 6V & 12V batteries under 1000 CCA
- · Easy-to-read color-coded voltmeter
- · Use to test cranking ability, charging system output and starter system

Schumacher Battery Load Tester and Voltmeter, 100 Amp CBC BT-100



- · 4.5-16V operating range
- · 40-1200 CCA testing capacity
- Tests multiple battery types
- · Tests to CCA, CA, DIN, EN, IEC standards
- · Bright LCD display

Solar 40-1200 CCA Electronic Battery & System Tester SLR BA9



- 6 and 12 Volt battery testing
- 12 and 24 Volt system testing
- 1.5-30V operating range
- · 40-2000 CCA testing capacity
- Temperature compensation
- Tests multiple battery types, including new Start-Stop batteries
- · Extra-long 10' cable leads with replaceable ends

Solar 40-2000 CCA Electronic Battery & System Tester with Integrated Printer SLR BA327



- Charges standard, AGM and Gel and deep-cycle batteries 125A (6V)/275A (12V) Engine Start - powerful enough for SUVs, trucks and large engines
- 20 60A Boost mode quickly brings deeply discharged battery back to life
- · 65A Flash Reprogram mode

batteries

and large engines

battery back to life

- Memory Saver mode for saving vehicle settings while changing the battery
- Microprocessor-controlled automatically adjusts amperage rate, to charge and maintain

Schumacher 6/12V 275A ProSeries Battery Charger/Engine Starter CBC DSR122

· Charges standard, AGM and Gel and deep-cycle

· 250A Engine Start - powerful enough for SUVs, trucks

· Microprocessor-controlled - automatically adjusts

Schumacher 12V 250A ProSeries Battery

Charger/Engine Starter CBC DSR121

· Multi-stage charging - for added precision, safety and

Charges standard, AGM, Gel and deep-cycle batteries
250A Engine Start - powerful enough for SUVs, trucks and

· 40A Boost mode - quickly brings deeply discharged batteries

Microprocessor-controlled - automatically adjusts amperage

Multi-stage charging - for added precision, safety and battery

Schumacher 250A 6/12V Battery Charger/Engine

amperage rate, to charge and maintain

· 25 - 50A Boost mode - quickly brings deeply discharged



BATTERY ACCESSORIES

CHARGERS

- Temperature compensated to ensure optimum charge voltage according to ambient temperature.
- Automatically switches from full charge to float charging mode.
- Reverse Polarity Protection to ensure user safety.
 Red & Green Lights Alternately Flash in this condition.
- Complete 4-step charging program (Initialization, Bulk Charge, Absorption Mode, Float Mode).
- Perfect for all lead-acid, flooded or sealed maintenance free batteries (AGM and gel cell).

Battery Tender Plus 12V Battery Charger BPA 021-0128

- Qualification (Ensures safety by verifying acceptable batter status prior to beginning bulk charge)
- Bulk Charge (Constant Current safely raises battery voltage to recommend absorption level)
- Absorption Charge (Holds Constant Voltage to ensure that current continues to fully charge the battery maximum battery life)
- Float Charge (Maintains fully charged battery at a safe constant voltage for maximum battery life)
- · Reverse polarity protection ensures safety

Deltran Battery Tender Junior BPA 021-0123

- $\boldsymbol{\cdot}$ Charges standard, AGM and GeI and deep-cycle batteries
- 300A (6V)/330A (12V)/250A (24V) Engine Start powerful enough for SUVs, trucks and large engines
- 30 80A Boost mode quickly brings deeply discharged battery back to life
- · 70A Flash Reprogram mode
- Memory Saver mode for saving vehicle settings while changing the battery

Schumacher 6/12/24V 330A ProSeries Battery Charger/Engine Starter CBC DSR124



Strong starting power

Digital diaplay LED in

large engines

back to life

rate, to charge and maintain

Starter CBC SC1325

- Digital display, LED indicators and button controls for ease and accuracy
- Battery and alternator tester provides charge level and helps diagnose electrical problems
- Microprocessor controlled automatically adjusts the amperage rate to charge and maintain
- Multi-stage charging for added precision, safety and battery life

Schumacher 6/2/40/200A 6/12V Fully Automatic Battery Charger/Engine Starter (SE-4020-CA Replacement) CBC SC1309



- · Charges standard, AGM and Gel and deep-cycle batteries
- 250A (12V)/150A (24V) Engine Start powerful enough for SUVs, trucks and large engines
- 10 50A (12V) 10 30A (24V) Boost mode quickly brings deeply discharged battery back to life
- Microprocessor-controlled automatically adjusts amperage rate, to charge and maintain
- Multi-stage charging for added precision, safety and battery life

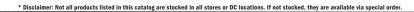
Schumacher 12/24V 250A ProSeries Battery Charger/Engine Starter CBC DSR123



- · Strong starting power
- Heavy-duty transformer
- Fully automatic, microprocessor-controlled
- · LED indicators and button
- Compact wheels for easy storage

Schumacher 200A 12V Automatic Battery Charger/Engine Starter CBC SC1324





- 125A Engine Start powerful enough for SUVs, trucks and large engines
- Boost mode quickly brings deeply discharged battery back to life
- Service mode maintains voltage at 13.6V to prevent discharge
- · Battery tester
- · Scrolling digital display

Schumacher 6V/12V 125A ProSeries Battery Charger/Engine Starter (PS-2100MA Replacement) CBC DSR118

- Powerful enough for starting SUVs, trucks and large batteries
- Battery and alternator tester provides charge level and helps diagnose electrical problems
- Digital display, LED indicators and button controls for ease and accuracy
- Microprocessor controlled automatically adjusts the amperage rate to charge and maintain
- · Multi-stage charging for added precision, safety and battery life

Schumacher 100A 6V/12V Fully Automatic Battery Charger/Engine Starter CBC SC1308

- Powerful enough for starting SUVs, trucks and large batteries
- Battery and alternator tester provides charge level and helps diagnose electrical problems
- Digital display, LED indicators and button controls for ease and accuracy
- · Wrap cleats provide convenient cord storage
- Microprocessor controlled automatically adjusts the amperage rate to charge and maintain

Schumacher 85A 6V/12V Fully Automatic Battery Charger/Engine Starter CBC SC1362

- Microprocessor Controlled automatically adjusts the amperage rate to charge and maintain
- Multi-stage charging for added precision, safety and battery life
 20A angine starter, powerful enough for
- 80A engine starter powerful enough for starting cars, SUVs and small trucks
- LED indicators and button controls for ease and accuracy
- · Start/Stop push button interface

Schumacher 80A 12V Battery Charger/Engine Starter CBC SC1306

- Microprocessor controlled automatically adjusts the amperage rate to charge and maintain
- Multi-stage charging for added precision, safety and battery life
- Float mode monitoring automatically maintains optimum battery charge
 Reverse book up protection charger will not
- Reverse hook-up protection charger will not operate if clamps are reversed; LED will flash.
- · Schu Eco Energy meets the highest industry standards

Schumacher 50A 12V Fully Automatic Battery Charger/Engine Starter (SE-1250 Replacement) CBC SC1361

- Microprocessor controlled automatically adjusts the amperage rate to charge and maintain
- Multi-stage charging for added precision, safety and battery life
- · Auto voltage detection 6 or 12 volt
- ${\boldsymbol{\cdot}}$ LED display/indicators and push button controls
- Reverse hook-up protection

Schumacher 15A 6V/12V Fully Automatic Battery Charger CBC SC1304



- Microprocessor controlled automatically adjusts the amperage rate to charge & maintain
- Multi-stage charging for added precision, safety and battery life
- Float mode monitoring Automatically maintains optimum battery charge
- · Auto voltage detection 6 or 12 volt
- Reverse hook-up protection Charger will not operate if clamps are reversed; LED indicator will flash.

Schumacher 10A 6V/12V Fully Automatic Battery Charger (SC-1000A Replacement) CBC SC1303

- LED indicators and button controls for ease and accuracy
- · START/STOP push button interface
- · Heavy-duty metal case
- Microprocessor controlled automatically adjusts the amperage rate to charge and maintain
- Multi-stage charging for added precision, safety and battery life

Schumacher 10A 12V Fully Automatic Battery Charger CBC SC1339

- Microprocessor-controlled
- · Multi-stage charging
- Service Mode maintains voltage at 13.6V to prevent discharge
- · Start/Stop interface
- Reverse hook-up protection

Schumacher 12V 10A ProSeries Rapid Charger (PS-1025 Replacement) CBC DSR117

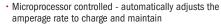


- Microprocessor controlled automatically adjusts the amperage rate to charge and maintain
- Multi-stage charging for added precision, safety and battery life
- Float mode monitoring automatically maintains optimum battery charge
- Auto voltage detection 6 or 12 volt
- Reverse hook-up protection charger won't operate if clamps are reversed; LED will flash

Schumacher 8A 6/12V Fully Automatic Battery Charger CBC SC1363

- Microprocessor controlled automatically adjusts the amperage rate to charge and maintain
- Multi-stage charging for added precision, safety and battery life
- Float mode monitoring automatically maintains optimum battery charge
- Auto voltage detection 6 or 12 volts
- Reverse hook-up protection charger will not operate if clamps are reversed; LED will flash

Schumacher 6A 6V/12V Fully Automatic Battery Charger CBC SC1357

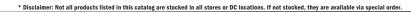


- Multi-stage charging for added precision, safety and battery life
- Float mode monitoring automatically maintains optimum battery charge
- Auto voltage detection 6 or 12 volt
- Reverse hook-up protection charger won't operate if clamps are reversed; LED will flash

Schumacher 6A 6/12V Charger/Maintainer (SE-82-6-CA Replacement) CBC SC1320







- · Charges small batteries and keeps stored lead-acid batteries charged
- Microprocessor controlled multi-stage charging for added precision, safety and battery life
- · Float mode monitoring automatically maintains optimum battery charge
- Auto voltage detection 6 or 12 volt batteries Scrolling digital messaging - provides step-by-step instructions to properly charge your
- · Reverse hook-up protection helps prevent damage to battery and charger

Schumacher 3A 6V/12V Automatic Battery Charger/Maintainer (SP3 Replacement) CBC SP1297

- · Microprocessor controlled automatically adjusts the amperage rate to charge and maintain
- · Multi-stage charging for added precision, safety and battery life
- · Float mode monitoring Automatically maintains optimum battery charge
- · Auto voltage detection 6 or 12 volt
- · Quick-connect harness attaches either connector into place in seconds

Schumacher 1.5A 6V/12V Fully Automatic Battery Maintainer CBC SC1343

- · Microprocessor controlled automatically adjusts the amperage rate to charge and maintain
- · Multi-stage charging for added precision, safety and battery life
- · Float mode monitoring Automatically maintains optimum battery charge
- · Auto voltage detection 6 or 12 volt
- · Quick-connect harness attaches either connector into place in seconds

Schumacher 1.5A 6V/12V Fully Automatic Battery Maintainer CBC SC1355

- · Specially designed for vehicles in storage and cold weather battery maintenance
- · Quick and easy attachment anywhere including fender wells and battery trays
- · Includes double-sided adhesive and cable tie for mounting (mounting bracket sold separately)
- · Microprocessor controlled automatically adjusts the amperage rate to charge and maintain
- · Multi-stage charging for added precision, safety and battery life

Schumacher 1.5A 6V/12V Fully Automatic Battery Maintainer CBC SC1300

- · Rated for 300 CCA
- Microprocessor controlled automatically adjusts the amperage rate to charge and maintain
- · Multi-stage charging for added precision, safety and battery life
- · Float mode monitoring automatically maintains optimum battery charge
- · Reverse hook-up protection charger will not operate if clamps are

Schumacher 0.75A 12V Automatic Battery Maintainer CBC SC1278

- JUMP STARTER + FUEL PACK + BACKUP POWER
- · Lithium Iron Phosphate battery Provides longer life and more charge cycles
- · Lithium ion protection Spark-free protection against overcurrent, short-circuit, overload, overvoltage and overcharge
- · Quickly jump start vehicles great for power sports, motorcycles and 4-6 cylinder cars
- · TSA checkpoint friendly extra power during air travel



- · 4 LED battery indicators to easily read battery charge level.
- · Durable case that has a soft-touch finish and portable compact design. It fits conveniently in your travel bag, backpack or glove box.
- 5V, 2.4A + 1A USB ports. Charge all USB devices including smartphones, MP3 players and tablets.
- · Provides protection against reverse polarity, short circuit, low voltage, high temperature and reverse charging.
- · Power on/off button.

Schumacher 600A Lithium Jump Starter + Power Pack CBC SL1312

- · High output AGM batteries
- · 2A external automatic charger
- · 2-gauge cables
- 2.1A USB port
- 12V DC outlet

Schumacher ProSeries 12V/24V 4400 Peak Amp Jump Starter with USB and DC Power CBC DSR115

- 400W power inverter
- · High output AGM battery
- · 2A external automatic charger
- · 4-gauge, 60" cables
- · 2.1A USB port

Schumacher ProSeries 12V 2250 Peak Amp Jump Starter with Inverter and USB Port CBC DSR116



- · High output AGM battery
- · 2A external automatic charger
- · 2.1A USB port
- · 12V DC outlet
- · Digital display

Schumacher ProSeries 12V 2200 Peak Amp Jump Starter with USB and DC Power CBC DSR114



- · 1200 Peak amp engine starter
- · 400 Peak watt converter Two 120V AC outlets
- · 150 PSI automatic digital air compressor with pressure gauge, nozzles and storage area
- · High/Low inflator/deflator for inflatable mattresses, pool rafts and beach balls



Schumacher 1200 Peak Amp Portable Power Station (XP2260 Replacement) CBC SJ1332

- · Works with V6 engines, 4-6 cylinders
- · 800 Peak Amps
- 12V power port
- 2A USB port
- 150 psi air compressor

Schumacher 800 Peak Amp Jump Starter + Portable Power (XP750C Replacement) CBC SJ1331



- · Works with V6 engines
- · 600 Peak Amps power for jump starting vehicles in emergencies
- · Built-in charger for automatic charging of internal
- · Built-in light energy-efficient ultra-bright LEDs
- · 12V DC power port for any device powered or charged by 12V power

Schumacher 600 Peak Amp Jump Starter + Portable Power (XP400 Replacement) CBC SJ1329









- 700 Peak Amps
- · 330 Start Assist Amps
- Standard Size Clamps
- 17" Cable Reach
- · PreHeat Mode

Solar 700 Peak Amp 12 Volt Lithium Jump Starter SLR ES580

- 3000 Peak Amps
- 800 Cranking Amps
- · ES Series battery specifically for jump starting
- · Automatic recharging
- · LED battery status indicator

Solar Truck PAC - 3000 Peak Amp 12 Volt Jump Starter SLR ES6000



- · Ultracapacitor power supply
- 800 Start Assist Amps
- 68" #2 AWG Cables
- · Heavy-Duty PowerJAW Clamps
- Internal lithium battery to charge capacitor when disabled vehicle is severely discharged

Solar 800 Start Assist Amp 12V Capacitor Jump Starter SLR JNC8800



- · 3000 Peak Amps/750 Cranking Amps in 12V mode
- 1500 Peak Amps/370 Cranking Amps in 24V mode
- · ES Series battery designed for jump starting
- · Automatic recharging
- · Integrated voltage selection switch

Solar Truck PAC - 3000/1500 Peak Amp 12/24 Volt Jump Starter w/AWS SLR ES1224



- 900 Peak Amps
- 225 Cranking Amps
- 27" #4 AWG welding cable leads
- · Full-size clamps to penetrate battery corrosion
- · LED battery status indicator

Solar 900 Peak Amp 12V Jump Starter SLR JNC300XL



- · 6 and 12 Volt battery charging
- 10/6/2A charge rates
- · Fully automatic operation
- · Advanced multi-phase charging process
- Properly charges all battery types

Solar 10A 6/12V PRO-LOGIX Battery Charger SLR PL2310



- 1100 Peak Amps
- · 300 Cranking Amps
- · ES Series battery designed for jump starting
- · Automatic recharging
- · LED battery status indicator

Solar 1100 Peak Amp 12 Volt Jump Starter SLR ES2500



- $\boldsymbol{\cdot}$ 12 and 24 Volt battery charging
- 10/6/2A charge rates
- · Fully automatic operation
- · Advanced multi-phase charging process
- · Properly charges all battery types

6 and 12 Volt battery charging4 amp charge rateFully automatic operation

Solar 10A 12/24V SOLAR PRO-LOGIX Battery Charger SLR PL2410



- 1500 Peak Amps
- 400 Cranking Amps
- ES Series battery designed for jump starting
- · Automatic recharging
- · LED battery status indicator

Solar 1500 Peak Amp 12 Volt Jump Starter SLR ES5000



Solar 6/12V 4.0A SOLAR PRO-LOGIX Battery Maintainer SLR PL2140

· Advanced multi-phase charging process

· Properly charges all battery types

- 12 Volt Charging and Maintaining
 4 x 2A output
- 4 independent channels
- Fully automatic, multi-phase process
- · Enhanced maintenance mode

Solar 12V 4x2A SOLAR PRO-LOGIX 4-Bank Battery Maintenance Station SLR PL4020



- 1700 Peak Amps
- 425 Cranking Amps
- Clore PROFORMER battery technology
- 46" #2 AWG welding cable leads
- · Industrial-grade clamps

Solar 1700 Peak Amp 12 Volt Jump Starter SLR JNC660



- 1700 Peak Amps
- 425 Cranking Amps
- Clore PROFORMER battery technology
- 68" #2 AWG welding cable leads
- PowerJaw[TM] clamps

Solar 1700 Peak Amp Premium 12 Volt Jump Starter SLR JNC770R



Solar Charger w/ Small Jack for ES5000/ES5000C/ES6000/ES1224 SLR ESA218



Solar Charger w/ Small Jack for ES2500/ES2500C SLR ESA214