SONY



Public Displays

sony.com/LCDdisplays

Bringing a New Level of Quality, Versatility, and Reliability into Public Displays







Based on decades of expertise in professional display technology and today's stunning advancements in LCD panel technology – which has seen the introduction of 1080 Full HD (highdefinition) television systems to both the professional and consumer markets – Sony provides a range of public display products to fulfill customers' different demands.


Four product ranges are available to suit different applications, locations, and operational needs. The ruggedized models are extremely robust, durable, and reliable, extending installation opportunities to even more harsh environments – and a new 65-inch model has been added for applications requiring larger displays.

The slim-bezel models are highly sophisticated and stylish, and look good in any installation location, offering a sleeker appearance for digital signage audiences.

The basic models offer the best quality-per-cost balance for digital signage applications.

And finally, the all-in-one models offer both cost efficiency and high performance in a wide range of visual communication applications thanks to their built-in stand and speakers.

This variety of product choices, coupled with the outstanding features and functionality only available from Sony, brings a new level of quality, versatility, and reliability into professional public display applications.



Ruggedized Model

65-inch 1080 Full HD LCD Public Display

つし ちつり

52-inch 1080 Full HD LCD Public Display







GXD-L52H1

A New Level of Robustness for 1080 Full HD Digital Signage

Sony's ruggedized models are extremely robust, durable, and reliable, extending installation opportunities to even more harsh environments.

The 65-inch* GXD-L65H1 and 52-inch* GXD-L52H1 LCD public displays adopt a professional Full HD LCD panel that offers excellent picture quality in 1920 x 1080 resolution and a high brightness of 700 cd/m² (typical, GXD-L65H1 only)**. In addition, they offer a range of features and functionality that system integrators demand.

Combining an aluminum frame bezel and an LCD protection panel made of tempered glass, these displays are extremely robust and durable. They have a unique cooling system that circulates air inside the unit and dissipates the heat generated through their advanced heat sinks. This eliminates the need for ventilation holes, which can let dust in and out, allowing the display to be installed not only in dusty locations, but also in environments where extremely clean air is required. Plus, Sony's original backlight system eliminates the common problem of a complete display failure when just a single cold cathode fluorescent lamp (CCFL) malfunctions.

With all their unique features and functionality, Sony's ruggedized professional public displays offer dynamic and brilliant Full HD digital signage in locations ranging from retail shops, shopping mall entrances, and train stations to hospitals, enterprises, schools, factories, and universities.

* Viewable area, measured diagonally.

** The brightness of 700 cd/m² (Typical) is the specification for the panel and not that for the GXD-L65H1 display.

Main Features

- 1080 Full HD High Resolution of 1920 x 1080
- 1080p Capable Top-quality HD Images by 1080 Progressive Scan
- High-brightness Panel of 700 cd/m² (typical) Ideal for Use in Bright Light Conditions (GXD-L65H1 only)
- · DICOM-simulated Gamma Allows for Simple Picture Viewing for Education (GXD-L65H1 only)
- Robust Aluminum Frame Bezel
- Exchangeable, Impact-resistant Front Protection Panel*
- Highly Visible Images Thanks to ARAG-coated (GXD-L65H1) or AR-coated (GXD-L52H1) Protection Panel
- Unique Cooling System
- IP54-rated Dust-resistant and Splash-proof Design (GXD-L65H1 only)
- IP30-rated Dust-resistant (GXD-L52H1 only)
- Digital Signage System with the VSP-NS7 Network Player or the BKM-FW50 **Digital Signage Adaptor**
- Intelligent Backlight System Fail-safe Design by Advanced CCFL Control
- Portrait Mode Mounted Vertically
- * The protection panel glass offers a light transmittance of approximately 90% (GXD-L65H1) and approximately 95% (GXD-L52H1).

- High-performance Scalar
- High Definition Multimedia Interface™ (HDMI™)
- DVI (HDCP) Interface
- HD-SDI Interface (optional)
- RS-232C and Control S Interfaces (optional)
- Network Port
- Option Slot
- Picture-in-Picture
- Picture-and-Picture
- Multi-display
- On/Off Timer
- Conference Mode
- Control Panel Lock
- Special Hotel Menu
- Illumination of Sony Logo
- Light Sensor
- Control and Monitoring via a Network

Slim-bezel Model

FWD-S47H1 47-inch 1080 Full HD LCD Public Display









FWD-S42H1

High Sophistication and Style for 1080 Full HD Digital Signage

Sony's slim-bezel models are highly sophisticated and stylish, and look good in any installation location, offering a sleeker appearance for digital signage audiences.

Incorporating a high-quality, professional 47-inch^{*} and 42-inch^{*} LCD panel, respectively, the FWD-S47H1 and FWD-S42H1 LCD public displays offer excellent picture quality in Full HD (1920 x 1080) resolution and a high brightness of 700 cd/m² (typical)^{**}.

These models support a variety of analog interfaces for video, audio, and computer signals, and also a DVI (HDCP) digital interface, as standard.

In addition, they are equipped with a network port for remote control and monitoring. Furthermore, an option slot is available to accept a range of optional adaptors for the versatility of the display. Sony's slim-bezel professional public displays contribute to brilliant and dynamic digital signage that attracts invaluable customers with impressive Full HD visuals in locations ranging from retail shops, shopping malls, and hospitals to enterprises and schools.

* Viewable area, measured diagonally.

** The brightness of 700 cd/m² (typical) is the specification for the panel and not that for the display.

Main Features

- 1080 Full HD High Resolution of 1920 x 1080
- 1080p Capable Top-quality HD Images by 1080 Progressive Scan
- High-brightness Panel of 700 cd/m² (typical) Ideal for Use in Bright Light Conditions
- DICOM-simulated Gamma Allows for Simple Picture Viewing for Education
- Highly Sophisticated and Stylish Slim-bezel Design Ideal for Wall-mount Applications Using a Multi-display Function
- Digital Signage System with the VSP-NS7 Network Player or the BKM-FW50 Digital Signage Adaptor
- Portrait Mode Mounted Vertically

- High-performance Scalar
- HDMI Interface (optional)
- DVI (HDCP) Interface
- HD-SDI Interface (optional)
- RS-232C and Control S Interfaces (optional)
- Network Port
- Option Slot
- Picture-in-Picture
- Picture-and-Picture
- On/Off Timer
- Conference Mode
- Control Panel Lock
- Special Hotel Menu
- Illumination of Sony Logo
- Control and Monitoring via a Network

Basic Model

nch WXGA LCD Public Display <u> ころろし ></u>







FWD-40LX2F

FWD-32LX2F

Perfect for High-quality, Cost-efficient Digital Signage

Sony's basic LCD public display models offer the best quality-per-cost balance for digital signage applications.

The FWD-40LX2F and FWD-32LX2F LCD public displays incorporate a high-quality, professional 40-inch* and 32-inch* LCD panel, respectively, which offer superb picture quality in WXGA resolution. Both models support two HDMI/DVI (HDCP) digital interfaces and an HD15 analog interface, as standard. In addition, they are pre-installed with a BKM-FW10 Video Input Adaptor and a monitor control adaptor in their option slots to accept a variety of analog video and audio signals, and they also offer external control capabilities via RS-232C and Control S interfaces. If required, these adaptors can be swapped with a range of optional adaptors.

Sony's basic professional public display models can be widely used in digital signage applications thanks to their outstanding display performance and cost-efficiency.

* Viewable area, measured diagonally.

Main Features

- High-quality Digital Interfaces 2 x HDMI or DVI (HDCP)
- RS-232C and Control S Interfaces
- Picture-and-Picture Two Pictures Side by Side
- Multi-display up to 16 Display Units
- Portrait Mode* Mounted Vertically
- Digital Signage System with the VSP-NS7 Network Player or the BKM-FW50 **Digital Signage Adaptor**
- * When the display is used in portrait mode, the panel life decreases from that used in landscape mode by 30-50%.

- WXGA
- High-performance Scalar
- BBE[®] and SRS WOW[®] High-quality Sound
- Network Port (optional)
- Option Slots
- On/Off Timer
- Control Panel Lock
- Special Hotel Menu
- Control and Monitoring via a Network (optional)

All-in-one Model

KLH-40X1 40-inch WXGA LCD Public Display

KLH-W32 32-inch WXGA LCD Public Display





KLH-40X1

KLH-W32

Simple, Affordable, Dynamic Visual Communications Are Here

Incorporating a display stand and stereo speakers into their compact and stylish body, Sony's all-in-one LCD public displays offer both cost efficiency and high performance for a wide range of visual communication applications.

The KLH-40X1 and KLH-W32 incorporate a high-quality WXGA 40-inch^{*} and 32-inch^{*} LCD panel, respectively, to offer superb picture quality.

As standard, they support two HDMI/DVI (HDCP) digital interfaces and an HD15 analog interface. The KLH-40X1 also accepts a variety of analog video and audio signals, and offers external control capabilities via RS-232C and Control S interfaces, as standard – satisfying customer demands for various video sources and device control.

The KLH-W32 is equipped with an option slot to support a range of optional adaptors, further enhancing the versatility of the display.

Sony's all-in-one professional public displays offer simple, affordable, yet extremely attractive visual communications for locations ranging from retail shops and enterprises to hospitality venues. * Viewable area, measured diagonally.

Main Features

- All-in-one Design Built-in Display Stand and Stereo Speakers
- High-quality Digital Interfaces 2 x HDMI or DVI (HDCP)
- RS-232C and Control S Interfaces (standard for KLH-40X1 and optional for KLH-W32)
- Picture-and-Picture Two Pictures Side by Side (KLH-40X1 only)
- BBE and SRS WOW High-quality Sound

- WXGA
- High-performance Scalar
- Network Port (optional only for KLH-W32)
- On/Off Timer (KLH-40X1 only)
- Sleep Timer (KLH-W32 only)
- Control Panel Lock (KLH-40X1 only)
- Special Hotel Menu
- Digital Signage System with the VSP-NS7 Network Player or the BKM-FW50 Digital Signage Adaptor*
- * For use of the BKM-FW50, please contact your nearest Sony office or authorized dealer.

Sony's range of public displays offers high-quality images and sound, and the wide variety of features and functionality that professionals demand.

	Ruggediz	ed Model	Slim-bez	zel Model	Basic	Model	All-in-on	e Model
	GXD-L65H1	GXD-L52H1	FWD-S47H1	FWD-S42H1	FWD-40LX2	FWD-32LX2	KLH-40X1	KLH-W32
High-quality Image and Sound								
Panel Size (diagonal)	64.5-inch*1	52-inch*1	47-inch*1	42-inch*1	40-inch*1	32-inch*1	40-inch*1	32-inch*1
1080 Full HD	•	•	•	•				
1080p Capable	•	•	•	•	▲*2	* 2	* ²	▲*2
WXGA					•	•	•	•
High-brightness Panel of 700 cd/m ² (Typical)* ³	•		•	•				
DICOM-simulated Gamma	•		•	•				
High-performance Scalar	•	•	•	•	•	•	•	•
BBE and SRS WOW High-quality Sound					•	•	•	•
Flexibility and Reliability								
Robust Aluminum Frame Bezel	•	•						
Impact Resistant Front Panel	•	•						
Highly Visible Images Thanks to AR-coated or	ARAG	AR						
ARAG-coated Protection Panel	_							
Unique Cooling System	•	•						
IPx4-rated Splash-proof Design	•							
IP5x-rated Dust-resistant Design	•	IP3x						
Slim-bezel Design		II OX	•	•				
All-in-one Design							•	•
Digital Signage System with the VSP-NS7	•	•	•	•	•	•	•	•
Digital Signage System with the BKM-FW50		•				•	*8	*8
Interface Versatility					· · ·		_	_
HDMI Interface	x1*5	x]*5			x2*5	x2*5	x2*5	x2*5
DVI (HDCP) Interface	x1*4	x1 x1*4	x1*4	x]*4	~~	~~	Λ <u>Ζ</u>	~~~
HD-SDI Interface	Optional	Optional	Optional	Optional				
RS-232C and Control S Interfaces	Optional	Optional	Optional	Optional	•	•	•	Optional
Network Port					Optional	Optional	Optional*7	Optional*7
Option Slots	xl	xl	x1	x1	x2*6	x2*6	opiloliu	xl
Operational Convenience	×1	~1	AT	×1	٨Z	~~~		×1
Picture-in-Picture	•	•	•	•				
Picture-and-Picture					•	•	•	
Multi-display						•		
Portrait Mode					*9	*9		
Illumination of Sony Logo					·	·		
Light Sensor	•							
On/Off Timer	•	•	•	•	•	•	•	•
Sleep Timer								-
Conference Mode	•	•	•	•				
Control Panel Lock	•	•	•	•	•	•	•	
Special Hotel Menu	•	•	•	•	•		•	•
Easy Operation and Maintenance								
Exchangeable Front Panel	•	•	-		Outin 1	0.1	0	012 10.7
Control and Monitoring via a Network	•	•	•	•	Optional	Optional	Optional*7	Optional*7
Intelligent Backlight System	•	•						

*1 Viewable area, measured diagonally.

 $^{\ast}2~$ The display can accept 1080p signals and display them in WXGA resolution.

*3 The brightness of 700 cd/m² (typical) is the specification for the panel and not that for the display.

*4 The display is equipped with a DVI connector to accept video signals from DVI-based devices. This connector can also accept video signals from HDMI-based devices via a DVI-to-HDMI cable,

but cannot accept audio signals. The audio signals can be accepted from the analog AUDIO IN connector separately.

*5 The display is equipped with an HDMI connector to accept video and audio signals from HDMI-based devices. This connector can also accept video signals from DVI-based devices via a DVI-to-HDMI cable.

*6 The option slots are pre-installed with a BKM-FW10 Video Input Adaptor and a monitor control adaptor.

*7 For more information on using the network functions, please contact your nearest Sony office or authorized dealer.

*8 For use of the BKM-FW50, please contact your nearest Sony office or authorized dealer.

*9 When the display is used in portrait mode, the panel life decreases from that used in landscape mode by 30-50%.

High-quality Image and Sound

1080 Full HD

GXD-L65H1 GXD-L52H1 FWD-S47H1 FWD-S42H1

The display incorporates a newly developed professional Full HD LCD panel with a 16:9 aspect ratio. This high-quality LCD panel offers excellent picture quality thanks to a native resolution of 1920 x 1080.

1080p Capable

GXD-L65H1 GXD-L52H1 FWD-S47H1 FWD-S42H1* FWD-40LX2F* FWD-32LX2F* KLH-40X1* KLH-W32*

The display offers 1080p (progressive scan) images at 60 frames per second and 50 frames per second, which are top-quality images in HD formats. These 1080p signals can be input via HDMI and component/RGB connectors.

 * The display can accept 1080p signals and display these in WXGA resolution.

WXGA

FWD-40LX2F FWD-32LX2F KLH-40X1 KLH-W32

The display incorporates a high-quality LCD panel with a native resolution of WXGA (1366 x 768), offering extremely high-quality images.

High-brightness Panel of 700 cd/m² (Typical)

GXD-L65H1 FWD-S47H1 FWD-S42H1

The display adopts a high-brightness panel that offers a high brightness of 700 cd/m² (typical)*, allowing for use in bright light conditions. * The brightness of 700 cd/m² (typical) is the specification for the panel and not that for the display.

DICOM-simulated Gamma

GXD-L65H1 FWD-S47H1 FWD-S42H1

The display can select a gamma curve that simulates a gamma curve compliant with the DICOM (Digital Imaging and Communication in Medicine) GSDF (Greyscale Standard Display Function) standard.





(Mid mode)

DICOM-simulated Gamma Simulated Images

High-performance Scalar

GXD-L65H1 GXD-L52H1 FWD-S47H1 FWD-S42H1 FWD-40LX2F FWD-32LX2F KLH-40X1 KLH-W32

The display integrates a high-performance scalar that can provide accurate pixel-by-pixel image reproduction, offering optimum image quality whatever the signal format.

BBE and SRS WOW High-quality Sound

FWD-40LX2F FWD-32LX2F KLH-40X1 KLH-W32

The display can provide high-quality sound, thanks to BBE and SRS WOW technologies.



Flexibility and Reliability

Robust Aluminum Frame Bezel

GXD-L65H1 GXD-L52H1

The adoption of an aluminum frame bezel makes the display extremely robust, and also provides a sophisticated appearance.

Impact Resistant Front Panel

GXD-L65H1 GXD-L52H1

The display is equipped with a protection panel made of tempered glass that is situated in front of the LCD panel to protect the surface from being damaged. The protection panel has passed Sony's own free-fall drop test* for high robustness.

* To pass the test, a steel ball of approximately 500 g (1 lb 2 oz) is dropped down onto the protection panel of the display from a height of 1.3 m (3.3 feet) and there should be no crack on the surface.

Highly Visible Images Thanks to AR- or ARAG-coated Protection Panel

AR Coating

GXD-L52H1

The display adopts an anti-reflection (AR) coating on the glass protection panel that can reduce light reflection for clear, high-contrast picture viewing.


ARAG Coating


The display adopts both an anti-reflection (AR) and anti-glare (AG) coating on the glass protection panel that can reduce light reflection more effectively – ideal for use in bright light conditions.

Unique Cooling System

GXD-L65H1 GXD-L52H1

The display adopts a unique cooling system that increases its reliability and versatility. Whereas conventional systems bring cold air in from outside to cool the unit, and then feed warm air back out, this system uses multiple fans to circulate air inside the processor unit, so that all heat generated in the unit is effectively dissipated through advanced heat sinks situated at the rear of the display. Because the unit is completely sealed from external air and there are no air intake filters to be cleaned. the life of the LCD display is greatly extended. This allows the display to be deployed in dusty environments - such as train stations, shopping mall entrances, and factories - where conventional displays can often malfunction due to a build-up of dust in their ventilation holes or on their cooling fans. Alternatively, because this system does not exhaust warm air, which was circulated inside the unit and may contain dust, there is no need to worry about contaminating air outside. This allows the display to be used in environments where extremely clean air is required - such as chemical laboratories, food factories, and hospitals.







Sony System for the GXD-L52H1



Sonv System for the GXD-L65H1

IPx4-rated Splash-proof Design

GXD-L65H1

The display adopts a design meeting the IEC (International Electrotechnical Commission) 60529 IPx4 standard* for reliable operation in locations where it may be splashed with water. For this, various considerations have been



taken into account in the design of the display enclosure, for example, the connector protection covers can be attached to the rear panel of the display to help prevent water from leaking into the connectors situated on the rear panel.

* To pass the test compliant with the IPx4 standard, the display is splashed with water from all directions at a rate of 4.4 liters per minute (L/min) for 10 minutes in power-off mode and no water damage should be found in the display enclosure after being splashed. Sony does not guarantee that the display will withstand operation in all circumstances where water is present.





GXD-L65H1 with and without connector covers

IP5x-rated Dust-resistant Design

GXD-L65H1

Thanks to its advanced enclosure design and unique cooling system, the display is compliant with the IEC 60529 IP5x standard*, allowing for the display to be installed in dusty environments.

* To pass the test compliant with the IP5x standard, the display is placed in a vacuum chamber

to depressurize the unit at up to 2 kPa and then talcum powder of diameter less than 75 micron meters is blown in for 8 hours while in power-off mode. No accumulated talcum powder, which may cause the display to malfunction, should be found in the display enclosure after the blowing test. Sony does not guarantee that the display will withstand operation in such extremely dusty environments.



Dust-resistant test

Slim-bezel Design

FWD-S47H1 FWD-S42H1

The adoption of a slim-bezel design with a bezel width of just 19 mm (0.75 inches) makes the display look very sophisticated and stylish. This is ideal for wall-mount applications using a multidisplay function, because the slim bezels are less conspicuous when one large image is presented across multiple display units.



Simulated Image The illumination of the Sony logo can be turned off.

All-in-one Design

KLH-40X1 KLH-W32

The display comes with a built-in display stand and built-in stereo speakers. This compact and stylish all-in-one design allows the display to fit in well to any installation location.

Digital Signage System with the VSP-NS7 Digital Signage Player

GXD-L65H1 GXD-L52H1 FWD-S47H1 FWD-S42H1 FWD-40LX2F FWD-32LX2F KLH-40X1 KLH-W32

The VSP-NS7 Digital Signage Player incorporates a high-capacity HDD of 120 GB and offers a variety of features and functionality for digital signage applications.

The VSP-NS7 can receive versatile content of up to five image layers, including graphics, video, and text, from a PC via a network, store them on its HDD, and present them on the screen of the connected display. It can also accept live streaming video and audio from a Sony SNC-RZ50N/RZ50P network camera, which can be played out with other content layers. Furthermore, an extra audio channel is available for playout of music and narration independent of the playlist. The VSP-NS7 allows operators to control a number of settings and functions of the connected display. These include power ON/OFF, input selection, picture mode selection, audio level settings, and a picture-in-picture function (GXD-L65H1/GXD-L52H1/ FWD-S47H1/FWD-S42H1 only).

The user-friendly VSPA-D7 Digital Signage Player Management Software (sold separately and required for operation of the VSP-NS7) makes managing the VSP-NS7 extremely easy. From content management and scheduling, to distribution, the operation of this software application was created with the most effective workflow in mind.

With the combination of the VSP-NS7 and a display, it is possible to create a simple, yet highly advanced digital signage system.

Digital Signage System with the BKM-FW50 Digital Signage Adaptor

GXD-L65H1 GXD-L52H1 FWD-S47H1 FWD-S42H1 FWD-40LX2F FWD-32LX2F KLH-W32

The BKM-FW50 Digital Signage Adaptor is equipped with a slot for a CompactFlash memory card. Attaching the BKM-FW50 to the option slot of a display creates a very simple and easy-to-use digital signage system.

This system offers the following functions:

- The display will play out still images automatically and sequentially from a CompactFlash memory card (sold separately) inserted to the memory card slot of the BKM-FW50. This allows for a very simple digital signage system without using a PC connected to a network.
- The BKM-FW50 can receive digital signage content from a PC via a network and store it on a CompactFlash memory card. This content can be easily played out on the attached display.

All the settings necessary for these digital signage functions, such as auto play mode, scheduled download, and playback of content can be easily set up from a PC via a network. The display settings such as power ON/OFF, input selection, picture mode selection, and brightness/contrast are also available from the same PC.

Interface Versatility

HDMI Interface

GXD-L65H1* GXD-L52H1* FWD-S47H1** FWD-S42H1** FWD-40LX2F* FWD-32LX2F* KLH-40X1* KLH-W32*

The display is equipped with an HDMI interface, which is the latest standard for digitally connecting to high-definition devices.

- * By using a DVI-to-HDMI cable, the display can also accept DVI (HDCP) signals.
- ** To use the HDMI interface, an optional BKM-FW15 adaptor must be installed in the option slot of the display.



DVI (HDCP) Interface

GXD-L65H1* GXD-L52H1* FWD-S47H1* FWD-S42H1*

The display supports DVI (Digital Visual Interface), which is a video interface for digitally connecting to display devices. It also supports HDCP (Highbandwidth Digital Content Protection), which is a digital copy protection standard for audio and video content.

* By using a DVI-to-HDMI cable, the display can also accept video signals from HDMI-based devices, but cannot accept audio signals. The audio signals can be accepted from the analog AUDIO IN connector separately.

HD-SDI Interface

GXD-L65H1 GXD-L52H1 FWD-S47H1 FWD-S42H1

With the optional BKM-FW16 HD-SDI Input Adaptor attached to its option slot, the display can accept digital video in both HD and SD (standarddefinition) formats via an HD-SDI/SD-SDI interface.

RS-232C and Control S Interfaces

GXD-L65H1* GXD-L52H1* FWD-S47H1* FWD-S42H1* FWD-40LX2F FWD-32LX2F KLH-40X1 KLH-W32

The display supports an RS-232C interface, allowing for full control of the display from external devices. In addition, it can receive command signals from its built-in IR receiver and output these to external devices connected to it via a Control S interface. This allows IR remote controllers to operate the devices wirelessly.

* To use the RS-232C and Control S interfaces, an optional BKM-FW21 adaptor must be installed in the option slot of the display.

Network Port

GXD-L65H1 GXD-L52H1 FWD-\$47H1 FWD-\$42H1 FWD-40LX2F* FWD-32LX2F* KLH-40X1** KLH-W32**

The display offers versatile network capabilities such as remote control and monitoring via a

network port.

- * To use the network port, a BKM-FW32 or BKM-FW50 adaptor must be installed in the option slot of the display.
- ** To use the network port, a BKM-FW50 adaptor must be installed in the display – please also contact your nearest Sony office or authorized dealer.

Option Slots

GXD-L65H1 GXD-L52H1 FWD-S47H1 FWD-S42H1 FWD-40LX2F FWD-32LX2F KLH-W32

The display is equipped with option slots that allow the use of optional adaptors to enhance the versatility of the display.

Optional Adaptors	Ruggediz	ed Model	Slim-bezel Model		Basic	Model	All-in-one Model		
	GXD-L65H1	GXD-L52H1	FWD-S47H1	FWD-S42H1	FWD-40LX2F	FWD-32LX2F	KLH-40X1	KLH-W32	
BKM-FW10					Pre-installed	Pre-installed		•	
BKM-FW11	•	•	•	•	•	•			
BKM-FW12					•	•		•	
BKM-FW15	•	•	•	•					
BKM-FW16	•	•	•	•					
BKM-FW21	•	•	•	•				•	
BKM-FW32					•	•			
BKM-FW50	•	•	•	•	•	•			

Available Optional Adaptors

▲: For use of the BKM-FW50, please contact your nearest Sony office or authorized dealer.

Operational Convenience

Picture-in-Picture

GXD-L65H1 GXD-L52H1 FWD-S47H1 FWD-S42H1

The picture-in-picture function allows the picture from a secondary source to be displayed within the main picture. The secondary picture is variable in size and position.



Simulated images

Picture-and-Picture

GXD-L65H1 GXD-L52H1 FWD-S47H1 FWD-S42H1 FWD-40LX2F FWD-32LX2F KLH-40X1

The picture-and-picture function allows the pictures from separate sources to be displayed side by side. Each picture is variable in size.







Simulated images

Multi-display

GXD-L65H1 GXD-L52H1 FWD-S47H1 FWD-S42H1 FWD-40LX2F FWD-32LX2F

The multi-display function can present one dynamic large-screen image by combining up to 16 display units. There are two display modes to choose from:

Window Mode

When making one large image using multiple displays in this mode, each display unit calculates the image part that is hidden by its frame bezel, and then displays each segmented portion of the image. As a result, the one large image looks to be partially masked with multiple frame bezels.

Tile Mode

When making one large image using multiple displays in this mode, each display unit does not calculate the image part that is hidden by its frame bezel, but rather displays each segmented portion of the image, as it is. As a result, the one large image looks to be split by multiple frame bezels.

Portrait Mode

GXD-L65H1 GXD-L52H1 FWD-S47H1 FWD-S42H1 FWD-40LX2F FWD-32LX2F

The display can be mounted horizontally and vertically, so it can be used for digital signage in either landscape or portrait modes.

Illumination of Sony Logo

GXD-L65H1 GXD-L52H1 FWD-S47H1 FWD-S42H1

The Sony logo can be shown on the frame of the display by illuminating a built-in LED. The position of the logo can be automatically selected from two positions, thanks to a built-in position sensor. This allows the logo to be properly oriented, depending on whether the display is mounted horizontally or vertically. Furthermore, the built-in LED can be turned off manually to suit user preference.

Light Sensor

GXD-L65H1

The display is equipped with a light sensor on the front of the display bezel. This detects when the light is fading and automatically lowers the brightness level of the display panel accordingly, for more economical operation.



Simulated images



Simulated images



Landscape mode



On/Off Timer

GXD-L65H1 GXD-L52H1 FWD-S47H1 FWD-S42H1 FWD-40LX2F FWD-32LX2F KLH-40X1 FWD-32LX2F KLH-40X1 FWD-32LX2F FWD-32LX2F

The display can be programmed to turn on or off at a precise time (hh:mm) - either every day or on specified days of the week.

Sleep Timer

KLH-W32

The display can be set to turn off automatically after a predetermined period of time (15, 30, 45, 60, 90, or 120 minutes).

Conference Mode

GXD-L65H1 GXD-L52H1 FWD-S47H1 FWD-S42H1

Conference mode is a useful function when using the displays for videoconferencing. It highlights the facial expressions of videoconference participants more clearly by reducing the green ingredient of office fluorescent lights for more natural color reproduction. This is especially useful if your videoconferencing device does not offer such functionality itself.

Control Panel Lock

GXD-L65H1 GXD-L52H1 FWD-S47H1 FWD-S42H1 FWD-40LX2F FWD-32LX2F KLH-40X1

The control panel lock function can disable the control panel of a display to prevent unauthorized changes to the display settings.

Special Hotel Menu*

GXD-L65H1 GXD-L52H1 FWD-S47H1 FWD-S42H1 FWD-40LX2F FWD-32LX2F KLH-40X1 KLH-W32

The settings menu of a display includes a special menu for hotel installation that offers advanced settings such as volume limitation.

* For detailed information, please contact your nearest Sony office or authorized dealer.

Easy Operation and Maintenance

Exchangeable Front Protection Panel GXD-165H1 GXD-152H1

The front protection panel made of tempered glass can be conveniently replaced* with a new one, if required, without having to dismount** the whole display unit.

- * If a protection panel does need to be replaced, please contact your nearest Sony office or authorized dealer.
- ** The whole display unit may have to be dismounted in some instances, depending on the mounting location.

Control and Monitoring via a Network

GXD-L65H1 GXD-L52H1 FWD-S47H1 FWD-S42H1 FWD-40LX2F* FWD-32LX2F* KLH-40X1** KLH-W32**

The display settings, such as power ON/OFF and selection of input signals, can be controlled and monitored from a PC via a network.

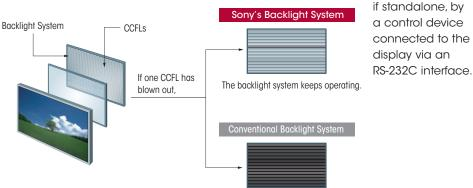
- * To use the network functions, a BKM-FW32 or BKM-FW50 adaptor must be installed in the option slot of the display.
- ** To use the network functions, a BKM-FW50 adaptor must be installed in the display – please also contact your nearest Sony office or authorized dealer.

Intelligent Backlight System

GXD-L65H1 GXD-L52H1

Conventional backlight systems comprising multiple cold cathode fluorescent lamps (CCFL) have a weakness that the whole system stops operating, even if just one CCFL has blown out. The backlight system of Sony's display solves this problem with an advanced CCFL control function. Even if one CCFL has blown out, Sony's backlight system allows the display to maintain stable operations. And if such a malfunction occurs, the display blinks a Power/Standby LED indicator situated on the front of the display bezel automatically to alert users. Malfunctions can also be easily detected – in the case of networked displays, through the PC that monitors the status

of the display, or



Intelligent Backlight System

The Backlight System stops operating.

Preset Video Signals

Input Signal Formats	Ruggediz	ed Model	Slim-bez	zel Model	Basic	Model	All-in-oi	ne Model
	GXD-L65H1	GXD-L52H1	FWD-S47H1	FWD-S42H1	FWD-40LX2F	FWD-32LX2F	KLH-40X1	KLH-W32
NTSC	•	•	•	•	•	•	•	•
PAL	•	•	•	•	•	•	•	•
NTSC4.43	•	•	•	•	•	•	•	•
PAL60	•	•	•	•	•	•	•	•
PAL-M	•	•	•	•	•	•	•	•
PAL-N	•	•	•	•	•	•	•	•
575/50i	•	•	•	•	•	•	•	•
480/60i	•	•	•	•	•	•	•	•
576/50p	•	•	•	•	•	•	•	•
480/60p	•	•	•	•	•	•	•	•
1080/50i	•	•	•	•	•	•	•	•
1080/60i	•	•	•	•	•	•	•	•
720/50p	•	•	•	•	•	•	•	•
720/60p	•	•	•	•	•	•	•	•
1080/50p	•	•	•	•	•	•	•	•
1080/60p	•	•	•	•	•	•	•	•
1080/24psf	•	•	•	•				

Preset Computer Signals

Input Signal Formats (RGB)	fH (kHz)	fV (Hz)	Resolution	Ruggediz	ed Model	Slim-bez	zel Model	Basic	Model	All-in-or	ie Model
			(Active Pixels)	GXD-L65H1	GXD-L52H1	FWD-S47H1	FWD-S42H1	FWD-40LX2F	FWD-32LX2F	KLH-40X1	KLH-W32
VGA-1 (VGA 350)	31.5	70	640 x 350	•	•	•	•	•	•	•	•
640 x 480 @ 60 Hz (VESA STD)	31.5	60	640 x 480	•	•	•	•	•	•	•	•
Mac 13"	35.0	67	640 x 480	•	•	•	•	•	•	•	•
VGA (VGA TEXT)	31.5	70	720 x 400	•	•	•	•	•	•	•	•
800 x 600 @ 60 Hz (VESA STD)	37.9	60	800 x 600	•	•	•	•	•	•	•	•
Mac 16"	49.7	75	832 x 624	•	•	•	•	•	•	•	•
1024 x 768 @ 60 Hz (VESA STD)	48.4	60	1024 x 768	•	•	•	•	•	•	•	•
1024 x 768 @ 75 Hz (VESA STD)	60.0	75	1024 x 768	•	•	•	•	•	•	•	•
1024 x 768 @ 85 Hz (VESA STD)	68.7	85	1024 x 768	•	•	•	•	•	•	•	•
1152 x 864 @ 75 Hz (VESA STD)	67.5	75	1152 x 864	•	•	•	•				
Mac 21"	68.7	75	1152 x 870	•	•	•	•				
1280 x 960 @ 60 Hz (VESA STD)	60.0	60	1280 x 960	•	•	•	•				
1280 x 1024 @ 60 Hz (VESA STD)	64.0	60	1280 x 1024	•	•	•	•	•	•	•	•
1600 x 1200 @ 60 Hz (VESA STD)	75.0	60	1600 x 1200	•	•	•	•				
1920 x 1200 @ 60 Hz (VESA, Reduced Blanking)	74.0	60	1920 x 1200	•	•	•	•				
800 x 600 @ 60 Hz (CVT)	37.4	60	800 x 600	•	•	•	•				
848 x 480 @ 60 Hz (CVT)	29.8	60	848 x 480	•	•	•	•	•	•	•	•
848 x 480 @ 60 Hz (CVT)	29.5	60	848 x 480					•	•	•	•
848 x 480 @ 75 Hz (CVT)	37.7	75	848 x 480	•	•	•	•	•	•	•	•
848 x 480 @ 85 Hz (CVT)	43.0	85	848 x 480	•	•	•	•				
1280 x 720 @ 60 Hz (CVT)	44.8	60	1280 x 720	•	•	•	•				
1280 x 768 @ 60 Hz (CVT)	47.8	60	1280 x 768	•	•	•	•	•	•	•	•
1280 x 768 @ 60 Hz (CVT)	47.4	60	1280 x 768					•	•	•	•
1280 x 768 @ 75 Hz (CVT)	60.3	75	1280 x 768	•	•	•	•				
1280 x 960 @ 60 Hz (CVT)	59.7	60	1280 x 960	•	•	•	•				
1360 x 768 @ 60 Hz (CVT)	47.7	60	1360 x 768	•	•	•	•	•	•	•	•
1360 x 768 @ 60 Hz (CVT)	47.4	60	1360 x 768					•	•	•	•
1024 x 768 @ 60 Hz (CVT)	47.8	60	1024 x 768	•	•	•	•				
1280 x 1024 @ 60 Hz (CVT)	63.7	60	1280 x 1024	•	•	•	•				
1400 x 1050 @ 60 Hz (CVT)	65.3	60	1400 x 1050	•	•	•	•				
1600 x 1200 @ 60 Hz (CVT)	74.5	60	1600 x 1200	•	•	•	•				
1920 x 1080 @ 60 Hz (CVT, Reduced Blanking)	66.6	60	1920 x 1080	•	•	•	•				

For Picture-in-Picture and Picture-and-Picture Functions

■ Ruggedized Type: GXD-L65H1 and GXD-L52H1

		VIE	DEO	HD	15	DVI	HDMI		OP	ION	
		S-Video	Composite	RGB	Component			RGB	Component	HDMI	HD-SDI/SD-SDI
VIDEO	S-Video			•	•	•	•	•	•	•	•
	Composite			•	•	•	•	•	•	•	•
HD 15	RGB	•	•			•	•		•	•	•
	Component	•	•			•	•	•		•	•
	DVI	•	•	•	•			•	•		
н	DMI	•	•	•	•			•	•		

Slim-bezel Type: FWD-S47H1 and FWD-S42H1

		VIC)EO	HD) 15	DVI		OPT	ION	
		S-Video	Composite	RGB	Component	DVI/HDMI*	RGB	Component	HDMI	HD-SDI/SD-SDI
VIDEO	S-Video			•	•	•	•	•	•	•
	Composite			•	•	•	•	•	•	•
HD 15	RGB	•	•			•		•	•	•
	Component	•	•			•	•		•	•
DVI	DVI/HDMI*	•	•	•	•		•	•		

* The display is equipped with a DVI connector to accept video signals from DVI-based devices. This connector can also accept video signals from HDMI-based devices via a DVI-to-HDMI cable, but cannot accept audio signals. The audio signals can be accepted from the analog AUDIO IN connector separately.

■ Basic Type: FWD-40LX2F and FWD-32LX2F

		н	D 15	HDMI 1	HDMI 2		OPTION	11&2	
		RGB	Component	HDMI/DVI*	HDMI/DVI*	RGB	Component	Composite	S-Video
HD 15	RGB			•	•				
	Component			•	•				
HDMI 1	HDMI/DVI*	•	•			•	•	•	•
HDMI 2	HDMI/DVI*	•	•			•	•	•	•
OPTION 1 & 2	RGB			•	•				
	Component			•	•				
	Composite			•	•				
	S-Video			•	•				

* The display is equipped with an HDMI connector to accept video and audio signals from HDMI-based devices. This connector can also accept video signals from DVI-based devices via a DVI-to-HDMI cable.

■ All-in-one Type: KLH-40X1

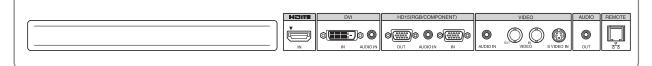
		HD	15	HDMI 1	HDMI 2	VIE)EO
		RGB	Component	HDMI/DVI*	HDMI/DVI*	S-Video	Composite
HD 15	RGB			•	•		
	Component			•	•		
HDMI 1	HDMI/DVI*	•	•			•	•
HDMI 2	HDMI/DVI*	•	•			•	•
VIDEO	S-Video			•	•		
	Composite			•	•		
* The display is equip	pped with an HDMI cor	nnector to accept	video and audio	signals from HDM	/II-based devices.		

This connector can also accept video signals from DVI-based devices via a DVI-to-HDMI cable..

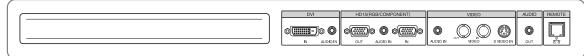
CONNECTORS

Connector Panels of Displays

GXD-L65H1 and GXD-L52H1



FWD-S47H1 and FWD-S42H1



FWD-40LX2F and FWD-32LX2F



KLH-40X1



KLH-W32

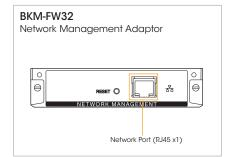
 	H3MI 2		HD 15	AUDIO
]			(iii)	
)	IN	IN	RGB/COMPONENT IN	AUDIO IN

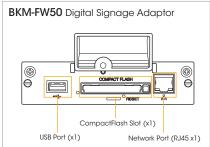
Optional Adaptors

HDMI (x2)



, HD-SDI/SDI In/Out (BNC x2)





OPTIONAL ACCESSORIES



BKM-FW10 Video Input Adaptor KLH-W32



BKM-FW11 Component /RGB Input Adaptor GXD-L65H1 GXD-L52H1 FWD-S47H1 FWD-S42H1 FWD-40LX2F FWD-32LX2F



BKM-FW12 RGB/Component Active Through Adaptor FWD-40LX2F FWD-32LX2F KLH-W32



BKM-FW15 HDMI Input Adaptor GXD-L65H1 GXD-L52H1 FWD-S47H1 FWD-S42H1



BKM-FW16 HD-SDI Input Adaptor GXD-L65H1 GXD-L52H1 FWD-S47H1 FWD-S42H1



BKM-FW21 Monitor Control Adaptor GXD-L65H1 GXD-L52H1 FWD-S47H1 FWD-S42H1



BKM-FW32 Network Management Adaptor FWD-40LX2F FWD-32LX2F



BKM-FW50 Streaming Receiver Adaptor GXD-L65H1 GXD-L52H1 FWD-S47H1 FWD-S42H1 FWD-40LX2F FWD-32LX2F KLH-40X1 KLH-W32



SS-SP32FW Speaker System FWD-32LX2F



VSP-NS7 Digital Signage Player GXD-L65H1 GXD-L52H1 FWD-S47H1 FWD-S42H1 FWD-40LX2F FWD-32LX2F KLH-40X1 KLH-W32



SU-S01 Display Stand FWD-S47H1 FWD-S42H1



SS-SPG02 Speaker System GXD-L65H1 GXD-L52H1 FWD-S47H1 FWD-S42H1



SU-42FW Display Stand FWD-40LX2F



Speaker System FWD-40LX2F



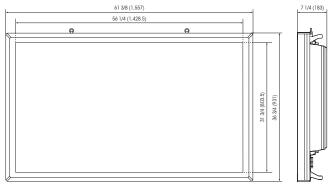
SU-32FW Display Stand FWD-32LX2F

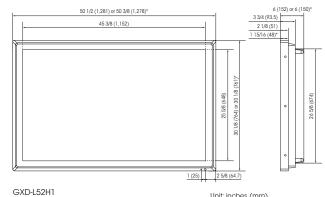
SPECIFICATIONS

		Ruggediz	ed Model					
		GXD-L65H1	GXD-L52H1					
Picture Performa	ince							
.CD Panel	Panel size (diagonal)	64.5-inch*	52-inch*					
	Resolution (H/V)	1920 x 1080	pixels, Full HD					
	Pixel pitch	1/32 x 1/32 inches (0.74 x 0.74 mm)	1/40 x 1/40 inches (0.6 x 0.6 mm)					
	Picture size (H/V)	56 1/4 x 31 3/4 inches (1,428 x 804 mm)	45 1/2 x 25 5/8 inches (1,152 x 648 mm)					
	Panel drive	RGB	10 bit					
	Contrast ratio	2500:1 (typical)	800:1 (typical)					
	Brightness	700 cd/m ² (typical)	500 cd/m ² (typical)					
	Viewing angle**	178° (1	ypical)					
	Response Time	8 ms (typical)	9 ms (typical)					
	Туре	a-Si TFT Activ	e Matrix LCD					
rotection Panel	Light transmittance	Approx. 90%	Approx. 95%					
cceptable signals		Refer to "Preset Video Signals"	and "Preset Computer Signals"					
Color system		NTSC, PAL, PAL-M, PAL	-N, NTSC4.43, PAL60					
ampling rate		13.5 to 162 MHz	13.5 to 140 MHz					
nput and Outpu	ut							
REMOTE	Network port	RJ45 (x1), 10BA	GE-T/100BASE-TX					
UDIO	Audio out	Stereo mini jack (x1), 500	mV rms, high impedance					
/IDEO	S-Video in	Mini DIN 4	4-pin (x1)					
		Y: 1.0 Vp-p ±2 dB, sync n	egative, 75 Ω terminated					
		C: 0.286 (NTSC)/0.3 (PAL) Vp-p ±2	dB, sync negative, 75 Ω terminated					
	Video in/out	BNC (x2), composite video, 1.0 Vp-p ± 2 dB, sync negative, 75 Ω , loop-through (automatic termination)						
	Audio in	Stereo mini jack (x1), 500 mV rms, high impedance						
ID15	Video in/out	D-sub 15-pin, active	through (female, x2)					
RGB/COMPONENT)	Audio in	Stereo mini jack (x1), 500	mV rms, high impedance					
IVI	DVI in	DVI Specification I	Rev. 1.0 compliant					
	Audio in	Stereo mini jack (x1), 500	mV rms, high impedance					
IDMI	HDMI in	HDMI (1	,080p)					
PEAKER	Speaker out (L/R)	Grip connector (x	4), 7W + 7W, 6Ω					
General								
ower requirements		AC 100 to 240 V, 50/60 Hz, 5.5 A (maximum)	AC 100 to 240 V, 50/60 Hz, 4.6 A (maximum)					
ower consumption		430 W (typical)/540 W (maximum)	380 W (typical)/460 W (maximum)					
Dperating temperatu	re	32 to 95°F ((0 to 35 °C)					
storage temperature		14 to 104 °F	(-10 to 40 °C)					
lumidity		20 to 90%, no	condensation					
Dimensions (W/H/D)		Approx. 61 3/8 x 36 3/4 x 7 1/4 inches (1,557 x 931 x 183 mm)	Approx. 50 5/8 x 30 1/8 x 6 inches (1,281 x 764 x 152 mm)					
		(excluding protruding parts)	(excluding protruding parts)					
Veight		Approx. 207.2 lb (94 kg)	Approx. 143 lb 4 3/4oz (65 kg)					
upplied Access	sories							
		AC power cord (1), LAN Cable(1), AC plug holder (2),	AC power cord (1), LAN Cable(1), AC plug holder (2),					
		Remote Commander RM-FW002 (1), Size AA (R6) batteries (2),	Cable holder (8), Remote Commander RM-FW002 (1),					
		Operating instructions (1), Insallation manual for dealers (1)	Size AA (R6) batteries (2), Operating instructions (1)					
Regulation Com	pliance							
Regulation Com	pliance	IEC 60529 IP54, UL60950-1, CSA No.60950-1-03 (c-UL),	IEC 60529 IP30, UL60950-1, CSA No.60950-1-03 (c-UL),					

** Measured at the contrast ratio more than 10:1

Dimensions





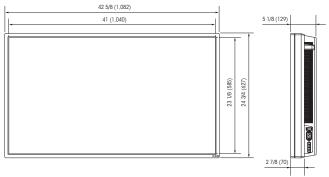
Unit: inches (mm) *Excluding corner protection covers

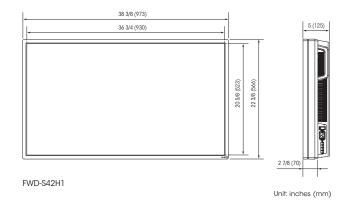
GXD-L65H1

		Slim-bezel Model						
		FWD-S47H1	FWD-S42H1					
Picture Performa	nce							
Panel	Panel size (diagonal)	47-inch*	42-inch*					
	Resolution (H/V)	1920 x 1080 pi	pixels, Full HD					
	Pixel pitch	1/46 x 1/46 inches (0.54 x 0.54 mm)	1/52 x 1/52 inches (0.48 x 0.48 mm)					
	Picture size (H/V)	41 x 23 1/8 inches (1,040 x 585 mm)	36 3/4 x 20 5/8 inches (930 x 523 mm)					
	Panel drive	RGB : 8 bit + FRC (Frame Rate Cont	ol), color number : 1.06 billion					
	Contrast ratio	1000:1 (typical)						
	Brightness	700 cd/m ² (typical)					
	Viewing angle**	178° (typ	ical)					
	Response Time	9 ms (typ	ical)					
	Туре	a-Si TFT Active I	Matrix LCD					
cceptable signals		Refer to "Preset Video Signals" and "Preset Computer Signals"						
Color system		NTSC, PAL, PAL-M, PAL-N, NTSC4.43, PAL60						
ampling rate		13.5 to 16	2 MHz					
nput and Outpu	t							
REMOTE	Network port	RJ45 (x1), 10BASE	T/1 OOBASE-TX					
UDIO	Audio out	Stereo mini jack (x1), 500 m	V rms, high impedance					
/IDEO	S-Video in	Mini DIN 4-r	vin (x1)					
		Y: 1.0 Vp-p \pm 2 dB, sync negative, 75 Ω terminated						
		C: 0.286 (NTSC)/0.3 (PAL) Vp-p ± 2 dB, sync negative, 75 Ω terminated						
	Video in/out	BNC (x2), composite video, 1.0 Vp-p \pm 2 dB, sync negative, 75 Ω , loop-through (automatic termination)						
	Audio in	Stereo mini jack (x1), 500 mV rms, high impedance						
D15	Video in/out	D-sub 15-pin (f	emale, x2)					
RGB/COMPONENT)	Audio in	Stereo mini jack (x1), 500 m	V rms, high impedance					
VI	DVI in	DVI (x1), DVI Specification Rev. 1.0 compliant/HDN	II (available by using a DVI-to-HDMI cable)***					
	Audio in	Stereo mini jack (x1), 500 m	V rms, high impedance					
SPEAKER	Speaker out (L/R)	Grip connector (x4)	, 7W + 7W, 6Ω					
General								
Power requirements		AC 100 to 240 V, 50/60 Hz, 3.3 A (maximum)	AC 100 to 240 V, 50/60 Hz, 2.9 A (maximum)					
Power consumption		240W (typical) / 320W (maximum)	210 W (typical) / 280 (maximum)					
Operating temperature	e	32 to 95 °F (0	to 35 °C)					
Storage temperature		14 to 104 °F (-1	0 to 40 °C)					
łumidity		20 to 90%, no co	ondensation					
Dimensions (W/H/D)		42 5/8 x 24 3/4 x 5 1/8 inches (1082 x 627 x 129 mm)	38 3/8 x 22 3/8 x 5 inches (973 x 566 x 125 mm					
Veight		Approx. 67 lb 2 oz (30.5 Kg)	Approx. 56 lb 2 oz (25.5 Kg)					
Supplied Access	ories							
		LAN cable (1), Remote Commander RM-FW002 (1),						
		Size AA (R6) batteries (2), Operating instructions (1)						
Regulation Com	pliance							
		UL60950-1, CSA No.60950-1-03 (c-UL), FCC Class	B, IC Class B, EN 60950-1 (NEMKO), CE, C-Tick					

Viewable area, measured diagonally.
 Measured at the contrast ratio more than 10:1.
 *** Audio signals are not supported.

Dimensions



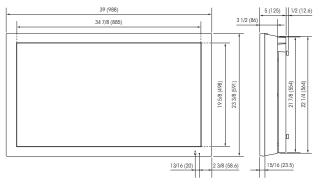


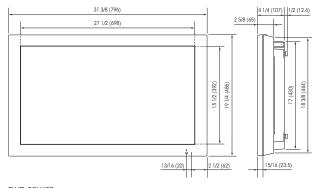
SPECIFICATIONS

		Basic	Model					
		FWD-40LX2F	FWD-32LX2F					
Picture Perform	ance							
anel	Panel size (diagonal)	40-inch*	32-inch*					
	Resolution (H/V)	1,366 x 768	pixels, WXGA					
	Pixel pitch	1/40 x 1/40 inches (0.6 x 0.6 mm)	1/50 x 1/50 inches (0.5 x 0.5 mm)					
	Picture size (H/V)	34 7/8 x 19 5/8 inches (885 x 498 mm)	27 1/2 x 15 1/2 inches (698 x 392 mm)					
	Panel drive	RGB: 8 bit						
	Contrast ratio	1300 : 1	(typical)					
	Brightness	500 cd/m	² (typical)					
	Viewing angle	178° (lypical)					
	Response Time	8 ms (lypical)					
	Туре	a-Si TFT Activ	e Matrix LCD					
cceptable signals		Refer to "Preset Video Signals"	and "Preset Computer Signals"					
olor system		NTSC, PAL, SECAM, PAL-M	, PAL-N, NTSC4.43, PAL60					
ampling rate		13.5 to	140 MHz					
nput and Outp	put**							
UDIO	Common audio in	Stereo mini jack (x1), 500	mV rms, high impedance					
D15	RGB/Component in	D-sub 15-pir	(female, x1)					
DMI 1/HDMI 2	HDMI in	HDMI (x2)/DVI (available by	using an HDMI-to-DVI cable)					
ONTROL S	Control S in/out	Mini ja	ck (x2)					
EMOTE	RS-232C	D-sub 9-pin (x1)						
IDEO	S-Video in	Mini DIN 4-pin (x1)						
		Y: 1.0 Vp-p ± 2 dB, sync negative, 75 Ω terminated						
		C: 0.286 (NTSC)/0.3 (PAL) Vp-p ± 2 dB, sync negative, 75 Ω terminated						
	S-Video out	Mini DIN 4-pin (:	(1), loop-through					
	Video in	BNC (x1), composite video, 1.0	Vp-p ±2 dB, sync negative, 75 Ω					
	Video out	BNC (x1), lo	pop-through					
	Audio in (L/R)	Pin jack (x2), 500 mV	rms, high impedance					
PEAKER	Speaker out (L/R)	Grip connector (x4), 7 W + 7 W, ac	equate load impedance: 6 to 16 Ω					
eneral								
ower requirement	S	AC 100 to 240 V, 50/60 Hz, 2.3 A	AC 100 to 240 V, 50/60 Hz, 1.3 A					
ower consumptior	l	200 W	120 W					
perating temperat	lure	32 to 95 °F	(0 to 35 °C)					
torage temperatur	re	14 to 104 °F	(-10 to 40 °C)					
lumidity		20 to 90%, no	condensation					
Dimensions (W/H/E))	39 x 23 3/8 x 5 inches (988 x 591 x 125 mm)	31 3/8 x 19 1/4 x 4 1/4 inches (796 x 486 x 107 mm)					
Veight		Approx. 55 lb 2 oz (25.0 kg)	Approx. 35 lb 5 oz (16.0 kg)					
upplied Acce	ssories							
		AC power cord (1), AC plug holder (2), Cable holder (4),	AC power cord (1), AC plug holder (2), Cable holder (6),					
		HD15-component cable (1), BNC-RCA adaptor (1),	HD15-component cable (1), BNC-RCA adaptor (1),					
		Remote Commander RM-FW001 (1), Size AA (R6) batteries (2),	Remote Commander RM-FW001 (1), Size AA (R6) batteries (2)					
		Operating instructions (1)	Operating instructions (1)					
egulation Co	mpliance							
-	•	UL60950-1, CSA No.60950-1-03 (c-UL). FCC Cla	ss B, IC Class B, EN 60950-1 (NEMKO), CE, C-Tick					

* Viewable area, measured diagonally. ** A BKM-FW10 Video Input Adaptor and a monitor control adaptor are pre-installed in the display's optional adaptor slots.

Dimensions





FWD-32LX2F

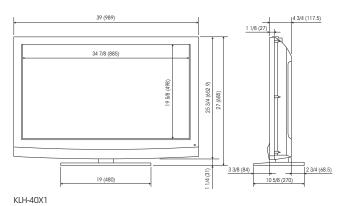
Unit: inches (mm)

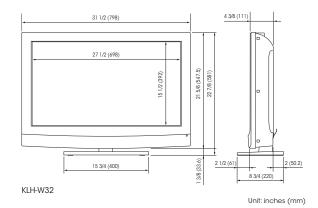
FWD-40LX2F

		All-in-one Model	
		KLH-40X1	KLH-W32
icture Perform	ance		
Panel	Panel size (diagonal)	40-inch*	32-inch*
	Resolution (H/V)	1,366 x 768 pixels, WXGA	
	Pixel pitch	1/40 x 1/40 inches (0.6 x 0.6 mm)	1/32 x 1/32 inches (0.51 x 0.51 mm)
	Picture size (H/V)	34 7/8 x 19 5/8 inches (885 x 498 mm)	27 1/2 x 15 1/2 inches (698 x 392 mm)
	Panel drive	RGB 8 bit	RGB 8 bit
	Contrast ratio	1300:1 (typical)	
	Brightness	500 cd/m2 (typical)	
	Viewing angle**	178° (typical)	
	Response Time	8 ms (typical)	
	Туре	a-Si TFT Active Matrix LCD	
Acceptable signals		Refer to "Preset Video Signals" and "Preset Computer Signals"	
Color system		NTSC, PAL, SECAM, PAL-M, PAL-N, NTSC4.43, PAL60	
Sampling rate		13.5 to 140 MHz	
nput and Outp	ut		
UDIO	Common audio in	Stereo mini jack (x1), 500 mV rms, high impedance	
D15	RGB/Component in	D-sub 15-pin (female, x1)	
DMI 1/HDMI 2	HDMI in	HDMI (x2)/DVI (available by using an HDMI-to-DVI cable)	
VIDEO	S-Video in	Mini DIN 4-pin (x1)	,
		Y: 1.0 Vp-p ± 2 dB, sync negative, 75 Ω terminated	
		C: 0.286 (NTSC)/ 0.3 (PAL) Vp-p ±2 dB, sync negative, 75 Ω terminated	
	Video in	RCA pin jack (x1), composite video, 1.0 Vp-p ± 2 dB, sync negative, 75 Ω	
	Audio in (L/R)	Pin jack (x2), 500 mV rms, high impedance	
EMOTE	RS-232C	D-sub 9-pin (x1)	
ONTROL S	Control S out	Mini jack (x1)	
peaker			
peaker output	Built-in speaker	Stereo Model, 10 W + 10 W, adequate load impedance: 8 to 16 Ω	10 W + 10 W, adequate load impedance: 6 to 16 Ω
Seneral			
Power requirements		AC 90 to 264 V, 50/60 Hz, 2.3 A	AC 100 to 240 V, 50/60 Hz, 1.3 A
ower consumption		220 W	120 W
Operating temperature		32 to 95 °F	(0 to 35 °C)
Storage temperature		-4 to 140 °F (-20 to 60 °C)	14 to 104 °F (-10 to 40 °C)
Humidity		20 to 90%, no condensation	
Dimensions (W/H/D)		39 x 27 x 10 5/8 inches (989 x 685 x 270 mm)	31 1/2 x 22 7/8 x 8 3/4 inches (798 x 581 x 220 mm)
	,	(excluding protruding parts)	(excluding protruding parts)
Veight		Approx. 61 lb 12 oz (28.0 kg)	Approx. 36 lb 10oz (16.6 kg)
upplied Acces	sories		
		AC power cord (1), Cable holder (1), HD15-component cable,	AC power cord (1), Cable holder (1), Remote Commander RM-YAOO4 (1)
		Remote Commander RM-FW001 (1), Size AA (R6) batteries (2),	Size AA (RO2) batteries (2), Operating instructions (1)
		Operating instructions (1)	(1)
Regulation Con	npliance		· · · · · · · · · · · · · · · · · · ·
5	1		ss B, IC Class B, EN 60950-1 (NEMKO), CE, C-Tick

* Viewable area, measured diagonally. ** Measured at the contrast ratio more than 10:1.

Dimensions





SONY

Sony Electronics Inc. 1 Sony Drive Park Ridge, NJ 07656 sony.com/LCDdisplays

DI-0165A (MK10503V2)

©2009 Sony Electronics Inc. All rights reserved. Reproduction in whole or in part without permission is prohibited. Features and specifications are subject to change without notice. All non-metric weights and measurements are approximate. Sony is a trademark of Sony. SRS WOW and (•) symbol are registered trademarks of SRS Labs, Inc. BBE and BBE symbol are registered trademarks of BBE Sound Inc. HDMI, the HDMI logo, and High-Definition Multimedia Interface are trademarks or registered trademarks of HDMI Licensing LLC. All other trademarks are the property of their respective owners. Printed in USA (4/09)