Contents lists available at ScienceDirect

# Journal of Ethnopharmacology

journal homepage: www.elsevier.com/locate/jethpharm



# Ethnoveterinary knowledge in pastoral Karamoja, Uganda

J.T. Gradé a,b,\*, John R.S. Tabuti c, Patrick Van Damme a

- <sup>a</sup> Laboratory of Tropical and Subtropical Agronomy and Ethnobotany, Ghent University, 653 Coupure links, B-9000 Gent, Belgium
- <sup>b</sup> Karamoja Christian Ethnoveterinary Program, P.O. Box 22, Moroto, Uganda
- <sup>c</sup> Institute of Environment and Natural Resources, Makerere University, P.O. Box 7062, Kampala, Uganda

#### ARTICLE INFO

Article history: Received 16 September 2008 Received in revised form 3 January 2009 Accepted 4 January 2009 Available online 9 January 2009

Keywords: Ethnic groups Ethnobotany Ethnoveterinary knowledge Pastoralists Pharmacopoeia Traditional medicine

#### ABSTRACT

Ethnopharmacological relevance: The people of Karamoja of northern Uganda chiefly rely on ethnoveterinary knowledge (EVK) to control common livestock health problems. In spite of cattle's central role in Karamojong culture and livelihoods, there has been no systematic recording of their ethnoveterinary plant-based cures to date.

Aim of study: To document the remedies used to treat livestock diseases, their preparation and administration.

*Methods*: Data were collected using semi-structured interviews, guided questionnaires, group discussions, direct observations and collection trips.

Results: We present information on 209 plant species and 18 non-plant materials. Plant species are distributed over 116 genera and 54 families. The most common medicinal use was treatment against anaplasmosis. Balanites aegyptiacus, Carissa spinarum, Warburgia salutaris and Harrisonia abyssinica had the most uses of all species. All different plant parts were used; bark and underground parts were exploited more frequently than other plant parts. Most remedies listed used a single ingredient, typically soaked in water; only 12.8% remedies used multiple plants. The route of administration was primarily oral followed by topical applications. Almost all plants are collected from the wild; none of the few cultivated plants used had been planted for medicinal purposes.

*Conclusions*: The pastoralists in the study site possess a wealth of EVK which they use to maintain animal health. Their rich knowledge and high diversity of plants were recorded here for the first time.

© 2009 Elsevier Ireland Ltd. All rights reserved.

#### 1. Introduction

Livestock rearing is a key economic activity in Uganda, representing 7.5% of the Gross Domestic Product (World Bank, 2008). Highest livestock numbers are found in the cattle corridor which extends diagonally across Uganda, from the pastoralist Ankole area in the southwest, touching Rwanda and Tanzania, to the Karamoja region bordering Sudan and Kenya in the northeast. The cattle corridor inhabitants' (Banyankole, Iteso and Karamojong) primary income is from livestock. However, Karamojong, even have cattle at their centre, culturally and socially. Not only are cattle important monetarily, but also the people's very self-worth and existence is linked to livestock ownership. In fact, the Karamoja districts are

including even more sheep and goats than people (MAAIF, 2003). The Karamojong and other closely related ethnic groups within the (socio-cultural) Karamojong cluster (Gulliver, 1952), found in the semi-arid area of northeast Uganda, southeast Sudan, northwest Kenya, and southwest Ethiopia, still practice a transhumant (semi-nomadic) lifestyle. Men and their livestock become seasonal nomads in search of grazing areas during the long annual intense hot and dry season (October–May). This often stretches into drought back at the home manyatta (semi-permanent family housing units) where the women, children and elders remain during transhumant periods. External contacts and influences in Karamoja are minimal and 99% of the population exclusively rely on traditional health practices for themselves and their livestock (Gradé et al., 2007).

the only ones in Uganda where there are more cattle than people,

The Karamojong appear marginalized due to: (1) limited access to and use of allopathic livestock medicines; (2) poor veterinary service provider coverage; (3) high uncontrolled levels of both endemic and epidemic diseases; and (4) negligible economic development (Uganda Bureau of Statistics, 2002). This fosters pastoralists' long term and continued reliance on traditional animal health care practices or ethnoveterinary knowledge (EVK). EVK

E-mail address: jeangrade@yahoo.com (J.T. Gradé).

Abbreviations: APG II, Angiosperm Phylogeny Group; ECF, east coast fever; EVK, ethnoveterinary knowledge; KACHEP, Karamoja Christian Ethnoveterinary Program; NGO, non-governmental organization; TK, traditional knowledge.

<sup>\*</sup> Corresponding author at: Laboratory of Tropical and Subtropical Agronomy and Ethnobotany, Ghent University, 653 Coupure links, B-9000 Gent, Belgium. Tel.: +32 9 264 6090; fax: +32 9 264 6241.

covers everything traditionally known and done to keep animals healthy and productive or 'happy', as healer-shepherdesses of the Tzotzil Maya of Mexico say (Mathias and McCorkle, 2004). By far the most-studied element of EVK has been that of medicinal plants.

The reliance on EVK is reinforced by the strong dependence on livestock for livelihood and richness in both cultural history and biodiversity (Muhereza and Otim, 2002; Nanyunja and Baguma, 2005). As a consequence, Karamoja has virtually no alternatives to local medicines for livestock and human health. Their human health statistics however are considerably better than those of neighbouring Kitgum district—this suggests they have great aptitude in using indigenous health systems (Oxfam, 2001). However, rapidly decreasing trends in both Karamojong medicinal plant biodiversity and sources of income over the last 50 years were observed by Nanyunja and Baguma (2005).

Ethnoveterinary knowledge, like other traditional knowledge (TK), is passed on by word of mouth. Therefore, EVK is prone to fragmentation (Yineger et al., 2007); particularly in Karamoja where its language was first transcribed ca. 1950. As in other parts of the world, this EVK is thought to be disappearing at an alarming rate. Despite the centrality of cattle and the almost 100% reliance on EVK in Karamoja, there has been no systematic recording of veterinary cures in Karamoja to date, or even in the entire Karamojong cluster. We encountered only one article for the cluster that was written almost 30 years ago about the closely related Turkana of Kenya (Morgan, 1981).

The aim of this study was to document the indigenous veterinary knowledge of south and central Karamoja in Uganda. The study objectives were to document the remedies used to treat the known livestock diseases and other animal husbandry indications, highlighting their preparation, processing and administration.

### 2. Materials and methods

#### 2.1. Study site

The region of Karamoja is located between  $1^{\circ}30' - 4^{\circ}N$  and  $33^{\circ}30' - 35^{\circ}E$ . However, the majority of our data comes from the area between  $1^{\circ}50' - 2^{\circ}40'N$  and  $34^{\circ}15' - 34^{\circ}55'E$ . Mean annual rainfall ranges from 100 to 625 mm, with the higher amounts in the surrounding mountain ranges. Daily temperatures average  $30-35^{\circ}C$ . The region has a semi-arid to arid agroecological environment and is prone to cyclical droughts that may last 5-15 months. The terrain is flat grassland with a few scattered thorn bushes and trees, except along the seasonal rivers, where thickets and patches of gallery forests are found. The plains are punctuated by a triangle of three extinct  $3000 \, \text{m}$  volcanoes each about  $100 \, \text{km}$  apart from another, supporting dry montane forests (Thomas, 1943; Weatherby, 1988).

Thomas (1943) described the vegetation of Karamoja as consisting of *Acacia–Combretum–Terminalia* species associations, with a grass layer of *Hyparrhenia*, *Setaria*, *Themeda*, *Chrysopogon* and *Sporobolus* species.

The total population of the Karamoja region in Uganda is around 935,000 (UBOS, 2002). The region contains five distinct Nilotic peoples in the plains and two small Kuliak groups (Tepeth and Ik) found along the mountains (Gulliver, 1952). Karamojong is used as a generic term for the dominant plains Nilotes of Karamoja: Dodoth, Jie, and Karimojong. The Karimojong are further divided into Bokora, Matheniko and Pian ethnic groups. Our survey covered communities in administrative units of Bokora and Pian counties, named after the main ethnic group inhabitants; however other clans reside within some counties.

Bokora county population is estimated at 95,000, while Pian has around 38,000 people (UBOS, 2002). Tepeth population was last

estimated to be 4000 (Weatherby, 1988). However, the Tepeth population is thinly spread around the mountains not just in Bokora county, but also in Checkwii and Matheniko counties. We therefore estimate Bokora people to be 88,000 and Tepeth total to be 10,000. All these groups share a transhumant agro-pastoral lifestyle. The Bokora and Pian ethnic groups share the same eastern Nilotic language, i.e. Ngakarimojong, with slight tonal differences. However, due to reciprocal armed cattle rustling, there are strong cultural taboos against sharing livestock information between clans (Mirzeler and Young, 2000). The Tepeth, also known as Sor, live on the three volcanic mountains described above. They have their own language (Ngitepes), unintelligible to Pian and Bokora, although most Tepeth also learn and practice Ngakarimojong. Whereas the plains people are fiercer, taller and live in huts, the Tepeth are less aggressive and many still sleep in caves (Weatherby, 1988; Gradé personal observations).

The above pastoralists of Karamoja rely almost entirely on livestock for survival and cultural events. They are semi-nomadic and have minimal formal health care infrastructure for livestock; there is only one veterinarian per 90,000 livestock (Gradé et al., 2008a). Culturally, people rarely disclose the true number of animals they own, so even this low ratio may be overestimated.

#### 2.2. Data collection and analysis

Data for this project were collected from May 1998 to August 2005 by the first author. Data were collected using semi-structured interviews with pastoralists. These were complemented with 250-guided questionnaires in face to face interviews: 75 group discussions, direct observations, and collection trips with key informants (walk-in-the-woods) (see Martin, 1995; Phillips and Gentry, 1993; Thomas et al., 2007). Additional data were compiled from personal observations. Data collected included plants and other materials used to treat livestock ailments, disease terminology; vernacular names of the plant species together with other use purposes, and methods of drug preparation. Because most species were encountered more than once, their uses were discussed repeatedly with several informants from one or more areas allowing corroboration and expanding the list of unique preparations. Indigenous disease terminology was matched with informants' descriptions and that of veterinary extension workers. The first author, a confirmed and experienced veterinarian, further verified disease jargon via physical examination. Both indigenous and scientific terms were compiled. Together with key informants, we collected vouchers of plant species mentioned by respondents. Plants were authenticated according to Flora of Tropical East Africa by either Nairobi National Museum in Kenya (1998-2000) or Makerere University in Uganda (2000-2005). Nomenclature follows APG II format (Angiosperm Phylogeny Group, 2003). Vouchers are kept at Makerere herbarium in Kampala and the community herbarium located at partner NGO, KACHEP, in Nabilatuk, Karamoja. Data were entered into Microsoft Excel spread sheets and further managed with frequency tables in SPSS 15.

# 3. Results

#### 3.1. The plants and their medical application

The informants from Karamoja provided information on 209 plant species and 18 non-plant materials (Appendix A). Identified species were distributed over 116 genera and 54 families. Trees were the most commonly used growth form, followed by herbs, then shrubs, distantly liana and vines. Fabaceae was the best-represented family, having 39 species (Fig. 1). It was also the most commonly used: it had 48 different indications for use and Fabaceae

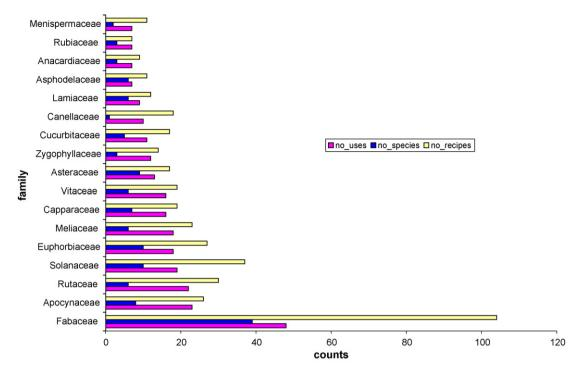


Fig. 1. Most common plant families used for EVK mentioned by respondents.

were ingredients in 104 EVK recipes. Other species-rich families include: Euphorbiaceae and Solanaceae (10 spp.), Asteraceae (9 spp.), Apocynaceae (8 spp.) and Capparaceae (7 spp.).

The most abundant genus was *Acacia*, 16 species; *Solanum* had six species, whereas *Albizia* and *Euphorbia* each had four. Analysis of ethnobotanical data revealed that *Carissa spinarum* (syn. *Carissa edulis*) (Apocynaceae) had the most uses of all species (12); the next most useful species were *Balanites aegyptiacus* (Zygophyllaceae) with 11, whereas *Warburgia salutaris* (Canellaceae) (syn. *Warburgia ugandensis*) and *Harrisonia abyssinica* (Rutaceae) both had 10 uses (Table 1). Note that the plant authors' names are not included in the text, but may be found in the tables and a complete list in Appendix A. One non-plant remedy was used to treat 11 different ailments, ABALANGIT, identified as coral reef (CaCO<sub>3</sub>), a sediment rock formed by deposition of material over time (personal communication Godwin Erima; Institute of Environment and Natural Resources, Makerere University).

There were 130 separate Karamojong EVK uses listed. The most common indication was against anaplasmosis, for which 29 species were reported (Fig. 2). Anaplasmosis is a tick-borne blood parasite, as are the fifth and sixth most common uses, theileriosis (ECF) and heartwater, respectively.

**Table 1**Most common species reported by respondents for Karamoja EVK.

Remedy	Family	Number of uses
Carissa spinarum L.	Apocynaceae	12
Balanites aegyptiacus Delile	Zygophyllaceae	11
Harrisonia abyssinica Oliv.	Rutaceae	10
Warburgia salutaris (Bertol.f.) Chiov.	Canellaceae	10
Azadirachta indica A. Juss.	Meliaceae	9
Euphorbia bongensis Kotschy & Peyr.	Euphorbiaceae	9
Solanum incanum L.	Solanaceae	9
Albizia amara (Roxb.) Boivin. spp. sericocephala (Benth.) Brenan	Fabaceae	8
Capparis sp.	Capparaceae	7
Chasmanthera dependens Hochst.	Menispermaceae	7
Cissus quadrangularis L.	Vitaceae	7
Zanthoxylum chalybeum Engl.	Rutaceae	7

Respondents from Bokora mentioned the highest number of EVK recipes, 383; respondents from Pian mentioned 194 and the Tepeth 112. Some of these citations overlap. Rarely would ethnic groups disagree with the particular plant use and occasionally, preparation. However, there was one plant on which people from different communities heavily disagreed: *Coccinia adoensis* (Cucurbitaceae), EDALDALKISIN, whose dangling, red fruits, locally named after the old mothers heavily-nursed breasts, are considered edible by one group, yet poisonous by another.

#### 3.2. Plant parts used, preparation and administration

The most commonly used parts are bark (26.8%), underground organs (roots and tubers) (24.3), leaves (19.2) and fruit (13.7) (Fig. 3). Some preparations call for only one part whereas others allow for more. Plants used for medicine are usually processed fresh. Plant parts are commonly lightly crushed. If the preparation includes drying, it is done in the shade whereby the material is subsequently ground into powder. Crushing and grinding is done with two rocks. These grinding stones are used for the processing of food also—the exception being for producing costly and pungent oil from mature *Azadirachta indica* (Meliaceae) seeds or crushing *Nicotiana tabacum* (Solanaceae) leaves into the precious ETABA snuff; these have their own specific grinding stone. For *Azadirachta indica*, both rocks are flat and hard, so that they will not splinter or produce shards which would soak up oil. The pounding rock for making snuff must be round, smooth and white, able to fit into the hand comfortably.

Medicines are rarely stored, except for purchased strips of *Warburgia salutaris* bark or the finely crushed bark of *Albizia anthelmintica* (Fabaceae), whose powder, if stored, will be used within the month, occasionally carried to the kraals to deworm an entire flock. Likewise, *Chasmanthera dependens* (Menispermaceae) tubers may be dried and stored as powder for anaplasmosis.

Most listed remedies used a single plant ingredient (87.2%), typically soaked in water; only 12.8% of recipes were preparations that used more than one plant. Occasionally, a plant was used in combination with a non-plant ingredient, i.e. CaCO<sub>3</sub>, milk, butter, yogurt, oil, blood, urine, or salt. As noted above, CaCO<sub>3</sub> was

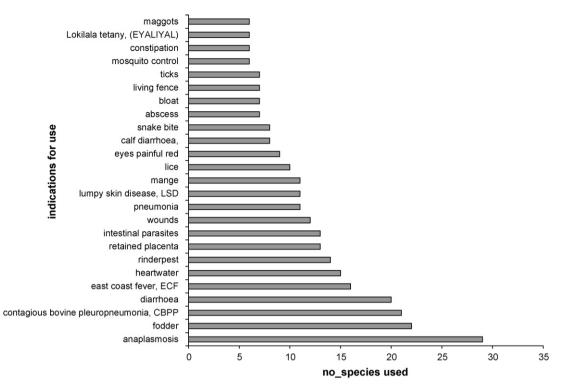


Fig. 2. Most common use indications and number of species reportedly used for animals.

the most common. Cold water extraction was by far the most common preparation used. The route of administration of the remedies was primarily oral (63.3%), followed by topical applications (27%) whereas others were applied on the eye or in the ear, nose or injected. Only 4.3% of the remedies employed more than one route. The dosage was usually dependent on the species and their age/weight.

# 3.3. Market availability and collection patterns of medicinal plants

Several remedies are sold. The bark of *Warburgia salutaris* is frequently available at one trading centre near one of the two moun-

tains where it grows in the wild, sold only by one old man at the time of this study. A few respondents in 1998 claimed *Neorautanenia mitis* (Fabaceae) tubers are sporadically available, used to kill external parasites, although we never witnessed it in the market during the entire study period. However, some multi-use remedies are widely available at weekly markets and sometimes sold in shops; the most common non-plant remedy, i.e. ABALONGIT, CaCO<sub>3</sub>, *Tamarindus indica* (Fabaceae) fruits and a value-added snuff form of prepared *Nicotiana tabacum* leaves, called ETABA. However, *Warburgia salutaris* is the only medicinal remedy marketed whose sole sales' appeal is for medicine (animal and human), but no other domestic use. Furthermore, the only medicinal plants cultivated or encouraged to grow at the homestead were dual-purpose plants,

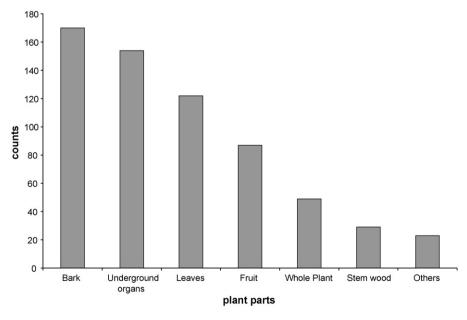


Fig. 3. Plant parts used in Karamojong EVK.

like tobacco or pumpkin. Therefore almost all remedies are collected from the wild in Karamoja.

#### 3.4. Vernacular nomenclature of EVK treatments

Informants had at least one vernacular name for almost all (99.6%) of the plant species except for one, Commelina simplex (Commelinaceae), whose leaves were cooked for food. One hundred percent of the non-plant materials had a local name. The Karamojong plant names were 87% specific to one species, that is, only 24 vernacular-named plants referred to more than one botanical species. Ecucukwa had five vouchers, two were fully identified, Aloe dawei and Aloe tweediae (Aloaceae), but three other vouchers were only identified to genus level. Similarly, ETULELO (sodom's apple) had four vouchers; three were identified to species level, and one voucher was simply identified as Solanum sp. However, ELIGOI had its four vouchers spread over three families (Apocynaceae, Asteraceae and Euphorbiaceae).

Alternatively, seven botanical species had two different Karamojong names. For example, *Warburgia salutaris* is called Abwach by the Bokora and Matheniko; however, Pian and Tepeth people tend to call it Emukwa. Likewise, *Acacia tortilis* (Fabaceae) has two vernacular names, Etir when it is a young tree, and Ewoi, which means tall, when it is a mature tree, over a few meters and the thorns and tree shape have changed. Most informants, however, are aware that it is the same tree.

#### 4. Discussion

#### 4.1. The plants and their medical application

This study revealed that ethnoveterinary medical practitioners residing in central and south Karamoja have a rich knowledge of livestock husbandry, especially disease and treatments. They reported a wide diversity of plant species, 209 used in the treatment of 130 different EVK uses, primarily livestock ailments. This high level of traditional knowledge (TK) held by the Karimojong may be related to their secluded lifestyle. Communities that are highly cut off from the main population centres are usually forced to depend on their TK and natural resources for healthcare (Somnasang and Moreno-Black, 2000). This TK appears to be very important for the livelihoods of the Karamojong whose way of life depends on cattle (Gradé et al., 2008a). In Karamoja, traditional medicines are the only readily available form of treatment for livestock (personal communication Inangolet Francis, government veterinary officer, Bokora). The evaluation of traditional medicines and associated TK from Karamoja may provide important bio-prospecting leads for the development of new allopathic medicines in the livestock sector. This important TK, which has been left largely undocumented, is threatened and appears to be declining everywhere in Uganda and the world (Tabuti et al., 2003b). We believe Karamoja may not escape this global trend and that this knowledge must be con-

The development of allopathic medicines requires assessment of these EVK medicines for effectiveness and safety. It is not possible to validate all remedies reported here. We should start with a few, chosen from those with potential impact, i.e. based on market potential, indigenous worth and their ability to control disease. That is, those plants which have a long history of use within the community (van Wyk and Wink, 2004), are used to treat many diseases, are sold in the market, or are stored at household level.

Species with a long history of use or wide usage in Karamoja include *Warburgia salutaris*, *Balanites aegyptiacus*, *Carissa spinarum* and *Harrisonia abyssinica*, furthermore *Warburgia salutaris* and *Albizia anthelmintica* have a local sales' appeal. *Warburgia salu-*

taris' importance and use have been documented in other cultures. According to Njoroge and Bussmann (2007), Warburgia salutaris is very important among Kenyan Kikuyu farmers' cattle treatments. Additionally, Kuglerova et al. (2007), showed that its bark, collected from Karamoja, had antimicrobial activity and strong anti-oxidative properties, exhibiting high potential for disease control. Albizia anthelmintica was shown to be efficacious against gastrointestinal parasites in dose determination studies in Karamojong field conditions (Gradé et al., 2008b).

Additional bio-prospecting studies may look at treatments against tick-borne diseases, as well as those against ticks directly. These diseases, anaplasmosis, theileriosis (ECF) and heartwater, are the most commonly treated ailments in Karamoja. Tabuti et al. (2003b) likewise found 73.5% of treatments in their study are against ECF. Tick-borne diseases not only cause high morbidity/mortality and are difficult to treat with allopathic medicines, but often cattle present mixed infections of both ECF and anaplasmosis. Therefore, traditional remedies against tick-borne disease have great market potential. Furthermore, it would be prudent to investigate remedies that attack ticks directly to aid in prevention. The most commonly mentioned anti-tick plant in this study was Neorautanenia mitis. The primary author, together with registered healers, has tested Neorautanenia mitis efficacy against both lice and ticks with positive effect (unpublished data) and a few healers have planted tubers at their homesteads.

Fabaceae family is the most commonly used and species-rich in this study, followed by Solanaceae (Fig. 1). Other Ugandan ethnobotanical studies (Okello and Ssegawa, 2007; Tabuti et al., 2003a,b) likewise had Fabaceae as the most common family, although their observations took place in areas that had different flora and lifestyles. Fabaceae was also the most common family in Wondimu et al.'s (2007) study in the nearby semi-arid Arsi Zone in Ethiopia, followed by Solanaceae and Euphorbiaceae. Fabaceae is also one of the most plentiful families according to the 'rare' and 'dated' vegetation studies in which Karamoja has been considered (Thomas, 1943; Wilson, 1962). Even though Fabaceae had more uses than other families, only one of its species was among the most useful plants (Table 1) in our study. Here, Fabaceae has very few medicinal species relative to its size as in other investigations (see Moerman and Estabrook, 2003).

## 4.2. Plant parts used, preparation and administration

The Karamojong employ commonly used methods of medicine preparation and administration, such as water extractions that are then given orally, similar to other African cultures (Bussman, 2006; Magassouba et al., 2007; Wondimu et al., 2007; Yineger et al., 2007; Jeruto et al., 2008; Kone and Atindehou, 2008).

This study uses a majority of mono-preparations, as is the case in a few cultures (Bussman, 2006; Jeruto et al., 2008; Kone and Atindehou, 2008). In contrast, other cultures usually use mixtures of herbal medicines for treatments (Abebe and Ayehu, 1993; Erdelen et al., 1999; Tabuti et al., 2003a, b; Okello and Ssegawa, 2007; Wondimu et al., 2007; Yineger et al., 2007; Kone and Atindehou, 2008). This means that traditional Karamojong medical practitioners, resembling allopathic medicine practitioners, use both precise, 'rifle' treatments (single remedy) and shotgun (mixed) remedies. However, precise treatment protocols are most commonly used in Karamoja. This may indicate that Karamojong may possess either more confidence or deeper EVK than those cultures that use mixtures. This is observed in classical Hahnemann homeopathy, where the highly trained and experienced practitioner carefully selects only one specific remedy whereas less trained individuals more typically use the 'shot gun' approach and combine multiple remedies until their skills develop. This multiple treatment protocol is likewise used in allopathic medical

disciplines that are not well-mapped out or fully understood, like that of brain disorders or psychotherapy.

# 4.3. Collection patterns and market availability of medicinal plants

Collection patterns among the Karimojong are similar to those in other areas: they harvest bark and stem, and also collect from the wild (Asfaw and Nigatu, 1995; Asfaw, 1997; Bussman, 2006; Hamilton, 2004; Giday et al., 2003; Tabuti et al., 2003a, b; Okello and Ssegawa, 2007; Yineger et al., 2007; Wondimu et al., 2007). Harvesting of bark and stem wood from woody species may result in the death of individual species (Cunningham, 1991; Hamilton, 2004). In our study, bark and roots were the most commonly used parts. As many chemicals are found in bark and roots, the Karamojong choice is correct from a plant physiology perspective. However, not all harvesters are careful to remove bark in such a way that the tree is not damaged. Therefore, efforts to encourage sustainable harvesting are warranted, through species specific strategies of bark removal and perhaps plant part substitution (Delvaux et al., in press; Zschocke et al., 2000).

Similarly, the harvesting of species from the wild is not sustainable because such species face numerous threats chief among which are unsustainable harvesting practices and intensities (Hamilton, 2004). Pragmatic initiatives should be worked out to cultivate some of these species for their protection and availability. Local NGOs, like KACHEP, have a role to play here. An opportunity exists in that some traditional medicine practitioners cultivate or protect some dual-purpose medicinal plants at their homesteads (Gradé et al., 2008c). Neorautanenia mitis is one such species where tubers are transplanted by a few healers near their homes. KACHEP, together with registered healers and the primary author, tested Neorautanenia mitis against external parasites, with positive effect.

Some of these medicinal plants and other material are sold in the local market. The remedies available at the market are *Warburgia salutaris*, *Tamarindus indica*, *Nicotiana tabacum* and ABALONGIT, CaCO<sub>3</sub>. These species provide opportunities for income generation as they are already sold and thus have a market. Additionally, *Albizia anthelmintica* has a market as pastoralists frequently store in large amounts, and it has proved to be efficacious in dose determination studies in Karamojong field conditions (Gradé et al., 2008b).

#### 4.4. Vernacular nomenclature of EVK treatments

Informants had vernacular names for almost all remedies except for one, which is higher than the only other research done in the Karamojong cluster. Morgan (1981) and Stave et al. (2007) obtained vernacular names for 70% and 90% of plants, respectively. Morgan's lower linguistic results could be due to the fact that he did not ask specialists, and, perhaps, for failing to determine use for more than half of the 512 collected species, whereby there were only 143 species with a use. Karamojong species names were 87% specific to one species; this congruence between local and scientific identification suggests local experts may be consulted for rapid and reliable identification for scientific identification (Stave et al., 2007). This compares to Morgan's (1981) Turkana study that found 73% of locally named plants were specific to one botanical species. The 13% incongruence could be for a variety of factors: similar morphology (within genera Aloe and Solanum); low use value; or those plants that had conflicting names are extremely rare. Our results might even have been higher if we had gathered data from only one ethnic group, thus reducing linguistic variability. This variability was further mitigated in that the primary author has lived in the project area for an extended time, even though most of the raw data

were collected in Bokora within her first six months of the study. Overall, the Karamojong's ability to correctly classify so many plants and their level of specificity evidences their depth and breadth of ethnoveterinary knowledge.

#### 5. Conclusions

There is a wealth of EVK in the study site that the pastoralists have available to maintain animal health in their treasured livestock herds. A large number of Karamojong plant species, mainly from the Fabaceae family are used to combat endemic diseases. Their rich knowledge and high diversity of plants used was recorded here for the first time. Documentation of Karamoja's EVK could be capitalised upon in the entire cluster to protect and safeguard its cultural heritage and biodiversity from wellmeaning development organisations. Regarding cultural heritage, we recommend such organisations begin with EVK surveys to both aid with effectiveness of their work and avoid common unintended consequences of their work. Secondly, regarding biodiversity, we recommend such organisations would partner with local NGOs, like KACHEP, particularly through conservation programs for medicinal plants, to conserve this wealth of EVK. This large data list could then generate relevant information that could be integrated into community animal health worker trainings, domestication of high potential species and ultimately agroforestry schemes.

More specific actions could involve prioritising this large list and then conducting validation studies. We believe that there should be some studies of efficacy and safety of the listed species to foster wider acceptability and could start with *Balanites aegyptiacus*, *Carissa spinarum*, *Warburgia salutaris*, *Harissonia abyssinica* and/or *Albizia anthelmintica* and those against tick-borne diseases. If further developed, it could add useful drugs to modern veterinary pharmacopoeia. This, in turn, would safeguard intellectual property by putting it in the public domain. Market potential lies with the above plants, as well as *Tamarindus indica*, *Nicotiana tabacum*, *Neorautanenia mitis* and Abalongit coral reef (CaCO<sub>3</sub>). This could enhance local product development and promotion of indigenous knowledge.

# Acknowledgements

Many thanks to the registered healers of Bokora and Pian and to the staff of Karamoja Christian Ethnoveterinary Program (KACHEP) for sharing your wisdom and welcoming us into your hearts. The traditional healers of Karamoja are the owners of the information presented in this paper and any benefits that may arise from the use of this information must be shared with them. For plant identifications, we thank Makerere University Herbarium and the National Museum of Kenya in Nairobi for their expertise. We are also grateful to the Uganda National Council for Science and Technology for permission to work in Karamoja region (SS 2098). We thank Bokora Livestock Initiative (BOLI) for the initial invitation to work with them in Bokora and Dr. Shean's guidance. We also acknowledge the help from Dr. Perez-Cueto, University Ghent for data management and statistics and also Dr. Paul Goetghebeur for plant nomenclature uniformity. Funding and logistical support has been through Christian Veterinary Mission, Seattle, USA.

#### Appendix A

Alphabetical list of inventoried EVK plants of south and central Karamoja, according to APG II, showing local name, plant habitat and status (collected and origin), indication of use (in English and Ngakarimojong), plant part used, plant preparation and administration, and the ethnic group from which the EVK originated.

### Appendix A

Species, family, voucher	Local name	Habitat; status	Indications, local name	Part used	Preparation and administration	Ethnic group
Abrus precatorius L., Fabaceae, JTG-371	ESIDONGOROR	H; W, I	Ear ache, <b>AYEYE</b>	S	Powder in ears	T
Abutilon hirtum (Lam.) sweet, Malavaceae, JTG-021	EKWANGA	H; W, I	Retained placenta, ANGASEP	В	Water extract	T
cacia abyssinica Hochst. ex Benth., Fabaceae	EMINIT	S; W, I	Lumpy skin disease, <b>LONARU</b>	В	Water extract	В, Р
				B, R	Water extract with Tagetes minuta whole plant, topically	P
				В	Water extract with Steganotaenia araliacea leaves and roots	P
			Snake bite, <b>AKONYET KE EMUN</b>	В	Water extract; water extract with Steganotaenia araliacea leaves and roots and Ekereye (ni010) roots; water extract with Capparis fascicularis bark and roots	В
				В	Water extract with Steganotaenia araliacea bark	B, P
cacia albida Delile, Fabaceae, JTG-372	EDUROKOIT	T; W, I	Fodder, <b>AKIMUJ NGIBAREN</b>	F	Direct	В
cacia brevispica Harms, Fabaceae, JTG-282	EKUNGARIT	T; W, I	Fodder, <b>AKIMUJ NGIBAREN</b>	wp	Direct	P
cacia drepanolobium B.Y. Sjöstedt, Fabaceae, JTG-051, JTG-461	EYELEL	S; W, I	Diarrhoea, <b>AKIURUT</b>	R	Water extract	В
.,			Lumpy skin disease, <b>LONARU</b>	B, L	Water extract	В
			Rinderpest, <b>LOLEO</b>	В	Water extract	В
			Snake bite, <b>AKONYET KE EMUN</b>	B, L	Water extract	B, P
cacia gerrardii Benth., Fabaceae,  TG-310	EKIPELIMAN	T; W, I	Cough, ARAKUM	В	Water extract	В
cacia macrothyrsa Harms, Fabaceae, JTG-464	ARATOM	T; W, I	Lokilala tetany, <b>EYALIYAL</b>	B, L	Water extract	P
			Lumpy skin disease, LONARU	B, L	Water extract	T
			Skin disease with intestinal adhesions, <b>LONGOLESIKE</b>	B, L	Water extract	T
cacia mellifera (Vahl) Benth. ssp. mellifera, Fabaceae	EREGAE	S; W, I	Otitis secondary to biting ticks, <b>EKONYIT</b>	В	Water extract	T
cacia mellifera Benth., Fabaceae, JTG-039	EREGAE	S; W, I	Rinderpest, <b>LOLEO</b>	В	Water extract	В
cacia nilotica (L.) Delile, Fabaceae, JTG-365	EKAPELIMAN	T; W, I	Pneumonia, <b>AWALA</b>	В	Water extract	T
			Fodder, <b>AKIMUJ NGIBAREN</b>	F, L	Direct	В
cacia oerfota (Forssk.) Schweinf., Fabaceae, JTG-019, JTG-030	ЕРЕТЕТ	S; W, I	Pneumonia, <b>AWALA</b>	В	Water extract	T
			Rinderpest, <b>LOLEO</b>	В	Water extract	В
			Trypanosomiases, EDIIT	R	Water extract	В
.cacia senegal (L.) Willd., Fabaceae, JTG-366, JTG-408	EKODIOKODOI	T; W, I	Delivery pain, <b>ASIYEC</b>	В	Water extract	В
			Fodder, <b>AKIMUJ NGIBAREN</b>	F, L	Direct	В
			Post partum pain, AKIYEC	B, R	Water extract	B, M, P
cacia seyal Delile, Fabaceae, JTG-402, JTG-403	EYELEL	S; W, I	Diarrhoea, <b>AKIURUT</b>	R	Water extract	В
			Lumpy skin disease, <b>LONARU</b>	B, L	Water extract	P
cacia spirocarpa Hochst. Ex A. Rich., Fabaceae	ETIRIR	T; W, I	Abscess, <b>ABUS</b>	L	Water extract	B, M, P
Acacia sp., Fabaceae, JTG-002	EWALONGOR	T; W, I	Goat pox, <b>ETOM</b>	F	Water extract with Ocimum basilicum whole plant & cow's manure	В
			Low milk production, EURICIANA	F, L	Water extract	В
			Retained placenta, ANGASEP	В	Water extract	В

Species, family, voucher	Local name	Habitat; status	Indications, local name	Part used	Preparation and administration	Ethnic grou
Acacia sp. cf. A. elatior Brenen, Fabaceae, JTG-052	EMINIT	T; W, I	Rinderpest, <b>LOLEO</b>	В	Water extract	В
Acalypha fruticosa Forssk., Euphorbiaceae	ETETELEIT	S; W, I	Pneumonia, <b>AWALA</b>	R	Water extract	T
2ap.io.o.accae			Bloody calf diarrhoea, <b>AREMOR KA NGAKOT</b>	R	Water extract with Kigelia africana roots	P
Achyranthes aspera L., Amaranthaceae,  TG-330	LOKIRIKETA	H; W, I	Ceremony, ITIC AKIRIKET	wp	Ritual	P
Acmella caulirhiza Delile, Asteraceae,  TG-441	ESAA	H; W, I	Pneumonia, <b>AWALA</b>	R	Water extract	B, M, P
Adenium obesum (Forssk.) Roem. & Schult., Apocynaceae, JTG-364	ELEMU	S; W, I	Mange, <b>EMITINA</b>	В	Poultice	T
Agave sp., Agavaceae, JTG-272	АМОЈО	H; W, I	Ropes, <b>AUNO</b>	L	Pound leaf fiber, separate and form into braided rope	В
Albizia amara (Roxb.) Boivin. ssp. sericocephala (Benth.) Brenan, Fabaceae	EKWAKWA	T; W, I	Abscess, ABUS	L	Poultice	В
			Chronic wound, ETOKU	L	Oil poultice	P, T
			Mange, <b>EMITINA</b>	L	Oil extraction, topically	B, P
			Hoof disease, if severe - the digits may fall off, <b>LOMOKERE</b>	L	Oil poultice	P
			Maggots, <b>NGIKUR KE KWAN</b>	L	Water extract with Leonitis nepetifolia leaves	В
			Otitis with pus, often ticks, LOMID	L	Oil poultice	В
			Ticks, <b>NGIMADANG</b>	L	Oil poultice	В
			Wounds, AJOME	L	Oil extraction	В
Albizia anthelmintica Brongn., Fabaceae, JTG-019	EKAPANGITENG	T; W, I	Bloat and cough, <b>EKITUBON KA</b> <b>AWALA</b>	В	Water extract	B, P
			Intestinal parasites, NGIKUR	В	Water extract	В
				L	Direct	P
				R	Water extract	P
			Rinderpest, <b>LOLEO</b>	B, R	Water extract	B, P
Albizia coriaria Welw. ex Oliv., Fabaceae, JTG-447	ECAILAIT	T; W, I	barren cow, <b>ATENGINA EKOLUPANA</b>	В	Water extract	В
			Pneumonia, <b>AWALA</b>	В	Water extract	P
			Increase fertility, AKIDORE	В	Water extract	T
			Fever, IYALAARA	В	Water extract	В
			Contagious bovine/caprine pleuropneumonia, <b>LOUKOI</b>	В	Water extract	P
Albizia zygia (DC) J.F. Macbr., Fabaceae, JTG-437	ETARAMATOKIENI	T; W, I	Eyes painful red, <b>ARIBO AKONGU</b>	В	Powder in eye	P
			Lice, NGILAC	В	Water extract	В
			Mange, EMITINA	В	Poultice	T
Allium cepa L., Alliaceae	EKITUNGURU	S; W, T	Anaplasmosis, <b>LOPID</b>	R	Water extract with EUPET (ni025), sediment rock (CaCO <sub>3</sub> ), salt and ampicillin	P
Aloe dawei Berger, Asphodelaceae, JTG-107	ECUCUKA	H; W, I	Anaplasmosis, <b>LOPID</b>	L	Water extract	В
			Fly repellent, AKIRIT NGICUC	Exudate	Poultice	В
Aloe sp. 1, Asphodelaceae, JTG-059	ECUCUKA	H; W, I	East coast fever, <b>LOKIT</b>	L	Water extract	B, M, P
			Lokilala tetany, <b>EYALIYAL</b>	L	Water extract	P
Aloe sp. 2, Asphodelaceae, JTG-121	ECUCUKA	H; W, I	Contagious bovine/caprine pleuropneumonia, <b>LOUKOI</b>	L	Water extract	В
Aloe sp. 3, Asphodelaceae, JTG-139	ECUCUKA	H; W, I	Fever, <b>IYALAARA</b>	L	Water extract	В
Aloe tweediae Christian, Asphodelaceae, JTG-412	ECUCUKA	H; W, I	Anaplasmosis, <b>LOPID</b>	Exudate	Water extract	В

			Fever, <b>IYALAARA</b> Contagious bovine/caprine	L Exudate	Juice Water extract	T T
			pleuropneumonia, <b>LOUKOI</b>	Zitadate	viater entituet	•
			Wounds, AJOME	Exudate	Juice topically	T
Anthericum subpetiolatum Bak.,	NGIKACEKIYIM	H; W, I	Fodder, <b>AKIMUJ NGIBAREN</b>	R	Direct	В
Agavaceae, JTG-348  Aeollanthus sp., Lamiaceae, JTG-421	<b>LOTUKO</b>	H; W, I	Trypanosomiases, <b>EDIIT</b>	R	Water extract	В
Neonantinas sp., Lannaccae, J1G-421	LOTORO	11, VV, 1	Diarrhoea, <b>AKIURUT</b>	R	Water extract	T
Asparagus africanus Lam., Asparagaceae,  TG-316	ESIKARAKIRU	H; W, I	Stops the rains, <b>AKITOWO AKIRU</b>	Ĺ	Ritual	P
Asparagus racemosus Willd., Asparagaceae,  TG-440	ESIKARAKIRU	H; W, I	Chases rain away, AKIRIT AKIRU	wp	Ritual	P
. Sparagaceae, j. o			Genital diseases, ANGAC	R	Water extract	B, M, P
			Hydrocoel, <b>AAKUYE</b>	R	Water extract, oral and topical	T
			Swollen testis, <b>AKWE</b>	R	Water extract, oral and topical	P
Aspilia mossambicensis (Oliv.) Wild, Asteraceae, JTG-015	EKUYON	H; W, I	Anaplasmosis, <b>LOPID</b>	F, R	Water extract with Solanum spp. fruits	В
inceraceae, j. e e e e			East coast fever, <b>LOKIT</b>	R	Water extract with Solanum incanum fruits	В
Azadirachta indica A. Juss., Meliaceae	<b>EMITULAYA</b>	T; SW, I	Chicken mites, APINGAC	S	Poultice with seed cake	P
			Eye problem, <b>NGAKONYEN</b>	B, L, R	Water extract	B, P
			Fever, IYALAARA	B, L, R	Water extract	T
			Floor NCIVADECIDES	B F	Decoction	В В. Р
			Fleas, <b>NGIKADESIDES</b>	Г	Grind seeds to extract oil, apply topically (goat kids)	В, Р
			Genital diseases, ANGAC	B, L, R	Water extract	Р
			Mange, <b>EMITINA</b>	F	Grind seeds to extract oil, apply	В
			0		topically	
			Mosquito control, <b>AKIRETAKIN</b> <b>NGITHIRU</b>	F	Grind seeds to extract oil, apply topically	N
			Ringworm, <b>AKESIT</b>	F	Grind seeds to extract oil, apply topically	В
			Wounds, AJOME	F	Grind seeds to extract oil, apply topically	B, P
Balanites aegyptiacus (L.) Delile, Zygophyllaceae, JTG-014, JTG-034, JTG-369	EKORETE	T; W, I	Blind, eye turns blue, <b>EMUDURU</b>	Exudate	Powdered sap, in eye	В
•			Diarrhoea, <b>AKIURUT</b>	B, R	Water extract	В
			Eye problem, NGAKONYEN	Exudate	Powdered sap, in eye	В
				F	Fruits mixed with ashes of Kigelia africana leaves, in eye	В
			Eyes painful red, ARIBO AKONGU	Exudate	Powdered sap, in eye	В
			Fodder, AKIMUJ NGIBAREN	L	Direct	В
			Joint/bone pain, <b>LOKOYETA</b> Heartwater. <b>LOKOU</b>	B, R Exudate	Water extract Make slurry with powdered sap, apply	T P
			ricartwater, <b>Lordo</b>	LAUGRIC	topically and orally	1
			Mosquito control, <b>AKIRETAKIN NGITHIRU</b>	L	Leaves fall into pond, forming a soapy substance to suffocate larvae	В
			Muscle pain, NGAMORI LOKOYATA	В	Water extract	В
			Spear shaft, AMOROK AKWARA	Branch		P
			Stomach pain, <b>AKOOK</b>	В	Water extract, oral or enema	В
Balanites orbicularis Sprague, Zygophyllaceae, JTG-060	EJOJOR	T; W, I	Otitis with pus, often ticks, <b>LOMID</b>	L	Paste in ear	T
Balanites rotundifolius (Tiegh.) Blatt., Zygophyllaceae,  TG-061	EBEI	T; W, I	Otitis with pus, often ticks, <b>LOMID</b>	L	Paste in ear	T
Barleria acanthoides Vahl, Acanthaceae, JTG-390	EMEKUI	H; W, I	Fattens donkey, ITUMI NGIKOODO	L	Direct	T

Species, family, voucher	Local name	Habitat; status	Indications, local name	Part used	Preparation and administration	Ethnic group
Bidens pilosa L., Asteraceae, JTG-443	LOMOSIKIN	H; W, I	Eyes painful red, <b>ARIBO AKONGU</b> Fresh wounds, <b>AJOME</b>	R L	Paste in eye Poultice	В В, М, Р
Brachiaria brizantha (Hochst. ex A. Rich.) Stapf, Poaceae, JTG-381	ELET (A)	H; W, I	Fodder, <b>AKIMUJ NGIBAREN</b>	wp	Direct	В
Bridelia micrantha (Hochst.) Baill., Phyllanthaceae, JTG-325	EBOLOBOLOT	T; W, I	Retained placenta, ANGASEP	В	Water extract	В
Bridelia scleroneura Müll. Arg., Phyllanthaceae, JTG-444, JTG-475	EKWANAKALIE	T; W, I	Retained placenta, ANGASEP	В	Water extract	В
Bulbostylis pusilla (Hochst. ex A. Rich.)  C.B. Clarke, Cyperaceae, [TG-264	APUNA	H; W, I	Fodder, <b>AKIMUJ NGIBAREN</b>	wp	Direct	P
Butyrospermum paradoxum C.F. Gaertn Hepper, Sapotaceae, [TG-417, [TG-448	EKUNGARIT	T; W, I	Constipation, EGWEE	F	Extract oil from seeds	В, Р
			Diarrhoea, <b>AKIURUT</b>	В	Water extract	T
			Mange, <b>EMITINA</b>	S	Extract oil from seeds, topically	B, M, P
			Stomach pain, <b>AKOOK</b>	В	Water extract	B, M, P
Cadaba farinosa Forssk., Capparaceae,   ITG-260	ERERENG	H; W, I	Prevent wizard from attacking animals,  AKIRETAKIN EKAPILAN ALOBAREN	L	Ritual	В
Caesalpinia decapetala (Roth) Alston, Fabaceae, JTG-362	EKARAO	T; W, I	Living fence, <b>AWAS</b>	wp	Transplant	P
Calotropis procera (Aiton) W.T. Aiton, Apocynaceae, JTG-031, JTG-080	EPUU	H; W, I	East coast fever, <b>LOKIT</b>	wp	-	В
			Anaplasmosis, <b>LOPID</b>	wp	_	В
Capparis fascicularis DC. var. elaeagnoides (Gilg) DeWolf, Capparaceae, JTG-303	EKADOLIAE	L; W, I	Heartwater, <b>LOKOU</b>	В	Water extract	B, M, P
				В	Water extract with Carissa edulis bark	B, P
			Lumpy skin disease, <b>LONARU</b>	B, R	Water extract with Steganotaenia araliacea leaves and root, topically	T
			Snake bite, <b>AKONYET KE EMUN</b>	B, R	See Acacia abyssinica	В
Capparis tomentosa Lam., Capparaceae, JTG-305	EKADOLIAE or ERO- GOROWETE	L; W, I	Heartwater, <b>LOKOU</b>	R	Water extract	В
			Anaplasmosis, <b>LOPID</b>	R	Water extract	В
Capparis sp., Capparaceae	EWONOKORI	L; W, I	Anaplasmosis, <b>LOPID</b>	В	Water extract	В
			Black quarter – 'speared or piercing', healthy animal dies suddenly, one leg becomes emphysematous, limps for a day and dies, <b>LOKECUMAN</b>	Branch	Water extract	В
			Contagious bovine/caprine pleuropneumonia, <b>LOUKOI</b>	В	Water extract	T
			East coast fever goats, swollen lymph nodes, <b>LOKIT NGAKINE</b>	В	Water extract	T
			Fever, <b>IYALAARA</b>	B, R	Water extract	В
			Pain killer, <b>ALEMAR ARIABA</b>	B, R	Water extract	T
			Sudden death, <b>ATWANARE ATIPEI</b>	B, R	Water extract	T
Capsicum annuum L., Solanaceae,	EPILIPILI	S; W, I	Anaplasmosis, <b>LOPID</b>	F	Decoction, add sediment rock (CaCO <sub>3</sub> )	P
JTG-081			Contagious bovine/caprine pleuropneumonia, <b>LOUKOI</b>	F	Water extract with <i>Warburgia salutaris</i> bark, <i>Solanum incanum</i> fruits, sediment rock (CaCO <sub>3</sub> ) and water; water extract with <i>Solanum incanum</i> fruits	В
			Heartwater, <b>LOKOU</b>	F	Paste, nasally	B, T
			Treat (water, LORO)	F	Pound fruit and apply to freshly branded areas	В, 1

J.T.
Gradé
et a
Journal
of Ethno
pharmacology
122
(2009)
273-293

Caralluma dummeri N.E.Br.,	LOKEJUKUMA	H; W, I	Wounds, <b>AJOME</b>	F	Juice topically	P
Apocynaceae, JTG-322	20112/01101111	,, .	,,,,,,,,,,,,,,,,,,,,,,,,,,,,,,,,,,,,,,	•	janee topicanij	•
Carica papaya L., Caricaceae	EPAIPAI	T; W, I	Intestinal parasites, NGIKUR	S	Seeds direct	M, T
Carissa spinarum L., Apocynaceae, JTG-010, JTG-428	EKAMURIAI	S; W, I	Anaplasmosis, <b>LOPID</b>	R	Infusion	В
j.			Contagious bovine/caprine pleuropneumonia, <b>LOUKOI</b>	R	Decoction	T
			Contagious bovine/caprine	R	Infusion	В
			pleuropneumonia, <b>LOUKOI</b>	D.	XAZ-to-u-o-to-o-t	В
			Chicken pox, LONGOLESIKE	B B	Water extract	В
			Diarrhoea, <b>AKIURUT</b>	В	Water extract with Zanthoxylum chalybeum roots	B, P
			East coast fever, <b>LOKIT</b>	В	Water extract	В
				R	Infusion	В
			General body pains, EPILPIL AKWAN	R	Water extract	В
			Heartwater, <b>LOKOU</b>	В	See Capparis fascicularis	P
			Lumpy skin disease, <b>LONARU</b>	В	Water extract; water extract with Zanthoxylum chalybeum roots	B, P
			Lokilala tetany, <b>EYALIYAL</b>	В	Water extract	В
			Muscle pain, <b>NGAMORI LOKOYATA</b>	R	Water extract	T
			Rinderpest, <b>LOLEO</b>	R	Infusion	P
			Skin disease with intestinal adhesions, LONGOLESIKE	В	Water extract	T
Cassia nigricans Vahl, Fabaceae,  TG-092,  TG-112,  TG-319	EPEERU	S; W, I	Abscess, <b>ABUS</b>	L	Powder topically	В
J1G-092, J1G-112, J1G-319			Dermatophilosis, <b>EPAARA</b>	L	Water extract with Piliostigma thonningii bark, wash	В
			Fever, <b>IYALAARA</b>	L	Direct	T
			Intestinal parasites, NGIKUR	L	Water extract	В
			Meningitis, ETERAGEGE	L	Water extract	B, M, P
			Wounds, AJOME	L	Powder topically	В
Chasmanthera dependens Hochst., Menispermaceae, JTG-049, JTG-268	LODWAR	L; W, I	Anaplasmosis, <b>LOPID</b>	R	Water extract	В
1 13				B, R	Water extract	B, P
			Diarrhoea, <b>AKIURUT</b>	B, R	Water extract	P
			East coast fever, <b>LOKIT</b>	B, R	Water extract	B, P
				R	Water extract	В
			Fever, <b>IYALAARA</b>	B, R	Water extract	T
			FMD prophylaxis, AKIRIT EJOTA	R, stem	Water extract	P
			Foot and mouth disease (FMD), <b>EJOTA</b>	R, stem	Water extract; water extract with Tamarindus indica fruits	P
			Lokilala tetany, <b>EYALIYAL</b>	B, R	Water extract	В
Cissus cactiformis Gilg, Vitaceae, JTG-298	EMOROS	S; W, I	Bloat, <b>EKITUBON</b>	Stem	Water extract	P
Cissus quadrangularis L., Vitaceae,  TG-012,  TG-400	EGIGITH	L; W/SW, I	Anaplasmosis, <b>LOPID</b>	L	Water extract	В
jid 012,jid 400			Contagious bovine/caprine pleuropneumonia, <b>LOUKOI</b>	L	Water extract	В
			-	Stem	Water extract with Warburgia salutaris bark	B, P, T
			Calf diarrhoea, <b>AREMOR</b>	Stem	Water extract	В
			Intestinal parasites, NGIKUR	Stem	Water extract	T
			Low milk production, EURICIANA	Stem	Water extract	B, P
			Rinderpest, <b>LOLEO</b>	Stem	Water extract	В
			Weak calf, <b>ABUR</b>	Stem	Water extract, mixed with sour milk	В

Species, family, voucher	Local name	Habitat; status	Indications, local name	Part used	Preparation and administration	Ethnic group
Cissus rotundifolia (Forsk.) Vahl, Vitaceae, JTG-267	ЕТОРОТОЈО	L; W, I	Rotten wounds in mouth, <b>LOKITUK</b>	wp	Water extract, wash mouth	В
_			Wounds, AJOME	L	Poultice with oil or water	P
Citrus sp., Rutaceae	EMACUNGA	T; C, I	Rinderpest, <b>LOLEO</b>	R	Paste enema	P
Clausena anisata (Willd.) Benth., Rutaceae, JTG-410	NAWAWAYO	S; W, I	Calf diarrhoea, <b>AREMOR</b>	R	Water extract	В
			Fever, <b>IYALAARA</b>	R	Water extract	T
Cleome gynandra L., Cleomaceae	AKEO	H; W, I	Trachoma, <b>AKIRUMIT AKONYEN</b>	Fl	Squeeze liquid from flower	B, M, P
Coccinia adoensis (A. Rich.) Cogn., Cucurbitaceae, JTG-339	EDALDALAKISIN	H; W, I	Anaplasmosis, <b>LOPID</b>	R	Infusion	В
Coffea eugenioides S. Moore, Rubiaceae, ITG-354	EBISALUMACH	T; W, I	Fodder, <b>AKIMUJ NGIBAREN</b>	L	Goats take direct	В
Commiphora africana (A. Rich.) Engl., Burseraceae, [TG-279	EKADELI	T; W, I	Fly and maggot control, AKIRETAKIN NGICUC KA NGIKUR	Exudate	Powdered sap, topically	В
			Living fence, <b>AWAS</b>	Branch	Transplant	В
			Fresh wounds, <b>AJOME</b>	Exudate	Powdered sap, topically	B, M, P
			Wounds, AIOME	Exudate	Powdered sap, topically	В
Commiphora habessinica (O.Berg) Engl., Burseraceae, [TG-023	EKADELI	T; W, I	Eyes painful red, ARIBO AKONGU	Exudate	Powdered sap, in eye	B, P
Barberaceae, j. 10 025			Mange, <b>EMITINA</b>	Exudate	Powdered sap, topically	B, P
Crabbea velutina S. Moore, Acanthaceae, JTG-343	LOTIDAE	S; W, I	Compaction, <b>ETID</b>	F	Knick hide at level of spleen, press in fruit	В
Crotlaria sp., Fabaceae, JTG-285	MATADO	H; W, I	Poisonous - gives cattle foot rot, <b>INAK EMAARA</b>	F	Cattle walk on mature pods in pasture	В
Cucumis sp., Cucurbitaceae	EKALERUK	V; W, I	Anaplasmosis, <b>LOPID</b>	F	Water extract with Warburgia salutaris & sediment rock (CaCO <sub>3</sub> )	B, P, T
			Bloat, <b>EKITUBON</b>	F	Mix juice in water	B, P
			East coast fever, <b>LOKIT</b>	F	Water extract with Warburgia salutaris & sediment rock (CaCO <sub>3</sub> )	P
			Fodder, <b>AKIMUJ NGIBAREN</b>	F, L	Donkeys eat direct	р
			Rinderpest, <b>LOLEO</b>	F	Water extract with fruits, Warburgia salutaris bark and sediment rock (CaCO <sub>3</sub> )	В
			Wounds, <b>AJOME</b>	F	Cucumis sp. and Momordica foetida fruit juices & salt, topically	В
Cucurbita maxima Duchesne,	AKAIDEIT	L; W, T	Acute eye syndrome, <b>ADEIKIN</b>	S	Paste in eye	В
Cucurbitaceae		_,, -		_		_
Cyperus fischerianus A. Rich., Cyperaceae, JTG-424	EKIKIRAUT	H; W, I	Snake bite, <b>AKONYET KE EMUN</b>	R	Water extract	T
				R	Powder topically	P
Cyphostemma serpens (Hochst.) Desc., Vitaceae, JTG-314	AMANA AKURI ASANGISANG	H; W, I	Edible insects collection, <b>AKIYOR NGIKONG</b>	wp	Trap insects in web of plants around anthill	P
Cyphostemma ukerewense (Gilg) Desc., Vitaceae, JTG-434	AMANA-AKURI	H; W, I	Abscess with maggots, <b>AKIMADYA</b>	wp	Poultice	T
·			Fly repellent, <b>AKIRIT NGICUC</b>	R	Powder topically	В
			Intestinal parasites, <b>NGIKUR</b>	wp	Water extract	B, P
			Maggots, <b>NGIKUR KE KWAN</b>	R	Powder topically	Ť
				wp	Poultice	В
			Ticks, NGIMADANG	R	Powder topically	P
Dactyloctenium aegyptium (L.) Willd., Poaceae, JTG-383	EKOWDA	H; W, I	Fodder, <b>AKIMUJ NGIBAREN</b>	F	Direct	В
Digitacia sp., Poaceae, JTG-388	DEDE	H; W, I	Fodder, <b>AKIMUJ NGIBAREN</b>	wp	Direct	В
Dracaena sp. cf. deremensis Engl., Rutaceae,  TG-418	EMOGOLIT	S; W, I	Diarrhoea, <b>AKIURUT</b>	R	Water extract	T

J.T. Gradé et al.
`
Journal o
ج
Ethnoph
armacology
122
(2009)
273-293

Dregea rubicunda K. Schum., Apocynaceae,  TG-345	LOKAKWAN	T; W, I	Sore mouth in kids, <b>LOKITUK</b>	L	Gently crush leaves	T
Elaeodendron buchananii (Loes)., Celastraceae, JTG-358	MIIRA	T; W, I	Stimulant, <b>AKISIBURAKIN</b>	L	Direct	В
Erythrococca bongensis Pax, Euphorbiaceae, JTG-093, JTG-450	EDIPIDIPI	S; W, I	Intestinal parasites, <b>NGIKUR</b>	L	Water extract	В
				L, R	Water extract	T
Euphorbia bongensis Kotschy & Peyr., Euphorbiaceae	JERIMAN	H; W, I	Anaplasmosis, <b>LOPID</b>	wp	Water extract	P
			Bloat, <b>EKITUBON</b>	wp	Water extract	В
			Contagious bovine/caprine pleuropneumonia, <b>LOUKOI</b>	wp	Water extract	В, М, Р
			East coast fever, <b>LOKIT</b>	wp	Water extract, oral or topical	В
			Heartwater, <b>LOKOU</b>	R	Water extract, oral or topical	В
			Lokilala tetany, <b>EYALIYAL</b>	wp	Water extract	P
			Panacea, <b>NGIDEKESIO DADANG</b>	wp	Water extract, oral or topical	В
			Rinderpest, <b>LOLEO</b>	wp	Water extract, oral or topical	P
	EDODONG	T 147.7	Ticks, NGIMADANG	wp	Water extract, topically	Р
Euphorbia candelabrum Kotschy, Euphorbiaceae	EPOPONG	T; W, I	Anaplasmosis, <b>LOPID</b>	Stem	Water extract with sediment rock (CaCO <sub>3</sub> )	В
			T	Exudate	Knick hide at lymph node, drip in latex	В
For the officer of NED.	EDONG	T. 147. I	East coast fever, <b>LOKIT</b>	Exudate	Water extract, into lymph node	T B
Euphorbia cooperi N.E.Br., Euphorbiaceae	EPONG	T; W, I	Contagious bovine/caprine pleuropneumonia, <b>LOUKOI</b>	Stem	Singe stem	
Euphorbia tirucalli L., Euphorbiaceae	ELIGOI	S; W, I	Enlarged lymph nodes, NGAGAWEI	Exudate	Latex on lymph node	В
Fagaropsis angolensis (Engl.) H.M. Gardner, Rutaceae	EKAKIRET	T; W, I	Anaplasmosis, <b>LOPID</b>	В	Water extract	T .
			Contagious bovine/caprine pleuropneumonia, <b>LOUKOI</b>	В	Water extract	T
			Lice, <b>NGILAC</b>	В	Water extract	T
			Snake bite, <b>AKONYET KE EMUN</b>	B, R	Water extract	T
Gardenia jovis-tonantis (Welw.) Hiern, Rubiaceae, JTG-431, JTG-467	EKORE	T; W, I	Bloat, <b>EKITUBON</b>	В	Water extract	В
			Heartwater, <b>LOKOU</b>	В	Water extract	В
			Snake bite, <b>AKONYET KE EMUN</b>	R	Water extract with Steganotaenia araliacea roots	T
			Snake spit, <b>AKONYAT EMUN</b>	R	Water extract with Steganotaenia araliacea bark and stem, bathe eye	В
			Stick for spinning milk, EGEC	В		P
Gloriosa superba L., Colchicaceae, JTG-336	LOKIRITIN	H; W, I	Clots milk, <b>AKISIDIK NGAKILE</b>	L	Add leaf to milk filled gourd, gently shake to clot, may then be eaten	В
Gnaphalium purpureum L., Asteraceae,	ЕКОИТАРЕМ	H; W, I	Eyes painful red, <b>ARIBO AKONGU</b>	L	immediately or preserved Paste in eye	B, M, P
JTG-392 Gomphocarpus fruticosa (L.) Ait. f.,	EPUURU	S; W, I	Back pain, <b>ACIR</b>	R	Water extract	T
Apocynaceae, JTG-411, JTG-420			Diarrhoea, <b>AKIURUT</b>	R	Water extract	T
<i>Grewia bicolor</i> Juss., Malvaceae, JTG-289	EKALIYE	T; W, I	Retained placenta, <b>ANGASEP</b>	В	Water extract	В
j. 5 200			Spear shaft, <b>AMOROK AKWARA</b>	В		В
			Sticks for guiding livestock, <b>EBALA</b>	В		T
Grewia mollis Juss., Malvaceae, JTG-445	EKABOLOBOLOT or EKALIE	T; W, I	Retained placenta, ANGASEP	В	Water extract	B, T
	- <del></del>		Constipation, EGWEE	В	Water extract, oral or enema	В
Grewia villosa Willd., Malvaceae,	<b>EPONGAE</b>	S; W, I	Lice, <b>NGILAC</b>	В	water extract, topically	В
JTG-101, JTG-458			Retained placenta, ANGASEP	Stem	Water extract	B, M, P

Species, family, voucher	Local name	Habitat; status	Indications, local name	Part used	Preparation and administration	Ethnic group
Gutenbergia cordifolia Benth. ex Oliv., Asteraceae	EKOUTAPEM	H; W, I	Pneumonia, <b>AWALA</b>	L	Direct	В
Habenaria lindblomii Schltr., Orchidaceae, JTG-432	EDAPAL	H; W, I	Guard dog becomes very 'tough' and alert, <b>ADEDING INGOK</b>	R	Water extract	T
Harrisonia abyssinica Oliv Rutaceae, JTG-018, JTG-297	EKERE	S; W, I	Contagious bovine/caprine pleuropneumonia, <b>LOUKOI</b>	R	Water extract	В
			Chronic neck/back wound with maggots, <b>EPAARA KA NGIKUR</b>	L, R	Poultice with amphibolitic asbestos & cooking oil	B, P
			Dermatophilosis, <b>EPAARA</b>	L, R	Poultice with oil or water	В
			Fly and maggot control, <b>AKIRETAKIN NGICUC KA NGIKUR</b>	F, L	Poultice	B, P
			Fly repellent, AKIRIT NGICUC	L	Poultice	P
			Mange, EMITINA	L, R	Poultice	В
			Heartwater, <b>LOKOU</b>	R	Water extract	В
			Maggots, NGIKUR KE KWAN	R	Water extract, topically	P
				B, R	Urine extract and butter, topically	P
			Rectal wound, AJOME AKIMOJONG	L, R	Poultice	P
			Wounds, AJOME	L, R	Poultice	B, P
			-	R	Water extract	В
				R	Powder topically	B, P
				L	Water extract, topically	P
Hibiscus trionum L., Malvaceae, JTG-292	ETOKE	H; W, I	Fodder, <b>AKIMUJ NGIBAREN</b>	S	Direct	P
Homoglossum sp. (=gladialus), Iridaceae, JTG-438	LOSARICHO	H; W, I	Low milk production, <b>EURICIANA</b>	R	Water extract	T
Hoslundia opposita Vahl, Lamiaceae, JTG-301	EPWOK	S; W, I	Eyes painful red, <b>ARIBO AKONGU</b>	L	Powder in eye	T
•			Fodder, <b>AKIMUJ NGIBAREN</b>	L	Direct	P
Indigofera spicata Forssk., Fabaceae, JTG-077	ETERUMAN	H; W, I	Appetite stimulant, <b>AKISUBURAKIN</b> <b>AKIMUJ</b>	R	Yoghurt paste	В
			Calf diarrhoea, <b>AREMOR</b>	R	Yoghurt paste	В
			Diarrhoea, <b>AKIURUT</b>	wp	Water extract	В
			Trypanosomiases, EDIIT	R	Water extract	В
Ipomoea longituba Hallier f., Convolvulaceae, JTG-429	EKOLAWAS	H; W, I	Low milk production, <b>EURICIANA</b>	R	Water extract	В
, ,	<b>EMATWAE</b>	H; W, I	Constipation of goat kids, EGWEE	R	Water extract, enema	T
			Ticks, <b>NGIMADANG</b>	R	Poultice	В
Jatropha curcas L., Euphorbiaceae, JTG-333	EJULUNGA	S; SW, T	Inflammation, ECOR	F	Juice topically	P
•			Living fence, AWAS	Branch	Transplant	T
			Wounds, AJOME	F	Juice topically	В
Kalanchoe citrina Schweinf., Crassulaceae, JTG-403	ETABAAKWE	H; W, I	Wounds, <b>AJOME</b>	L	Water extract, topically	В
Kigelia africana (Lam.) Benth., Bignoniaceae, JTG-009	EDODOI	T; W, I	Bloody calf diarrhoea, <b>AREMOR KA</b> <b>NGAKOT</b>	R	See <b>Acalypha fruticosa</b>	В
			Contagious bovine/caprine pleuropneumonia, <b>LOUKOI</b>	R	Paste from ashes	В
			Eye problem, <b>NGAKONYEN</b>	L	See <b>Balanites aegyptiaca</b>	В
			Heartwater, <b>LOKOU</b>	B, F	Water extract	P
			Pinkeye, <b>LOKIYO</b>	L	Paste with leaf ash and animal butter, in eye	В
Kleinia odora (Forssk.) DC., Asteraceae, JTG-265	ELIGOI	H; W, I	Strengthen sick calf, <b>AKITOGOGONG NGITAK</b>	Stem	Water extract	P
Lannea humilis (Oliv.) Engl., Anacardiaceae, JTG-276	ЕТОРОЈО	T; W, I	Calf diarrhoea, <b>AREMOR</b>	В	Water extract	В
			Switches, <b>AKITWARITWARET</b>	Branch		P

Leonotis nepetifolia (L.) R.Br., Lamiaceae,	LOLEMO	H; W, I	Intestinal parasites, NGIKUR	wp	Water extract	В
JTG-328			Maggots, <b>NGIKUR KE KWAN</b>	L	See <b>Albizia amara</b>	В
				wp	Poultice	В
Maerua edulis (Gilg & Gilg-Ben.) DeWolf, Capparaceae,  TG-462	ERUT	H; W, I	Abscess, <b>ABUS</b>	R	Water extract	В
Maerua parvifolia Pax, Capparaceae, JTG-032, JTG-398	EURUKANYIM	S; W, I	Acute eye syndrome, <b>ADEIKIN</b>	L	Paste in eye	В
j10 032, j10 330			Eyes painful red, <b>ARIBO AKONGU</b>	L	Masticate leaves and spit into affected eye	T
			Pinkeye, <b>LOKIYO</b>	L	Masticate leaves and spit into affected eye	В
Mammea africana Sabine, Clusiaceae, JTG-415	ETUNGANAN	T; W, I	Diarrhoea, <b>AKIURUT</b>	В	Water extract	T
-			Fodder, <b>AKIMUJ NGIBAREN</b>	F	Direct	T
			Lice, NGILAC	В	Water extract, topically	T
Melia azedarach L., Meliaceae, JTG-026	ELIRA	T; W, I	Contagious bovine/caprine pleuropneumonia, <b>LOUKOI</b>	R	Water extract	B, P
			Measles, <b>PUURU</b>	R	Water extract	Ρ.
			Rinderpest, <b>LOLEO</b>	В	Water extract	P
Momordica foetida Schumach,	EYOME	V; W, I	Bloat, <b>EKITUBON</b>	F, stem	Water extract	P
Cucurbitaceae, JTG-332	ETOME	v, vv, 1				
			Lice, <b>NGILAC</b>	F	Water extract, topically	T
				F	Urine extract with Momordica foetida	В
					juice, Nicotiana tabacum leaves and old	,
					ashes, wash; Momordica foetida juice	
					mixed with urine or water and old	
					ashes, wash	e e
			Maggots, <b>NGIKUR KE KWAN</b>	F	Juice topically	B, T
			Pinkeye, <b>LOKIYO</b>	F	Juice in eye	P
			Wounds, AJOME	F	Juice topically; see Cucumis sp.	В
Neorautanenia mitis (A. Rich.) Verdc., Fabaceae, JTG-040	EBUTO	V; W, I	Fleas, <b>NGIKADESIDES</b>	R	Water extract, topically	В
			Lice, NGILAC	R	Ibid; urine extract, topically	В
			Ticks, NGIMADANG	R	Water extract	В
Nicotiana tabacum L., Solanaceae,	EPELADEK	H; C, T	Fleas, NGIKADESIDES	L	Urine extract, add ash and wash	Т
JTG-474		, ,	·		·	-
•			Lice, <b>NGILAC</b>	L	Ibid; urine extract, topically; see	В
			Managina and AMDETAMA	T	Momordica foetida	, i
			Mosquito control, <b>AKIRETAKIN</b> <b>NGITHIRU</b>	L	Urine extract, add ash and wash	В
Nicotiana tabacum L., Solanaceae,	ETABA	H; C/B, T	Acute eye syndrome, ADEIKIN	L	Pinch of snuff placed directly in the eye,	
fermented snuff					3 days later a drop of cassava alcohol	
					and sprinkle tetracycline powder	
			Ticks, NGIMADANG	L	Dissolve snuff in water, add urine, wash	P
ni001, Amaryllidaceae, JTG-118	ABUKUT	S; W, I	Metritis - uterus infection, ANGASEP	R	Water extract	В
			Pyometra – uterus infection with pus,	R	Water extract	B, P
			ANGASEP KA ABUTH			
			Retained placenta, ANGASEP	R	Water extract	В
ni002	AKWI-	H; W, I	Seizures, <b>KIPAPA</b>	L.	Water extract	В
	EKADETEWA	,,-		=		_
ni003, Vitaceae	ARIGITH	S; W, I	Diarrhoea, <b>AKIURUT</b>	Stem	Water extract	В
ni004	EBOLITIS	T; W, I	Goat pox, <b>ETOM</b>	В	Panga heated red-hot; brand skin in	В
111004	LDOLITIS	1, **,1	Goat pox, LION	Б	circumferential pattern starting just	Ь
					above the eyes to below the ears	
					extending along the middle of the ribs	
-:005 Palessas ITC 454	ECOVE	T. 147.1	Disardore AVIIIDIES		on both sides & paralumbar fossae	P
ni005, Fabaceae, JTG-454	ECOKE	T; W, I	Diarrhoea, <b>AKIURUT</b>	wp	Water extract	В
			Low milk production, <b>EURICIANA</b>	В	Water extract	В
			Maggots, <b>NGIKUR KE KWAN</b>	R	Water extract, topically	T

287

J.T. Gradé et al. / Journal of Ethnopharmacology 122 (2009) 273–293

Species, family, voucher	Local name	Habitat; status	Indications, local name	Part used	Preparation and administration	Ethnic group
ni006, Liliaceae, JTG-338	ЕСОМОСОМО	H; W, I	Yoke wounds, <b>APOTOSIT</b>	R	Poultice	B, M, P
ni007	EKALETETE	S; W, I	Poultry coccidiosis, <b>AKIURUT ANGIKOKOROI</b>	R	Water extract	B, M, P
ni008, Fabaceae, JTG-478	EKARO	T; W/SW, I	Living fence, AWAS	Branch	Transplant	В
ni009, Fabaceae, JTG-470	EKARO	T; W/SW, I	Living fence, AWAS	Branch	Transplant	В
ni010, Araceae, JTG-281	EKEREYE	H; W, I	Old people used for medicine, NGKASIKOT KA AKIMAK	N/A	-	В
			Snake bite, <b>AKONYET KE EMUN</b>	R	See <b>Acacia abyssinica</b>	В
ni011	EKOROSOT (EKAUTII)	T; W, I	Bloody diarrhoea, <b>LOOKOT</b>	B, R	Water extract	P
ni012	ЕКОТІ	T; W, I	Anaplasmosis, <b>LOPID</b>	B, R	Water extract	В
			Diarrhoea, <b>AKIURUT</b>	B, R	Water extract	P
ni013, Sapotaceae, JTG-344	EKUNGARIT	T; W, I	Retained placenta - smelly, ANGASEP	B, L	Water extract	В
ni013, Sapotaceae, JTG-344	EKUNGARIT	T; W, I	Retained placenta, ANGASEP	В	Water extract	P
ni014, Liliaceae, JTG-270	ELEDA	H; W, I	Yoke wounds, <b>APOTOSIT</b>	R	Poultice	В
ni015, Poaceae, JTG-382	ELET (B)	H; W, I	Fodder, <b>AKIMUJ NGIBAREN</b>	wp	Direct	В
ni016	ELIGOI	S; W, I	Pneumonia, <b>AWALA</b>	Exudate	Water extract	P
ni017	ELILIYOI	V; W, I	Anaplasmosis, <b>LOPID</b>	Stem	Water extract	T
ni018	ELILIYOI	V; W, I	Mange, <b>EMITINA</b>	Stem	Water extract	B, P
ni019	<b>EMITGAZEA</b>	T; W, I	Rotten wounds in mouth, <b>LOKITUK</b>	B, R	Water extract	В
ni020, JTG-025	EMPORA	H; W, I	Fly repellent, <b>AKIRIT NGICUC</b>	L	Powder topically	D
ni021	ENGETHO	L; W, I	Quick delivery, <b>AKIDOUNIO</b> <b>ANGNIBERU</b>	Branch	Ritual	B, P
ni022	EPERU	H; W, I	Retained placenta, ANGASEP	wp	Water extract	В
ni023	ESILANG	H; W, I	Stomach pain, <b>AKOOK</b>	В	Water extract	В
ni024	ETETELE	S; W, I	Fever with lower back pain, <b>ACIR KA IYALAARA</b>	R	Water extract	P
ni025	EUPET or ELILOI	S; W, I	Anaplasmosis, <b>LOPID</b>	R	Water extract	В
				R	See <b>Allium cepa</b>	P
			Calf diarrhoea, <b>AREMOR</b>	В	Water extract with sediment rock (CaCO <sub>3</sub> )	P
			Contagious bovine/caprine pleuropneumonia, <b>LOUKOI</b>	R	Water extract	В
			Rinderpest, LOLEO	R	Decoction, add sediment rock (CaCO <sub>3</sub> )	В
ni026	KLOROKWIN	T; W, I	Contagious bovine/caprine pleuropneumonia, <b>LOUKOI</b>	B, R	Water extract	В, Р
ni027	LOKAPILAN	S; W, I	Disease prevention, LOKIPILAK	L, stem	Powder sprinkled over body	P
ni028	LOKILE	H; W, I	Low milk production, EURICIANA	L	Direct	В
ni029	LOKITELIYOI	S; W, I	Anaplasmosis, LOPID	R	Distill roots, inject intramuscular (IM)	B, P
			Genital diseases, ANGAC	R	Water extract	T
				R	Distill roots, inject IM	В
			Intestinal parasites, NGIKUR	R	Water extract, oral or IM	В
ni030, JTG-469	LOKOCIL	H; W, I	Fodder, <b>AKIMUJ NGIBAREN</b>	L	Direct	T
			Low milk production, EURICIANA	L	Direct	P
			Pneumonia, <b>AWALA</b>	L	Direct	B, M, P
ni031, Orchidaceae, JTG-425	LOKWARAS	H; W, I	Ear ache, <b>AYEYE</b>	L	Grind leaf, drop in ear	В
ni032	LOMANANG	S; W, I	Bloody calf diarrhoea, <b>AREMOR KA</b> <b>NGAKOT</b>	R	Water extract	P
			Calf diarrhoea, AREMOR	R	Water extract	В
			Calf manure brown/black can have either diarrhoea or constipation,	R	Water extract	В
			LOGORICINO			
ni033, Meliaceae, JTG-426	LOMARAN	T; W, I	Contagious bovine/caprine pleuropneumonia, <b>LOUKOI</b>	В	Water extract	P
			Fever, IYALAARA	В	Water extract	B, M, P
			Tetanus, ETEREGEGE	В	Water extract	P

J.T.
5
radé
éet
al
~
Journ
al .
Š
Ethnop
harmaco
logy
122
$\overline{2}$
,009
2
73-
.293

ni034, Lamiaceae, JTG-379	LOSIRU	H; W, I	Mosquito control, <b>AKIRETAKIN</b> <b>NGITHIRU</b>	wp	Smudge in fire, and/or hang near kraal	В
ni035, Fabaceae	LOSISI	H; W, I	Lumpy skin disease, LONARU	B, L	Water extract	B, P
ni036, Crassulaceae, JTG-422	LOTUBAE	H; W, I	Eyes painful red, ARIBO AKONGU	L	Paste in eye	T
			Joint/bone pain, LOKOYETA	L	Poultice	B, M, P
ni037, Cucurbitaceae	NGAKAYIER	V; W, I	Intestinal parasites, NGIKUR	S	Water extract of inner seed	T
ni038, JTG-419	SHAMCOK	T; W, I	Diarrhoea, <b>AKIURUT</b>	R	Water extract	T
Ocimum basilicum L., Lamiaceae,	LOSIRU	H; W, I	Goat pox, <b>ETOM</b>	wp	See <b>Acacia sp.</b>	В
JTG-349						
			Mosquito control, <b>AKIRETAKIN</b> <b>NGITHIRU</b>	wp	Smudge in fire, and/or hang near kraal	В
Ocimum suave Willd., Lamiaceae, JTG-423	LOSIRU	H; W, I	Calf diarrhoea, <b>AREMOR</b>	R	Water extract	T
			Mosquito control, <b>AKIRETAKIN</b> <b>NGITHIRU</b>	wp	Smudge in fire, and/or hang near kraal	В
Olea africana Mill., Oleaceae, JTG-435	EURUPEPE	T; W, I	Intestinal parasites, <b>NGIKUR</b>	L	Water extract	P
Olea europaea L. subsp. africana (Mill.) P.S. Green, Oleaceae JTG-114	EUREPEPE	S; W, I	Intestinal parasites, <b>NGIKUR</b>	L	Water extract	В
Opuntia cochenillifera (L.) Mill., Cactaceae, JTG-122	EDAPAL	T; W, I	Compaction, <b>ETID</b>	F	Water extract	В
			Low milk production, EURICIANA	F, stem	Water extract	В
			Retained placenta, ANGASEP	Stem	Decoction	T
Ormocarpum trichocarpum (Taub.) Engl., Fabaceae, JTG-370, JTG-457	ESEPERUAI	S; W, I	Clots milk, <b>AKISIDIK NGAKILE</b>	R	See <b>Gloriosa superba</b>	В
			Living fence, AWAS	wp	Transplant	В
Ozoroa insignis Delile, Anacardiaceae, JTG-413, JTG-466, JTG-468	EMUTORIN	T; W, I	diarrhoea, <b>AKIURUT</b>	В	Water extract	B, T
			Eyes painful red, ARIBO AKONGU	R	Powder in eye	T
				В	Powder in eye	B, T
Papaver somniferum L., Papaveraceae	BANGI	H; W, I	Heartwater, <b>LOKOU</b>	L	Crushed leaves nasally	P
Pavetta gardeniifolia A.Rich. var. gardeniifolia, Rubiaceae, JTG-275	EPWATADERE	T; W, I	Stem used for making arrows, EDUPARE NGIKALEYE	Branch	Transplant	В
Phyllanthus sp., Phyllanthaceae, JTG-396	LOMUNO	H; W, I	Snake bite, <b>AKONYET KE EMUN</b>	wp	Water extract	В
Piliostigma thonningii (Schumach.) Milne-Redh., Fabaceae, JTG-359, JTG-446	EPAPAI	T; W, I	Dermatophilosis, <b>EPAARA</b>	В	Poultice; poultice with amphibolitic asbestos; see <i>Cassia nigrans</i>	В
			Bloody diarrhoea, <b>LOOKOT</b>	B, F	Water extract	P
			Diarrhoea, <b>AKIURUT</b>	B, F	Water extract	В
				В	Water extract	T
			Trypanosomiases, EDIIT	F	Water extract	В
Plumbago zeylanica L., Plumbaginaceae, JTG-040	ETETILEIT	S; W, I	Contagious bovine/caprine pleuropneumonia, <b>LOUKOI</b>	R	Water extract	В
			Pneumonia, <b>AWALA</b>	R	Water extract	В
Protea gaguedi J.F. Gmel., Protaceae, JTG-409	LOLAC	T; W, I	Anthrax, <b>LOTIDAE</b>	B, L	Water extract	В, Т
	W140.00 -		Lice, <b>NGILAC</b>	B, L	Water extract, topically	B, T
Psorospermum febrigum Spach, Clusiaceae, JTG-439	ЕМОСОС	T; W, I	Mange, <b>EMITINA</b>	F	Juice topically	В
Rhus vulgaris Meikle, Anacardiaceae, JTG-274, JTG-433	ETOPOJO or LOKOCHIL or AKADETEWA	S; W, I	Diarrhoea, <b>AKIURUT</b>	R	Water extract	T
			Fever, IYALAARA	В	Water extract	B, M, P
			Fodder, <b>AKIMUJ NGIBAREN</b>	F	Direct	P
			Lumpy skin disease, LONARU	F, L	Water extract	T
Saba comorensis (Bojer) Pichon, Apocynaceae, JTG-452	EKUMUNE	T; W, I	Back pain, <b>ACIR</b>	F	Juice and fruit flesh	T
Sansevieria robusta N.E.Br., Ruscaceae, JTG-351	AMOJO	H; W, I	Ropes, <b>AUNO</b>	L	Pound leaf fiber, separate and form into braided rope	P

ب	
Η	
T. Gradé	
S	
7.	
aa	
=	
et	
0	
-	
\	
_	
0	
Ľ	
$\exists$	
-2	
2	
_	
೭	
-	
E	
7	
$\pi$	
0	
ō	
5	
2	
7	
3	
2	
$\overline{c}$	
0	
$\overline{}$	
$\approx$	
Ø	
_	
N	
N	
~	
Νì	
č	
$\approx$	
$\tilde{z}$	
٣	
N1	
$\sim$	
Li,	
ų	
Κ'n	
29	
$\tilde{\omega}$	
-	

Species, family, voucher	Local name	Habitat; status	Indications, local name	Part used	Preparation and administration	Ethnic group
Sanseveria suffruticosa N.E.Br., Ruscaceae, JTG-271	ECOKILET	H; W, I	Ropes, AUNO	L	lbid – for small ruminant	P
Sarcostemma viminale (L.) R.Br., Apocynaceae, JTG-273	ELIGOI or ELIGOI LODIM	H; W, I	Bloat, <b>EKITUBON</b>	wp	Water extract	В
1 3			Intestinal parasites, NGIKUR	Stem	Water extract	В
			Thirst, AKURE	L, R	Direct	T
Senna obtusifolia (L.) H.S. Irwin & Barneby, Fabaceae, JTG-376	ETIATIA	H; W, I	Fodder, <b>AKIMUJ NGIBAREN</b>	wp	Direct	В
Senna occidentalis (L.) Link, Fabaceae, JTG-290	ETIATIA	H; W, I	Constipation, <b>EGWEE</b>	R	Water extract, oral or enema	P
•			Heart problems, ETAU	R	Water extract	В
			rotten wounds in mouth, LOKITUK	F, L	Water extract, wash mouth	В
Senna sp., Fabaceae	ETIATIA	H; W, I	Fever, <b>IYALAARA</b>	R	Water extract	B, M, P
• '			Rotten wounds in mouth, LOKITUK	F, L	Water infusion with salt, wash mouth	P
			Pneumonia, AWALA	R	Water extract	B, M, P, T
Sesamum angustifolium Engl., Pedaliaceae, JTG-374	LOMAIDAE	H; W, I	Tuberculosis, <b>LOKUDI</b>	R	Water extract	В
Sesamum sp., Pedaliaceae, JTG-378	LOMAIDAE	H; W, I	Retained placenta, ANGASEP	R	Water extract	Р
zoamam sp., redandeede, jre 570		.1, **,1	Tuberculosis, <b>LOKUDI</b>	R	Water extract	В
Sida ovata Forssk., Malvaceae, JTG-299	IKWANGA	H; W, I	Fodder, <b>AKIMUJ NGIBAREN</b>	I.	Direct	P
sida ovata Poissk., Maivaceae, jiG-255	IKWANGA	11, 44, 1	Retained placenta, <b>ANGASEP</b>	I.	Water extract	В
Calaurum anulantinaium Iana	ETH FLO	C. M. I		F F		В
Solanum aculeatissimum Jacq., Solanaceae, JTG-473	ETULELO	S; W, I	Anaplasmosis, <b>LOPID</b>	•	Water extract	
Solanum cyaneopurpureum De Wild., Solanaceae, JTG-286	ESIDIKELELE	H; W, I	Clots milk, <b>AKISIDIK NGAKILE</b>	F	See <b>Gloriosa superba</b>	P
Solanum dasyphyllum Schumach. & Thonn., Solanaceae, JTG-451	ETULELO	H; W, I	Contagious bovine/caprine pleuropneumonia, <b>LOUKOI</b>	F	Water extract	В
			Heartwater, <b>LOKOU</b>	F	Water extract	В
			Poultry respiratory infection, AWALA ANGIKOKOROI	F	Juice	T
Solanum giganteum Jacq., Solanaceae, JTG-337	ETERAE	H; W, I	Back pain, <b>ACIR</b>	F	Flesh around seeds consumed direct	В
Solanum incanum L., Solanaceae, JTG-001, JTG-024, JTG-287	ETULELO	H; W, I	Abscess, <b>ABUS</b>	F	Juice topically	P
			Anaplasmosis, LOPID	F	Water extract	В
			Anthrax, <b>LOTIDAE</b>	F, R	Water extract	В
			Contagious bovine/caprine pleuropneumonia, <b>LOUKOI</b>	F	Water extract	В
				F	See Capsicum annuum decoction	В
				F	See Capsicum annuum extraction	В
			Diarrhoea, <b>AKIURUT</b>	R	Water extract	B, T
			east coast fever, <b>LOKIT</b>	F	See <b>Aspilia mossambicensis</b>	В
			Heartwater, <b>LOKOU</b>	F	Juice in eye	В
			Mange, <b>EMITINA</b>	F.	Juice topically	T
			Otitis with pus, often ticks, <b>LOMID</b>	F	Juice in ear	В
Solanum sp., Solanaceae	ETULELO	H; W, I	Anaplasmosis, <b>LOPID</b>	F	Water extract with sediment rock	P
зонинин эр., зонинасеае	ETOLELO	11, VV, 1	Aliapiasiliosis, <b>Lorid</b>	-	(CaCO <sub>3</sub> ), Warburgia salutaris bark	
				F	Water extract with sediment rock (CaCO <sub>3</sub> )	В
			East coast fever, <b>LOKIT</b>	F	Water extract	P
				F	Water extract with sediment rock (CaCO <sub>3</sub> ), Warburgia salutaris bark	В
			Heartwater, <b>LOKOU</b>	F	Water extract with sediment rock (CaCO <sub>3</sub> )	T
			Liver flukes, LOKURUT	F	Ibid	В
			Rinderpest, LOLEO	F	Water extract with sediment rock	В
			•		(CaCO <sub>3</sub> ), Warburgia salutaris bark	

Sphaeranthus suaveolens DC., Asteraceae, JTG-472	ABIR	H; W, I	Fleas, <b>NGIKADESIDES</b>	wp	Water extract, topically	B, T
Sphaeranthus ukambensis Vatke & O.Huffm., Asteraceae, JTG-327, JTG-373	ABIR	H; W, I	Lice, <b>NGILAC</b> Bloat, <b>EKITUBON</b>	wp wp	Water extract, topically Water extract	B, T B, P
Steganotaenia araliacea Hochst., Apiaceae, JTG-317	ELAMORU	T; W, I	Measles, <b>PUURU</b> Lumpy skin disease, <b>LONARU</b>	wp B, R	Water extract, oral and topical Water extract	P B, P
Apiaccac, JiG-517				L, R	See <b>Acacia abyssinica</b> ; see <b>Capparis</b> <b>fascicularis</b>	T
			Snake bite, <b>AKONYET KE EMUN</b>	В	Water extract	В
				L, R	Water extract	B, P
				R	See Gardenia jovis-tonantis	В
				В	See <b>Acacia abyssinica</b>	В
				L, R	See Acacia abyssinica	В
			Snake bite with head trouble, <b>AKONYET KE EMUN AKOU</b>	B, R	Water extract	P
			Snake spit, <b>AKONYAT EMUN</b>	B, stem	See Gardenia jovis-tonantis	В
Synadenium grantii Hook f., Euphorbiaceae, JTG-013, JTG-329	LOTOME or LONGARWE	S; W, I	East coast fever, <b>LOKIT</b>	Exudate	Touch red-hot metal at lymph node (LN), smear latex topically and inside LN	В
				Exudate	Knick hide at LN, smear latex	P
			Living fence, AWAS	Stem	Transplant	В
			Spearhead gum, <b>AKWARA</b>	Exudate	Fresh sap as glue	T
Tagetes minuta L., Asteraceae, JTG-361, JTG-442	ABIR or LOSISI	H; W, I	Lumpy skin disease, <b>LONARU</b>	wp	See <b>Acacia abyssinica</b> ; water extract	P, T
			Lice, <b>NGILAC</b>	wp	Water extract	P, T
			Mange, <b>EMITINA</b>	wp	Poultice	P
			Poultry respiratory infection, AWALA ANGIKOKOROI	wp	Water extract	B, T
Talinum caffrum (Thunb.) Eckl. & Zeyh., Portulacaceae, JTG-341	EKURI	H; W, I	Low milk production, <b>EURICIANA</b>	R	Water extract	T
Tamarindus indica L., Fabaceae	EPERDURU	T; W, I	Calves that have lost appetite with diarrhoea, <b>LOLEO</b>	F (if none, use L)	Infusion	P
			Foot and mouth disease (FMD), <b>EJOTA</b>	F	See <b>Chasmanthera dependens</b>	P
			Rotten wounds in mouth, <b>LOKITUK</b>	F (if none, use L)	Water extract	P
Tephrosia sp. 1, Fabaceae, JTG-397	EDODO	H; W, I	Poisonous - gives cattle foot rot, <b>INAK EMAARA</b>	F	Cattle walk on mature pods in pasture	P
Tephrosia sp. 2, Fabaceae, JTG-092	EPEERU	H; W, I	Abscess, <b>ABUS</b>	L	Poultice	В
			Anaplasmosis, <b>LOPID</b>	wp	Water extract	T
			Fever, IYALAARA	L	Paste	В
Toologic and the state of the s	FIGURE	C. C. I	Intestinal parasites, NGIKUR	L	Water extract	В
Tephrosia vogelii Hook.f., Fabaceae Terminalia brownii Fresen.,	FISHBIN EPIE or	S; C, I T; W, I	Ticks, NGIMADANG	L B	Water extract Paste	P P
Combretaceae, [TG-269, [TG-436	EKUYON	1, VV, 1	Anaplasmosis, <b>LOPID</b>	Ь	raste	Р
Combretaceae, j1G-209, j1G-430	EROTON		East coast fever, <b>LOKIT</b>	В	Paste	В
			Kidney disease, <b>ENGALURA</b>	В	Water extract	В
			Liver disease, <b>LOLIBAKONYEN</b>	В	Water extract	T
				В	Paste	В
			Pneumonia, AWALA	В	Water extract	B, M, P
Tinospora caffra (Miers) Troupin, Menispermaceae, JTG-016	ELIGOG	T; W, I	Anaplasmosis, <b>LOPID</b>	R	Water extract	В
Trichilia prieureana A. Juss, Meliaceae, JTG-355	LOMARAN	T; W, I	Chest pain, <b>EKORE</b>	В	Water extract	В
<b>J</b>			East coast fever, <b>LOKIT</b>	В	Water extract	В

Species, family, voucher	Local name	Habitat; status	Indications, local name	Part used	Preparation and administration	Ethnic group
Trichilia prieuriana A. Juss. subsp. vermoesenii J.J.de Wilde, Meliaceae, JTG-426	LOMARAN	T; W, I	Anaplasmosis, <b>LOPID</b>	В	Water extract	В
				В	Paste	P
			East coast fever, <b>LOKIT</b>	В	Paste	В
			Heartwater, <b>LOKOU</b>	В	Water extract	В
Turraea floribunda Hochst., Meliaceae, JTG-353	DOKTOR	T; W, I	Panacea, <b>NGIDEKESIO DADANG</b>	В	Water extract	В, М, Р
Urena lobata L., Malvaceae, JTG-385	ACEKDIPONG	H; W, I	Fodder, <b>AKIMUJ NGIBAREN</b>	L	Direct	В
Warburgia salutaris (Bertol. f.) Chiov., Canellaceae, JTG-037, JTG-416	ABWACH or EMUKWA	T; W/B, I	Anaplasmosis, <b>LOPID</b>	В	Decoction; see <i>Cucumis</i> sp.; decoction, add sediment rock (CaCO <sub>3</sub> ); see <i>Solanum</i> sp.	В
			Black feces, greenish urine, EDIT	В	Water extract	В
			Contagious bovine/caprine pleuropneumonia, <b>LOUKOI</b>	B, R	Water extract	T
			r	В	Water extract; decoction, add sediment rock (CaCO <sub>3</sub> ); see <i>Capsicum annuum</i>	В
			Compaction, ETID	В	Water extract	T
			Constipation, <b>EGWEE</b>	В	Water extract	T
			East coast fever, <b>LOKIT</b>	В	See Cucumis sp.; see Solanum sp.	В
			Fever, IYALAARA	В	Water extract	P
			Heartwater, <b>LOKOU</b>	В	Water extract	В
			Lokilala tetany, <b>EYALIYAL</b>	В	Water extract	B, P
			Rinderpest, <b>LOLEO</b>	В	See Cucumis sp.; see Solanum sp.	B
Withania somnifera (L.) Dunal, Solanaceae	LOPISERU	H; W, I	Contagious bovine/caprine pleuropneumonia, <b>LOUKOI</b>	wp	See Cissus quadrangularis	B, P, T
Ximenia americana L., Olacaceae, ITG-300	ELAMAI	T; W, I	Cures leather, <b>AKIMANYIMANY EJAMU</b>	F	Crush fruits and seeds, scrape fresh hide clean and stretch out	P
Zanthoxylum chalybeum Engl., Rutaceae, JTG-003, JTG-347	EUSUGU	T; W, I	Anaplasmosis, <b>LOPID</b>	B, R	Water extract	В
			Calf diarrhoea, <b>AREMOR</b>	R	Sour milk extract	P
			Diarrhoea, <b>AKIURUT</b>	R	Water extract	В
				R	See <b>Carissa edulis</b>	P
			Fever, <b>IYALAARA</b>	В	Water extract	P
			Headache, <b>LOKOU</b>	В	Water extract	P
			Liver disease, LOLIBAKONYEN	B, R	Water extract	B, M, P
			Lumpy skin disease, <b>LONARU</b>	R	See <b>Carissa edulis</b>	P
Ziziphus mauritiana Lam., Rhamnaceae, JTG-005	EKALE	T; W, I	Constipation, EGWEE	В	Water extract	P
J			Vomiting, nausea with salivation, <b>LOJELJEL</b>	В	Water extract	P

ni – not fully identified.

Local names in bold CAPITAL LETTERS.

Habitat: L – liana; H – herb; S – shrub; T – tree; V – vine or creeper.

Status collected: B – available at market; C – cultivated; SW – semi-wild; W – wild.

Status origin: I – indigenous; int – introduced.

Part used: B – bark; F – fruit; Fl – flower; R – root or tuber; S – seed; branch – straight woody branch 1–3 cm diameter; exudates – latex, sap; stem – herbaceous branch; wp = whole plant—any and all parts of herb without the roots.

Preparation: decoction – hot water extraction, boiled in water; direct – no preparation needed; extract – soaked in water (or other mentioned liquid); infusion – warm water extraction, steeped without boiling; poultice – ingredients with a small amount of water (or other mentioned liquid) to form a suspension, used topically; paste – same as poultice, but not used topically; ritual – use with ceremony; (–) not given. Specific preparations detailed on first mention, thereafter noted *see botanical* spp. where initially mentioned. Semicolons used to separate multiple preparations if same disease, same plant part and same ethnic group.

Ethnic group: B – Bokora; D – Dodoth; M – Matheniko; P – Pian; T – Tepeth.

#### References

- Abebe, D., Ayehu, A., 1993. Medicinal Plants and Enigmatic Health Practices of Northern Ethiopia. B.S.P.E., Addis Ababa, Ethiopia.
- Angiosperm Phylogeny Group, 2003. An update of the Angiosperm Phylogeny Group classification for the orders and families of flowering plants: APG II. Botanical Journal of the Linnean Society 141, 399–436.
- Asfaw, Z., 1997. Indigenous African Food Crops and Useful Plants. Survey of Food Crops, their Preparation and Home Gardens in Ethiopia. UNU/INRA No. B6, ICIPE. Science Press, Nairobi.
- Asfaw, Z., Nigatu, A., 1995. Home gardens in Ethiopia: characteristics and plant diversity SINET. Ethiopian Journal of Science 18, 235–266.
- Bussman, R.W., 2006. Ethnobotany of the Samburu of Mt. Nyiru, South Turkana, Kenya. Journal of Ethnobiology and Ethnomedicine 2, 35.
- Cunningham, A.B., 1991. Conservation of medicinal plants. In: Akerele, O., Heywood, V., Synge, H. (Eds.), Development of a Conservation Policy on Commercially Exploited Medicinal Plants: a Case Study from Southern Africa. Cambridge University Press, Cambridge, pp. 337–358.
- Delvaux, C., Barchambeau, F., Sinsin, B., Van Damme, P. Bark recovery of 12 medicinal tree species from Benin after bark harvesting. Journal of Applied Ecology, in press.
- Erdelen, W.R., Adiminardja, K., Moesdarsono, Sidik, H., 1999. Biodiversity traditional medicine and the sustainable use of indigenous medicinal plants of Indonesia. Indigenous Knowledge and Development Monitor 7, 3–6.
- Giday, M., Asfaw, Z., Elmqvist, T., Woldu, Z., 2003. An ethnobotanical study of medicinal plants used by the Zay people in Ethiopia. Journal of Ethnopharmacology 85, 43–52.
- Gradé, J., Tabuti, J., Van Damme, P., 2008a. Four footed pharmacists: indications of self-medicating livestock in Karamoja. Uganda Economic Botany, 14.
- Gradé, J.T., Arble, B.L., Weladji, R.B., Van Damme, P., 2008b. Anthelmintic efficacy and dose determination of Albizia anthelmintica against gastrointestinal nematodes in naturally infected Ugandan sheep. Veterinary Parasitology 157, 8
- Gradé, J.T., Tabuti, J.R.S., Van Damme, P., 2008c. Building institutions for endogenous development: using local knowledge as a bridge. In: Sanginga, P., Waters-Bayer, A., Kaaria, S., Njuki, J., Wettasinha, C. (Eds.), Innovation Africa: Enriching Farmers' Livelihoods. EarthScan, London.
- Gradé, J.T., Tabuti, J.R.S., Van Damme, P., Arble, B.L., 2007. Deworming efficacy of Albizia anthelmintica in Uganda: preliminary findings. African Journal of Ecology 45, 18–20.
- Gulliver, P.H., 1952. The Karamajong Cluster. Africa: Journal of the International African Institute 22, 1–22.
- Hamilton, A.C., 2004. Medicinal plants, conservation and livelihoods. Biodiversity and Conservation 13, 1477–1517.
- Jeruto, P., Lukhoba, C., Ouma, G., Otieno, D., Mutai, C., 2008. An ethnobotanical study of medicinal plants used by the Nandi people in Kenya. Journal of Ethnopharmacology 116, 370–376.
- Jost, C., Stem, C., Ramushwa, M., Twinamasiko, E., Mariner, J., 1998. Comparative Ethnoveterinary and Serological Evaluation of the Karimojong Community Health Worker Program in Uganda. Annals New York Academy of Science.
- Kone, W.M., Atindehou, K.K., 2008. Ethnobotanical inventory of medicinal plants used in traditional veterinary medicine in Northern Cote d'Ivoire (West Africa). South African Journal of Botany 74. 76–84.
- Kuglerova, M., Halamova, K., Kokoska, L., Van Damme, P., Grade, J., 2007. Antimicrobial activity of Ugandan medicinal plants. Planta Medica 73, 858–859.
- Magassouba, F.B., Diallo, A., Kouyate, M., Mara, F., Mara, O., Bangoura, O., Camara, A., Traore, S., Diallo, A.K., Zaoro, M., Lamah, K., Diallo, S., Camara, G., Kaita, A., Camara, M.K., Barry, R., Keita, S., Oulare, K., Barry, M.S., Donzo, M., Camara, K., Tote, K., Berghe, D.V., Totte, J., Pieters, L., Vlietinck, A.J., Balde, A.M., 2007. Ethnobotanical survey and antibacterial activity of some plants used in Guinean traditional medicine. Journal of Ethnopharmacology 114, 44–53.
- MAAIF, 2003, Ministry of Agriculture, Animal Industry & Fisheries from FAO project plan report.
- Martin, G.J., 1995. Ethnobotany. A Methods Manual. Chapman and Hall, London.

- Mathias, E., McCorkle C.M., 2004. Revue scientifique et technique (International Office of Epizootics). 23 (1) 277–284. www.oie.int/eng/publicat/RT/2301/PDF%20A-F-E/20.Mathias.pdf.
- Mirzeler, M., Young, C., 2000. Pastoral politics in the northeast periphery in Uganda: AK-47 as change agent. Journal of Modern African Studies 38, 407–429.
- Moerman, D.E., Estabrook, G.F., 2003. Native Americans' choice of species for medicinal use is dependent on plant family: confirmation with meta-significance analysis. Journal of Ethnopharmacology 87, 51–59.
- Morgan, W., 1981. Ethnobotany of the Turkana: use of plants by a pastoral people and their livestock in Kenya. Economic Botany 35, 96–130.
- Muhereza, F., Otim, P., 2002. Pastoral resource competition in Uganda, case studies into commercial livestock ranching and pastoral institutions. International Books, Utrecht, the Netherlands.
- Nanyunja, R.K., Baguma, T., 2005. The role of indigenous knowledge in forestry assessment and monitoring in Uganda. In: Non-timber Forest Products— Traditional Products and Technologies. World Forest Congress, Brisbane Australia, pp. 76–85.
- Njoroge, G.N., Bussmann, R.W., 2007. Ethnotherapeautic management of skin diseases among the Kikuyus of Central Kenya. Journal of Ethnopharmacology 111, 303–307.
- Okello, J., Ssegawa, P., 2007. Medicinal plants used by communities of Ngai subcounty, Apac District, northern Uganda. African Journal of Ecology 45,76–83.
- Oxfam, 2001. Conflict's children: the human cost of small arms in Kitgum and Kotido. Uganda: a Case Study, vol. 36. Oxfam GB, Oxford, UK, 52 pp.
- Phillips, O., Gentry, A.H., 1993. The useful plants of Tambopata. Peru: II. Additional hypothesis testing in quantitative ethnobotany. Economic Botany 47, 33–43.
- Somnasang, P., Moreno-Black, G., 2000. Knowing, gathering and eating: knowledge and attitudes about wild food in an Isan village in Northeastern Thailand. Journal of Ethnobiology 20, 197–216.
- Stave, J., Oba, G., Nordal, I., Stenseth, N.C., 2007. Traditional ecological knowledge of a riverine forest in Turkana, Kenya: implications for research and management. Biodiversity and Conservation 16, 1471–1489.
- Tabuti, J.R.S., Dhillion, S.S., Lye, K.A., 2003a. Traditional medicine in Bulamogi county, Uganda: its practitioners, users and viability. Journal of Ethnopharmacology 85, 119–129.
- Tabuti, J.R.S., Dhillion, S.S., Lye, K.A., 2003b. Ethnoveterinary medicines for cattle (*Bos indicus*) in Bulamogi county, Uganda: plant species and mode of use. Journal of Ethnopharmacology 88, 279–286.
- Thomas, A.S., 1943. The vegetation of the Karamoja district, Uganda: an illustration of biological factors in tropical ecology. The Journal of Ecology 31, 149–177.
- Thomas, E., Vandebroek, I., Van Damme, P., 2007. What works in the field? A comparison of different interviewing methods in ethnobotany with special reference to the use of photographs. Economic Botany 61, 376–384.
- UBOS, 2002. The Uganda Bureau of Statistics, Uganda Population and Housing Census. Main Report, UBOS, Kampala.
- van Wyk, B.E., Wink, M., 2004. Medicinal plants of the world: an illustrated scientific guide to important medicinal plants and their uses. Timber press, Portland, USA, 480 pp.
- Wilson, J.G., 1962, The vegetation of Karamoja district, northern province of Uganda, vol. 5.
- Weatherby, J.M., 1988. The secret spirit cult of the Sor in Karamoja. Africa 58, 200–229.
- Wondimu, T., Asfaw, Z., Kelbessa, E., 2007. Ethnobotanical study of medicinal plants around 'Dheeraa' town, Arsi Zone, Ethiopia. Journal of Ethnopharmacology 112, 152–161.
- World Bank 2008, Source: World Development Indicators database, April 2008. http://web.worldbank.org/WBSITE/EXTERNAL/DATASTATISTICS/0.contentMDK: 20535285~menuPK:1192694~pagePK:64133150~piPK:64133175~theSitePK: 239419 00 html
- Yineger, H., Kelbessa, E., Bekele, T., Lulekal, E., 2007. Ethnoveterinary medicinal plants at Bale Mountains National Park, Ethiopia. Journal of Ethnopharmacology 112, 55–70
- Zschocke, S., Rabe, T., Taylor, J.L.S., Jäger, A.K., van Staden, J., 2000. Plant part substitution—a way to conserve endangered medicinal plants? Journal of Ethnopharmacology 71, 281–292.