

multiple births in catarrhine monkeys and apes

A Review

by THOMAS GEISSMANN

Editrice «Il Sedicesimo» - Firenze


Thomas Geissmann

# Multiple Births in Catarrhine Monkeys and Apes

A Review

EDITRICE «IL SEDICESIMO» – FIRENZE

Thomas Geissmann Anthropological Institute University Zürich-Irchel Winterthurerstrasse 190 CI1-8057 Zürich



Geissmam 1. 1987

#### Cover:

A female crab-eating macaque (*Macaca fascicularis*) with her twin offspring, based on a photograph taken by J. Hess-Haeser in ANONYMOUS (1970).

© Copyright – Editrice «Il Sedicesimo» – Firenze 1989 ISBN 1-903703-03-4

## CONTENTS

| 1     | Introduction   | 7  |
|-------|--|----|
| 2     | Material and Methods   | 9  |
| 3     | Occurrence of Multiple Births in Various Catarrhine Species  | 11 |
| 4     | Triple Births  | 17 |
| 5     | Zygosity in Twin Sets  | 19 |
| 6     | Complications in Gestation and Birth   | 23 |
| 7     | Complications in Postnatal Development and Rearing   |    |
| 8     | Twinning Frequency   | 41 |
|       | <ul> <li>8.1 Cercopithecoidea</li> <li>8.2 Hominoidea</li> <li>8.3 Monozygotic and Dizygotic Twinning Rates</li> </ul> | 45 |
| 9     | Possible Influences on Twinning Rate   | 49 |
| 10    | Summary and Conclusions  | 53 |
| Ackn  | nowledgements  | 57 |
| Refer | rences   |    |
| Subje | ect Index  | 69 |

«Such is the nature of a monkey that, when she gives birth to twins, she esteems one of them highly but scorns the other. Hence, if it ever happens that she gets chased by a sportsman she clasps the one she likes in her arms in front of her, and carries the one she detests with its arms round her neck, pickaback. But for this very reason, when she is exhausted by running on her hind legs, she has to throw away the one she loves, and carries the one she hates, willy-nilly.»

(Anonymous, from a Latin bestiary of the twelfth century, translated by T.H. WHITE, 1960, p. 34).

## Introduction

Multiple births occur with varying frequency in primates (e.g. SCHULTZ, 1956; WILDT & DUKELOW, 1974). Catarrhine primates (Old World monkeys and apes) are considered to be monovulatory species here, single births are the rule (e.g. HENNRICKX & NELSON, 1971; SCHULTZ, 1972). It is known that multiple births do occasionally occur in various catarrhine species. However, the distribution of the phenomenon and the frequency of its occurrence are still unknown. It has been suggested that multiple births may occur in many, if not all Old World monkeys and apes (HARMS, 1956; SCHULTZ, 1948; YERKES, 1934).

SCHULTZ (1948) listed the known cases of multiple births in nonhuman catarrhine species and presented – subsequent only to the study of ABEL (1933) – one of the earliest attempts at quantifying the incidence of plural births in these primates. Since then, supplementary information on this topic has been compiled in several articles (e.g. BENIRSCHKE, 1986; HARMS, 1956; HENDRICKX & NELSON, 1971; SCHULTZ, 1956, 1972; WILDT & DUKELOW, 1974), but, following SCHULTZ's (1948) report, no attempt has apparently been made to comprehensively gather the widely distributed published accounts on multiple births.

In the present report, the pertinent literature on multiple births in catarrhine monkeys and apes is reviewed. The principal aims of this review are: (1) to compile the available evidence, (2) to survey the numerous short reports which make up most of the relevant literature, and (3) to assess current hypotheses regarding occurrence, causes and consequences of multiple births in nonhuman catarrhine primates. This undertaking is of potential medical interest, as these simians have been proposed as models for comparative studies on multiple births in man (WILDT & DUKELOW, 1974, see also PASZTOR & VAN HORN, 1979). «A model for human twinning would be advantageous in studies of the genetic expression of this characteristic or in certain physiological research problems such as maternal nutritive support of twins vs. singletons.» (WILDT & DUKELOW, 1974, p. 15). In addition, the occurrence of twin births may influence reproductive success in primate breeding colonies. As treatment with gonadotropins for induction of ovulation has been found to result frequently in multiple pregnancies, the possibility has even been raised that treated macaque colony females could in future furnish litters of three or more infants (VAN WAGENEN, 1968a).

## Material and methods

This report covers the major topics which emerged from a review of the pertinent literature on multiple births in nonhuman catarrhine primates.

The survey is not intended to be exhaustive and additional information is doubtless to be found, particularly in reports from zoological gardens. In addition to information already published, new data on the incidence of multiple births were collected during a short stay at the Yerkes Regional Primate Research Center, Atlanta. A detailed report on the results of this investigation will he published elsewhere (GEISSMANN, 1990), but some preliminary results are included in this review.

Chapter 8 on twinning frequency has been published previously as a separate article (GEISSMANN, 1989). It has been slightly expanded for inclusion in this monograph.

Throughout this paper, the terms 'Catarrhini' and 'Hominoidea' will both be used to the exclusion of humans. For brevity the adjective 'nonhuman' will not be mentioned each time.

Nonparametric statistical tests (two-tailed) are adapted from SIEGEL (1959). Parametric tests follow CAYALLI-SFORZA (1980); for the significance thresholds of the F- and the Chi-square-distribution the tables of CIBA-GEIGY (1980) are used.

# Occurrence of multiple births in various catarrhine species

The earliest description of an authentic case of twinning was apparently provided by SELENKA (1892) for *Macaca fascicularis*. SCHULTZ (1948) listed as many as 16 cases of multiple births in 10 nonhuman catarrhine species. This survey covers reports on 178 cases of multiple births, from representatives of 28 species. In *Table 1*, the numbers of reported cases for each species are listed along with the respective sources. Supplementary publications containing additional information on already published cases are also included in the list. If it could not be definitely decided whether two articles concerned the same set of twins or not, the set in question was counted only once.

Vague published statements such as: 'females of species x may occasionally' or 'not unfrequently have two young at a birth' (see e.g. PHILLIPS, 1935, for *Macaca sinica*, *Presbytis vetulus* [ = *senex*], and *P. entellus*, and BLANFORD, 1888-91, for *P. entellus*), or "Twin births seem to occur more frequently in *Presbytis entellus schistaceus*» (OBOUSSIER & V. MAYDELL, 1960, p. 145) were ignored.

Several instances of possible cases of twins which were labelled by the authors as doubtful have also been excluded. They may be briefly summarized as follows:

- one case in captive hamadryas baboons (KNOTTNERUS-MEYER, 1909);

- one case in wild-shot black-and-white colobus monkeys (VOSSELER, cited by HECK, 1916, p. 599)

- two cases in gorillas: one in captivity (KRUMBIEGEL, 1954, p. 343f), and one from a wild-shot female (FLEISCHHACKER, 1968; KIRCHSHOFER *et al.*, 1968);

- one of two cases in feral chimpanzees (GOODALL, 1983, 1986).

Doubts on the authenticity of captive twins arose mainly in certain earlier reports, as infant monkeys or apes of similar age seem to have been exhibited quite frequently as twins, obviously in order to enhance the public's interest (HARTMAN, 1938; KNOTTNERUS-MEYER, 1909; YERKES, 1934).

Aunting, adoption and kidnapping behaviors have been observed to occur in several primate species, in both captive and feral animals (see e.g. DEETS & HARLOW, 1974; HRDY, 1976, 1977; JOLLY, 1972; QUIATT, 1979; THIERRY & ANDERSON, 1986). This can also result in a female carrying two infants, «pseudo-twins» (ASANOV & LIPPERT, 1976; DOLHINOW, 1980; JAY, 1965; KOFORD *et al.*, 1966; LAPIN & YAKOVLEVA, 1963; ROSEN-BLUM, 1968) which can be mistaken for real twins (HARTMAN, 1938). If the previous individual history of the animals is not known and the birth was not observed (as is very

| Species          | References   | Number of cases | Remarks         |
|------------------|--|-----------------|-----------------|
| MACACA           |  |                 |                 |
| arctoides        | Brüggemann & Grauwiler, 1972<br>Christie, 1969<br>Hendrickx & Nelson, 1971<br>Schrier & Povar, 1984  | 4               |                 |
| fascicularis     | ANONYMOUS, 1970<br>ANONYMOUS, 1982<br>Bolk, 1926<br>Harms, 1956<br>Hein <i>et al.</i> , 1985<br>RUDAT, 1948<br>SCHULTZ, 1956<br>SELENKA, 1892<br>THOMMEN, 1981   | 8               | 1 double monste |
| fuscata          | ITANI, 1959<br>MATSUI, 1979, cited in NAKAMICHI, 1983<br>NAKAMICHI, 1983<br>TANAKA <i>et al.</i> , 1970  | 4               |                 |
| mulatta          | ANONYMOUS, 1979<br>ASANOW & LIPPERT, 1976<br>COURTNEY & VALERIO, 1968<br>DEETS & HARLOW, 1974<br>GAREY et al., 1985<br>HARTMAN, 1943<br>HENDRICKX & NELSON, 1971<br>HINDE, 1969, 1972<br>KOFORD et al., 1966<br>LAPIN & YAKOVLEVA, 1963<br>MAHONEY et al., 1979<br>NESTURKH, 1959<br>PASZTOR & VAN HORN, 1976, 1979<br>RAWLINS & KESSLER, 1986<br>RAWLINS & KESSLER, 1986<br>RAWLINS et al., 1984<br>SCHRIER & POVAR, 1984<br>SCHULTZ, 1948<br>SPENCER-BOOTH, 1968<br>TAUB, 1983<br>VALERIO et al., 1969<br>VAN WAGENEN, 1968a, 1972<br>VAN WAGENEN & ASLING, 1964 | 33              | 1 double monste |
| nigra            | Breitinger, 1951   | 1               | 1 triple birth  |
| radiata          | Hendrickx & Nelson, 1971<br>Rahaman & Parthasarathy, 1969  | 3               | -               |
| sinica x radiata | HAMERTON, 1937   |                 |                 |
| sylvanus         | Burton & de Pelham, 1979<br>Burton & Sawchuk, 1974<br>Paul & Thommen, 1984a, b<br>Schaub, 1987   | 8               |                 |

 TABLE 1 – Multiple births in nonhuman catarrhine primates, as compiled from a survey of the literature.

(continued)

### MULITPLE BIRTHS IN CATARRHINE MONKEYS AND APES

| TABLE 1 | (continued) |
|---------|-------------|
|---------|-------------|

| Species                        | References   | Number of cases | Remarks |
|--------------------------------|--|-----------------|---------|
| CERCOCEBUS                     |  |                 |         |
| torquatus                      | HENDRICKX & NELSON, 1971   |                 |         |
| PAPIO                          |  |                 |         |
| anubis                         | HENDRICKX <i>et al.</i> , 1968, 1971<br>Hill, 1970<br>Schultz, 1948  | 5               |         |
| hamadryas                      | Abel 1932, 1933<br>Asanow & Lippert, 1976<br>Breitinger, 1951<br>Bungartz, 1949<br>Eiffert, 1951<br>Heck, 1916<br>Hediger & Zweifel, 1962<br>Knottnerus-Meyer, 1909<br>Lapin & Yakovleva, 1963<br>Nesturkh, 1939<br>Nogge, 1981, 1982, 1983<br>Rudat, 1948 | 15              |         |
| papio                          | RAFERT & VOJIK, 1983   | 1               |         |
| ursinus                        | Fitzsimons, 1919<br>Pienaar, 1964  | 3               |         |
| THEROPITHECUS                  |  |                 |         |
| gelada                         | Anonymous, 1968  | 1               |         |
| P. hamadryas x T.<br>gelada    | ASANOW & LIPPERT, 1976   | 2               |         |
| MANDRILLUS                     |  |                 |         |
| sphinx                         | CRANDALL, 1964<br>Fiedler <i>et al.</i> , 1968<br>Hill, 1970<br>Littlewood & Smith, 1979<br>Witstruk, 1985   | 6               |         |
| CERCOPITHECUS                  |  |                 |         |
| albogularis                    | WISLOCKI, 1939   | 1               |         |
| pygerythrus                    | Fitzsimons,1919  | 2               |         |
| sabaeus                        | Anonymous, 1932  | 1               |         |
|                                | Stott, 1946  |                 |         |
| ERYTHROCEBUS                   |  |                 |         |
| patas                          | Asanow & Lippert, 1976<br>Sly <i>et al.</i> , 1983   | 3               |         |
| COLOBUS                        |  |                 |         |
| guereza uellensis<br>PRESBYTIS | Crandall, 1964   | 1               |         |
| entellus                       | Hrdy, 1976, 1977<br>Mohnot & Mohnot, 1982<br>Sapkal, 1984  | 8               |         |
| melalophos                     | Bennett, 1982, 1988  | 1               |         |
| NASAL1S                        |  |                 |         |
| larvatus                       | Schultz, 1942<br>Wislocki, 1939  | 1               |         |
| Total for Cercopithecoidea     |  | 116             |         |

| TABLE 1 | (continued) |
|---------|-------------|

| Species              | References                              | Number of cases | Remarks         |
|----------------------|---|-----------------|-----------------|
| HYLOBATES            |   |                 |                 |
| lar                  | Ellefson, 1974                          | 5               |                 |
|                      | MOOTNICK, 1984                          |                 |                 |
|                      | SWIGERT, 1983                           |                 |                 |
| syndactylus          | SCHMIDT, in press                       | 5               |                 |
|                      | SULAK, 1984                             |                 |                 |
|                      | YOUNG, 1984, 1985                       |                 |                 |
| PONGO                |   |                 |                 |
| pygmaeus             | ANONYMOUS, 1977, 1978a, b, c, d         | 11              |                 |
|                      | BOND & BLOCK, 1982                      |                 |                 |
|                      | HEINRICHS & DILLINGHAM, 1970            |                 |                 |
|                      | JONES, 1982                             |                 |                 |
|                      | KRUMBIEGEL, 1954                        |                 |                 |
|                      | LANG, 1975                              |                 |                 |
|                      | NELSON, 1974                            |                 |                 |
|                      | Olsen, 1976                             |                 |                 |
|                      | OMAR, cited in BENNETT, 1988            |                 |                 |
|                      | SAVAGE, 1982                            |                 |                 |
|                      | SAVAGE & SNOWDON, 1982                  |                 |                 |
|                      | YELVERTON, 1974                         |                 |                 |
| GORILLA              | ,                                       |                 |                 |
| gorilla              | Anonymous, 1981                         | 6               |                 |
| 8                    | FLEISCHHACKER, 1968                     |                 |                 |
|                      | GRZIMEK et al., 1968                    |                 |                 |
|                      | HANNA & JULY, 1985                      |                 |                 |
|                      | KIRCHSHOFER <i>et al.</i> , 1968        |                 |                 |
|                      | MURPHY, 1982                            |                 |                 |
|                      | ROSEN, 1972                             |                 |                 |
|                      | SABATER-PI, 1982                        |                 |                 |
|                      | WATTS & HESS, 1988                      |                 |                 |
|                      | YERKES PRIMATE CENTER, RECORDS (1981),  |                 |                 |
|                      | unpubl.                                 |                 |                 |
| PAN                  | unpuol.                                 |                 |                 |
| troglodytes          | Anonymous, 1972                         | 37              | 3 triple births |
| il Oglouyies         | BOURNE, 1967                            | 51              | 5 uipie onuis   |
|                      | BOURNE <i>et al.</i> , 1975             |                 |                 |
|                      | BREITINGER, 1951                        |                 |                 |
|                      | BÜTZER & JEKER, 1981, p. 90             |                 |                 |
|                      | GEISSMANN, 1990                         |                 |                 |
|                      | GEWALT & MASSELTER, 1977                |                 |                 |
|                      | GOODALL, 1979, 1983, 1986               |                 |                 |
|                      | GUILLOUD, 1969                          |                 |                 |
|                      | HEDIGER & ZWEIFEL, 1962                 |                 |                 |
|                      | KASZA, 1977                             |                 |                 |
|                      | MARTIN, 1981                            |                 |                 |
|                      | MAUERHOFER, 1983                        |                 |                 |
|                      | NESTURKH, 1989                          |                 |                 |
|                      |   |                 |                 |
|                      | NISSEN & YERKES, 1945                   |                 |                 |
|                      | PEACOCK & ROGERS, 1959<br>ROBINSON 1987 |                 |                 |
|                      | ROBINSON, 1987<br>ROSENTHAL 1981        |                 |                 |
|                      | ROSENTHAL, 1981                         |                 |                 |
|                      | SCHULTZ, 1948                           |                 |                 |
|                      | SEAL et al., 1985                       |                 |                 |
|                      | SHTEFKO, 1940                           |                 |                 |
|                      | Shtefko & Khar'kov, 1946                |                 |                 |
|                      | TOMILIN & YERKES, 1935                  |                 |                 |
|                      | TSVETAYEVA, 1941, cited in LAPIN &      |                 |                 |
|                      | Yakovleva, 1965                         |                 |                 |
|                      | Yамамото, 1967                          |                 |                 |
|                      | Yerkes, 1954, 1943                      |                 |                 |
| Total for Hominoidea |   | 62              |                 |

often the case in free-ranging primates), twins often cannot be recognized as such with certainty (GOODALL, 1983, 1986; KRISHNAN, 1971, p. 540; YERKES, 1934).

Also excluded from comparison was a presumed case of superfetation in a patas monkey (*Erythrocebus patas*): a female gave birth to two «full term» young within an interval of three months (LEAKEY, 1969).

The distribution of twinning throughout the various species supports the observation by SCHULTZ (1948) that twins among monkeys and apes seem to be found particularly in species which are especially numerous both in the wild and in captivity and which breed most readily in collections, i.e., macaques (*Macaca mulatta*), baboons (*Papio hamadryas*), and chimpanzees (*Pan troglodytes*). It is therefore quite probable that, as more births are recorded, twinning will be found to occur in a wider variety of species.

GEISSMANN

## Triple births

Only four cases of triple births have been reported for nonhuman catarrhine primates. When «for the first time in history birth of triplets in a mookey» (*Macaca mulatta*) was reported in the New York press, HARTMAN (1938) reviewed the evidence and concluded «that the case was not one of multiple birth but one of multiple kidnapping». However, since the same female delivered a double-headed monster one year later, HARTMAN (1943) subsequently wondered «if the mother should not perhaps be credited at least with twins (though not with triplets)».

Apparently, only one case of a triple birth in an Old World monkey has been reliably recorded: In 1945, a black Celebes macaque *(Macaca nigra)* gave birth to triplets. All infants were stillborn and the mother died from exhaustion (BREITINGER, 1951).

The only other cases of triplets (3 sets) have all been reported for the chimpanzee:

- The first set of triplets was reported from the Yerkes Laboratories, Florida (BOURNE, 1967) and was born in 1967. One of the prematurely born infants (the male) was stillborn, the other two (females) soon died, one during the first day, the other on the second day after birth. The body weights of the three infants ranged between 520 and 635 g.

- A second record of a chimpanzee triple birth was provided by KASZA (1977). The triplets, born 1976 in the Veszprém Zoological Garden, were found dead. They were very small, the weight of one of the newborn being merely 280g. The average chimpanzee birth weight has been reported to range between 1. 5 and 2 kg (KEELING & ROBERTS, 1972).

- Another female chimpanzee gave birth to a set of triplets at the Lincoln Park Zoological Gardens, Chicago in 1979 (ROSENTHAL, 1981). Two of the three male infants were dead when they were discovered, the third male died on the seventh day.

Although the frequency of triple births in the total of multiple births (see *Table 1*) seems to be somewhat lower in Old World monkeys (0.9% or 1 in 116) than in apes (4.8% or 3 in 62), the difference is not statistically significant (Fisher exact probability test, p = 0.23). A comparison between chimpanzees and non-chimpanzees approaches significance (Fisher exact probability test, p = 0.057).

Of the four recorded sets of triplets, most infants were stillborn; none survived longer than 7 days.

GEISSMANN

## Zygosity of twin sets

The type of twinning is known chiefly for those sets of twins consisting of a male and a female, which are clearly dizygotic. Such is the case in 17 out of 52 sets for cercopithe-coid monkeys, and in 16 out of 43 sets for apes.

Only in a few cases of same-sexed twin pairs has the determination of zygosity actually been attempted. Examination of the ovaries and/or the placental membranes was conducted in some instances (HEIN *et al.*, 1985; SAPKAL, 1984; VAN WAGENEN, 1972; WISLOCKI, 1939). This evidence, however, may sometimes be ambiguous (HENDRICKX *et al.*, 1968; WISLOCKI, 1939; see also SAPKAL, 1984). Moreover, as the afterbirth is usually consumed, in most cases by the mother, examination of the placental membranes is often not possible.

In five cases, zygosity in same-sexed twins was evaluated by comparison of morphological characteristics (ABEL, 1933; BURTON & DE PELHAM, 1979; FLEISCHHACKER, 1968; NAKAMICHI, 1983; ROSEN, 1972). With one exception, the diagnosis in each of these studies was in favour of dizygotic (= fraternal) twins. In two cases, the evidence was ambiguous (ABEL, 1933; NAKAMICHI, 1983).

In six out of 12 sets of same-sexed twins, investigation of the type of twinning resulted in supporting dizygosity (BURTON & DE PELHAM, 1979; FLEISCHHACKER, 1968; GOODALL, 1983, 1986; GRZIMEK *et al.*, 1968; HANNA & JULY, 1983; KIRCHSHOFER *et al.*, 1968; ROSEN, 1972; VALERIO *et al.*, 1969), but the method used has not been described in each case.

Six cases of monozygotic (= identical) twins have been reported: two sets in Macaca mulatta (VAN WAGENEN, 1968a, 1972) and one set each in M. arctoides (CHRISTIE, 1969), M. fascicularis (HEIN et al., 1985), Presbytis entellus (SAPKAL, 1984), Pan troglodytes (BOURNE, 1967), the latter being part of a triple birth. In addition, two cases of conjoined or incomplete twins have been reported, one for Maeaca fascicularis (BOLK, 1926) and one for M. mulatta (HARTMAN, 1943). Including these double monsters, also considered as monozygotic twins by SCHULTZ (1948, 1956), BREITINGER (1951) and BENIRSCHKE (1986), the available evidence amounts to eight cases.

It seems that monozygotic twins are very rare in comparison with dizygotic ones: The six cases of identical twins (without double monsters) correspond to 13.3% of the 45 sets with known zygosity. However, this proportion is influenced by the fact that dizygotic twins are more readily recognized (at least the pairs of unlike sex). As zygosity is unknown in a large part (80.6%) of the same-sexed twins (n = 62 sets without double monsters), the actual number of monozygotic twins may be underestimated.

Table 2 gives the number of sets of twins consisting of a) two males (MM), b) one

| Species                    | References                             |    | Twin ty | pe |
|----------------------------|--|----|---------|----|
|                            |  | MM | MF      | FF |
| MACACA                     |  |    |         |    |
| arctoides                  | CHRISTIE, 1969                         | 1  |         |    |
| fascicularis               | Anonymous, 1982                        | 1  |         |    |
|                            | HEIN <i>et al.</i> , 1985              |    |         | 1  |
|                            | RUDAT, 1948                            | 1  |         |    |
| fuscata                    | MATSUI, 1979, cited in NAKAMICHI, 1983 | 1  |         |    |
|                            | Nakamichi, 1983                        |    | 1       |    |
| mulatta                    | ASANOW & LIPPERT, 1976                 | 2  | 3       | 1  |
|                            | Hendrickx & Nelson, 1971               |    | 1       | 1  |
|                            | KOFORD et al., 1966                    | 1  |         |    |
|                            | RAWLINS et al., 1984                   |    | 1       |    |
|                            | Spencer-Booth, 1968                    |    |         | 1  |
|                            | TAUB, 1983                             | 2  | 2       |    |
|                            | VALERIO et al., 1969                   | 1  |         |    |
|                            | VAN WAGENEN, 1972                      |    | 1       | 2  |
| radiata                    | Hendrickx & Nelson, 1971               |    |         | 1  |
| sylvanus                   | Schaub, 1987                           | 1  | 2       | 1  |
| PAPIO                      |  |    |         |    |
| anubis                     | HENDRICKX et al., 1968                 | 1  |         |    |
| papio                      | RAFERT & VOJIK, 1983                   |    |         | 1  |
| hamadtyas                  | ABEL, 1933                             | 1  |         |    |
|                            | ASANOW & LIPPERT, 1976                 | 2  | 1       | 4  |
|                            | Breitinger, 1951                       | 1  |         |    |
|                            | NOGGE, 1981                            | 1  |         |    |
|                            | NOGGE, 1982                            |    | 1       |    |
| hamadryas x T. gelada      | ASANOW & LIPPERT, 1976                 | 1  | 1       |    |
| ERYTHROCEBUS               |  |    |         |    |
| patas                      | ASANOW & LIPPERT, 1976                 | 1  |         |    |
| PRESBYTIS                  |  |    |         |    |
| entellus                   | Mohnot & Mohnot, 1982                  | 1  | 2       |    |
|                            | SAPKAL, 1984                           |    |         | 1  |
| melalophos                 | Bennett, 1988                          |    |         | 1  |
| NASALIS                    |  |    |         |    |
| larvatus                   | WISLOCKI, 1939                         |    | 1       |    |
| Total for Cercopithecoidea |  | 20 | 17      | 15 |

 TABLE 2 – Number of twin sets consisting of two males (MM), of one male and one female (MF), and of two females (FF), respectively, for each species separately.

#### MULITPLE BIRTHS IN CATARRHINE MONKEYS AND APES

| Species              | References   |    | Twin type |    |
|----------------------|--|----|-----------|----|
|                      |  | MM | MF        | FF |
| HYLOBATES            |  |    |           |    |
| lar                  | SWIGERT, 1983  |    |           | 1  |
| syndactylus          | SCHMIDT, in press  | 2  |           | 1  |
| PONGO                |  |    |           |    |
| pygmaeus             | JONES, 1982  | 1  | 6         | 1  |
| GORILLA              |  |    |           |    |
| gorilla              | Hanna & July, 1983   | 1  |           |    |
|                      | KIRCHSHOFER et al., 1968                                   |    |           | 1  |
|                      | ROSEN, 1972  | 1  |           |    |
|                      | SABATER-PI, 1982   |    | 1         |    |
|                      | WATTS & HESS, 1988   |    |           | 1  |
|                      | YERKES PRIMATE CENTER, RECORDS (1981), unpubl.             | 1  |           |    |
| PAN                  |  |    |           |    |
| troglodytes          | GEWALT & MASSELTER, 1977; and Mr F. Ostenrath, pers. comm. |    | 1         |    |
|                      | GOODALL, 1979  | 1  |           |    |
|                      | HEDIGER & ZWEIFEL, 1962                                    |    | 1         |    |
|                      | GEISSMANN, 1990  | 6  | 5         | 5  |
|                      | MAUERHOFER, 1983, and pers. comm.                          |    |           | 1  |
|                      | Robinson, 1987   | 1  |           |    |
|                      | SCHULTZ, 1948  | 1  | 1         |    |
|                      | Shtefko, 1940  |    | 1         |    |
|                      | Үамамото, 1967   | 1  |           |    |
| Total for Hominoidea |  | 16 | 16        | 11 |

TABLE 2 (continued)

mule and one female (MF), and c) two females (FF). Compared with a random combination of the sexes (MM:MF:FF = 1:2:1), the proportion of sets of MF twins is significantly lower in the cercopithecoid sample and in the combined catarrhine sample (Chi-square tests, df = 2, p < 0.05 in both comparisons), but not in the hominoid sample (p > 0.10). This provides indirect evidence of the existence of a substantial proportion of homozygotic sets in at least the cercopithecoid twin sample.

The frequencies of monozygotic and dizygotic twins can be estimated from the information about the number of twins of like and unlike sex. If the sex ratio is 1/2, then half the dizygotic twins will, on average, be like-sexed. The number of monozygotic twins can therefore be estimated by subtracting the number of unlike-sexed twins, which are listed as MF in *Table 2*, from the number of like-sexed twins: (MM + FF) – MF. This method is usually known as 'Weinberg's method' or 'difference method' (WEINBERG, 1901-02, p. 369f). The frequently used expression 'differential method' stems from an erroneous translation of WEINBERG's «Differenzmethode» (ALLEN, 1981).

| total number of twin sets (N). |                     |    |    |    |          |                |  |  |
|--------------------------------|---------------------|----|----|----|----------|----------------|--|--|
|                                | Number of twin sets |    |    | Ν  | Monozygo | otic twins (%) |  |  |
|                                | MM                  | MF | FF |    | (1)      | (2)            |  |  |
| Cercopithecoidea               | 20                  | 17 | 15 | 52 | 34.6     | 34.0           |  |  |
| Hominoidea                     | 16                  | 16 | 11 | 43 | 25.6     | 24.6           |  |  |
| Total (Catarrhini)             | 36                  | 33 | 26 | 95 | 30.5     | 29.7           |  |  |

 TABLE 3 – Number of twin sets consisting of two males (MM), of one male and one female (MF), and of two females (FF), respectively, and the estimated proportion of monozygotic twins, calculated from the total number of twin sets (N).

<sup>1</sup> Difference method (WEINBERG, 1901-02).

<sup>2</sup> Method of maximum likelihood (see WATERHOUSE, 1950, or GITTELSOHN & MILHAM, 1964, 1965).

The number of monozygotic twins estimated by the difference method is 18 out of 52 sets (34. 6%) for cercopithecoids, 11 out of 43 (25.6%) for hominoids, and 29 out of 95 (30.5%) for the combined sample of catarrhine monkeys and apes (*Table 3*). The estimate for the hominoid sample is not significantly lower than for the cercopithecoid sample (Chi-square test, df = 1, Chi square = 0.906, p > 0.30).

The proportion of monozygotic twins calculated from the total number of twin maternities varies considerably between human populations (from about 9 to 65%, see e.g. Friksson, 1973, p. 16), and the tentative estimates for Old World monkeys presented here fall well within this range. However, the situation may be different for other groups of primates: «All, or practically all, twinning may be dizygotic in prosimians, as it is in marmosets and sheep.» (PASZTOR & VAN HORN, 1979, p. 229; see also PASZTOR & VAN HORN, 1976, p. 336).

A modification of the difference method which does not assume a sex ratio of 1:1, the method of maximum likelihood (WATERHOUSE, 1950, or GITTELSOHN & MILHAM, 1964, 1965), was also applied to the same data set (*Table 3*). The results are similar to that of the difference method. The percentage of homozygotic twins estimated was 34.0% for cercopithecoids, 24.6% for hominoids, and 29.7% for the combined samples.

The estimates presented here can only he very rough approximations. This is due not only to the small sample sizes, but also to the fact that the various catarrhine species are unequally represented in the samples used to estimate the proportions of monozygotic and dizygotic twins. For instance, two species make up 58% of the cercopithecoid sample (*Macaca mulatta*: 37%, and *Papio hamadryas*: 21%), and one species, the chimpanzee, contributes 58% to the hominoid sample (see *Table 2*). Further, the assumptions underlying the difference method have been critically discussed, for instance by BULMER (1976), JAMES (1979), ALLEN (1981), and BOKLAGE (1985), and the latter three authors raise serious objections regarding the accuracy of the method.

The rate of monozygotic and clizygotic twin births in the total number of maternities can also be estimated, if the twinning frequency is known. Such an estimate, although tentative, is presented at the end of chapter 8.

### Complications in gestation and birth

In humans, twins are known to he subject to both an increased risk of perinatal death (e.g. BARR & STEVENSON, 1961; CHANDRA & HARILAL, 1978; GITTELSOHN & MILHAM 1965; Leetz, 1976; NAEYE *et al.*, 1978; SELVIN, 1972; YERUSHALMY & SHEERAR, 1940), and a greater likelihood of certain congenital malformations, as compared to singletons (e.g. HAY & WEHRUNG, 1970; LAYDE *et al.*, 1980; MYRIANTHOPOULOS, 1976).

Large litter size has been cited as one of the principal causes of neonatal death in some strepsirhine primates (Lemuridae) (BENIRSCHKE *et al.*, 1985). For nonhuman catarrhine primates, at least in captivity, multiple pregnancies have been commonly reported to result in miscarriage, stillbirth or premature birth of one or both fetuses (e.g. HENDRICKX & NELSON, 1971; KEELING & ROBERTS, 1972). However, it has apparently not been demonstrated that perinatal death of Old World monkeys and apes is actually more frequent for twins than for singletons, with one exception: In chimpanzees (*Pan troglodytes*), SEAL *et al.* (1985) found that twins have a greater risk of perinatal death than single births (see below).

In humans, twins (especially the second born) have been reported to be more likely to die or to show marked neurological and behavioural disorders as a result of perinatal hypoxia (NAEYE *et al.*, 1978; ZAHÁLKOVÁ, 1978). Perinatal hypoxia has also been suspected to account for the similar deficits displayed by the second born of a pair of twin orangutans (SAVAGE, 1982; SAVAGE & SNOWDON, 1982).

Congenital disorders have been reported for catarrhine primates in five cases:

- one of two aborted (nearly term) fetuses in a white-throated guenon (*Cercopithecus albogularis*) was deformed (Wislocki, 1939);

- one of two prematurely and stillborn rhesus monkey twins showed complex teratological defects (LAPIN & YAKOVLEVA, 1963);

- in a set of stillborn male twins in *Macaca arctoides*, one infant was normal, except for small size, the other one was an encephalic (CHRISTIE, 1969);

- one animal of a set of monochorial twins in *M. fascicularis* was grossly malformed. It lacked the head, upper extremities and heart, but showed large vascular anostomoses to the other, normal twin. This congenital anomaly (acardius acephalus) is very rare in humans and has been reported only from multiple-birth gestations, most commonly monozygotic twins (HEIN *et al.*, 1985);

- in a triple birth in a chimpanzee, two of the infants were stillborn and had never developed a brain (ROSENTHAL, 1981).

Two instances of so-called double-monsters (conjoined twins) have been found in stillborn macaques. The specimen reported by BOLK (1926) in *M. fascicularis* had two

heads, two trunks, two vertebral columns (including tails), two pairs of arms, but only one pair of legs (an ileopagus, according to the classification in GEDDA, 1951, 1961). The *Macaca mulatta* specimen of HARTMAN (1943; see also the figures in SCHULTZ, 1956, 1972) represented a less complete duplication: it had two partly united heads and a doubling of the spinal column from the mid-thoracic region upward (teratodymus).

In *Table 4*, twin births with known outcome are listed for each species. Triple births and double monsters are not included, since they have been treated previously. Infants which died within one month (30 days) after birth are considered here as representing reproductive failure and are listed in a separate column; twins which died later are listed as surviving offspring in the table. Of course, death of a twin need not be related to the twinning situation itself. A sharp distinction cannot usually be drawn and was not attempted. Therefore, in *Table 4*, the column of infants which died within one month after birth contains also one baboon twin (*Papio hamadryas*) bitten to death at the age of 12 days by an adult male (HEDIGER & ZWEIFEL, 1962).

Of 104 individual twin infants of Cercopithecoidea (Old World monkeys), only 53 (51.0%) survived, whereas 41 (39.4%) were aborted or stillborn, and 10 (9.6%) died within one month after birth. Of 84 twin infants of Hominoidea, 49 (58.3%) survived. Aborted and stillborn infants make up 23 (27.4%), and the infants which died within one month after birth amount to 12 (14.3%). From this, it might seem that in captivity Hominoidea twins have a slightly higher chance of surviving than the Cercopithecoidea twins. The difference is, however, not significant (Chi-square test, df = 2, p > 0.10).

For several colonies of Old World monkeys, combined rates of stillbirths and abortions in single births have been provided (see e.g. KUSHNER et al., 1982; RAWLINS et al., 1984; SMALL, 1982). These values show considerable variation: they range between 4.3-52.3% of conceptions, several of the values being close to the value for Old World monkey twins (39.4%). A comparison within only one species (Macaca mulatta) again gives ambiguous results. The rate of abortions and stillbirths in twins, as derived from Table 4, is 31.8% (7 in 22 twins). A significant difference (Chi-square test, df = 1, p < 10.025) was found in comparison with the reported number of 80 stillbirths and abortions in 616 conceptions of laboratory bred mothers (VALERIO et al., 1969), and in another comparison (p < 0.0005) with the reported 4.3% of stillbirths and abortions in 1171 births of the Cayo Santiago colony (RAWLINS et al., 1984). In comparison with other rates (141 in 612, and 75 in 401 conceptions, HENDRICKX & NELSON, 1971, and VAN WAGENEN, 1972, respectively), however, no significant difference was found (Chi-square tests, df = 1, p > 0.1). In the samples for single births (HENDRICKX & NELSON, 1971; RAWLINS et al., 1984; VALERIO et al., 1969; VAN WAGENEN, 1972), a few twin births are also included and had to be removed for comparison with the present sample of twin births. In those samples where the outcome of the twin births has not been reported (HENDRICKX & NELSON, 1971; RAWLINS et al., 1984; VALERIO et al., 1969), all known twin births were regarded as abortions and subtracted, in order to compare our rate for twins with the *minimal rate* for singletons. In one colony (HENDRICKX & NELSON, 1971), the rate of stillbirths and abortions is based on a sample of 612 conceptions. The exact number of twin births in this sample has not been provided, but the authors recorded 4 pairs of twins in a larger sample of 840 births. The rate of stillbirths and abortions in this colony does not differ significantly from the present sample of twin births, irrespective of whether a correction for 4 sets of twins is made or not.

In the rhesus monkey, neonatal deaths on or before 30 days of age have been reported to occur in 10.8% or 80 in 742 live births (HIRD *et al.*, 1975). This rate is again not statistically different (Chi-square test, df = 1, p > 0.20) from the corresponding

### MULITPLE BIRTHS IN CATARRHINE MONKEYS AND APES

| Species                    | References   | Pairs (p), individuals (i) |                       |                           | Total                      |
|----------------------------|--|----------------------------|-----------------------|---------------------------|----------------------------|
|                            |  | Sur-<br>vived              | Aborted/<br>stillborn | Died<br>within 1<br>month | number<br>of twin<br>pairs |
| MACACA                     |  |                            |                       |                           |                            |
| arctoides                  | CHRISTIE, 1969                                     |                            | 1p                    |                           | 1                          |
|                            | HENDRICKX & NELSON, 1971                           |                            | 1p                    |                           | 1                          |
| fascicularis               | HEIN <i>et al.</i> , 1985                          |                            | 1p                    |                           | 1                          |
|                            | RUDAT, 1948  | 1i                         |                       | 1i                        | 1                          |
| fuscata                    | MATSUI, 1979, cit. in NAKAMICHI, 1983              | 1p<br>1m                   |                       |                           | 1<br>1                     |
| mulatta                    | NAKAMICHI, 1983                                    | 1p<br>2=2:                 | 11:                   | 1i                        | 5                          |
| mulalla                    | Asanow & Lippert, 1976<br>Hendrickx & Nelson, 1971 | 2p2i                       | 1p1i<br>2p            | 11                        | 2                          |
|                            | SPENCER-BOOTH, 1968                                | 1p                         | <b>-</b> p            |                           | 1                          |
|                            | VAN WAGENEN, 1972                                  | 3p                         |                       |                           | 3                          |
| sinica x radiata           | HAMERTON, 1937                                     |                            | 1p                    |                           | 1                          |
| sylvanus                   | Schaub, 1987                                       | 1p1i                       | 4p                    | 2p1i                      | 8                          |
| PAPIO                      |  |                            |                       |                           |                            |
| hamadtyas                  | ABEL, 1932, 1933                                   |                            | 1p                    |                           | 1                          |
|                            | Asanow & Lippert, 1976                             | 3p                         | 3p                    | 1p                        | 7                          |
|                            | BREITINGER, 1951                                   | 1p                         |                       |                           | 1                          |
|                            | Bungartz, 1949<br>Hediger & Zweifel, 1962          | 1p<br>1i                   |                       | 1i                        | I<br>1                     |
|                            | Nogge, 1981, 1982, 1983                            | 3p                         |                       | 11                        | 3                          |
| hamadryas x T. gelada      |  | - 1                        | 2p                    |                           | 2                          |
| papio                      | RAFERT & VOJIK, 1983                               | 1p                         | 1                     |                           | 1                          |
| usrinus                    | FITZSIMONS, 1919                                   | 1p                         |                       |                           | 1                          |
| CERCOPITHECUS              |  |                            |                       |                           |                            |
| albogularis                | WISLOCKI, 1939                                     |                            | 1p                    |                           | Ι                          |
| pygeiythrus                | Fitzsimons, 1919                                   | 1p                         |                       |                           | 1                          |
| sabaeus                    | Stott, 1946  |                            | 1p                    |                           | 1                          |
| ERYTHROCEBUS               |  |                            |                       |                           |                            |
| patas                      | ASANOW & LIPPERT, 1976                             |                            | 1p                    |                           | 1                          |
| PRESBYTIS                  |  |                            |                       |                           |                            |
| entellus                   | Hrdy, 1976   | 3p                         |                       |                           | 3                          |
| melalophos                 | Bennett, 1982, 1988                                | 1p                         |                       |                           | 1                          |
| Total for Cercopithecoidea |  | 24p5i                      | 20pli                 | 3p4i                      | 52                         |
|                            |  |                            |                       |                           | (continue                  |

 TABLE 4 – Outcome of twin births in nonhnman catarrhine primates.

(continued)

| Species              | References                     | Pairs (p),    | individuals           | (i)                       | Total                      |
|----------------------|--------------------------------|---------------|-----------------------|---------------------------|----------------------------|
|                      |                                | Sur-<br>vived | Aborted/<br>stillborn | Died<br>within 1<br>month | number<br>of twin<br>pairs |
| HYLOBATES            |                                |               |                       |                           |                            |
| lar                  | Ellefson, 1974                 | 1p            |                       |                           | 1                          |
|                      | MOOTNICK, 1984                 | 1p1i          | 1i                    |                           | 2                          |
| syndactylus          | SCHMIDT, in press              | 2p1i          | 1i                    |                           | 3                          |
| PONGO                |                                |               |                       |                           |                            |
| pygmacus             | JONES, 1982                    | 6p2i          | 1p1i                  | 1i                        | 9                          |
| GORILLA              |                                |               |                       |                           |                            |
| gorilla              | KIRCHSHOFER et al., 1968       | 1p            |                       |                           | 1                          |
|                      | Rosen, 1972                    |               | 1p                    |                           | 1                          |
|                      | SABATER-PI, 1982               | 1i            |                       | 1i                        | 1                          |
|                      | WATTS & HESS, 1988             |               |                       | 1p                        | 1                          |
|                      | YERKES PRIMATE CENTER, RECORDS |               |                       |                           |                            |
|                      | (1981), unpubl.                |               | 1i                    | 1i                        | 1                          |
| PAN                  |                                |               |                       |                           |                            |
| troglodytes          | GEISSMANN, 1990                | 4p6i          | 4p4i                  | 1p4i                      | 16                         |
|                      | GOODALL, 1979                  | 1p            |                       |                           | 1                          |
|                      | HEDIGER & ZWEIFEL, 1962        | 1i            | 1i                    |                           | 1                          |
|                      | MAUERHOFER, 1983               | 1p            |                       |                           | 1                          |
|                      | ROBINSON, 1987                 | 1i            |                       | 1i                        | 1                          |
|                      | Shtefko, 1940                  |               | ip                    |                           |                            |
|                      | Yамамото, 1967                 | 1p            |                       |                           |                            |
| Total for Hominoidea |                                | 18p13i        | 7p9i                  | 2p8i                      | 42                         |

TABLE 4 (continued)

value for cercopithecoid twins (15.9% or 10 in 63 live births, see Table 4).

It can therefore be stated that convincing evidence for a higher perinatal mortality rate in cercopithecoid twins is lacking. The failure to find a consistent difference between perinatal mortality in twins and single births may be due to the small sample sizes and to the fact that comparison was made with data derived from several species and colonies. It has been demonstrated that perinatal mortality within a colony of rhesus macaques may vary with different caging conditions (HIRD *et al.*, 1975), and with the proportion of imported pregnant monkeys to laboratory-bred mothers (VALERIO *et al.*, 19691. Considerably better data are required before any definite conclusions can be drawn.

Some evidence for higher perinatal mortality is, however, available for chimpanzees. A within-colony comparison of perinatal mortality is possible for the colony at the Yerkes Regional Primate Research Center. The outcome in single conceptions can be computed from the separately listed data on pregnancy outcome in all conceptions and in multiple conceptions only (MARTIN 1981, pp. 346 and 349). The rate of abortions and stillbirths is higher in twins (31.8% or 7 in 22 conceptions) than in singletons (12.9% or 36 in 279

conceptions); the difference is statistically significant (Chi-square test, df = 1, p < 0.025).

A re-analysis of the data extracted directly from the record files of the Yerkes Primate Center shows that some of the information on twin survival provided by MARTIN (1981, p. 349) must be inaccurate. For instance, the first twin in MARTIN's (1981) list (a male born in 1933) is stated to have died after 182 days; in fact, it died in 1948 at the age of about 15 years. The twin sister of this male is said to have died after 457 days, whereas she was actually traded in 1970, still alive, at the age of about 36.5 years! Several similar errors occur in this list, and a corrected and updated version of it will be published elsewhere (GEISSMANN, 1990). For the analysis of *perinatal* death, however, only one twin changes its position. The corrected rate of stillbirths thus becomes 36.4% (or 8 out of 22 conceptions), and the evidence for a higher perinatal mortality in this sample of twins becomes even more significant (Chi-square test, df = 1, p < 0.005).

SEAL *et al.* (1985) analysed relatively large samples of twins in chimpanzees (22 sets in 1311 births), gorillas (two sets in 246 births), and orang-utans (seven sets in 626 births), which were extracted from international studbooks and from ISIS (International Species Information System). These authors found that «chimpanzee twins have a two- to fourfold greater risk of being stillborn or dying the day of birth (34% vs 8.9%, G = 20.56, p << 0.01) and of dying in the first year (45% vs 8.9%, G = 21.0, p << 0.01) than single births.» In orang-utan twins, no significant difference was found, but this may be due to the small sample size. No statistical test could be carried out for the gorilla sample, since only two twin births were included in these records.

The present report includes slightly larger sample of twins for the latter two species: In 9 sets of orang-utan twins, 3 individuals were aborted or stillborn, and in 5 sets of gorilla twins, 3 individuals were aborted or stillborn (see *Table 4*). The samples of single births used by SEAL *et al.* (1985) can be calculated by subtraction of their samples of multiple births from their total samples of births, for each species, respectively. A comparison of perinatal mortality between these single births and the twin samples of the present investigation fails to yield evidence for a higher rate of stillbirths and abortions in twins (Fisher exact probability test, p > 0.2 for orang-utans, p > 0.3 for gorillas).

At least in captive chimpanzees, therefore, twin offspring seem to be at considerable risk at birth. It has been suggested that this may also apply to mothers of twins in various primates (BREITINGER, 1951; FLEISCHHACKER, 1968). The evidence for this is scarce, however, and cannot be statistically evaluated. In one case of an orang-utan twin birth, one placenta was retained and the mother developed a severe postparturient endometritis (ANONYMOUS, 1978c, d). In two cases, the mother actually died during or after the birth of twins:

– A bonnet macaque (*Macaca radiata*), pregnant by a toque macaque (*M. sinica*), died in labour. At necropsy the uterus was found to contain two fully developed normal fetuses and was in a condition of paralytic over-distension. «It appeared that labour had commenced, but had not progressed because of uterine inertia» (HAMERTON, 1937). It is unknown whether the condition of an interspecific hybridization may have influenced the outcome of this pregnancy.

- SHTEFKO (1940), SHTEFKO and KHAR'KOV (1946), and TSVETAYEVA (1941, cited in LAPIN & YAKOVLEVA, 1963) reported on a female chimpanzee which died from eclampsia without convulsions, four days after the premature delivery of twins which survived only a few hours. The development of the female's pathological condition was possibly enhanced by the double pregnancy (SHTEFKO & KHAR'KOV, 1946).

In Table 5, the outcome of twin births is presented for the twin pairs of known sex.

| Species                    | References                            | Individ       | uals                  |                           | Total                   |
|----------------------------|---------------------------------------|---------------|-----------------------|---------------------------|-------------------------|
|                            |                                       | Sur-<br>vived | Aborted/<br>stillborn | Died<br>within 1<br>month | number of<br>twin pairs |
| MACACA                     |                                       |               |                       |                           |                         |
| arctoides                  | Christie, 1969                        |               | MM                    |                           | 1                       |
| fascicularis               | Hein et al., 1985                     |               | FF                    |                           | 1                       |
|                            | RUDAT, 1948                           | М             |                       | М                         | 1                       |
| fuscata                    | MATSUI, 1979, cit. in NAKAMICHI, 1983 | MF            |                       |                           | 1                       |
|                            | Nакамісні, 1983                       | MM            |                       |                           | 1                       |
| mulatta                    | ASANOW & LIPPERT, 1976                | М             | М                     |                           | 5                       |
|                            |                                       | MF            |                       |                           |                         |
|                            |                                       | MF<br>F       |                       | М                         |                         |
|                            |                                       | 1             | FF                    |                           |                         |
|                            | Hendrickx & Nelson, 1971              |               | MF                    |                           | 2                       |
|                            |                                       |               | FF                    |                           |                         |
|                            | SPENCER-BOOTH, 1968                   | FF            |                       |                           | 1                       |
|                            | van Wagenen, 1972                     | MF<br>FF      |                       |                           | 3                       |
|                            |                                       | FF            |                       |                           |                         |
| sylvanus                   | Schaub, 1987                          |               | FF                    |                           | 4                       |
|                            | 2                                     |               | MM                    |                           |                         |
|                            |                                       | F             |                       | М                         |                         |
|                            |                                       | MF            |                       |                           |                         |
| PAPIO                      |                                       |               |                       |                           |                         |
| hamadyas                   | ABEL, 1932, 1933                      |               | MM                    |                           | 1                       |
|                            | ASANOW & LIPPERT, 1976                | MM            | MM                    |                           | 7                       |
|                            |                                       | FF            | MF<br>FF              | FF                        |                         |
|                            |                                       | гг<br>FF      | ГГ                    | ГГ                        |                         |
|                            | Breitinger, 1951                      | MM            |                       |                           | 1                       |
|                            | NOGGE, 1981                           | MM            |                       |                           | 1                       |
|                            | Nogge, 1982                           | MF            |                       |                           | 1                       |
| hamadtyas x T. gelada      | ASANOW & LIPPERT, 1976                |               | MM                    |                           | 2                       |
|                            |                                       |               | MF                    |                           |                         |
| papio                      | RAFERT & VOJIK, 1983                  | FF            |                       |                           | 1                       |
| ERYTHROCEBUS               |                                       |               |                       |                           |                         |
| patas                      | ASANOW & LIPPERT, 1976                |               | MM                    |                           | 1                       |
| PRESBYTIS                  |                                       |               |                       |                           |                         |
| melalophos                 | Bennett, 1988                         | FF            |                       |                           | 1                       |
| Individuals from           |                                       |               |                       |                           |                         |
| MM sets                    |                                       | 10            | 13                    | 1                         | 12                      |
| MFsets                     |                                       | 14            | 6                     | 2                         | 11                      |
| FF sets                    |                                       | 14            | 10                    | 2                         | 13                      |
| Total for Cereopithecoidea |                                       | 38            | 29                    | 5                         | 36                      |

 TABLE 5 – Outcome of twin births of sets with known sex in nonhuman catarrhine primates. MM, MF, and FT correspond to sets consisting of two males, of one male and one female, and of two females, respectively.

### MULITPLE BIRTHS IN CATARRHINE MONKEYS AND APES

| Species          | References  | Individuals   |                       |                           | Total                   |
|------------------|---|---------------|-----------------------|---------------------------|-------------------------|
|                  |   | Sur-<br>vived | Aborted/<br>stillborn | Died<br>within 1<br>month | number of<br>twin pairs |
| HYLOBATES        |   |               |                       |                           |                         |
| lar              | Swigert, 1983; Mootnick, 1984                       | FF            |                       |                           |                         |
| syndactylus      | SCHMIDT, in press                                   | М             | М                     |                           | 3                       |
|                  | Serial I, in press                                  | MM            |                       |                           | 5                       |
|                  |   | FF            |                       |                           |                         |
| PONGO            |   |               |                       |                           |                         |
| pygmaeus         | JONES, 1982   | М             | М                     |                           | 8                       |
|                  |   | М             |                       | F                         |                         |
|                  |   | MF            |                       |                           |                         |
|                  |   | FF            |                       |                           |                         |
| GORILLA          |   |               |                       |                           |                         |
| gorilla          | KIRCHSHOFER et al., 1968                            | FF            |                       |                           | 1                       |
|                  | ROSEN, 1972   | г             | MM                    |                           | 1                       |
|                  | SABATER-PI, 1982                                    | F             |                       | M                         | 1                       |
|                  | WATTS & HESS, 1988                                  |               |                       | FF                        | 1                       |
|                  | YERKES PRIMATE CENTER, RECORDS (1981), unpubl.      |               | М                     | М                         | 1                       |
| PAN              |   |               |                       |                           |                         |
| troglodytes      | Geissmann, 1990                                     | М             |                       | М                         | 16                      |
|                  |   | М             |                       | М                         |                         |
|                  |   | М             | М                     |                           |                         |
|                  |   | М             | М                     |                           |                         |
|                  |   | MM            | MM                    |                           |                         |
|                  |   | MF            |                       |                           |                         |
|                  |   | М             |                       | F                         |                         |
|                  |   | F             | М                     |                           |                         |
|                  |   |               | F                     | М                         |                         |
|                  |   |               |                       | MF                        |                         |
|                  |   | FF            | FF                    |                           |                         |
|                  |   | FF            | FF                    |                           |                         |
|                  | Coop. 11, 1070                                      | 107           | FF                    |                           | 1                       |
|                  | GOODALL, 1979                                       | MM            | м                     |                           | 1                       |
|                  | HEDIGER & ZWEIFEL, 1962                             | F             | М                     |                           | 1                       |
|                  | MAUERHOFER, 1983, and pers. comm.<br>ROBINSON, 1982 | FF<br>M       |                       | М                         | 1<br>1                  |
|                  | Shtefko, 1940                                       | 11/1          | MF                    | IVI                       | 1                       |
|                  | Уамамото, 1967                                      | MM            | IVII                  |                           | 1                       |
| Individuals from |   |               |                       |                           |                         |
| MM sets          |   | 15            | 9                     | 4                         | 14                      |
| MF sets          |   | 17            | 5                     | 6                         | 14                      |
| FF sets          |   | 14            | 6                     | 2                         | 11                      |
|                  |   | 46            | 20                    | 12                        | 39                      |

TABLE 5 (continued)

Among 66 twins (of known sex) which did not survive longer than one month (including stillbirths and abortions), the proportion was 38 males to 28 females (19:15 in Old World monkeys and 19:13 in apes). The difference is not statistically significant (Chi-square test, df = 1, p > 0.10). Of 77 males in twin pregnancies, 28 (36.3%) were aborted or stillborn, and 10 (13.0%) died during their first month after birth. Of 73 females in twin pregnancies, the number of aborted or stillborn individuals is 21(28.8%); and 7 (9.6%) more females died within the first month post partum. These numbers are very small and do not suggest a male-female difference in mortality (Chi-square test, df = 2, p > 0.30). The results are similar if the cercopithecoid and the hominoid sample are tested separately (p > 0.40, and p > 0.70, respectively).

Of 50 twin sets of like sex, 38 individuals (38.0%) were aborted or stillborn, and 9 (9.0%) died within one month after birth. The corresponding numbers for 25 pairs of unlike sex are 11(22.0%) aborted or stillborn animals and 8 (16.0%) animals which died within one month after birth. In the combined sample of catarrhine twins, sets of like sex were found to show an excess of abortions and stillbirths, as compared to the rate in pairs of unlike sex (Chi-square test, df = 1, 0.025 ). This result is not obtained if the cercopithecoid and hominoid samples are tested separately, perhaps because of the small sample sizes (<math>0.05 , and <math>0.10 , respectively).

An excess of perinatal mortality in same-sex pairs of twins has also been found in human populations (BOKLAGE, 1985; HAY & WEHRUNG, 1970; HOFFMANN *et al.*, 1978; LAYDE *et al.*, 1980; MYRIANTHOPOULOS, 1970; SELYIN, 1972; YERUSHALMY & SHEERAR, 1940). This finding has usually been interpreted as a result of selection against monozygotic twins during the perinatal period (BARR & STEVENSON, 1961; GITTELSOHN & MILHAM, 1965; NAEYE *et al.*, 1978; SELVIN, 1972; YERUSHALMY & SHEERAR, 1940). However, BOKLAGE (1985) also presented evidence suggesting that an excess in the mortality of same-sex twins may be at least partially related to the same-sex condition itself. The small number of nonhuman twins does not permit comparable conclusions.

# Complications in postnatal development and rearing

In captivity, as mentioned in the previous chapter, twins are often born prematurely, thus frequently making handraising necessary (e.g. ANONYMOUS, 1981; BOND & BLOCK, 1982; OLSEN, 1976; YAMAMOTO, 1967). It seems unlikely that such young could survive in the wild. Even with term-born twins, additional problems (see below) may arise for both the mother and the twins; it has therefore been suggested that twins would experience difficulty in nature (HINDE, 1972).

In most catarrhine primates, newborn infants are carried clinging ventro-ventrally to the abdomen of their mother. In captive and in feral chimpanzees it has been reported that twins could not assume this natural position because of mutual interference. Often one would grasp the other with one or both of its extremities and as a result both would loose their grip on their mother and start to fall. They had to be given almost continuous support (GOODALL, 1979; TOMILIN & YERKES, 1935). «If as she moved about she [the mother] happened to withdraw the support, they usually sagged toward the floor» (TOMILIN & YERKES, 1935, p. 245) (*Figure la*).

WATTS and HESS (1988) reported on the maternal behaviour of a mother of female twins in feral mountain gorillas (Gorilla *gorilla beringei*): Initially, both daughters were carried ventrally and supported with one arm by the mother. When feeding, the mother cradled both infants ventrally with one arm while using the other arm to process food. When resting and lying on her back, she often held one infant against herself with one arm. However, from the fourth day after birth onward, both mother and twins appeared to experience increasing difficulties. The mother «had trouble supporting both infants while she walked, and often one had to cling unaided to her side» (WATTS & HESS, 1988, p. 6). Both twins were observed to cry increasingly often, especially during their mother's feeding bouts. While feeding, the mother was unable to provide both with warmth, comfort, and – most importantly – with access to a nipple. On the seventh day after birth, the mother abandoned one of the twins, which suffered from pneumonia and probably from starvation. It died within several hours. Two days later, the other twin also died (see also below).

In captive hamadryas baboons a mother seemed able to carry her twin offspring only with difficulty. She alternated between carrying them both together on one arm and carrying one on each arm. With the latter option, however, she was severely impeded, especially in climbing and feeding. As a result, she carried both offspring on her left arm




Figure 1. – A chimpanzee mother in captivity, carrying her twin offspring. (Based on photographs from TOMILIN and YERKES, 1935). a. At the age of two months, the twins still had difficulties in clinging to their mother's belly. b. The carrying position preferred by the twins at the age of 27 weeks.

during these activities (HEDIGER & ZWEIFEL, 1962). A virtually identical observation, also with hamadryas twins, was made by BUNGARTZ (1949); initial difficulties in carrying twin offspring have also been reported for *Macaca fascicularis* (ANONYMOUS, 1970) and for *M. mulatta* (DEETS & HARLOW, 1974).

A mother in a feral group of banded langurs (*Presbytis melalophos*) in Peninsular Malaysia was also reported to experience difficulties in carrying and caring for her twin offspring: «When both of the twins were with her, she constantly supported them with one arm as she moved, and travelled using only three limbs. For such a highly arboreal and agile monkey, this is presumably difficult, tiring and potentially dangerous. It may also prevent her from obtaining food frommore inaccessible sites.» (BENNETT, 1988, p. 561). However, some mothers of twins do not seem to have problems in carrying both infants simultaneously (e.g. observations by SCHAUB, 1987, on *Macaca sylvanus*). Interestingly, carrying difficulties in a mother of twins have recently been observed during a field study on a species of New World monkey (*Alouatta palliata*) (CHAPMAN & CHAPMAN, 1986).

However, such mechanical difficulties are not insurmountable. In a pair of chimpanzee twins, TOMILIN and YERKES noted that «degree of skill and success in grasping and holding to their mother's coat or skin increased steadily with strength and practice. It was only during the first month that embarrassments especially impressed the observers...» (TOMILIN & YERKES, 1935, p. 245).

Several twin pairs have been reported to show later preferences for special carrying positions which limited their mutual interference. The chimpanzee twins observed by TOMILIN and YERKES (1935) shifted their habitual position on the body of their mother during the fifth month. Whereas previously both had clung to the abdomen whenever possible, the male twin now by preference rode on his mother's back while his sister clung to an arm or leg (*Figure Ib*). EIFFERT (1951), reporting on the same hamadryas twins as BUNGARTZ (1949, see above), noted that the mother initially carried her infants both on one arm during locomotion. At a later stage of their development, however, one infant was carried ventro-ventrally while the other one rode on her back. NAKAMICHI (1983) observed male twins of the Japanese monkey (*Macaca fuscata*) during their first 12 months of life. They were carried simultaneously by their mother until 5 months of age. A pattern in which one clung dorsally and the other ventrally was observed most frequently.

Initial complications in carrying twin offspring seem to be a transitory phenomenon of relatively short duration, and may perhaps even be underrepresented in the reports to date. HRDY (1976) pointed out that monkeys can and do carry 2-3 offspring at a time. Nevertheless, the weight of an additional infant may slow down its mother's locomotion and eventually that of the whole troop. «Terrestrial primates that need to cover long distances during the day might find an extra infant an even greater burden than it is for more sedentary arboreal monkeys» (HRDY, 1976, p. 130). For chacma baboons (*Papio ursinus*), the risk associated with carrying two infants has been demonstrated in an example reported by FITZSIMONS (1919, p. 56f). A farmer and his sons, on horseback, surprised a troop of baboons raiding his fields. All monkeys but one got safely away to their stony, inaccessible retreat. One female could not keep pace with the troop. The reason for her inability became apparent, when her pursuers finally caught up with her: She was found to be carrying two infants and this circumstance proved to be fatal; the female was shot.

In several cases, both in captivity and in the field, mothers of twins seem to have been unable to provide sufficient milk for both offspring (GOODALL, 1979; HEINRICHS & DILLINGHAM, 1970; LANG, 1973; LAPIN & YAKOVLEVA, 1963; NOGGE, 1981). In one of these cases, the weaker infant of a pair of captive orang-utan twins died after hardly four

weeks (LANG, 1973). Of a pair of chimpanzee twins observed in the Gombe National Park, both suffered from malnutrition. Weak and highly susceptible to infection, one infant died at 10 months, probably of pneumonia (GOODALL, 1979, p. 616). Whereas in similar situations in captivity the infants may sometimes still be handreared, as has actually been done in many cases (e.g. BOND & BLOCK, 1982; KIRCHSHOFER *et al.*, 1968; LAPIN & YAKOVLEVA, 1963; NOGGE, 1981, 1982, 1983), such twins in the wild would probably perish. In fact, relatively few of the reports on twins listed in *Table 1* stem from observations on feral animals (BENNETT, 1982, 1988; ELLEFSON, 1974; FITZSIMONS, 1919; GOODALL, 1979, 1983, 1986; HRDY, 1976, 1977; ITANI, 1959; MOHNOT & MOHNOT, 1982; NAKAMICHI, 1983; RAHAMAN & PARTHASARATHY, 1969; WATTS & HESS, 1988).

An undernourished twin may have a better chance of survival if adopted by another lactating female. Females which had lost their own infants have been reported to set aggressively about obtaining a substitute (e.g. HRDY, 1976, p. 128). Nevertheless, there are apparently no published cases of successful adoptation and rearing of a twin in free or semi-free ranging catarrhine primates. The fact that childless females often show great interest in newborn infants of other females is well-known. However, in hamadryas baboons at the Succhumi Primate Center, a mother of twins was constantly harrassed by other females which had lost their own offspring and which constantly tried to take over one of the twins (ASANOW & LIPPERT, 1976). This mother was said to attract much more such interference than mothers with one offspring. Two days after the death of one twin, the interest shown by the other females in this mother declined to the level existing prior to the twin birth. ASANOW & LIPPERT (1976) suggested that twins may represent a superoptimal stimulus for childless females, which by their constant attempts to get possession of a twin offspring may further aggravate the stressful situation of the mother-infant trio.

In a feral group of banded langurs (*Presbytis melalophos*) in Peninsular Malaysia, the birth of female twins was observed to stimulate unusually large amounts of allomothering, a behaviour which was absent or very rare when single infants were born (BENNETT, 1988). Maltreatment of the twins by allomothers was common, even though this was never observed with single infants. It was «obviously difficult» for the mother to carry her offspring, and it was suggested that she allowed other animals to take one of the twins from her as a result of these difficulties. The twins were repeatedly abandoned by the allomothers and were usually retrieved rapidly by the mother.

In some cases, only one twin was born alive (HEDIGER & ZWEIFEL, 1962; HENDRICKX & NELSON, 1971; KEELING & ROBERTS, 1972; MARTIN, 1981; SCHMIDT, in press), or deliveries of twin infants occurred over an interval of several days (BURTON & DE PELHAM, 1979). In a twin birth of *Macaca fascicularis* in captivity, reported by RUDAT (1948), the first young, born prematurely, was weak and died, the second mature and strong twin was born 21 days later.

But even in those twinning events where both offspring were born alive and on the same day, remarkable differences between the offspring or the way they were treated have been mentioned in several reports. HENDRICKX *et al.* (1968, 1971), for instance, reported a developmental difference of seven days in a set of twin embryos of Kenyan baboons (*Papio* sp., assigned to *P. anubis* by HILL, 1970, p. 221). It is not uncommon that one twin is smaller and weaker than the other (e.g. Robinson, 1988; SCHAUB, 1987) and may die during infancy (e.g. ASANOW & LIPPERT, 1976; LANG, 1973; SABATER-PI, 1982). In a set of twin chimpanzees at Southport Zoo, the smaller of the twin males had to be removed on the seventh day after birth: «It had become progressively weaker, due to the larger twin inadvertently placing its arm across the mother's breast, which impaired access to the

nipple and as a consequence the smaller twin's suckling bouts decreased dramatically.» (ROBINSON, 1987, p. 145).

SAVAGE and SNOWDON (1982) argued that under certain circumstances, in the wild, there may be a greater likelihood of at least one infant surviving if the weaker or more disabled twin is allowed to die. In several cases, a mother was reported to discriminate between her offspring and to favour one twin more than the other. One twin received more maternal attention and assistance in connection with nursing, grooming and protection against its sibling, whereas the other twin was restrained and was struck more often (HINDE, 1969; MATSUI, 1979, cit. in NAKAMICHI, 1983; SPENCER-BOOTH, 1968; TOMILIN & YERKES, 1935). In the case of rhesus twins reported by SPENCER-BOOTH (1968) and HINDE (1969), both infants were females; in this instance, therefore, the preference of the mother for. one twin cannot be ascribed to sexual differences between the infants.

In a troop of free ranging Japanese macaques (*Macaca fuscata*), one infant of a pair of twins was taken at one month postpartum and cared for by the mother's presumed mother. As this female did not breed that year, she had no milk and the baby died about a week later, apparently of starvation (ITANI, 1959).

There are very few instances in the literature of a mother of twins actually abandoning one of her infants. A female rhesus macaque at the Primate Laboratory, Wisconsin initially attempted to cradle her twin offspring both simultaneously, but one or both infants would become misaligned on the mother's belly or would slip to the floor, and by the morning of the third day afterbirth, the mother had abandoned one of the infants, which subsequently had to be cared for in the laboratory nursery (DEETS & HARLOW, 1974).

The second case of a mother abandoning one of her twin offspring was observed in a group of feral mountain gorillas (WATTS & HESS, 1988) and has already been mentioned earlier in this chapter. From the fourth day after birth, the mother («Walanza») appeared to have increasing problems in supporting both twins and in providing both with access to a nipple. «On day 7, Walanza left one of the twins behind when the group moved on after a midday rest. Several gorillas showed interest in the infant, which was still alive, but none attempted to care for it. The baby died within several hours. An autopsy showed that it had pneumonia and an empty gut – dramatic evidence of the severity of the mechanical problems that Walanza had in adequately providing both warmth and nourishment to two neonates simultaneously.» (WATTS & HESS, 1988, p. 6). Nevertheless, the second twin also died two days later, but this time, the mother carried the body for over two days before abandoning it.

In a laboratory study, DEETS and HARLOW (1974) separated 4 rhesus mothers from their newborn offspring and offered two other infants for adoption. These mothers again had difficulties in arranging both infants on their belly and in embracing them simultaneously (*Figure 2*). Many infants were rejected initially, although – with one partial exception – the mothers eventually accepted and cared for two infants. Three of the mothers demonstrated a preference for one of their artificial twins, which was still effective at reunion of the mothers with the infant pairs after a 3-week separation period one year postpartum. However, NAKAMICHI (1983) found no evidence that a female Japanese macaque (*Macaca fuscata*) preferred one of her twin offspring or differentiated between them.

The previous reports give some evidence that mothers with multiple offspring may indeed show preference for one of their infants and may neglect or even abandon the other. Such observations led DEETS and HARLOW (1974) to conclude that the macaque maternal affectional system may be biased toward accepting and rearing one infant at a time. In the case of ape mothers, it has even been questioned whether they are able to




Figure 2. – Adoption of two infants by rhesus monkey mothers (*Macaca mulatta*), in a laboratory situation. (Based on photographs from DEETS and HARLOW, 1974). a. Typical example of a mother's first attempts to cradle two infants simultaneously.

b. Typical example of maternal cradling after habitutation to the twinned infants.

feed and care for twins (HENDRICKX & NELSON, 1971; KIRCHSHOFER *et al.*, 1968). However, several sets of twins in catarrhine monkeys and apes have been successfully reared by their own mothers until at least one year old. Such observations have been made not only with captive monkeys and apes (e.g. *Macaca mulatta*: SPENCER-BOOTH, 1968; *Papio hamadryas*: BUNGARTZ, 1949; EIFFERT, 1951; *Cercopithecus pygerythrus*: FITZSIMONS, 1919; *Pan troglodytes*: TOMILIN & YERKES, 1935) but also with free-ranging animals (e.g. *Macaca fuscata*: NAKAMICHI, 1983; *Presbytis entellus*: HRDY, 1976; *Hylobates lar*: ELLEFSON, 1974).

Several instances are known of mothers which, in addition to their own biological offspring, adopted an infant which was also nursed and cared for. Again, such cases have been reported both for captive animals (*Macaca arctoides*: ASANOW & LIPPERT, 1976; *M. fuscata*: FUCCILLO *et al.*, 1983; *M. mulatta*: BREUGGEMAN, 1973, and KOFORD *et al.*, 1966; *M. nemestrina*: LAPIN & YAKOVLEVA, 1963; *Presbytis entellus*: DOLHINOW, 1980) and for feral monkeys (*Macaca fuscata*: KUROKAWA, 1974, cited in NAKAMICHI, 1983; *M. radiata*: JAY, 1965; *Presbytis entellus*: MOHNOT, 1980). One rhesus female in a free-ranging colony,

after having to care for two very young infants (one of which she had adopted), became very cautious, and avoided, as much as possible, the central part of her group. As the infants grew older, she frequently had both of them 'kidnapped' from her and seemed unable to keep track of both of them (BREUGGEMAN, 1973).

A female bonnet macaque (*M. radiata*), the mother of a 5-month-old, «successively adopted two other infants of comparable age that had been experimentally separated from their own mothers. She carried all three, albeit with some difficulty, sustained contact with all of them, and each nursed from her, usually two at a time» (ROSENBLUM, 1968, p. 228; see also KAUFMAN & ROSENBLUM, 1969) (*Figure 3*). JENSEN and BOBBITT (1968) also described a *Macaca nemestrina* mother, in a laboratory situation, that accepted two infants in addition to her natural offspring, and similar cases have also been reported for *M. fascicularis* (THOMMEN, 1974) and for *Presbytis entellus* (DOLHINOW, 1980).

From these reports, it is evident that some mothers will care for multiple infants and are successful in rearing them, even if they are not their own biological offspring. The present observations, however, do not provide an answer as to why multiple infants may be attractive to some mothers and not to others, why some mothers are successful in rearing them, while others are not, nor why some mothers will prefer one twin and restrain, neglect or even reject the other one, while other mothers do not seem to differentiate between their twin offspring.

Whereas SAVAGE and SNOWDON (1982) suggested that, under certain circumstances, the weaker twin should be allowed to die, TOMILIN and YERKES (1935) reported that the weaker female of a set of chimpanzee twins received «noticeably more maternal attention and assistance» than her twin brother. In the rhesus mothers which were offered two infants for adoption (see above), DEETS and HARLOW (1974) failed to find a consistent association of the adoption reaction with parameters such as time since parturition, age of the infants, or birth weight of the infants. For instance, in two of the artificial twin pairs offered, the heavier infant was rejected more frequently, but in another pair the opposite was true.

In a laboratory situation, CHO *et al.* (1986) separated 77 *Macaca fascicularis* mothers from their biological infants a few days  $(1.1 \pm 3.5 \text{ days})$  after delivery, and then, on the same day offered *two* infants together to each of these mothers. One of these artificial twins was a foster infant; the other was the mother's returned biological infant. Age differences between the artificial twins ranged from 0 to 39 days  $(2.5 \pm 6.0 \text{ days})$ . Only if the mother accepted both infants handed to her and allowed ventral contact to both of them over seven observation days was the adoption judged successful. Neither the infants' age at adoption nor the interaction of biological versus foster infant with adoption age appeared to be significantly associated with success rate. Likewise, neither symmetry nor asymmetry in age between the biological and foster infant reliably affected adoption success, nor did pairings of the same or opposite sex. And finally, neither sex of the biological infant nor sex of the foster infant had significant effects (see CHO *et al.*, 1986).

DEETS and HARLOW (1974) suggested one possible explanation for the ambivalence which some mothers displayed toward multiple infants. If an infant's clinging is interpreted as providing a necessary feedback which stimulates and sustains maternal behaviour, then «the simultaneous presence of two infants on the mother's ventrum, clinging in a haphazard way to themselves as well as to the mother, may not provide the kind of infantile feedback that is maximally reinforcing for a monkey mother.» (DEETS & HARLOW, 1974, p. 199). The difficulty in establishing «mutual ventral clinging» with both infants at the same time may represent a crucial problem for females with two infants (see *Figure 1* and 2).



Figure 3. – A bonnet mother (*Macaca radiata*) that adopted two experimentally separated bonnet infants of her group, in addition to her own infant of comparable age. (Based on a photograph from KAUFMAN and ROSENBLUM, 1969).

Mothers in catarrhine primates show a broad variability in the way they are reacting to twin offspring. Although several parameters have been proposed which possibly influence a mother's affectional relationship with multiple offspring, the limited size of the sample precludes linking of specific types of maternal behaviour to specific situations. The consistency of the finding that mothers preferred one infant of a set of twins, while being to some degree reluctant to accept the the other infant and to care for it, seems to indicate that this is no abnormal maternal behaviour, but rather inherent to the maternal affectional system of macaques and possibly other catarrbine primates.

These observations show, in addition, a conspicious resemblance to one of the many classic fables generally attributed to the Greek story-teller Aesop, who probably lived in the middle part of the sixth century B.C.:

«It is said that apes produce twins, on one of which they lavish affection, feeding it with great care, while they turn against the other and neglect it. But by a curious dispensation of providence, the one that the mother delights to care for and strains tightly to her breast is smothered to death, while the rejected one reaches maturity.» (attributed to Aesop, translated by S.A. HANDFORD, 1954, p. 51).

Other, but essentially similar versions of Aesop's fable can be found in the translations provided by CAMERARIUS (1576), GENT (1715, cited by REYNOLDS, 1967, p. 28) and RICHARDSON (1740, p. 146). The «apes» of these translations were in all probability cercopithecoid monkeys, perhaps barbary macaques, *Macaca sylvanus* (see REYNOLDS, 1967, p. 28).

Aesop's fable of the monkey mother with twin infants was later adapted into a Christian morality tale and found wide distribution in bestiaries of the eleventh and twelfth centuries (e.g. REYNOLDS, 1967, p. 36; WHITE, 1960, see epigraph to this monograph). The story was unearthed again for the zoological compilation of GESNER (1551, p. 960) and its later translation by TOPSELL (1658, p. 4).

REYNOLDS (1967, p. 39) drew attention to reports that when a macaque infant happens to die, a mother may hold on to the baby's corpse and continue to carry it around for several days. Based on this, REYNOLDS suggested that «surely it was the sight of a mother Barbary ape clutching the corpse of her baby that gave rise to this story. The idea... of the hated twin on her back, belong[s], on the other hand, to the realm of fancy.» However, several of the observations quoted in this chapter agree with Aesop's classic fable in two points: the monkey mother prefers one twin over the other, and the twins are carried in different positions. These remarkable similarities may be more than coincidence.

GEISSMANN

### Twinning frequency

Most estimates of twinning frequency in catarrhine primates stem from captive animals. In free-ranging primates, twins dying during the perinatal period (see chapter 6 on complications in gestation and birth) may more readily pass undetected than in captivity, and the occurrence of 'pseudo twins' may further obscure the picture.

TICKELL's (1864a, b) note on the white-handed gibbon (Hylobates lar) contains what may be considered one of the first estimates of twinning frequency in a catarrhine primate: «They [the young] are born generally in the early part of the cold weather, a single one at a birth, two being as rare as twins in the human race» (TICKELL, 1864a, p. 197f and 1864b, p. 362). Whereas DE SNOO (1942, p. 56) claimed that multiple pregnancies in macaques occurred much less frequently than in humans, several authors suggested that multiple births in all catarrhine primates (BREITINGER, 1951; GUTTMACHER, 1953; HARMS, 1956, p. 650; SCHULTZ, 1948, 1956, p. 1006, and 1969, p. 236; STARCK, 1974) or at least in the rhesus macaque (VAN WAGENEN & ASLING, 1964) occurred with a frequency that was approximately the same as in humans. In these reports, the percentage frequency of plural births in humans was thought to be somewhere near 1.28 (HARMS, 1956; SCHULTZ, 1948), 117 (SCHULTZ, 1956) or 1.11 (VAN WAGENEN, 1968a), which are values found in the population of the United States (e.g. STRANDSKOV, 1945). However, when greater birth samples became available, both SCHULTZ (1972) and VAN WAGENEN (1968a, 1972) suggested that twinning in Old World monkeys or at least in the rhesus macaque might be less frequent than previously thought, whereas PEACOCK and ROGERS (1959) and FLEISCHHACKER (1968) suggested that the apparent twinning rate in chimpanzees was higher than that in humans.

Twinning frequency in humans is not necessarily a biological constant. The value is known to differ between U.S. populations: «The 'colored' U.S. population has a significantly higher twin and triplet confinement frequency than does the 'white'» (STRANDSKOV, 1945, p. 55; see also HEUSER, 1967; KHOURY & ERICKSON, 1983; MOSTELLER *et al.*, 1981). Moreover, these values may be subjected to secular changes (HEUSER, 1967; JEANNERET & MACMAHON, 1962; MOSTELLER *et al.*, 1981). Even much greater differences have been observed between populations outside of the United States. Twin frequencies as low as 0.3% have been found among some Oriental populations, and extremely high frequencies with values up to 4-5% in some parts of West Africa (for a bibliography see ERIKSSON, 1973, p. 11ff).

The ideas of especially low twinning rates in Cercopithecoidea (e.g. BURTON & DE PELHAM, 1979; SCHRIER & POVAR, 1984) and of an especially high rate in the chimpanzee and the gorilla (ANONYMOUS, 1972; KIRCHSHOFER, cited in LANG, 1973; MARTIN, 1981;

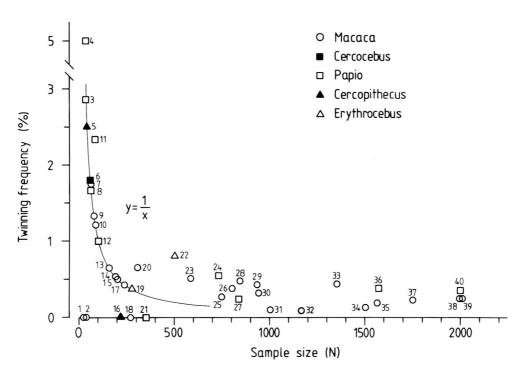


Figure 4. – Interdependence between sample size and twinning frequency in cercopithecoids. The list (see facing page) gives the source of each sample, the numbers in the figure correspond to the sample number in the list. Only samples of more than 20 births were used.

but see SEAL *et al.*, 1985) have been supported in more recent reports. Therefore, twinning frequency estimates for Old World monkeys and apes will be treated separately in the following. It should be noted, however, that the estimates are not evenly distributed among Old World monkey taxa, but rather concentrated on macaques and baboons. No estimate for any colobine monkey species was found in the literature.

### 8.1 Cercopithecoidea

Twinning frequency estimates for Old World monkeys may differ remarkably between authors. For instance, independent reports on *Macaca mulatta* suggest frequencies ranging from 0.09% (one twin set in 1171 births, RAWLINS *et al.*, 1984) to 0.51% (three twin sets in 583 pregnancies, VAN WAGENEN, 1972), or in *Papio hamadryas* from 0.35% (7 twin sets in 2000 births, ASANOW & LIPPERT, 1976) to 1.67% (one set in 60 births; ABEL, 1933).

*Figure 4* presents published twinning frequency estimates for Old World monkeys. Where the relative frequencies were not provided, the twinning frequency was calculated from the data presented (Twinning frequency = the number of known twin sets divided by the number of known births, multiplied by 100). It should be noted that twinning rates

### MULITPLE BIRTHS IN CATARRHINE MONKEYS AND APES

| Sample<br>number | Species                             | References                                 | No. of<br>twins | Sample<br>size |
|------------------|-------------------------------------|--|-----------------|----------------|
| 1                | Macaca mulatta                      | ABEL, 1933                                 | 0               | 24             |
| 2                | M. fascicularis                     | ABEL, 1933                                 | 0               | 24             |
| 3                | Papio anubis                        | SCHULTZ, 1948                              | 1               | 35             |
| 4                | P. hamadtyas x Theropithecus gelada | ASANOW & LIPPERT, 1976                     | 2               | 40             |
| 5                | Cercopithecus spp.                  | Stott, 1946                                | 1               | 40             |
| 6                | Cercocebus torquatus                | HENDRICKX & NELSON, 1971                   | 1               | 56             |
| 7                | M. arctoides                        | Brüggemann & Grauwiler,<br>1972            | 1               | 57             |
| 8                | P. hamadryas                        | ABEL, 1933                                 | 1               | 60             |
| 9                | Macaca sp.                          | HARMS, 1956                                | 1               | 75             |
| 10               | M. arctoides                        | HENDRICKX & NELSON, 1971                   | 1               | 82             |
| 11               | Papio spp.                          | SCHULTZ, 1948                              | 2               | 86             |
| 12               | P. hamadryas                        | RUDAT, 1948                                | 1               | 100            |
| 13               | M. sylvanus                         | BURTON & SAWCHUK, 1974                     | 1               | 155            |
| 14               | Macaca  sp. = M. mulatta            | SCHULTZ, 1948; HARMS, 1956                 | 1               | 188            |
| 15               | M. radiata                          | HENDRICKX & NELSON, 1971                   | 1               | 199            |
| 16               | Cercopithecus aethiops              | KUSHNER et al., 1982                       | 0               | 221            |
| 17               | M. fuscata                          | TANAKA <i>et al.</i> , 1970                | 1               | 234            |
| 18               | M. fascicularis                     | HENDRICKX & NELSON, 1971                   | 0               | 269            |
| 19               | Erythrocebus patas                  | ASANOW & LIPPERT, 1976                     | 1               | 273            |
| 20               | M. sylvanus                         | PAUL & THOMMEN, 1984a, b                   | 2               | 305            |
| 21               | Papio hybr.                         | ASANOW & LIPPERT, 1976                     | 0               | 350            |
| 22               | Erythrocebus patas                  | SLY et al., 1983                           | 4               | 501            |
| 23               | M. mulatta                          | VAN WAGENEN, 1972                          | 3               | 583            |
| 24               | Papio  sp. = P. anubis              | HENDRICKX <i>et al.</i> , 1968; HILL, 1970 | 4               | 730            |
| 25               | Macaca                              | LAPIN & YAKOVLEVA, 1963                    | 2               | 745            |
| 26               | M. mulatta                          | PASZTOR & VAN HORN, 1976                   | 3               | 800            |
| 27               | Papio spp.                          | LAPIN & YAKOVLEVA, 1963                    | 2               | 837            |
| 28               | M. mulatta                          | HENDRICKX & NELSON, 1971                   | 4               | 840            |
| 29               | M. mulatta                          | TAUB 1983, GAREY et al., 1985              | 4               | 928            |
| 30               | M. arctoides                        | SCHRIER & POVAR, 1984                      | 3               | 937            |
| 31               | M. mulatta                          | KOFORD et al., 1966                        | 1               | 1003           |
| 32               | M. mulatta                          | RAWLINS et al., 1984                       | 1               | 1171           |
| 33               | M. mulatta                          | ASANOW & LIPPERT, 1976                     | 6               | 1350           |
| 34               | M. mulatta                          | COURTNEY & VALERIO, 1968                   | 2               | 1500           |
| 35               | M. mulatta                          | VALERIO et al., 1969                       | 3               | 1561           |
| 36               | Papio spp.                          | WILDT & DUKELOW, 1974                      | 6               | 1567           |
| 37               | M. mulatta                          | KOFORD et al., 1966                        | 4               | 1748           |
| 38               | M. mulatta                          | PASZTOR & VAN HORN, 1976                   | 5               | 2000           |
| 39               | M. mulatta                          | Schrier & Povar, 1984                      | 5               | 2000           |
| 40               | P. hamadryas                        | ASANOW & LIPPERT, 1976                     | 7               | 2000           |

Legend to figure 4 (continued)

in this review are based on the numbers of births (including abortions and stillbirths), not maternities. In this respect, I follow the common procedure in the primatological literature, in contrast to the method used in some reports on human twins (e.g. BULMER, 1970; ERIKSSON, 1973). This difference is, of course, accounted for in the following statistical comparison (see below).

Twinning frequencies have been plotted against sample size (see *Figure 4*). With samples of less than about 500 births, the estimates generally show two trends: 13 (62%) out of 21 values follow the equation y = 100/x. This means that the frequency y depends on sample size x alone, because only one twin birth is contained in each sample. 5 (24%) of the 21 values follow y = 0/x, that is, no twin birth was observed in a sample of x births. Only three values (14%) are independent of both trends. In contrast to this, values

| Group | Sample size<br>(N)      | Number of<br>estimates | Twinning frequencies |           |                |                          |
|-------|-------------------------|------------------------|----------------------|-----------|----------------|--------------------------|
|       |                         |                        | Mean                 | Range     | Variance $s^2$ | Coefficient of variation |
| 1     | $N_1 \leq 82$           | 10                     | 1.81                 | 0-5       | 2.101          | 0.800                    |
| 2     | $86 \le N_2 \le 305$    | 10                     | 0.65                 | 0-2.33    | 0.439          | 1.024                    |
| 3     | $350{\leq}N_3{\leq}937$ | 10                     | 0.40                 | 0-0.80    | 0.046          | 0.537                    |
| 4     | $1003 \leq N_{\rm 4}$   | 10                     | 0.24                 | 0.09-0.44 | 0.014          | 0.496                    |

TABLE 6 – Variation of the same twinning frequencies as those in Figure 4, divided in four groups according to sample size.

obtained from larger samples (i.e. more than 500 births, n = 18 estimates) seem to be more stable and show a more regular, linear pattern (r=-0.49, p < 0.03).

If all twinning frequencies for Old World monkeys are ranked by sample size and divided into four equal groups, mean value, range and variance of twinning frequency can in fact be seen to diminish with increasing sample size, that is, from one group to the next (see *Table 6*). The difference in variance is statistically significant between all combinations of the groups with the F-test (e.g. comparison of groups 1-2: p < 0.025, 2-3: p < 0.005, 3-4: p < 0.05). However, the F-test is very sensitive to scores which are not drawn from a normally distributed population. With the nonparametric Kolmogorov-Smirnov two-sample test, significant differences in the distributions were found only when comparing the groups 1-3 and 1-4 (p < 0.05).

Hence, twinning frequencies from the publications here consulted seem to be strongly influenced by the sample size, especially with samples of less than about 500 births, as appears from *Figure 4*. Such twinning frequencies are obviously not very useful. However, the influence of the sample size decreases with larger samples, and may be neglected if sample size exceeds a certain threshold. For the purposes of this study, an arbitrary limit was set at 1500 births, and twinning frequencies taken from smaller samples were rejected. Thus, only four independent estimates remain; they are listed in *Table 7*. The estimates range between 0.19 and 035 and thus slightly overlap with the lower limit of the twin frequency range in humans (see above). Whereas the combined sample for *Macaca mulatta* does not differ significantly from that of *Papio hamathyas* (Chi-square test, df = 1, 030 Table 7 contains significantly fewer twin sets than each the «white» and the «colored» U.S. population samples reported in STRANDSKOV (1945) (Chi-square test, p < 0.001).

If the relatively low frequencies in *Table 7* are indeed somewhat more realistic estimates than the (usually higher) frequencies derived from the smaller samples, this would contradict the conclusion set forth in a study by WILDT and DUKELOW (1974), who tried to determine which species of the Old World monkeys would most likely be utilized as models for multiple births in humans. The authors suggested that «the baboon, cynomolgus, and bonnet monkeys (*M. radiata*) would be excluded due to the low incidence of twinning observed in the records to date. Finally, based on the data known, it could be concluded that rhesus monkeys (0.5-1.0% twinning) or, more ideally, stumptailed monkeys (1.2%) would represent most closely the human incidence of multiple births» (WILDT & DUKELOW, 1974, p. 17; see also PASZTOR & VAN HORN, 1979).

It should be noted, however, that for exactly the same two rhesus colonies which

#### MULITPLE BIRTHS IN CATARRHINE MONKEYS AND APES

|                          | 1500 births. Some other estimates based on samples of similar size have not been included here, as they partially or completely consist of samples which are already included in those of this list: |                     |                   |                                    |  |  |  |
|--------------------------|--|---------------------|-------------------|------------------------------------|--|--|--|
| COURTNEY<br>al., 1969, t | & VALERIO, 1968 (2 twin sets in 1500 bin<br>his table.   | ths of Macaca mu    | latta) is contair | ned in VALERIO et                  |  |  |  |
|                          | WILDT & DUKELOW, 1974 (6 sets in 1567 births of Papio spp.) is based on two samples, one of which (LAPIN & YAKOVLEVA, 1963) is contained in ASANOW & LIPPERT, 1976, this table.                      |                     |                   |                                    |  |  |  |
|                          | al., 1966 (4 sets in 1748 births of M. m<br>mples, neither of which reach the critical   | /                   | en included, as   | it combines two                    |  |  |  |
| Species                  | References   | No. of<br>twin sets | No. of<br>births  | Estimated<br>twinning<br>frequency |  |  |  |
| Macaca mulatta           | VALERIO <i>et al.</i> , 1969   | 3                   | 1561              | 0.19                               |  |  |  |
|                          | PASZTOR & VAN HORN, 1979   | 5                   | 2000              | 0.25                               |  |  |  |
|                          | Schrier & Povar, 1984  | 5                   | 2000              | 0.25                               |  |  |  |
| Papio hamadryas          | ASANOW & LIPPERT, 1976   | 7                   | 2000              | 0.35                               |  |  |  |
| Total                    |  | 20                  | 7561              | 0.26                               |  |  |  |

TABLE 7 – Twinning frequencies in Old World monkeys estimated from four independent samples larger than

yielded these high frequencies (LAPIN & YAKOVLEVA, 1963, and VAN WAGENEN & ASLING, 1964) much lower frequencies were reported later, when more births had become available (ASANOW & LIPPERT, 1976, and VAN WAGENEN, 1968a, 1972, respectively). A similar trend can also be observed with the small sample of births in the stumptail macaque (*Macaca arctoides*) available to WILDT and DUKELOW (n = 82 births, HENDRICKX & NELSON, 1971), as compared with the much larger sample collected by SCHRIER and POVAR (1984) (see legend to *Figure 4*).

### 8.2 Hominoidea

The data published so far on the twinning frequency in hominoid species are even less conclusive. Estimates for the twinning frequency of the chimpanzee range from 1 to 5%. The lowest rate, reported by BREITINGER (1951), is based on one twin set in about 100 births of the chimpanzee colony at the Yerkes Laboratories (Anthropoid Experiment Station of the Yale University, Florida, now at the Yerkes Regional Primate Research Center). The highest rate was reported by PEACOCK and ROGERS (1959) for the same chimpanzee colony (six sets of twins born in 120 parturitions). These authors were the first to suggest that the twinning rate in this species may be higher than that in humans, a possibility that has been repeatedly emphasized (KEELING & ROBERTS, 1972; MARTIN, 1981; SCHULTZ, 1969)<sup>1</sup>.

This suggestion should, however, be handled carefully, as the following conditions may have restricted the significance of the estimated twinning frequencies:

Almost all published estimates of twinning frequency in chimpanzees are based on

<sup>&</sup>lt;sup>1</sup> PASZTOR and VAN HORN (1976, 1979) reported that the opposite was true, namely that twinning is rarer in the great apes than in humans. However, 1 have been unable to establish the basis for this claim.

GEISSMANN

the colony at the Yerkes Regional Primate Research Center (BOURNE *et al.*, 1975; BREITINGER, 1951; GUILLOUD, 1969; MARTIN, 1981; NADLER, cited in GOODALL, 1983). An independent sample was provided by GOODALL (1986): In a community of free living chimpanzees, 59 recorded pregnancies resulting in live births included one set of twins. The twinning rates reported by SCHULTZ (1948) and NESTURKH (1959) contain at least in part additional observations on chimpanzee twins: three twin sets in about 100 births and two sets in about 75 births, respectively.

- Four males and 7 females contributed to the 11 sets of twins and one set of triplets in the Yerkes colony (NADLER, cited in GOODALL, 1983). Of these 12 sets, 8 were sired by one male, and 5 were delivered by one female (MARTIN, 1981, p. 345).

- The size of the sample, with a total number of 300 births (NADLER, cited in GOODALL, *1983)*, is still relatively small and far below the critical sample size derived from variability of twinning rate estimates in Old World monkeys (see above).

Just recently, a more adequate sample has become available: SEAL et al. (1985) analysed census data from ISIS and estimated a twinning rate of 1.7% (22 sets in 1311 births). These data also include the births at the Yerkes Chimpanzee Colony. The authors suspected that this -twinning rate was «strongly biased by the multiple twin births that occured in two dams». One female (from the Yerkes Chimpanzee Colony) had produced four sets of twins, another female had produced five sets. By removing such bias, the authors estimated a corrected twinning frequency of 1.1%. Based on this corrected estimate, SEAL et al. (1985) concluded that the twinning frequency in chimpanzees is not different from that in humans (assuming a human twinning rate of 1.11%). Reservations regarding the use of the latter twinning frequency as a human standard have already been presented above. Apart from this, the authors unfortunately failed to explain how the removal of the bias in their chimpanzee sample was achieved. In addition, they assume a priori that the bias were introduced by the recurrence of multiple offspring with some females. However, an analysis of the incidence of multiple offspring in the Yerkes Chimpanzee Colony revealed that the recurrence of such offspring to some males is at least as impressive: One male sired 8 out of 17 sets of multiple offspring, and another male is ancestor of 13 of these sets (GEISSMANN, 1990, see also chapter 9).

The available birth samples for other apes are much smaller and may, therefore, be even less reliable:

- Out of a total of 142 conceptions recorded between 1956 and 1980 for the gorilla population in the United States, only one twin birth was reported (MURPHY, 1982). Using data from the international gorilla studbook and from ISIS, SEAL *et al.* (1985) calculated a twinning frequency of about 0.8% (two s'ets in 246 births) and stated that it was not different from that in humans. As in the chimpanzee, the twinning frequency for the gorilla has previously been reported to be higher than that of humans, based on the evidence of one twin set in 18 births (KIRCHSHOFER, cited in LANG, 1973).

– In 538 captive births recorded in the orang-utan studbook between 1946 and 1978, there were 9 pairs of twins (JONES, 1982). On the basis of data from the international orangutan studbook and from ISIS, SEAL *et al.* (1985) estimated a twinning frequency of about 1.1% (seven sets in 626 births) and again found that it was not different from that in humans. It is not clear why the second report recognizes two twin sets less than the first one. Again, an earlier smaller sample gave a much higher rate (four twin sets in 170 births: LANG, 1973).

- For the siamang (*Hylobates syndactylus*), SCHMIDT (in press) estimated that a total of 325 births with 5 known sets of twins occurred in zoos between 1962 and 1986.

### 8.3 Monozygotic and dizygotic twinning rates

Based on the evidence to date, even a most preliminary estimation of the rate of monozygotic (MZ) and of dizygotic (DZ) twins from the total number of maternities can, therefore, only be attempted for the cercopithecoid sample (consisting mainly of data on macaques and baboons), but not for the nonhuman hominoid sample. In practice, the figures for monozygotic and dizygotic twinning rates are often expressed as rates per thousand maternities. From the cercopithecoid estimates of twinning frequency, ranging from 0.19 to 0.35 sets of twins in a total of 100 births (*Table 7*), and from the proportion of monozygotic twinning rate of 0.6 to 1.2 sets per thousand maternities, and a dizygotic rate of 1.2 to 2.3‰.

For human populations, it is generally believed «that in reliable data the dizygotic twinning rate may vary widely under different circumstances but that the monozygotic twinning rate is remarkably constant» (BuLMER, 1970, p. 74), and that «in all the races investigated, the rate of MZ pairs of twins calculated by Weinberg's method is about 3-5‰ of the total maternitieso (ERIKSSON, 1973, p. 16), while the wide inter-populational variations in the DZ twinning rate result in a range from about 2 to 52‰ (ERIKSSON, 1973, p. 17, see also EDWARDS, 1977b). Based on available data, it would seem that both the preliminary monozygotic and the dizygotic twinning rates of Old World monkeys range at, or perhaps even below, the lower limit of the respective ranges in human populations.

GEISSMANN

# Possible influences on twinning rate

It is generally believed that causal relationships exist between the occurrence of human twins and hereditary factors (e.g. BULMER, 1960; CARMELLI at al., 1981; GREULICH, 1934; KHOURY & ERICKSON, 1983; PARISI *et al.*, 1983; SCHMIDT *et al.*, 1983; Stengel, 1980; VOGEL, 1961; WATERHOUSE, 1950; WYSHAK & WHITE, 1965), but the data on the inheritance of a tendency toward twinning seem to be largely inconclusive and the genetic details remain unclear (e.g. CAVALLI-SFORZA & BODMER, 1971; LENZ, 1964; SCHMIDT *et al.*, 1983). The published evidence on the inheritance of twinning in man has been reviewed by BULMER (1970) and, in more detail, by ERIKSSON (1973).

It is possible that a genetic mechanism is operating in the etiology of twinning in nonhuman catarrhines, as has been suggested for some strepsirhine monkeys PASZTOR & VAN HORN, 1976, 1979; VAN HORN & EATON, 1979; see also IZARD & SIMONS, 1986). For colonies with a high amount of inbreeding, the presence of twin-prone animals may then lead to unusually high twinning frequencies. A similar effect has in fact been suggested to account for the elevated twinning frequencies recorded in extremely endogamous and isolated human populations in the Åland Islands (ERIKSSON, 1962, 1973; ERIKSSON *et al.*, 1976, 1980). Elevated twinning frequencies have also been recorded in other relatively isolated and endogamous human populations (CARMELLI *et al.*, 1981; SCHMIDT *et al.*, 1983), and in individual family lines (e.g. GEDDA, 1951; PARISI *et al.*, 1983; SHEETS, 1984).

In Old World monkeys, repeated births of twins with the same mother or the same father (ASANOW & LIPPERT, 1976; COURTNEY & VALERIO, 1968; VALERIO *et al.*, 1969) and the occurrence of twin births in related individuals (ASANOW & LIPPERT, 1976) have been reported for some colonies, whereas in others, all twins were from different family lines (VAN WAGENEN, 1972; GAREY *et al.*, 1985). MOHNOT & MOHNOT (1982) recorded four twin births in free-ranging Hanuman langurs (*Presbytis entellus*), three of which were from mothers who belonged to the same maternal stock in one band. The remaining twin birth was observed in a distant group. A striking recurrence of multiple births has also been reported in three colonies of chimpanzees:

- 19 successful pregnancies at the Washington Park Zoo in Portland, Oregon, produced at least three sets of twins, all born to the same female and sired (as were all her babies) by the same male (YEUTTER, personal communication cited in GOODALL, 1983, and 1986).

- One female at Norman (University of Oklahoma) produced five sets of twins (SEAL *et al.*, 1985).

- Of 304 deliveries at the Yerkes Regional Primate Research Center, Atlanta, 11 sets of twins and one set of triplets have been recorded (see above). One male was reported to account for the siring of the great majority, 8 out of 12 sets, and one female for the delivery of 5 of the 12 sets (MARTIN, 1981; NADLER, cited in GOODALL, 1983; see also BOURNE, 1967). Additional twin births have occured since these reports (see below).

However, even if the accumulation of multiple births in pedigrees was not purely fortuitous, it should be noted that neither the existence of twin-prone animals nor the recurrence of multiple births to related animals provides, by itself, conclusive evidence for a relationship between genetical factors and twinning, as non-genetic factors (environmental causes) could also account for these observations.

GEISSMANN (1990) describes the incidence of multiple births in the Yerkes Chimpanzee Colony in more detail and presents pedigree charts for all (16 sets of twins, 1 set of triplets), revealing that:

1) only a few males (9) and a few females (12) in the colony produced multiple offspring,

2) some males (2) and some females (2) have produced more than one set of multiple offspring,

3) only a few males and a few females are ancestors of multiple births; for instance, one male (Jack) is ancestor to 13 of the 17 sets (see *Figure 5*),

4) female twins (2) themselves produced twins.

These observations indicate that the incidence of multiple births may be a family trait and suggest that this characteristic may be genetically influenced in this chimpanzee colony. A relatively high level of inbreeding may have enhanced the incidence of multiple births in these family lines: The mean inbreeding coefficient for the 17 multiple births was 0.0152 (GEISSMANN, 1990), while the mean inbreeding coefficient for all chimpanzees in the colony was reported to be 0.0079 (ECKHARDT, 1982).

It has been suggested that twinning tendency in man is associated with high gonadotropin levels (e.g. MARTIN *et al.*, 1984; MILHAM, 1964; NYLANDER, 1973, 1978). Artificial induction of ovulation can be accomplished by treatment with gonadotropins (e.g. GEMZELL, 1962). This is of clinical importance as a common therapeutic treatment for women who are annovulatory. Regimes currently in use to induce ovulation include for instance pituitary follicle-stimulating hormone (FSH), human chorionic gonadotropin (HCG), human menopausal gonadotropin (HMG), and others. The drug Clomiphene, which may induce LH release through action on the hypothalamus, has also been widely used. However, the responses of individual patients vary considerably and many of the more hormone-sensitive patients tend to over-react with very high multiple ovulation and undesirable degrees of multiple pregnancy, various degrees of ovarian overstimulation (known as the hyperstimulation syndrome), and a relatively high pregnancy wastage (e.g. AUSTIN, 1975; EDWARDS, 1977a; HACK & LUNENFELD, 1979; WYSHAK, 1978).

Treatment with gonadotropins is in common use for inducing ovulation in domestic and laboratory animals, and it is known that the number of ovulations can be raised over the normal level with an increase of the dose (POLGE, 1977).

Hormonal induction of ovulation with gonadotropins in several species of New and Old World monkeys has been reported to result in multiple ovulations (BENNETT, 1967; BRECKWOLDT *et al.*, 1971; CATCHPOLE & VAN WACENEN, 1975; DUKELOW, 1970, 1978; 1983; DUKELOW *et al.*, 1972; JAINUDEEN & HAFEZ, 1973; KUEHL & DUKELOW, 1975; MAHONEY, 1975; OSHIMA, 1980; SIMPSON & VAN WAGENEN, 1958, 1962; VAN WAGENEN,

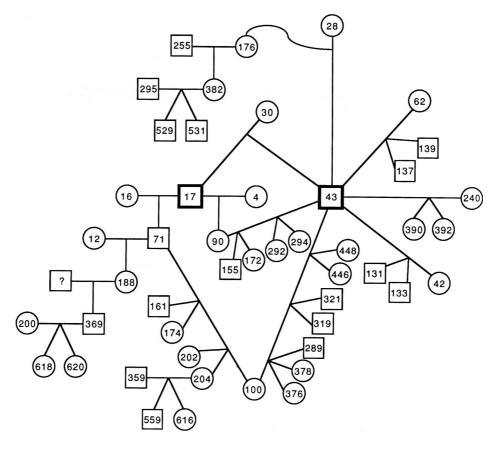


Figure 5. – Pedigree chart of one Yerkes chimpanzee male («Jack», number 17) that is ancestor of 13 sets of multiple births. One of his sons («Hal», number 43) is ancestor of 9 and father of 8 of these sets. Males are symbolized by squares and females by circles. Only family lines ending in multiple offspring are shown.

1968b; VAN WAGENEN & SIMPSON, 1957a, b), and it has been suggested that treated females in macaque colonies would in future furnish litters of three or more infants (VAN WAGENEN, 1968a). Nevertheless, the development of a refractory state after some courses of treatment (ROUSSELL *et al.*, 1968), effects of overstimulation (AUSTIN, 1972), the observation that a large proportion of the oocytes in the enlarged ovaries were clearly abnormal (ROUSSELL *et al.*, 1968), and other observed anomalies of the ovulatory mechanisms (JAINUDEEN & HAFEZ, 1973) would all appear to represent serious objections to the induction of multiple ovulation in simians (AUSTIN, 1975).

Recently, it has been proposed that diet may provide a further source of exogenous influence on twinning both in man (NYLANDER, 1978) and in rhesus macaques (GAREY *et al.*, 1985). Among the natural plants consumed as food by the free-ranging rhesus monkeys of the Morgan Island, South Carolina breeding colony, the roots of *Smilax bona-nox* were identified. It has been suggested that *S. bona-nox* contained, like other *Smilax* species, steroidal sapogenins. Injection of *S. bona-nox* ethanol extract as well as injection

of pure steroidal sapogenins into immature female rats have both produced uterine stimulation. The plant was suggested to be a factor in the twinning observed among the Morgan Island monkeys, However, the four sets of twins in 928 live births of this colony (CAREY *et al.*, 1985; TAUB, 1983) do not necessarily indicate an elevated twinning rate and these values are not outside of the range of other samples of similar size (see *Figure 4*). The comparison with each of the rates in *Table 7* does not suggest a significant difference (Fisher exact probability tests,  $p \ge 0.33$  with each comparison).

# 10

### Summary and conclusions

1. This survey of the literature covers a total of 178 reported cases of multiple births, from representatives of 28 species of nonhuman catarrhine primates. This number includes four sets of triple births and two double monsters. The present list of multiple births (*Table 1*) largely extends the number of known cases and more than doubles the number of species with confirmed cases of twinning as compared to earlier reports (e.g. SCHULTZ, 1948, 1956),

2. The known cases of twinning are not evenly distributed among the species of catarrhine primates. Forms which are most numerous in nature as well as in collections and which seem to breed most readily in captivity seem to be overrepresented in the reports to date: rhesus macques (*Macaca mulatta*) and hamadryas baboons (*Papio hamadryas*) contribute 41% of the births known for the cercopithecoid monkeys, whereas chimpanzees (*Pan troglodytes*) contribute 60% to the multiple births known for hominoids. Observation of multiple births in many, if not all catarrhine species may therefore be largely a question of sample size.

**3.** In the literature, examination of zygosity has been reported of only 19.4% (12 of 62) of all sets of same-sexed twins. Therefore, the difference method and the method of maximum likelihood have been applied to gain rough estimates for the proportion of monozygotic twins in the total number of twin births. The estimate for Old World monkeys with the difference method (34.6% or 18 of 52 sets) seems to be higher than that for apes (25.6% or 11 of 43 sets), but the difference is not statistically significant. The tentative nature of these estimates is stressed.

**4.** Although a high perinatal mortality rate of twins in captive Old World monkeys and apes was found repeatedly mentioned in the literature, it has not been demonstrated that perinatal mortality is higher in twins than in single-born infants (with one exception: SEAL *et al.*, 1985). No clear evidence in support of this assumption could be drawn from the published data on Old World monkeys. Only the data available for chimpanzees suggest that the rate of abortions and stillbirths may actually be higher in twins than in singletons. The difference is statistically significant both for the ISIS data used by SEAL *et al.* (1985) and for the data from the Yerkes Chimpanzee Colony taken alone. The combined sample of catarrhine twins also shows an excess of abortions and stillbirths in pairs of like sex, as compared to the rate in pairs of unlike sex (Chi-square test, df = 1, 0.025 ). A similar result has been obtained for human twin births.

5. While several reports stress the rearing difficulties experienced by mothers of twins, several sets of twins in catarrhine monkeys and apes have been successfully reared by their own mothers, both in captivity and in nature. The way mothers react to twin offspring also seems to be very variable. It is not clear from the reports consulted whether an attempt to rear twins is in fact disadvantageous for the reproductive success of a mother as compared with raising two single offspring separately. A certain consistency in finding mothers preferring one infant of a set of twins while being to some degree reluctant to accept the other infant and to care for it may point to a behaviour possibly inherent to the maternal affectional system of macaques and eventually other catarrhines. Other rearing complications, which are related to the multiple infant situation, may derive from the following recurrent situations:

- inability of the mother to provide sufficient milk for multiple offspring,
- developmental differences between multiple offspring,
- initial difficulty in establishing secure ventral clinging by more than one infant at the same time.

Each of these situations may at least partially be responsible for the ambivalence which mothers display toward their multiple infants and for their repeatedly reported preference for one of them.

SAVAGE and SNOWDON (1982) suggested that a mother may under certain circumstances improve the chances of survival for a least one of her twin offspring if she abandons the weaker of the two. Apparently, only two such cases have been observed so far, one in rhesus macaques in a laboratory context (DEETS & HARLOW, 1974), and one in feral mountain gorillas (WATTS & HESS, 1988).

6. It has been repeatedly suggested that twinning frequency in most catarrhine primates was approximately the same as in humans, whereas the frequency in the chimpanzee and the gorilla might be higher. It has been demonstrated in this report that most data on twinning frequency in Old World monkeys and apes should not be used because of their small sample size. A lower limit of 1500 births was used here, and all frequency estimates taken from smaller samples were rejected. Thus, only four estimates for *Macaca mulatta* and *Papio hamadryas* remain. The estimates range from 0.19 to 0.35% and are, in fact, lower at least than the frequencies of the U.S. human populations and probably of most (but not necessarily all) human populations.

The published birth samples for apes are, however, relatively small, and the resulting twinning rates may not be reliable. The largest was provided by SEAL *et al.* (1985) for the chimpanzee (22 sets in 1311 births). The reported incidence of twinning in this sample may, however, be biased due to the recurrence of multiple births in some family lines. A correction proposed by SEAL *et al.* (1985) yields a twinning frequency for chimpanzees of 1.1%, but it remains to be demonstrated whether the used correction is appropriate.

The fact, that three of the four known cases of triplet births in catarrhine monkeys occurred in the *chimpanzee*, each case in a different colony, can be considered an indication (however weak) that the frequency of multiple births in this species may emerge as higher than that in some other species (as for instance the rhesus macaque or the hamadryas baboon) when larger birth samples have become available.

It has also been assumed that the incidence of twinning in Old World monkeys varies between species and colonies (see e.g. HENDRICKX & NELSON, 1971), but the present report still fails to find statistical support for this assumption.

7. Preliminary estimates of the rate of monozygotic and of dizygotic twin births from the total number of maternities are presented here, based on the data on Old World monkeys (mainly on macaques and baboons) available to date. The results indicate relatively low frequencies of both types of twins for this sample, as compared to the respective rates in human populations.

**8.** – Neither the reported existence of twin-prone animals nor the recurrence of multiple births to related animals gives conclusive support to a relationship between hereditary factors and twinning. The familial incidence of multiple births reported for the Yerkes Chimpanzee Colony appears to be the only support to the hypothesis that the incidence of multiple births may be genetically influenced in nonhuman catarrhine primates.

- Multiple ovulations have repeatedly been induced by hormonal treatment of female monkeys with gonadotropins. However, effects of overstimulation and other anomalies still restrict induction of multiple births for breeding purposes.

- The suggested influence of diet on twinning in a macaque colony is found to be inconclusive, as reliable evidence for an elevated twinning rate in this colony is, so far, lacking.

**9.** It should be noted that our present knowledge on multiple births in nonhuman catarrhine primates is largely based on casual reports. Such data are likely to be subjected to various biases and, therefore, any conclusions and comparisons must remain severely restricted. Almost no data exist which would allow reliable determinations of twinning frequencies, rates of monozygosity, sex proportions, or perinatal risk in multiple births of these primates. Future research could therefore profitably be directed towards carefully documented case histories, and to collection of data for large series of births from primate colonies in zoological gardens and primate centers, and from wild populations.

GEISSMANN

# Acknowledgements

I wish to express my thanks to Prof. Dr. R.D. Martin and to Dr. L. Landmann for reading the draft and for offering helpful comments, to Dr. P. Haas and Prof. Dr. J.E. Steiner for translations of articles in Russian and Hungarian, and to Mrs. B. Andrew who corrected my English. Previously unpublished information on two pairs of chimpanzee twins was kindly provided by Mr and Mrs Mauerhofer, Plättli-Zoo, Switzerland, and by Mr. F. Ostenrath, Zoo Duisburg, West Germany. My work at the Yerkes Regional Primate Research Center was supported by NIH Grant RR-00165 from the Animal Resources Program to the Yerkes Center.

GEISSMANN

## References

ABEL W., 1932. Mantelpavian-Zwillinge (*Papio hamadryas*) aus dem Berliner Zoo. Eugenik. Erblehre, Erbpflege, 2 (4): 76.

ABEL W., 1933. Zwillinge bei Mantelpavianen und die Zwillingsanlage innerhalb der Primaten. Zeitschrift für Morphologie und Anthropologie, 31: 266-275.

- ALLEN G., 1981. Errors of Weinberg's difference method. In (L. Gedda, P. Parisi and W.E. Nance, eds.). Twin research, 3. Part A: Twin biology and multiple pregnancy, pp. 71-74. Progress in clinical and biological research, 69A. New York: Alan R. Liss.
- ANONYMOUS, 1952. Two's a (record breaking) crowd. Zoonooz, 25 (10): 5-6.
- ANONYMOUS (Z.W.), 1968. Rochester-N.Y. USA. International Zoo News, 15: 155.
- ANONYMOUS, 1970. Zu den Javaneraffen-Bildern. Zolli (Bull. Zool. Garten, Basel), 25: 13-15.
- ANONYMOUS, 1972. Twin chimps saved by Cesarean. Yerkcs Newsletter, 9 (2): 18.
- ANONYMOUS, 1977. Twin orangs. Zoonooz, 50 (11): 30.
- ANONYMOUS, 1978a. Children's zoo nursery. Zoonooz, 51 (2): 16.
- ANONYMOUS, 1978b. Twin doings. Zoonooz, 51 (3): 15.
- ANONYMOUS, 1978c. Twin orang-utans born. AAZPA (American Association of Zoological Parks and Aquariums) Newsletter, 19 (9): 6.
- ANONYMOUS, 1978d. Animal departments. Report of the board of the Royal Melbourne Zoological Gardens and Werribee Zoological Park (1977-1978), 121: 18.
- ANONYMOUS, 1979. Recently born rhesus monkey twins... ILAR News, Wash. DC, 23 (3): 4.
- ANONYMOUS, 1981. Gorillas mellizos. Revista Zoo Barcelona, 35: 23.
- ANONYMOUS, 1982. Cynomolgus twins born at Washington Center. *Laboratory Primate Newsletter*, 21 (4): 14. ASANOW N.S. & LIPPERT W., 1976. Bemerkungen zum Verhalten einer Mantelpavian-Gruppe (*Papio hamadryas*)
- gegenüber einer Mutter mit Zwillingen. Der Zoologische Garten (NF), 46: 108-117.
- AUSTIN C.R., 1972. Experimental control of reproduction in primates. In (W.I.B. Beveridge, ed.). Breeding primates. Proc. Int. Symp. on breeding non-human primates for laboratory use, pp. 184-197. Basel: Karger.
- AUSTIN C.R., 1975. Ovulation induction in primates. In (F.T. Perkins and P.N. O'Donoghue, eds.). Breeding simians for developmental biology. Laboratory Animals Handbooks, 6: 121-126. London: Laboratory Animals Ltd.
- BARR A. & STEVENSON A.C., 1961. Stillbirths and infant mortality in twins. Annals of Human Genetics, London, 25: 131-140.
- BENIRSCHKE K., 1986. Hereditary conditions of nonhuman primates. In (K. Benirschke, ed.). Primates. The road to self-sustaining populations, pp. 875-886. New York: Springer.
- BENIRSCHKE K., MILLER C., IPPEN R. & HELDSTAB A., 1986. The pathology of prosimians, especially lemurs. Advances in Veterinary Science and Comparative Medicine, 30: 167-208.
- BENNETT E.L., 1982. The traumas of twins: Twinning and infant development in a wild arboreal colobine. International Journal of Primatology, 3: 260 (Abstract only).
- BENNETT E.L., 1988. The occurrence of twins and accompanying behavioural changes in the banded langur, Presbytis melalophos. Primates, 29: 557-563.

- BENNETT J.P., 1967. The induction of ovulation in the squirrel monkey (*Saimiri sciureus*) with pregnant mares serum (PMS) and human chorionic gonadotropin (HCG). *Journal of Reproduction and Fertility*, 13: 357-359.
- BLANFORD W.T., 1888-91. The fauna of British India, including Ceylon and Burma. Mammalia. London: Taylor and Francis.
- BOKLAGE G.E., 1985. Interactions between opposite-sex dizygotic fetuses and the assumptions of Weinberg difference method epidemiology. *American Journal of Human Genetics*, 37: 591-605.
- BOLK L., 1926. Die Doppelbildung eines Affen. Beiträge zur Pathologischen Anatomie und zur Allgemeinen Pathologie, 76: 238-253, + 1 plate.
- BOND M. R. & BLOCK J.A., 1982. Growth and development of twin orangutans *Pongo pygmaeus. International* Zoo Yearbook, 22: 256-261.
- BOURNE G.H., 1967. Premature chimpanzee triplets at Yerkes. Laboratory Primate Newsletter, 6 (4): 14-15.
- BOURNE G.H., KEELING M.E. & BOURNE M.N.G., 1975. Breeding anthropoid apes and rhesus monkeys at the Yerkes Primate Center. In (F.T. Perkins and P.N. O'Donoghue, eds.). *Breeding simians for developmental biology. Laboratory Animal Handbooks*, 6: 63-76. London: Laboratory Animals Ltd.
- BRECKWOLDT M., BETTENDORF G. & GARCIA C.-R., 1971. Induction of ovulation in noncycling and hypophysectomized rhesus monkeys with various human gonadotropins. *Fertility and Sterility*, 22: 451-455.
- BREITINGER E., 1951. Schimpansenzwillinge. Die Mehrfrüchtigkeit bei den Primaten. Die Umschau in Wissenschaft und Technik, 51: 563-565.
- BREUGGEMAN J.A., 1973. Parental care in a group of free-ranging rhesus monkeys (Macaca mulatta). Folia Primatologica, 20: 178-210.
- BRÜGGEMAN S. & GRAUWILER J., 1972. Breeding results from an experimental colony of Macaca arctoides. In (E.I. Goldsmith and J. Moor-Jankowski, eds.). Medical primatology 1972, part 1: General primatelogy, reproduction and perinatal studies, generics, phylogenetics and evolution, pp. 216-226. Basel: Karger.
- BULMER M.G., 1960. The familial incidence of twinning. Annals of Human Generics, London, 24: 1-3.
- BULMER M.G., 1970. The biology of twinning in man. Oxford: Clarendon Press.
- BULMER M.G., 1976. Is Weinberg's method valid? Acta Geneticae Medicae et Gemellologiae (Roma), 25: 25-28.
- BUNGARTZ M.A.H., 1949. Mantelpavian-Zwillinge im Zoo Hannover. Der Zoologische Garten (NF), 16: 133. BURTON F.D. & DE PELHAM A., 1979. A twinning event in Macaca sylvanus of Gibraltar. Journal of Medical
- Primatology, 8: 105-112.

BURTON F.D. & SAWCHUK L.A., 1974. Demography of Macaca sylvanus of Gibraltar. Primates, 15: 271-278.

BUTZER H.-P. & JEKER M., 1981. Unterwegs in Schweizer Zoos + Tierparks. Bern: Kümmerly & Frey.

- CAMERARIUS I., 1576. Fabulae Aesopi iam denuo emendatius quam antea editae. Tübingen: G. Gruppenbach.
- GARMELLI D., HASSTEDT S. & ANDERSEN S., 1981. Demography and genetics of human twinning in the Utah Mormon genealogy. In (L. Gedda, P. Parisi and W.E. Nance, eds.). Twin research, 3. Part A: Twin biology and multiple pregnancy, pp. 81-93. Progress in clinical and biological research, 69A. New York: Alan R. Liss.
- CATCHPOLE HR. & VAN WAGENEN G., 1975. Reproduction in the rhesus monkey, *Macaca mulatta*. In (G.H. Bourne, ed). *The rhesus monkey 2: Management, reproduction, and pathology*, pp. 117-140. New York: Academic Press.
- CAVALLI-SFORZA L.L., 1980. Biometrie. Grundzüge biologisch-medizinischer Statistik. Stuttgart: Fischer (5th ed.).
- CAVALLI-SFORZA L.L. & BODMER W.F., 1971. The genetics of human populations. San Francisco: W.H. Freeman.
- CHANDRA P. & HARILAL K.T., 1978. Plural births Mortality and morbidity. In (W.E. Nance, G. Allen and P. Parisi, eds.). Twin research. Part B: Biology and epidemiology, pp. 109-114. Progress in clinical and biological research, 24B. New York: Alan R. Liss.
- CHAPMAN C. & CHAPMAN U., 1986. Behavioural development of howling monkey twins (*Alouatta palliata*) in Santa Rosa National Park, Costa Rica. *Primates*, 27: 377-381.
- CHO F., SUZUKI M. & HONJO S., 1986. Adoption success under single-cage conditions by cynomolgus macaque mothers (*Macaca fascicularis*). *American Journal of Primatology*, 10: 119-124.

CHRISTIE R.J., 1969. An occurrence of monozygotic twinning and anencephaly in *Macaca arctoides*. Laboratory Animal Care, 19: 531-532.

CIBA-GEIGY, 1980. Wissenschaftliche Tabellen Geigy, Teilband Statistik. 8th ed. Basel: Ciba-Geigy.

COURTNEY K.D. & VALERIO D.A., 1968. Teratology in Macaca mulatta. Teratology, 1: 163-172.

CRANDALL L.S., 1964. Management of wild mammals in captivity. Chicago: University of Chicago Press.

DEETS A.C. & HARLOW H.F., 1974. Adoption of single and multiple infants by rhesus monkey mothers. *Primates*, 15: 193-203.

DOLLHINOW P., 1980. An experimental study of mother loss in the Indian langur monkey (*Presbytis entellus*). Folia Primatologica, 33: 77-128.

- DUKELOW W.R., 1970. Induction and timing of single and multiple ovulations in the squirrel monkey (Saimiri sciureus). Journal of Reproduction and Fertility, 22: 303-309.
- DUKELOW W.R., 1979. Human chorionic gonadotropin: induction of ovulation in the squirrel monkey. *Science*, 206: 234-235.
- DUKELOW W. R., 1983. The squirrel monkey. In (J.P. Hearn, ed.). Reproduction in New World monkeys. New models in medical science, pp. 151-179. Lancaster: MTP Press.
- DUKELOW W.R., HARRISON R.M., RAWSON J.M.R. & JOHNSON M.P., 1972. Natural and artificial control of ovulation in nonhuman primates. In (E.I. Goldsmith and J. Moor-Jankowski, eds.). Medical primatology 1972, part 1: General primatology, reproduction and perinatal studies, genetics, phylogenetics and evolution, pp. 232-236. Basel: Karger.
- ECKHARDT R.B., 1988. The population structure and inbreeding coefficient in the Yerkes Chimpanzee Colony. Human Evolution, 3: 141-146.
- EDWARDS R.G., 1977a. Kontrolle der menschlichen Entwicklung. In (C.R. Austin and R.V. Short, eds.). Fortpflanzungsbiologie der Säugetiere, Vol. 5: Manipulation der Fortpflanzung (Pareys Studientexte 10), pp. 70-89. Berlin: Parey.
- EDWARDS G., 1977b. Racial variation in twinning rates. *American Journal of Physical Anthropology*, 47: 128 (Abstract only).
- EIFEERT C., 1951. Einige bemerkenswerte Zuchterfolge im Zoologischen Garten Hannover. Der Zoologische Garten (NF), 18: 136-138.
- ELLEFSON JO., 1974. A natural history of white-handed gibbons in the Malayan peninsula. In (D.M. Rumbaugh, ed.). Gibbon and Siamang, 3: 1-136. Basel: Karger.
- ERIKSSON A.W., 1962. Variations in the human twinning rate. Acta Genetica (Basel), 12: 242-250.
- ERIKSSON A.W., 1973. Human twinning in and around the Åland Islands. *Commentationes Biologicae*, 64: 1-159. Helsinki, Finnland: Societas Scientiarum Fenniea.
- ERIKSSON A.W., ESKOLA M.R. & FELLMAN J.O., 1976. Retrospective studies on the twinning rate in Scandinavia. Acta Geneticae Medicae et Gemellologiae (Roma), 25: 29-35.
- ERIKSSON A.W., FELLMAN J.O. & FORSIUS H.R., 1980. Some genetic and clinical aspects of the Åland islanders. In (A.W. Eriksson, H.R. Forsius, H.R. Nevanlinna, P.L. Workman and R.K. Norio, eds.). *Population structure and genetic disorders*, pp. 509-536. London: Academic Press.
- FIEDLER W., ITANI J., KAWAI M., DEVORE I. & WASHBURN S.L., 1968. Die Meerkatzen und ihre Verwandten. In: Grzimeks Tierleben. Enzyklopädie des Tierreichs, Vol. 10, Säugetiere 1: 420-482. Zürich: Kindler.
- FITZSIMONS F.W., 1919. The natural history of South Africa, Mammals, Vol. 1. London: Longmans.
- FLEISCHHACKER W., 1968. Die Frankfurter Gorilla-Zwillinge. Anthropologischer Anzeiger, 31: 55-69.
- FUCCILLO R., SCUCCHI S, TROISI A. & D'AMATO F.R., 1983. Newborn adoption in a confined group of Japanese macaques. American Journal of Primatology, 5: 257-260.
- GAREY J.D., ERB MEULI L., BEERS W.H., HOLDEN M. & JOLLY C.J., 1985. Diet and twinning in rhesus monkeys. *American Journal of Primatology*, 8: 338-339 (Abstract only).
- GEDDA L., 1951. Studio dei gemelli. Roma: Edizioni Orizzonte Medico.
- GEDDA L., 1961. Twins in history and science. Springfield, Ill.: Thomas.
- GEISSMANN T., 1989. Twinning frequency in catarrhine primates. Human Evolution, 5 (in press).
- GEISSMANN T., 1990. Familial incidence of multiple births in a colony of chimpanzees (*Pan troglodytes*). Journal of Medical Primatology, 19 (in press).
- GEMZELL C., 1962. Induction of ovulation with human pituitary gonadotropins. *Fertility and Sterility*, 13: 153-168.

- GESNER C., 1551. Conradi Gesneri medici Tigurini historiae animalium, Lib. I. De quadrupedibus viviparis. Tiguri: C. Froschoverum.
- GEWALT W. & MASSELTER A., 1977. Geschäftsbericht der Zoo Duisburg Aktiengesellschaft für das Jahr 1977. Zoo Duisburg Chronik, 1977: 1-46.
- GITTELSOHN A. & MILHAM S., jr., 1964. Statistical study of twins Methods. American Journal of Public Health and the Nation's Health, 54: 286-296.
- GITTELSOHN A. & MILHAM S., jr., 1965. Observations on twinning in New York State. British Journal of Preventive and Social Medicine, 19: 8-17.
- GOODALL J., 1979. Life and death at Gombe. National Geographic, 155 (5): 591-621.
- GOODALL J., 1983. Population dynamics during a 15 year period in one community of free-living chimpanzees in the Gombe National Park, Tanzania. Zeitschrift für Tierpsychologie, 61: 1-60.
- GOODALL J., 1986. The chimpanzees of Gombe. Patterns of behavior. Cambridge: Belknap Press.
- GREULICH W.W., 1934. Heredity in human twinning. American Journal of Physical Anthropology, 19:391-431.
- GRZIMEK B., SCHALLER G.B. & KIRCHSHOFER R., 1968. Der Gorilla. In: Grzimeks Tierleben. Enzyklopädie des Tierreichs, Vol. 10, Säugetiere 1: 547-566, Zürich: Kindler.
- GUILLOUD N.B., 1969. The breeding of apes: Experience at the Yerkes Regional Primate Research Center and a brief review of the literature. *Annals of the New York Academy of Sciences*, 162: 297-300.
- GUTTMACHER A.F., 1953. The incidence of multiple births in man and some of the other Unipara. *Obstetrics and Gynecology*, 2: 22-35.
- HACK M. & LUNENFELD B., 1979. The influence of hormone induction of ovulation on the fetus and newborn. In (M. Nitzam, ed.). The influence of maternal hormones on the fetus and newborn. Pediatric and Adolescent Endocrinology, 5: 191-212. Basel: Karger.
- HAMERTON A.E., 1937. Report on the deaths occurring in the Society's Garden during the year 1936. Proceedings of the Zoological Society of London, 107 (Ser. B): 443-474, + 3 plates.

HANDFORD S.A., 1954. Fables of Aesop. Harmondsworth: Penguin Books Ltd.

- HANNA J. & JULY M., 1983. Columbus Zoo sight of rare twin lowland gorilla birth. AAZPA (American Association of Zoological Parks and Aquariums) Newsletter, 24 (12): 13.
- HARMS J.W., 1956. Fortpflanzungsbiologie. In (H. Hofer, A.H. Schultz and D. Starck, eds.). Primatologia. Handbuch der Primatenkunde, Vol. I: Systematik, Phylogenie, Ontogenie, pp. 561-660. Basel: Karger.
- HARTMAN C.G., 1938. Alleged birth of triplets in the rhesus monkey. Science, 87: 552.
- HARTMAN C.G., 1943. Birth of a two-headed monster in the rhesus monkey. Science, 98: 449.
- HAY S. & WEHRUNG D.A., 1970. Congenital malformations in twins. American Journal of Human Genetics, 22: 662-678.
- HECK L., 1916. Herren- oder Hochtiere (Primates). In (M. Hilzheimer and L. Heck, eds.). Brehm's Tierleben. Die Säugetiere, Vol. 4: Paarhufer, Halbaffen, Affen, pp. 380-699. 4th ed., Leipzig: Bibliographisches Institut.
- HEDIGER H. & ZWEIFEL F., 1962. Primatenethologische Schnappschüsse aus dem Zürcher Zoo. Bibliotheca Primatologica, 1: 252-276. Karger: Basel.
- HEIN P.R., VAN Groeninghen J.C. & PUTS J.J.G., 1985. A case of acardiac anomaly in the cynomolgus monkey (*Macaca fascicularis*): A complication of monozygotic monochorial twinning. *Journal of Medical Primatology*, 14: 133-142.
- HEINRICHS W.L. & DILLINGHAM L.A., 1970. Bornean orang-utan twins born in captivity. Folia Primatologica, 13: 150-154.
- HENDRICKX A.G., HOUSTON M.L. & KRAEMER D.C., 1968. Observations on twin baboon embryos (Papio sp.). Anatomical Record, 160: 181-186.
- HENDRICKX AG., HOUSTON M.L., KRAEMER D.C., GASSER R.F. & BOLLERT J.A., 1971. Embryology of the baboon. Chicago: University of Chicago Press.
- HENDRICKX AG. & NELSON G., 1971. Reproductive failure. In (E.S.E. Hafez, ed.). Comparative reproduction of nonhuman primates, pp. 403-425. Springfield, Ill: Thomas.
- HEUSER R.L., 1967. Multiple births: United States 1964. U.S. Public Health Service. Publication No. 1000, ser. 21, no. 14, 50 pp. Washington: National Center for Health Statistics.
- HILL W.C.O., 1970. *Primates. Comparative anatomy and taxonomy. 8. Cynopithecinae:* Papio, Mandrillus, Theropithecus. Edinburgh: Edinburgh University Press.
- HINDE R.A., 1969. Analyzing the roles of the partners in a behavioral interaction Mother-infant relations in rhesus macaques. *Annals of the New York Academy of Sciences*, 159: 651-667.

- HINDE R.A., 1972. Social behavior and its development in subhuman primates. *London lectures, Oregon State* System of Higher Education, 76: 11-73. Oregon: Eugene.
- HIRD D.W., HENRICKSON R.V. & HENDRICKX A.G., 1975. Infant mortality in *Macaca mulatta*: Neonatal and post-neonatal mortality at the California Primate Research Center, 1968-1972. A retrospective study. *Journal of Medical Primatology*, 4: 8-22.
- HOFFMAN H.J., BAKKETEIG L.S. & STARK C.R., 1978. Twins and perinatal mortality: A comparison between single and twin births in Minnesota and in Norway, 1967-1973. In (W.E. Nance, G. Allen and P. Parisi, eds.). Twin research. Part. B: Biology and epidemiology, pp. 133-142. Progress in clinical and biological research, 24B. New York: Alan R. Liss.
- HRDY S.B., 1976. Care and exploitation of nonhuman primate infants by conspecifics other than the mother. In (J.S. Rosenblatt, R.A. Hinde, E. Shaw and C. Beer, eds.). Advances in the study of behavior, 6: 101-158. New York: Academic Press.
- HRDY S.B., 1977. The langurs of Abu. Female and male strategies of reproduction. Cambridge: Harvard University Press.
- ITANI J., 1959. Paternal care in the wild Japanese monkey, Macaca fuscata fuscata. Primates, 2: 61-93.
- IZARD M.K. & SIMONS E.L., 1986. Infant survival and litter size in primigravid and multigravid galagos. Journal of Medical Primatology, 15: 27-35.
- JAINUDEEN M.R. & HAFEZ E.S.E., 1973. Gonadotropin-induced multiple ovulation in the crab-eating monkey, Macaca fascicularis. Journal of Reproduction and Fertility, 33: 151-154.

JAMES W.H., 1979. Is Weinberg's differential rule valid? Acta Geneticae Medicac et Gemellologiae (Roma), 28: 69-71.

JAY P., 1965. Field studies. In (A.M. Schrier, H.F. Harlow and F. Stollnitz, eds.). Behavior of nonhuman primates. Modern research trends, Vol. 2: 525-591. New York: Academic Press.

- JEANNERET O. & MACMAHON B., 1962. Secular changes in rates of multiple births in the United States. American Journal of Human Genetics, 14: 410-425.
- JENSEN, G.D. & BOBBITT, R.A., 1968. Implications of primate research for understanding infant development. In (J.H. Masserman, ed.). Animal and human. Sci. Proc. Am. Acad. Psychoanalysis, Vol. 12: Science and psychoanalysis, pp. 55-81. New York: Grune & Stratton.
- JOLLY A., 1972: The evolution of primate behavior. New York: Macmillan.
- JONES M.L., 1982. The orang utan in captivity. In (L.E.M. DeBoer, ed.). *The orang utan. Its biology and conservation*, pp. 17-37. The Hague: Dr W. Junk Publishers.
- KASZA L., 1977. Hármas csimpánzikrek születtek a Veszprémi Állatkertben. [Chimpanzee triplets born in the Veszprém Zoological Garden]. Állattani Közlemények (Budapest), 64: 109-114.
- KAUFMAN I.C. & ROSENBLUM L.A., 1969. Effects of separation from mother on the emotional behavior of infant monkeys. Annals of the New York Academy of Sciences, 159: 681-695.
- KEELING M.E. & ROBERTS J.R., 1972. Breeding and reproduction of chimpanzees. In (G.H. Bourne, ed.). The chimpanzee, Vol. 5: 127-152. Basel: Karger.
- KHOURY M.J. & ERICKSON J.D., 1983. Maternal factors in dizygotic twinning: evidence from interracial crosses. Annals of Human Biology, 10: 409-416.
- KIRCHSHOFER R., WEISSE K., BERENZ K., KLOSE H. & KLOSE I., 1968. A preliminary account of the physical and behavioural development during the first 10 weeks of the hand-reared gorilla twins, *Gorilla g. gorilla*, born at Frankfurt Zoo. *International Zoo Yearbook*, 8: 121-131.
- KNOTTNERUS-MEYER T., 1909. Geburt eines Zwillingspaares von Hamadryas arabicus THOS. Sitzungsberichte der Gesellschaft Naturforschender Freunde zu Berlin, 1909: 84.
- KOFORD C.B., FARBER P.A. & WINDLE W.F., 1966. Twins and teratisms in rhesus monkeys. *Folia Primatologica*, 4: 221-226.
- KRISHNAN M., 1971. An ecological survey of the larger mammals of peninsular India. Part 1. Journal of the Bombay Natural History Society, 68: 503-555.

KRUMBIEGEL I., 1954. Biologie der Säugetiere, Vol. 1. Krefeld: Agis.

- KUEHL T.J. & DUKELOW W.R., 1975. Ovulation induction during the anovulatory season in Saimiri sciureus. Journal of Medical Primatology, 4: 23-31.
- KUSHNER H., KRAFT-SCHREYER N., ANGELAKOS E.T. & WUDARSKI E.M., 1982. Analysis of reproductive data in a colony of African green monkeys. *Journal of Medical Primatology*, 11: 77-84

LANG E.M., 1973. Zwillingc bei unsern Orang-Utans. Zolli (Bull. Zool. Garten, Basel), 31: 14-15.

- LAPIN B.A. & YAKOVLEVA L.A., (1963). Comparative pathology in monkeys. (U. S. Joint Publications Research Service, transl.). Springfield, Ill.: Thomas.
- LAYDE P.M., ERICKSON J.D., FALEK A. & MCCARTHY B.J., 1980. Congenital malformation in twins. American Journal of Human Genetics, 32: 69-78.
- LEAKEY L.S.B., 1969. Presumed super-foetation in an Erythrocebus patas monkey. Nature, 223: 754.
- LEETZ I., 1976. Twin pregnancy as a high risk pregnancy. New medical statistical data from the German Democratic Republic. *Acta Geneticae Medicac et Gemellologiae (Roma)*, 25: 307-310.
- LENA W., 1964. Krankheiten des Urogenitalsystems. In (P.E. Becker, ed.). Humangenetik, Vol. 3 (1): 253410. Stuttgart: Thieme
- LITTLEWOOD A. & SMITH J., 1979. Breeding and hand-rearing mandrills *Mandrillus sphinx* at Portland Zoo. *International Zoo Yearbook*, 19: 161-165.
- MAHONEY C.J., 1975. Aberrant menstrual cycles in Macaca mulatta and M. fascicularis. In (F.T. Perkins and P.N. O'Donoghue, eds.). Breeding simians for developmental biology. Laboratory animal handbooks, 6: 243-255. London: Laboratory Animals Ltd.
- MAHONEY C.J., EISELE S. & CAPRIOLO M., 1979. Clinical indications for Caesarean section in the rhesus monkey (*Macaca mulatta*). In (G.C. Ruppenthal, ed.). *Nursery care of nonhuman primates*, pp. 3-19. New York: Plenum Press.
- MARTIN D.E., 1981. Breeding great apes in captivity. In (G.E. Graham, ed.). *Reproductive biology of the great apes. Comparative and biomedical perspectives*, pp. 343-373. New York: Academic Press.
- MARTIN N.G., OLSEN M.E., THEILE H., EL BEAINI J.L., HANDELSMAN D. & BHATNAGAR A.S., 1984. Pituitaryovarian function in mothers who have had two sets of dizygotic twins. *Fertility and Sterility*, 41: 878-880.
- MAUERHOFER W., 1983. 25 Jahre Plättli-Zoo Frauenfeld. Frauenfeld: Plättli-Zoo.
- MILHAM S., jr., 1964. Pituitary gonadotropin and dizygotic twinning. Lancer, 2: 566.
- MOHNOT S. M., 1980. Behavioural changes in Hanuman langur infant after mother's death. Zoologischer Anzeiger (Jena), 205: 67-75.
- MOHNOT S.M. & MOHNOT U., 1982. Hanuman langur twins. International Journal of Primatology, 3: 314 (Abstract only).
- MOOTNICK A., 1984. Census of gibbons in North America. In (H. Preuschoft, D.J. Chivers, W.Y. Brockelman and N. Creel, eds.). *The lesser apes. Evolutionary and behavioural biology*, pp. 61-73. Edinburgh: Edinburgh University Press.
- MOSTELLER M., TOWNSEND J.I., COREY L.A. & NANCE W.E., 1981. Twinning rates in Virginia: Secular trends and the effects of maternal age and parity. In (L. Gedda, P. Parisi and W.E. Nance, eds.). *Twin research*, *3. Part A: Twin biology and multiple pregnancy*, pp. 57-69. Progress in clinical and biological research, 69A. New York: Alan R. Liss.
- MURPHY M.F., 1982. Breeding statistics of western lowland gorillas *Gorilla g. gorilla* in the United States Zoological Parks. *International Zoo Yearbook*, 22: 180-185.
- MYRIANTHOPOULOS N.C., 1970. An epidemiologic survey of twins in a large, prospectively studied population. American Journal of Human Genetics, 22: 611-629.
- MYRIANTHOPOULOS N.C., 1976. Congenital malformations in twins. Acta Geneticae Medicae Gemellologicae (Roma), 25: 331-335.
- NAEYE R.L., TAFARI N., JUDGE D. & MARBOE C.C., 1978. Twins: Causes of perinatal death in 12 United States cities and one African city. *American Journal of Obstetrics and Gynecology*, 131: 267-272.
- NAKAMICHI M., 1983. Development of infant twin Japanese monkeys (Macaca fuscata) in a free-ranging group. Primates, 24: 576-583.
- NELSON A.C., 1974. Twin orang-utans born. AAZPA (American Association of Zoological Parks and Aquariums) Newsletter, 15 (9): 14.
- NESTURKH M., 1959. The origin of man. Moscow: Foreign Languages Publishing House.
- NISSEN H.W. & YERKES R.M., 1943. Reproduction in the chimpanzee: Report on forty-nine births. Anatomical Records, 86: 567-578.
- NOGGE G., 1981. Jahresbericht 1980 der Aktiengesellschaft Zoologischer Garten Köln. Zeitschrift des Kölner Zoo, 24 (2): 47-74.
- NOGGE G., 1982. Jahresbericht 1981 der Aktiengesellschaft Zoologischer Garten Köln. Zeitschrift des Kölner Zoo, 25 (1): 3-69.
- NOGGE G., 1983. Jahresbericht 1982 der Aktiengesellschaft Zoologischer Garten Köln. Zeitschrift des Kölner Zoo, 26 (1): 3-27.

- NYLANDER P.P., 1973. Serum levels of gonadotrophins in relation to multiple pregnancy in Nigeria. Journal of Obstetrics and Gynaecology of the British Commonwealth, 80: 651-653.
- NYLANDER P.P.S., 1978. Causes of high twinning frequencies in Nigeria. In (WE. Nance, G. Allen and P. Parisi, eds.). Twin research. Part B: Biology and epidemiology, pp. 35-43. Progress in clinical and biological research, 24B. New York: Alan R. Liss.
- OBOUSSIER H. & v. MAYDELL G.A., 1960. Zur Kenntnis von Presbytis entellus (Dufresnes 1797). Ergebnisse der Deutschen Indien-Expedition 1955-57. Leitung: G.A. Frhr. v. Maydell. Zoologischer Anzeiger, 164: 141-154.

OLSEN R., 1976. Twin orangutans healthy and popular at one year. Primate Record, 6 (2): 8-10, 15.

OSHIMA K., 1980. Breeding husbandry of captive Japanese monkeys. In (T.C. Anand Kumar, ed.). Nonhuman primate models for study of human reproduction. Satellite symp. 7th congr. Int. Primatol. Soc., Bangalore 1979: 1-9. Basel: Karger.

PARISI P., GATTI M., PRINZI G. & CAPERNA G., 1983. Familial incidence of twinning. Nature, 304: 626628.

PASZTOR L.M. & VAN HORN R.N., 1976. Twinning in prosimians. Journal of Human Evolution, 5: 333-337.

- PASZTOR L.M. & VAN HORN R.N., 1979. Twinning. In (E.J. Andrews, B.C. Ward and N.H. Altman, eds.). Spontaneous animal models of human disease, Vol. I: 227-230. New York: Academic Press.
- PAUL A. & THOMMEN D., 1984a. Differentieller Reproduktionserfolg and Reproduktionsstrategien weiblicher Berberaffan (*Macaca sylvanus*). *Antrhropologischer Anzeiger*, 42: 185-190.

PAUL A. & THOMMEN D., 1984b. Timing of birth, female reproductive success and infant sex ratio in semifreeranging barbary macaques (*Macaca sylvanus*). Folia Primatologica, 42: 2-16.

PEACOCK U. & ROGERS C.M., 1959. Gestation period and twinning in chimpanzees. Science, 129: 959.

- PHILLIPS W.W.A., 1935. Manual of the mammals of Ceylon. Ceylon Journal of Science, Colombo: Colombo Museum, and London: Dulau & Co.
- PIENAAR U. DE V., 1964. The small mammals of the Kruger National Park A systematic list and zoogeography. Koedoe, 7: 1-25.
- POLGE C., 1977. Steigerung der Fortpflanzungskapazität bei landwirtschaftlichen Nutztieren. In: (C.R. Austin and R.V. Short, eds.). Fortpflanzungsbiologie der Säugetiere, Vol. 5: Manipulation der Fortpflanzung (Pareys Studientexte 10), pp. 10-30. Berlin: Parey.
- QUIATT D., 1979. Aunts and mothers: Adaptive implications of aiomatarnal behavior of nonhuman primates. American Anthropologist, 81: 310-319.
- RAFERT J. & VOJIK 5., 1983. Behavioral development of twin Guinea baboons (Papio papio). American Journal of Primatology, 4: 352-353 (Abstract only).
- RAHAMAN H. & PARTHASARATHY M.D., 1969. Studies on the social behaviour of bonnet monkeys. *Primates*, 10: 149-162.
- RAWLINS R.G. & KESSLER M.J., 1986. Demography of the free-ranging Cayo Santiago macaques (1976-1983). In (R.G. Rawlins and M.J. Kessler, eds.). *The Cayo Santiago macaques. History, behavior and biology*, pp. 47-72. Albany: State University of New York Press.
- RAWLINS R. G., KESSLER M.J. & TURNQUIST J.E., 1984. Reproductive performance, population dynamics and anthropometrics of the free-ranging Cayo Santiago rhesus macaques. *Journal of Medical Primatology*, 13: 247-259.
- REYNOLDS V., 1967. The Apes. The gorilla, chimpanzee, organgutan, and gibbon Their history and their world. London: Cassell.
- RICHARDSON S., 1740. Aesop's fables. With instructive morals and reflections, abstracted from all party considerations, adapted to all capacities; and designed to promote religion, morality, and universal benevolence. London: Rivington. Facsimile edition: RICHARDSON S., 1975. Aesop's fables. 1740. Richardsoniana, Vol. 2. New York and London: Garland Publishing, Inc.
- ROBINSON, P., 1987. Birth of twin chimpanzees at Southport Zoo. Ratel, Journal of the Association of British Wild Animal Keepers, 14 (5): 144-146.

ROSEN S.I., 1972. Twin gorilla fetuses. Folia Primatologica, 17: 132-141.

ROSENBLUM L.A., 1968. Mother-infant relations and early development in the sqirrel monkey. In (L.A. Rosenblum and R.W. Cooper, eds.). *The squirrel monkey*, pp. 207-234. New York: Academic Press.

ROSENTHAL M.A., 1981. Chimpanzee triplets born in captivity. Primates, 22: 137-138.

- ROUSSEL J.D., CLEWE T.H. & AUSTIN C.R., 1968. Use of human postmenopausal gonadotrophin (Pergonal) for promoting ovarian follicular and oocyte development in monkeys. In (H. Vagtborg, ed.). Use of nonhuman primates in drug evaluation. A symposium, pp. 162-171. Austin & London: University of Texas Press.
- RUDAT K.-D., 1948. Mitteilung einer Zwillingsgeburt bei Javamakaken (Macaca irus mordax Thomas u. Wroughton Cynomolgus L.). Zentralblatt für Gynäkologie, 70: 77-80.

SABATER-PI J., 1982. Gorilla births in Barcelona Zoological Gardens. International Zoo News 29 (2): 14-15.

- SAPKAL V.M., 1984. An unique case of monozygotic synchorial twins in the Indian langur monkey, *Presbytis* entellus entellus (Dufresne). Current Science, 53: 52-53.
- SAVAGE A., 1982. Mental retardation and neurological deficits in a twin orangutan. *International Journal of Primatology*, 3: 329 (Abstract only).
- SAVAGE A. & SNOWDON C.T., 1982. Mental retardation and neurological deficits in a twin orangutan. *American Journal of Primatology*, 3: 239-251.
- SCHAUB S., 1987. World's first surviving Macaca sylvanus twins in a semifree-ranging colony. Folia Primatologica, 49: 106-110.

SCHMIDT C.R. (in press): Zwillinge bei Siamangs (Symphalangus syndactylus). Der Zoologische Garten, 62.

- SCHMIDT H.D., RÖSING F.W. & SCHMIDT D.E., 1983. Causes of an extremely high local twinning rate. Annals of Human Biology, 10: 371-380.
- SCHRIER A.M. & POVAR M.L., 1984. Twin stumptailed monkeys born in laboratory. Laboratory Primate Newsletter, 23 (3): 18.
- SCHULTZ A.H., 1942. Growth and development of the proboscis monkey. Bulletin of the Museum of Comparative Zoology, Harvard, 89: 279-314, + 4 plates.
- SCHULTZ A.H., 1948. The number of young at a birth and the number of nipples in primates. American Journal of Physical Anthropology (N.S.), 6: 1-23.
- SCHULTZ A.H., 1956. The occurrence and frequency of pathological and teratological conditions and of twinning among non-human primates. In (H. Hofer, A. H. Schultz and D. Starck, eds.). Primatologia. Handbuch der Primatenkunde, Vol. I: Systematik, Phylogenie, Ontogenie, pp. 965-1014. Basel: Karger.
- SCHULTZ A.H., 1969. The life of primates. London: Weidenfeld & Nicolson.
- SCHULTZ A.H., 1972. Developmental abnormalities. In (R.N.T.-W. Fiennes, ed.). Pathology of simian primates. Part 1: General pathology, pp. 158-189. Basel: Karger.
- SEAL U. S., FLESNESS N. & FOOSE T., 1985. Neonatal and infant mortality in captive-born great apes. In (C.E. Graham and J.A. Bowen, eds.). *Clinical management of infant great apes*, pp. 193-203. New York: Alan R. Liss. Inc.
- SELENKA E., 1892. Affen Ostindiens. In (E. Selenka, ed.). *Studien über Entwickelungsgeschichte der Tiere*. Heft 5: 195-208, + 6 plates. Wiesbaden: Kreidel.
- SELVIN S., 1972. A study of two variables from the birth certificates of twins: Mortality and maternal reproductive history. *Human Biology*, 44: 37-51.
- SHEETS J.W., 1984. Excessive twinning in a rural American genealogy. Annals of Human Biology, 11: 257259.
- SHTEFKO, 1940. A case of eclampsia in pregnancy of a chimpanzee at premature delivery of twins of unlike sex. Listed in: Anthropological work in the U.S.S.R. in 1938 and 1939. American Journal of Physical Anthropology, 27: 155-166,
- SHTEFKO V.G. & KHAR'KOV A.A., 1946. [Eclampsia in apes]. Trudy Moskovskogo Zooparka, 3: 206-217.
- SIEGEL S., 1956. Nonparametric statistics for the behavioral sciences. London & New York: McGraw-Hill.
- SIMPSON M.E. & VAN WAGENEN G., 1958. Experimental induction of ovulation in the macaque monkey. Fertility and Sterility, 9: 386-399.
- SIMPSON ME. & VAN WAGENEN G., 1962. Induction of ovulation with human urinary gonadotrophins in the monkey. *Fertility and Sterility*, 13: 140-152.
- SLY D.L., HARBAUGH S.W., LONDON W.T. & RICE J.M., 1983. Reproductive performance of a laboratory breeding colony of patas monkeys (*Erythrocebus patas*). American Journal of Primatology, 4: 23-32.

SMALL M.T., 1982. Reproductive failure in macaques. American Journal of Primatology, 2: 137-147.

DE SNOO K., 1942. Das Problem der Menschwerdung im Lichte der vergleichenden Geburtshilfe. Jena: Fischer. SPENCER-BOOTH Y., 1968. The behaviour of twin rhesus monkeys and comparisons with the behaviour of single infants. Primates, 9: 75-84.

- STARCK D., 1974. Die Stellung der Hominiden im Rahmen der Säugetiere. In (G. Heberer, ed.). Die Evolution der Organismen, Vol. 3: Phylogenie der Hominiden, pp. 1-131. (3rd ed.), Fischer: Stuttgart.
- STENGEL H., 1980. Grundriss der menschlichen Erblehre. Einführung in die Genetik des Menschen. Stuttgart: Wissenschaftliche Verlagsgesellschaft MBH.

STOTT K., 1946. Twins in green guenon. Journal of Mammalogy, 27: 394.

STRANDSKOV H.H., 1945. Plural birth frequencies in the total, the «white» and the «colored» U.S. populations. *American Journal of Physical Anthropology (N.S.)*, 3: 49-55.

SULAK M., 1984, Twin siamangs born at San Francisco. AAZPA (American Association of Zoological Parks and Aquariums) Newsletter, 25 (5): 14.

- SWIGERT J., 1983. Twin white-handed gibbons born. AAZPA (American Association of Zoological Parks and Aquariums) Newsletter, 24 (2): 13.
- TANAKA T., TOKUDA K. & KOTERA S., 1970. Effects of infant loss on the interbirth internal of Japanese monkeys. *Primates*, 11: 113-117.
- TAUB D.M., 1983. Twinning among nonhuman primates. *American Journal of Primatology*, 4: 357 (Abstract only).
- THIERRY B. & ANDERSON J.R., 1986. Adoption in anthropoid primates. International Journal of Primatology, 7: 191-216.
- THOMMEN D., 1974. Aufzucht und soziale Eingliederung eines Javaneraffen. Zolli (Bull. Zool. Garten, Basel), 33: 10-15.
- THOMMEN D., 1981. Zwei Jahrzehnte Javaneraffenbeobachtung. Zolli (Bull. Zool. Garten, Basel), 47: 2-11.
- TICKELL S.R., 1864a. Note on the gibbon of Tenasserim, *Hylobates lar. Journal and Proceedings of the Royal* Asiatic Society of Bengal, Calcutta, 33: 196-199.
- TICKELL S.R., 1864b. Note on the gibbon of Tenasserim, *Hylobates lar. Annals and Magazine of Natural History,* London, 14: 360-363.
- TOMILIN M.I. & YERKES R.M., 1935. Chimpanzee twins: Behavioral relations and development. Journal of Genetic Psychology, 46: 239-263.
- TOPSELL E., 1658. The history of four-footed beats and serpents and insects. Vol. 1. The history of four-footed beasts taken principally from the Historiae Animalium of Conrad Gesner. Reprint edition: 1967. New York: Da Capo Press.
- VALERIO, D.A., MILLER R.L., INNES J.R.M., COURTNEY K.D., PALLOTA A.J. & GUTTMACHER R.M., 1969. Macaca mulatta. *Management of a laboratory breeding colony*. New York: Academic Press.
- VAN HORN R.N. & EATON G.G., 1979. Reproductive physiology and behavior in prosimians. In (G.A. Doyle and R.D. Martin, eds.). *The study of prosimian behavior*, pp. 79-122. New York: Academic Press.
- VAN WAGENEN G., 1968a. Studies in reproduction (Macaca mulatta). In (C.O. Miller, ed.). Proceedings, Conference on nonhuman primate toxicology, pp. 103-113. Washington: Government Printing Office.
- VAN WAGENEN G., 1968b. Induction of ovulation in Macaca mulatta. Fertility and Sterility, 19: 15-29.
- VAN WAGENEN G., 1972. Vital statistics from a breeding colony. Reproduction and pregnancy outcome in Macaca mulatta. Journal of Medical Primatology, 1: 3-28.
- VAN WAGENEN G. & Asling C.W., 1964. Ossification in the fetal monkey (Macaca mulatta). Estimation of age and progress of gestation by roentgenography. American Journal of Anatomy, 114: 107-132.
- VAN WAGENEN G. & SIMPSON M.E., 1957a. Induction of multiple ovulation in the rhesus monkey (Macaca mulatta). Endocrinology, 61: 316-318.
- VAN WAGENEN G. & SIMPSON M.E., 1957b. Experimentally induced ovulation in the rhesus monkey (Macaca mulatta). Revue Suisse de Zoologie, 64 (47): 807-819.
- VOGEL F., 1961. Lehrbuch der allgemeinen Humangenetik. Berlin: Springer.
- WATERHOUSE J.A.H., 1950. Twinning in twin pedigrees. British Journal of Social Medicine, 4: 197-216.

WATTS D.P. & HUTS J., 1988. Twin birth in wild mountain gorillas. Oryx, 22 (1): 5-6.

- WEINBERG W., 1901-02. Beiträge zur Physiologie und Pathologie der Mehrlingsgeburten beim Menschen. Archiv für die gesammte Physiologie des Menschen und der Thiere (Pflüger), 88: 346-430.
- WHITE T.H., 1960. *The bestiary. A book of beasts, being a translation from a Latin bestiary of the twelfth century.* New York: Capricorn Books, G.P. Putnam's Sons.

WILDT D.E. & DUKELOW W.R., 1974. The nonhuman primate as a model for human twinning. *Laboratory Primate Newsletter*, 13 (4): 15-18.

WISLOCKI G.B., 1939. Observations on twinning in marmosets. American Journal of Anatomy, 64: 445-483.

WITSTRUK K.-G., 1985. Zoo Halle, Jahresbericht 1984.

- WYSHAK G., 1978. Statistical findings on the effects of fertility drugs on plural births. In (W.E. Nance, G. Allen and P. Parisi, eds.). *Twin research. Part B: Biology and epidemiology*, pp. 17-33. Progress in clinical and biological research, 24B. New York: Alan R. Liss.
- WYSHAK G. & White C., 1965. Genealogical study of human twinning. American Journal of Public Health, 55: 1586-1593.
- YAMAMOTO S. 1967. Notes on hand-rearing chimpanzee twins, *Pan troglodytes*, at Kobe Zoo. *International Zoo Yearbook*, 7: 97-98.
- YELVERTON J.P., 1974. Twin orang-utans born. AAZPA (American Association of Zoological Parks and Aquariums) Newsletter, 15 (1): 10.
- YERKES R.M., 1934. Multiple births in anthropoid apes. Science, 79: 430-431.
- YERKES R.M., 1943. Chimpanzees. A laboratory colony. New Haven: Yale University Press.
- YERUSHALMY J. & SHEERAR S.E., 1940. Studies on twins II. On the early mortality of like-sexed and unlikesexed twins. *Human Biology*, 12: 247-263.
- YOUNG R., 1984. Twin siamang birth announced. AAZPA (American Association of Zoological Parks and Aquariums) Newsletter, 25 (9): 8.
- YOUNG R., 1985. Twin siamangs celebrate first birthday. AAZPA (American Association of Zoological Parks and Aquariums) Newsletter, 26 (12): 21.
- ZAHÁLKOVÁ M., 1978. Perinatal and infant mortality in twins. In (W.E. Nance, G. Allen and P. Parisi, eds.). Twin research. Part B: Biology and epidemiology, pp. 115-120. Progress in clinical and biological research, 24B. New York: Alan R. Liss.

## Subject index

Abortions, 23-30, 53 Acardius acephalus in humans and in Macaca fascicularis twin, 23 Adoption occurrence in primates, 11 of a twin infant, 34 of an infant in addition to own offspring, 36, 37 of multiple infants in an experimental situation, 35-37 of two inants in addition to own offspring, 37, 38 Aesop, 39 Affectional system, biased in macaques, 35, 39, 54 Alouatta palliata, carrying problems of a mother of twins, 33 Anencephalic twin in Macaca arctoides, 23 Anostomoses, 23 Apes, see Hominoidea Artificial twins, see Adoption of multiple infants in an experimental situation, and Pseudotwins Aunting, 11

Baboon, *see Papio* Banded langur, *see Presbytis melalophos* Barbary macaque, *see Macaca sylvanus* Behavioural disorders as result of perinatal hypoxia, 23 Bonnet macaque, *see Macaca radiata* Birth weight, 17, 37

Carrying problems of mother of twins, 31-33, 35, 37, 54 Catarrhini definition, 9 heterosexual twin pairs, 19-22 inheritance of twinning, 49, 50, 55 known cases of multiple births, 7, 12-14, 53 occurrence of multiple births, 7, 11-15, 53 outcome of twin births, 23-30 premature births, 23 perinatal mortality, 23-30, 53 sex distribution in twins, 19-22 single births, 7, 53

twinning frequency, 41-47, 54 zygosity of twins, 19-22, 53 Cercocebus torquatus known cases of multiple births, 13 twinning frequency, 43 Cercopithecoidea heterosexual twin pairs, 19-22 hormonal induction of ovulation, 50, 51, 55 known cases of multiple births, 12, 13 monozygotic and dizygotic twinning rates, 47, 55 occurrence of multiple births, 7, 11-13, 15 outcome of twin births, 24-30, 53 perinatal mortality in twins, 23-30, 53 sex distribution in twins, 19-22, 28-30 single births, 7, 23, 53 twinning frequency, 41-45, 47, 54 zygosity of twins, 19-22, 53, 55 Cercopithecus albogularis aborted twins with congenital disorders, 23 known cases of multiple births, 13 outcome of twin birth, 23, 25 Cercopithecus aethiops, twinning frequency, 43 Cercopithecus pygerythrus known cases of multiple births, 13 outcome of twin birth, 25 success of mothers in rearing twin infants, 36 Cercopithecus sabaeus known cases of multiple births, 13 outcome of twin birth, 25 Cercopithecus spp., twinning frequency, 43 Chacma baboon, see Papio ursinus Chimpanzee, see Pan troglodytes Clomiphene, 50 (see also Ovulation) Colobine monkeys (see also Colobus, Nasalis, Presbytis), 42 Colobus guereza uellensis, known cases of multiple births, 13 Colobus sp., doubtful case of twins, 11 Complications in postnatal development, 31-40 Congenital disorders in human twins, 23 in multiple births of catarrhine primates, 23, 24 Cynomolgus macaque, see Macaca fascicularis Developmental difference between twins, 34, 35, 37, 54 Diet as an influence on twinning, 51, 52, 55 Difference method (Weinberg's method), 21, 22, 47, 53

Differential method, *see* Difference method Dizygotic twins determination of frequency, 21, 22, 47, 55 diagnosis, 19 Double monsters, 12, 19, 23, 24, 53

Eclampsia in a female chimpanzee-mother of twins, 27 Endogamous populations, 49 *Erythrocebus patas* known cases of multiple births, 13 outcome of twin births, 25, 28 sex distribution in twins, 20, 28 superfetation, a case of, 15 twinning frequency, 42, 43

Familial concentration of multiple births, 36, 49, 50, 54
Female twin pairs

frequency, 20-22
outcome of births, 28-30
preference of the mother for one of her twin offspring, 35

Feral monkeys and apes, *see* Field studies
Field studies, observations on twins in, 15, 31, 33-36, 41, 46, 49, 54, 55
Fraternal twins, *see* Dizygotic twins
Frequency of twinning, *see* Twinning frequency

Genetic mechanisms in twinning, 49, 50, 55 Gibbon, *see Hylobates* Gonadotropins, 7, 50, 51, 55 *Gorilla gorilla* carrying problems of mothers of twins, 31, 35 doubtful cases of twins, 11 known cases of multiple births, 14 mother abandoning one of her twin offspring, 35, 54 outcome of twin births, 26, 27 sex distribution in twins, 21, 29 twinning frequency, 42, 46, 54

Hamadryas baboon, see Papio hamadryas Hereditary factors in twinning frequency, 49, 50, 55 Hominoidea ability of mothers to feed and care for twins, 36, 54 definition, 9 heterosexual twin pairs, 21, 22 known cases of multiple births, 14 monozygotic and dizygotic twinning rates, 47, 55 occurrence of multiple births, 7, 14, 15 outcome of twin births, 24-30, 53 perinatal mortality in twins, 23-30, 53 sex distribution in twins, 21, 22, 29, 30 single births, 7, 23 twinning frequency, 41, 42, 45-47, 54 zygosity of twins, 21, 22, 53, 55 Hormonal induction of ovulation, see Ovulation Human chorionic gonadotropin (HCG), 50 (see also Ovulation) Human menopausal gonadotropin (HMG), 50 (see also Ovulation) Humans

acardius acephalus in multiple births, 23 congenital malformations, 23

GEISSMANN

diet as an influence on twinning, 51 induction of ovulation, 50 inheritance of twinning, 49 monozygotic and dizygotic twinning rates, 47, 55 perinatal death, 23, 53 twinning frequency, 41, 44-47, 54 zygosity of twins, 22 Hybrid monkeys known cases of multiple births, 12, 13 outcome of twin births, 25, 27, 28 sex distribution in twins, 20, 28 twinning frequency, 43 Hylobates lar known cases of multiple births, 14 outcome of twin births, 26, 29 sex distribution in twins, 21, 29 success of mothers in rearing twin infants, 36 twinning frequency, 41 Hylobates syndactylus known cases of multiple births, 14 outcome of twin births, 26, 29 sex distribution in twins, 21, 29 twinning frequency, 46 Hyperstimulation syndrome, 50, 51, 55 Identical twins, see Monozygotic twins Ileopagus, 24 Inbreeding, 49, 50 Incomplete twinning, see Double monsters Induction of ovulation, see Ovulation Inheritance of twinning, 49, 50 Interdependence between sample size and twinning frequency, 42-46, 54 Interval between the deliveries of twin infants, 34 Isolated populations, 49 Japanese macaque, see Macaca fuscata Kenyan baboon, see Macaca sp. Kidnapping, 11, 37 Langur, see Presbytis Lemuridae, neonatal death in, 23

Macaca arctoides

adoption of an infant in addition to own offspring, 36 anencephalic twin, 23 known cases of multiple births, 12 outcome of twin births, 23, 25, 28 sex distribution in twins, 19, 20, 28 twinning frequency, 43-45 Macaca fascicularis acardius acephalus in a twin, 23 adoption of multiple infants in an experimental situation, 37 adoption of two infants in addition to own offspring, 37 carrying problems of mothers of twins, 33 developmental differences between twins, 34 double monster, 12, 19, 23, 24 earliest authentic case of twinning. 11 interval between the deliveries of twin infants, 34 known cases of multiple births, 12 outcome of twin births, 23, 25, 28, 34 sex distribution in twins, 19, 20, 28 twinning frequency, 43, 44 Macaca fuscata adoption of an infant in addition to own offspring, 36 known cases of multiple births, 12 outcome of twin births, 25, 28 preferences for individual carrying positions of twin infants, 33 preference of the mother for one of ther twin offspring, 35 sex distribution in twins, 20, 28 success of mothers in rearing twin infants, 36 twinning frequency, 43 Macaca mulatta adoption of an infant in addition to own offspring, 36, 37 adoption of multiple infants in an experimental situation, 35-37 alleged case of a triple birth, 17 carrying problems of mothers of twins, 33, 35, 36 congenital disorders in twins, 23, 24 contribution to sample of twins, 15, 22, 53 diet as an influence on twinning, 51, 52 double monster, 12, 17, 19, 24 known cases of multiple births, 12 mother abandoning one of her twin offspring, 23, 54 outcome of twin births, 23-26, 28 outcome in single births, 24-26 preference of the mother for one of her twin offspring, 35 sex distribution in twins, 19, 20, 28 success of mothers in rearing twin infants, 36 twinning frequency, 41-45, 52, 54 Macaca nemestrina adoption of an infant in addition to own offspring, 36 adoption of two infants in addition to own offspring, 37 Macaca nigra known cases of multiple births, 12 triple birth, 12, 17 Macaca radiata adoption of an infant in addition to own offspring, 36 adoption of two infants in addition to own offspring, 37, 38 known cases of multiple births, 12 M. radiata x M. sinica twin birth, 12, 25, 27 sex distribution in twins, 20 twinning frequency, 43, 44

Macaca sinica M. radiata x M. sinica twin birth, 12, 25, 27 vague statements on occurrence of twins, 11 Macaca sinica x M. radiata known case of multiple birth, 12 outcome of twin birth, 25, 27 uterine inertia in a mother of twins. 27 Macaca sylvanus Aesop's fables, 39 carrying problems of mohers of twins, 33 known cases of multiple births, 12 outcome of twin births, 25, 28 sex distribution in twins, 20, 28 twinning frequency, 43 Macaques, see Macaca Male twin pairs outcome of births, 28-30 frequency, 20-22 Mandrillus sphinx known cases of multiple births, 13 Marmosets, dizygotic twins, 22 Maternal behaviour, stimulated and sustained by infant's clinging, 37 Maximum likelihood method, 22, 53 Milk, 33, 35, 54 Models for multiple births in man, 7, 44 Monozygotic twins determination of frequencies, 21, 22, 47, 53, 55 diagnosis, 19 selection against monozygotic twins, 30 with acardius acephalus, 23 Mortality, see Perinatal mortality Mothers of twins inability to produce sufficient milk for twins, 33-35, 54 mother abandoning one of her twin offspring, 35, 54 mother's preference for one of her twin offspring, 35, 37-39, 54 risk at birth, 27 Nasalis larvatus known cases of multiple births, 12 sex distribution in twins, 20 Neonatal death in twins, see Outcome of twin births Neurological disorders, as result of perinatal hypoxia, 23 New World monkeys, 33, 50 (see also Alouatta palliata, and Marmosets)

Old World monkeys, *see* Cercopithecoidea Opposite sex, twins of, *see* Sex of twins Orang-utan, *see Pongo pygmaeus* Outcome of twin births, 23-30, 53 Ovaries examination for classification of zygosity, 19 Ovulation, induction with gonadotropins, 7, 50, 51, 55

Pan troglodytes carrying problems of mothers of twins, 31-33 congenital malformation in an infant of a triple birth, 23 contribution to sample of twins, 15, 22, 53 developmental difference between twins, 34, 35 doubtful case of twins, 11 eclampsia in a mother of twins, 27 known cases of multiple births. 14 malnutrition of chimpanzee twins, 34 outcome of twin births, 23, 26, 27, 29, 53 preferences for individual carrying positions of twin infants, 32, 33 preference of the mother for one of her twin offspring, 37 sex distribution in twins, 19, 21, 29 success of mothers in rearing twin infants, 36 triple births, 14, 17, 23, 46, 50, 54 twin births in individual family lines, 46, 49-51, 54 twinning frequency, 41, 45, 46, 54 Papio anubis developmental difference between twins, 34 known cases of multiple births, 13 sex distribution in twins, 20 twinning frequency, 43 Papio hamadryas behaviour of mother after the loss of an infant, 34 carrying problems of mothers of twins, 31, 33 contribution to sample of twins, 15, 22, 53 doubtful case of twins, 11 harrassment of a mother of twins by childless females, 34 known cases of multiple births, 13 outcome of twin births, 24, 25, 28 preferences for individual carrying positions of twin infants, 33 sex distribution in twins, 20, 28 success of mothers in rearing twin infants, 36 twin infant bitten to death by adult male, 24 twinning frequency, 42-45, 54 Papio hamadryas x Theropithecus gelada known cases of multipe births, 13 outcome of twin births, 25, 28 sex distribution in twins, 20, 28 twinning frequency, 43 Papio hybr., see Papio hamadryas x Theropithecus gelada Papio papio known cases of multiple births, 13 outcome of twin birth, 25, 28 sex distribution in twins, 20, 28 Papio sp., developmental differences between twins, 34 Papio spp., twinning frequency, 42-46 Papio ursinus known cases of multiple births, 13 outcome of twin birth. 25 risk associated with carrying two infants, 33

Perinatal hypoxia, 23 Perinatal mortality in humans, 23, 30 in catarrhine primates, 23-30, 53 Pituitary follicle-stimulating hormone (FSH), 50 (see also Ovulation) Placenta retained after birth of twins, 27 Placental membranes examination for classification of zygosity, 19 Pongo pygmaeus inability of mothers to produce sufficient milk for twins, 33, 34 known cases of multiple births, 14 neurological and behavioural disorders in the second born twin, 23 outcome of twin births, 26, 27, 29 postparturient endometritis in a mother of twins, 27 sex distribution in twins, 21, 29 twinning frequency, 46 Postparturient endometritis in a mother of twins, 27 Preferences of twin infants for individual carrying positions, 32, 33, 39 Preference of the mother for one of her twin offspring, 35-39, 54 Premature birth, 17, 23, 27, 31, 34 Presbytis entellus adoption of an infant in addition to own offspring, 36 adoption of two infants in addition to own offspring, 37 known cases of multiples births, 13 outcome of twin births, 25 sex distribution in twins, 19, 20 success of mothers in rearing twin infants, 36 twin births in related mothers, 49 vague statements on occurrence of twins, 11 Presbytis melalophos allomothering. 34 carrying problems of mothers of twins, 33, 34 known cases of multiple births, 13 outcome of twin birth, 25, 28 sex distribution in twins, 20, 28 Presbytis senex, see Presbytis vetulus Presbytis vetulus, vague statements on occurrence of twins, 11 Primate models for human twinning, 7, 44 Prosimians, dizygotic twins, 22 (see also Lemuridae; Strepsirhines) Pseudo twins, 11, 41 (see also Adoption of multiple infants in an experimental situation) Reproductive success, 7, 24-30, 54 Rhesus macaque, see Macaca mulatta Risk associated with carrying two infants, 33 Sample size, 26, 27, 30, 38, 42-46, 53, 54 Second born twin, 23

Selection, 30 Sex of twins outcome of twin births of pairs with known sex, 27-30 sex distribution in twins, 19-22, 28-30, 55

same-sexed twins, and twins of opposite sex, 19-22, 28-30, 53

Siamang, see Hylobates syndactylus Single births in humans, 23 in catarrhine primates, 7, 23-27, 34, 53 survival in Old World monkeys, 24-26, 53 Smilax bona-nox, 51 Starvation of twin infants, 31, 35 Stillbirths and abortions in twin births of catarrhine primates, 23-30, 53 in triplets, 17, 23 Strepsirhines (see also Prosimians; Lemuridae) inheritance of twinning, 49 neonatal death in, 23 Stumptailed monkey, see Macaca arctoides Success of mothers in rearing multiple infants, 36, 37, 54 Superfetation, 15 Survival of twins in catarrhine primates, 23-31, 35, 54 Symphalangus, see Hylobates syndactylus Teratodymus, 24 Teratological defects, see Congenital disorders Theropithecus gelada known cases of multiple births, 13 multiple births in hybrids, see Papio hamadryas x T. gelada Toque macaque, see Macaca sinica Triple births, 12, 14, 17, 19, 23, 24, 46, 50, 53, 54 Twinning frequency in cercopithecoids, 41-45, 47, 54 in general, 7, 9, 22, 41-47, 54 in hominoids, 41, 42, 45-47, 54 in humans, 41, 44-47, 54 in individual family lines, 46, 49, 50, 51, 54 influences on twinning frequency, 49-52, 55 interdependence between sample size and twinning frequency, 42-46, 54 monozygotic and dizygotic twinning rates, 22, 47, 55 Twins of unlike sex, see Sex of twins Uterine inertia in a mother of twins, 27

Variation in twinning frequencies, 41-46

Weinberg's method, see Difference method

Yerkes Regional Primate Research Center, 9, 14, 17, 21, 26, 27, 29, 45, 46, 50, 53, 55

Zygosity, 19-22, 30, 47, 53, 55

Finito di stampare dalla Tipografia «Il Sedicesimo» Firenze – Dicembre 1989

Although Old World primates as a rule give birth only to single off spring, multiple births are known to occur. However, they occur only rarely and this may have discouraged detailed research on this topic, with the last comprehensive review dating from 1948. Nevertheless, explicit statements about the frequency, causes and consequences of multiple births in Old World primates have been repeatedly published in the primatological literature.

This monograph reviews and examines published data on multiple births in nonhuman catarrhine primates. This review reveals that:

– most data consist of anecdotal reports,

– many of the statements are either based on inadequate samples or

- seem to be derived from supposed (but unsupported) analogies with the human condition.

Examination of the original data shows that most current concepts concerning multiple births in Old World primates are not supported by available evidence. Nevertheless, certain general principles emerge from this review that may assist future research.

Thomas Geissmann was born in 1957 in Aarau, Switzerland. He has studied anthropology, primatology and zoology at the University of Zürich, Switzerland. His research at the Anthropological Institute of the University of Zürich and at the Max-Planck-Institute for Behavioural Physiology in Seewiesen (West Germany) covers topics such as acoustic and olfactory communication in gibbons, reconstruction of stature in fossil hominids, and human population genetics.