

British Journal of Applied Science & Technology 4(3): 540-557, 2014



SCIENCEDOMAIN international www.sciencedomain.org

Pollens of Melliferous Plants of Ecologic Zones IV and V of Togo

Comlan M. Koudégnan^{1*}, Thérèse Edorh², Kudzo Guelly³ and Siendou Coulibaly⁴

¹Palynology, Algology and Paleoecology Laboratory, Botanic and Ecology Laboratory, Faculty of Sciences, University of Lome, Togo.
²Palynology, Palynology, Algology and Paleoecology Laboratory, Faculty of Sciences, University of Lome, Togo.
³Botanic and Ecology Laboratory, Faculty of Sciences, University of Lomé, Togo.
⁴Botanic Laboratory, UFR Biosciences, University of Félix Houphouet Boigny, Ivory Coast.

Authors' contributions

This work was carried out in collaboration between all authors. Author CMK designed the study, performed the statistical analysis, wrote the protocol, and wrote the first draft of the manuscript and managed literature searches. Authors TE, KG and SC managed the analyses of the study and literature searches. All authors read and approved the final manuscript.

Original Research Article

Received 16th June 2013 Accepted 1st September 2013 Published 9th November 2013

ABSTRACT

Pollinic analysis carried out on samples of honey harvested between 2009 and 2010 from natural beehives located in some parts of zones ecologic IV and V of the Guinean Zone of Togo: Danyi-Elavanyo, Danyi-Akayo, Igblélékoutsè-Béna and Azianfokopé has permitted to obtain 3625 grains of pollen which are grouped in 82 different types of pollen of melliferous plants; only 43 of them have been identified up to species level. *Elaeis guineensis*'s pollens are the most abundant and the only one found in all the samples of honey analysed. As a whole, the "Arboreal Pollens" are more represented than the "Non Arboreal Pollens" namely 87% against 23%. This study has been done to enrich the palynologic data bank of Togo which was very poor.

Besides, the photo of some determined pollens has been presented. The pictures have been taken with a light microscope, followed with their numerisation by a

^{*}Corresponding author: E-mail: kcomlanmawussi@yahoo.fr; comawuk.77@gmail.com;

photomicroscope equipped with a camera, a computer and the softwares Quancoul and Motic Images Plus 2.0.

Keywords: Togo; Guinean Zone; Honey; Pollinic Analysis; Pollen; Melliferous Plants.

1. INTRODUCTION

Pollens are male reproduction cells of flowering plants. They are issued from stamens of flowers. They are obtained from the transformation of mother cells contained in cylindrical sacks pollinics of anthers.

A study among others contributes to the identification and classification of plants including melliferous ones. Melliferous plants are vegetable species from which bees extract their substances, particularly the nectar, the pollen and the resin to feed and for its diverse productions, one of which is honey [1].

These studies realized on the morphology of pollens allowed to bring out pollinic characteristics of each family, genre and species.

The morphology of the pollen grain of the plants met in Africa has been the object of study for a few specialists [2,3,4,5,6] Unfortunately, these studies do not cover the continent as a whole and concern less flowering plants especially those which produce pollens; even if nowadays the project « African Pollen Database » attempt to gather great number of photography of African pollen.

In Togo, only the works conducted by Lobreau-Callen and collaborators [7] have allowed to list certain melliferous threes from study of morphology of the pollen grain identified in the samples of the honey studied.

This study, carried out between 2009 and 2010, aimed specifically, on one hand, at determining the pollinic composition of the honeys harvested during this period in the areas of study, by the same time trying to draw up the list of melliferous plants presented in the areas, and on the other hand, at describing certain pollen of these plants.

2. MATERIAL AND METHODS

2.1 Material

Honey has been the base material used for this study. It has been harvested in four localities from the natural beehives put on trees in two ecologic zones:- tree localities at zone IV, two of them on plateau of Dayes (Danyi-Elavanyo et Danyi-Akayo) and one on plateau of Akposso at Bena (Igbélékoutsé); - one locality at zone V (Azianfokopé-Takpla).

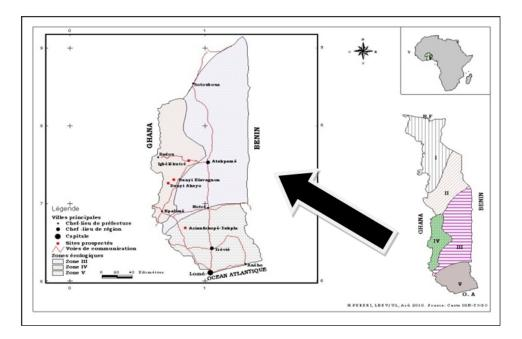


Fig. 1. Environment studied Source: Koudégnan and al.; 2010




Fig. 2. Trunk of Albizia adianthifolia (Caesalpiniaceae) at Danyi-Akayo or Yésuvikopé Source: Koudégnan and al.; 2010

2.2 Methods

2.2.1 Pollinic analysis of honey

Thirty millimeters of honey have been taken and treated according to the method of Erdtman [8] which consist in eliminating of the ingredients (sugars, proteins, wax and pectocellulosic membrane, etc) by a few acidify bathing. Then, the solution acidified has been centrifuged. For each sample of honey, roughly 20 μ l of residue obtained after centrifugation are, first

time, put up between blades and strips, and then, observed under microscope for identify and count their palynologic population.

The determination of the pollens has been done up to species level (*Elaeis guineensis*), or genre level (*Ficus*), or again family level (Poaceae). In most of these cases the pollinic types are determined and represented by the genre (*Bidens*-type) or the species (*Bridelia ferruginea*-type). For the determination at the family level, it adds the suffix "undiff", which means undifferentiated to designate this pollinic type (Euphorbiaceae undiff).

Also the terms "Arboreal Pollens" (AP) and "Non Arboreal Pollens" (NAP), have been used to designate respectively pollen from ligneous species (trees, small shrubs, ligneous creeper) and these from grassy species.

Generally it has been admitted that the total number of pollen grains to count must reach at least 300 and the number of pollinic taxons must be equal or superior to 20 per sample [9]. The sum pollinic calculation doesn't take into account the indeterminable pollen grains. It helps calculate the percentage of different pollinic taxons and to obtain the pollinic spectre of each sample. A pollinic spectre is made of the identified pollinic taxons together with their numbers and representative rate.

2.2.2 Terminology and photography of pollen grains

The terminology of pollen grains used in this study is the one by certain authors [3],[4] and other palynologic collections. The pictures of the pollen grains have been taken with a light microscope at lens 100x followed by their digitalization by a camera incorporated light microscope, a computer and the softwares Quancould and Motic Images Plus 2.0.

3. RESULTS AND DISCUSSION

3.1 Results

3.1.1 Pollinic spectres

All in all, 3625 pollen grains have been numbered in the samples of honey analysed and grouped into 82 pollinic taxons belonging to 35 melliferous families. Only 43 pollinic taxons have been identified up to level species, 28 identified up to level gender and 04 identified up to level family. The indeterminable pollens have not been taken into account.

The table hereafter presents the honey's pollinic spectres of different localities considered.

Pollinics Taxons	Locality 1	Locality 2	Locality 3	Locality 4
DICOTYLEDONAE				
Amaranthaceae				
Amaranthus-type	+	-	-	-
Celosia argentea-type	+	-	-	-
Cyathula-type prostrata	++	-	-	-
Amaranthaceae undiff.	-	-	+	++
Anacardiaceae				
Mangifera indica	+	-	++	-
Lannea-type	+	-	+	-
Lannea-type kerstingii	-	-	-	++
Annonaceae				
Annonaceae undiff.	-	-	-	+
Аросупасеае				
Tabernaemontana crassa-type	-	_	-	+
Asteraceae				
Ageratum-type conyzoides	++	+	-	_
Aspilia africana	-	+	-	-
Bidens-type	++++	-	-	+
Pluchea ovalis-type	+	_	-	_
Vernonia-type	+	-	-	+
Bombacaceae				
Ceiba pentandra	+	+	-	_
Boraginaceae				
Cordia	-	-	++	_
Caesalpiniaceae				
<i>Berlinia</i> -type	_	-	-	++
Cassia -type	-	-	-	+
Daniellia oliveri-type	-	-	-	+
Delonix regia-type	+	_	-	_
Dialium guineense-type	_	_	+	_
Celastraceae				
Maytenus	_	_	-	+
Chrysobalanaceae				
Parinari-type	_	_	+	_
Clusiaceae				
Harungana madagascariensis-type	_	_	-	++
Combretaceae				
Combretum-type racemosum	_	_	+	_
Terminalia-type glaucescens	_	++	+	_
Combretaceae undiff.	+	-	_	_
Convolvulaceae				
Ipomoea-type	+	_	_	_
Dilleniaceae			-	
Tetracera alnifolia-type	_	++	_	+
Euphorbiaceae	-		-	
Lupitoi blaceae				

Table 1. Pollinic spectres of honey harvested in the localities studies

Table 1 Continues.....

Table 1 Continues				
Alchornea cordifolia	-	++	-	-
Bridelia ferruginea-type	-	++	-	-
Hymenocardia acida-type	-	-	-	++
Macaranga-type	-	+	+	+
Mallotus-type	+	-	-	+
Securinega virosa	+	+	-	++
Tetrorchidium didymostemon-type	-	++	+	+++
Euphorbiaceae undiff.	-	-	-	++
Fabaceae				
<i>Canavalia</i> -type	+	-	-	-
Centrosema pubescens-type	+	-	-	-
Indigofera-type microcarpa	-	+	-	-
<i>Millettia</i> -type	-	-	-	++
Pterocarpus-type	-	+	-	-
Fabaceae undiff.	-	++	++	+++
Malvaceae				
Abutilon-type	+	-	-	-
Sida	+	-	-	-
Mimosaceae				
Acacia-type mellifera	-	-	-	+
Albizia-type adianthifolia	-	++	-	-
Dichrostachys cinerea	-	-	-	+
Entada-type abyssinica	-	++	++	+++
Pentaclethra macrophylla	-	++	-	-
Schrankia leptocarpa	-	++	-	+
type Xylia schliebenii	-	+	-	-
type Xylia torreana	-	++	-	-
Moraceae				
Antiaris-type africana	-	+++	-	-
Ficus	-	-	++++	++
Myrtaceae				
Psidium guajava-type	+	+	+	-
Syzygium-type	-	-	+	+
Ochnaceae				
Lophira alata-type	-	_	-	+
Olacaceae				
Olax	-	+	-	-
Portulacaceae				
<i>Talinum</i> -type	+	-	-	-
Rhamnaceae				
Rhamnaceae undiff.	-	-	-	++
Rubiaceae				
Canthium-type subcordatum	+	_	-	-
Crossopteryx febrifuga	-	+	_	_
Mitragyna inermis-type	_		_	+
		_	_	+
Nauclea-type				

Rubiaceae undiff.	-	+	+	++
Rutaceae				
Citrus	+	++	-	+
Zanthoxylum-type xanthoxylloides	-	+	+	+
Rutaceae undiff.	-	-	+	-
Sapindaceae				
Cardiospermum halicacabum	+	-	-	-
Lecaniodiscus cupanioides	-	-	+	-
Paullinia pinnata	-	-	+	+
Sapindaceae undiff.	-	-	+	-
Sterculiaceae				
Cola-type	-	-	+	-
Tiliaceae				
Grewia-type	+	-	-	+
Ulmaceae				
Celtis	-	+++	-	-
Holoptelea grandis	-	++	-	-
Vitaceae				
Cissus	-	-	-	++
MONOCOTYLEDONAE				
Agavaceae				
Agavaceae undiff.	-	-	-	+
Arecaceae				
Elaeis guineensis	+++++	+++	++++	+
Poaceae				
Poaceae undiff.	+	+	+	-
Typhaceae				
Typha	+	-	-	-
indeterminate	-	+	+	++
TOTAL OF POLLEN NUMBERED	2182	311	810	322

Locality 1: Azianfokopé-Takpla; locality 2: Danyi-Elavanyo; locality 3: Danyi-Akayo; locality 4: lgbélékoutsè (Béna); undiff: undifferentiated; -: absent; +: % between 0 and 1; ++: % between 1 and 10; +++: % between 10 and 30; ++++: % between 30 and 50; +++++: % > 50.

Source: Koudégnan and al.; 2010

3.1.2 Distribution of the pollinic taxons according to pollen categories

Following the precision made in material and methods, two categories of pollens have been identified: "Arboreal Pollens" (AP) and "Non Arboreal Pollens". The graphic below presents for each locality the distribution of pollinic taxons according to the two categories of pollen identified.




Fig. 3. Frequency of pollinic taxons of localities according to pollen categories Source: Koudégnan and al.; 2010

In Azianfokopé-Takpla the rate of Non Arboreal Pollens (NAP) is near the rate of Arboreal Pollens (AP). But in the other tree localities, the rate of the NAP remains largely lower than the rate of AP (16.67 % against 83.33 % at Danyi-Elavanyo; 8.7 % against 91.3 % at Danyi-Akayo; 14.29 % against 85.71 % at Igbélékoutsè-Béna).

3.2 Discussion

The pollinic spectre obtained from analysis reveal the presence of some of these pollens in both honey of the two ecologic zones IV and V. The Fig.4. stands for these pollens according to the total of the numbered pollens.

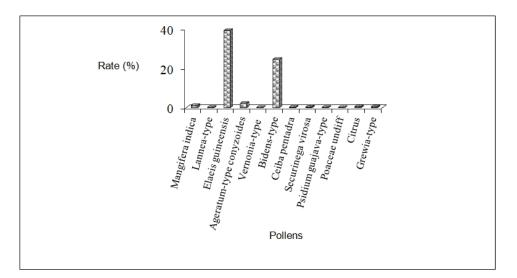


Fig. 4. Pollens present in the two ecologic zones Source: Koudégnan and al.; 2010

Furthermore, it is important to note that only pollen of *Elaeis guineensis* have been found in all of the samples of honey harvested. This is due to the fact that plants which produce them are abundantly available in the localities and also constitute the provisions source for bees [1,10,11].

The melliferous flora constituted by taxons identified is dominated by ligneous plants (trees, small shrubs, ligneous creeper). This shows that the pollens taken from woody species are largely superior to those which are taken from grassy plants by bees. The high rate of these taxons in spectre implies its availability in the nearby vegetation. This result confirms the reality on the site studied. On the whole, the zone studied is dominated by the forest. The ligneous plants, being the most available and visible, attract worker bees in search of flowers nutritious elements (pollen nectar, resin, water, miellat) which are mainly transformed into honey and propolis. This predominance of ligneous taxons rhymes with the results of certain authors [12,13,14,15]. But it's opposed to the works of others [11,16].

Nevertheless, it is necessary to notice that the results obtained in Azianfokopé-Takpla reveal that there is as much Arboreal Pollen as Non Arboreal Pollen. The high rate of pollen withdrawn from herb flowers comparatively to these of other localities is due to fact that this locality is a savannah and limited by agricultural domains. So, the bees would be influenced by these ecological conditions.

The pollinic spectre analysis obtained from this study shows that the samples of honey harvested have been made from several nectars a plant. The status of poly-flower honey or one-flowery honey depends on the relative proportion of different types of pollen which make it. Honey is called one-flower if only one type of pollen is superior to 45 % of all pollens identified [17]. From this standpoint, we can affirm that the honeys of Azianfokopé-Takpla and Danyi-Akayo are one-flower honeys. It is respectively, honey of *Elaeis guineensis* (51.15 % of all pollens) and that of *Ficus* (45.56% of all pollens). The flatly abundance of species pollens mentioned above would be linked not only to the quantity but also to the quality of the pollen [10].

At last, the pollinic spectre shows that the pollinic wealth (total of pollen grains numbered) of different honey analysed varies from one locality to other: Azianfokopé-Takpla (2182), Danyi-Elavanyo (311), Danyi-Akayo (810) and Igbélékutsè-Béna (322). This gap is not due to the honey analysed, nor to the type of bees which made the honey. The poverty in pollens of honey harvested in Danyi-Elavanyo and Igbélékutsè-Béna could be due to the fact that these samples of honey are essentially made nectar-based [7].

3.3 Photos of a Few Pollens (x 1000)

Plate 1 – Dicotyledonae

Amaranthaceae: *Amaranthus*-type (fig.3) ; **Anacardiaceae** : *Mangifera indica* (figs. 1a, 1b, 1c) ; *Lannea*-type (figs. 2a, 2b, 2c) ; **Asteraceae** : *Bidens*-type (figs. 4a, 4b)

Plate 2 – Dicotyledonae

Asteraceae: Ageratum-type conyzoides (figs. 5a, 5b, 5c); Aspilia africana (figs. 6a, 6b, 6c); Vernonia-type (figs. 7a, 7b); **Bombacaceae** : Ceiba pentandra (figs. 8a, 8b)

Plate 3 – Dicotyledonae

Combretaceae: *Terminalia*-type *glaucescens* (figs. 9a, 9b); **Euphorbiaceae**: *Hymenocardia acida*-type (figs. 10) ; **Malvaceae**: *Sida* (figs. 11a, 11b); **Moraceae** : *Ficus* (figs. 12a, 12b); **Mimosaceae** : *Acacia*-type *mellifera* (figs. 13)

Plate 4 – Dicotyledonae

Mimosaceae : *Shrankia leptocarpa* (figs. 14); **Portulacaceae** : *Talinum*-type (fig. 15); **Sapindaceae** : *Cardiospermum halicacabum* (figs. 16a, 16b) ; **Tiliaceae** : *Grewia*-type (figs. 17a, 17b)

Plate 5 – Dicotyledonae

Mimosaceae : *Dichrostachys cinerea* (figs. 18a, 18b)

Plate 6 – Monocotyledonae

Arecaceae : *Elaeis guineensis* (fig. 19a, 19b, 19c, 19d) ; **Poaceae** : Poaceae undiff (fig. 20a ; 20b, 20c)

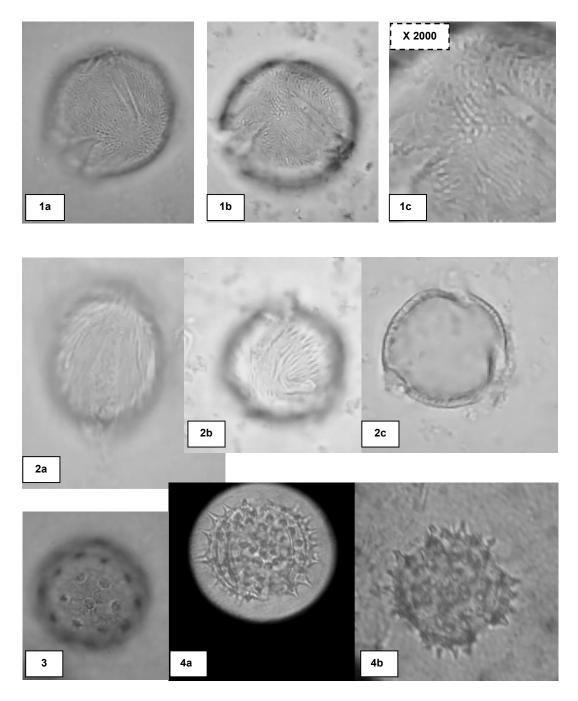


Plate 1 – Dicotyledonae Source: Koudegnan and al.; 2010

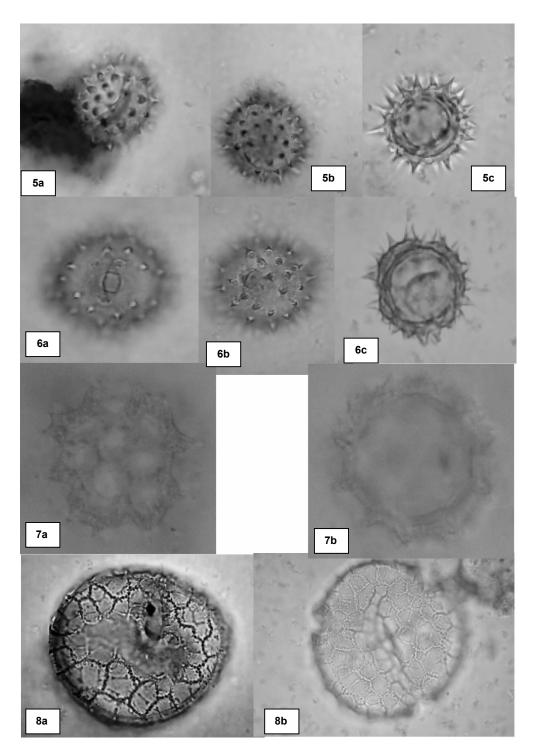


Plate 2 – Dicotyledonae Source: Koudegnan and al.; 2010

British Journal of Applied Science & Technology, 4(3): 540-557, 2014

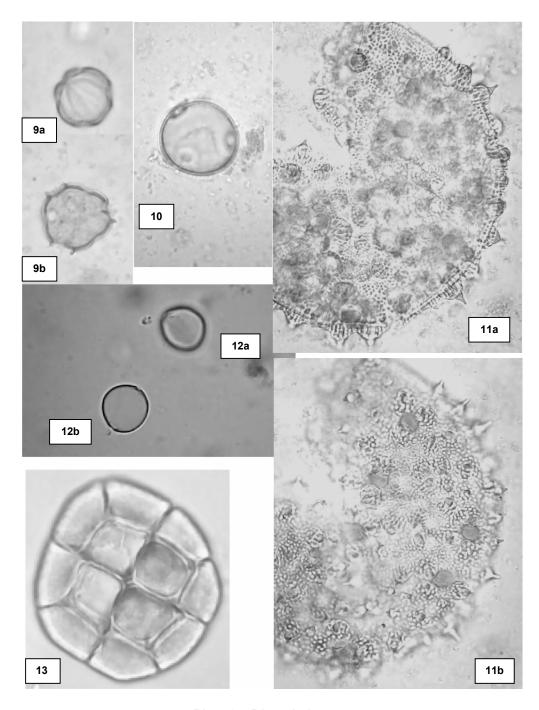


Plate 3 – Dicotyledonae Source: Koudegnan and al.; 2010

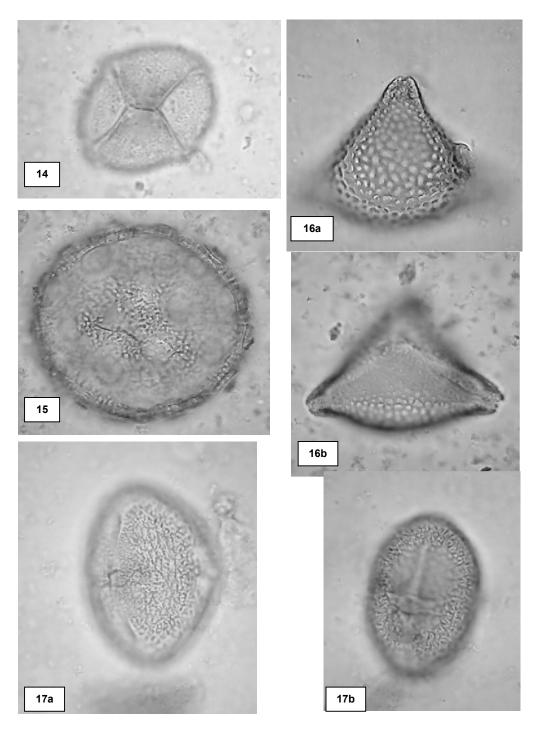


Plate 4 – Dicotyledonae Source: Koudegnan and al.; 2010

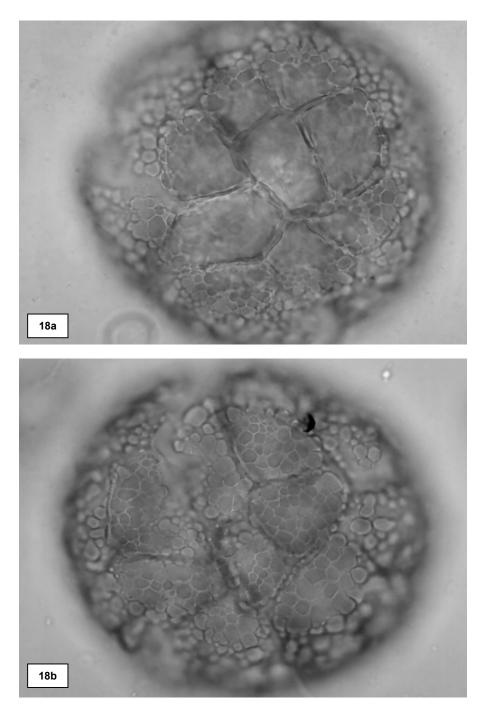


Plate 5 – Dicotyledonae Source: Koudegnan and al.; 2010

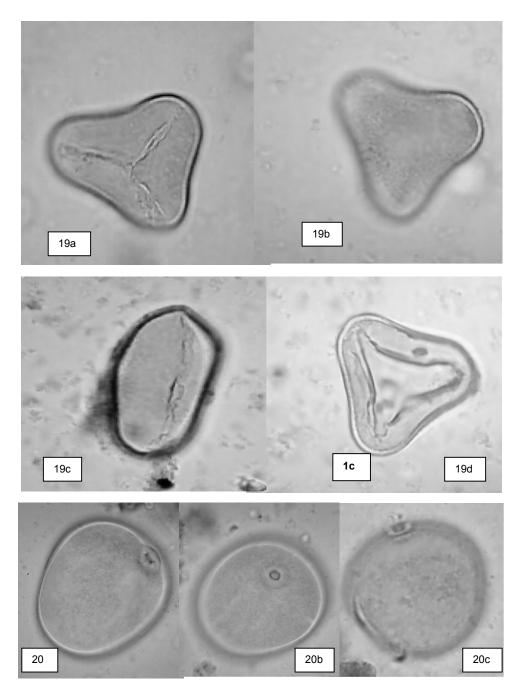


Plate 6 – Monocotyledonae Source: Koudegnan and al.; 2010

4. CONCLUSION

The pollinic analysis of honey's samples harvested has helped us to count 3625 pollen grains which are grouped into 82 pollinic taxons belonging to 35 melliferous families. The analysis has proved that:

- the pollen of *Elaeis guineensis* (Arecaceae) are more collected than the others because it is very preferred by the bees;

- in the localities of harvest of the ecological zone IV studied, the Arboreal Pollens outnumbers the Non Arboreal Pollens (nearly 87 % against 23 %) compared to the locality of ecological zone V where the rate of both categories of pollens are identical;

- the honeys of Azianfokopé-Takpla and Danyi-Akayo are qualified as one-floral honeys; - the pollinic wealth varies from one locality to other with a high numbered in honey of Azianfokopé-Takpla (2182) and Danyi-Akayo (810).

In the end, the photos of a few pollen grains taken with light microscope at lens 100x have been presented.

ACKNOWLEDGEMENTS

This study had been possible favour in support of a few persons as:

- Pr Isabelle Adolé GLITHO, Dean of the Faculty of sciences (University of Lomé), who had accepted to register me in his department;

- Pr Thérèse EDORH, Responsible for Palynology, Algology and Paleoecology Laboratory (University of Lomé), First Supervisor of memory, who had help me to identify the pollens present in the different samples of honey harvested for this study;

- Pr Kudzo GUELLY, Second Supervisor of memory, who had helped me to identify the different plants in the localities of harvest;

- Pr Adzo Dzifa KOKUTSE who had accepted to give up me her microscope equipped for photography of pollens.

COMPETING INTERESTS

Authors have declared that no competing interests exist.

REFERENCES

- 1. Dongock ND, Foko J, Pinta JY, Ngouo IV, Tchoumboue J, Zango P. Inventaire et dentification des plantes melliferes de la zone soudano-guineenne d'altitude de l'ouest cameroun. Tropicultura. 2004;22(3):139-145.
- 2. Maley J. Atlas des pollens du Tchad. Bull. Jard. Bot. Nat. Belgique. 1970;40(1):29-48.
- 3. Ybert J-P. Atlas de pollens de Côte d'Ivoire. Orstom, Inititions-Documentations Techniques, 40. Orstom. Paris.1979;40 p.
- 4. Bonnefille R, Riollet G. Pollens des savanes d'Afrique orientale. 1980;254 p.

- 5. Ambougou AV. Atlas des pollens des zones forestières humides d'Afrique. Thèse de doctorat de l'université paris 6.1991;34 p.
- 6. Sowunmi MA. Pollen of Nigerian plants. II Woody species. Grana. 1995;34 :120-141
- Lobreau-Callen D, Darchen R, Le Thomas A. Apport de la palynologie à la connaissance des relations abeilles/plantes en savanes arborées du Togo et du Bénin. Apidologie. 1986;17(4):279-306.
- 8. Erdtman G. The acetolysis method. A revised description. Svesk. Bot. Tidskv.1960; 54(4),561-564.
- 9. Lezine A. Le Pollen. Collection Interactions. 2008;122p.
- 10. Yédomonhan H. Plantes mellifères et miel du Bénin: cas de la foret classée de la Lama. Mém. DEA, Univ. Lomé (Togo). 2004;65p.
- 11. Yedomonhan H, Tossou MG, Akoegninou A, Déménou B B, Traore D. Diversité des plantes mellifères de la zone soudano-guinéenne : cas de l'arrondissement de Manigri (centre-ouest du Bénin). Int. J. Biol. Chem. Sci. 2009;3(2)355-366.
- Sawadogo M. Contribution a l'étude du cycle des miellées et du cycle biologique annuel des colonies d'abeilles Apis mellifica adansonii lat. à l'ouest du Burkina Faso. Thèse de doctorat, Université de Ouagadougou. 1993;152p.
- Aloma S. Etude des facteurs de production de miel dans deux zones écologiques différentes au sud du Togo: les sites d'Aképé et d'Agotimé-Nyitoé. Mém. Dea, Univ. Bénin (Togo).2000;36 p.
- Nombré I. Etude des potentialités mellifères de deux zones du Burkina Faso : Garango (province du Boulgou) et Nazinga (province du Nahouri). Thèse de Doctorat Unique, Univ. de Ouagadougou, Ouagadougou (Burkina Faso). 2003;156 p.
- 15. Dongock ND, Tchoumboue J, Pinta JY, Zango P. Caractéristiques polliniques des plantes mellifères de la zone soudano-guinéenne d'altitude de l'ouest Cameroun. Tropicultura. 2008;26(3):150-154.
- Fohounfo H. T. Plantes mellifères et composition pollinique des miels de la petite saison des pluies et de la grande saison sèche au sud Bénin. Mémoire du Diplôme d'Ingénieur des Travaux. CPU/UAC/ Cotonou – Bénin. 2002 ; 56 p. + annexes.
- 17. Louveau J, Maurizio A, Vorwohl G. Methods of melissopalynology. Bee World. 1970;51(3):125-138.

© 2014 Koudégnan et al.; This is an Open Access article distributed under the terms of the Creative Commons Attribution License (http://creativecommons.org/licenses/by/3.0), which permits unrestricted use, distribution, and reproduction in any medium, provided the original work is properly cited.

Peer-review history: The peer review history for this paper can be accessed here: http://www.sciencedomain.org/review-history.php?iid=307&id=5&aid=2476