

European Journal of Medicinal Plants 13(2): 1-23, 2016, Article no.EJMP.23180 ISSN: 2231-0894, NLM ID: 101583475



SCIENCEDOMAIN international www.sciencedomain.org

Types of Herbal Medicine Used for HIV Conditions in Vihiga County, Kenya

Antony Omondi Radol^{1*}, Michael Kiptoo^{2,3}, A. O. Makokha⁴ and Festus M. Tolo²

¹Kenya Medical Training College, P.O.Box 30195, Nairobi, Kenya.
²Kenya Medical Research Institute, P.O.Box 54840-00200, Nairobi, Kenya.
³South Eastern Kenya University, P.O.Box 170-90200, Kitui, Kenya.
⁴Jomo Kenyatta University of Agriculture and Technology, P.O.Box 6200-00200, Nairobi, Kenya.

Authors' contributions

This work was carried out in collaboration between all authors. Author AOR designed the study, wrote the protocol, collected data, performed the statistical analysis, managed the literature searches and wrote the manuscript drafts. Authors MK, AOM and FMT critically reviewed all the stages of this work. All authors read and approved the final manuscript.

Article Information

DOI: 10.9734/EJMP/2016/23180 <u>Editor(s)</u>: (1) Marcello Iriti, Professor of Plant Biology and Pathology, Department of Agricultural and Environmental Sciences, Milan State University, Italy. <u>Reviewers</u>: (1) M. V. N. L. Chaitanya, Jss University, India. (2) Tarique Mahmood, Integral University, Lucknow, India. (3) Anonymous, National University of Malaysia, Malaysia. Complete Peer review History: <u>http://sciencedomain.org/review-history/13597</u>

Original Research Article

Received 18th November 2015 Accepted 25th January 2016 Published 8th March 2016

ABSTRACT

Aim: To identify types of herbal medicine used for HIV conditions in Vihiga county, Kenya. **Study Design:** Qualitative ethno botanical survey.

Place and Duration of Study: Hamuyundi sub-location, west Sabatia location, Sabatia Sub County, Vihiga County – Kenya. The study was carried out in December 2014.

Methodology: Information was obtained by interviewing Community health workers (CHW), as key informants using an interview schedule. Hamuyundi community was selected on basis of having the highest number of long serving CHW. All the 11 CHW were interviewed.

Results: Thirty six plant species belonging to 26 families were identified as medicine. The plant species with most consensus for specific conditions were *Cassia occidentalis* L. for malaria/fever at

36% and *Justicia betonica* (L.) for gastrointestinal conditions at 36%. Most plant species belonged to *Solanaceae*, *Labiateae* and *Rubiaceae*. The most mentioned conditions for which plant medicines were used were gastrointestinal and skin problems. **Conclusion:** The majority of plants used by Hamuyundi community as medicine are supported by literature as used elsewhere or contain bioactive compounds. The low consensus on plants used as medicine for specific conditions shows the dynamic state of plant medicine application in HIV

conditions. The use of leaves as plant parts for medicine preparation shows the preservation strategy of plant resources. The gastrointestinal and skin problems treated by majority of plant medicines are common HIV associated diseases.

Keywords: Herbal medicine; ethno-botanical survey; HIV; qualitative; Vihiga county; Kenya.

1. INTRODUCTION

According to UNAIDS gap report of 2014, there were about 24.7 million people living with HIV in sub-Saharan Africa accounting for 71% of the world total. Ten countries - Ethiopia, Kenya Malawi, Mozambique, Nigeria, South Africa, Uganda, United Republic of Tanzania, Zambia, and Zimbabwe accounted for 81% of the sub-Saharan total. In Kenva, about 6% of the country's population were living with HIV in the period of reporting and AIDS related deaths was estimated to be 5% [1]. This is despite expanded antiretroviral therapy (ART) programs. Previous studies have indicated a need for improved care for persons living with HIV (PLHIV), with reports indicating emergence of resistant HIV strains [2], unsustainable donor driven free public sector ART programmes, inhibited access to treatment due to factors such as lack of confidentiality. lack of transport to hospitals, shortage of health workers, long queues, and lack of adherence due to adverse drug reactions [3,4]. Some HIV patients resort to use of ethno-medicinal plants as an alternative or concomitant use with ARTs in an attempt to overcome these challenges [5]. Due to lack of evidence of effectiveness of traditional medicine, many African governments, Kenva included lacks firm policy on the use of ethno medical cures, thus adding to the confusion regarding their use in HIV diseases. In order to address the question of efficacy of the ethno-medicines, there is need to document them against their cure claims. This study therefore sought to document the medicines used by the Luhya community in Hamiyundi sublocation in Vihiga County in Kenya.

Vihiga County is within the region formerly referred to as Western Province in Kenya. The county's HIV profile showed HIV prevalence of 4.9% in 2003, 5.7% in 2007, 7% in 2008 – 2009 and 4.7% in 2012 [6,7]. By the end of 2011,

about 19,632 people were living with HIV in the county, and of the total, the profile report indicate that 48% significantly delayed before joining formal treatment and care programs. Among the HIV positive pregnant women, about 79% did not deliver in health facilities, and only 43% attended the recommended 4 antenatal care (ANC) visits, reflecting poor HIV care seeking behavior [6].

is predominantly Hamuyundi sub-location inhabited by the Maragoli community, of the Luhya sub-tribe. The use of plant medicines by community was the Luhva previously documented by Nyunja et al. [8] but the study focused on the community living around Kakamega forest. The current community of focus is culturally related to the community living around Kakamega forest but have different environmental features including vegetation characteristics. Furthermore, this study sought to document herbal medicines specifically targeted at HIV conditions. The results also reflect conditions whose care is not adequately addressed by conventional health services. Ethno-medical practices have previously been associated with communities' attempt to seek solutions to health problem from their unique social and environmental perspectives [9,10].

The documentation of plant medicines and ailments addressed by the medicines therefore informs on priority health conditions that ought to be addressed and plants to be prioritized for further investigation. This report is also an effort towards preservation of indigenous knowledge and identification of plants for conservation.

The aim of the study was therefore to identify the types of medicinal plants used in care and management of HIV, The parts of the plants used, the conditions for which the plants are used and the methods of preparation.

2. MATERIALS AND METHODS

This study was carried out to obtain information about medicinal plants used by people living with HIV in Hamuyundi community in Vihiga County. Data collected were based on oral interview of key informants, the Community Health workers using an interview schedule. The names of medicinal plants were documented in local language and samples collected through the quidance of the key informants. The samples were taken and preserved according to the instruction of the taxonomist. Thus leaves, flowers and or seeds were taken and pressed between old newspapers and transported to University of Nairobi herbarium where the plants were identified in accordance with taxonomic practice.

2.1 Study Design

A qualitative ethno-botanical survey using a semi-structured interview schedule on community health workers as key informant.

2.1.1 Study site

The study was carried out at Hamuyundi sublocation in Sabatia sub-county in Vihiga County (Fig. 1). The Hamuyundi community health unit was identified for the study because of having the highest number of long term serving community health workers and cumulative number of HIV clients registered under community care as reflected on HIV program reports from the year 2008.

2.1.2 Data collection procedure

Data was collected in December 2014 from the 11 CHW serving under the jurisdiction of Hamuyundi Community Health Unit (CHU), with a registered cohort of 51 HIV clients directly linked to them for primary health care at the time of interview. The age of informants ranged from 31 to 60 years. The informants comprised of 8 females and 3 males. The Community Health extension worker (CHEW) in charge of the CHU who assisted with data collection was a female Luhya of the Maragoli speaking sub-tribe.

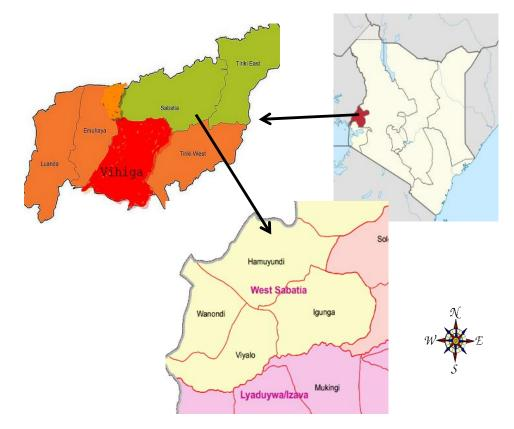


Fig. 1. Map of Vihiga County in Kenya, showing Hamuyundi in Sabatia sub-county

After explaining the objectives of the research and seeking consent, the CHW were engaged in a semi-structured interview. During the conversation, data on the local names of the plants and plant parts used to treat various ailments related to HIV and AIDS were recorded. The CHW were used as guides during field trips to collect plant voucher specimens which were later identified at the University of Nairobi.

3. RESULTS AND DISCUSSION

3.1 Knowledge of Different Profiles of HIV Conditions

Despite inclusion of few conditions like gonorrhea, syphilis and trachoma (Table 1), all other conditions mentioned by informants were conditions recognized by WHO as associated with HIV [11]. The knowledge of HIV conditions by CHW is not surprising given that they are often the targets of training programs in primary health care. The management of HIV is a components of Kenya essential package for health, under the 2012 health sector reforms, and have been part of primary health care initiatives [12,13].

3.2 Status of Herbal Medicine Use by People Living with HIV in Hamuyundi Community (Question; what is the Situation of Herbal Medicine Use in Your Community)

According to Harrie [14], qualitative survey seeks to determine diversity of cognition or behavior in the population studied, represented by a small group selected on the basis of a specific context. Thus basing on the CHWs' responsibility as primary health care providers for several households and often acting as intermediaries between sick members of the community and formal health care service [15], their views on the situation of herbal medicine use indicate aspects of herbal medicine as perceived by the community and as considered by health sector policy.

The positive attributes of herbal medicine as perceived by the community can be interpreted from the verbatim quotes as; having withstood test of time and possession of benefits lacking in health sector services. The following verbatim quotes illustrates this point:

'I know of some who have been using it for the last five years'. *'l used herbal medicine, had developed herpes and had general body weakness'*

'It has healing effect on the disease'

'It is good for support of patients with side effect and herpes zoster'

'Many people use them for problems like fever, headache and stomach aches'

'Herbal medicine can be the best compared to ARVs because most of the herbs are for drinking only'.

The Kenya government health sector policy forbids the use of herbal medicine for patients on ARVs (GOK/MOH, 2007). The following verbatim quotes illustrates the health sector policy;

'The people living with HIV are not supposed to use herbal medicine for effectiveness of ARVs'.

'It is not good to use both HIV medicine with herbal medicine, need advice from health facility'.

'There is no need to use herbal medicine since hospital drugs are refined before being brought to the facility'.

'Can affect one's health, can cause side effects when combined with ARVs'.

'People use herbal medicine but fear to volunteer the information to health workers'.

3.3 Plants Used in the Treatment of HIV Conditions

A total of 36 plant species from 26 families were identified (Table 2). Results show that one condition was managed by different plant species, and in some cases, one plant species was indicated for several conditions. Similar findings have been reported by Chisembu and Hedimbi [16], Tabuti et al. [17]. Both attributed the phenomenon of one condition management by several plant species and the single plant species for several conditions to dynamism in the ethno-medical practice and the diverse compounds present in single plant species respectively.

VGA/HAM/01;Herpes zoster, TB, DiarrheaVGA/HAM/02;Gonorrhea, SyphilisVGA/HAM/03;Herpes simplex, coughsVGA/HAM/04;TB, Oral thrush, HerpesVGA/HAM/05;TB, Diarrhea, Gonorrhea, Trachoma	Informant code	HIV disease named
VGA/HAM/03;Herpes simplex, coughsVGA/HAM/04;TB, Oral thrush, HerpesVGA/HAM/05;TB, Diarrhea, Gonorrhea, Trachoma	VGA/HAM/01;	Herpes zoster, TB, Diarrhea
VGA/HAM/04; TB, Oral thrush, Herpes VGA/HAM/05; TB, Diarrhea, Gonorrhea, Trachoma	VGA/HAM/02;	Gonorrhea, Syphilis
VGA/HAM/05; TB, Diarrhea, Gonorrhea, Trachoma	VGA/HAM/03;	Herpes simplex, coughs
	VGA/HAM/04;	TB, Oral thrush, Herpes
	VGA/HAM/05;	TB, Diarrhea, Gonorrhea, Trachoma
VGA/HAM/06; Diarrhea, Oral thrush, TB, Rashes, Herpes, Fever	VGA/HAM/06;	Diarrhea, Oral thrush, TB, Rashes, Herpes, Fever
VGA/HAM/07; Boils, Mouth sores, Skin rashes, Vomiting, Headache	VGA/HAM/07;	Boils, Mouth sores, Skin rashes, Vomiting, Headache
VGA/HAM/08; TB, Headache, Swelling of feet, Rashes, Mouth rash, weight loss	VGA/HAM/08;	TB, Headache, Swelling of feet, Rashes, Mouth rash, weight loss
VGA/HAM/09; Skin rashes, Diarrhea, Body wearing	VGA/HAM/09;	Skin rashes, Diarrhea, Body wearing
VGA/HAM/10; TB, Typhoid, Anemia, Diarrhea, Breathing difficulties	VGA/HAM/10;	TB, Typhoid, Anemia, Diarrhea, Breathing difficulties
VGA/HAM/11; Malaria, Dysentery, Typhoid, skin rashes, frequent coughing, stomach ulcers	VGA/HAM/11;	Malaria, Dysentery, Typhoid, skin rashes, frequent coughing, stomach ulcers

Table 1. Knowledge of diseases caused by HIV

Note: TB; Tuberculosis, HIV; Human Immune Virus

3.3.1 Consensus on plant species used as medicine for specific HIV condition

Table 3 shows that the highest consensus on plant species for specific conditions was *Justicia betonica* for gastrointestinal conditions and *Cassia occidentalis* for malaria or febrile conditions.

In the Nandi County, bordering the county of Vihiga, the community uses the leaves and flower of Justicia.betonica for coughs, antidiarrhoea, and orchitis [29]. *Justicia betonica* species has been reported to possess broad antibacterial activity when tested against both gram positive and gram negative bacteria [30]. A study by Bbosa et al. [31] indicated anti-malarial activity, thus the literature suggest that the plant has wide clinical application.

Saganuwan et al. [60] evaluated Cassia occidentalis for antibacterial and phytochemical properties. Their results showed that the extracts had activity against both gram positive and gram negative bacteria and the chemical screening revealed the presence of alkaloids, tannins, flavonoids, saponins and glycosides. The plant species has also showed anti-diabetic activity when tested on rat experimental model [63]. However consumption of plant seed was associated with hepato-myo-encephalopathy among young children in India [62]. Previously finding showed that leave extract of Cassia occidentalis was hepato protective and antiinflammatory when given orally to experimental rats [65], indicating that the seed and leaves contained ingredients that produce different responses.

Of all the 36 plant species used for different conditions, majority (14) were used for

gastrointestinal conditions (GI), followed by skin and respiratory conditions (8) and fever/malaria (4) (Table 3). The GI problems were leading as the HIV condition for which herbal medicine was used. In a Tanzanian study, Kisangau et al. [75] reported only 9% herbal medicine use GI conditions. However many studies have highly rated the use of herbal medicine for skin and GI conditions [76,9,77,78]. The two conditions are common symptoms of HIV disease.

<u>3.3.2 Plant families comprising species</u> identified as medicine

The most used plant families were Solanaceae, Labiateae and Rubiaceae with 3 species each (Fig. 2). The Solanaceae family contains many species of plants known for nutritional and medicinal value. These include the Capsicum species that has shown antimicrobial activity [79]. The capsaicin and dihydrocapsaicin are two ingredients that have been suggested to account for the antimicrobial activity against Bacillus cereus, Bacillus subtillis, Clostridium sporogenes, Clostridium tetani and Streptococus progenes [79]. In Israel, Lycium europium. Hyoscyamus Solatium niaram. aureus. Hyoscymus albus have been reported to be useful for external applications, suggesting that they are active against skin pathogens [80]. The Cytomandra betacea (tomato) is known for its nutrition value [81] and is also reported to possess activity against Herpes simplex 1 [82], the antiviral effect being attributed to glycoalkaloids content. The antimycobacterium activity of Physalis angulate L. was established by Januario et al. [83], indicating effect against an important opportunistic infection, common among PLWHIV. A species in the same genus, the Physialis peruviana Linn. has been reported to be anti- hepatotoxic when tested on rats [84].

Table 2. Plants that are used to treat HIV and AIDS related disease conditions in Hamuyundi sub-location, Vihiga County

Family	Collection number	Scientific name	Local name	Frequency of plant mention as medicine	Part used	HIV condition treated and frequency of plant mention for the condition	Method of preparation	Mode of application	Phytochemical composition	Pharmacological activity / use
Curbiteraceae	VGA/16	<i>Kedrostis foetidissima</i> (Jacq.) Cogn	Livunyabukundu	2	Leaves	Skin Rashes (2)	Cold infusion	Drinking and bathing	7, 10- hexadecadienoic acid., 2- hexadecen-1-ol, 3,7,11,15-tetramethyl-[R- [RR-(E)]] and 1H-1,2,4-triazole-3,5- dicarbaldehyde and docosanoic acid [18]	Antibacterial activity against gram negative and gram positive bacteria [19]
	VGA/65	<i>Cucumis</i> <i>aculeatus</i> Cogn.	Kaseveve	2	Leaves	Mouth sores (2)	Ashing	Licking ash	Terpenoids, phenolics, [20]	Activity against Pseudomonas aeruginosa [20]
Lamiaceae	VGA/17	<i>Tetradenia urticifolia</i> (Bak.) Phlipson	Okemba	1	Leaves	Coughs (1)	Cold infusion	Drinking	Polyphenol compounds is abundant in the two species of the family [21]	Ethno-medical use for antimalarial [22]
	VGA/25	<i>Ajuga integrifolia</i> (Buch-Ham)	Imbusi yo Mtakha	1	Leaves	Diarrhea and Malaria (1)	Cold infusion	Drinking	Ergosterol-5,8- endoperoxide (6)ajugarin- (1), 8-O-acentylharpagide (5) [23]	Ethno-medical use for antimalaria and <i>in vitro</i> antimycobacterium and antiplasmodial activity [23]
Lebeceae	VGA/18	Fuerstia africana T.C.E Fr.	Muvunyanyingu	2	Leaves	Mouth sores, STI (2)	Cold infusion	Topical Drinking	Sterols, terpenoids, alkaloids, Saponins, glycoids, Flavanoids and Tannins [24]	In vitro antimicrobial activity against Gram negative and gram positive bacteria and anti plasmodial activity [25,26,27]
Acanthaceae	VGA/19	Justicia betonica (L.)	Indulisia	4	Leaves	Diarrhea and Stomachache (4)	Cold infusion	Drinking	10H-Indolo[3,2-b] quinolone [28]	Ethno-medical use for coughs, anti- diarrhea and Orchitis [28,29] Antibacterial activity [30]

Family	Collection number	Scientific name	Local name	Frequency of plant mention as medicine	Part used	HIV condition treated and frequency of plant mention for the condition	Method of preparation	Mode of application	Phytochemical composition	Pharmacological activity / use
										Anti-plasmodial activity [31]
	VGA/34	<i>Thuribergia alata</i> Sims	SSanda	1	Leaves	Swollen breast	Ashing, Emulsifying in fats	Rubbing		Ethno-medical use for cough and backache [29]
Myrtaceae	VGA/20	Psidium guajava L.	Mapera	2	Young leaves	Stomachache (2)	Pound or chew	Swallow juice	Gallic, Catechin and quercetin [32]	Antiglycation activity [32]
Bignoniaceae	VGA/21	<i>Markhamia lutea</i> (Benth.) K. Shum	Olusiola	2	Young leaves	Stomachache (1),	Chewing	Swallow juice	Cycloartane triterpenoids [33]	Toxic to MRC5 and KB cell lines [33]
		Cham				Eye spots and (1)	Ashing, cold infusion	Drop in the eye		
						Typhoid (1)	Add honey for typhoid	Drinking		
Solanaceae	VGA/22	Solanium inacanum (L.)	Kitatula/ Sirandalwa	1	Roots	Stomach pains (1)	Chewing	Swallow juice		<i>In-vitr</i> o antifungal activity [34]
	VGA/31	Solanum nigrum (L.)	Litsutsa	1	Leaves	Chicken pox (1)	Decoction	Drinking decoction and eating leaves		Strong antioxidant activity on DPPH [34]
										Ethno-medical use for stomach ulcer. Mode of action is by inhibition of
	VGA/47	Nicotiana rabacum (L.)	Tobacco	1	Leaves	Typhoid (1)	Cold infusion	Drinking		H ⁺ K ⁺ ATPase activity [35]
Umbelliferae	VGA/23	<i>Centella asciatica</i> (L.) Urb	Liru lala	1	Leaves	Abscess(1)	Chewing and spiting juice on the boil	Topical		Strong antioxidant activity on Ferric thiocyanate and Thiobarbituric acid [36]

Family	Collection number	Scientific name	Local name	Frequency of plant mention as medicine	Part used	HIV condition treated and frequency of plant mention for the condition	Method of preparation	Mode of application	Phytochemical composition	Pharmacological activity / use
Papilionaceae	VGA/24	<i>Indigofera arrecta</i> (A. Rich)	Unknown by local name	1	Roots	Breathing difficulty (1)	Chewing	Swallow juice		Anti-hyperglycemic activity [37]
Asteraceae	VGA/26	<i>Microglossa pyrifolia</i> (Lam.) Kuntze	Ingwe	1	Leaves	Skin infection (1)	Cold infusion	Drinking	Dihydrobenzofurans; (methyl 2-(5-acetyle-2,3- ihydrobenzo[beta]furan- 2yl)propenoate]., 3(methyl2-(6-acetyl-5- hydroxy- 2,3dihydrobenzofuran-2- yl)propenoate] and 7(6- acetyl-5 hydroxy-2-(1- hydroxy-2-(1-hydroxy-2, propenyl)-3-methoxy-2,3- dihydrobenzofuran., Triterpenes; 3beta-acetoxy- 25-hydroxydammara-20,23- diene(9)., 3beta-acetoxy- 24-oxo-dammara-220,25- diene(11)., 17beta-hydroxy- 3,16-dioxo-28-norolean-12- ene(12) and 17beta- hydroxy-3,11,16-trioxo-28- norolean-12-ene [38]	In vitro antimicrobial activity of ethanol extract [39]
Xanthorrhoeae/Alo aceae	VGA/28	Aloe sp	Ligakha	1	Leaves	Coughs (1)	Ashing	Licking	Diverse species specific Contents including Alcohols, aldehydes, Ketones, Pyrimidines,	Species specific indications including Arthritis, skin cancer, burns,
Combined with									Indole, alkaloids, Sterols, Fatty acids, Dicarboxylic acid [40]	eczema, psoriasis, digestive disorder, hypertension and diabetes [40]
Euphorbiaceae	VGA/29	Croton macrostachus Hochst.	Mutswitswi		Leaves					<i>In vivo</i> anti- plamodial activity [41]

Family	Collection number	Scientific name	Local name	Frequency of plant mention as medicine	Part used	HIV condition treated and frequency of plant mention for the condition	Method of preparation	Mode of application	Phytochemical composition	Pharmacological activity / use
Sapindaceae	VGA/30	Cardiospermum halicacabum L.	Obulili	1	Seeds	Eye problems(1)	Taken intact	Swallow seeds		Antioxidant and anti-inflammatory activity [42]
Verbenaceae	VGA/33	Clerodendrum myricoides	Esuchi	2	Leaves	Pneumonia (1)	Decoction	Drinking		<i>In vivo</i> anti-malarial activity
		(Hochst.) Vatke			Stem Bark	Stomachache (1)	Decoction	Drinking		[43]
Rubiaceae	VGA/35	<i>Spermacoce princeae</i> (K. Schum) Verdc.	Lisienjili	1	Leaves	Diarrhea (1)	Cold infusion	Drinking		Ethno-medical use for bacterial infections. Causes constipation, cardiovascular problems, hepatoxicity and nephrotoxicity at high doses [44]
	VGA/38	<i>Psydrax Shimperiana</i> (A. Rich) Bridson	Esikhuli	1	Leaves	Stomachache (1)	Cold infusion	Drinking		Ethno-medical indication for cancer [45]
Rubiaceae Combined with	VGA/34	<i>Keetia gueinzili</i> (Sond.) Bridson	Lisengele	1	Leaves	Chest pain (1)	Pound leaves and mix with fat	Rub on the chest		Ethno-medical use for malaria [46]
Acanthaceae	VGA/3b	<i>Thuribergia alata</i> Sims	Essanda						Glucosides: Thunaloside and alatoside, iridoid glycosides, stilbericosides, 6-epi-stilbericosides and thunbergioside [47]	<i>In vitro</i> antibacterial activity against Salmonella typhi [48]
Rutaceae	VGA/68	Zanthoxylum giletti (De wild) P. G. Waterman	Kikuma	2	Stem bark	Oral thrush (2) Heart diseases and Coughing (1)	Decoction	Drinking	Alkaloids: Peroxysimulenoline, Sanguinarine, Faragarine 1, Norchelerythrine, Dihydronitidine [49]	Ethno-medical use as liniment for back pain and treatment for urogenital infections, stomach ulcers [50]
Pteridaceae	VGA/36	Pellea adiatoides (Willd.) J.SM	Fern	1	Leaves	Aching feet (1)	Cold infusion	Immersing feet in the infusion		

Family	Collection number	Scientific name	Local name	Frequency of plant mention as medicine	Part used	HIV condition treated and frequency of plant mention for the condition	Method of preparation	Mode of application	Phytochemical composition	Pharmacological activity / use
Lambiteae	VGA/37	Salvia cocernia L.	Mfunyanyungu	2	Leaves	Oral thrush (2)	Chewing	Swallow juice		Ethno-medical use for inflammatory diseases. Causes release of allergic mediators [51]. Causes side effects of water and salt retention and cancer [52], and gastro- intestinal disturbances [53]
	VGA/75	Leucus calostachys Oliv.	Kiguduri	1	Leaves	STI (1)	Decoction	Drinking		<i>In vitr</i> o anti- plasmodial activity [54]
Oxalideceae	VGA/40	Oxalis corniculata L.	Nakhabulu	1	Leaves	Poor appetite (1)	Chewing	Swallow juice		High <i>in vivo</i> antioxidant activity in rats [55]. <i>In vitro</i> antibacterial activity [56,57]. Anti- seizure activity in rats [58]. Antiimplantation and abortifacient activity in rats [59]
Mimoceceae	VGA/41	Albizia grandibrateata Taub	Omusenjeli	1	Stem bark	Indigestion (1)	Decoction	Drinking		
Caelspineceae	VGA/42	Cassia occidentalis L.	Imindi	4	Roots	Malaria/Fever (4)	Decoction	Drinking	Alkaloids, tannins, saponin, glycoside and flavonoids [60] Achrosin,, Aloe-emodin, emodin, anthraquinones, anthrones, apigenin, aurantiobtusin,	<i>In vitro</i> antibacterial activity [60]. In vitro antibacterial and antifungal activity [62]. <i>In vitro</i> anti- hyperglycemic

Family	Collection number	Scientific name	Local name	Frequency of plant mention as medicine	Part used	HIV condition treated and frequency of plant mention for the condition	Method of preparation	Mode of application	Phytochemical composition	Pharmacological activity / use
									campesterol, cassiollin, chryso-obtusin, chrysophanic acid, chrysarobin, chrysophanol and chrysoeriol [61]	activity in rats [63]. Acute hepato-myo- encephalopathy [64] Hepatoprotective and anti-
	VGA/56	Tylosema fassogleuse. Brenan, J.P	Local name unknown	1	Roots	Malaria/ fever (1)	Decoction	Drinking	High seed content of Linoleic acid, Oleic and Palmitic acid. Proteins are characterized by high levels of lysine, proline and tyrosine [67]	inflammatory [65,66]
Melaceae	VGA/46	Melia azedarach L.	Mwarubaine	1	Roots and leaves	Malaria (1)	Cold infusion	Drinking	(20S) -5,24(280- ergostadiene-3β,7α, 16 β,20-tetrol, (20S)- 5-ergostene - 3 β, 7α, 16 β,20-tetrol 2α, 3β-dihydro-5-pregnen- 16-one [68]	High Antioxidant activity on DPPH [69]
Polygoneceae	VGA/51	Rumex abyssinicus (Jascq)	Likachi sacha	1 2	Leaves	Stomachache (1)	Cold infusion	Drinking		Antibacterial activity against Streptococcus pyogenes and Staphylococcus areus, antiviral activity against Coxsackie virus B3 and anti inflammatory activity [70]. Anti- helminth activity [71]
	VGA/55	<i>Rumex stendelii</i> A. Rich	Mnyerangokho / Alukava		Leaves	Ulcers (1), HIV (2), Stomachache (1), Malaria	Cold infusion	Drinking		Antifertility effect on rats [72]

Family	Collection number	Scientific name	Local name	Frequency of plant mention as medicine	Part used	HIV condition treated and frequency of plant mention for the condition	Method of preparation	Mode of application	Phytochemical composition	Pharmacological activity / use
Gentianceae	VGA/52	<i>Anthocleista vogelii</i> Planch.	Sikhuma	2	Leaves and stem bark	Typhoid (2)	Decoction	Drinking	Saponins, cardiac glycosides, flavonoids, terpenes	Anti-plasmodial activity in albino mice [73]
									alkaloids, and steroids [73]	Hypoglycaemic activity [74]
Convolvulaceae	VGA/61	lpomuea kiliensis L.	Libilibizi	1	Roots	Constipation (1)	Cold infusion	Drinking		



Feedback meeting



VGA 33



VGA 34

VGA 35



VGA 37



VGA 40

VGA 41



VGA 42



VGA 44



VGA 44B



VGA 45

VGA 46

VGA 47


7



VGA 48



VGA 50



VGA 59

VGA 60

VGA 61

VGA 62

VGA 63



VGA 76

VGA 77

VGA 78

VGA 82

VGA 83



VGA 84

Plant species	Condition	% Consensus
Kedrostis foetidissima (Jacq.) Cogn	Skin	18%
Cucumis aculeatus Cogn	Skin	18%
Tetradenia urticifolia (Bak.) Phlipson	Respiratory	9%
Ajuga integrifolia (Buch-Ham)	Gastrointestinal	9%
Fuerstia africana T.C.E Fr	Skin	18%
Justicia betonica (L.)	Gastrointestinal	36%
Thuribergia alata Sims	Neoplastic	9%
Psidium guajava L	Gastrointestinal	18%
Markhamia lutea (Benth.) K. Shum	Gastrointestinal	18%
Solanium inacanum (L.)	Gastrointestinal	9%
Solanum nigrum (L.)	Skin	9%
Nicotiana rabacum (L.)	Gastrointestinal	9%
Centella asciatica (L.) Urb	Skin	9%
Indigofera arrecta (A. Rich)	Respiratory	9%
Microglossa pyrifolia (Lam.) Kuntze	Skin	9%
Aloe sp	Respiratory	9%
Croton macrostachus Hochst	Respiratory	9%
Cardiospermum halicacabum L.	Eye	9%
Clerodendrum myricoides (Hochst.) Vatke	Gastrointestinal	9%
Spermacoce princeae (K. Schum) Verdc	Gastrointestinal	9%
Psydrax shimperiana (A. Rich) Bridson	Gastrointestinal	9%
Keetia gueinzili (Sond.) Bridson	Respiratory	9%
Thuribergia alatà Sims	Respiratory	9%
Zanthoxylum giletti (De wild) P. G. Waterman	Skin	18%
Pellea adiatoides (Willd.) J.ŚM	Musculoskeletal	9%
Salvia cocernia L.	Skin	18%
Fuerstia africana T.C.Fr	Respiratory	9%
Leucus calostachys Oliv	Respiratory	9%
Oxalis corniculata L.	Nutrition	9%
Albizia grandibrateata Taub	Gastrointestinal	9%
Cassia occidentalis L.	Malaria/Fever	36%
T <i>ylosema fassogleuse.</i> Brenan, J.P	Malaria/Fever	9%
Melia azedarach L.	Malaria/Fever	9%
Rumex abyssinicus (Jascq)	Gastrointestinal	9%
Rumex stendelii A. Rich	Gastrointestinal	18%
	HIV	18%
	Malaria/Fever	18%
Anthocleista vogelii Planch	Gastrointestinal	18%
Ipomuea kiliensis L.	Gastrointestinal	9%

Table 3. Consensus on plant species as medicine for HIV condition

The labiatae plant family contains several species that are known to be antiviral. These include Mentha Peperita. Salvia cyprea. Origanum marojana, thymus serpyllum, Hedeoma pellegiodes, Satureia spp, thymus spp, Hysspus officialis and Melissa officinalis which gave various antiviral activities when tested against Newcastle disease, Herpes simplex virus, vaccinia, Semliki forest and West Nile viruses [85].

Rubiaceae family contain plant species that have been source of medicine and some have shown potential at experimental stages. In a systematic review, Karou et al [86] revealed that 60 species are used for 70 medicinal indications while many species have exhibited antimalarial, antimicrobial, antihypertension, antidiabetic, antioxidant and anti-inflammatory activities. Suhanya et al. [87] reported high antioxidant and antimicrobial activity in *Mitragyna speciosa*. The foregoing literature findings suggest that plants from the three families contain ingredients that are useful in care and management of HIV.

3.3.3 Plant parts used as medicine

The most plant parts used were leaves, for 27 plants species and the least used were seeds, for one plant species. On plant parts used, many studies agree with findings at Hamuyundi that leaves form the largest proportion of plants parts used as medicine. In a systemic review of the use of medicinal plants for HIV in sub-Saharan Africa. Maroy, [76] reported that leaves constitute 67.6% of all plant parts used as medicine. This

has implication in sustainable use as the harvesting of the leaves preserves the plant.

3.3.4 Method of preparation of crude extract

From the highest to lowest frequency of preparation methods, medicines were prepared by; cold infusion, decoction, chewing, ashing, ashing and fat emulsion, ashing and cold infusion, pounding and ash emulsion, and honey addition (Fig. 4). Cold infusion is the pounding of plant material and soaking in cold water. The extract solution could be administered by drinking or externally applied. By the chewing methods, the materials were crashed by teeth, the juice obtained could be swallowed or spat out to be externally applied. Ashing methods drying the plant material and burning to form ash. The ash obtained could be licked directly, mixed with fat and applied externally or soaked in water and used as for infusion. Pounding and fat emulsion involved crushing the plant material by teeth or grinding stone and mixing the crushed material with fats for external application. As noted by Kokwaro [50], preparation of same medicines for same purpose could vary from person to person, indicating the dynamic state of plant medicine the utilization.

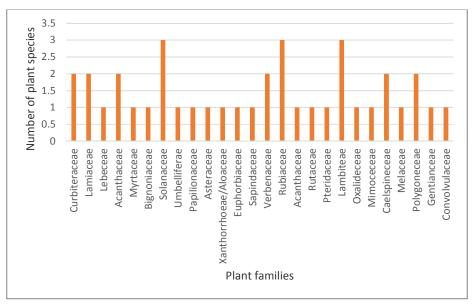


Fig. 2. Plant families of species identified as medicine

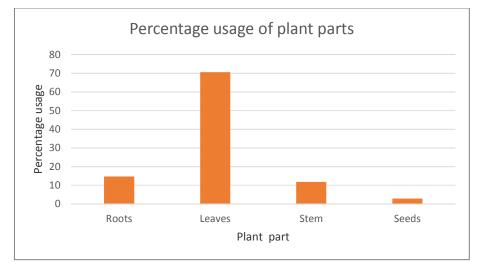


Fig. 3. Leaves was the most widely used part of plants for medicine

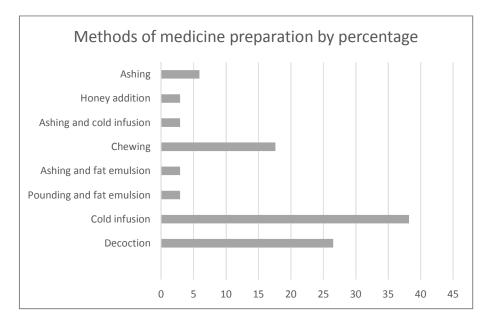


Fig. 4. Methods of medicine preparation. Cold infusion was the most frequent choice for medicine preparation

3.3.5 Study limitation

The study methodology was limited to information known to and provided by CHW. It was not possible to ascertain the authenticity of claimed medicinal value of plant species identified.

4. CONCLUSION

The study shows that Hamuyundi community uses variety of plants as medicine for HIV conditions. Majority of the plants belong to *Solanaceae Labiateae* and Rubeaceae families and literature review indicate that they are used as medicine elsewhere and or have bioactive compounds. The low consensus on medicinal plant utilization for specific conditions show the dynamic state of medicinal plant application in HIV associated conditions. The use of leaves as plant parts for medicine preparation shows the preservation strategy of plant resources. The gastrointestinal and skin problems treated by majority of plant medicines are common HIV associated diseases.

CONSENT

Consent for this study was obtained from the government of Kenya (GOK), ministry of health, and the Community Health Workers involved in the study.

ETHICAL APPROVAL

The study was approved by the scientific and ethics review committee (SERU) of the Kenya Medical Research Institute (KEMRI), approval number SSC 2285.

ACKNOWLEDGEMENT

The authors wish to thank the Kenya National Commission of science, Technology and Innovation (NACOSTI) for funding this study, Patrick Mutiso of UON herbarium for the taxonomic identification and classification of plant species, Cecilia Mwizukani, the CHEW of Hamuyundi community for field assistance and the CHWs of Hamuyundi CHU for participating in the study. The authors wish to declare that the funding agency played no role in study design, data collection, analysis and interpretation of data or manuscript writing.

COMPETING INTERESTS

Authors have declared that no competing interests exist.

REFERENCES

1. United Nations on HIV/ AIDS. The gap report. Geneva: UNAID; 2014.

- DiazGranados A, Momica M, William L. Antiretroviral drug resistance in HIV – infected patients in Columbia. Intern journal of infec. Diseases. 2010;14:298– 303.
- Chinsembu CK, Hedimbi M. Medicinal plants and natural products with anti – HIV active compounds and their putative modes of action. Biotechnology and molecular Research. 2010;1(6):74 -91.
- Manish N, Vandana T, Suresh K, Usha G. Adverse drug reaction to antiretroviral therapy in AIDS patients at a tertiary care hospital in India. Prospective study. Indian journal of Medical Sciences. 2010;64(6): 245–252. (Accessed 16 May 2015)

Available: www.indianjmedsc.org

- 5. Hughes GD, Puoane TR, Clark BL, Wondwossen TL, Johnson Q, Folk W. Prevalence and predictors of traditional medicine utilization among persons living with AIDS (PLWA) on antiretroviral (ARV) and prophylaxis treatement in both rural and urban areas in South Africa. Afr J Tradit Complement Altern Med. 2012;9(4): 470–484.
- National Aids Control Programme (NASCOP). Kenya AIDS Indicator Survey (KAIS) 2012. Nairobi. NASCOP; 2014.
- Kenya National Bureau of Statistics (KNBS). Established Administrative units in Western Province according to 2009 Kenya Population and Housing Census. Nairobi; KNBS; 2010.
- Nyunja AR, Onyango JC, Erwin B. The Kakamega Forest Medicinal Plant resources and their utilization by the adjacent Luhya Community. International Journal of Tropical medicine. 2009;4(3): 82–90.
- Chisembu K, Hedimbi M. Ethnomedicinal plants and other natural products with ant – HIV active compounds and their putative modes of action. International Journal for Biotechnology and Molecular Biology Research. 2010;6(1):74–91.
- Eworinde D, Erinoso S. Ethno-botanical survey of some medicinal plants used in traditional health care in Abeokuta areas Ogun state, Nigeria. African Journal of Pharmacy and Pharmacology. 2012;6(18): 1352–1362.
- 11. World Health Organization (WHO). Case definition of HIV for surveillance and revised clinical staging and immunological

classification of HIV-related diseases in adults and children. Geneva. WHO; 2006.

- Government of Kenya (GOK) Ministry of health (MOH). Comprehensive National Health Policy frame work 2011 – 2030. Nairobi. GOK-MOH; 2012.
- Government of Kenya (GOK) Ministry of health (MOH). Linking communities with health systems: The essential package for health at level 1 – A manual for training community Health Workers. Nairobi. MOH; 2007.
- 14. Harrie J. The logic of qualitative survey Research and its position in the field of social Researchmethods. FQS. 2010; 2:11.
- Government of Kenya (GOK) Ministry of Health (MOH). Evaluation report of the community health strategy implementation in Kenya. Nairobi. MOH; 2012.
- Chisembu K, Hedimbi M. An ethnobotanical survey of plants used to manage HIV/AIDS opportunistic infections in Katima Mulilo Carprivi region, Namibia. Journal of Ethnobiology and Ethno Medicine. 2010;6:25.
- Tabuti JRS, Kakunda BC, Waako PJ. Medicinal plants used by traditional medicine practiioners in the treatment of tuberculosis and related ailments in Uganda. Journal of Ethno Pharmacology. 2009;127:130–136.
- Pavithra K, Vadivukkarasi S. GC- MS evaluation of chemical constituents from methanolic leaf extract of *Kedrostis foetidissima* (Jacq.) Cogn. Asian Journal of Pharmaceutical and Clinical Research. 2012;5(4):77–81.
- Nirmala J, Pandian R. Studies on the antibacterial activity of plant extract of *Kedrostis foetidissima* (Jacq.) Cogn. Int. J. Curr. Microbiol. App. Sci. 2015;4(7): 779–786.
- Ogutu AI, Barasa DL, Mutai C and Christine B. Phtochemical analysis and antimicrobial activity of *Phytolacca dodecandra*, *Cucumis aculeatus* and Erythrina excels. International Journal of Biological and Chemical Sciences. 2012; 6(2):692–704.
- Aprotosoaie AC, Raileanu E, Trifan A, Cioanca O. The polyphenolic content of common lamiaceae species available as herbal tea products in Romanian pharmacies. Rev. Med Chir Soc Med Nat Lasi. 2013;117(1):233–7.

- 22. Satish B, Ranjana K. Herbal plants used for the treatment of malaria- a literature review. Journal of Pharmacognosy and Phytochemistry. 2013;1(6):141–146.
- Cocquyt K, Cos P, Herdewijn P, Maes L, Van den Steen PE, Laekeman G. *Ajuga remota* Benth.: From ethnobotany to phytomedical perspective in treatment of malaria. Science Direct. 2011;18(14): 1229–1237.
- Okach DO, Nyunja ARO, Opande G. Phytochemical screening of some wild plants from Lamiaceae and their role in traditional medicine in Uriri District – Kenya. International Journal of Herbal Medicine. 2013;1(5):135–143.
- 25. Lilian CN, Ester M, Mutai C, Mwikabe N, Christine B. Antimicrobial properties and toxicity of *Hagenia abyssinica* (Bruce) JF Gmel, *Fuersta africana*, TCE Fries, *Asparagus racemosus* (Wild.) and *Ekebergia capensis* Sparrm. African Journal of Pharmacology and Therapeutics. 2013;2(3):76–82.
- Ester NM, Peter GK, Elizabeth VMK, Enock M, Beatrice Antimicrobial activity of organic total extracts of three Kenyan medicinal plants. African Journal of Pharmacology and Therapeutics. 2012; 1(1):14–18.
- Kingondu EVM, Rukunga GM, Gathirwa JW, Irungu BN, Mwikabe NM, Amalemba GM, Omar SA, Kirira PG. Antiplasmodial and cytotoxicity activities of some selected plants used by Maasai community, Kenya. Science Direct. 2011;77(3):725–729.
- Andy A, Modukuri V, Ramani and Gotumukkala VS. 10H-Indolo[3,2-b] quinolone, a potent brine shrimp toxin from *Justicia betonica*. Asian Journal of Chemistry. 2007;19(1):539–542.
- 29. Jeruto P, Lukhoba C, Ouma G, Otieno D, Mutai C. Herbal treatements in Aldai and Kaptumo division in Nandi District, rift valley province. Afr J Tradit, Complement Altern Med. 2008;5(1):103-105.
- Sasikumar J, Janardhanan K, Lakshmariaperumalsamy P. Antibacterial activity of some ethno medicinal plants from Nigris, Tamil Nad, India. NPR. 2007; 6(1):34–39.
- Bbosa SG, Kyegombe Bb, Lubega A., Musisi N, Ogwal-Okeng J, Odyek O. Antiplasmodium falciparum activity of *Aloe dawei* and *Justicia betonica*. African

Journal of Pharmacy and Pharmacology. 2013;7(31):2258–2263. DOI: 10.5897/AJPP12.479

- Ju-Wen W, Chiu-Lan H, Hsiah-Yun W, Hiu-Yin C. Inhibitory effect of guajava (*Psidium guajava* L.) leaf extract and its active compounds on the glycation process of proteins. Science Direct. 2009;113(1): 78-84.
- Lacroix D, Prado S, Deville A, Krief S, Dumontet V, Kasenene J, Muoray E, Bories C, Bodo B. Hydroperoxy – cycloartane tripenoids from leaves of *Markhamia lutea*, a plant ingested by wild chipanzees. Phytochemistry. 2009;70(10): 1239–1245.
- Al-Fatima M, Martina W, Gurdun S, Linndequist U. Antioxidant, antimicrobial and cytotoxicity activities of selected medicinal plants from Yemen. Journal of ethnopharmacology. 2007;111(3):657– 666.
- Malika J, Chennam SSD. Antiulcerogenic and ulcer healing effects of Solanum nigrum (L.) on experimental ulcer models: Possible mechanism for the inhibition of acid formation. Journal of ethnopharmacology. 2006;104(1-2):156– 163.
- Zainol MK, Abd-Hamid A, Yusof S, Muse R. Antioxidant activity and total phenolic compounds of leaf, root and petiole of four accessions of Centella asciatica (L) Urban. Food Chemistry. 2003;81(4):575–581.
- Marian EA, Alex KN. Diabetic patients' response to oral administration of aqueous extracts of *Indigofera arrecta*. Phytotherapy Research. 2006;2(4): 192–195.

DOI: 10.1002/ptr.2650020409

- Schmidtt TJ, Hildebrand MR, Willuhn G. New dihydrobenzofurans and titerpenoids from roots of Microglossa. Planta Medica. 2003;69(3):258–264.
- Dicson RA, Houghton PJ, Hylands PG, Gibbons S. Antimicrobial, resistancemodifying effect, antioxidant and free radical scavenging activities of *Mezoneuron benthamianum* Baill., *Securinegal virosa*, Roxb. & Wild. And *Microglossa pyrifolia* Lam. Phytotherapy research. 2006;20(1):41–45.
- 40. Lisa B, Francois H, Du TI. Phytochemical contents and Antioxidant capacities of two *Aloe greatheadii* Var. davyana extarcts. Molecules. 2008;13:2169–2180. DOI: 10.3390/molecules 13092169

- 41. Leychiluh B, Solomon A, Tilahun T, Ephrem E. *In vivo* antimalarial activity of crude leaf extract and solvent fractions of croton Macrostachyus Hocshst. (Euphorbiaceae) against Plasmodium burghei in mice. BMC Complementary and Alternative Medicine. 2014;14:79.
- 42. Ming-Hsing H, Shy-Shuyn H, Bor-Sen W, Chieh-Hsi W, Ming-Jyh S, Wen-Chi H, et al. Antioxidant and inflammatory properties of *Cardiospermum halicacabum* and its reference compounds *ex vivo* and *in vivo*. Journal of Ethnopharmacology. 2011;133(2):743–750.
- 43. Tekalign D, Yalemtsebay M, Abebe A. In vivo antimalarial activities of Clerodendrum myricoides, Dodonea angustifolia and Aloe debrana against Plasmodiuam berghei. Ethiopian J Health Dev. 2010;24(1):25–29.
- Ntemafack A, Gatsing D, Foddouop CPS, Magnifouet NH. Toxocological evaluation of the Aqueous Leaf Extract of Spermacoce princeae (Rubiaceae): Atraditional antibacterial preparation. International Journal of Toxicological and Pharmacological Research. 2015;7(3): 123–129.
- 45. Ochwangi OD, Kimwele C, Oduma AJ, Gathumbi PK, Mbaria MJ, Kiama GS. Medicinal plants used in treatement and management of cancer in Kakamega County, Kenya. Journal of Ethnopharmacology. 2014;151(3):1040-1055.
- Njoroge NG, Rainer WB. Diversity and utilization of antimalarial ethnophytotherapeutic remedies among the kikuyu (Central Kenya). Journal of Ethnobiology and Ethnomedicine. 2006; 2:8.

DOI: 10.ii86/1746 - 4269-2-8

- 47. Damltoft S, Frederiksen LB, Jensen SR. Alatoside and Thunanaloside: Two iridoid glucoside from *Thuribergia alata*. Phytochemistry. 1994;35:1259–1261.
- 48. Jeniffer S, Priya S, Laveena DK, Sing SJS, Jayasree. Sensitivity pattern of some flowering plants against *Samonella typhi* and *Psedomonas aeruginosa*. World Journal of Pharmacy and Pharmaceutical Sciences. 2004;3:1212-1220.
- Gaya CH, Kawaka JF, Muchugi A, Ngeranwa JJ. Alkaloids in the Kenyan Zanthoxylum giletii (De Wild Waterman). African Journal of Plant Science. 2013; 7(9):438–444.

- Kokwaro JO. Medicinal plants of East Africa. 3rd Ed. Nairobi. Kenya Literature Bureau; 1993.
- 51. Osadebe PO, Okoye FBC. Antiinflammatory effect of crude methanolic extracts and fractions of *Alcornea cordifolia*. Journal of Ethnopharmacology. 2003;89:19-24.
- 52. Wang YF, Zhou JR, Wang Y, Xie HX, Liu L. Anti-inflammatory and analgesic effect and molecular mechanism of JCICM-6, a purified extract derived from an antiarthritic Chinese herbal formula. Phytomedicine. 2008;15:416–426.
- Gooch K, Culleton BJ, Manns J, Zhang H, Alfonso M. NSAID use and progression of chronic kidney disease. American Journal of Medicine. 2007;120(280):1-7.
- 54. Nyambati GK, Lagat ZO, Maranga RO, Samuel M, Ozwara H. *In vitro* antiplasmodial activity of *Rubia cordifolia*, *Harrizona abyssinica*, *Leucas calostachys* olive and *Sanchus schweinfurthii* medicinal plants. Journal of applied Pharmaceutical Science. 2013; 3(12):57–62.
- Muhammad RK, Hina Z. Amelioration of CCl₄-induced nephrotoxicity by oxalis corniculata in rat. Experimental and Toxicology Pathology. 2013;65(3):327-334.
- Satish S, Raghavendra, Raveesha KA. Evaluation of the antibacterial potential of some plants against Human pathogenic bacteria. Advanced Biological Research. 2008;2(3-4):44-48.
- 57. Shahedur R, Mahboob HK, Abu HMJ. Antibacterial evaluation and minimum inhibitory concentration analysis of *Oxalis corniculata* and *Ocimum santum* against Bacteria pathogens. Biotechnology; 2010.
- Senthil KK, Rajkapoor B. Effect of Oxalis corniculata L. Extracts on biogenic amines concentration in rats brain after induction of seizure. International Journal of Phytopharmacology. 2010;1(2):87–91.
- 59. Sharangouda, Kalavati, Saraswati BP. Antiimplantation and abortifacient activities of oxalis corniculata in albino rats. Nig. J. Prod. and Med. 2007;11:58-60.
- 60. Saganuwan AS, Gulumbe ML. Evaluation of *in vitro* antimicrobial activities and phytochemical constituents of *Cassia occidentalis*. Animal Research International. 2006;3(3):566–569.
- 61. Yadav JP, Vedpriya A, Yadav S, Manju P, Sandeep K, Dhankhar S. *Cassia*

occidentalis L. A review on its ethnobotany phytochemicals and pharmacological profile. Fitoterapia. 2010;81(4):223–230.

- Vedpriya A, Sanjay Y, Sandeep K, Yadav JP. Antimicrobial activity of *Cassia* occidentalis L (Leaf) against various human pathogenic microbes. Life Science and Medicine Research. 2010;1-10.
- 63. Laxmi V. Anirudh K, Basant K, Umesh KP, Rajesh S. Antidiabetic activity of *Cassia occidentalis* (Linn) in normal and alloxaninduced diabetic rats. Indian Journal of Pharmacology. 2010;42(4):224–228.
- 64. Vipin MV, Amod K, John JT, Nayak NC. Cassia occidentalis poisoning causes fatal coma in children in western Uttar Pradesh. Indian Paediatrics. 2007;44:522–525.
- Jafri MA, Subhai JM, Kalim J, Surenders S. Hepatoprotective activity of leaves of *Cassia ocidentalis* against paracetamol and ethyl alcohol intoxication in rats. Journal of Ethno-pharmacology. 1999; 66(3):355–361.
- Sadique J, Chandra T, Thenmozhi V, Elango V. Biochemical modes of action of *Cassia occidentalis* and *Cardiospermum haliccacabum* in inflammation. Journal of Ethno-pharmacology. 1987;19(2):201– 212.
- Dubois M, George LEB, Marlier MS, Dardeinne G. Chemical characterization of *Tylosema fassoglensis* (Kotschy) Torre & Hillc oilseed. Journal of the Science of food and Agriculture. 1995;67(2):162–167.
- Shi-Biao W, Yan-Ping J, Jing-Jing Z, Yun Z, Gang X, Ying-He H, Jin-Feng. Steroids from leaves of Chineese *Melia azedarach* and their cytotoxic effect on human cellline. Steroids. 2009;74(9):761-765.
- 69. Gayatri N, Rajani KS. *In vitro* antioxidant activity of *Azedaracta indica* and *Melia azedarach* leaves by DPPH scavenging assay. Nature and Science. 2010;8(4):4.
- Gatie M, Gebre-Mariam T, Rietz R, Hohne C, Huschka C, Schmidtke M, Abate A, Neubert RH. Evaluation of the antimicrobial and anti- inflammatory activities of the medicinal plants *Dodonaea viscosa*, *Rumex nervosus* and *Rumex abyssinicus*. Fitoterapha. 2003;74(1-2):139–143.
- Jaya NR, Elias AY. Evaluation of Anti-Helminth activity of *Rumex abyssinicus* Jacq and *Romex nervosus* Vahl. (Polygonaceae). International Journal of Pharmaceutical Sciences Review and Research. 2010;5:2. Article -011.

- 72. Endalk G, Eyasu M, Legessa Z, Asfaw E. The possible mechanism for the antifertility action of root extract of Remex steudilii. J. Afri. Health Sc. 2005;5(2):119-125.
- 73. Labari BG, Okpok EO, UdohES. Anti plasmodial effect of *Anthocleista vogelii* on albino mice infected with *Plamodium berghei berghei* (NK 65). Journal of parasitology Research; 2014. Article ID 731906, 6 Pages.

DOI: org/10.1155/2014/731906.

- Abuh FY, Wambebe C, Rai PP, Sokomba EN. Hypoglycaemiv activity of *Anthocleista vogelii* (Planch) aqueous extract in rodents. Phytotherapy Research. 1990: 4(1):20–24.
- Kisagu PD, Lyaruu. VM, Hosea MK., Cosan CJ. Use of traditional medicine in management of HIV/AIDS opportunistic infections in Tanzania. A case in Bukoba Rural District. Journal of Ethno-Biology and Ethno-Medicine; 2007. DOI: 10.1186/1746 – 4269 – 3 – 29.
- Maroy A. Alternative medicine for HIV/AIDS in resource- poor setting. Insight from traditional medicine use in sub-Saharan Africa. Tropical Journal of Pharmaceutical Research. 2014:13(9): 1527–1536.
- 77. Riberio A, Romeira M, Tavares J, Faria M. Ethnobotanical survey in Canhame Village, District of Massingir, Mozambique; Medicinal plants and traditional knowledge. Journal of Ethnobotany and Ethno-Medicine. 2010;6:3.
- Mustapha A. Ethnobotanical field survey of medicinal plants used by traditional medicine practitioners to manage opportunistic infections and their prophylaxis in Keffi Metroplis, Nigeria. Asian Journal of Plant Sciences and Research. 2014;5(1):103–105.
- 79. Cichewicz H, Thorpe A. The antimicrobial activities of *Chile peppers* (Capsicum species) and their use in Mayan Medicine. Journal of Ethno Pharmacology. 1996; 52(2):61-70.
- 80. Dafni A, Yaniv Z. Solanaceae as medicinal plants in Israel. Journal of Ethno Pharmacology. 1994;44(1):11-18.
- Bohs L. In economic botany. Ethnobotany of the genus *Cyphomandara* (Solanaceae). Economic Botany. 1988;43(2):143–163.

- Thorne V, Clarke F, Skuce R. Inactivation of some *Solanaceae glycoalkaloids*. Antiviral Research. 1985;5(6):335–343.
- Januario H, Rodrigues E, Pietro R, Kashima S, Sato S, Franca C. Antimicobacterials physalins *Physalis angulata* L. (Solanaceae). Phytotherapy Research. 2002;16(5):445-448.
- Arun M, Asha V. Preliminary studies on antihepatotoxic effect of *Physalis peruviana* Linn. (Solanaceae) against caborne tetrachloride induced acute liver injury in rats. Journal of Ethnophar-Macology. 2007;11(1):110–114.
- 85. Hermann C, Kucer L. Antiviral substances in plan of the Mint Family (Labiatae). III.

Peppermint (*Mentha piperita*) and other Mint Plants. Experimenal Biology and Medicine. 1967;3(124):374–878.

- Karou SD, Tchacondo T, Ilboundo DP, Simpore J. Sub-Saharan Rubiaceae; a review of their traditional uses, phytochemistry and biological activities. PJBS. 2011;14(3):149–169.
- 87. Suhanya P, Screenivasan S, Moh'd IM and Sharif MM. Evaluation of antioxidant and anticrobial activities of Aqueous, methanolic and Alkaloid extracts from *Mitragyna speciose* (Rubiaceae Family) leaves. Molecules. 2009;14:3964–3974. DOI: 10.3390/molecules 14103964

© 2016 Radol et al.; This is an Open Access article distributed under the terms of the Creative Commons Attribution License (http://creativecommons.org/licenses/by/4.0), which permits unrestricted use, distribution, and reproduction in any medium, provided the original work is properly cited.

Peer-review history: The peer review history for this paper can be accessed here: http://sciencedomain.org/review-history/13597