# KAHO'OLAWE ISLAND RESERVE BIOSECURITY IMPLEMENTATION PLAN





Prepared by LYMAN L. ABBOTT, JAMES C. BRUCH AND PAUL K. HIGASHINO VER. 10 JANUARY 2018



<u>Version</u>	Date	<u>Aut</u>	hors					
1	February 15, 2016	Lyr	nan	L. At	bott an	d Ja	mes C	. Bruch
2	March 15, 2016	"	"	"	"	"	"	"
3	May 1, 2016	"	"	"	"	"	"	"
4	August 1, 2016	"	"	"	"	"	and P	aul K. Higashino
5	September 15, 2016	"	"	"	"	"	"	"
6	January 15 2017	"	"	"	"	"	"	"
7	February 10, 2017	"	"	"	"	"	"	"
8	June 1, 2017	"	"	"	"	"	"	"
9	December 1, 2017	"	"	"	"	"	"	"
10	January 1, 2018	"	"	"	"	"	"	"

#### **Recommended Citation**;

Kahoʻolawe Island Reserve Biosecurity Implementation Plan, 2018. Kahoʻolawe Island Reserve Commission, 811 Kolu St., Suite 201, Wailuku, HI 96793.

Contributors: Lyman L. Abbott<sup>1</sup>, James C. Bruch<sup>1</sup>, Paul K. Higashino<sup>1</sup>, Dean Tokishi<sup>1</sup>, Chad Hanson<sup>2</sup>, Pete McClelland<sup>3</sup>, Forest Starr<sup>4</sup> and Kim Starr<sup>4</sup> and James Stanford<sup>5</sup>.

<sup>1</sup>Kaho'olawe Island Reserve Commission, <sup>2</sup>Island Conservation, <sup>3</sup>Pete McClleland Environmental Services, <sup>4</sup>Starr Environmental, LLC, <sup>5</sup>USFWS, Pacific Islands Fish and Wildife Office.

Prepared for: Kaho'olawe Island Reserve Commission, Hawai'i Invasive Species Council, National Fish and Wildlife Foundation.

Reviewed by: Kaho'olawe Island Reserve Commission, Island Conservation, and USFWS.

Grant Funding: Hawai'i Invasive Species Council, National Fish and Wildlife Foundation.

TABLE OF CONTENTS LIST OF TABLES	7
LIST OF FIGURES	8
LIST OF ACRONYMS	
EXECUTIVE SUMMARY	
I. BIOSECURITY (PROBLEM / NEED)	
Need for Biosecurity	
Global and Pacific Island Impacts	
Impact to the Hawaiian Islands and Kahoʻolawe	
KIR Biosecurity Plan Objective and Actions	
Prevention	
Detection	13
Response to IAS on Kaho'olawe and Preventing Re-introductions	14
Kahoʻolawe Base Camp	14
Biosecurity Threats to Kaho`olawe	14
Types of Rodents and IAS Plant Seeds	15
Alien Aquatic Organisms	
II. INTRODUCTION AND BACKGROUND	
Natural History	18
Land Use and Land Owners	
Protect Kahoʻolawe Ohana (PKO)	20
KIRC Management Support	20
Vectors and Pathways	20
Kihei Boathouse Property	22
Biosecurity Planning Concepts	24
Hawaii Interagency Biosecurity Plan (HIBP) 2017-2027	26
Hawaiʻi Invasive Species Council (HISC)	27
Cultural Protocols and Ceremonial Offerings	28
Kahoʻolawe Island Reserve (KIR) Biosecurity Advisory Committee	29
Biosecurity for Parsons-UXB Clearance Project (1998 - 2003)	30
III. CURRENT OPERATIONS	31
Volunteer Orientation and Biosecurity Protocols	31
KIRC and PKO Websites	

Protocol for the Prevention of IAS Introduction	
Land Based Biosecurity and Standard Operating Protocols	
Recommended Actions	
IAS Rapid Response Kit	
IAS Rapid Response Kit Contents	
IAS Encounter Form	
Kihei Boathouse Rodent Control	
Kihei Boathouse and Nursery Ant/Arthropod Control	
Ant Bait Treatments for the Kihei Boathouse	
Bait Treatments	
Barrier Treatments	
Co-operative Agricultural Pest Survey (CAPS)	
Ant Taxa Observed at Kihei Boathouse and Nursery	
IAS Plant Control at the Kihei Property	
Kahoʻolawe Island Reserve (KIR)	
Standard Operating Protocols for the Transportation of Plants into the k	KIR 47
Plant Nurseries on Maui	
Transportation of Cultural Material	
Integrated Pest Management	
Integrated Pest Management Kihei Nursery	
Kihei Nursery	50
Kihei Nursery Ocean Based Biosecurity	50 51
Kihei Nursery Ocean Based Biosecurity Virkron® for Hull Fouling and Anchors	50 51 52
Kihei Nursery Ocean Based Biosecurity Virkron® for Hull Fouling and Anchors Dive Gear	50 51 52 52
Kihei Nursery Ocean Based Biosecurity Virkron® for Hull Fouling and Anchors Dive Gear Personal Gear	
Kihei Nursery Ocean Based Biosecurity Virkron® for Hull Fouling and Anchors Dive Gear Personal Gear Early Morning Inspection Conditions	
Kihei Nursery Ocean Based Biosecurity Virkron® for Hull Fouling and Anchors Dive Gear Personal Gear Early Morning Inspection Conditions Contractor Specific Biosecurity	
Kihei Nursery Ocean Based Biosecurity Virkron® for Hull Fouling and Anchors Dive Gear Personal Gear Early Morning Inspection Conditions Contractor Specific Biosecurity Capital Improvement Project (CIP)	
Kihei Nursery Ocean Based Biosecurity Virkron® for Hull Fouling and Anchors Dive Gear Personal Gear Early Morning Inspection Conditions Contractor Specific Biosecurity Capital Improvement Project (CIP) Ala Loa Construction	

Island-wide Eradication of Invasive Mammals	56
Detection on Kahoʻolawe	57
Native Fauna on Kahoʻolawe	57
Non-native Fauna on Kahoʻolawe	57
List of Arthropods on Kahoʻolawe	57
V. PROPOSED FUTURE ACTIONS	58
Kihei Boathouse Actions	58
Cargo Management	59
Use of Vessels	60
Follow Up CAPS	60
Field Guides	60
Kanapou Bay Marine Debris Clean-up	60
Helicopter Operations	61
VI. KNOWN GAPS/ DEFICIENCIES	62
Faunal IAS Observed at Kihei Boathouse	62
Examples of IAS on Board the 'Ōhua	63
VII. CONCLUSIONS	65
LITERATURE CITED	67
Internet Resources	71
APPENDIX A - Goats, Sheep and Cattle on Kaho'olawe	73
APPENDIX B - KIR Biosecurity Signs	74
APPENDIX C - Biosecurity Quarantine Self Check Sheet	76
APPENDIX D - Invasive Alien Species (IAS) Encounter Form - Kahoʻolawe	77
APPENDIX E - Rodent Control Log	78
APPENDIX F - Amdro® Instructions for Control of Ants	79
APPENDIX G - List of Ants in Hawai'i and Kaho'olawe	84
APPENDIX H - Pesticide Use Log	87
APPENDIX I - KIRC Plant Specifications	88
APPENDIX J – FIFRA and US EPA Worker Protection Standards	90
APPENDIX K - Four Botanical Surveys performed on Kaho'olawe in 2015	92
APPENDIX L - Flora Survey of Kahoʻolawe	95
APPENDIX M - Native Fauna Recorded on Kahoʻolawe	100

APPENDIX N - Non Native Fauna Recorded on Kahoʻolawe	101
APPENDIX O - Arthropods Recorded on Kahoʻolawe	102
APPENDIX P- Hawai'i Administrative Rules - State Regulations	112

# LIST OF TABLES

Table 1 Examples of IAS present in Hawai'i with the greatest potential to threaten the	<b>;</b>
Biosecurity of Kahoʻolawe	. 15
Table 2 Three invasive fish found in the KIR	. 16
Table 3 Algal taxa in the KIR	. 16
Table 4 IAS Algal taxa not observed in the KIR	. 17
Table 5 Vector, Departure Location and Entry Points on Kahoʻolawe for IAS	. 20
Table 6 Members of the KIR Biosecurity Advisory Committee	. 29
Table 7 Types of Ant Baits	. 40
Table 8 Potential habitat for ants for CAPS	. 43
Table 9 Ant taxa found at Kihei Boathouse and Nursery during 4 CAPS in 2016	. 43
Table 10 Botanical Survey of Kihei Boathouse Property, January 2016	. 45
Table 11 IAS present on Kahoʻolawe	. 54
Table 12 Known Gaps in the State of Hawaiʻi	. 62
Table 13 Faunal IAS observed at the Kihei Boathouse Property	. 62
Table 14 Date of occurrence and action taken of IAS observed on 'Ōhua vessel	. 64

# LIST OF FIGURES

Figure 1 State of Hawaii	12
Figure 2. DAR sign posted at Kihei Boat Ramp February, 2016	17
Figure 3 Final Clearance Map of Kaho'olawe	19
Figure 4 Biosecurity risks form Locations of Departure on Maui and Entry Points on	
Kahoʻolawe	21
Figure 5. Double-hulled canoes such as the Hokule'a will visit Honokanai'a bay for	
ceremony	22
Figure 6 Eight acre Kihei Boathouse property and adjacent public boat ramp	23
Figure 7. Kihei Boathouse and surrounding urban habitat	
Figure 8. Clutter along the Boathouse fence line	
Figure 9 Hoʻokupu on Kahoʻolawe	29
Figure 10 A slide from the KIRC volunteer orientation presentation on Biosecurity	31
Figure 11 KIR Biosecurity signage and information to address the objective and three	
actions	32
Figure 12. KIRC vessel 'Ōhua at Kihei Boathouse	34
Figure 13. Ant nest in stored lumber at Kihei Boathouse	35
Figure 14. An example of inspecting supplies for IAS before departure to Kahoʻolawe	36
Figure 15. IAS Rapid Response Kit	37
Figure 16. Contrac® Blox® bait	38
Figure 17. Protecta® Rodenticide Bait Station	38
Figure 18. Location and numbers of labeled bait stations at Kihei Boathouse and	
Nursery	39
Figure 19. Granular Bait Treatment (orange) and Ant barrier treatment (blue) at the	
Kihei Boathouse and Nursery	41
Figure 20. CAPS stations at the Kihei Boathouse and Nursery (Protein and Sweet	
Baits)	44
Figure 21. Seed (nutlet) and flower of Puncture Vine (T. terrestris)	46
Figure 22. Boundaries of Zone A and B in the KIR	46
Figure 23. Work Area and Tables at the Kihei Nursery in 2017	49
Figure 24. Weed cloth beneath coarse gravel under Kihei Nursery tables	50
Figure 25. Pressure washing hull of NOAA vessel	51
Figure 26. Location of recent Fountain grass control at Lua 'O Kealialalo	56
Figure 27 Kihei Boathouse shelves	58
Figure 28 Norway rat ( <i>R. norvegicus</i> )	63

## LIST OF ACRONYMS

**CAPS - Cooperative Agricultural Pest Survey** CISR – Center for Invasive Species Research CGAPS - Coordinating Group on Alien Pest Species **DAR - Department of Aquatic Resources** DBEDT - Department of Business and Economic Development and Tourism DLNR – Department of Land and Natural Resources DOFAW - Department of Forestry and Wildlife DOT – Department of Transportation ED/RR – Early Detection/Rapid Response FIFRA - Federal Insecticide, Fungicide, and Rodenticide Act HDOA – Hawai'i Department of Agriculture HEAR - Hawai'i Ecosystems At Risk HIOSH - Hawaii Occupational Safety and Health HISC - Hawai'i Invasive Species Council. HPWRA - Hawai'i Pacific Weed Risk Assessment IAS - Invasive Alien Species **IPM – Integrated Pest Management** KIR - Kaho'olawe Island Reserve. KIRC - Kaho'olawe Island Reserve Commission. LITTLE FIRE ANT - Little Fire Ant (Wasmannia auropunctata) OSHA - Occupational Safety and Health Administration PKO - Protect Kaho'olawe Ohana **PPE - Personal Protective Equipment** RBP- Regional Biosecurity Plan for Micronesia and Hawai'i **RCRA - Resource Conservation and Recovery Act** UH – University of Hawai'i **USDOA - United States Department of Agriculture USDOD - Unites States Department of Defense USDOI - United States Department of Interior** UXO – Unexploded ordnance WPS - Worker Protection Standards

#### **EXECUTIVE SUMMARY**

Hawai'i receives on average 15 new introductions of non-native species annually, which is the most of any state in the United States. An invasive alien species (IAS) is defined as a species that is non-native (alien) to the ecosystem under consideration, and whose introduction causes, or is likely to cause economic or environmental harm, or harm to human health. This Biosecurity Plan for the Kaho'olawe Island Reserve (KIR) was written for a Hawai'i Invasive Species Council (HISC) grant entitled "Biosecurity Implementation Plan for the Island of Kaho'olawe". It details Pre-Border, Border and Post-Border biosecurity detection and highlights IAS pathways and vectors. A KIR Biosecurity Advisory Committee comprised of personnel from the Kaho'olawe Island Reserve Commission (KIRC) and Protect Kaho'olawe Ohana (PKO) guides this document and established protocols and ensures the objective and actions are met. This Biosecurity Plan has one objective of keeping new Invasive Alien Species (IAS) from entering the KIR and three (3) actions using an Early Detection/Rapid Response (ED/RR) approach to obtain the objective. The three ED/RR actions are Prevention, Detection and Response and are crucial to a successful Biosecurity Plan preventing new IAS from entering the KIR. Prevention is key and does not allow IAS to enter the KIR. Detection consists of keen observations and monitoring from KIRC Staff and Volunteers, PKO, and Passenger/Cargo Transport Companies. Education and engagement is an essential component of all three actions. Rapid response includes Quarantine and Eradication which occurs on site and is an immediate mitigation of IAS with the Rapid Response Kit.

The island of Kaho'olawe, the smallest of eight Main Hawaiian Islands, is under the jurisdiction of the State of Hawai'i and the KIRC. The KIRC is currently mandated to manage all activities occurring on island including land use and public access, which is only permitted in conjunction with restoration activities and cultural practices of the Native Hawaiian people. The island was a US Navy bombing range between 1941 and 1990 and the island was left littered with thousands of unexploded ordnance (UXO) of almost every type used in warfare at the time. When the Title to the island was returned to the State of Hawai'i by the Navy in 1994, the US Navy completed a partial clearance of UXO in November 2003 (Parsons-UXB Clearance Project), after which the State gained full control of access to the island. Land Based biosecurity involves checking all supplies, equipment, personal gear and ceremonial offerings used during cultural practices. These must be carefully inspected before bringing any plant material to island. Baseline botanical surveys have been established on Maui at the Kihei Boathouse property as well as several main ports of entry on Kaho'olawe. Results of floral and faunal (vertebrate and arthropod) surveys on Maui and Kaho'olawe are included in this Plan. Protocols for plant nurseries on Maui are established as well as methods for control and eradication of existing IAS. Ocean based biosecurity protocols outline responsibilities of captains and boaters entering into Zones A and B of the KIR, and lists invasive seaweed species not in the KIR.

#### I. BIOSECURITY (PROBLEM / NEED)

#### Need for Biosecurity

IAS in the United States cause major environmental damage and losses adding up to more than \$138 billion per year (Pimental et al., 1999). Biosecurity refers to measures that are taken to stop the spread or introduction of IAS to animal and plant life, and is the set of measures taken to manage the risk from IAS to the economy, environment, and health and lifestyle of the people.

#### Global and Pacific Island Impacts

An IAS is a non-native organism (plant animal, fungus, bacteria) that can establish a population with the potential to spread and cause harm. IAS that are plants and animals can represent serious threats to the survival of native organisms and natural communities (KICC, 1992a). Their introduction causes or is likely to cause, economic or environmental harm, or harm to human health.

IAS account for more than \$130 billion in annual losses in the United States (CISR, 2017). IAS in new regions can pose a significant invasion threats to human health, agriculture, biodiversity and natural ecosystems. Species and community outcomes tend to decline following invasions, especially those for plants (Pysek et al., 2012). Pysek (2012) also mentions the impact of invasive plant species on resident species, communities and ecosystems reducing species richness and abundance of native biota and decreasing local species diversity. IAS decrease the distinctiveness of biological communities.

Potential harm from IAS may cause disease, predation, competition, habitat destruction, or hybridizing with local species. Examples of harm from disease and its effect on human health is the Dengue and Zika virus spread by the *Aedes* mosquito. Habitat destruction from Miconia (*M. calvescens*) has been documented in Tahiti and has spread into Hawai'i. Competition may be observed in the Barn Owl (*Tyto alba*) affecting the availability of food resources for the native Pueo (*Asio flammeus sandwichensis*). Habitat destruction is exemplified by ungulates, (goats) eating native vegetation and impacting coastal and near shore ocean resources. Hybridization can take place between the native Koloa Duck (*Anas wyvilliana*) and introduced Mallard Duck (*Anas platyrhynchos*).

#### Impact to the Hawaiian Islands and Kaho'olawe

Hawai'i (Figure 1) receives an average of 15 new introductions of non-native (alien) species on an annual basis.

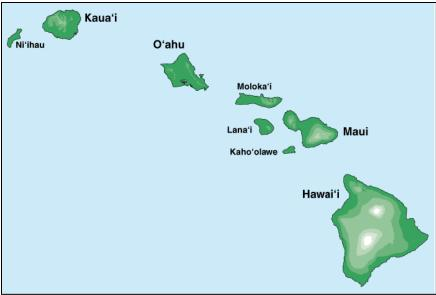


Figure 1 State of Hawaii

# KIR Biosecurity Plan Objective and Actions

The transfer of IAS within Hawai'i is real, ongoing, and an increasing problem that must be addressed (US NAVY, 2015) and IAS in Hawai'i's natural areas is as critical now as it was in 1992 (Stone, 1992). Therefore one (1) objective and three (3) actions in an Early Detection/Rapid Response (ED/RR) format have been adopted to address this problem.

Using the ED/RR format, there is one objective of the KIR Biosecurity Plan.

### • KEEP IAS FROM ENTERING THE KIR.

The three actions to accomplish this objective are;

- Prevention
- Detection
- Response

### **Prevention**

Due to the issues with locating, identifying and eradicating IAS once they are on island, (including cost and feasibility of removal), the emphasis of the plan/focus of resources should be on preventing IAS getting to the island rather than trying to detect and eradicate them once they are present. Prevention is the most operationally efficient and cost effective way to prevent IAS establishing, especially for rodents, invertebrates and reptiles (a management action occurs at the Kihei Boathouse). Animal IAS are

often cryptic, hard to detect, relatively mobile and have the reproductive ability to reach unmanageable levels before they are detected.

Awareness and understanding is key to the importance of the Biosecurity Plan and have long term impacts and/or consequences if it is not implemented. It will be the objective of all personnel entering the KIR to implement this adaptive process. Prevention of IAS is key, from getting into Kaho'olawe Island Reserve (KIR) by ocean vessel or air. (Pre and Post-launch check will be conducted using IAS Inspection Form and quarantine self-check sheet).

Education and engagement of the public and staff is a key component to a successful Biosecurity Plan. Pertinent Information should be disseminated to all staff and volunteers of the KIRC, PKO, and other companies involved in transport of cargo and people to and from Kaho'olawe (Helicopter, ocean transport). The main message is that IAS are detrimental to native ecosystems and prevention is the most cost effective and efficient approach to control them. Information should be included in orientations and safety briefings regarding prevention, remaining vigilant, and keeping channels of communication open to report biosecurity risks.

#### **Detection**

Pre-Border Detection – A record of remedial actions taken with an IAS prior to entering the transportation network to Kaho`olawe should be kept and entered into a KIR Biosecurity Inspection database. Any IAS quarantined and eradicated should be noted on the IAS Encounter Form. End results will include heightened engagement in IAS recognition to improve biosecurity activities.

Border Detection - Remedial actions taken with an IAS after entering the transportation network to Kaho`olawe points of entry are a last defense. End results will include education of personnel in the vector and pathway of the IAS and entry point on Kaho'olawe. If a rat is observed on a vessel, the Captain **shall** turn around and go back to Maui or its home island eg. Moloka'i (California Islands Biosecurity Program, 2013). Do not throw the rat overboard as they can swim in the ocean and potentially reach land.

Post-Border Detection - Remedial actions taken with an IAS on Kaho'olawe should be recorded and then monitored for a sufficient duration to ensure it has not become established at the entry point. End results include quarantine and/or eradication of the IAS contained with the IAS rapid response kit. All occurrences will be documented on the IAS Biosecurity Inspection Form and entered into the KIR Biosecurity Inspection database.

With early detection, removing recent plant introductions may be possible. However, the options for response to many animal incursions are very limited. Mobile animals are especially problematic. In the time it takes to determine their current localities, they may have spread even further. Once there is an incursion, a social and political reaction for

response and eradication should be anticipated. If Pre-Border, Border, and Post-Border biosecurity detection is not successful, Kaho'olawe has the potential habitat for sustaining populations of high risk species.

#### Response to IAS on Kaho'olawe and Preventing Re-introductions

This requires an appropriate standard of biosecurity to prevent re-invasions. The high economic cost of undertaking most eradications and the impracticality of eradicating many species once they are established, along with the impact that new species may have on ecological and cultural values makes it crucial to ensure that additional IAS do not invade the island or that any species which is able to be eradicated does not re-establish on Kaho'olawe. This requires an appropriate standard of biosecurity to prevent re-invasions.

Response actions will be initiated when an IAS is detected at any one of the ports of departure and/or on Kaho'olawe. During Response, quarantine the IAS in the most efficient and expedient manner to mitigate the potential introduction. Eliminate an IAS threat immediately on site.

To achieve the objective of keeping new IAS from entering the Kaho'olawe Island Reserve, these three actions in the ED/RR format need to be learned and performed by all personnel involved entering Kaho'olawe and supporting logistical operations. Education and engagement and adequate time management needs to be considered in thoroughly performing these three actions.

#### Kahoʻolawe Base Camp

Located in Honokanai'a on the South western side of Kaho'olawe, the KIRC field base camp has a significant amount of infrastructure (buildings, vehicles) and is usually serviced using the KIRC vessel 'Ōhua which is the landing craft.

#### Biosecurity Threats to Kaho`olawe

Since historical times Kaho'olawe has been increasingly susceptible to IAS introductions. Vitousek (1988) states the accidental or intentional introduction of IAS is one of the most serious threats facing island ecosystems. Although feral ungulates have been eradicated, predatory mammals still occupy the island and include the invasive Polynesian Rat (*Rattus exulans*), mice (*Mus musculus*) and feral cats (*Felis catus*). Endemic species on islands are highly susceptible to local extinction, especially if they are exposed to IAS such as feral cats (Koch, et al, 2016) and ground nests of Pue`o on Kaho`olawe have not been observed. Examples of IAS present in Hawai'i with the greatest potential to threaten the ecology of Kaho'olawe are listed in Table 1.

	Common Name	Таха	Form
1	Mongoose	Herpestes auropunctatus	Mammal
2	Rat	Rattus rattus, R. norvegicus	Mammal

	Common Name	Таха	Form
3	Little Fire Ant	Wasmannia auropunctata	Ant
4	Gorilla Ogo	Graciliaria salicornia	Seaweed

Table 1 Examples of IAS present in Hawai'i with the greatest potential to threaten the Biosecurity of Kaho'olawe

Mongoose (US DOA, 2010) and rats (Hathaway and Fisher, 2010) are well known to have severe effects on ecosystems they invade. These animals have been observed at the Kihei Boathouse. The Little Fire Ant was first observed in March, 1999 on Hawai'i Island by a resident of Hawaiian Paradise Park in the Puna District and submitted to the Hawai'i Department of Agriculture (Conant et al. 2007). There have been recent outbreaks on Maui and they can cause blindness in pets and severely disrupt human activities (Hawai'i Ant Lab, 2016). To avoid establishing Little Fire Ant in new areas of Hawai'i, Vanderwoude (2008) states knowingly moving material and equipment infested with Little Fire Ant is an offense under Statute (HRS 150A) and Rule (HAR Chapter 4-72).

Failure to abide by the biosecurity protocols addressed in this Biosecurity Plan could allow the introduction of any one of these organisms, and would cause a huge negative impact to the ecological balance of Kaho'olawe, due to the nature of the animals and limitations of eradication tools and resources currently available. For example, on June 21, 2016, a few white footed ants (*Technomyrmex difficilis*) were inadvertently brought to the kitchen of the KIRC office in Wailuku, Maui on individual bananas and taro (*Colocasia esculenta*) corms. While already present of Kaho'olawe and a medium threat level (<u>http://idtools.org/id/ants/pia/</u>), this is an example of how easily new invasive ants species could be introduced to Kaho'olawe without knowing they were present in the edible food items presented to KIRC Staff. A series of Biosecurity signs have been posted at the boathouse entrance as a reminder to people entering the premises to be vigilant.

At the Kihei Boathouse, landscape plants such as Mexican fan palm (*Washingtonia robusta*) from neighboring urban housing and Hotels present a threat and should be evaluated. Also, landscaping materials around these structures might allow Little Fire Ant to arrive in the vicinity of the Boathouse.

#### Types of Rodents and IAS Plant Seeds

It is important to note that each species brings with it different and often cumulative impacts. While the Polynesian rat (*R. exulans*) is already present on Kaho'olawe, any Black Rat would likely have a greater impact as they are good climbers and so are more likely to affect tree nesting birds. The Norway Rat is much larger and can have a greater impact on ground nesting birds. The seeds of many plants are difficult to differentiate. Therefore, it is an important Pre-Border Biosecurity detection to minimize unplanned transfers of IAS plant seeds rather than try and differentiate between species.

#### Alien Aquatic Organisms

Alien aquatic organisms are species that pose a serious problem in Hawai'i, and are a significant threat to people as well as to native ecosystems (State of Hawai'i, 2003). Up to 346 alien marine algae and invertebrate species are currently established in Hawai'i State waters (DLNR, 2017) and IAS may consume, outcompete or hybridize with local native species which can result in a loss of biodiversity and ecosystem alteration (Abbott 2001, Vitousek et al., 1997). From HRS 187A 6.5, "the department or its agents may seize, confiscate, or destroy, as a public nuisance, any fish or other aquatic life found in any waters of the State and whose importation is prohibited or restricted pursuant to rules of the department of agriculture." Table 2 lists the three invasive fish species found in the KIR that prey on native fish species.

	Таха	Common Name
1	Lutjanus kasmira	Ta'ape
2	Lutjanus fulvas	Toʻau
3	Cephalophalus argus	Roi

Table 2 Three invasive fish found in the KIR

Nearly 50 years has passed since the introduction of roi and ta'ape, and they spread rapidly (DAR, 2003). In 2015, over 700 pounds of these three fish were removed from Honokanai'a Bay in support of a KIRC Hawai'i Community Foundation grant.

Table 3 lists the algal taxa that are present in the KIR. This list is compiled from the KIRC Ocean Management Plan (Dames and Moore, 1997).

	Algae in the Kaho'olawe Island Reserve				
No	Таха	Hawaiian Name	Color		
1	Codium reediae	'a'ala'ula (wawae'iole)	Green		
2	Ahnfeltia concinna	'aki'aki	Red		
3	Dictyota sp.	alani	Brown		
4	Grateloupia filicina	huluhuluwaena	Red		
5	Sargassum echinocarpum	limu kala	Brown		
6	Laurencia succisa	lipe'epe'e	Red		
7	Dictyopteris plagiogramma	lipoa	Brown		
8	Gracilaria coronopifolia	manauea	Red		
9	Laurencia nidifica	mane'one'o			
10	Porphyra sp.	pahe'e	Green		
11	Ulva fasciata	palahalaha	Green		
12	Codium edule	wawae'iole	Green		

Table 3 Algal taxa in the KIR

Table 4 lists the algal taxa not observed in the KIR. "Cryptogenic" is unclear whether the species is native or introduced.

	IAS Algae not in the Kaho'olawe Island Reserve				
No	Таха	Common Name	Comment		
1	Acanthophora spicifera	Prickly Seaweed			
2	Avrainvillea amadelpha	Leather Mudweed	Cryptogenic <sup>1</sup>		
3	Cladophora sericea <sup>2</sup>	Green Slime Weed			
4	Dappaphycus spp.	Smothering Seaweed			
5	Dictyosphaeria cavernosa <sup>2</sup>	Green Bubble Algae			
6	Gracilaria salicornia	Gorilla Seaweed	Cryptogenic <sup>1</sup>		
7	Hypnea musciformis	Hookweed			
8	Nemacystus decipiens		Cryptogenic <sup>1</sup>		
9	Wrangalia bicuspidata		Cryptogenic <sup>1</sup>		

Table 4 IAS Algal taxa not observed in the KIR <sup>1</sup>DAR, 2003.

<sup>2</sup>Personal Communication, D. Tokishi, Ocean Resources Specialist, KIRC

Also, *Eucheuma sp., Kappaphycus sp.* and *Ulva reticulata* are introduced seaweeds in Hawai'i (Gulko, 1998), and once they establish a foothold and grow atop coral beds, they are very difficult to eradicate. The smothering seaweeds (*Kappaphycus sp.*) have the ability to overgrow and kill corals. Green Slime Weed, (*Cladophora sericea*) and Green Bubble Algae (*Dictyosphaeria cavernosa*) would also be undesirable introductions into the Reserve. Figure 2 is a Department of Aquatic Resources (DAR) sign that was posted on a KIRC gate at the Kihei Boat Ramp in February, 2016 for other boaters to observe.



Figure 2. DAR sign posted at Kihei Boat Ramp February, 2016

#### II. INTRODUCTION AND BACKGROUND

#### Natural History

The island of Kaho'olawe is a single shield volcano and is 1.03 million years old. It is located 11.2 km (7 mi.) southwest of the island of Maui. Kaho'olawe is 17 km (10.6 mi.) long, 11 km (7 mi.) wide and 11,520 ha (28,800A) in size (45 mi<sup>2</sup>). Its highest peak reaches 450 m (1477 ft.). Kaho'olawe consists of eroded uplands of exposed, unfertile hardpan with severe gullying, drainage basins lined with predominantly alien dry shrub land vegetation, and ephemeral streams, which discharge sediment laden waters into a variety of marine environments, including coral reef ecosystems. Temperatures on the island range from 19°C to 31°C (66 °F to 88°F) and there are 24 watersheds. Average rainfall is 60 cm/yr. (25 in/yr.) and streams are ephemeral. Kona (southerly) storms generally bring the heaviest rainfall from November to March. Wind speeds range from 8 to 50 km/h (5 to 31 mph) with occasionally higher gusts.

Kaho'olawe is comprised of mainly of dry forest and coastal habitat. Hawaiian Dry Forests are ranked 10<sup>th</sup> of the 21 most endangered ecosystems in the United States. This is based upon decline in original area since European settlement, present area, and imminence of threat and number of federally listed endangered and threatened species (Noss and Peters, 1995). Although much of the habitat is denuded, the island is home to rare and endangered species such as the Hawaiian Hoary Bat (*Lasirurus cinereus semotus*), Band-rumped storm petrel (*Oceanodroma castro*) and also is an important site for Hawaiian monk seal (*Neomonchus schauinslandi*) pupping. Endangered plants naturally occurring on Kaho'olawe include the 'Ohai (*Sesbania tomentosa*) and akoko (*Chamaesyce celastroides var. amplectans*). Endangered insects include two yellow faced bees (*Hylaeus spp.*) and the Blackburn Sphinx Moth (*Manduca blackburni*).

#### Land Use and Land Owners

Kaho'olawe is under the jurisdiction of the State of Hawai'i, and the KIRC is currently mandated to manage all activities occurring on the island. This includes land use and public access, which is only permitted in conjunction with restoration activities and cultural practices of the Native Hawaiian people. The KIRC was established by the Hawai'i State Legislature in 1993 to manage the Kaho'olawe Island Reserve while it is held in trust for a future Native Hawaiian sovereign entity. The KIRC establishes policies and usage of the island and its surrounding waters through comprehensive restoration and monitoring programs. Its Cultural Program integrates a Native Hawaiian cultural perspective into all programs and activities. The organization is managed by a seven-member Commission and a committed staff.

The PKO are important stewards of the island and operate a base camp in Hakioawa on the northeast coast of the island. The PKO Vision & Mission statement is as follows; VISION: Aloha 'Āina, love of the land MISSION: To perpetuate Aloha 'Āina

throughout our islands through cultural, educational, and spiritual activities that heal and revitalize the cultural and natural resources on Kanaloa-Kaho'olawe.

The majority of Kaho'olawe is currently off limits due to the presence of UXO. Therefore, restoration activities and cultural access have only been allowed in areas defined as Tier I (where there has been UXO surface clearance only) and Tier II (where clearance was completed to 4 feet depth).

The entire island of Kaho'olawe is listed on the National Register of Historic Places, and contains over 3000 archaeological features and 544 archaeological sites. Precontact settlement of Kaho'olawe began around the year AD1000 when small communities flourished around the coastline (KICC, 1993). Severe loss of vegetation and significant soil erosion started with the introduction of goats (*Capris hirca*) in 1793. In 1880, at the beginning of the Ranching Period, Mouflon sheep (*Ovis musimon*) and cattle (*Bos taurus*) were also introduced and numbered 900 and 12,000 animals respectively in 1890 (Appendix A).

The goat population reached approximately 50,000 animals at its peak (KIRC, 1998) and goats were subsequently eradicated by 1993. This period of grazing left an island with a severely denuded landscape and areas exposed to high winds and rain with no vegetation cover. The island became a US Navy bombing range between 1941 and 1990. Explosions on the soil left barren from grazing, accelerated the pattern of erosion on the plateaus and high grounds on the island, leaving an exposed hardpan and very little topsoil to promote vegetation growth. In addition, the island was left littered with thousands of UXO of almost every type used in warfare at the time. When the Title to the island was returned to the State of Hawai'i by the US Navy in 1994, they completed a partial clearance of UXO (Figure 3) in April 2004 (Parsons-UXB Clearance Project), after which the State gained full control of access to the island.

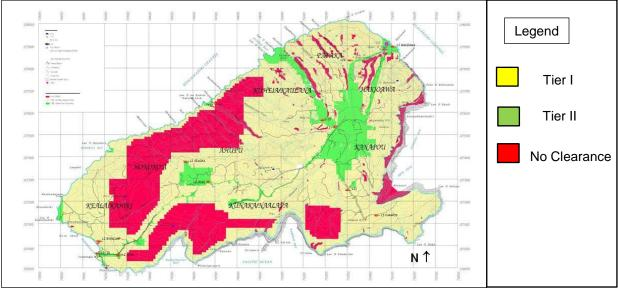


Figure 3 Final Clearance Map of Kaho'olawe

#### Protect Kahoʻolawe Ohana (PKO)

A crucial partner in implementing any effective biosecurity for Kaho'olawe is the PKO, an independent group working to re-establish the native Hawaiian cultural link with the island. The base on the northeastern side of the island in Hakioawa is used for monthly visits to the island for cultural purposes including utilizing volunteer groups for restoration purposes.

The PKO is the most important partner with the KIRC and has shown a good level of biosecurity in logistics and procedures leading up to and during an access (Pete McClelland Environmental Services, 2017). For example, all food was packaged in plastic bags shortly after purchase. For both the KIRC and the PKO, the transport of plant material does pose a significant risk which must be managed, and actions should include;

- Include all current biosecurity practices in this Biosecurity Plan
- Audit on the ground practices in this Biosecurity Plan
- Alter the practices and/or Biosecurity Plan so that they are consistent
- Share Knowledge and Experience through KIR Biosecurity Advisory Committee

#### KIRC Management Support

There is a high level of support at all levels in the KIRC management for biosecurity for Kaho'olawe (McClelland, 2017). This support generates compliance from KIRC and PKO personnel and makes biosecurity part of the organizational ethos.

#### Vectors and Pathways

Vectors are means of travel for an IAS to get to Kaho'olawe. Pathways are departure locations and entry points with biosecurity risks of IAS on Kaho'olawe. These pathway locations and their associated vectors are listed in Table 5.

Departure Location	Entry Poi	nt on
	Kaho'olawe	
Kahului Heliport, Pu'u Nene Airfield	LZ Base Camp	o, LZ Quail
	LZ-1	
Kihei Boat Ramp, Ma'alaea, Lahaina,	Honokanai'a,	Honokoʻa,
Kaunakakai, Kaneohe	Kuhe'eia,	Hakioawa,
	Kanapou	
Maui Nui (Maui, Moloka'i, Lana'i)	Kaho'olawe	
All of the above	All of the above	
All of the above	All of the above	
	Kahului Heliport, Pu'u Nene Airfield Kihei Boat Ramp, Ma'alaea, Lahaina, Kaunakakai, Kaneohe Maui Nui (Maui, Moloka'i, Lana'i) All of the above	Kahului Heliport, Pu'u Nene AirfieldKahoʻolaweKahului Heliport, Pu'u Nene AirfieldLZ Base Camp LZ-1Kihei Boat Ramp, Maʻalaea, Lahaina, Kaunakakai, KaneoheHonokanaiʻa, Kuheʻeia, KanapouMaui Nui (Maui, Molokaʻi, Lanaʻi)KahoʻolaweAll of the aboveAll of the above

Table 5 Vector, Departure Location and Entry Points on Kaho'olawe for IAS

If resources allow, all reasonable and manageable vectors and pathways will be covered by this Biosecurity Plan, and will be considered equally but not necessarily be given the same priority for resources, if the risks differ between them. Risk being defined as likelihood times impact.

Biosecurity risks from locations of departure (boat harbors and air fields) on Maui and entry points on Kaho'olawe are illustrated in Figure 4.

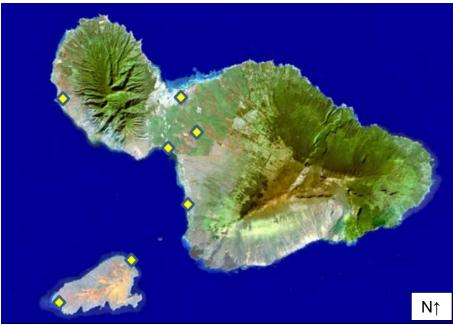


Figure 4 Biosecurity risks form Locations of Departure on Maui and Entry Points on Kaho'olawe

The island has two main entry points at Hakioawa with PKO and Honokanai'a with the KIRC. If Post-Border inspections in these entry points reveal an IAS, the Pre-Border and Border protocols on Maui (and other islands) were not successfully implemented. In case of an IAS introduction in either one of these entry points, the Post-Border protocols described in this Biosecurity Plan for Kaho'olawe should be implemented.

#### There are six (6) different methods for accessing Kaho'olawe.

- 1.) KIRC access via 'Ōhua
- 2.) KIRC Access via a different vessel (NOAA, Charter)
- 3.) PKO Access via charter vessels
- 4.) Helicopter access including supply
- 5.) Other vessels and groups including canoe clubs
- 6.) Larger vessels for Construction Projects involving a large amount of equipment and supplies.

Other vessels that transport personnel to and from Kaho'olawe include PKO vessels, catamarans from Lahaina and Ma'alaea, and occasionally, double hulled canoes (Figure 5) escort fishing boats and outrigger canoes from local Canoe Clubs.



Figure 5. Double-hulled canoes such as the Hokule'a will visit Honokanai'a bay for ceremony.

The transport of passengers, materials and supplies for cultural protocols and vegetation restoration presents a high risk that any rodents present on Maui (or source island) will eventually reach Kaho'olawe (Parkes, 2009). Due diligence from all parties is required to maintain a significant biosecurity barrier from rodents reaching Kaho'olawe. Only through education and engagement, introduced through volunteer orientations and pre-trip briefings, will ensure that rodents do not breach biosecurity measures and make it onto the island. In addition to volunteer briefings, a biosecurity tab was created on the KIRC website.

#### Kihei Boathouse Property

Acquired in 1999 for future use as an office/information center, Boathouse/storage facility, and native Hawaiian plant nursery (Executive Order No. 3963) an 8.2 acre parcel was used to build a Boathouse for the KIRC vessel Hakilo. It is now developing a Hale Ho'oulu Mea Kanu (Plant Nursery) and Kalamalama (Education center), in a "Building Bridges Between Kaho'olawe and Kihei" Project granted through the Kūkulu Ola (*Build Life*): Living Hawaiian Culture grant program from the Hawai'i Community Foundation and Hawai'i Tourism Authority, Atherton Family Foundation and Alu Like, Inc.'s Native Hawaiian Career and Technical Education Program. The Kihei Nursery is under development and may be providing native flora to Kaho'olawe. The Boathouse is the main point of departure and supports the operations of the current KIRC vessel 'Ōhua to transport materials and passengers to Kaho'olawe. Figure 6 illustrates the

approximate boundary of the 8.2 acre Kihei Boathouse property (and Kihei Boathouse and Nursery in Yellow) located at 2780 S. Kihei Rd., Kihei, HI 96753.



Figure 6 Eight acre Kihei Boathouse property and adjacent public boat ramp

Figure 7 illustrates the Kihei Boathouse and surrounding dry Kiawe (*P. pallida*) forest habitat.



Figure 7. Kihei Boathouse and surrounding urban habitat

Figure 8 illustrates clutter along the Boathouse fence line where rodenticide bait has consistent uptake. The discovery of Giant African Snails (*Achatina fulica*) also demonstrates that there is abundant cover and moisture in this area providing habitat for additional IAS.



Figure 8. Clutter along the Boathouse fence line

#### **Biosecurity Planning Concepts**

In order to be effective a Biosecurity Plan must be;

- Affordable
- Sustainable
- Effective
- Achievable
- Acceptable/Justifiable
- Enforceable
- Understandable
- Supportable

The Biosecurity Plan should be fully implemented with the available financial and personnel resources and remain logistically achievable within the available resources and time frames. The KIRC must be able to resource the establishment of the proposed on-going protocols and systems, and to purchase equipment and develop educational material. While it is not necessary all protocols and standards clearly stated in the Biosecurity Plan occur at one time, any proposed phase-in must also be appropriately audited and reviewed. If biosecurity measures are proving to be ineffective, the actions could target only higher risk species or specific vectors and pathways. The Biosecurity Plan should state what is able to be achieved and highlight any facets that will be implemented later if and when resources become available. This will allow auditing of the procedures that are supposed to be in place at the given time.

The objective and actions of the Biosecurity Plan should be supported by visitors, partners, and staff. In order for them to be fully engaged it should be readily understandable and clearly stated and disseminated in a thorough and timely manner. If the requirements of the Biosecurity Plan are too arduous and impractical to comply with,

and personnel do not become engaged and accept the necessity of the protocols, visitors on access and staff will circumvent the biosecurity process. Therefore, the Biosecurity Plan should be kept as simple as possible while still covering all the required detail. Once biosecurity protocols become established as standard practice and part of the management, the requirements may become more stringent.

Acceptance and support of the Biosecurity actions by personnel is one of the overall desired outcomes. However, it is highly likely that some individuals will not fully engage with what is required. Also, due to time constraints, biosecurity protocols may fail to be the priority they should be. Therefore, a Biosecurity Officer responsible for the implementation of the Biosecurity Plan will also have the ability to perform periodic checks of personal gear, equipment, off-highway vehicles, vessels, barges, helicopters, vectors and pathways. Examples of non-compliance should be used as an educational tool for the group and future orientations.

The Biosecurity Plan should have support and priority at all levels within the KIRC Staff and the Commission, especially at management level. Staff should feel like they have management support, so they will not be inclined to step up and make any hard decisions necessary to maintain the set standards for biosecurity, even if it is inconvenient or at a financial cost. If staff believes that set biosecurity standards are supported by management they will not be inclined to do what is easiest/cheapest possibly at the expense of biosecurity. In order to maintain the set biosecurity standards, it is quite possible that an access would need to be postponed, or at least containers of equipment and supply not taken to island delaying work programs. This has an operational/ financial cost but all personnel must see that cost as secondary to maintaining the standards.

This Biosecurity Plan provides background information that will assist with the various aspects of biosecurity, but does not record in detail the current level of biosecurity in place that is happening in the field regarding the biosecurity process undertaken by KIRC staff and the PKO. While the level of biosecurity are currently good (McClelland Environmental Services, 2017), and there is a high standard of biosecurity built into the normal operations of servicing the island, there will be opportunities to make improvements. The KIRC staff and the PKO need to always be aware of the impacts of IAS and consequently the importance of biosecurity to protect the island from additional IAS.

The first and most important step in improving biosecurity for Kaho'olawe is to document what actions are currently taking place. Documenting what is currently being done allows these processes to be standardized allowing for logistical differences between groups across all visitors and accesses and reviewed formally and informally to look for possible improvements as new opportunities, technology and resources are identified. It allows for on-going audits of the processes to ensure that the agreed standards are being followed.

All groups will be treated equally so no one feels like they are being singled out. The KIRC will lead by example and not be hypocritical by not following their rules. This Biosecurity Plan states here that "Everyone and Every Group Should Be Treated Equally" and what the KIRC is doing can be readily shown to all parties, partners and funders. The ability to enforce strict biosecurity (comprehensive inspection of all equipment and supplies) is limited so improving biosecurity requires education and engagement with acceptance from all visitors.

#### Hawaii Interagency Biosecurity Plan (HIBP) 2017-2027

The HIBP 2017-2027 addresses the most critical biosecurity gaps in the State and provides a coordinated, interagency path for actions to be taken by government agencies and partners. It increases support for local agriculture, protection for our environment, and safeguards for the health and lifestyle of Hawai'i's people. The HIBP was created for a stronger IAS policy, infrastructure and capacity by 2027. The Biosecurity Vision is for Hawai'i's people, visitors, economy, agriculture, and natural environment to be protected from the impacts of IAS. Achieving this will require hard work, policy development, and financial commitment (HIBP, 2016). Five (of the ten) highlights in the HIBP (2016) which are the keys to a successful Biosecurity Plan align with the KIR Plan and are as follows.

- Inspection facilities Well-lit secure containment area for inspection, quarantine, treatment, and pest destruction capabilities and refrigerated area for produce.
- Emergency response capacity Interagency Plans, protocols, and funding in place for timely and effective response to new pest incursions.
- Enhanced control of established pests Adequate field staff at HDOA, DLNR, DOH, and UH to control established IAS, improved laboratories to support effective biocontrol.
- Minimized interisland spread Increased staff and inspections for interisland goods, support to local farms and nurseries through certification programs and import substitution programs.
- Educated and engaged supportive community- Targeted outreach to different stakeholder groups to increase awareness through education and engagement in biosecurity programs.

Although Hawai'i is the most isolated archipelago in the world, IAS impact our local economy, environment, human health and our quality of life. In Hawai'i, \$378 million will be requested by the HDOA over a ten year time span for IAS (HIBP, 2016). Federal agencies such as the USDOA, US Customs and Border Protection and the USFWS play a key role in Hawai'i's biosecurity and they regulate foreign imports and provide technical and funding support to state and private landowners to manage IAS (HIBP, 2016). The USDA Animal and Plant Inspections Service, US Department of Homeland Security and Customs and Border Protection are responsible for intercepting pests from foreign points of origin.

From the executive summary of the HIBP, Red Fire Ants are predicted to cost Hawai'i \$211 million per year, and the Brown Tree Snake could cause upward of 2.14 billion per year in economic damages (HIBP, 2016). In 2001, the Hawaii legislature stated that the invasion of Hawai'i by IAS is the greatest threat to the economy, natural environment and health and lifestyle of the people (HIBP, 2016). Hawai'i's flora has one of the highest rates on endemism in the world, with an estimated 10,000 endemic species (HISC, 2015) and it's IAS problem is also the most severe of any state (HISC, 2004). The resulting uncontrolled population growth and spread causes economic or environmental problems (CISR, 2016). Governor Ige has a Sustainable Hawai'i Initiative (<u>http://governor.hawaii.gov/sustainable-hawaii-initiative/</u>) which includes strengthening our waters, land and food for Hawaii's communities and includes the HIBP.

#### Hawai'i Invasive Species Council (HISC)

Established in 2003 by the Hawai'i State Legislature, the Hawai'i Invasive Species Council (HISC) is a State interdepartmental collaboration that was formed in response to a Legislative Reference Bureau report (Ikuma et al., 2002). A Senate concurrent resolution (No.45 H.D.1, 2001) directed the Legislative Reference Bureau to conduct a study on policy recommendations and funding options for a comprehensive IAS protection and control program for the State of Hawai'i. Gaps were identified in IAS management statewide, exposing the risks to Hawai'i's Biodiversity (a measure of the variety of organisms present in different ecosystems). A highlight from the report states

"The alien invasive species problem in Hawaii is both serious and daunting. The damage that invasive species cause and may potentially cause affects the State's health and safety, as well as its economic and environmental well-being." Also "invasive species pose a constant and costly threat to Hawai'i's native ecosystems functions, biodiversity, watersheds, industries including tourism, agriculture, aguaculture, shipping, public health and the quality of life of residents and visitors" (http://dlnr.hawaii.gov/hisc/info/).

The HISC was authorized by Chapter 194, Hawai'i Revised Statutes (HRS-194) and was created to provide policy level direction, coordination, and planning among state departments, federal agencies. Also, to develop international and local initiatives for the control and eradication of harmful IAS infestations throughout the State, and for preventing the introduction of other IAS that may be potentially harmful.

The HISC is co-chaired by the Department of Land and Natural Resources (DLNR) and the Hawai'i Department of Agriculture (HDOA) and includes the members from the University of Hawai'i (UH), the Hawaiian Department of Business and Economic Development and Tourism (DBEDT), the Hawai'i Department of Health (DOH) and the Hawaii Department of Transportation (DOT). The HISC is composed of five working groups chaired by member agencies dealing with prevention, established pest management, public awareness, research and technology and natural resources. The HISC seeks to maintain a comprehensive overview of issues and supports state wide IAS prevention, early detection and control programs in the effort to provide a testing

ground for innovation in methods and capacity to address IAS which can be adopted permanently by other funded agencies.

In addition, the leaders of the following Departments and organizations are nonvoting participants in HISC meetings for interagency dialogue: State Senators and Representatives, Additional state agencies, County Mayors, Federal agency representatives from the US Departments of the Interior (US DOI), US Department of Agriculture (US DOA), and the US Department of Defense (US DOD). Hawai'i Ecosystems at Risk (HEAR, 2016) assists with identifying IAS for plants and animals in Hawai'i. Finally, the Coordinating Group on Alien Pest Species (CGAPS) is a statewide partnership of agencies and organizations working together to promote policy and procedural change to close the gaps in Hawai'i's biosecurity. The Vision statement from HISC's Strategic Plan for 2015-2020 protects Hawai'i's unique natural environment from the impact of IAS.

The HDOA which is the only agency with a mandated biosecurity program, and the DLNR which is empowered by the HIBP, are the two primary state agencies responsible for biosecurity, but received less than 0.4% and 1% respectively of the \$13.7 billion state operating budget in FY 16-17 (HIBP, 2016). State agencies such as the DOH and UH, as well as Federal agencies including the United States Department of Agriculture (USDOA) and the United State Fish and Wildlife Service (USFWS), also play a role in Hawai'i's biosecurity.

#### Cultural Protocols and Ceremonial Offerings

It is recommended that individuals thoroughly inspect and clean by hand all items to be transported to KIR and when feasible soaking/cleaning items in saltwater and/or freezing. All items for transport will be inspected by trained staff prior to entry into the transportation system and debarkation. Items which may pose an unacceptable risk of transporting pest to island will be refused transport.

Recommendations include thoroughly inspecting and cleaning by hand or soaking and cleaning in saltwater or, if appropriate, freezing. Any IAS observed must be removed from the item before transporting to island.

All plant matter (ti, ferns, banana, breadfruit, sweet potato, coconuts) must be inspected for any animals, invertebrates (especially ants), scale, moss or fungus that might be transported to island.

Chapter 6K Hawai'i Revised Statutes [§6K-3] states that, "The Kaho'olawe island reserve shall be used solely and exclusively for the following purposes; Preservation and practice of all rights customarily and traditionally exercised by Native Hawaiians for cultural, spiritual, and subsistence purposes". The KIRC has pledged to provide for the meaningful and safe use of Kaho'olawe for the purpose of the traditional and cultural practices of the Hawaiian people (KICC 1993, KIRC 1995). Several cultural ceremonies are performed annually on Kaho'olawe including Makahiki, the Rain Ceremony (Ka Holo

i ka lani) and monthly volunteer trips by both the KIRC and the PKO. It is imperative ceremonial offerings (ho'okupu) in Figure 9, as well as individual field gear are thoroughly inspected by PKO access leaders and/or KIRC staff for IAS before they are brought to Kaho'olawe.



Figure 9 Hoʻokupu on Kahoʻolawe

#### Kahoʻolawe Island Reserve (KIR) Biosecurity Advisory Committee

Managing IAS on Kaho'olawe involves prevention of pest establishment and controlling those already there (Broome, 2007). To establish protocols for the KIRC Biosecurity Plan, a KIR Biosecurity Advisory Committee has been formed to guide the document and established protocols, and ensure the one objective and three action items are met. The members name, title, and affiliation are as follows (Table 6).

KIR Biosecurity Advisory Committee			
Member Name	Title	Affiliation	Comments
Mike Nahoʻopiʻi	Executive Director	KIRC	
Paul Higashino	Natural Resource Specialist V	KIRC	Program Manager
James Bruch	Natural Resources Specialist III	KIRC	Restoration
Lyman L. Abbott	Natural Resources Specialist III	KIRC	Restoration
Dean Tokishi	Ocean Resource Specialist III	KIRC	Program Manager
Lopaka White	Natural Resources Specialist II	KIRC	Boat Captain
Grant Thompson	Kahoʻolawe Island Reserve Specialist III	KIRC	Boat Captain/Kihei Boathouse
TBD	Biosecurity Specialist	HISC/HDOA/DLNR	
TBD	Access Leaders	РКО	
TBD	Access Leaders	РКО	

 Table 6 Members of the KIR Biosecurity Advisory Committee

The first meeting of the KIR Biosecurity Advisory Committee took place in April, 2017. A biosecurity specialist from the HISC, HDOA or DLNR would be beneficial.

#### Biosecurity for Parsons-UXB Clearance Project (1998 - 2003)

Biosecurity measures during the Parsons UXB Clearance Project, for IAS vectors included inspecting personnel boots, socks, pants and hats. Prior to boarding aircraft, daily self-inspection as well as Natural Resource Specialists observing personnel foot gear and back packs occurred. Equipment, containers and transportation vehicles (helicopters) were also inspected. Large barge inspections took place on O'ahu and small barge inspections on Maui.

### III. CURRENT OPERATIONS

#### Volunteer Orientation and Biosecurity Protocols

The first step of anyone who accesses Kaho'olawe is the mandatory volunteer orientation which occurs before the trip. Access begins at the orientation. This occurs on the home island of the group or individual and covers expectations and behaviors of the volunteer while on Kaho'olawe. During orientation, volunteers are provided with details regarding their role in supporting KIR biosecurity standards. For IAS, this addresses **Prevention, Detection and Response** and includes pictures of key detrimental organisms that can severely impact the ecology of the island (Figure 10).



# **BIO-SECURITY**

The term "invasive species" is used in a variety of ways, but in Hawaii this term typically refers to species that are both:

1. harmful to the environment, economy, and/or human health, and

2. not native to Hawaii (i.e., species that were introduced by human assistance rather than by their own means of introduction).

Figure 10 A slide from the KIRC volunteer orientation presentation on Biosecurity

### KIRC and PKO Websites

Biosecurity standards are provided on the KIRC (<u>http://www.kahoolawe.hawaii.gov/home.php</u>) and PKO (<u>http://www.protectkahoolaweohana.org/</u>) websites. They are also available as needed for volunteers on arrival at the location of departure. The Biosecurity page stresses the importance of protecting the KIR from IAS using the three actions of **Prevention**,

**Detection** and **Response**. The PowerPoint presentation is available on the KIRC Website on the Biosecurity page.

#### **Biosecurity Signs**

A simplified 1 page KIR Biosecurity Sign (Appendix B) for the KIRC and PKO has been created to present a visual image in volunteer orientations at the Kihei Boathouse, where personnel congregate before the island access, and on Kaho'olawe as reminder of biosecurity protocols. They were designed to be conspicuous, and to remind people how to inspect their personal equipment before going to Kaho'olawe.

Biosecurity signage is posted at the KIRC Boathouse in Kihei (Figure 11).



Figure 11 KIR Biosecurity signage and information to address the objective and three actions

The concrete slab is a Biosecurity Checkpoint (Pre-loading/loading quarantine area) to inspect incoming materials to be stored at the Boathouse, and outgoing materials to Kaho'olawe. Volunteers and visitors place their bags and equipment on this slab for IAS **Detection** before it is loaded onto the KIRC vessel.

#### Protocol for the Prevention of IAS Introduction

In addition to the updated KIRC Biosecurity tab with information for visitors, volunteers and researchers at <u>http://kahoolawe.hawaii.gov/biosecurity.shtml</u> The KIRC website (<u>https://kahoolawe.hawaii.gov/</u>) lists the following information for Biosecurity Procedures;

"Control of introduced plants and animals and restoration of native plants and animals are principal goals of the KIRC to restore Kaho'olawe. New accidental entries to the island add to an already extensive list of alien species, resource management workers, with increased urgency, call for stricter control measures to prevent alien ingress (prevent introducing unwanted IAS) into natural areas. Every person is a possible vector (transmitter or carrier) of alien species. Taking preventative measures to hinder the introduction of alien invasive species to Kaho'olawe is crucial to preserving the native environment.

These measures include:

- Inspecting all clothing, gear, and equipment before coming to Kaho'olawe. Field pests include weed, seeds, and insects. Thoroughly clean footwear, socks, pant legs, jackets, rain gear, tools, packs, and other containers.
- Thoroughly wash and dry all swim clothes and gear. Dip snorkel and fins in a light bleach solution prior to your Kaho'olawe access. Invasive algae are just as dangerous as terrestrial weeds.
- Become acquainted with Hawai'i's invasive species, their status, and locales. Learn which are localized to your area and be alert for those established on other islands or natural areas.
- Keep localized infestations from becoming established on other islands or in other preserves. Avoid spreading pests from your home that your destination may not have, and vice versa, by inspecting and cleaning."

This information and a Quarantine Self-Check Sheet (Appendix C) guides the volunteer through a list of personal and cultural items to inspect for IAS before the trip. The form can be completed as the person packs their gear, and then signed. This will reinforce the observation of seeds (and other unwanted items) in their preparation, and make them accountable for their actions even if no further inspection takes place. The signed checklist could become a part of the overall access and volunteer registration process. Having all personnel, regardless of whether they are staff, regular visitors or volunteers complete the form reinforces the priority that everyone (KIRC and PKO, canoe clubs) is treated the same.

#### Land Based Biosecurity and Standard Operating Protocols

Land Based Biosecurity will implement the ED/RR approach using the three actions to achieve the objective. A quarantine self-check sheet will be made available to the staff and volunteers to fill out before a trip to island.

The transport of personnel and equipment to and from Kaho'olawe is performed by the KIRC vessel 'Ōhua (Figure 12). It is a 39 foot ALMAR® with twin Cummins diesel engines.



Figure 12. KIRC vessel 'Ōhua at Kihei Boathouse

#### **Recommended Actions**

The KIRC has identified priority target fauna and flora species (mongoose, rats, ants, Khaki weed, puncture vine) at the Kihei Boathouse property to be managed for quarantine and possible eradication.

The 'Ōhua is a primary vessel and vector (carrier of IAS) to Kaho'olawe, so it is imperative observant eyes support the action of **Prevention** and **Detection** of any IAS in cargo. <u>This is key</u>. When loading in the early morning hours, it is important to have bright lights in the Boathouse and on board to visually inspect the gear so that is free from any ants, insects or rodents. Sticky Traps should be collected and disposed of properly. Education for all personnel involved should be included as follow up once the IAS Quarantine Form is completed and updates made to this Biosecurity Plan as appropriate.

KIRC staff will thoroughly inspect and load equipment (stored in the Boathouse in plastic bins) onto the deck of the vessel and then transport to Kaho'olawe. All stored lumber (in the fore ground in Figure 12) must be inspected for IAS before loading onto the vessel for transport to Kaho'olawe. Ideally lumber should not be stored on the ground as ants can nest in the wood stack (Figure 13).



Figure 13. Ant nest in stored lumber at Kihei Boathouse

All cardboard and boxes sitting in or outside the Boathouse must be inspected for IAS before loading onto 'Ōhua. Also, reduced clutter, use of metal trash bins, control of water supplies and properly discarded food will help eliminate resources for rodents. It should be realized exclusion of IAS from property and storage units is never permanent and must be maintained on a continual basis (Hoddenbach, 2005). The 'Ōhua should not have anything hanging off the side of the vessel such as lines or webbing. Ladders should not be stored leaning against the vessel in which rats or mongoose could crawl up and into the holds. Rats have been known to be able to jump 4 feet high.

Using a "Rapid Response" approach, if there is a **Detection** of IAS, they need to be quarantined immediately in proper containment (glass jar, plastic vile). Figure 14 illustrates an inspection of bananas.



Figure 14. An example of inspecting supplies for IAS before departure to Kahoʻolawe

# IAS Rapid Response Kit

The IAS Rapid Response Kits will be on vessels, locations of departure and entry points to Kaho'olawe. This includes the 'Ōhua, the Kihei Boathouse and Honokanai'a Base Camp. The PKO will be provided with one kit for accesses to Hakioawa. IAS Rapid Response Kit Contents

The IAS Rapid Response Kits should consist of insecticides, sticky traps, collection jars and vials (Figure 15) and other appropriate equipment (aspirator) to capture and dispatch organisms. This will ensure a "Rapid Response" to Quarantine the IAS threat.



Figure 15. IAS Rapid Response Kit

Appropriately stocked and readily accessible kits will help improve Rapid Response to a variety of potential IAS.

# IAS Encounter Form

The IAS Encounter Form will be used to document the ED\RR (including Quarantine and Eradication) actions taken for dispatch and identification of the IAS. With **Response**, the date, time and location of the Quarantine action will be filled out on the IAS Encounter Form. Also take a picture of the organism, list what organisms were observed, disposition (captured, stored, escaped), number of organisms encountered, type of cargo/equipment it was associated with, and how encounter occurred (during inspection, loading, in transit). Other information such as who was involved should be documented if possible. If eradication of the IAS occurs on site (on a vessel, departure location or entry point), it should be accomplished with the IAS Rapid Response Kit. The IAS Encounter Form is available in Appendix D.

## Kihei Boathouse Rodent Control

To control rodents at the Kihei Boathouse, Contrac® all-weather Blox® rodenticide is currently used (Figure 16) and recorded in the Rodent Control Log (Appendix E).



Figure 16. Contrac® Blox® bait

The active ingredient is Bromadiolone 0.005% which is less toxic to non-target animals in primary and secondary poisoning Target pests: Norway rats (*R. norvegicus*), Roof rats (*R. rattus*).

Contrac® bait blocks are a multi-edged, single feeding Rat and Mouse bait. It is formulated with an optimal blend of food grade ingredients and low wax to yield a highly palatable, weatherable bait that is very attractive to rodents. The Blox® is placed in a tamper resistant Protecta® Bait station (Figure 17) to keep non-target animals such as dogs and cats from the bait.



Figure 17. Protecta® Rodenticide Bait Station

The number grams of bait maintained within bait stations will follow the manufactures recommendation on the product label. Stations will be placed at densities according to specifications from the manufacturer. To control for mice and rats permanent bait boxes are spaced out at roughly 25 meters apart including 2 inside the boathouse (Figure 18).



Figure 18. Location and numbers of labeled bait stations at Kihei Boathouse and Nursery

Boxes are kept stocked with 8-16 oz. of fresh bait in accordance with the "Contrac® Specimen Label". In addition, on Kaho'olawe bait boxes are located at the Honokanai'a and Hakioawa Base Camp to control seasonal rodent irruptions that impact sanitization of the base camps. Rodent stations are serviced in accordance with the "Contrac® Specimen Label" and recorded with a Rodent Control Log. If rodent activity is noted traps are also set out.

# Kihei Boathouse and Nursery Ant/Arthropod Control

Controlling the spread of invasive invertebrates is crucial and ants are notoriously difficult to control around structures. They can cause huge ecological damage when they are introduced to new locations (Vanderwoude, 2008). The KIRC is currently using the ant bait (Amdro®) and barrier (Talstar®). The ants present in the Kihei Nursery typically nest in clutter and utilize the growing medium for potted plants. Using a general insecticide may not always be available for the treatment of plants, field gear, supplies and equipment. Also, some pests may not be affected by the general treatment. Therefore, to minimize the risk of incursions, the KIRC is using the comprehensive and adaptive strategy of the ED/RR approach.

# Ant Bait Treatments for the Kihei Boathouse

Several ant bait treatment products are available and have been tested by the Hawai'i Ant Group (Table 7) with the Pacific Cooperative Studies Unit of the University of Hawai'i.

	Name	Description	Comment
1	<sup>1</sup> Amdro®	Ant Bait, Consistently	Very popular
		Effective	
2	Probait®	Consistent Performer	Similar to Amdro®
3	<sup>1</sup> Maxforce Complete®	Extremely Effective	Expensive
4	Extinguish Plus®	Not as Effective	Moderately attractive
5	Advion Fire Ant Bait®	Professional Use Only	Inconsistent Results
6	<sup>1</sup> Tango®	Concentrate	Forms a gel
7	<sup>1</sup> Talstar®	Barrier Protection	Requires a sprayer

Table 7 Types of Ant Baits

<sup>1</sup> Recommended Use at Kihei Boathouse and Nursery.

The Hawai'i Ant Group was formed to develop a better understanding of ants and their impacts in Hawai'i as well as facilitate and exchange of information, monitor and report new introductions and increase public awareness. Amdro®, MaxForce Complete®, Tango® and Talstar® may all be used at the Kihei Boathouse. Appendix F lists the proper techniques and precautions for using the Amdro® bait. Dry days are better than wet ones to apply bait. It is important to treat the entire property and systematically apply the bait to each section. It is also very important to apply bait treatments 2 weeks before barrier treatments. Ant species recorded in Hawai'i and Kaho'olawe are listed in Appendix G.

Two methods are used at the Kihei Boathouse and Nursery for ant/arthropod control. Bait treatments and barrier treatments.

## Bait Treatments

Insect baits are very different from contact sprays or liquids. Baits have a lower toxicity so that they don't kill the insect outright, and they are disguised as attractive food, encouraging the worker to share the pesticide with the rest of the colony, including queens and developing larvae. There are two different types of action for the recommended Little Fire Ant products: *toxicant* and *growth regulation*. While both bait treatment and barrier treatment may be applied with a spreader, it is important to have two labeled spreaders to keep them separate.

#### Barrier Treatments

Ant barrier treatments are insecticides that are sprayed or sprinkled around areas where ants are to be excluded. They should not be mixed with bait treatments and should be applied to wet soil or when rain is expected, making a wide band 3 - 6 feet wide. Granular barrier treatments are easiest to apply because there is no mixing required. It is important to apply the barrier treatment two weeks after the bait treatment so the ants taking the bait poison back to the colony will not be killed. Any ants that come into contact with the chemical will die. Barrier treatments usually have a residual activity and can be effective for months. Figure 19 illustrates the area in the Kihei

Boathouse and Nursery for ant and other insect pests barrier protection using 1% Talstar P (Bifenthrin) in water. Usage is recorded in the Pesticide Use Log (Appendix H).



Figure 19. Granular Bait Treatment (orange) and Ant barrier treatment (blue) at the Kihei Boathouse and Nursery.

## Co-operative Agricultural Pest Survey (CAPS)

The CAPS are performed in cooperation with the USDA Animal and Plant Health Inspection Service (APHIS), to detect high risk pests before they have a chance to cause significant damage. This ensures that new introductions of harmful plant pests and diseases are detected as soon as possible. In January, June, September and December of 2016, four CAPS were completed at the Kihei Boathouse and Nursery primarily to detect the presence of Little Fire Ant. The Little Fire Ant is a common ant species located throughout northern and central South America, the West Indies, the Mexico Southeastern United warmer portions of and the States The CAPS procedures for conducting standardized (http://entnemdept.ufl.edu). surveillance and monitoring for exotic ants (and Little Fire Ant) at Hawaiian Points of Entry are as follows;

- Targets are Little Fire Ant and Red Imported Fire Ants (*Solenopsis invicta*) not yet in Hawai'i, and other invasive ant species.
- Surveillance of ants is accomplished by placing vials (Biolab® 60cc) baited with attractive food items in a grid pattern over the entire area to be surveyed, and collecting the vials after 30-60 minutes exposure.
- While baits are in the field, any ants foraging nearby will be attracted to the baits and these can be sealed inside the vials and identified in the laboratory.
- Procedures that specifically target Little Fire Ants or Red Imported Fire Ants for delimiting, monitoring and general surveillance are different.

For follow up surveys, work out the area to cover and obtain a map or aerial image of the site. Plan to do the survey every three months during clear weather when rain is not expected. Each team should be made up of three (3) people and one team should be able to place and collect around 200-400 vials in a day. When preparing baits, make approximately 100 per person working in the survey. Different ants are attracted to different food types so a mixture of bait types is used. It is best to make only enough bait for a days' work. This way the baits will be fresh and attractive to ants (ants are not interested in old baits). If possible, make them up the day before and store in a refrigerator overnight. Two types of bait (protein and sugar) are made and laid out in alternate fashion in the field. Use vials with different colors for each bait type and keep in separate bags. When placing the vials, keep in the shade if possible, pointed away from the prevailing wind, and angle downward to keep any potential rainwater out. If it begins to rain, it is good to collect the vials already out. Protein balls contain a smear of peanut butter on the inner side of the bait container and a small cube of luncheon meat inside the vial. The sugar baits contain a smear of light colored jelly or jam (no seeds, lumps or rinds) on the inner side of each bait container.

The aim of the survey is to thoroughly sample the ants at the site. This is done by placing baits approximately spaced in a grid pattern appropriate for each survey type. For example sections that are concrete or asphalt (bitumen) do not need to be sampled. Potential ant habitats are listed in Table 8 and it is important that all these are sampled.

	Potential Habitat for Ants		
	Location Comments		
_		visual inspection and bait at	
1	Tree Trunks	base if appropriate	
2	Flowers		
3	Shrubs and poles		
4	4 Building edges and foundations		
5	5 Concrete slab edges		
6	Cracked concrete		
7	Disturbed sites		
8	B Drains and culverts		
9	Electrical generators and fittings		
10	Exposed rocks		

	Potential Habitat for Ants		
	Location	Comments	
11	Fence palings		
12	Grass areas		
13	Verges		
14	Hot water pipes and heaters		
15	Isolated weeds		
16	Logs		
17	Loose gravel		
18	Low vegetation Including grass		
19	Plant pot bases		
20			
21			
22	2 Shiny surfaces		
23	Soil		
24	1 Tree crotches and hollows		
25	Vertical Surfaces		
26	Weed and plant re-growth		
27	Wooden Structures		
28	Underneath stones or concrete rubble		

Table 8 Potential habitat for ants for CAPS

# Ant Taxa Observed at Kihei Boathouse and Nursery

Table 9 lists the eight (8) ant taxa found during the four 2016 surveys at the Kihei Boathouse and Nursery in accordance with CAPS protocols.

	Kihei Boathouse - June 15, 2016 Present on Kaho'olawe 2016		
	Таха	Yes No	RISK (PIA)
1	Anoplolepis gracilipes	Х	Medium
2	Brachymyrmex obscurior	X	NA
3	Cardiocondyla obscurior	X	Low
4	Camponotus variegatus	Х	TBD
5	Monomorium bicolor (destructor)	Х	Medium
6	Ochetellus glaber	Х	Low
7	Paratrechina longicornis	Х	High
8	Tetramorium simillimum	X	Medium
9	Pheidole megacephala	Х	Medium

Table 9 Ant taxa found at Kihei Boathouse and Nursery during 4 CAPS in 2016

#### Kaho'olawe Island Reserve Biosecurity Plan

Also listed is whether or not it has been observed on Kaho'olawe and the Pacific Invasive Ant (PIA) Risk Assessment. This information serves as a baseline of ants present in 2016. If follow up surveys detect a new ant species, the baseline data will improve Pre-Border Biosecurity for Kaho'olawe. Starr Environmental has been assisting the KIRC staff acquiring the data with ant identification on Kaho'olawe and at the Kihei Boathouse property.

The Carpenter ant (*C. variegatus*) was not initially observed at the Kihei Boathouse property during the surveys, although it was then observed April 15, 2016 and collected April 22, 2016. This may be due to the nocturnal behavior of this particular ant species. Figure 20 illustrates the locations of the sweet and protein baits during the CAPS.



Figure 20. CAPS stations at the Kihei Boathouse and Nursery (Protein and Sweet Baits).

# IAS Plant Control at the Kihei Property

Table 10 lists fifty (50) botanical species observed at or near the Kihei property in January, 2016.

Таха	Таха	
Abutilon incanum	Ipomoea pes-caprae ssp brasiliensis	
Abutilon menziesii (E)	Jacquemontia ovalifolia	
Alocasia sp.	Leucaena leucocephala	
Aloe vera	Macroptilium lathyroides	
Alternanthera pungens	Malvastrum coromandelianum	
Amaranthus spinosus	Merremia aegyptia	
Bonamia menziesii (E)	Musa x paradisiaca	
Bothriochloa pertusa	Panandus tectorius	
Cenchrus ciliaris	Panicum maximum (Megathyrsus maximus)	
Chloris barbata	Paspalum conjugatum	
Cordyline fruticosa	Pluchea indica	
Cynodon dacytlon	Prosopis pallida	
Cyperus sp.	Ricinus communis	
Desmanthus pernambucanus	Samanea saman	
Digitaria insularis	Schefflera actinophylla	
Dodonaea viscosa	Sida fallax	
Eluesine indica	Sporobolus africanus	
Erigeron bonariensis	Synedrella nodifolia	
Euphorbia hirta	Tribulus terrestris	
Ficus sp.	Tridax procumbens	
Gossypium tomentosum	Trifolium sp.	
Heliotropium curvassavicum	Verbesina encelioides	
Hibiscus clayii	Vitex rotundifolia	
Indigofera spicata	Waltheria indica	
Indigofera suffruticosa	Washingtonia robusta	

Table 10 Botanical Survey of Kihei Boathouse Property, January 2016 E = Federally Endangered

Priority target species are highlighted in yellow. Also observed in 2017 on the Kihei Boathouse property was a Shower Tree (*Cassia sp.*), Lions tail (*Leonotis leonurus*) and obscure Morning Glory (*Ipomoea obscura*).

Since 2015, Puncture Vine (*Tribulus terrestris*) and Khaki Weed (*Alternanthera pungens*) have been manually removed from the Kihei Boathouse and Nursery or treated with herbicide. These have been designated as **Priority Target Species** for eradication by the KIRC. They continue to be monitored and removed when observed to prevent an IAS introduction to Kaho'olawe. Puncture vine became a pest problem at the Boathouse area in the first half of 2016 (Figure 21).



Figure 21. Seed (nutlet) and flower of Puncture Vine (*T. terrestris*)

Puncture Vine was treated with RoundUp® (2% in water), collected and bagged. However, the seeds are viable for years and both Puncture Vine and Khaki Weed need to be managed on the property area for an extended time. **Priority Target Species** need to be reevaluated by the KIR Biosecurity Advisory Committee on an annual basis.

## Kahoʻolawe Island Reserve (KIR)

Protocols for Ocean Based Biosecurity will be strictly enforced to prevent the spread of unwanted algae in the shallow water benthic habitat of Zones A and B in the KIR (Figure 22).

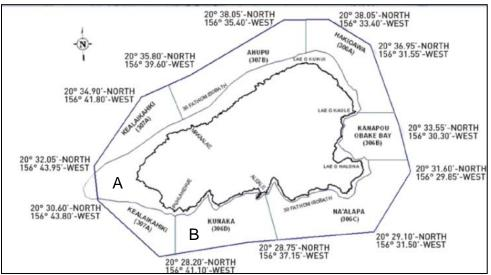


Figure 22. Boundaries of Zone A and B in the KIR

The KIR (defined as the submerged lands and waters within two nautical miles of the island) is divided into two zones; Zones A and B.

**Zone A:** Includes the island of Kaho'olawe and all the submerged lands and waters between the shoreline of Kaho'olawe and the 30-fathom (180 ft.) depth which surrounds Kaho'olawe (HAR13-261). Unauthorized entry into Zone A is prohibited at all times except in case of emergency.

Kaho'olawe Island Reserve Biosecurity Plan

**Zone B:** All waters and submerged lands between the 30-fathom (180 ft.) depth surrounding Kaho'olawe and two nautical miles from the shoreline of the island. Unauthorized entry into Zone B is prohibited at all times except for trolling as authorized by KIRC on the days stipulated by the Permitted Trolling Schedule or in case of emergency. Trollers must remain underway, making way at all times while in Zone B.

## Standard Operating Protocols for the Transportation of Plants into the KIR

#### Plant Nurseries on Maui

KIRC has had a standard for IAS in place when ordering and receiving plants since 1998, and they are to be free of nematodes, slugs, ants, and other insects. All plants will be grown on either raised benches, weed cloth or plastics covered ground, cement slab or in a certified nursery. Plants will be grown in a sterile medium. No compost will be used that contains sewage sludge. Upon delivery, all plants will be free of IAS, fungal or other diseases, and any other type of organism that may be harmful to the restoration efforts on Kaho'olawe. If the shipment does not meet these standards, the plants will be rejected and placed in a quarantined area. Once notified it is the responsibility of the vendor to remove the plants from the Kihei Boathouse designated quarantined area within 24 hours.

<u>All plants</u> will be inspected at the Kihei Boathouse for IAS by the KIRC personnel prior to shipment to island. Grasses, shrubs and trees should be delivered to the boathouse as close to the access as possible (the day before) to minimize the risk of IAS. Plants in containers will be checked again just before loading onto the vessel and all plants should be visually inspected before they are loaded. Once plants are cleared they will be signed off with a date and time, 24 hours or less before the vessel leaves for Kaho'olawe.

Nurseries and Farms supplying plants to the Kihei Boathouse property need to be a registered facility with the KIRC and acknowledge they will deliver IAS free material in agreement with the KIRC plant protocols (Appendix I) in this Biosecurity Plan. Also, they will provide a docket of the common plant name, taxa (*Genus species*) and variety if known, and location the plant is from.

Ho'olawa Farms in Haiku specializes in Hawai'i's endemic and indigenous plants and supply over 100 species for landscaping and ecological restoration. Maui Nui Botanical Gardens in Kahului is dedicated to the protection of Maui Nui's rich native plants and cultural heritage. Finally, Native Nursery, LLC in Kula is committed to providing the highest quality plant material for statewide reforestation. Plant materials from these nurseries on Maui will be visually inspected at the Nursery and before packing and shipping to Kaho'olawe. Three potential sources of IAS will be from these Nursery facilities. The KIRC restoration department has given these three Nursery facilities the protocols for the condition of the plant deliveries. Kaho'olawe Island Reserve Biosecurity Plan

The horticultural industry is a vector of alien snails and slugs in Hawai'i. An Amber snail (*Succinea tenella*) was found during a survey on plants destined for the Kaho'olawe restoration effort (Robert H. Cowie, University of Hawai'i, Personal Communication, November, 2017). Cowie (et al., 2008) stated limited quarantine measures for small species of snails have not prevented their inadvertent spread and predation and extinction of Pacific and other island snail species is suspected by Rosy Wolf Snail (*Euglandina rosea*).

#### Transportation of Cultural Material

KIRC and PKO entry points present one of the greatest biosecurity risks identified. The transport of cultural plant material, including banana stumps (with soil), ti leaves, fern and forest materials for lei to Kaho'olawe for ceremonial purposes has the high potential to introduce everything from seeds and invertebrates to geckos and rodents. It is important to establish a Pre-Border process that will minimize this risk. This can include immersion of materials in salt water or treatment with an insecticide (pyrethroids).

Rooted plants in soil present a major risk for both invertebrates and pathogens. Therefore, no soil is allowed for transport and plants. If needed, plants can be re-potted with a sterile soil (Perlite) at the Kihei Nursery prior to their transport to island.

#### Integrated Pest Management

Integrated Pest Management (IPM) is a strategy that prevents pest damage with minimum adverse impact on human health (MDAR, 2010) and refers to diseases, insects, mites, slugs, snails, nematodes and weeds. In the IPM approach, the grower uses their knowledge of pest biology to take actions that reduce pest establishment and increases in populations. IPM uses monitoring techniques and combinations of biological, mechanical, chemical, environmental and physical control. Pesticides are utilized only if monitoring stipulates they are needed. If pesticides are chosen, they are applied that avoids disrupting other IPM methods.

Limit the amount of pesticides stored. The storage area should be properly labeled with signs that say "Pesticide Storage Area". A list of product being stored should be posted on the outside of the storage facility. A shelf life for pesticides longer than two years is unpredictable, so pesticides can be labeled with the date purchased. Containers should be kept off the ground to prevent the accumulation of water in or under the containers. Separation of pesticides by hazard and function is essential. Flammable product should be stored separately in a fire proof cabinet away from non-flammable materials, dry pesticides should be stored away from wet. Fungicides, herbicides and insecticides should be stored in separate locations of the storage area to prevent cross contamination and accidental misuse. Safety is the key element in pesticide storage. Accidents involving pesticide spills or leakages have serious health and environmental consequences. It is important the storage facility be locked and access limited only to those personnel who are properly trained in the use of pesticides.

"To protect seeds and cuttings from pests the area should be closed in with secure shade cloth walls (or stainless steel screen mesh). It helps to have the entire propagation area closed. Native plants do not respond well to harsh insecticides, use botanical insecticides as much as possible. The most damaging pests to cultivated native Hawaiian plants are the introduced insects, aphids, mealybugs, mites, scale, thrips (DLNR, 2013), whiteflies, nematodes and ants. The new growth is for sucking insects. They produce honeydew, which in turn is harvested by ants to feed their nest mates. Keeping a consistent and regular application regime is important part of keeping the pests under control" (Lilleeng-Rosenberger, 2005).

#### Kihei Nursery

The Kihei Nursery is a State of Hawai'i run facility and therefore needs to be managed according to State of Hawai'i and US Federal regulations and pesticide storage and ant bait and barrier protocols are required. The US EPA Workers Protection Standard and the Federal Insecticide, Fungicide and Rodenticide Act (FIFRA) apply (Appendix J). Strict biosecurity will be implemented according to this Biosecurity Plan and the Kihei Nursery Facility Manager will keep it on site for all personnel working at the Kihei Nursery to read.

Construction began on the Kihei Nursery in 2016, and will need constant monitoring for any IAS that may become established during propagation of native plants. A separate document entitled "KIRC Kihei Nursery Management Plan", has been developed and discusses in detail how to safely administer and store pesticides, and prevent IAS from entering the KIR. Some of the Kihei Nursery protocol information is presented here. The Kihei Nursery (Figure 23) is currently being used for propagation of plants around the Kihei Boathouse property and for training staff, interns and volunteers until biosecure SOP's are in place.



Figure 23. Work Area and Tables at the Kihei Nursery in 2017

The Sunshine Mix #4 (right) attracts ants when opened and will be placed into garbage cans and sealed with a secure lid. Weed cloth will be laid down beneath the plant tables (Figure 24) and potted plants moved up and off the ground. Hoses should not be left lying on the ground.



Figure 24. Weed cloth beneath coarse gravel under Kihei Nursery tables

Management of pest ants in the Kihei Nursery will reference Vanderwoude (2008) when they are observed. Vanderwoude identifies three ways ants can enter a plant nursery system, 1.) Purchase of infested plants, 2.) Potting media or other items, ants traveling on cars and trucks driven by staff and personnel and 3.) Ants spreading from a neighboring property. To protect plant stock two products may be utilized. Sevin® is a soil drench and foliar spray. It provides short term control provided the foliage and medium is thoroughly treated. Talstar Pro® is used at 1 oz. per gallon of water and can be used pot drench or for barrier treatments. Standard procedure is to always were PPE and also be sure other personnel are kept away from the sprayed plants until they are dry.

## Ocean Based Biosecurity

Ocean Based Biosecurity will implement the three actions (**Prevention, Detection and Response**) to achieve the objective of keeping IAS from reaching the KIR. Individual boat operators are responsible for implementing the biosecurity protocols presented in this Biosecurity Plan.

Furthermore from section 7 of the KIRC form for Permitted Trolling in Zone B, it now states; *Prevention of Invasive Alien Species (IAS). The permittee will be held accountable to prevent any invasive alien species, plant or animal (i.e. invasive algae,* 

# barnacles, etc.) into the Reserve in regard to the marine environment. It is the responsibility of the vessel operator to ensure vessel hulls are free of any IAS.

## Virkron® for Hull Fouling and Anchors

The most common pathway for the introduction of non-native marine species is from hull biofouling (HIBP, 2016). Virkron® Aquatic (hydrogen peroxide) is highly effective against many strains of virus, bacteria, and fungi and also fish pathogens. It should be used in conjunction with hot water (>40°C) for hulls and anchors. Wear a face shield and chemical splash goggles to avoid contact to face when spraying the mixture. Applicator should wear a Tyvek style full body suit. Also, a dust mask should be worn when handling the powder form. It is available from Western Chemical (800) 283-5292. Figure 25 illustrates personnel from NOAA pressure washing the hull of their vessel (Kohola).



Figure 25. Pressure washing hull of NOAA vessel

Vessel biofouling is the attachment of organisms to wetted areas of a ship or boat, usually below the waterline; this can include the hull, propeller, bilge keel, keel coolers, thruster, inlet gratings, anodes, sea chests. The DLNR has a web site under Aquatic Invasive Species for additional information for ballast water and biofouling (http://dlnr.hawaii.gov/ais/ballastwaterbiofouling/biofouling/).

# <u>Dive Gear</u>

All skin diving and scuba gear needs to be inspected and disinfected before using in Kaho'olawe waters. The process should be disseminated to personnel before coming to island as sometimes tabi's, fins and masks are needed to swim into the beach at Honokanai'a during large surf. Wipes with ammonium chloride (Clorox® or Lysol®) should be used to clean and remove any organic matter and all dear should be soaked in a 3-10% solution of Clorox® for a minimum 10 minutes. They should be rinsed with fresh water and hung to dry. Any scientific equipment used to study the ocean environment needs to be clear of any foreign organisms before using in the KIR including dive bags, spears, measuring tapes, and camera housings.

## Personal Gear

Another weak link in biosecurity for all groups is personal gear for both the staff and volunteers. While the KIRC and PKO procedures to reduce the risk of IAS via the supply pathway are in place, more attention needs to be given to personal gear. Levels of inspection may include every item and bag, but this is sometimes impractical. Therefore, greater ownership has to be put onto the individual staff member and volunteer, to eliminate the IAS pathway on personal gear (boots, backpacks, clothing, fins and snorkel gear). This involves simple procedures everyone can follow, and reminding people as early as possible what is expected, so that biosecurity procedures become a normal part of the access of Kaho'olawe. A quarantine self-check sheet is available in Appendix C.

## Early Morning Inspection Conditions

Managing and ensuring all equipment is clean in the early morning hours in the dark is problematic, but reinforcing the need to clean and inspect all gear is an important first step. New bright LED lights at the boathouse have been installed (with a spotlight pointed onto the deck of 'Ōhua) so that loading the vessel in the hours before sunrise can still detect an IAS. Personnel dropped off at the Kihei Boat Ramp early in the morning of an access should place their gear on asphalt or cement and not on the far side near bushes growing below the boat wash area.

Canoe club members coming from Maui must be sure to inspect their gear carefully so they are not bringing IAS with them as they pack up their tents, sleeping bags and campsites before they launch for Kaho'olawe.

## Contractor Specific Biosecurity

Biosecurity is essential to ensure that pest incursions to Kaho'olawe are prevented. If and when they do occur, they must be managed appropriately and in a timely manner. While this Biosecurity Plan may not effectively manage and target all the aspects of a specific project, a Sub-Plan may address future non-standard operations specific to Independent Contractors. In the event that an island access will need a separate Sub-Plan to address the needs of a separate project, it can define the concerns related to that operation. Sub-Plans should be drafted before the contract is authorized and completed in conjunction with the contractor to ensure it is practical and achievable. The Sub-Plan can be generated to include how biosecurity affects the group and what they have to do to meet the standards set in place.

# Capital Improvement Project (CIP)

A major refurbishment of the Base Camp including the installation of a solar power system is planned for 2017/2018 which will involve the transport of a large amount of equipment, supplies and additional personnel. Short of producing a separate biosecurity sub-plan for this CIP project, all personnel should be well briefed on the biosecurity protocols expected to be implemented during this CIP project on Kaho'olawe.

## Ala Loa Construction

The Ala Loa is a coastal trail that will eventually circumnavigate the entire shoreline area of Kaho'olawe for cultural practices. Since 2003, several miles have been built from Honukanaenae to Lae o Paki and from Hakioawa to Kuhe'eia. Chainsaws, mechanical loppers and any other equipment brought in from Maui (or other islands) need to be inspected and completely cleaned of debris and sediment before bringing them to Kaho'olawe to work on the Ala Loa. If not addressed, seeds from IAS can remain imbedded in the equipment, and become established on Kaho'olawe from a different island. Biosecurity protocols apply to all other supplies that accompany cultural personnel and individuals and need to be thoroughly inspected.

# IV IAS PRESENT ON KAHO'OLAWE

#### Kahoʻolawe Botanical Surveys and Results

Several botanical surveys have occurred in the past on Kaho'olawe (US Navy 1979, DOFAW 1980, Gon and Chun 1992, Herbst et al., 1994, the Parsons-UXB Clearance Project from 1998 to 2004, and visiting botanists). In addition, four (4) botanical surveys were performed on Kaho'olawe in December, 2015 to update previous inventory and are listed in Appendix K. HPWRA scores will serve as baseline data for future IAS introductions, not only in these four primary points of entry (Base Camp, LZ Quail, LZ1, Hakioawa), but also potentially for all of Kaho'olawe.

Moodley et al., (2014) state the outcome of alien plant introductions is often considered invasive or non-invasive. Table 11 lists twenty three (23) site specific IAS present on Kaho'olawe with Hawai'i Pacific Weed Risk Assessment (HPWRA) Scores (HPWRA, 2016). Higher number is a higher risk.

Entry	Family	Таха	Common Name	HPWRA Score	RISK Status
1	Verbenaceae	Lantana camara	Lantana (wild type)	32	High
2	Poaceae	<sup>1</sup> Cenchrus setaceum	Fountain grass	26	High
3	Poaceae	Cynodon dactylon	Bermuda grass	22	High
4	Asteraceae	Verbesina encelioides	Golden crown-beard	21	High
5	Poaceae	Digitaria insularis	Sour grass	20	High
6	Poaceae	Chloris barbata	Swollen fingergrass	20	High
7	Poaceae	Cenchrus ciliaris	Buffelgrass, Laredo buffelgrass	19	High
8	Fabaceae	Prosopis sp.	Mesquite (Kiawe)	19	High
9	Poaceae	Panicum maximum	Guinea grass	17	High
10	Fabaceae	Neonotonia wightii	Glycine, perennial soybean	16	High
11	Fabaceae	Acacia mearnsii	Black wattle	15	High
12	Fabaceae	Leucaena leucocephala	Leucaena (Koa Haole)	15	High
13	Solanaceae	Nicotiana glauca	Tree tobacco	15	High
14	Fabaceae	Vachellia farnesiana	Sweet acacia, Klu	14	High
15	Asteraceae	Heterotheca grandiflora	Telegraph weed	14	High
16	Poaceae	Tragus berteronianus	African bur grass, small carrot seed grass	13	High
17	Amaranthaceae	Atriplex semibaccata	Australian saltbush	13	High
18	Asparagaceae	Agave americana	American century plant	12	High
19	Fabaceae	Acacia confusa	Formosan koa	10	High
20	Bataceae	Batis maritima	Pickleweed, saltwort	9	High
21	Asteraceae	Zinnia peruviana	Field zinnia, wild zinnia	5	Evaluate
22	Proteaceae	Grevillea robusta	Silk oak	5	Evaluate
23	Myrtaceae	Eucalyptus robusta	Swamp mahogany	3	Low

Table 11 IAS present on Kaho'olawe

<sup>1</sup>Syn. *Pennisetum setaceum* (Chemiquay et al., 2010)

## IAS Observed on the Four Botanical Surveys

Using the HPWRA scoring order in Table 11, some of the IAS flora that were observed in the four botanical surveys are discussed: (32) Lantana (L. camara) only grows as a shrub less than 1m due to low precipitation levels and does not present the problem on Kaho'olawe it does on other wetter islands. (19) Buffel grass (C. ciliaris) was introduced in 1970's (KIRC, 1998) and is an African grass tolerant and adapted to fire and is also allelopathic. (19) Kiawe (P. pallida) introduced in 1918 (KICC, 1993) is nearly ubiquitous on the island and responds to cutting (chainsaw) the stump down to ground level and treating with Garlon. It is a phreatophyte (a deep-rooted plant that obtains a significant portion of the water that it needs from the phreatic zone of saturation) and competes for water resources with other surrounding vegetation. (16) Glycine (N. wightii) is present in the wetter areas of Pu'u Moa'ulanui and becomes dense after heavy rains. It has been a trip hazard for fire crew operations around LZ-1. (15) Koa Haole (L. leucocephala) is dense in some locations but is restricted to certain areas on Kaho'olawe. There is a consistent seed source that keeps it established. Treatment with Garlon after cutting is not as effective as manually pulling the plant out of the ground. (14) Klu or sweet acacia (Vachellia farnesiana) is spreading in range and poses a threat with large sharp thorns and should be monitored for control (13) Australian Salt Bush (A. semibaccata) was introduced in the 1918 (KICC, 1993) and serves as an erosion control mat in the hardpan areas of Kaho'olawe. (3) Eucalyptus (Eucalyptus sp.) trees also introduced in 1918 (KICC, 1993) occur below the northern face of Pu'u Moa'ulaiki on Kaho'olawe and formed an extensive grove of trees but has recently gone through a die back.

Other notable IAS not found on the four botanical surveys, but which occur on Kaho'olawe are discussed here: Fireweed (*Senecio madagascariensis*) has become established on Kaho'olawe, as has the biocontrol moth (*Secusio extensa*) for it. Observed in 1980, (10) Formosan koa (*A. confusa*) grows near the 1 acre rain catchment and has been periodically cut and treated but keeps persisting. Observed in 1992, Russian thistle (*Salsola tragus*) occurs along portions of the K1 road corridor and has been treated with Garlon in the past. Iron wood (*Casuarina equisetifolia*) grows in the windbreaks established in the 1970's and 1980's in the upper elevations of the island. Some of the population has been girdled and treated with Garlon. Observed in 1980 and 1992 surveys, Sisal (*Agave sisalana*) and Mauritius hemp (*Furcurea foetida*) occur in a few locations on Kaho'olawe and should be treated. Finally, (15) Black Wattle (*A. mearnsii*), (5) Silk Oak (*G. robusta*) and Banyan (*Ficus microcarpa*), have all been observed on Kaho'olawe and should be treated when found. Flora previously recorded on Kaho'olawe is in Appendix L.

Since the removal of goats (*C. hirca*) in 1993, significant amount vegetation has come back naturally in the summit area of Pu'u Moa'ulanui (Personal Communication, Paul Higashino, Natural Resources Specialist V, KIRC). While some of these plants are native species, some of the taxa are IAS, such as glycine (*N. wightii*) and koa haole (*L. leucocephala*). Management of koa haole is ongoing but will take generations to manage and completely eradicate. On the barren landscape, the koa haole is

preventing erosion, fixing nitrogen and should be replaced with a native plant if it is removed from an area.

Initially observed at Lua 'O Kealialalo in 1996, it is possible fountain grass came into the area as early as 1992. Identified as a priority threat, only a small population was known until surveys were initiated by the HISC grant. Approximately five hundred fountain grass (*C. setaceum*) plants have been treated in 209 acres in Lua 'O Kealialalo from October, 2015 through December 2016, including 207 mature plants (Figure 26).

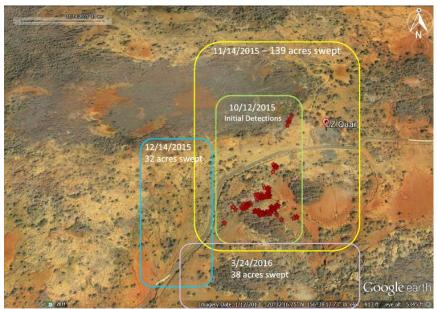


Figure 26. Location of recent Fountain grass control at Lua 'O Kealialalo

Fountain grass surveys should be performed quarterly to keep this priority IAS in check. There are other IAS of concern from Table 11 e.g. Koa haole. While occurring in specific locations on the island, IAS plant species have the potential to spread and increase its range on Kaho'olawe. Inadvertently transporting seeds by vehicle is a potential vector which must be avoided. There is also risk of spreading IAS from Kaho'olawe to other islands. Volunteers should be aware of this as they return to their home islands.

## Island-wide Eradication of Invasive Mammals

For the proposed eradication of rodents and feral cats on Kaho'olawe it is vital that the required standard of biosecurity (i.e. preventing any rodent invasions) is put in place well in advance of the eradication effort so that the systems and processes can be vetted, reviewed and audited. The investment in a rodent eradication is significant and one of the requirements for an eradication (Cromarty et al., 2002) is that reinvasion can be managed to near zero. As Kaho'olawe is outside the swimming range for rodents, any reintroduction will be human assisted hence the need for a comprehensive biosecurity system to protect the eradication investment and to prevent the establishment of additional rodent species. Eradication is not practical or even possible for many IAS currently on Kaho'olawe but where it is feasible and affordable, it is proposed to eradicate (or at least manage) some of them present including both plants and animals.

## Detection on Kaho'olawe

Regular annual checks of the main access sites, Hakioawa and Honokanai'a by field biologists, should be undertaken and continued to detect any new species before they have the opportunity to spread. Removal of any new species should be made a priority.

When rodents do settle into a new habitat, they often do so near human habitation for food and shelter. The bait stations (or preferably traps so that detection can be recorded which is often not possible with toxic bait) should be set and maintained around the buildings and 2 landing sites. The bait stations should be numbered and the details of the locations, service schedule and job position responsible for them being recorded listed in an updated Biosecurity Plan. The type of trap used is important if the quantity, species, sex and breeding status of the rodent is desired. Procured traps should be set in a way where non target animals like birds won't get caught; The Goodnature A24 self-resetting trap may fulfill this requirement. The pre-trip Prevention measures have priority over Detection on Kaho'olawe methods as the purpose of this Biosecurity Plan is to Prevent IAS from getting to Kaho'olawe rather than trying to detect and eradicate them once they are present.

#### Native Fauna on Kaho'olawe

Appendix M lists the native fauna on Kaho'olawe.

#### Non-native Fauna on Kaho'olawe

Appendix N lists the non-native fauna (and IAS status) observed on Kahoʻolawe (KIRC 1998, KIRC 2015).

#### List of Arthropods on Kaho'olawe

Appendix O lists the arthropods observed on Kaho'olawe.

# **V. PROPOSED FUTURE ACTIONS**

Additional Recommendations to the Kihei Boathouse and Nursery are listed here (McClelland, 2017). This first action has been completed.

# Kihei Boathouse Actions

1. The inside of the boathouse has recently been organized by getting everything up off the floor. Shelves are six (6) inches above the floor to reduce refugia for rodents, geckos and invertebrates (Figure 27).



Figure 27 Kihei Boathouse shelves

- 2. Designate a Biosecurity Officer well versed with this document and with experience in IAS Prevention, Early Detection and Rapid Response (including Quarantine and Extermination) protocols.
- 3. Remove (or at least organize) the clutter outside the boathouse and along fences as it provides major refugia for rodents.
- 4. Consider painting the floor of the boathouse white or light grey to facilitate locating invasive animals like a line of ants. Mammals are less likely to go onto a bright surface where they can be seen.

The following Future Actions will need to be maintained over time.

- 5. With a service schedule, periodically review the number and location of bait stations. Each station should be individually numbered so they can be located by anyone with a map.
- 6. If suitable bait and traps can be used, one that isn't eaten by ants, consider using bird safe rodent traps as well as bait stations inside and outside the buildings with details of all captures recorded. This will allow a risk profile of species locations, and times of year. The Goodnature A24 self-resetting trap may fulfill this requirement.
- 7. Remove invasive plants and trees from the Kihei boathouse and Nursery, storage areas and access roads which may drop seeds into vessels. This priority for the detection of unwanted seeds is more difficult with seeds from other plant species even if already on Kaho'olawe.

## Cargo Management

- 1. Mark an area (painted square) away from the walls in which all bins are to be loaded. This is to keep the bins as far from the walls as possible to keep IAS from moving across open ground.
- 2. Ensure the lids are placed on the bins whenever they are not attended.
- 3. Only fill the bins as close to the island access date as possible (such as the day before) and make sure to inspect every container (boxes and bags) thoroughly before loading into the bins.
- 4. Minimize the time between equipment and supplies arriving at the boathouse and transport to island, to reduce the opportunity for IAS to enter bins or cardboard boxes.
- 5. Place glue traps in each bin if they are to be left overnight in the boathouse and when they are closed for loading. The glue board can be checked prior to loading or unloading to see if ants are present.
- 6. Consider loading the bins onto 'Ōhua as soon as they are filled as this will present a lower risk of allowing IAS into the bin on the boat than in the Boathouse. Visually inspect 'Ōhua before the trip for IAS that may have gotten on board.
- Consider using a secondary person to assist with the biosecurity protocols in the morning when loading the 'Ohua. Also, this person can inspect the boathouse for IAS to quantify the risk associated with different pathways utilizing available resources.
- 8. Establishing a Biosecurity Area within the perimeter Boathouse fence will allow maintenance of a designated pest free zone. Everything coming into the Biosecurity area (Boathouse perimeter fence) should be inspected for IAS at the Biosecurity checkpoint (cement pad).

## Use of Vessels

- 1. All vessels should be thoroughly visually inspected prior to loading, including checking of glue boards, bait stations and traps. This would be coordinated by the Captain of 'Ōhua and the lead personnel for the other vessels. If seeds or IAS are found, the vessel should be washed down and re-checked. The occurrence of an IAS on board needs to be documented.
- 2. If available put glue boards, bait stations and traps on board at least the night before departure to detect the presence of IAS especially ants and rodents. These then need to be checked by the Captain of the vessel prior to loading and departure.
- 3. For 'Ōhua, the Captain (and crew) will be responsible for biosecurity for consistency.

It is important that a specific position (e.g. Captain, crew) be made responsible and accountable for undertaking the required actions. Otherwise it is easy to assume that someone else is performing the protocols. This role needs to be clearly defined during the planning stages of the access so that everyone knows who it is. For other vessels, the Captain will be responsible.

It is also important to develop a collective responsibility and empower everyone that is looking for any biological risks and ways to eliminate and minimize them. This will be everyone's duty as the Biosecurity Officer will not be present for all stages of loading and unloading or even every access. Everyone involved needs to be monitoring for, identifying and reducing risks and feel empowered to raise any biosecurity issues they observe knowing they will be properly considered.

## Follow Up CAPS

Follow up CAPS for ants need to be scheduled on Kaho'olawe and the Kihei Boathouse property to continue to monitor and compare the 2016 baseline species present in both areas with any new ant introductions. New surveys should be performed quarterly and any new ant taxa should be reported immediately.

## Field Guides

To assist with the first objective of Prevention, field identification guide books will be developed for IAS flora and fauna and this Biosecurity Plan will be updated once the guide is complete. This will aid all logistical personnel responsible for early detection of IAS on board vessels.

## Kanapou Bay Marine Debris Clean-up

Since 2003 the KIRC has removed 55 tons of marine debris from Kanapou Bay (Personal Communication, D. Tokishi). The personnel who assist will camp for several days and bring in gear for the trip. It is essential all equipment be inspected for IAS

before it is brought to the shores of Kanapou. Contractors must also take precaution with any equipment they bring in to use for the clean-up activities. Invasive foreign organisms may easily end up in Hawaiian waters just by riding along on marine debris that comes from all over the Pacific basin. An example of an invasive organism from the 2011 Japan tsunami debris is the Indo-Pacific green mussel (*Perna viridis*) that was observed in waters off of O'ahu.

#### Helicopter Operations

While in a generally good condition for a busy work area, the helicopter hangar needs improved biosecurity measures by decreasing the amount of gear on the floor to remove hiding places for IAS. Rodent stations and traps (if present) need to be verified. Cargo nets need to inspected and kept free of contaminants such as seeds or invertebrates. Lifting a load of equipment directly from the back of a truck into a cargo net is preferable to lifting the material from the ground where it can pick up invertebrates or vegetative material including seeds. If the helicopter is to land on Kaho'olawe, the skids should be checked for plant material and the inside of the helicopter checked and cleaned.

# VI. KNOWN GAPS/ DEFICIENCIES

Table 12 lists known gaps and biosecurity deficiencies in the departments of the State of Hawai'i.

	State Department	Gaps	
1	Hawai'i Department of Agriculture (HDOA)	Lack of data management technology and inspection facilities, not fully equipped biocontrol lab and insufficient staff.	
2	Department of Land and Natural Resources (DLNR)	Lack of authority to regulate invasive organisms attached to ship hulls and lack of capacity to detect and control invasive algae, weeds, and predators in our waters and forests.	
3	Department of Health (DOH)	Operating at 60% of the capacity needed to fight disease such as dengue, Zika, and chikungunya.	
4	University of Hawai'i (UH)	Lack of stable funding for agricultura and IAS programs.	

Table 12 Known Gaps in the State of Hawai'i

On occasion, an IAS may utilize a vector which can bring it into the KIR. One main point of departure is the Kihei Boathouse, and the following section describes occurrences that have been detected so far.

## Faunal IAS Observed at Kihei Boathouse

Table 13 list the faunal IAS that has been observed at the Kihei Boathouse property.

Kihei Boathouse		Prese Kahoʻo	
IAS Taxa	Common Name	Yes No	
	Giant African		
Achatina fulica	Snail		Х
Felis catus	Feral Cat	Х	
Gallus gallus domesticus	Red Junglefowl		Х
Herpestes auropunctatus	Mongoose		Х
Mus musculus	House Mouse	Х	
Rattus norvegicus	Norway rat		Х
Rattus rattus	Roof rat		Х

Table 13 Faunal IAS observed at the Kihei Boathouse Property

## Kaho'olawe Island Reserve Biosecurity Plan

The giant African snail is considered one of the top 100 IAS in the world (Global Invasive Species, 2000). It can also carry the pathogens responsible for human meningitis. Feral cats on Kaho'olawe, possibly introduced during the Ranching Period, have tested positive for the parasitic amoeba, *Toxoplasma gondii*. Over 30 Red Junglefowl were removed from the Kihei Boathouse property in January, 2016 but continue to persist. Of the 8 main Hawaiian Islands only Kaho'olawe does not have Mongoose. The House mouse undergoes periodic population blooms on Kaho'olawe and has been documented to transmit Typhus (fleas) and leptospirosis. Also, while the presence of the Polynesian rat has been detected on Kaho'olawe, neither the roof rat nor the Norway rat have been observed to date. See Appendix P for Hawai'i Administrative Rules listing the regulations and statutes regarding management of pests in the State of Hawai'i.

# Examples of IAS on Board the 'Ohua

In December 2009, a Norway rat (*R. norvegicus*) was observed on board the 'Ōhua vessel at the Kihei Boathouse and was exterminated on board. The Norway rat (Figure 28) has been known to swim 800m interisland (Broome, 2007).



Figure 28 Norway rat (R. norvegicus)

In March 2015, Carpenter ants (*Camponotus variegatus*) in a large cardboard box holding a Rubbermaid container were placed on board 'Ōhua and delivered to Kaho'olawe. The large cardboard box had been sitting on the ground outside of the Kihei Boathouse for many months before transport to Kaho'olawe. In February 2016, a gold dust day gecko (*Phelsuma sp.*) was observed on board the 'Ōhua from ceremonial offerings in transit to Kaho'olawe, and was captured on board and then released at the Kihei Boathouse.

Table 14 lists the date of occurrence of inadvertent introduction and action taken.

	Date	Description	Action Taken
1	December 2, 2009	Norway Rat (R. norvegicus) on	Exterminated on
		board 'Ōhua at Kihei Boathouse	board
2	March, 2015	Carpenter Ants (C. variegatus) in	None
		large cardboard box delivered to	
		Kahoʻolawe	
3	February 16, 2016	Gold Dust Day Gecko (Phelsuma	Captured on board
		sp.) on 'Ōhua in transit to	and released at Kihei
		Kahoʻolawe	Boathouse
4	November 7, 2017	Rosy Wolf Snail on Aki aki (S.	Rosy Wolf Snail
		<i>virginicus</i> ) grass on board 'Ōhua	collected on vessel
			and on Kaho`olawe at
			Honukanaenae while
			planting.

Table 14 Date of occurrence and action taken of IAS observed on 'Ohua vessel

Personal property will not be stored at the Kihei Boathouse and abandoned vehicles should be removed from the premises. It was determined the rat probably accessed the boat from the front ramp which was in a lowered position. Protocols for leaving the ramp up were changed after this occurrence. Also, reduced clutter, use of metal trash bins, control of water supplies and properly discarded food will help eliminate resources for rodents. It should be realized exclusion of IAS from property and storage units is never permanent and must be maintained on a continual basis (Hoddenbach, 2005). The 'Ōhua should not have anything hanging off the side of the vessel such as lines or webbing. Ladders should not be stored leaning against the vessel in which rats or mongoose could crawl up and into the holds. Rats have been known to be able to jump 4 feet high.

It is imperative IAS detected at the Kihei Boathouse be quarantined, eradicated and kept out of the KIR. Also, IAS found at other locations that vessels originate from and bring personnel and materials to Kaho'olawe, should be inspected periodically for IAS and documented with a date and photographs if possible.

#### **VII. CONCLUSIONS**

This Biosecurity Plan is intended to identify necessary protocols, vectors, and quarantine procedures in the Kaho'olawe Island Reserve. The one objective of the Biosecurity Plan is to keep any new IAS from entering the KIR. Using an ED/RR approach, the three actions to achieve this objective are **Prevention**, **Detection**, and **Response**. Also, using the Pre-Border, Border and Post Border approach, IAS should be kept out of the KIR.

Prevention is key and linked to education and engagement of personnel, it will be crucial for a successful implementation of this Biosecurity Plan. Education and engagement will not only include personnel to achieve the objective of this Biosecurity Plan, but it will also establish a new mind set for those coming to Kaho'olawe. The main message is that IAS are detrimental to native ecosystems and Prevention is the most cost effective and efficient approach to control them. Early Detection will be important for new IAS, and a program for Rapid Response for Quarantine and Eradication. This will eliminate any impact the IAS would otherwise have on Kaho'olawe.

On February 24 2016, Rep. Tulsi Gabbard from Hawai'i (2nd District), in recognition of National Invasive Species week (February 22-26, 2016) presented the following arguments on the floor of the House of Representatives of the US Congress.

"Invasive species cost our local economy millions and threaten our unique ecosystems and water ways. Supporting Bill HR3893 - Area Wide Integrated Pest Management Act, would be a call for action that would bring local stake holders together with researchers and other key players, in order to find sustainable, cost effective and comprehensive solutions that will better help all to manage and prevent the spread of harmful pests and invasive species."

With due diligence, any IAS observations on Maui and Kaho'olawe, should quickly lead to the chain of action of Early Detection/Rapid Response and thorough mitigation. Involving all personnel that come to Kaho'olawe is vital to the execution of the Biosecurity concepts presented in this Biosecurity Plan. With the simple common objective of not allowing any new IAS from entering the Kaho'olawe Island Reserve, generations to come will be able to enjoy the island free of pest species that can potentially disrupt human activity, as well as the ecological balance maintained on Kaho'olawe today.

While biosecurity can always be improved, the existing processes are to a high standard (McClelland Environmental Services, 2017). Documentation is important to maximize consistency among staff. All biosecurity procedures must be readily accessible to show they are in place, allowing them to be audited, reviewed and revised as necessary.

In May 2017, a two year \$2.16 million budget was approved by the Hawai'i state legislature for 15 positions for the KIRC for FY18 and FY19. Due to the minimal number

of staff positions funded, the responsibility of each member of the KIRC is accentuated. Engagement, compliance and cooperation from each employee will be critical to carrying out the details of the Biosecurity Plan.

# LITERATURE CITED

Abbott, Isabella, 2001. A Guidebook to Introduced Marine Species in Hawaii. Edited by L.G. Eldredge and C.M. Smith. Bishop Museum Technical Report 21.

Baker, T.C., S. E. Van Vorhis Key and L. K. Gaston, 1985. Bait-preference Tests for the Argentine Ant (Hymenoptera: Formicidae)

Broome, Keith, 2007. Island Biosecurity as a Pest Management Tactic in New Zealand. Managing Vertebrate Species: Proceedings of an International Symposium. USDA/APHIS/WS National Wildlife Research Center, Ft. Collins CO.

California Islands Biosecurity Program, 2013. Prepared by the California Islands Biosecurity Program Subcommittee, June 2013.

Chemiquay Amelia, M., Liliana M. Giussani, Maria A. Scataglini, Elizabeth A. Kellogg and Osvaldo, Morrone, 2010. Phylogenetic studies favor the unification of *Pennisetum*, *Cenchrus* and *Odontelytrum* (Poaceae): a combined nuclear, plastid and morphological analysis, and nomenclatural combination in *Cenchrus*. Annals of Botany 106:107-130, 2010.doi:10.1093/aob/mcq090.

CISR, 2016. Center for Invasive Species Research, University of California, Riverside, CA. <u>http://cisr.ucr.edu/invasive\_species\_faqs.html</u>

Conant, Patrick, Ronald A. Heu, Larry Nakahara, Bernarr Kumashiro and Meil Reimer, 2007. Little Fire Ant *Wasmannia auropunctata* (Roger) (Hymenoptera: Formicidae). New Pest Advisory No. 99-02. First Issued October 1999, Updated February 15, 2007. State of Hawaii, Department of Agriculture.

Corn, C.A., W. Char, G, Clarke and L. Cuddihy, 1980. Kahoʻolawe Botanical Survey. Division of Forestry, Department of Land and Natural Resources.

Cowie Robert H., Kenneth A. Hayes, Chuong T. Tran and Wallace M. Meyer III, 2008. The horticultural industry as a vector of alien snails and slugs: widespread invasions in Hawaii. International Journal of Pest Management Vol. 54, No. 4, October–December 2008, 267–276.

Cromarty, P.L., Broome, K.G., Cox, A., Empson, R.A., Hutchinson, W.M., McFadden, I., 2002. Eradication planning for invasive alien animal species on islands—the approach developed by the New Zealand Department of Conservation. In: Veitch, C. R., Clout, M.N. (Eds.), Turning the Tide: The Eradication of Invasive Species, Proceeding of the International Conference of Eradication of Island Invasives. International Union for the Conservation of Nature, Gland, Switzerland, pp. 85–91.

Dames and Moore, 1997. Ola I Ke Kai o Kanaloa - Kaho'olawe Ocean Management Plan. Prepared for Kaho'olawe Island Reserve Commission in Association with Akala Products Inc., Cultural Surveys Hawaii, Environmental Assessment Company, Mr. Robert Lu'uwai, Morgan and Associates and Native Hawaii Legal Corporation.

DLNR, 2017. Web site for Aquatic invasive Species. http://dlnr.hawaii.gov/ais/ballastwaterbiofouling/biofouling/)

DLNR, 2013. Department of Land and Natural Resources, Early Detection and Rapid Response Plan for Myoporum Thrips (*Klambothrips myopori*) on Maui. Division of Forestry and Wildlife, Maui Invasive Species Council, Hawaii Department of Agriculture, Plant Pest Control. 19pp.

Global Invasive Species data base, 2000. Invasive Species Specialist Group, Species Survival Commission and International Union for Conservation of Nature. <u>http://www.iucngisd.org/gisd/</u>

Gon, Samuel M. III and G. Chun 1992. Biological database and Reconnaissance Survey of Kaho'olawe Island Including Rare Plant, Animals and Natural Communities. The Nature Conservancy of Hawai'i. Hawai'i Heritage Program. Prepared for the Kaho'olawe Island Conveyance Commission, Consultant Report No. 6 138pp.

Gulko, David, 1998. Hawaiian Coral Reef Ecology. Mutual Publishing, Honolulu Hawaii. 218pp, with Appendices.

Hathaway, Stacie A. and Robert N. Fisher, 2010. The Nature Conservancy Palmyra Program, Biosecurity Plan for Palmyra Atoll. Open File Report 2010-1097. US Department of the Interior, US Geological Survey. 81 pp.

HEAR, 2016. Hawaii Ecosystems at Risk (http://www.hear.org/weedlists/usa/HI.htm)

HIBP, 2016. Hawaii Interagency Biosecurity Plan 2017-2027, and Executive Summary. Department of Land and Natural Resources, State of Hawaii. 80pp plus appendices.

HISC, 2004. Hawai'i Invasive Species Council. Gaps in Hawai'i's Biosecurity System: Protecting Hawai'i from Invasive Species. Christy Martin, Public Information Officer. CGAPS Coordinating Group on Alien Pest Species.

HISC, 2015. Hawai'i Invasive Species Council Strategic Plan 2015 – 2020. 32pps

HISC, 2016. Hawaii Invasive Species Council FY 16 Summary Report of Hawaii Invasive Species Council Projects Supporting the Regional Biosecurity Plan for Micronesia and Hawaii. State of Hawaii Department of Land and Natural Resources.

Ikuma, Edmond K., Dean Sugano and Jean Kadooka Mardfin, 2002. Filling the gaps in the fight against invasive species. Honolulu, HI: Legislative Reference Bureau, January 2002.

Hoddenbach, Gerard, Jerry Johnson and Carol DiSalvo, 2005. National Park Service Rodent-Exclusion Manual, Mechanical Rodent-Proofing Techniques: A Training Guide for National Park Service Employees. Public Health Program, National Park Service. Available online at https://www.nps.gov/public health/info/eh/vector/NPS\_RP\_Manual\_v2.pdf

KICC, 1992a. Kahoʻolawe Island Conveyance Commission. Biological Database and Reconnaissance Survey of Kahoʻolawe Island including Rare Plants, Animals and Natural Communities. Gon, Samuel and Gail Chun, Joel Lau, Joan Yoshioka, Theresa Cabrera, Dwight Matsuwaki, Lucinana Honigman and Dan Zevin. By The Nature Conservancy of Hawaiʻi. Consultant Report No. 9. August, 1992.

KICC, 1992b. Kahoʻolawe Island Conveyance Commission. Kahoʻolawe Forest Reserve Period: 1910-1918. Hardy Spoehr. Consultant Report No. 19. 1992.

KICC, 1993. Kahoʻolawe Island Conveyance Commission. Kahoʻolawe Island: Restoring a Cultural Treasure. Final Report of the Kahoʻolawe Island Conveyance Commission to the Congress of the United States. March 31, 1993.

KIRC, 1995. Kahoʻolawe Island Reserve Commission, Kahoʻolawe Use Plan. Prepared for the Kahoʻolawe Island Reserve Commission, State of Hawaii by PBR Hawaii.

KIRC, 1998, Kaho'olawe Island Reserve Commission, Kaho'olawe Environmental Restoration Plan, Social Science Research Institute, University of Hawaii at Manoa 116pp.

KIRC, 2003. Kahoʻolawe Island Reserve Commission, Health and Safety Plan. 811 Kolu St., Suite 201, Wailuku, HI 96793.

KIRC, 2015. Kaho'olawe Island Reserve Commission, Kaho'olawe Island Seabird Restoration Project. A Business Plan for Restoration of Hawaiian Bird Life and Native Ecosystems on Kaho'olawe. 119pp.

Koch, Katrin, Dave Algar and Klaus Schwenk, 2016. Feral Cat Globetrotters; genetic traces of historical human mediated dispersal. Ecology and Evolution, June 30 2016. DOI 10.1002/ece3.2261.

Krushelnycky, P. D., L. L. Loope & N. J. Reimer. 2005. The Ecology, Policy, and Management of Ants in Hawaii. Proceedings Hawaiian Entomology Society, 37:1-25.

Lilleeng-Rosenberger, Keri E., 2005. Growing Hawai'i's Native Plants. A simple step by step approach for every species. Melany H. Chapin, Consulting Editor, Mutual Publishing LLC, 416pp.

Magruder, W.H. and J.W. Hunt, 1979. Seaweeds of Hawaii. Oriental Publishing Company. Honolulu, Hawaii. 116p.

McClelland Environmental Services, 2017. Kaho'olawe Biosecurity Procedures Review, Prepared for Island Conservation and the Kaho'olawe Island Reserve Commission, 15 pp. Pete McClelland.

MDAR, 2010. Massachusetts Department of Agriculture Resources, Greenhouse BMP's; A handbook for the Greenhouse Industry in Massachusetts, UMASS Extension.

Moodley Desika, Sjirk Geerts, Tony Rebelo, David M. Richardson and John R.U. Wilson, 2014. Site Specific Conditions Influence Plant Naturalization: The case of alien Proteaceae in South Africa. Acto Oecologica 59 (2014) 62e71.

Noss, R.F. and R.L. Peters, 1995. Endangered Ecosystems: A Status Report on Americas Vanishing Habitat and Wildlife. Published by Defenders of Wildlife Washington D.C.

Parkes, John, 2009. Feasibility study on the management of invasive mammals on Kaho'olawe Island, Hawai'i. Invasive Species International. Landcare Research, New Zealand. Contract Report # LC0910/025

Pysek Petr, Vojtech Jarosik, Philip E. Hulme, Jan Pergle, Martin Hejden, Urs Schaffner and Montserat Vila, 2012. A global assessment of invasive plant impacts on resident species, communities and ecosystems: the interaction of impact measures, invading species' traits and environment. Global Change Biology. Vol 18, Issue 5 Pps 1725-1737.

Pimentel David, Lori Lach, Rodolfo Zuniga, and Doug Morrison, 1999. Environmental And Economic Costs Associated With Non-Indigenous Species in the United States. Cornell University, College of Agriculture and Life Sciences.

Stanley, Margaret C. and Wayne A. Robinson, 2007. Relative Attractiveness of Baits to *Paratrechina longicornis* (Hymenoptera: Formicidae) J. Econ. Entomol. 100(2): 509-516 (2007).

State of Hawaii, 2003. Aquatic Invasive Species (AIS) Management Plan, Final Version. Department of Land and Natural Resources, Division of Aquatic Resources. Prepared through Andrea D. Shluker, The Nature Conservancy of Hawai'i.

Stone, C. P., C. W. Smith, and J. T. Tunison (editors). 1992. Alien plant invasions in native ecosystems of Hawaii: Management and Research.

USDOA, 2010. United States Department of Agriculture, Final Environmental Assessment Predator Damage Management to Protect Avian Wildlife in Hawaii. Animal and Plant Health Inspection Service. In cooperation with Hawaii Dept of Land and Natural Resources, Hawaii Army National Guard. In coordination with US DOI Fish and Wildlife Service.

US Navy, 1979. Environmental Impact Statement Military Use of Kahoolawe Training Area, Hawaiian Archipelago. Prepared by: Environmental Impact Study Corp. Honolulu Hawaii September 1979, Department of the US Navy.

US NAVY, 2015. Regional Biosecurity Plan for Micronesia and Hawaii. Eds. University of Guam and the Secretariat of the Pacific Community. United States Department of the Navy.

Vanderwoude, C., 2008. Management of Pest Ants in Nurseries. Hawai'i Ant Lab Pacific Cooperative Studies Unit, University of Hawai'i. Funded by USDA Animal and Plant Health Inspection Service Section 10201, 2008 Farm Bill.

Vitousek, P.M., C.M. D'Antonio, L.L. Loope, M. Rejmanek, R. Westbrooks, 1997. Introduced Species: A Significant Component of Human Caused Global Change. New Zealand Journal of Ecology. 21:1-16.

Vitousek, P. M. 1988. Diversity and biological invasions of oceanic islands. In: Wilson, E. O. and Peter, F. M. (editors). Biodiversity, pp. 181- 189. Washington, D.C., National Academy Press.

Warren, Steven D., Stefanie Aschman and Darrel R. Herbst, 1994. The Plants of Kaho'olawe. US Army Corps of Engineers Construction Engineering Research Laboratories. Special Report EN-64/05. 35pp.

## Internet Resources

## Coordinating Groups on Alien Pests Species (CGAPS)

https://www.invasivespeciesinfo.gov/docs/council/HISC%20Presentation.pdf

## **US EPA Worker Protection Standard for Nurseries**

http://www.epa.gov/pesticide-worker-safety/agricultural-worker-protection-standard-wps

## Fountain Grass - (Cenchrus setaceum)

http://www.ncbi.nlm.nih.gov/pmc/articles/PMC2889798/pdf/mcq090.pdf http://www.invasivespeciesinfo.gov/laws/hi.shtml

## Ants in Hawaii

http://www.antweb.org/taxonomicPage.do?rank=species&project=hawaiians http://idtools.org/id/ants/pia/

## Hawaii Ant Lab http://www.littlefireants.com/

DOI: <u>http://dx.doi.org/10.1093/jee/78.5.1083</u> 1083-1088 October, 1985. <u>http://entnemdept.ufl.edu/creatures/urban/ants/little\_fire\_ant.htm</u>

## **Alien Aquatic Organisms**

http://www.capitol.hawaii.gov/hrscurrent/Vol03\_Ch0121-200D/HRS0187A/HRS\_0187A-0006\_0005.htm).

# **Resource Kit for Cat and Rat Eradication - Biosecurity**

http://rce.pacificinvasivesinitiative.org/intro/Biosecurity.html

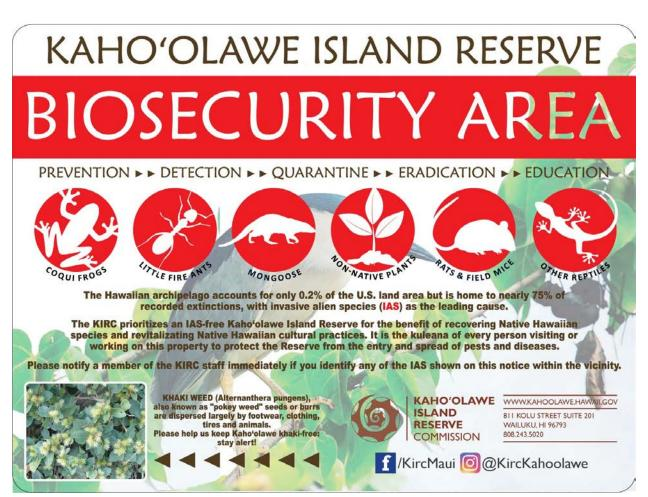
# Hawaii Pacific Weed Risk Assessment - Regulatory Compliance

(HPWRP, 2016) <u>https://sites.google.com/site/weedriskassessment/home</u> http://www.agriculture.senate.gov/imo/media/doc/FIFRA.pdf

Year	Goats	Sheep	Cattle	Source	Goats Killed
1793	2			2	
1859		2,075		1	
1875	200	20,000		1	
1876		16,000		1	
1881	2,000	1,000		1	
1884	9,000	2,000	200	1	
1888		1,000	800	1	
1890	9,000	12,000	900	1,2,3	
1903		7,000		1	
1904		5,000	60	1	
1906	10,000	3,200		1	
1909	5,000	3,200	40	1	1,144
1910	1,500	1,500		1	550
1912	250	200		1	200
1913		300		1	
1915	300	75		1	
1916		150		1	
1917	900	10		1	
1918	13,000			3	13,000
1920			500	2	
1932	15	20	300	1	
1939	25	200	500	1	
1941	25		460	1	
1944	100	2,000		1	
1953	1,000	1,000		1	
1969	2,000	132		1	
1970	5,000			1	
1971	5,000	400		1	
1990	3			1	

**APPENDIX A - Goats, Sheep and Cattle on Kaho'olawe** 

Appendix A. Number of Goats, Sheep and Cattle on Kahoʻolawe. Source <sup>1</sup>KICC, 1992b <sup>2</sup>KICC, 1993 <sup>3</sup>KIRC, 1998.



## **APPENDIX B - KIR Biosecurity Signs**



# **APPENDIX C - Biosecurity Quarantine Self Check Sheet**

Kaho'olawe Biosecurity									
			by every group/vessel traveling to island. Please bring						
this form with you. "E Mal	ka'ala Kāk	ou" (Lets be	Vigilant)						
Date:			Date inspected:						
Dato.									
Name:			Departure port / Destination port:						
INSTRUCTIONS: Prior to	o arrival for	quarantine ch	neck all clothing and equipment. Personal ukana must						
			any seeds, organic material and insects. Snorkel gear						
			bleach solution. Pay particular attention to any						
			gs and bags for seeds, soil, organic material etc.						
			sland. Vessel Hulls must be free of Aquatic Alien vide KIRC with a manifest of all items going to						
Kahoʻolawe at least 48 h			vide KIKC with a mannest of all items going to						
	Comments-								
	e	Inspected by KIR Staff							
	Tick if in compliance	IR (							
	du	УК							
	8	d be							
	if ir	ecte							
	ick	odsu							
	⊢	-							
Boots									
Other footwear (Socks)									
Clothing including parka/coat									
Dive / snorkel equipment									
Tent/sleeping bag (if									
applicable)									
Field Research Equipment									
Tools/Construction									
Equipment									
Food stores									
(boxed/bagged)									
Cultural Materials									
Vessel Operators Only									
Date of Last Hull Biofouling									
Reduction Type? Dry dock/Water									
SIGNED: Group Leader/Vesse	el Captain	<u> </u>	SIGNED: KIR Staff						

# APPENDIX D - Invasive Alien Species (IAS) Encounter Form - Kahoʻolawe

	Information	Comments
1	Name(s)	
2	Date	
3	Time	
4	Location	
5	IAS Common Name	
6	IAS Taxa	
7	Number of	
	individuals	
8	Organism Type <sup>1</sup>	
9	Take Picture	
10	Other	

<sup>1</sup>Please note if IAS is a Plant, Insect, Ant, or Animal



KIRC mainline (808) 243-5020. Or Please Call Hawaii Pest Hotline if needed at: 1 800 643-PEST. Or online; <u>http://reportapest.org</u> U.S. Department of Agriculture

## IAS Rapid Response Kit Contents

- 1. Insecticide
- 2. Sticky Traps
- 3. Glass Jars/Vials
- 4. IAS Quarantine Forms

Please let KIRC Biosecurity personnel know if any items in the IAS Rapid Response Kit need to be replaced.

# **APPENDIX E - Rodent Control Log**

Rodent Control Log Kihei Boat House Facility

Contrac (active indgredient - 0.005% Bromadiolone)

1 oz. bait blocks (3-16 blocks per label) Sticky Traps (S), Snap traps (ST)

"X" indicates a number is needed When filling in caught or killed index indicate mice (M), rats (R).

Date MM/DD/YYY	Caught or killed index (X)	Number of rats sighted monthly (X)	Placed (X) new stations	Refreshed bait in (X) stations	Total lbs. of bait used (X)	Comments
						-
	 					* · · ·
		n				

Include diagram of rodent control at facility

Dispose of spolled bait at an approved waste disposal facility Service schedule monthly or sooner as needed if rodent sign is evident

## **APPENDIX F - Amdro® Instructions for Control of Ants**

#### Amdro® Kills Fire Ants Yard Treatment Bait

One of the most prevalent insects in the environment, ants are also leading household pests in the United States. Ants vary significantly in color and size, and have different food preferences, from proteins to fats and sweets. Ants treat this specially formulated bait as food, so they carry it back to the colony to share. Once the queen and other ants eat it, the whole mound dies. It kills 15 species of ants. "Ants are notoriously difficult to control around houses and other structures. Often the use of toxic sprays and dusts have little effect. While some workers (*ants*) will be killed the ant colonies recover very quickly and this often leads to a cycle of spraying to gain temporary relief". Ants consume liquids, not solids, and once bait granules are soggy they are no longer attractive to ants.

Amdro® is a trade name for a <u>hydramethylnon</u>-based <u>hydrazone insecticide</u>. Be sure not to apply when ground is wet, if rain is expected within 24 hours or when temperatures are below 50°F. Application rate is 43 lbs/ac, max 3 times per year (usual rate is 2 lbs per acre).

#### Handling:

Avoid contact with eyes or clothing. Avoid breathing dust. Wash thoroughly with soap and water after handling. When engineering control is not feasible and employee exposure exceeds 1.4 mg/m,>3< wear a NIOSH approved pesticide respirator. When there is risk of exposure to eyes, wear dust proof goggles, overalls, and gloves.

#### PPE:

If prolonged exposure is expected or adequate ventilation during formulation process cannot be maintained, it is recommended to wear a MSHA/NIOSH approved organic vapor/pesticide respirator, impervious gloves, chemical goggles or safety glasses with side shields.

Instructions:

Obtain SDS Sheet for Amdro® Read all instructions on Amdro® label.

#### Toxicological Information:

Avoid contact with skin, eyes and clothing. Wash hands thoroughly with soap and water after handling. Slightly irritating to the skin (based on technical active ingredient). If ingested, drink two glasses of water, induce vomiting if the person is conscious. Seek medical attention. If in eyes, hold eye open and rinse slowly and gently with water for 15-20 minutes. Remove contact lenses, if present, after the first 5 minutes, then continue rinsing eye. Call a poison control center or doctor for treatment advice.

Toxic to fish. Do not apply directly to water. Do not contaminate water when disposing of equipment wash waters. Do not apply when weather conditions favor drift from target areas.



Amdro® Ant Block Home Perimeter Ant Bait

# Amdro Brand (granular bait)

Active: Hydramethylnon

Amdro is a large company and has many different pesticide products. Make sure to read the label to be sure that you're buying an ant bait.

- Amdro Fire Ant Bait Kills Fire Ants EPA Reg No.73342-1
- Amdro Ant Block Home Perimeter Ant Bait EPA Reg No.73342-2
- Amdro Pro EPA Reg No.241-322

## Literature Cited

http://www.amdro.com/all-products/ant-block-home-perimeter-ant-bait-granules http://www.littlefireants.com/Amdro%20firestrike.pdf

## Other Ant Information

There are many products which claim to take care of fire ants. However, there are many different species of fire ants in the world (two species have made it to Hawai'i), and not all products will work on all species. Little Fire Ants do not build mounds, and they live in cooperative colonies which can span over large areas, in the trees, in rock walls, and in many small crevices and spaces. Their unique ecology requires a special approach to treatment that is based on their behavior and appetites. The Hawai'i Ant Lab has been studying Little Fire Ants in Hawai'i for more than a decade, and the University Cooperative Extension service has independently tested many ant products as well. Additional information for Little Fire Ant can be found at http://www.littlefireants.com.

#### **Contact Pesticides**

Substances like Raid, Sevin, and Orange Guard. These are made to kill a wide range of insects and bugs, which includes beneficial insects if they also come in contact with the spray. These pesticides are only a short term fix, and are mainly used for keeping ants out of a certain area. Using contact pesticides will not kill the colony, only the ants that come in contact with the spray. These are best used in the house where you just need to get rid of the few that are biting you.

If you have a potted plant that is infested with Little Fire Ant, then creating a drench using contact pesticides is a good way to get rid of the Little Fire Ant. Homeowners can use Sevin to create a drench. Create the Sevin mixture using the adequate amount of water as instructed on the label. Place the infested potted plant in your lawn or over a screen and bucket. Pour the mixture into the potting media until all of the potting media is completely soaked. The excess mixture will flow into the grass or into the bucket. Use the extra in the bucket to spray onto other plants in your yard to treat common garden pests.

#### **Toxicant Baits:**

These kinds of baits are meant to kill insects a short time after ingestion. Granular baits are normally made of corn grit that is infused with oil and the active ingredient. Worker ants suck the oil out of the corn grit and share the food with the queen and the rest of the colony. Normally worker ants die a few days after taking the bait. Toxicant baits that work on Little Fire Ant will contain one of these active ingredients: *hydramethylnon, indoxacarb,* and *metaflumizone*. They many come in a granular form, good for spreading on lawns or open areas, or they may come in a powder form that can be mixed into the protein gel bait, which can be used in areas of heavy vegetation. Please note while all of these products are safe for mammals and birds, they are not approved for use in all types of vegetation (for instance, some are not labeled for use in fruit trees, while others may be labeled for use in avocado or citrus trees only). Please read the label to ensure you have the right product for your landscape. Below are some examples of toxicant baits:

#### Siesta (granular bait)

Active: Metaflumizone EPA Reg No.7969-232

#### Provaunt (powder, needs to be mixed into a bait)

Active: Indoxicarb EPA Reg. No. 100-1487

## MaxForce Complete (granular bait)

Active: Hydramethylnon EPA Reg No.432-1255 Altrevin (granular bait) Active: Metaflumizone EPA Reg No.7969-270 -can be used for citrus and nut trees

Do not get granular baits wet, or they will lose attractiveness to the ants. Try to apply on a day when it appears you will have a few hours of dry weather. The product will decompose (break down) within a couple of days of application. Applications should be 5-6 weeks apart.

Insect Growth Regulators:

Unlike toxicants. IGRs don't kill the pests, disrupt but their life cycle. These products reduce or stop the egg production of queens, and prevent eggs and larvae from developing, thus weakening the colony. IGRs are not poison and will not kill adult workers (these are the ones that sting). Since IGRs have no impact on nonreproductive ants, the product will take some time to take effect: workers have a lifespan of about 3 months, and the impacts will be seen once the workers start to die off. IGRs contain the active ingredients *methoprene* or *pyriproxyfen*. However, only Tango (methoprene) has been approved to be mixed into the gel bait developed by HAL. The original recipe for the gel bait can be found on the Hawai'i Ant Lab website, http://www.littlefireants.com/. One gallon of bait will generally treat 1 acre (you may go up to 2 gal/acre for very heavy vegetation).

#### Barrier Treatments:

Barrier treatments can be used when you have infestations occurring on neighboring properties or stretches of land where control is not taking place. You may want to spray around the base of your house and all entryways to prevent ants from coming in to your house, while you are also baiting the ants outside in your yard to get rid of the colonies.

Do not apply a barrier treatment and bait at the same time in your yard! The barrier may prevent workers from reaching the bait or keep them from returning to the colony, which would be a waste of time and money for you. It's best to use a barrier treatment once your infestation is under control. If you are using a barrier around your house to prevent ants form coming inside, do not apply on the same day as you bait.

This is the type of product used by pest control companies who spray to prevent ants from entering or forming colonies inside your home. If you would prefer to apply these treatments yourself, know that they come as a granular or a liquid. Unlike bait products, these granulars must be mixed with water to be effective. Products may contain the active ingredients *bifenthrin*, *cyfluthrin*, and *cypermethrin*. Examples of Barrier Treatments:

#### **Talstar Brand**

Active: Bifenthrin (and zeta-cypermethrin in some products)

- Talstar P (Talstar One) EPA Reg No.279-3206
- Talstar PL Granular EPA Reg No. 279-3168
- Talstar XTRA Granulars EPA Reg. No. 279-9552

#### **Over N Out Advanced Fire Ant Killer**

Active: Bifenthrin and zeta-cypermethrin EPA Reg No.279-3344-71004

### **Ortho MAX Fire Ant Killer Broadcast Granules**

Active: Bifenthrin EPA Reg. No. 239-2681

#### **Upstar Gold**

Active: Bifenthrin EPA Reg No. 70506-24

It is critical to have a supply of Response equipment on site including detection devices, traps for animals, sprays and spray gear for plants. Obtaining gear quickly from vendors will be important and a few are listed here:

#### BEI Hawaii

300 Pakana St. Wailuku, HI 96793 (808) 244-3761, Insecticides, Pesticides, Bait Boxes

#### Del's Feed and Farm Supply

326 Hanamanu St. Kahului, HI 96732 (808) 873-0101, Pest Traps

#### **GoodNature**

http://www.goodnature.co.nz/products/, A24 Traps

<u>Simplot</u>

400 Lehuakona St. Kahului, HI 96732 (808) 877-6636, Pesticides

#### APPENDIX G - List of Ants in Hawai'i and Kaho'olawe

As of 2003, all species of ants (Formicidae) intercepted at US Ports of entry and destined to or through the state of Hawai'i require quarantine action and are considered reportable if, they are not already established and widespread in Hawai'i and, life stages found in a shipment indicate the ability to reproduce.

This ant assemblage is unique in that nearly all of the species qualify with habits and life histories that make them efficient at moving about in conjunction with human activity (tramp species). Among them are a majority of the world's most successful, and damaging IAS. Although highly invasive species such as Argentine Ant (Linepithema humile), Big Headed Ant (Pheidole *megacephala)* and Yellow Crazy the Ant (Anoplolepis gracilipes) may dominate, a fairly diverse array of other ants with differing habits and ecological strategies are also successful in the Hawaiian Islands. species highly active and common These include (Paratrechina longicornis, Nylanderia spp. and Technomyrmex spp.), others that form small and inconspicuous colonies (Hypoponera spp. and Cardiocondyla spp.), as well as some specialized species (Strumigenys spp.). highly (https://www.antweb.org/adm1.do?name=Hawaii&country=United%20States).

"Ants represent a wholly introduced component of Hawaiian ecosystems. The establishment of roughly 45 ant species over the past two centuries has wide ranging implications for agriculture, other sectors of the economy, and the conservation of native biodiversity. Although ants have received considerable attention in Hawaii, many questions regarding the factors that determine their distributions and influence patterns of species co-occurrence remain largely unexplored. More focus has been directed at their ecological effects in natural areas, where they can directly threaten native invertebrates and vertebrates and indirectly impact native plants. Increased awareness of the negative repercussions of ant introductions in Hawaii has led to improvements in preventative guarantine policy in the last decade, however agencies responsible for ant and other invasive species interdiction remain severely understaffed. Efforts to control or eradicate ant infestations for conservation purposes in Hawaii represent a recent development, and have so far met with variable success. The threat of other destructive ant species, such as the red imported fire ant, arriving in Hawaii underscores the importance of an early detection network and an established infrastructure ready for rapid response" (Krushelnycky et al., 2005).

*Cardiocondyla* tramp species (<u>*C. wroughtonii*</u>, <u>*C. obscurior*</u>, <u>*C. emeryi*</u> and <u>*C. minutior*</u>) are known to be polygynous (http://www.antwiki.org/wiki/Cardiocondyla\_nuda).

This table lists the ants that are present in Hawai'i, and the yellow highlighted rows are ants that have been found on Kaho'olawe (N=18).

Ants In Hawai'i Number Taxa Common Name								
Таха	Common Name							
Anoplolepis gracilipes	Yellow Crazy Ant							
Bannapone zwaluwenburgi								
Brachymyrmex obscurior								
Camponotus variegatus	Carpenter Ant							
Cardiocondyla emeryi	Cardiocondyla. sp on Kahoʻolawe							
Cardiocondyla kagutsuchi	"							
Cardiocondyla minutior	"							
Cardiocondyla obscurior	"							
Cardiocondyla venustula	"							
Cardiocondyla wroughtonii	"							
Cerapachys biroi								
Hypoponera ergatandria								
Hypoponera hi01								
Hypoponera opaciceps								
Hypoponera opacolor								
Hypoponera punctatissima								
Hypoponera ragusai								
Hypoponera zwaluwenburgi								
Lepisiota hi01								
Leptogenys falcigera								
Linepithema humile	Argentine Ant							
Monomorium destructor	Singapore Ant							
Monomorium floricola								
Monomorium indicum								
Monomorium liliuokalanii	Lili'uokalani Ant							
Monomorium pharaonis	Pharoah Ant							
Nylanderia bourbonica								
Nylanderia sharpii								
Nylanderia vaga								
Ochetellus glaber								
Paratrechina longicornis	Black Crazy Ant							
Pheidole fervens								
Pheidole megacephala	Big Headed Ant							
Pheidole navigans (P. moerens)								
Plagiolepis alluaudi	Little Yellow Ant							
Ponera swezeyi								
Pseudomyrmex gracilis	Elongate Twig Ant							
Solenopsis geminata	Tropical Fire Ant							
	TaxaAnoplolepis gracilipesBannapone zwaluwenburgiBrachymyrmex obscuriorCamponotus variegatusCardiocondyla emeryiCardiocondyla kagutsuchiCardiocondyla kagutsuchiCardiocondyla venustulaCardiocondyla venustulaCardiocondyla wroughtoniiCerapachys biroiHypoponera ergatandriaHypoponera opacicepsHypoponera opacolorHypoponera punctatissimaHypoponera zwaluwenburgiLepisiota hi01Leptogenys falcigeraLinepithema humileMonomorium floricolaMonomorium pharaonisNylanderia bourbonicaNylanderia sharpiiNylanderia vagaOchetellus glaberParatrechina longicornisPheidole megacephalaPheidole navigans (P. moerens)Plagiolepis alluaudiPonera swezeyiPseudomyrmex gracilis							

	Ants In Hawaiʻi								
Number	Таха	Common Name							
39	Solenopsis globularia								
40	Solenopsis hi01								
41	Solenopsis papuana								
42	Strumigenys emmae								
43	Strumigenys godeffroyi								
44	Strumigenys lewisi								
45	Strumigenys membranifera								
46	Strumigenys rogeri								
47	Syllophopsis sechellensis								
48	Tapinoma melanocephalum								
49	Tapinoma sessile								
50	Technomyrmex albipes	White Footed Ant							
51	Technomyrmex difficilis								
52	Technomyrmex pallipes								
53	Technomyrmex vitiensis								
54	Tetramorium bicarinatum	Guinea Ant							
55	Tetramorium caldarium								
56	Tetramorium insolens								
57	Tetramorium lanuginosum								
58	Tetramorium simillimum								
59	Tetramorium tonganum								
60	Trichomymex destructor								
61	Wasmannia auropunctata¹	Little Fire Ant							

Ants found in Hawai'i

<sup>1</sup>By law, Little Fire Ant is a regulated species (HRS 150A and HAR Chapter 4-72).

In feeding tests, Argentine ant, (*L. humile*) workers chose 25% honey water or sucrose water over granulated brown sugar or other solid foods with high protein content such as tuna meal (Baker et al., 1985). Stanley and Robinson (2007) report that of several baits available, tuna fish and Xstinguish® were the most preferred by the Black Crazy ant, (*P. longicornus*) foragers followed by sugar water and sugar water and boric acid (H<sub>3</sub>BO<sub>3</sub>). Bait preferences for ant taxa is listed in the following Table.

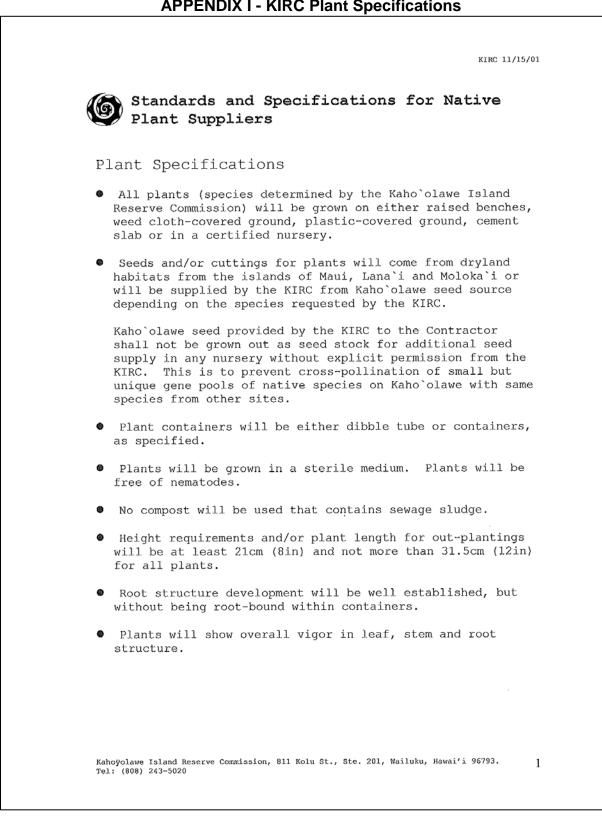
	Таха	Bait Preference	Source
1	Linepithia humile	Honey Water	Baker et al., 1985
		Sugar Water and Boric	Stanley and Robinson,
2	Paratrechina longicornis	Acid	2007

Bait preference for ant taxa

Note: Both ant taxa found on Kaho'olawe.

							-		
Kihei Nursery Pesticide Use Log									
= .	<b>-</b> .				• • • • • •				
Entry	Date	Time	Name	Pesticide Used	Concentration (%)	Carrier	Total Quantity	Area Sprayed	Comments
1									
2									
3									
4									
5									
6									
7									
8									
9									
10									
11									
12									
13									
13									
14									
15									
15									
16									
47									
17									
18									
19									
19									
20									
20						1		1	

## APPENDIX H - Pesticide Use Log



<ul> <li>Delivery Specifications</li> <li>Plants and specified quantities will be delivered to Pacific Helicopter Tours at the Pu'unene heliport, Island of Maui on specified dates to be determined by contract.</li> <li>Upon delivery, all plants will be free of alien plants, free of nematodes, free of fungal or other diseases, free of ants, and/or any type of alien organism that may be harmful to the restoration efforts on the Island of Kaho'olawe.</li> <li>Shipping boxes and containers in which plants come in will be free of unwanted alien organisms. Containers will be no bigger than 17in x 13in x 13in (1.5cu.ft.) and weigh no more than 50lbs per container.</li> <li>All plants will be inspected at the heliport for alien organisms by the KIRC prior to shipment to the island of Kaho'olawe. If the shipment does not meet agreed standards, the plants will be crejected. It is the responsibility of the vendor to remove the plants from the heliport facilities by the end of that workday, 5:00 pm.</li> <li>The Kaho'olawe Island Reserve Commission, Department of Land and Natural Resources, State of Hawai'i is the entity which regulates all access and activities within the kaho'olawe Island Reserve Commission, Menater to Island and Natural Reserve. The Commission will be the entity ourchasing the plants.</li> <li>Written quotes should be provided in writing to: Restoration Manager Kaho'olawe Island Reserve Commission</li> <li>Koi Usat.</li> <li>Wailuku, Hawai'i 96793</li> <li>For questions and additional growing and shipping requirements, call: (808) 243-5890 or 243-5031.</li> </ul>			
<ul> <li>Plants and specified quantities will be delivered to Pacific Helicopter Tours <u>at the Pu'unene heliport</u>, Island of Maui on specified dates to be determined by contract.</li> <li>Upon delivery, all plants will be free of alien plants, free of nematodes, free of fungal or other diseases, free of ants, and/or any type of alien organism that may be harmful to the restoration efforts on the Island of Kaho`olawe.</li> <li>Shipping boxes and containers in which plants come in will be free of unwanted alien organisms. Containers will be no bigger than 17in x 13in x 13in (1.5cu.ft.) and weigh no more than 50lbs per container.</li> <li>All plants will be inspected <u>at the heliport</u> for alien organisms by the KIRC prior to shipment to the island of Kaho`olawe. If the shipment does not meet agreed standards, the plants will be rejected. It is the responsibility of the vendor to remove the plants from the heliport facilities by the end of that workday, 5:00 pm.</li> <li>The Kaho`olawe Island Reserve Commission, Department of Land and Natural Resources, State of Hawai`i is the entity which regulates all access and activities within the Kaho`olawe Island Reserve. The Commission will be the entity purchasing the plants.</li> <li>Written quotes should be provided in writing to: Restoration Manager</li> <li>Kaho`olawe Island Reserve Commission 811 Kolu St.</li> <li>Wailuku, Hawai`i 96793</li> <li>For questions and additional growing and shipping requirements, call:</li> </ul>		XI	RC 11/15/01
<ul> <li>Pacific Helicopter Tours <u>at the Pu'unene heliport</u>, Island of Maui on specified dates to be determined by contract.</li> <li>Upon delivery, all plants will be free of alien plants, free of nematodes, free of fungal or other diseases, free of ants, and/or any type of alien organism that may be harmful to the restoration efforts on the Island of Kaho`olawe.</li> <li>Shipping boxes and containers in which plants come in will be free of unwanted alien organisms. Containers will be no bigger than 17in x 13in x 13in (1.5cu.ft.) and weigh no more than 50lbs per container.</li> <li>All plants will be inspected <u>at the heliport</u> for alien organisms by the KIRC prior to shipment to the island of Kaho`olawe. If the shipment does not meet agreed standards, the plants will be rejected. It is the responsibility of the vendor to remove the plants from the heliport facilities by the end of that workday, 5:00 pm.</li> <li>The Kaho`olawe Island Reserve Commission, Department of Land and Natural Resources, State of Hawai`i is the entity which regulates all access and activities within the Kaho`olawe Island Reserve Commission %11 be the entity purchasing the plants.</li> <li>Written quotes should be provided in writing to: Restoration Manager Kaho`olawe Island Reserve Commission 811 Kolu St. Wailuku, Hawai`i 96793</li> <li>For questions and additional growing and shipping requirements, call:</li> </ul>	De	elivery Specifications	
<ul> <li>free of nematodes, free of fungal or other diseases, free of ants, and/or any type of alien organism that may be harmful to the restoration efforts on the Island of Kaho'olawe.</li> <li>Shipping boxes and containers in which plants come in will be free of unwanted alien organisms. Containers will be no bigger than 17in x 13in x 13in (1.5cu.ft.) and weigh no more than 50lbs per container.</li> <li>All plants will be inspected <u>at the heliport</u> for alien organisms by the KIRC prior to shipment to the island of Kaho'olawe. If the shipment does not meet agreed standards, the plants will be rejected. It is the responsibility of the vendor to remove the plants from the heliport facilities by the end of that workday, 5:00 pm.</li> <li>The Kaho'olawe Island Reserve Commission, Department of Land and Natural Resources, State of Hawai'i is the entity which regulates all access and activities within the Kaho'olawe Island Reserve Commission will be the entity purchasing the plants.</li> <li>Written quotes should be provided in writing to: Restoration Manager Kaho'olawe Island Reserve Commission 811 Kolu St.</li> <li>Wailuku, Hawai'i 96793</li> <li>For questions and additional growing and shipping requirements, call:</li> </ul>	6	Pacific Helicopter Tours at the Pu'unene heliport, Is	sland
<ul> <li>be free of unwanted alien organisms. Containers will be no bigger than 17in x 13in x 13in (1.5cu.ft.) and weigh no more than 50lbs per container.</li> <li>All plants will be inspected at the heliport for alien organisms by the KIRC prior to shipment to the island of Kaho'olawe. If the shipment does not meet agreed standards, the plants will be rejected. It is the responsibility of the vendor to remove the plants from the heliport facilities by the end of that workday, 5:00 pm.</li> <li>The Kaho'olawe Island Reserve Commission, Department of Land and Natural Resources, State of Hawai'i is the entity which regulates all access and activities within the Kaho'olawe Island Reserve. The Commission will be the entity purchasing the plants.</li> <li>Written quotes should be provided in writing to: Restoration Manager Kaho'olawe Island Reserve Commission 811 Kolu St.</li> <li>Wailuku, Hawai'i 96793</li> <li>For questions and additional growing and shipping requirements, call:</li> </ul>	•	free of nematodes, free of fungal or other diseases, of ants, and/or any type of alien organism that may a harmful to the restoration efforts on the Island of	free
<pre>organisms by the KIRC prior to shipment to the island of Kaho`olawe. If the shipment does not meet agreed standards, the plants will be rejected. It is the responsibility of the vendor to remove the plants from the heliport facilities by the end of that workday, 5:00 pm.</pre> The Kaho`olawe Island Reserve Commission, Department of Land and Natural Resources, State of Hawai`i is the entity which regulates all access and activities within the Kaho`olawe Island Reserve. The Commission will be the entity purchasing the plants. Written quotes should be provided in writing to: Restoration Manager Kaho`olawe Island Reserve Commission 811 Kolu St. Wailuku, Hawai`i 96793 For questions and additional growing and shipping requirements, call:	۲	be free of unwanted alien organisms. Containers will bigger than 17in x 13in x 13in (1.5cu.ft.) and weigh	l be no
<pre>and Natural Resources, State of Hawai`i is the entity which regulates all access and activities within the Kaho`olawe Island Reserve. The Commission will be the entity purchasing the plants. Written quotes should be provided in writing to: Restoration Manager Kaho`olawe Island Reserve Commission 811 Kolu St. Wailuku, Hawai`i 96793 For questions and additional growing and shipping requirements, call:</pre>	•	organisms by the KIRC prior to shipment to the island Kaho`olawe. If the shipment does not meet agreed standards, the plants will be rejected. It is the responsibility of the vendor to remove the plants fro	d of om the
Restoration Manager Kaho`olawe Island Reserve Commission 811 Kolu St. Wailuku, Hawai`i 96793 For questions and additional growing and shipping requirements, call:	an re Is	d Natural Resources, State of Hawai`i is the entity w gulates all access and activities within the Kaho`ola land Reserve. The Commission will be the entity purc	hich we
requirements, call:	Re Ka 81	storation Manager ho`olawe Island Reserve Commission 1 Kolu St.	
	re	quirements, call:	

## **APPENDIX J – FIFRA and US EPA Worker Protection Standards**

Federal Insecticide, Fungicide and Rodenticide Act (FIFRA)

The storage of pesticides is regulated under FIFRA which governs the sale distribution and use of pesticides in the United States. The Act provides for federal regulation of pesticide distribution, sale, and use. All pesticides distributed or sold in the United States must be registered (licensed) by EPA. Before EPA may register a pesticide under FIFRA, the applicant must show, among other things, that using the pesticide according to specifications "will not generally cause unreasonable adverse effects on the environment." FIFRA defines the term "unreasonable adverse effects on the environment' to mean: " (1) any unreasonable risk to man or the environment, taking into account the economic, social, and environmental costs and benefits of the use of any pesticide, or (2) a human dietary risk from residues that result from a use of a pesticide in or on any food inconsistent with the standard under section 408 of the Federal and Food. Cosmetic Act." Drua. (http://www.agriculture.senate.gov/imo/media/doc/FIFRA.pdf).

The storage of pesticides is regulated under FIFRA which governs the sale, distribution and use of pesticides in the United States, pesticides are regulated under FIFRA until they are disposed. Then they are regulated by Resource Conservation and Recovery Act (RCRA) which ensures the responsible management of hazardous and non-hazardous waste. An Emergency Response Plan will be in place in case of an accident or Pesticide spill. Contact names and phone numbers to the KIRC and Hawai'i Poison Control Center emergency response personnel will be available on site. The list of pesticides should be readily available for emergency responders. Please use Proper Personnel Protective Equipment (PPE) and immediately report all spills and accidents to KIRC personnel. Follow guidelines on pesticide labels and document quantity of pesticide used.

#### US EPA Worker Protection Standard:

The Worker Protection Standard (40 CFR Part 170) from the US EPA are regulations reducing the risk of pesticide poisonings and injuries among pesticide handlers. The standard contains requirements for pesticide safety training, notification of pesticide applications, personnel protective equipment (PPE), restricted entry intervals following pesticide application, decontamination supplies and emergency medical assistance. To protect the health and safety of workers and handlers, employers are responsible for training them in the safe use of pesticides. The training manual for the Worker Protection Standard for Agricultural Pesticides (http://www.epa.gov/oecaagct.htc.html) provides detailed information on who is covered and how to meet regulatory requirements. The WPS requires that owners and employers on agricultural establishments provide protections to workers and handlers from potential pesticide exposure and provide mitigations in case exposures may occur (MDAR, 2010). The Occupational Safety and Health Administration (OSHA) "Right to Know" Act will be clearly displayed in the Kihei Nursery area for workers and information on chemical hazards.

USDA Animal and Plant Health Inspection Service (APHIS):

APHIS is a multi-faceted Agency with a mission that includes protecting and promoting US agricultural health, regulating genetically engineered organisms, administering the Animal WeLittle Fire Antre Act and carrying out wildlife damage management activities. These efforts support the overall mission of USDA, which is to protect and promote food, agriculture, and natural resources. (https://www.aphis.usda.gov/aphis/banner/aboutaphis)

Safety Data Sheets (SDS):

Safety Data Sheets (SDS) sheets will be readily available on site for safety concerns and proper use of Pesticides. All chemicals used at the Kihei Nursery and in this Biosecurity Plan will have a SDS on file to provide safety information and the correct application for the personnel using them. Also, the KIRC Health and Safety Plan (KIRC, 2003) complies with Title 29 of the Code of Federal Regulations Part 191 of the US Department of Labor Occupational Safety and Health Administration (OSHA), the Hawai'i Occupational Health and Safety Division (HIOSH) and US EPA regulations.

#### **Emergency Eyewash**

Eyewash meeting the requirements of the ANSI standard Z358.1-1990 should be utilized at the work sites for hands free irrigation for both eyes for at least 15 minutes at a flow rate of at least 0.4 gallons / minute.



**Emergency Eye Wash** 

	APPENDIX K - Four Botanical Surveys performed on Kahoʻolawe in 2015 Taxa Base Camp I Z Quail I Z One Hakioawa								
	Таха	Base Camp	LZ Quail	LZ One	Hakioawa				
1	Abutilon grandifolium	1			1				
2	Abutilon incanum	1			1				
3	Ageratum conyzoides				1				
4	Alternanthera caracasana				1				
5	Alternanthera pungens	1							
6	Asclepias physocarpa			1	1				
7	Atriplex semibaccata		1	1	1				
8	Batis maritima				1				
9	Boerhavia coccinea	1	1						
10	Bothriochloa pertusa	1		1	1				
11	Broussonetia papyrifera				1				
12	Calyptocarpus vialis				1				
13	Cenchrus ciliaris	1	1	1	1				
14	Chamaecrista nictitans var. glabrata			1	1				
15	Chenopodium murale				1				
16	Chenopodium oahuense				1				
17	Chloris barbata				1				
18	Chloris virgata	1			1				
19	Conyza bonariensis		1	1					
20	Cordia subcordata				1				
21	Cyanthillium cinereum				1				
22	Dactyloctenium aegyptium				1				
23	Desmanthus pernambucanus	1		1					
24	Desmodium triflorum		1	1					
25	Digitaria insularis			1	1				
26	Dodonaea viscosa	1			1				
27	Eclipta prostrata				1				
28	Emilia fosbergii	1	1	1	1				
29	Eragrostis amabilis	1							
30	Erythrina sandwicensis				1				
31	Euphorbia hirta	1			1				
32	Euphorbia hyssopifolia				1				
33	Gossypium tomentosum	1			1				
34	Heteropogon contortus	1	1	1	1				
35	Heterotheca grandiflora		1						

# APPENDIX K - Four Botanical Surveys performed on Kaho'olawe in 2015

	Таха	Base Camp		LZ One	Hakioawa
36	Indigofera spicata	1			
37	Ipomoea pes-caprae				1
38	Jacquemontia sandwicensis				
39	Lantana camara			1	
40	Leonotis nepetifolia				
41	Leucaena leucocephala	1	1	1	
42	Macroptilium atropurpureum		1	1	
43	Macroptilium lathyroides	1	1	1	
44	Malvastrum coromandelianum subsp. coromandelianum				
45	Melinis repens		1	1	
46	Merremia aegyptia	1			
47	Myoporum sandwicense				
48	Neonotonia wightii			1	
49	Nicotiana glauca			1	
50	Ocimum gratissimum				
51	Pennisetum polystachion	1	1		
52	Pluchea carolinensis (odorata)		1	1	
53	Pluchea indica				
54	Pluchea x fosbergii			1	
55	Portulaca oleracea	1			
56	Portulaca pilosa				
57	Prosopis pallida	1	1		
58	Psilotum nudum		1		
59	Salsola tragus		1		
60	Scaevola taccada				
61	Senecio madagascariensis		1	1	
62	Sesuvium portulacastrum				
63	Setaria verticilliata				
64	Sida ciliaris				
65	Sida fallax	1		1	
66	Sonchus oleraceus			1	
67	Sporobolus africanus	1			
68	Sporobolus virginicus				
69	Stachytarpheta jamaicensis			1	
70	Stapelia gigantea				
71	Synedrella nodiflora				
72	Tamarix aphylla			1	

	APPENDIX K - Four Botanical Sur	veys performed	on Kahoʻo	lawe in 2	015
	Таха	Base Camp	LZ Quail	LZ One	Hakioawa
73	Thespesia populnea				1
74	Tragus berteronianus	1			
75	Tribulus Sp. (cistoides?)	1			
76	Tridax procumbens	1		1	
77	Urochloa maxima (Megathyrsus maximus)		1	1	1
78	Vachellia farnesiana	1			1
79	Verbena litoralis			1	
80	Vitex rotundifolia				1
81	Waltheria indica	1	1	1	1
82	Xanthium strumarium var. canadense				1
	Sum	28	20	29	59

Appendix K. Four Botanical Surveys on Kaho'olawe in 2015

	Appendix L – Flora Survey of Kahoʻolawe			
No.	Family	Species	Species	
1	Malvaceae	Abutilon grandifolium	hairy abutilon	
2	Malvaceae	Abutilon incanum	hoary abutilon	
3	Fabaceae	Acacia confusa	Formosa koa	
4	Fabaceae	Acacia mearnsii	black wattle	
5	Asteraceae	Acanthospermum australe	spiny-bur	
6	Pteridaceae	Adiantum hispidulum	rough maidenhair fern	
7	Asparagaceae	Agave sisalana	sisal, sisal hemp, century plant	
8	Asteraceae	Ageratum conyzoides	maile honohono	
9	Amaranthaceae	Alternanthera caracasana	mat chaff flower	
10	Amaranthaceae	Alternanthera pungens	khaki weed	
11	Apocynaceae	Alyxia stellata	maile	
12	Amaranthaceae	Amaranthus spinosus	spiny amaranth	
13	Amaranthaceae	Amaranthus viridis	slender amaranth	
14	Primulaceae	Anagalis arvensis	Scarlet pimpernel	
15	Plantaginaceae	Antirrhinum orontium	lesser snapdragon	
16	Papaveraceae	Argemone glauca var. glauca	pua kala	
17	Asteraceae	Artemisia australis	hinahina	
18	Apocynaceae	Asclepias curassavica	butterfly weed	
19	Apocynaceae	Asclepias physocarpa	balloon plant	
20	Amaranthaceae	Atriplex semibaccata	Australian saltbush	
21	Bataceae	Batis maritima	Pickleweed	
22	Asteraceae	Bidens alba var. radiata	Spanish needle	
23	Asteraceae	Bidens mauiensis	kookoolau	
24	Asteraceae	Bidens pilosa	Spanish needle	
25	Nyctaginaceae	Boerhavia acutifolia	alena	
26	Nyctaginaceae	Boerhavia coccinea	boerhavia	
27	Nyctaginaceae	Boerhavia herbstii	alena	
28	Nyctaginaceae	Boerhavia repens	alena	
29	Poaceae	Bothriochloa bladhii	bluestem	
30	Poaceae	Bothriochloa pertusa	pitted beardgrass	
31	Moraceae	Broussonetia papyrifera	wauke, paper mulberry	
32	Asteraceae	Calyptocarpus vialis	straggler daisy	
33	Capparaceae	Capparis sandwichiana	maiapilo	
34	Cyperaceae	Carex meyenii	carex	
35	Casuarinaceae	Casuarina equisetifolia	common ironwood	
36	Casuarinaceae	Casuarina glauca	longleaf ironwood	
37	Apocynaceae	Catharanthus roseus	Madagascar periwinkle	
38	Poaceae	Cenchrus ciliaris	buffelgrass	
39	Poaceae	Cenchrus echinatus	sandbur	
40	Poaceae	Cenchrus purpureus	cane grass	
41	Poaceae	Cenchrus setaceus	fountain grass	
41	Poaceae	Cenchrus setaceus Cenchrus tribuloides	sandbur	
42	Asteraceae	Centaurea melitensis	yellow star thistle	
43 44	Gentianaceae	Centaurium erythraea subsp. erythraea	bitter herb	
44 45	Fabaceae	Chamaecrista nictitans var. glabrata	partridge pea	
45 46	Euphorbiaceae		· · · ·	
46 47		Chamaesysce prostrata Chenopodium carianatum	prostrate spurge chenodpodium	
	Chenopodiaceae			
48	Chenopodiaceae	Chenopodium murale	goosefoot, lamb's	

# **APPENDIX L - Flora Survey of Kaho'olawe**

	Appendix L – Flora Survey of Kahoʻolawe		
No.	Family	Species	Species
			quarters
49	Chenopodiaceae	Chenopodium oahuense	aweoweo
50	Poaceae	Chloris barbata	swollen fingergrass
51	Poaceae	Chloris divaricata var. divaricata	stargrass
52	Poaceae	Chloris truncata	fingergrass
53	Poaceae	Chloris virgata	feather fingergrass
54	Asteraceae	Cirsium vulgare	bull thistle, pua kala
55	Arecaceae	Cocos nucifera	niu, coconut
56	Rubiaceae	Coffea arabica	Arabian coffee
57	Asteraceae	Conyza bonariensis	hairy horseweed
58	Asteraceae	Conyza canadensis	horseweed
59	Boraginaceae	Cordia subcordata	kou
60	Hymenophyllaceae	Crepidomanes minutum	filmy fern
61	Convolvulaceae	Cressa truxillensis	cressa
62	Fabaceae	Crotalaria incana	fuzzy rattlepod
63	Cucurbitaceae	Cucumis dipsaceus	teasel gourd
64	Asteraceae	Cyanthillium cinereum	little ironweed
65	Poaceae	Cynodon dactylon	Bermuda grass
66	Cyperaceae	Cyperus gracilis	McCoy grass
67	Cyperaceae	Cyperus phleoides var. phleoides	Cyperus
68	Poaceae	Dactyloctenium aegyptium	beach wiregrass
69	Fabaceae	Desmanthus pernambucanus	slender mimosa
70	Fabaceae	Desmodium sandwicense	Spanish clover
71	Fabaceae	Desmodium tortuosum	Florida beggarweed
72	Fabaceae	Desmodium triflorum	tick clover
73	Poaceae	Dichanthium aristatum	Wilder grass
74	Poaceae	Dichanthium sericeum	Australian bluestem
75	Poaceae	Digitaria ciliaris	Henry's crabgrass
76	Poaceae	Digitaria insularis	sourgrass
77	Sapindaceae	Dodonaea viscosa	'Aʻali <sup>ĭ</sup> i
78	Pteridaceae	Doryopteris decipiens	iwaiwa
79	Pteridaceae	Doryopteris decora	iwaiwa
80	Amaranthaceae	Dysphania carinata	goosefoot, lamb's quarters
81	Asteraceae	Dyssodia tenuiloba	dogweed, Dahlberg daisy
82	Poaceae	Échinochloa colona	jungle-rice
83	Asteraceae	Eclipta prostrata	false daisy
84	Poaceae	Ehrharta stipoides	meadow ricegrass
85	Cyperaceae	Eleocharis calva	kohekohe, pipiwai, spikerush
86	Asteraceae	Emilia fosbergii	pualele
87	Poaceae	Eragrostis amabilis	lovegrass
88	Poaceae	Eragrostis cilianensis	stinkgrass
89	Poaceae	Eragrostis curvula	lovegrass
90	Poaceae	Eragrostis grandis	lovegrass
91	Poaceae	Eragrostis leptophylla	lovegrass
92	Poaceae	Eragrostis pectinacea	Carolina lovegrass
93	Poaceae	Eragrostis variabilis	kawelu, emoloa,
			kalamalo
94	Asteraceae	Erechtites valerianifolia	fireweed
95	Fabaceae	Erythrina sandwicensis	wiliwili
96	Myrtaceae	Eucalyptus spp.	Eucalyptus

	· - ··	Appendix L – Flora Survey of Kahoʻolawe	
No.	Family	Species	Species
97	Euphorbiaceae	Euphorbia celastroides var. amplectens	akoko
98	Euphorbiaceae	Euphorbia celastroides var. stokesii	akoko
99	Euphorbiaceae	Euphorbia heterophylla	spurge
100	Euphorbiaceae	Euphorbia hirta	hairy spurge
101	Euphorbiaceae	Euphorbia hyssopifolia	hyssopleaf sandmat
102	Euphorbiaceae	Euphorbia prostrata	prostrate spurge
103	Euphorbiaceae	Euphorbia skottsbergii var. vaccinioides	akoko
104	Santalaceae	Exocarpos gaudichaudii	hulumoa
105	Moraceae	Ficus microcarpa	Chinese banyan
106	Asteraceae	Flaveria trinervia	flaveria
107	Asparagaceae	Furcreae foetida	Mauritius hemp
108	Asteraceae	Galinsoga parviflora	gallant soldier
109	Asteraceae	Gamochaeta pensylvanica	purple cudweed
110	Malvaceae	Gossypium tomentosum	mao, Hawaiian cotton
111	Rhamnaceae	Gouania hillebrandii	gouania
112	Proteaceae	Grevillea robusta	silk oak
113	Boraginaceae	Heliotropium curassavicum	nena, seaside heliotrope
114	Poaceae	Heteropogon contortus	pili
115	Asteraceae	Heterotheca grandiflora	telegraph weed
116	Cactaceae	Hylocereus undatus	night-blooming cereus
117	Asteraceae	Hypochoeris glabra	smooth cat's-ear
118	Asteraceae	Hypochoeris radicata	hairy cat's-ear, gosmore
119	Fabaceae	Indigofera suffruticosa	indigo
120	Convolvulaceae	Ipomoea cairica	ivy-leaved morning glory,
120	Convolvulaceae		koali ai
121	Convolvulaceae	Ipomoea indica	morning glory, koali awa
122	Convolvulaceae	Ipomoea pes-caprae	pohuehue, beach morning glory
123	Convolvulaceae	Ipomoea tuboides	Hawaiian moon flower
123	Convolvulaceae	Jacquemontia sandwicensis	pau o Hi'iaka
125	Fabaceae	Kanaloa kahoolawensis	kanaloa
125	Poaceae		
120		Lachnagrostis filiformis Lactuca sativa	heupueo
	Asteraceae		prickly lettuce
128	Verbenaceae	Lantana camara	lantana
129	Lamiaceae	Leonotis nepetifolia	lion's ear, lion's tail
130	Brassicaceae	Lepidium didymum	swinecress
131	Brassicaceae	Lepidium oblongum	pepperwort, peppergrass
132	Fabaceae	Leucaena leucocephala	koa haole, ekoa, lilikoa
133	Asteraceae	Lipochaeta rockii	nehe
134	Asteraceae	Lipochaeta succulenta	nehe
135	Solanaceae	Lycium sandwicense	ohelo kai
136	Primulaceae	Lysimachia arvensis	scarlet pimpernel
137	Fabaceae	Macroptilium atropurpureum	twining cow pea
138	Fabaceae	Macroptilium lathyroides	erect cow pea
139	Malvaceae	Malva parviflora	cheese weed
140	Malvaceae	Malvastrum coromandelianum subsp.	mallow
		coromandelianum	
141	Anacardiaceae	Mangifera indica	mango
142	Asteraceae	Melanthera bryanii	nehe
143	Asteraceae	Melanthera integrifolia	nehe
144	Asteraceae	Melanthera lavarum	nehe
145	Poaceae	Melinis minutiflora	molasses grass

No.	Eamily	Appendix L – Flora Survey of Kahoʻola Species	
	Family		Species
146	Poaceae	Melinis repens	Natal redtop
147	Convolvulaceae	Merremia aegyptia Momordica charantia	hairy merremia bitter melon
148	Cucurbitaceae		
149	Myoporaceae	Myoporum sandwicense	naio, false sandalwood
150	Fabaceae	Neonotonia wightii	glycine
151	Lomariopsidaceae	Nephrolepis brownii	sword fern
152	Urticaceae	Neraudia sericea	neraudia
153	Solanaceae	Nicotiana glauca	tree tobacco
154	Solanaceae	Nicotiana tabacum	tobacco
155	Amaranthaceae	Nototrichium sandwicense	kului
156	Lamiaceae	Ocimum gratissimum	wild basil
157	Rubiaceae	Oldenlandia corymbosa	Old World diamond flower
158	Ophioglossaceae	Ophioglossum polyphyllum	pololei, adder's tongue
159	Cactaceae	Opuntia ficus-indica	panini
160	Oxalidaceae	Öxalis corniculata	yellow wood sorrel
161	Poaceae	Panicum fauriei var. fauriei	panicum
162	Poaceae	Panicum fauriei var. latius	panicum
163	Poaceae	Panicum ramosius	panicum
164	Poaceae	Panicum torridum	kakonakona
165	Asteraceae	Perityle emoryi	rock daisy
166	Pteridaceae	Pityrogramma austroamericana	goldfern
167	Pteridaceae	Pityrogramma calomelanos	silverfern
168	Asteraceae	Pluchea carolinensis	sourbush, marsh
			fleabane
169	Asteraceae	Pluchea indica	Indian fleabane
170	Asteraceae	Pluchea x fosbergii	marsh fleabane
171	Plumbaginaceae	Plumbago zeylanica	iliee
172	Caryophyllaceae	Polycarpon tetraphyllum	four-leaved allseed
173	Portulacaceae	Portulaca molokiniensis	ihi
174	Portulacaceae	Portulaca oleracea	pigweed
175	Portulacaeae	Portulaca pilosa	pigweed
176	Portulacaceae	Portulaca villosa	ihi
177	Fabaceae	Prosopis pallida	kiawe
178	Psilotaceae	Psilotum nudum	moa
179	Brassicaceae	Raphanus sativus	wild radish
180	Euphorbiaceae	Ricinus communis	castor bean
181	Amaranthaceae	Salsola tragus	Russian thistle,
182	Santalaceae	Santalum ellipticum	tumbleweed iliahialoe, coast
102			sandalwood
183	Goodeniaceae	Scaevola taccada	naupaka kahakai
184	Asteraceae	Senecio madagascariensis	fireweed
185	Fabaceae	Senna gaudichaudii	kolomona
186	Fabaceae	Sesbania tomentosa	ohai
187	Aizoaceae	Sesuvium portulacastrum	akulikuli, sea purslane
188	Poaceae	Setaria verticillata	bristly foxtail
189	Cucurbitaceae	Sicyos pachycarpus	anunu
190	Malvaceae	Sida ciliaris	red sida
191	Malvaceae	Sida fallax	ilima
192	Malvaceae	Sida rhombifolia	sida
193	Asteraceae	Sigesbeckia orientalis	small yellow crown-bea

	Appendix L – Flora Survey of Kahoʻolawe			
No. Family Species			Species	
194	Brassicaceae	Sisymbrium altissimum	tumble mustard	
195	Solanaceae	Solanum americanum	glossy nightshade,	
			popolo	
196	Solanaceae	Solanum linnaeanum	apple of Sodom	
197	Solanaceae	Solanum lycopersicum	tomato	
198	Asteraceae	Sonchus oleraceus	sow thistle, pualele	
199	Asteraceae	Sphagneticola trilobata	Wedelia	
200	Poaceae	Sporobolus africanus	rattail grass	
201	Poaceae	Sporobolus pyramidatus	dropseed	
202	Poaceae	Sporobolus virginicus	akiaki	
203	Verbenaceae	Stachytarpheta jamaicensis	Jamaica vervain	
204	Apocynaceae	Stapelia gigantea	zulu giant	
205	Asteraceae	Synedrella nodiflora	nodeweed	
206	Tamaraceae	Tamarix aphylla	tamarix	
207	Fabaceae	Tephrosia purpurea var. purpurea	auhuhu, ahuhu	
208	Malvaceae	Thespesia populnea	milo	
209	Asteraceae	Thymophylla tenuiloba	dog fennel	
210	Poaceae	Tragus berteronianus	bur grass	
211	Zygophyllaceae	Tribulus cistoides	nohu	
212	Aiaoaceaea	Trianthema portulacastrum	Giant Pigweed - New island record (12/2017)	
213	Asteraceae	Tridax procumbens	coat buttons	
214	Poaceae	Urochloa decumbens	signal grass	
215	Poaceae	Urochloa maxima	Guinea grass	
216	Fabaceae	Vachellia farnesiana	klu	
217	Verbenaceae	Verbena litoralis	vervain, oi	
218	Asteraceae	Verbesina encelioides	golden crown-beard	
219	Fabaceae	Vigna o-wahuensis	vigna	
220	Lamiaceae	Vitex rotundifolia	pohinahina	
221	Malvaceae	Waltheria indica	uhaloa	
222	Asteraceae	Xanthium strumarium var. canadense	cocklebur	
223	Asteraceae	Zinnia peruviana	pua pihi	

Appendix L. Flora Survey of Kaho'olawe

Non-native flora from Starr Environmental, Bishop Museum Plant database for Kaho'olawe. (<u>http://www2.bishopmuseum.org/HBS/checklist/query.asp?grp=Plant</u>) Also, Corn et al., 1980.

	Таха	Common Name	Hawaiian Name
1	Anous minutus	Black Noddy	Noio ('Eki'eki)
2	Arenaria interpres	Ruddy Turnstone	'Akekeke
3	Asio flammeus sandwichensis	Short Eared Owl	Pueo
4	Bulweria bulwerii	Bulwer`s Petrel	'Ou
5	Calidris alba	Sanderling	Hunakai
6	Chelonia mydas	Green Turtle	Honu
7	Fregata minor palmerstoni	Frigate Bird	ʻlwa
8	Halocaridina rubra	Anchialine Pool Shrimp	Opae ula
9	Heteroscelus incanus	Wandering Tattler	'Ulili
10	Lasiurus cinerus semotus (E)	Hawaiian Hoary Bat	'Ōpe'a pe'a
11	Larus sp.	Migratory gulls	
12	Manduca blackburni (E)	Blackburn's Sphinx Moth	
13	Neomonachus schauinslandi (E)	Hawaiian Monk Seal	llio holo i ka uaua
14	Numenis tahitiensis	Bristle thighed curlew	Kioea
15	Nycticorax nyticorax	Black Crowned Night Heron	'Auku'u
16	Oceanodroma castro (E)	Band rumped storm petrel	'Ake'ake
17	Oceanodroma tristrami	Tristans Storm Petrel	
18	Phaethon lepturus	White Tail Tropic Bird – Sea Cliffs	Koa'e Kea
19	Phaethon rubricauda	Red Tail Tropic Bird – Sea Cliffs	Koa'e Ula
20	Phoebastria immutabilis	Laysan Albatross	Moli
21	Pterodroma sandwichensis (E)	Hawaiian Petrel	Ua'u
22	Pluvialis squatarola	Black-bellied Plover	
23	Pluvialis fulva	Pacific Golden Plover	Kolea
24	Puffinus pacificus	Wedge-tailed Shearwater	'Ua'u kani
25	Sterna fuscata	Sooty Tern	'Ewa'ewa
26	Sula dactylatra	Masked Booby	'A
27	Sula leucogaster	Brown Booby	'A
28	Sula sula	Red footed Booby	'A
29	Triops longicaudata	Dinosaur Shrimp	

# APPENDIX M - Native Fauna Recorded on Kaho'olawe

Appendix M. Native Fauna Recorded on Kaho'olawe. (E) = Federally Endangered

	Таха	Common Name	IAS
1	Acridotheres tristis	Common Myna	
2	Alectoris chukar	Chukar	
3	Alauda arvensis	Eurasian Skylark	
4	Anas sp.	Unidentified Duck	
5	Callipepla gambelii	Gambel's Quail	
6	Cardinalis cardinalis	Northern Cardinal	
7	Carpodacus mexicanus	House Finch	
8	Cettia diphone	Japanese Bush-warbler	
9	Columba livia	Rock Dove	
10	Cryptoblepharus boutoni poeciloplerus	Snake-eyed Skink	
11	Emoia cyanura	Azur-tailed Skink	
12	Felis catus	Feral Cat	*
13	Gehyro mutiliata	Stump-toed Gecko	
14	Geopelia striata	Zebra Dove	
15	Hemidactylus frenatus	House gecko	
16	Hemidactylus garnoti	Indo-Pacifc Gecko (Fox gecko)	
17	Hemiphllodactylus typus typus	Tree Gecko	
18	Leiolopisma metallicum	Metallic Skink	
19	Lepidodactylus lugubris	Mourning Gecko	
20	Ligia sp.		
21	Lipinia noctua noctua	Moth Skink	
22	Lonchura malabarica	Warbling Silverbill	
23	Lonchura punctulata	Nutmeg Mannikin	
24	Mimus polyglottos	Northern Mockingbird	
25	Mus musculus	House Mouse	*
26	Paroaria coronata	Red-crested Cardinal	
27	Passer domesticus	House Sparrow	
28	Rattus exulans	Polynesian Rat	*
29	Streptopelia chinensis	Spotted Dove	
30	Tyto alba	Barn Owl	*
31	Zosterops japonicus	Japanese White-eye	

<b>APPENDIX N - Non Native Fauna</b>	Recorded on Kaho'olawe
--------------------------------------	------------------------

Appendix N. Non Native Fauna Recorded on Kaho'olawe

\* = IAS

Appendix O - Arthropods Recorded on Kahoʻolawe			
Number	Таха	Common Name	
1	Acanthoscelides obtectus (?)	Bean Weevil	
2	Achaea janata	Castor Semi Looper	
3	Acrosticha apicalis		
4	Aedes albopictus		
5	Afrolistrophorus musculus	Fur Mite	
6	Algarobius bottimeri	Kiawe Bean Weevil	
7	Allograpta exotica	Syrphid Fly	
8	Allograpta obliqua	Hover fly	
9	Alydus pilosus	Broad Headed bug	
10	Amastra morticina	Amastrid Land Snail	
11	Amastra sp.	Amastrid Land Snail	
12	Amorbia (emigratella?)	Mexican Leaf Roller	
13	Amphicerus cornutus	Powderpost Bostrichid	
14	Ampulex compressa	Emerald Cockroach Wasp	
15	Anacamptodes fragilaria	Koa Haole Moth, Citrus Looper	
16	Anax junius	Green Darner Dragonfly	
17	Androlaelaps hermaphrodita		
18	Anoplolepis gracilipes	Yellow Crazy Ant	
19	Anthicus vexator		
20	Aphelacarus sp.		
21	Aphis nerii		
22	Apis mellifera	European Honey Bee	
23	Aracerus levipennis		
24	Archytas cirphis	Mexican Cutworm Tachinid	
25	Argiope appensa	Garden Spider	
26	Argius cingulata	Sweet Potato Hornworm	
27	Ascalapha odorata	Black Witch	
28	Asynonychus godmanii	Fuller Rose weevil	
29	Atropacarus singularis		
30	Bactrocera dorsalis	Oriental Fruit Fly	
31	Barichneumon californicus		
32	Blaesoxipha plinthopyga		
33	Borborillus sordidus		
34	Brachydeutera hebes		
35	Brachydeutera ibari		
36	Brachystomella? contorta?		
37	Bradybaena similaris	Succineid Snail	
38	Bradysia nr. hoyti	(bishopi?)	
39	Bradysia radicum		

**APPENDIX O - Arthropods Recorded on Kaho'olawe** 

Appendix O - Arthropods Recorded on Kahoʻolawe			
Number	Таха	Common Name	
40	Bradysia spatitergum		
41	Bradysia tritici		
42	Brephidium exilis	Western Pigmy Blue	
43	Brumoides saturalis		
44	Bryania bipunctata		
45	Caconemobius howarthi?		
46	Cadrema pallida		
47	Camponotus variegatus	Carpenter Ant	
48	Canaceoides angulatus		
49	Carabidae sp.	Carabid Beetle	
50	Cardiocondyla sp.	Ant	
51	Ceratina arizonensis	Small Carpenter Bee (native)	
52	Ceropsilopa coquilletti		
53	Chaetogaedia monticola		
54	Cheiracanthium diversum?	Pale Leaf Spider	
55	Cheiracanthium mordax		
56	Chelonus blackburni		
57	Chrysodeixis erisoma	Green Garden Looper	
58	Chrysomya megacephala	Oriental Blow Fly	
59	Chrysosoma globiferum		
60	Chrysosoma sp.		
61	Clasiopella uncinata		
62	Clogmia albipunctata?		
63	Coccinella septempunctata	Seven Spotted Ladybird	
64	Coelophora inequalis		
65	Collembola	Springtail	
66	Copromyza equina	opiniguai	
67	Corythuca morrilli	Morrill Lace Bug	
68	Cosymbia serrulata	Geometrid caterpillar/Kiawe Flower Looper	
69	Cremastobombycia lantanella	Lantana Leaf Miner	
70	Cryptolaemus montrouzieri	Mealy Bug Destroyer	
71	Cryptotermes brevis	Drywood Termite	
72	Ctenolepisma sp.	Bristletail	
73	Cubaris murina		
74	Curinus coeruleus	Metallic Blue Ladybird Beetle	
75	Cyclophora nanaria	Dwarf Tawny Wave	
76	Danaus plexippus	Monarch butterfly	
77	Delta campaniforme ssp. Esuiens	Yellow and Black Potter Wasp	
78	Delta campniforme	Yellow Potter Wasp	
79	Diachus auratus	Bronze Leaf Beetle	

Appendix O - Arthropods Recorded on Kahoʻolawe			
Number	Таха	Common Name	
80	Diomus notescens	Minute Two Spotted Ladybird	
81	Dioxyna sorocula		
82	Diploptera punctata	Cypress Cockroach	
83	Diptera sp.	Aquatic Fly	
84	Dolichurus stantoni	Black Cockroach Wasp	
85	Draeculacephala minerva		
86	Drosophila melanogaster		
87	Drosophila sulfurigaster bilimbata		
88	Ectemnius distinctus	Sphecid wasp	
89	Ectemnius mandibularis	Sphecid wasp	
90	Ectomyelois ceratoniae	Carob Moth	
91	Eidoleon wilsoni, E. perjurus	Hawaiian Ant Lion	
92	Elaphria nucicolora		
93	Entomobrya atrocincta		
94	Entomobrya multifasciata		
96	Epitrix hirtipennis	Flea Beetle	
95	Eristalinus arvorum	Syrphid Fly	
97	Ethirothrips brevis		
98	Ethonia nigroapicella	Kou Leaf Worm	
99	Eublemma accedens	Uhaloa Moth	
100	Euborellia annulipes	Earwig	
101	Euborellia eteronoma	Earwig	
102	Eucelatoria armigera		
103	Euchromius ocelleus	Grass veneer moth	
104	Eupodes hawaiiensis		
105	Euryomma? peregrina		
106	Euthyrrhapha pacifica	Pacific cockroach	
107	Evania appendigaster	Larger ensign wasp	
108	Eysarcoris ventralis	Small Stinkbug	
109	Folsomides? parvulus?		
110	Galumna flabellifera		
111	Gasteracantha mammosa	Asian spiny backed spider	
112	Gastrocopta servillis	Pupillid Land Snail	
113	Gnathaphanus picipes		
114	Gonocephalum adpressiforme		
115	Graptostetus manillensis		
116	Gryllodes sigillatus	Flightless Field Cricket	
117	Gymnochiromyia hawaiiensis		
118	Halobates sericeus	Pelagic water strider	
119	Haplothrips gowdeyi	Black Flower Thrips	
120	Hecamede granifera		

Appendix O - Arthropods Recorded on Kahoʻolawe			
Number	Таха	Common Name	
121	Helcinia sp.	Helicinid Land Snail	
122	Hemicheyletia bakeri		
123	Herpetogramma licarsisalis	Grass webworm	
124	Heterospilus prosopidus		
125	Hierodula patellifera	Giant Asian Mantis	
126	Hoplophorella singularis		
127	Hydrellia tritici		
125	Hylaeus anthracinus (E)	Yellow-faced Bee	
124	Hylaeus assimilans (E)	Yellow-faced Bee	
128	Hylaeus connectans	Yellow Faced Bee	
129	Hyles lineata	White-lined Sphinx	
130	Hypena strigata	Lantana Biocontrol Moth	
131	Hyposmocoma sp		
132	Hypozetes laysanensis		
133	Ischnura ramburii	Ramburs forktail	
134	Isometrus maculatus	Scorpion	
135	Kilauella debilis?		
136	Lamellina gracilis	Achatinellid Land Snail	
137	Lampides boeticus	Bean Butterfly	
138	Lasioglossum spp.	Halticid Sweat Bee	
139	Latrodectus geometricus	Brown Widow Spider	
140	Latrodectus hesperus?		
141	Lepidocyrtus sp.		
142	Leptachatina sp.	Amastrid Land Snail	
143	Leptachatina subcylindricea	Amastrid Land Snail	
144	Leptobrysa decora	Lace Bug	
145	Leptogenys falcigera	Ant	
146	Lespesia archippivora	Lesser Army Worm Parasite Fly	
147	Leucopis albipuncta		
148	Linepithema humilis	Argentine Ant	
149	Lispe metatarsalis		
150	Lumbricadae	Earthworm	
151	Lycophotia porphyrea		
152	Lygaeidae sp.	Lygaeid Seed Bug	
153	Lyropupa kahoolavensis	Pupillid Land Snail	
154	Lyropupa sp.	Pupillid Land Snail	
155	Macaria abydata	Koa haole Moth, Dot Lined Angle	
156	Manduca blackburni (E)	Blackburn's Sphinx Moth	
157	Mantidae spp.	Praying Mantid	
158	Megalographa biloba	Bilobed Looper	
159	Megalorrhipida leucodactyla		

Appendix O - Arthropods Recorded on Kahoʻolawe			
Number	Taxa	Common Name	
160	Melipotis indomita	Monkeypod-Kiawe Caterpillar, Indomitable Melipotus	
161	Melophagus ovinus	Sheep Ked	
162	Melormenis basilis	West Indian Flatid Planthopper	
163	Micraspis lineola	Ladybird Beetle	
164	Mimosestes nubigens		
165	Miridae spp.	Mirid Plant bug	
166	Monomorium bicolor complex	Ant	
167	Monomorium destructor	Destructive Trailing Ant	
168	Monomorium floricola	Bicolored Trailing Ant	
169	Monomorium pharaonius	Pharaoh Ant	
170	Multioppia wilsoni		
171	Myobia musculi	Fur Mite	
172	Myocoptes musculinus	Fur Mite	
173	Mythimna (loreyimima?)	Sugar Cane Armyworm	
174	Mythimna (scottii?)		
175	Neacoryphus bicrucis	Whitecrossed Seed Bug	
176	Neoscona oaxacensis	Western Spotted Orb Weaver	
177	Neoseiulus oahuensis		
178	Neostylopyga rhombifolia	Harlequin Cockroach	
179	Nesoclimacias lanaiensis?		
180	Nesopupa dispersa	Pupllid Land Snail	
181	Nesopupa newcombi interrupts	Pupillid Land Snail	
182	Nesopupa sp.	Pupillid Land Snail	
183	Nezara viridula	Southern Green Stinkbug	
184	Notobia purpurascens		
185	Nylanderia bourbonica	Ant	
186	Nysius coenosulus		
187	Nysius kinbergi		
188	Nysius sp.	Seed Bug	
189	Nysius terrestris		
190	Ochetellus glaber	Ant	
191	Ochthera circularis?		
192	Odonata spp.	Dragonfly	
193	Oechalia pacifica	Native Stinkbug	
194	Oestrus ovis	Sheep Bot Fly	
195	Oligotoma saundersii		
196	Ollan v-nigrum	Ladybird Beetle	
197	Omiodes blackburnii	Coconut Leaf roller	
198	Omiodes continuatalis	Grass Leaf roller	
199	Omiodes demaratalis	Grass Leaf Roller	

Appendix O - Arthropods Recorded on Kahoʻolawe		
Number	Таха	Common Name
200	Opeas clavulinum hawaiiense	Subulinid Land Snail
201	Opeas javanicum	Subulinid Land Snail
202	Oppia sp.	
203	Ornithonyssus bacoti	Tropical Rat Mite
204	Orobatidae spp.	Orobatid Mite
205	Orthemis ferruginea	Libellulid Dragonfly
206	Orthomecyna keoniae	
207	Orthomecyna sp.	Orthomeycna Crambid Moth
208	Otobius megnini	Ear Tick
209	Oxydema longulum	
210	Pachodynerus nasidens	
211	Pachydynerus spp.	Ichneumonid Wasp
212	Pagiopalus atomarius	Cane Hunting Spider
213	Pantala flavescens	Globe Skimmer
214	Paratrechina longicornis	Black Crazy Ant
215	Paurocephala sp.	
216	Pelypedilum nubiferum	Chronomid Midge Spotted Wing
217	Periplaneta americana	American Cockroach
218	Phanerotoma hawaiiensis	
219	Pheidole megacephala	Big-headed Ant
220	Phidippus? audax	
221	Philonesia guavarum	Helicarionid Land Snail
222	Philonesia sp.	Helicarionid Land Snail
223	Pigrita uuku	
224	Pigritia sp	
225	Placopsidella grandis	
226	Placosternus crinicornis	Kiawe Round Headed Borer
227	Planiocephalus flavicosta	Leafhopper
228	Platosciara adrostylata	
229	Platosciara perniciosa	
230	Platyzosteria soror	White Margined Cockroach
231	Plautia stali	
232	Polistes aurifer	
233	Polistes exclamens	Common Paper Wasp
234	Polistes spp.	Ichneumonid Wasp
235	Porcellio laevis	Isopod
236	Proisotoma centralis	
237	Proprioseiopsis ovatus	
238	Protaetia fusca	Mango Flower Beetle
239	Pseudopterocheilus congruus	Vespid Wasp
240	Psoroptes ovis	Sheep Scab Mite

Appendix O - Arthropods Recorded on Kahoʻolawe			
Number	Таха	Common Name	
241	Psudopterocheilus spp.	Wasp	
242	Psuedomyrmex gracilis	Elongate Twig Ant	
243	Psychoda nr. alternata		
244	Ptycta sp.1		
245	Ptycta sp.2		
246	Pycnoscelus indicus	Suriname Cockroach	
247	Radfordia affinis	Fur Mite	
248	Rodiola cardinalis		
249	Sarcophaga africa		
250	Scapheremaeus sinuosus		
251	Scaptomyza (Bunostoma) sp.		
252	Scatella bryani		
253	Scatella hawaiiensis		
254	Sceliphron caementarium		
255	Scheloribates elegans		
256	Schistocerca nitens	Gray Bird Grasshopper	
257	Scolopendra subspinipes	Centipede	
258	Scopula personata		
259	Scymnodes lividigaster	Yellow Shouldered Lady Beetle	
260	Scymnus loewii		
261	Seira terrestris		
262	Simosyrphus grandicornis		
263	Sinoxylon conigerum		
264	Sminthurides biniserratus		
265	Sminthurides lolelua	Sminthurid Springtail	
266	Sminthurinus kaha		
267	Solenopsis geminata	Tropical Fire Ant	
268	Spanagonicus albofasciatus	Whitemarked Fleahopper	
269	Spathius prusius		
270	Specularis impressithorax	Wiliwili Bruchid	
271	Sphaerochthonius suzukii		
272	Spinibdella bioculata		
273	Spoladea recurvalis	Hawaiian Beet Webworm	
274	Stator limbatus	Bean Weevil	
275	Stator pruininus	Bean Weevil	
276	Stenocorse bruchivorus		
277	Stoeberhinus testaceus	Potato Moth	
278	Striatura sp. OR Hawaiia sp.	Zonitid Land Snail	
279	Strymon bazochi	Lantana Scrub Hairstreak	
280	Styringomyia didyma		
281	Succinea sp.	Succineid Land Snail	

Appendix O - Arthropods Recorded on Kahoʻolawe		
Number	Таха	Common Name
282	Sybra alternans	Longhorned Beetle
283	Symploce capitata	
284	Syntormon flexibilis	
285	Tachinidae spp.	Tachinid Fly
286	Tamisca kawikae? (sp.)	
287	Tamisca sp.	
288	Tapinoma melanocephalum	Ant
289	Technomyrmex albipes	White Footed Ant
290	Tectocepheus sarekensis	
291	Tenodera aridifolia sinensis	Praying Mantis
292	Tethina variseta	
293	Tethina willistoni	
294	Tetramorium bicarinatum	Guinea Ant
295	Tetramorium caldarium	Ant
296	Tetramorium simillmium	Ant
297	Thaumatodon sp.	Endodontid Land Snail
298	Thyanta custator (?)	Red shoulder stink bug
299	Thyrocopa epicapna	
300	Thyrocopa kanaloa	
301	Tornatellides kahoolavensis (E)	Achatinellid Land Snail
302	Tornatellides spp.	Achatinellid Land Snail
303	Tortanellina baldwini	Achatinellid Land Snail
304	Toxomerus marginatus	
		Black saddlebags, ragedy
305	Tramea lacerata	skimmer
306	Trichocorixa reticulata	Water Boatman
307	Trichorhina tomentosa	
308	Trupanea crassipes	
309	Udara blackburnii	Hawaiian Blue Butterfly
310	Unidentified sp.	Thiarid Land Snail
311	Unidentified sp.	Water Boatman (2)
312	Unknown sp.	Water Boatman (?)
313	Urophorus humeralis	Sap Beetle
314	Uroplata girardi	Leaf mining Lantana beetle
315	Urosigalphus bruchi	Vanduzaa Traakaaraa
316	Vanduzea segmentata	Vanduzea Treehopper
317	Vepracarus sp.	
318	Xenopsylla cheopis	Oriental Rat Flea
319	Xenylla yucatana	
320	Xylocopa sonorina	Carpenter bee
321	Xylopsocus casanoptera	

Appendix O - Arthropods Recorded on Kahoʻolawe		
Number	Таха	Common Name
322	Xystrologa sp.	
323	Zelus renardii	Leaf Hopper Assassin Bug

Appendix O. Arthropods recorded on Kaho'olawe. (Ants N=18)

Literature Cited for Arthropods recorded on Kaho'olawe (Appendix O)

Beardsley, J.W. & W.D. Perreira. 2000. New distribution records for non-endemic Hymenoptera (Insecta) in Hawai'i. Bishop Mus. Occas. Pap. 63(1): 21-30.

Eijzenga, H. & K. Wood. 2008. Offshore Islet Survey.

Foote, D. 1997. Database of arthropods recorded from Kahoolawe.

Evenhuis, N.L. 2000. New Hawaiian Diptera records, with special reference to the Diptera of Kaho'olawe. Bishop Mus. Occas. Pap. 64(2): 22-27.

Gon, Samuel III and Gail Chun, 1992. Biological Database and Reconnaissance Survey of Kaho'olawe Island. Including Rare Plants, Animals, and Natural Communities. Prepared for Kaho'olawe Island Conveyance Commission. Prepared by Hawai'i Natural Heritage Program, The Nature Conservancy of Hawai'i. Kaho'olawe Biological Reconnaissance Report August 1992.

Medeiros, M. 2008. Checklist of moths collected on Kahoolawe in Oct. 2008.

Medeiros, M. 2009. A revision of the endemic Hawaiian genus *Thyrocopa* (Lepidoptera: Crambidae & Coleophridae) Zootaxa 2201 1-47.

Medeiros, Matthew, and David Adamski, 2012. Three New Species of Hawaiian Moths from Kahoʻolawe Island (Lepidoptera: Crambidae & Coleophridae) Zootaxa 3341:p59-63.

Miller, S.E. 1996. Range expansions and name changes for moths (Lepidoptera) in the Hawaiian Islands. Bishop Mus. Occas. Pap. 46(2): 28-31.

Nishida, G.M. 1994. Hawaiian Terrestrial Arthropod Checklist. 2nd ed. Bishop Museum Technical Report No. 4, Bishop Museum, Honolulu, HI.

Nishida, G.M. 2002. Online Searchable Hawaiian Arthropod Checklist Database. Bishop Museum, Honolulu, HI.

Shelley, R.M. 1991. Deletion of the centipede *Theatops spinicaudus* (Wood) from the Hawaiian fauna (Scolopendromorpha: Cryptopidae). Bishop Mus. Occas. Pap. 31: 182-84.

#### Literature Cited for Arthropods recorded on Kaho'olawe (Appendix O)

Samuelson, A. 2003 in press. Bishop Museum Occasional Papers.

Starr, F., K. Starr, and L. Loope. 2004. New Arthropod Records from Kaho'olawe. Bishop Mus. Occas. Pap. 79:50-54.

Starr, F., K. Starr, and L. Loope. 2006. New Arthropod Records from Kaho'olawe. Bishop Mus. Occas. Pap. 88:47-53.

Starr, F., K. Starr, and L. Loope. 2008 In Press. New Arthropod Records from Kaho'olawe. Bishop Mus. Occas. Pap.

Starr, F. & K. Starr. 2010 in press. New Ant (Hymenoptera: Formicidae) Records from Maui Nui.

Starr, F. & K. Starr. December, 2015 in Press. 10 new insects from Kaho'olawe.

Taiti, S. & F.G. Howarth. 1996. Terrestrial isopods from the Hawaiian Islands (Isopoda: Oniscidea). Bishop Mus. Occas. Pap. 45(1): 59-71.

Vorsino, Adam E., Cynthia B. King, William P. Haines, Daniel Rubinoff, 2013. Modeling the Habitat Retreat of the rediscovered Endemic Hawaiian Moth *Omiodes continualis* Wallengren (Lepidoptera: Crambidae). PLOS One January 2013 Vol. 8 Issue 1, e51885 11pp.

## **APPENDIX P- Hawai'i Administrative Rules - State Regulations**

- **Department of Agriculture** (Title 4)
  - Division of Plant Industry (Subtitle 6)
    - Seed Rules (Chapter 67)
    - Noxious Weed Rules (68)
    - Pests for Control or Eradication (69A)
    - Plant and Non-Domestic Animal Quarantine Plant Import Rules (70)
    - Plant and Non-Domestic Animal Quarantine Non- Domestic Animal Quarantine Import Rules (71)
    - Plant and Non-Domestic Animal Quarantine Microorganism Import Rules (71A)
    - Plant and Non- Domestic Animal Quarantine Plant Intrastate Rules (Amended 72)
    - Plant and Non-Domestic Quarantine Plant Export Rules (73)

# • Department of Land and Natural Resources (Title 13)

- Fisheries (Subtitle 4)
  - Fisheries Resource Management (Part IV)
    - Non- Indigenous Aquatic Species
- Protected Freshwater Fisheries Resources (Part VI)
  - Introduced Fresh Water Fishes (Chapter 99)

# Hawai'i Revised Statutes

- Agriculture and Animals (Title 11)
  - Noxious Weed Control (Chapter 152)
    - Prohibited Acts (152-3)
    - Noxious Weed Control and Eradication (152-6)
- Conservation and Resources (Title 12)
  - Aquatic Resources (Chapter 187A)
    - Release and Confiscation of Harmful Aquatic Life (187A-6.5)
    - Alien Aquatic Organisms (187A-32)
  - Invasive Species Council (Chapter 194)
  - General Provision Relating to Aquatic Resources and Wildlife (Chapter 197)
    - Introduction of aquatic life and wildlife (197-3)
- Property (Title 28)
  - Landowners liability for access to control invasive species (Chapter 520)

## End of KIR Biosecurity Implementation Plan