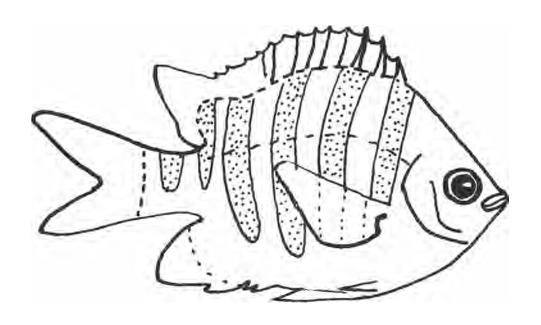
KEY TO THE FAMILIES OF THE INSHORE TELEOSTS OF THE UPPER GULF OF CALIFORNIA

By

Donald A. Thomson

and

William H. Eger



July, 1964

Department of Zoology University of Arizona

INTRODUCTION

According to recent estimates (Walker, 1960) 120 families of fishes, consisting of at least 586 species, are represented in the Gulf of California. Of these, 60 species in about 10 families are deep-water fishes, leaving a total of 526 species frequenting the area of the continental shelf. Excluding the deep-water fishes, the offshore pelagic fishes, and the 16 families of elasmobranchs, we have constructed a provisional key to 66 selected families, of which representative species are likely to be encountered in the shallow waters of the Gulf between Guaymas and Puerto Periasco, Sonora, Mexico.

This key was modified from a key to the families of Hawaiian fishes and many of the line drawings are from the same source (Gosline, W.A. and V.E. Brock. 1960. Handbook of Hawaii Fishes. University of Hawaii Press. Honolulu, Hawaii. 372 pp.). Since we did not have access to any of the extensive fish collections made in the Gulf we were unable to test the key thoroughly with specimens. Our choice of families and key characters was guided by the provisional check list of Gulf fishes compiled by Walker and Norris (MS). We thank these authors for making this valuable list available to us.

The line drawings were compiled and redrawn from several sources. Although representative Gulf species of each family were used whenever possible, in many cases we had to use representative genera when illustrations or specimens of properly identified species were unavailable. English and Mexican vernacular names respectively have been included below each drawing whenever possible.

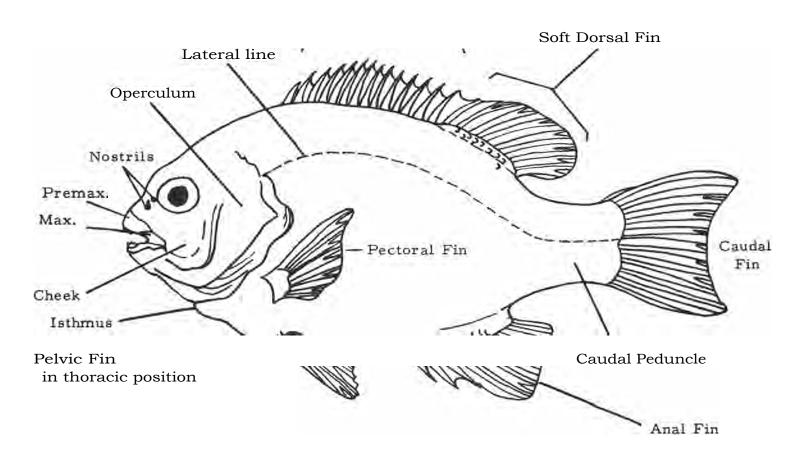
It should be emphasized that this is a "working key" and it does not pretend to be anything else. Students are encouraged to report apparent errors or inconsistencies which they may discover as they "run" their specimens through the key.

MASTER KEY TO GROUPS OF FAMILIES

I.	Pelvic fins usually abdominal with more than 5 soft rays
	Pelvic fins usually thoracic or jugular with 5 or less soft rays II
	Pelvic fins totally absent SUBKEY D, p. 23
II.	Dorsal fin composed of 2 or more separate parts not connected by a basal membrane SUBKEY B, p. 7
	Dorsal fin continuous, or if subdivided, connected by a thin basal membrane

BASIC EXTERNAL ANATOMY OF A SPINY-RAYED FISH


Spiny Dorsal Fin



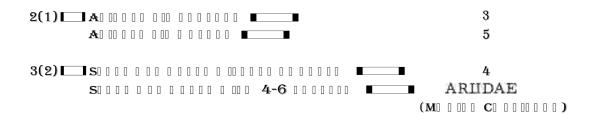
The opal eye, Girella simplicans


SUBKEY A

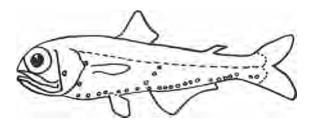
HOLOCENTRIDAE



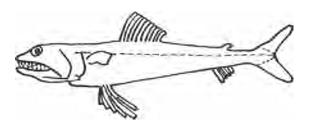
<u>HOOOOOOOO</u>OO.








Myctophum sp. (Lantern fish)



Synodus sp. (Lizard fish)



<u>Fistularia petimba</u> (Coronet fish, Coroneta)


6(5) Pectorals not wing-like

 \mathbf{M}

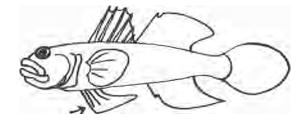
11

13 (B0 0 0 0 0 0 0 0 0) (B000000, 00T00000) ELOPIDAE (LO 0 0 0 0 0 0 0 0) <u>E</u>[[]] [] [] . (LO 0 0 0 0 0 0) ENGRAULIDIDAE (A: 0 0 0 0 0 0) (A000000, A0000000) CHANIDAE (MOOO O O OO O O O) \mathbf{C} (MOO 0 0 00 0) DUSSUMIERIIDAE 0 0 0 0 00 0 -0 00 0 0 00 0 (R0000 H000000)

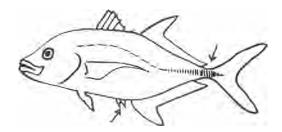
SUBKEY B



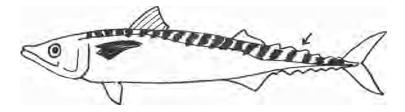
TO 00 0 0 0 0 0 0 0 0 0 0 0 .

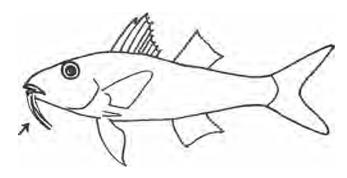


5




<u>COOOO</u> OO.






<u>POODOOOOO</u>OO.



Sphyraena barracuda Great Barracuda

9(8)	Eyes lateral; no large spines above pectorals and benind
	opercles 10
	Eyes dorsal; 2 large spines above pectorals and behind
	opercles
10(9)	Body elongated or only moderately compressed 11
	Body deeply compressed; mouth very small EPHIPPIDAE
	(Spadefishes)



<u>Chaetodipterus</u> sp. (Spadefish)

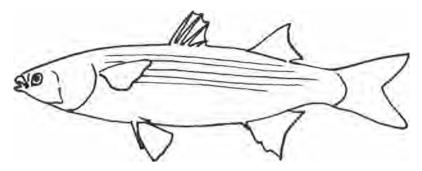
11(10)	Mouth large extending to posterior margin of eye	12
	Mouth small, extending only to anterior margin	
	of eye	13

APOGONIDAE <u>A</u>[[]]. (CO 0 0 00 0 0 0 0 00 0) 3**CENTROPOMIDAE** (S[[[[[]]] \mathbf{C} (S[[[]]) 13(11) ${f D}$ 14(13) ${f D}$ ATHERINIDAE (SOO O O O O O O O)

(G000 G000 000)

MUGILIDAE

(M0 0 0 0 0 0)




0000000000-0000

ELEOTRIDAE

(S000000)

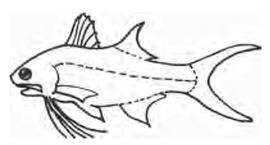
XENICHTHYIDAE

(S[[[[]]]]




POLYNEMIDAE

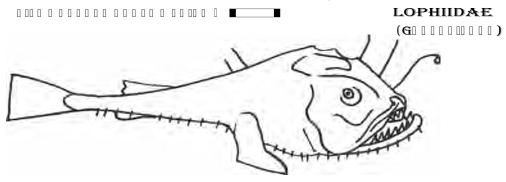
(TO 0 0 0 0 0 0 0 0)

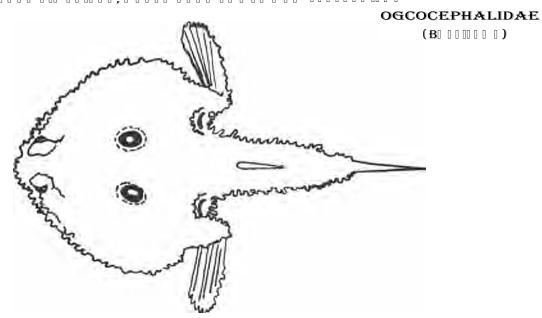


 ${f F}$

TRIGLIDAE





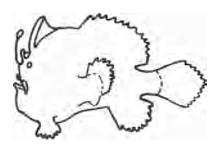


<u>Z0 0000000000000</u> (B0 0000)

 ${f T}$

ANTENNARIIDAE

(A::::::1)

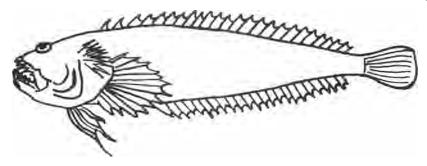


<u>**A**000000</u>00.

(F00000 F000)

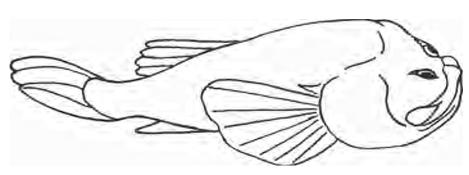
DACTYLOSCOPIDAE

(S0 0 0 0 0 0 0 0 0 0 0



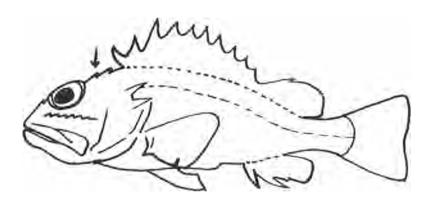
 \mathbf{o}

URANOSCOPIDAE

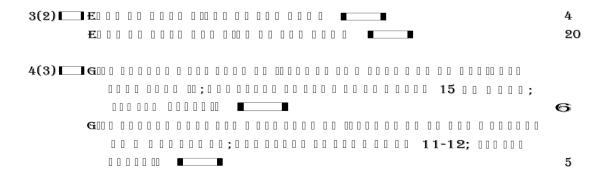


<u>A000000000</u>00. (E00000000000000000000)

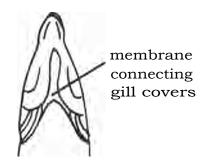
SUBKEY C

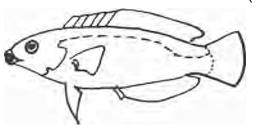


Scorpaena juttata



Gill covers free from isthmus

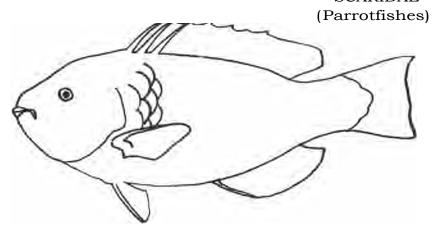




<u>Halichoeres</u> sp. (Wrasse)

Jaw teeth either fused into a beak-like structure or with 2 to several series of overlapping incisors in front........

SCARIDAE

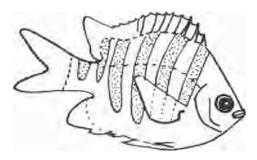


<u>Scarus compressus</u> (Parrotfish, Perico, Loro)

6(4)	Anal fin with 3 or more spines	8
	Anal fin with 2 spines	7

POMACENTRIDAE

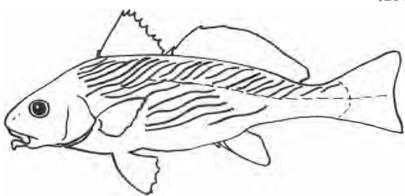
(DO 0 0 0 0 0 0 0 0 0 0 0)



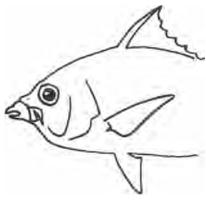
SCIANIDAE

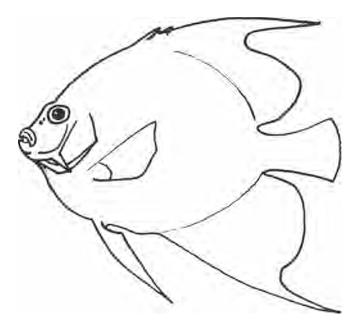
(D[[[]])

(MD 0 0 0 0 0 0)



 \mathbf{M}

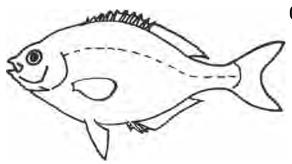




Pomacanthus zonipectus (?)
(Black Angelfish)

- 10(9) Base of soft dorsal and anal not covered with scales 12
 Base of soft dorsal and anal covered with scales 11
- 11(10) Typically 14 dorsal spines; young have whitish blotches on each side of back; large bluish eye.............. GIRELLIDAE (Opaleyes)

(see p. 2 for illustration)



Kyphosus sp. (Rudderfish)

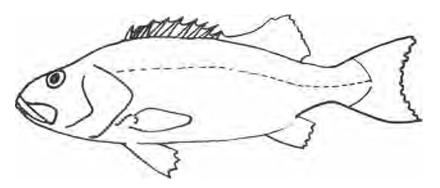
10-13

13



000000; 6-9 000000 00000 0

SERRANIDAE



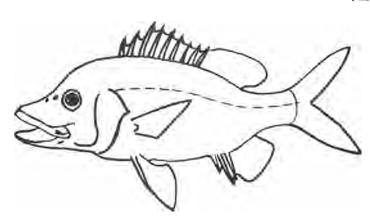
S0 0 0 0 0 0 0 0 0 0 0 0

(B0000 S00 B000, M000)

14

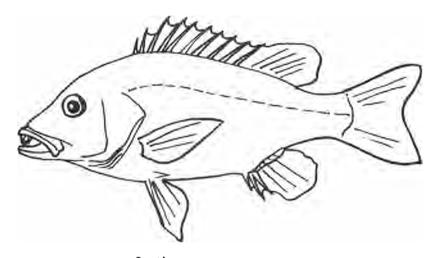
HAEMULIDAE

(G[[[[]]]



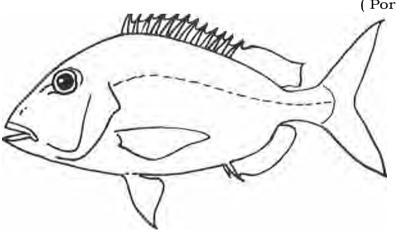
<u>HOOOOOO</u>OO. (GOOO, ROOOO)

14(13) Teeth on palate well developed; snout characteristically flattened, has a shovel-headed appearance LUJANIDAE (Snappers)



Lutjanus sp. (Snapper, Pargo)

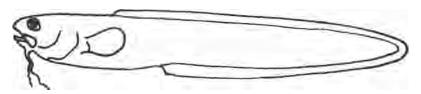
No teeth on palate; snout typically convex. SPARIDAE (Porgie s)



Calamus sp. (Porgy)

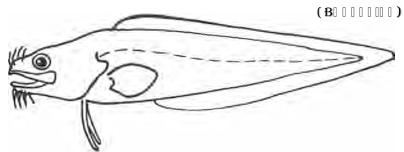
16(15) PIIII reduced to a pair of fine finger-like whiskers under the chin OPHIDIDAE

(CIII eels)



Otophidium sp. (CIII eel)

PIIII reduced or absent, and when present not under the chin, but jugular BROTULIDAE

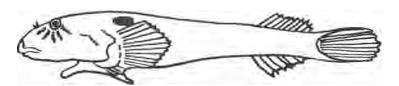


Brotula sp.

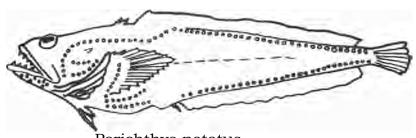
PI II II II and pectorals modified into a strong sucking disc; no scales

GOBIESCOCIDAE

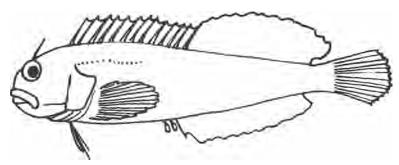
(CO OO O O OO O O O)



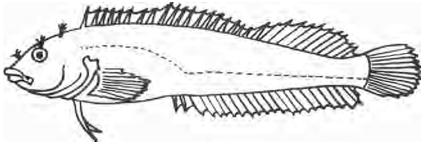
Tomicodon humeralis




Porichthys notatus (Midshipman)



Hysoblennius gentilis
(Blenny)

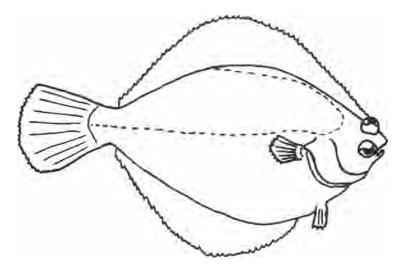


Malacoctenus sp. (Klipfish)



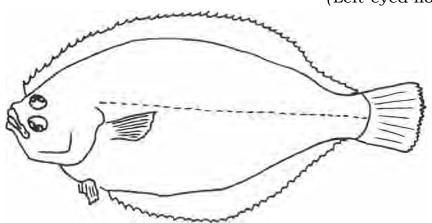
Opisthognathus sp. (Jawfish)

20(3) Both eyes on the right side of the head...... PLEURONECTIDAE (Right-eyed flounders)



<u>Pleuronichthys</u> sp. (Right-eyed Flounder)

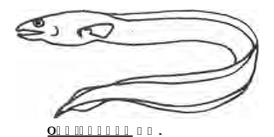
Both eyes on the left side of the head...... BOTHIDAE (Left-eyed flounders)




<u>Citharichthys</u> sp. (Left-eyed Flounder)

SUBKEY D

1	N O 000000000000000000000000000000000000	0000000 000000 00000000 000 2
	A 0 0 0 0 0 0 0 0 0 0 0 0 0 0 0 0 0 0 0	
		7
2(1) □	B 000000000000000000000000000	3
	B 0 0 0 0 0 0 0 0 0 0 0 0 0 0 0 0 0 0 0	SYNGNATHIDAH
		(000 000 000)
3(2) □	D 0 0 0 0 0 0 0 0 0 0 0 0 0 0 0 0 0 0 0	0 00 0 0 0 0 0 0
	B 0 0 0 0 0 0 0 0 0 0 0 0 0 0 0 0 0 0 0	00,00000000000000;0000
		OPHICHTHIDAE
		(S000000)



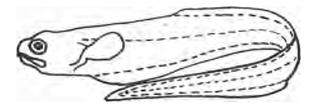
4(3) G	10 0 0		0 00		0 0	0 0	0 01] [] [] []				0 00			0 0] [] [10 0			
	0 00	_[]		0 0 0	0 00																					5		
\mathbf{G}	10 0 0		0 00				0 00] []		,[] [] [00 0				
				0 0 1	0 0		001] []	0 0			•														6		
5(4) J] 00];[] [] [] []	0 0] []	0 0		00 0				100] []	0 0				THY	′ID.≉	ŁΕ



Nemichthys 0 0 . (S0 00 0 0 0 0 0 0 , A0 0 0 0 0 0 0)

CARA PIDAE

(P0000000)



(<u>COOOO(FOOOO)</u>00...)

CONRIDAE

(COOOOOOO)

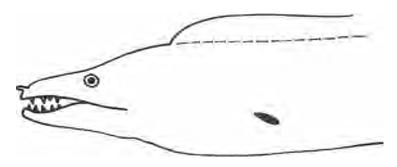


<u>A000000</u>00. (C0000000, C0000)

NO 0000000000;0000-00000000000000000

MURAENIDAE

(M00000)

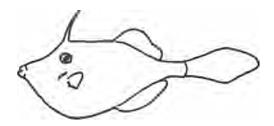


<u>GOOOOOOO</u>00. (MOOOO, MOOOO)

8


MONOCANTHIDAE

(FOO 0 0 00 0 0 0)



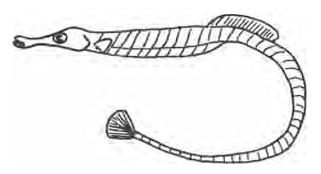
BALISTIDAE

(TO 00 0 0 0 0 0 0 0 0 0 0)



SYNGNATHIDAE

(POD 0 0 00 0 0 0)



<u>\$00000000</u>00. (P000000,**A**0000,**A**00000)

10(9) Body covered with sharp spines; teeth in each jaw fused to one unit ...

DIODONTIDAE

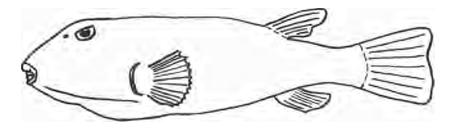
(Porcupine fishes)



<u>Diodon hystrix</u> (Porcupine fish)

Body not covered with sharp spines, but may have prickles; fused teeth in each jaw with a distinct line of division in front......

TETRAODONTIDAE (Puffers)



Sphoeroides sp. (Puffer, Botete)

SELECTED BIBLIOGRAPHY FOR THE MARINE FISHES OF THE GULF

OF CALIFORNIA

- Barnhart, P. S. 1936. "Marine Fishes of Southern California." 209 p. Univ. of Calif. Press, Berkeley.
- Breder, C. M, Jr., 1928. "Elasmobranchii from Panama to Lower California." Bull. Bingham Ocean. Coll., 2(1):1-13.
- Lower California. Bull. Bingham Ocean. Coll., 2(3):1-56.
- Meek, S. E. and S. F. Hildebrand. 1923, 1925, and 1928. "The Marine Fishes of Panama." Pts. 1, 2, and 3. Field Mus. Nat. Hist., Zool. Ser., 15:1045 pgs.
- Roedel, P.R. 1953. "Common Ocean Fishes of the California Coast." Calif. Fish & Game, Fish Bulletin No. 91, 184 pgs.
- Walker, B. W. 1960. The distribution and affinities of the marine fish fauna of the Gulf of California. Systematic Zool. 9(3 & 4):123-133.
- Walker, B. W. and K. S. Norris. MS. An annotated checklist of the fishes of the Gulf of California.