

Who are Bosch?

"I have always acted according to the principle that it is better to lose money than trust. The integrity of my promises, the belief in the value of my products

and in my word of honour have always had a higher priority to me than a transitory profit."

Robert Bosch, 1921

For over 125 years, the Bosch name has been synonymous with engineering excellence. Our home appliances are renowned for their quality, reliability and performance which derives from our inherent, unflagging commitment and the painstaking thoroughness with which every unit is made. As you would expect from German engineering, there are no gimmicks or frills with our products – just pure, clean lines and beautiful, functional simplicity that will enhance any kitchen.

The values that shaped Robert
Bosch's vision for his new company
in 1886 are the same principles that
guide the business today; never lose
the trust of your customers, look
after your staff and partners and
change things for the better. It's what
has kept Bosch at the forefront of the
home appliance industry and what
will keep it there in the future.



Meet Karl, the Bosch Engineer.

Karl has devoted his working life to Bosch and ensures that feedback from customers continues to help shape our products of the future.

His detailed knowledge of our products and long experience can be accessed by customers who are looking to purchase a new appliance. To understand more about the innovative features on our appliances throughout this brochure, visit our website bosch-home.co.uk

Follow us to learn more on:





twitter.com/ BoschHomeUK





Contents

Customer service	2-3
Home Connect	4-5
Ovens	06-23
Introducing the Bosch oven range	6-9
Single pyrolytic ovens	10-11
Single ovens	12-13
Double ovens	14-15
Built under double ovens	16
Compact ovens	17-19
Compact coffee centre	19
Warming drawers	20
Built-in microwave ovens	21-22
Freestanding microwaves	22-23
Hobs	24-43
Introducing the Bosch	
electric hob range	24-27
FlexInduction hobs	28-29
Induction hobs	30-32
Quicktherm ceramic hobs	32-33
Sealed Plate Electric Hobs	33

34-37

38-42

43


Introducing the Bosch

gas hob range Gas hobs

Domino hobs

Home Laundry	58-63
Introducing the Bosch	
home laundry range	58-61
Washing machines & washer dryers	62-63
 Dishwashers	64-73
Introducing our advanced	
dishwasher range.	64-67
60cm integrated dishwashers	68-72
45cm integrated dishwashers	73
Refrigeration	74-91
Introducing our advanced	
refrigeration range.	74-77
Fridge freezers	78-81
Fridges & freezers	82-87
Built-under fridges & freezers	87
American style fridge freezers	88-91
Specification guide	93-147
_	





Arrange an engineer visit.

Our appliances are manufactured to the highest standards, but if you do need a visit from an engineer we are here to help. We have teams of locally based engineers around the country – employed and trained by Bosch*. This gives them unrivalled expertise and knowledge of our appliances. We repair appliances both in and out of guarantee. All repairs are analysed in advance by a technical team so that the parts likely to be needed to complete the repair are sent to the engineer's van the night before the visit.

To arrange an engineer visit to your home please call:

0344 892 8979

Lines are open 24 hours.

Calls are charged at the basic rate, please check with your telephone service provider for exact charges.

You can also arrange an engineer visit online: **bosch-home.co.uk/bookonline**

Product advice.

If you need help using programmes or features, or need assistance selecting a new Bosch appliance from our current range, our product advice team can help.

You can call us on

0344 892 8979

or visit: **bosch-home.co.uk** for frequently asked questions and helpful videos.

Register / my appliance

We advise that you register your appliances so that we can contact you about any product updates. Visit registermyappliance.org.uk for more information.

You can also call Bosch directly to register your appliance on 0344 892 8979 (option 5). Please call us within 28 days of purchase to discuss the full range of options for extending your warranty.

Visit the Bosch online store.

Find a comprehensive selection of accessories to help you get the most out of your appliance, along with our full range of replacement spare parts and cleaning & care products at the Bosch online store.

You can also purchase Tassimo hot drinks machines, vacuum cleaners, irons, steam stations, kettles, toasters and food preparation appliances directly from us online.



You can call us on

0344 892 8979

or visit: bosch-home.co.uk/store

Calls will be answered 24 hours a day, seven days a week. You can contact our specialist advisors Monday to Friday 8am to 8pm, Saturday 8am to 4pm and Sunday 9am to 3pm.

Accessories.

Many appliances can be enhanced with optional extras, such as telescopic rails for ovens or special cookware for hobs.

When buying a Bosch home appliance, you know you are purchasing a quality, reliable product. However many appliances are used daily, so need cleaning and maintaining to keep them looking great and operating at peak performance.

Every one of our cleaning and care products has been thoroughly tested and approved for safe and effective use on your Bosch home appliance.

Replacement spare parts.

We keep in stock a comprehensive range of replacement spare parts for our appliances for up to ten years.

All our parts are original spare parts, not copies.

Award-winning service.

Bosch Customer Service was proud to win the Domestic & General Total Excellence & Quality Award for 2015. The award is decided from surveys sent to customers and 94.5% described our service as excellent or good.















Home Connect: Smart connectivity for an easier life.

The future has arrived and it's knocking on your front door. Home Connect brings smart technology to your appliances and lets you control them with your phone or tablet.

So, whether you want to turn the oven on to cook your dinner when you're on your way home, or check what's in your fridge* while you're at the shops, you'll be in complete control.

*Currently freestanding refrigeration only.





Welcome to your new digital home.

Remote control takes on a new meaning with Home Connect. You'll be able to connect to a number of your home appliances with your smart device while you're out. You'll be able to control your dishwasher easily and monitor its progress through the cycle. And whether you're at home or not, the handy app will let you know the most suitable programme for your dishes.

You'll also be able to use your mobile device to turn on your oven remotely.

The app will give you all the information you need about the cooking process, and will tell you when your meal is ready. How lovely to know your dinner is piping hot and ready to eat the moment you walk through the door.

Discover a new world. CoffeeWorld.

Even your coffee machine can be connected to make your life easier. Clever technology lets you choose between a wide range of different coffee-making methods and select your favourite from the app's CoffeeWorld.

And if you have guests, there's even a CoffeePlaylist feature that lets you enter all your guests' coffee orders.

Everything under control. Remote control.

Turn your oven on and off while on the go, change running programmes and keep an eye on things, or simply get a notification at the end of a programme. Save yourself effort and waiting time. Find cooking tips, videos and lots of new recipes specially tailored to your appliance, and send the preparation settings directly to your oven.



Introducing the Bosch oven range.

Whatever kind of cook you are, we have a range of smart and stylish built-in single or double ovens for you to choose from. Serve up vitamin packed meals using one of our innovative steam ovens or, if limited on space, our easy to use microwaves and compact appliances will bring style and function to any kitchen.





Serie | 6



With their impressive technology, elegant design and crystal clear TFT-touch display, our **Serie 8** ovens meet every need and more in the kitchen. The innovative control wheel provides convenience and functionality with full control over your dishes at all times. Plus, thanks to sensor-controlled programmes, you'll achieve perfect results every time.

Simple elegance meets superior technology. **Serie 6** ovens give you more than just convenient operation and maximum energy efficiency. Modern functionality means your oven is easy to use with various programmes to suit different foods, all available to view clearly on the large LED display.

Serie | 4



Modern design, quality engineering and practicality.
Our **Serie 4** compact microwave ovens looks stunning inside and out. Microwave technology makes it easier for you and the family to cook.

Serie | 2

Our **Serie 2** oven offers you classic design with easy operation. This is the optimal solution for anyone who wants a reliable appliance with good value for money.





Whichever model you choose from our Serie ranges, you'll find lots of reasons to love your Bosch oven.

Combination design.

Using the highest quality stainless steel and glass, our ovens and compact appliances combine beautifully to deliver a timeless, elegant and stylish finish to any kitchen with sleek, co-ordinated lines and matching panels.

Energy efficient.

Everything we know about energy-saving, green technology has been integrated into our range of feature-rich, built-in ovens.

Perfectly even results, every time.

Truly perfect baking and roasting requires not only the ideal temperature, but also the appropriate heating mode.
From 4D Hotair to Hotair Eco, our ovens offer up to 15 different heating functions that deliver great results, whatever the dish.

Welcome to your new kitchen assistant.

For the easy way to perfect results, look no further than our built-in ovens. Precision engineering, sophisticated design and superior performance all help provide cooking success.

Put a new spin on your cooking.



You'll always have a complete overview and full control of all your oven's functions. The intuitive control wheel and full-width, high-resolution clear-text **TFT-touch display** with **DirectSelect TouchControl** buttons make operating our ovens a breeze. Clear, vivid images and helpful prompts guide you through each step as you navigate through the various programme options.

Fits every kitchen and every need.

Thanks to precision craftsmanship and sophisticated design, our Serie 8 appliances are the stand out choice. Consistent panel heights and display designs mean no matter which built-in appliances or heights you choose, they all fit together in perfect harmony.

Even heat. Maximum flexibility.

Thanks to **4D Hotair**, you can place your food on any of the four shelf levels and the results will be consistently perfect. Our new motor and fan wheel design makes it possible: it changes the direction of rotation during operation to distribute heat evenly on every level. And that's not all: with 4D Hotair, you can also bake and roast on up to four different levels simultaneously. So you'll enjoy reliable results from top to bottom.

Perfect results at your fingertips.

Discover our sensor-controlled functions with **Bosch Assist**; **PerfectBake** and **PerfectRoast**. This feature automatically sets precise information on temperatures and cooking times for all kinds of dishes, plus you can simply scroll through to find our intuitive baking and roasting functions.

AutoCook automatic programmes are a feature on selected ovens that work out the time, temperature and shelf position for you.

Scroll through for the PerfectBake.



Baking has never been easier. The **PerfectBake sensor** offers precise sensitivity and constantly measures the moisture level of dishes, as well as automatically regulating the baking process.

Scroll through for the PerfectRoast.



Traditional British beef, Easter lamb or Sunday roast chicken – with the **PerfectRoast meat probe**, perfect results are guaranteed every time. Just like a professional chef, but with complete ease.



Single pyrolytic ovens

Serie | 8



HRG6769S6B







Main Cooking Functions 4D hot air, Hotair Eco, Top and bottom heat, Hotair grilling, Full width variable grill, Bottom heat. Defrost

Scroll Bosch Assist for precision cooking.

The Bosch Assist feature on selected Serie 8 built-in ovens automatically sets precise information on temperatures and cooking time. Scroll through for our intuitive PerfectBake and PerfectRoast functions for perfect results every time.

Specifications

TFT colour and graphics display with direct touch

Stainless steel control wheel

Added Steam function

SoftClose, SoftOpen door

Pyrolytic self-cleaning

Bosch Assist

3 x LED lights

PerfectRoast meatprobe

PerfectBake sensor

15 cooking functions including 4D Hotair

3 telescopic rails



HBG6764S6B

Serie | 8











Alternative colour HBG6764B6B Black

Specifications

TFT colour and graphics display with direct touch

Stainless steel control wheel

SoftClose, SoftOpen door

Pyrolytic self-cleaning

Bosch Assist

1 interior halogen light

PerfectRoast meatprobe

PerfectBake sensor

13 cooking functions including 4D Hotair

1 telescopic rail

HBG674BS1B







Specifications

TFT colour and text display with touch buttons

000

Stainless steel control wheel

SoftClose, SoftOpen door

Pyrolytic self-cleaning function

1 interior halogen light

13 cooking functions including 4D Hotair

1 telescopic rail



Alternative colour HBG674BB1B Black

Main Cooking Functions 4D hot air, Hotair Eco, Top and bottom heat, Hotair grilling, Full width variable grill, Bottom heat, Defrost

Main Cooking Functions 4D hot air, Hotair Eco, Top and bottom heat, Hotair grilling, Full width variable grill, Bottom heat, Defrost





Need to know more?

For in-depth appliance details please refer to the **Product Specification** section at the back of this brochure.

To understand more about the innovative features on our appliances visit **bosch-home.co.uk**

Serie | 6





HBA73R150B



Specifications

Control panel height 11.5cm

2 retractable control dials

Pyrolytic self-cleaning

1 interior light

9 cooking functions including 3D Hotair

1 telescopic rail

HBA63B150B







Specifications

Control panel height 11.5cm

00

2 retractable control dials

Pyrolytic self-cleaning function

1 interior halogen light

6 cooking functions including 3D Hotair

Main Cooking Functions Top and bottom heat, 3D Hotair, Hotair Eco, Top and bottom heat, Bottom heat, Hot air grilling, Full width variable grill, Defrost **Main Cooking Functions** Top and bottom heat, 3D Hotair, Hotair Eco, Top and bottom heat, Bottom heat, Hot air grilling, Full width variable grill

Single ovens

Serie | 8



HBG656RS1B









Alternative colour HBG656RB1B Black

Specifications

TFT colour and graphics display with direct touch

Stainless steel control wheel

SoftClose, SoftOpen door

EcoClean Direct: back, roof and side liners

Bosch Assist

1 interior halogen light

PerfectRoast meatprobe

PerfectBake sensor

13 cooking functions including 4D Hotair

1 telescopic rail

HBG634BS1B







Specifications

TFT colour and text display with DirectSelect buttons

Stainless steel control wheel

SoftClose, SoftOpen door

EcoClean Direct: back liner

1 interior halogen light

13 cooking functions including 4D Hotair



Alternative colour HBG634BB1B Black

Main Cooking Functions 4D hot air, Hotair Eco, Top and bottom heat, Hotair grilling, Full width variable grill, Bottom heat, Defrost

Main Cooking Functions 4D hot air, Hotair Eco, Top and bottom heat, Hotair grilling, Full width variable grill, Bottom heat, Defrost

Serie | 6











Specifications

Retractable control dials

EcoClean back, roof and side liners

1 interior light

8 cooking functions including 3D Hotair

1 telescopic rail

HBA23B150B







Specifications

Standard control dials

Push buttons

EcoClean back liners

Electronic clock timer

1 round light

5 cooking functions including 3D Hotair

Main Cooking Functions Top and bottom heat, 3D Hotair, Hotair Eco, Top and bottom heat, Bottom heat, Hot air grilling, Full width variable grill, Defrost **Main Cooking Functions** Top and bottom heat, 3D Hotair, Bottom heat, Hot air grilling, Full width variable grill

Single ovens

Serie | 6



HBA13R150B







Specifications

Control dials with metal cap

1 level telescopic shelf

Electronic clock timer

1 interior light

4 cooking functions including 3D Hotair

HBA13B150B







Specifications

Standard control dials

Push buttons

Electronic clock timer

1 interior light

4 cooking functions including 3D Hotair





Alternative colours HBA13B160B Black HBA13B120B White

Main Cooking Functions 3D Hotair, Hotair grilling, Full width variable grill, Defrost

Main Cooking Functions 3D Hotair, Hotair grilling, Full width variable grill, Defrost

Serie | 2

HBN331E7B







Specifications

2 retractable control dials

Catalytic liners: ceiling, back

Electronic clock timer

1 interior light

4 heating methods including 3D Hotair

Main Cooking Functions 3D Hotair, Hotair grilling, Full width variable grill, Defrost

Double ovens

Serie | 6



HBM56B551B











Specifications

Electronic control (main oven)

Central illuminated metal control dial

Control panel height 11.5cm

7 shelf positions (5 x main, 2 x top)

EcoClean back, roof and side liners in both ovens

Electronic clock timer

Interior light in both ovens

Auto cook - 40 programmes

4 cooking functions (top)

10 cooking functions including 3D Hotair (main)

HBM53R550B











Specifications

Control dials with metal cap

2 retractable control dials

Control panel height 11.5cm

7 shelf positions (5 x main, 2 x top)

EcoClean back, roof and side liners in both ovens

Electronic clock timer

Interior light in both ovens

3 cooking functions (top)

8 cooking functions including 3D Hotair (main)

Main Cooking Functions Main: 3D Hotair, Hot air grilling, Full width variable grill, Defrost. **Top:** Top and bottom heat, Bottom heat, Full width variable grill

Main Cooking Functions Main: 3D Hotair, Hot air grilling, Full width variable grill, Defrost. **Top:** Top and bottom heat, Bottom heat, Full width variable grill

Serie | 6







HBM13B550B









Control dials with metal cap

Control panel height 11.5cm

7 shelf positions (5 x main, 2 x top)

EcoClean back liner (main oven)

EcoClean back and roof liners (top)

Electronic clock timer

Interior light in both ovens

2 cooking functions including 3D Hotair & Defrost (main)

HBM43B250B











Specifications

Standard control dials

Control panel height 11.5cm

7 shelf positions (5 x main, 2 x top)

EcoClean back, roof and side liners in both ovens

Electronic clock timer

Interior light in both ovens

3 cooking functions (top)

5 cooking functions including 3D Hotair (main)



Alternative colour

HBM43B260B Black

Main Cooking Functions Main: 3D Hotair, Defrost. **Top:** Top and bottom heat, Full width variable grill

Main Cooking Functions Main: 3D Hotair, Hot air grilling, Full width variable grill. **Top:** Top and bottom heat, Bottom heat, Full width variable grill

Double ovens

Serie | 6



HBM13B251B











Specifications

Standard control dials

Control panel height 11.5cm

7 shelf positions (5 x main, 2 x top)

EcoClean back liner (main)

EcoClean back and roof liners (top)

Interior light in both ovens

2 cooking functions (top)

2 cooking functions including 3D Hotair & Defrost (main)





Alternative colours

HBM13B261B Black HBM13B221B White

Main Cooking Functions Main: 3D Hotair, Defrost.

Top: Top and bottom heat, Full width variable grill

HBM13B151B











Specifications

Standard control dials

Control panel height 11.5cm

7 shelf positions (5 x main, 2 x top)

EcoClean back liner (main)

EcoClean back and roof liner (top)

Interior light in both ovens

2 cooking functions (top)

2 cooking functions: 3D Hotair, Defrost (main)

Electronic clock timer

Main Cooking Functions Main: 3D Hotair, Defrost.

Top: Top and bottom heat, Full width variable grill

Built under double ovens

Serie | 6

HBN53R550B





Specifications

Control dials with metal cap

Control panel height 9.6cm

EcoClean back, roof and side liners (top and main)

5 shelf positions (2 top, 3 main)

Interior light in both ovens

Electronic clock timer

3 cooking functions (top)

8 cooking functions including 3D Hotair & defrost (main)

HBN43B250B









Specifications

Standard control dials

Control panel height 9.6cm

EcoClean back, roof and side liners (top and main)

5 shelf positions (2 top, 3 main)

Interior light in both ovens

Electronic clock timer

3 cooking functions (top)

5 cooking functions including 3D Hotair (main)



Alternative colour

HBN43B260B Black

Main Cooking Functions Main: 3D Hotair, Full and half width variable grill, Hotair grilling, Top and bottom heat, Fast heat, Defrost. **Top:** Top and bottom heat, Full width variable grill

Main Cooking Functions Main: 3D Hotair, Full width variable grill, Hotair grilling, Top and bottom heat, Fast heat. **Top:** Top and bottom heat, Full width variable grill

Serie | 6

HBN13B251B













Control panel height 9.6cm

EcoClean back liner (main) back & roof liners (top)

5 shelf positions (2 x top, 3 x main)

Interior light (both ovens)

Electronic clock timer

2 cooking functions (top)

2 cooking functions 3D Hotair & Defrost (main)





Alternative colours

HBN13B261B Black HBN13B221B White

Main Cooking Functions Main: 3D Hotair, Defrost, Top: Top and bottom heat, Full width variable grill

Compact and steam ovens

Compact oven CBG675BS1B







Specifications

Stainless steel control wheel

TFT colour and text display with DirectSelect buttons

Pyrolytic self-cleaning

3 shelf positions

Halogen interior light

SoftClose, SoftOpen door

Electronic clock timer

13 main cooking functions including 4D Hotair & Hotair Eco

Compact steam combination oven CSG656BS1B









Specifications

Stainless steel control wheel

TFT colour and graphics display with direct touch buttons

EcoClean Direct: back, roof and sides

LED light

SoftClose, SoftOpen door

12 main cooking functions including 4D Hotair & Hotair Eco

Main Cooking Functions 4D Hotair, Hotair Eco, Hotair grilling, Full and half width grill, Steam cooking, Reheating, Defrost

Main Cooking Functions 4D Hotair, Hotair Eco, Hotair grilling, Full and half width grill, Steam cooking, Reheating, Defrost

Serie | 8



Compact steam oven CDG634BS1B





Specifications

Stainless steel control wheel

TFT colour and text display with DirectSelect buttons

Interior light

SoftClose, SoftOpen door

Cooking functions: Steam cooking, reheating, dough proving, defrost

Additional functions: Descaling, automatic boiling detection

Main Cooking Functions Steam cooking, Reheating, Dough proving, Defrost, Descaling programme, Auto boiling point detection

Compact ovens with microwave

Serie | 8



CNG6764S6B





Specifications

Stainless steel control wheel

TFT colour and graphics display with direct touch

Pyrolytic self-cleaning

SoftClose, SoftOpen door

LED light

Bosch Assist

PerfectRoast meat probe

PerfectBake sensor

14 main functions including 4D Hotair & Hotair Eco

CMG676BS6B





Specifications

Stainless steel control wheel

TFT colour and graphics display with direct touch

Pyrolytic self-cleaning

SoftClose, SoftOpen door

LED light

Bosch Assist

12 main functions including 4D Hotair & Hotair Eco

Main Cooking Functions 4D Hotair, Hotair Eco, Hotair grilling, Full width variable grill, Combi microwave variable function, Steam reheating, Dough proving

Main Cooking Functions 4D Hotair, Hotair Eco, Top and bottom heat, Hotair grilling, Full width variable grill, Bottom heat, Combi microwave variable function

Serie | 8



CMG656BS6B





Specifications

Stainless steel control wheel

TFT colour and graphics display with direct touch

EcoClean Direct: back, roof and side liners

SoftClose, SoftOpen door

LED light

Bosch Assist

12 main functions including 4D Hotair & Hotair Eco

CMG656BB6B





Specifications

Stainless steel control wheel

TFT colour and graphics display with direct touch

EcoClean Direct: back, roof and side liners

SoftClose, SoftOpen door

LED light

Bosch Assist

12 main functions including 4D Hotair & Hotair Eco

Main Cooking Functions 4D Hotair, Hotair Eco, Top and bottom heat, Hotair grilling, Full width variable grill, Bottom heat, Combi microwave variable function

Main Cooking Functions 4D Hotair, Hotair Eco, Top and bottom heat, Hotair grilling, Full width variable grill, Bottom heat, Combi microwave variable function

Compact ovens with microwave and coffee centre

Serie | 8 000

CMG633BS1B





Specifications

Stainless steel control wheel

TFT colour and text display with DirectSelect buttons

SoftClose, SoftOpen door

LED light

14 automatic programmes

6 main functions including 4D Hotair







Specifications

Built-in microwave

Stainless steel control wheel

TFT colour and text display with DirectSelect buttons

SoftClose, SoftOpen door

5 microwave power settings (max 900 W)

SoftClose, SoftOpen door

LED light

7 automatic programmes



Alternative colour CMG633BB1B Black

Main Cooking Functions 4D Hotair, Hotair Eco, Hotair grilling, Full width variable grill, Microwave and microwave combi function, Fast heat

Main Cooking Functions 5 microwave power settings (90 W,180 W,360 W,600 W), 9 automatic programmes

Serie | 6





Serie | 8

CTL636ES6





000

Electronic control

SilentCeram Drive

CoffeeSensor Pro grinding unit

Milk froth, warm milk and hot water available

One touch preparation

TFT display with interactive menu

MyCoffee: save 8 favourite beverages

2.4L removable water tank

HBC84H501B





Specifications

Electronic control

2 retractable control dials

Built-in microwave with grill & 4 heating methods

4 auto weight defrosting programmes

3 auto weight cooking programmes

Interior light

15 automatic programmes

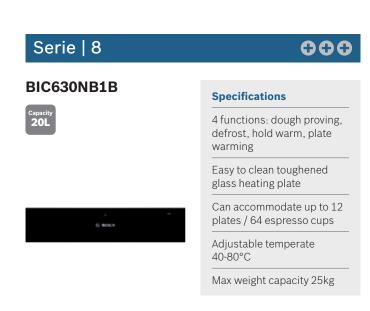
5 microwave power levels; Max power 900W

Main Cooking Functions 3D Hot air plus, Hot air grilling, Full width grill, 5 microwave power settings: (900 W, 600W, 360W, 180W, 90W), 4 auto weight defrost programmes, 3 automatic weight cooking programmes, 15 automatic programmes

One-touch preparation Ristretto, Espresso, Espresso Macchiato, Coffee, Cappuccino, Latte Macchiato, Caffe Latte, AromaDouble Shot, OneTouch DoubleCup

Warming drawers





Built-in microwave ovens

Serie | 8



BEL634GS1B





Specifications

Microwave oven with grill

Stainless steel control wheel

TFT colour and text display with DirectSelect buttons.

Auto cook programmes

10 automatic programmes

Left-hinged side opening door

LED light

3 combination microwave and grill power levels. Max power 360W

BFL634GS1B







Alternative colour BFL634GB1B Black

Specifications

Stainless steel control wheel

TFT colour and text display with DirectSelect buttons.

Auto cook programmes

7 automatic programmes

Left-hinged side opening door

LED light

5 microwave power levels; Max power 900W

Serie | 6







Specifications

Microwave oven with grill

1 retractable control dial

Push buttons

1200W quartz grill function

1 memory function

4 weight auto defrost programmes

1 weight auto combination programme

Left-hinged side opening door

1 interior light

3 combination microwave and grill power levels. Max power 360W

For installation in tall housing

HMT84M654B







Alternative colours HMT84M664B Black HMT84M624B White

Specifications

1 retractable control dial

Push buttons

1 memory function

4 weight auto defrost programmes

Left-hinged side opening door

1 interior light

5 microwave power levels; Max power 900W

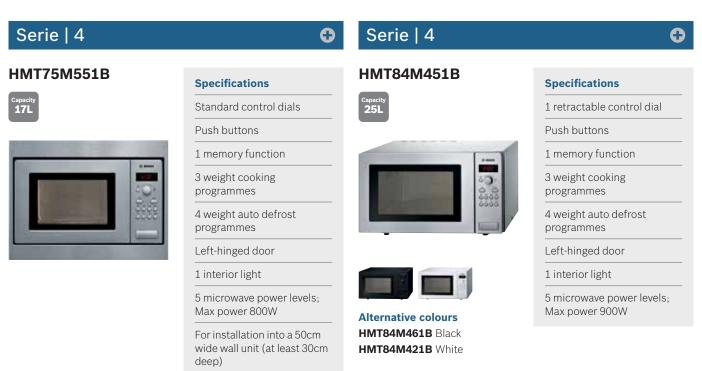
For installation in tall housing

Built-in microwave ovens

Serie | 6 00 **HMT75G654B HMT75M654B Specifications Specifications** Microwave oven with grill 1 retractable control dial 1 retractable control dial Push buttons Push buttons 1 memory function 1 memory function 3 weight cooking programmes 1 weight auto combination programme 4 weight auto defrost programmes 4 weight auto defrost 1 weight auto combination programmes programme 1000W quartz grill function Left-hinged door Left-hinged door 1 interior light Alternative colours 1 interior light HMT84M664B Black 5 microwave power levels; 3 combination microwave Max power 800W HMT84M624B White and grill power levels. Max power 360W For installation in tall housing and into 60cm wide tall unit For installation into a (at least 30cm deep) 60cm wide wall unit

(at least 30cm deep)

Freestanding microwaves



Freestanding microwaves

Serie | 4



HMT75M451B







Alternative colours HMT75M461B Black HMT75M421B White

Specifications

1 retractable control dial

Push buttons

1 memory function

3 weight cooking programmes

4 weight auto defrost programmes

Left-hinged door

1 interior light

5 microwave power levels; Max power 800W

HMT75G451B





Specifications

Microwave oven with grill

1 retractable control dial

Push buttons

Microwave and quartz grill (1000W)

1 memory function

1 weight auto combination programme

3 weight auto cooking programmes

4 weight auto defrost programmes

Left-hinged door

1 interior light

5 microwave power levels; Max power 800W

Serie | 4



HMT72G450B





Specifications

Microwave oven with grill

Rotary control

Microwave and quartz grill (1000W)

Left-hinged door

1 interior light

5 microwave power levels; Max power 800W

HMT72M450B





Specifications

Rotary control

Left-hinged door

1 interior light

5 microwave power levels; Max power 800W



Introducing the Bosch electric hob range.

As you would expect from Bosch, all our electric hobs are made using high quality materials, are easy to use and add contemporary elegance to any kitchen. To help you choose the right electric hob for your home we have divided them into the three ranges below.



Whichever model you choose from our Serie ranges, you'll find lots of reasons to love your Bosch electric hob.

Twice as fast as gas.

Induction hobs can heat food and boil water nearly twice as fast as gas and three times faster than ceramic hobs*. And as they're also more energy efficient, you'll save money as well as time.

Cooking that's designed around you.

Ultimate flexibility with **FlexInduction**. One, two or three pots, or even a large casserole: the Bosch FlexInduction hob leaves it up to you. At the flick of a switch, you can combine two induction zones into a large induction surface on which you can cook the way you want.

^{*}Based on time required to heat 2 litres of water at 15°C to 90°C using Bosch hobs . In accordance with EN 50304/ EN 60350: 2009.

Cooking that's designed around you.

Our built-in induction hobs use innovative and intuitive technology to make them quick and simple to use and even better - easy to clean.



More control at your fingertips.

Set the correct temperature with a single touch thanks to **DirectSelect**. No more scrolling up or down, just simply press one button to select the right heat level.

Flexible.

FlexInduction is great for roaster pans





Express cooking.

Induction cooking with a turbo boost. The **Boost function** allows you to increase the power of the cooking zone by 50%* – perfect for large pots and pans or when you're in a hurry.



Clean up in an instant.

In case of any spills, simply select the **Freeze function** which freezes all the heat settings so you can thoroughly wipe and clean the hob surface. To restore the previous heat settings simply touch the button again!



Easy to clean.

Automatic pan recognition only heats up the base of the pan and not the rest of the zone, which doesn't waste energy and leaves the rest of the hob cool to touch. Keeping the hob cooler makes it safer and also prevents spillages from burning on so it's easy to clean.



FlexInduction hobs

Serie | 8



PIZ975N17E

5 zone, black glass with brushed steel trim





DirectSelect direct heat setting selection

FlexInduction.

Ultimate flexibility with our FlexInduction hob.
One, two or three pots, or even a large casserole,
FlexInduction leaves it up to you. At the flick of
a switch, you can combine two induction zones
into a large induction surface on which you can
cook the way you want.



Serie | 8

PIP875N17E 5 zone, black glass with brushed steel trim







Specifications

Electronic power level display

Control panel lock

Boost setting for all zones

Automatic pan recognition

2 stage Hh residual heat indicator for each zone

5 induction cooking zones

1 FlexInduction zone

PIV675N17E

4 zone, black glass with brushed steel trim







Specifications

Electronic power level display

000

Control panel lock

Boost setting for all zones

Automatic pan recognition

2 stage Hh residual heat indicator for each zone

4 induction cooking zones

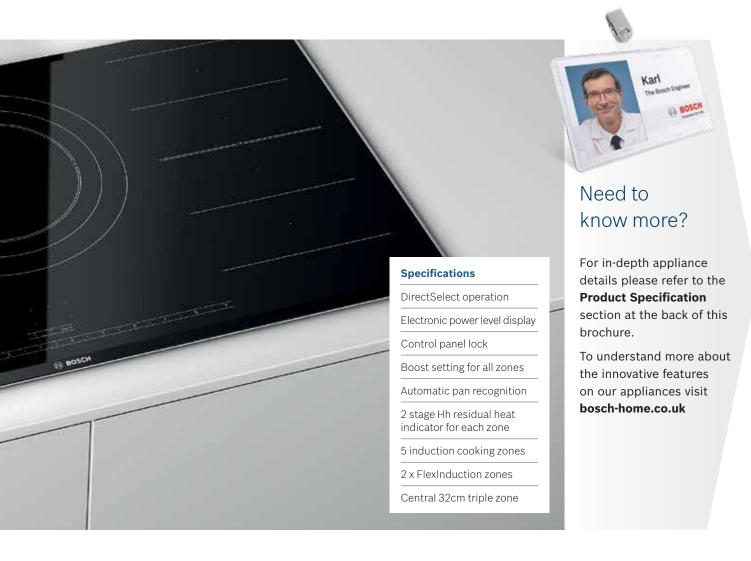
2 FlexInduction zones

Hob Width 80cm

DirectSelect direct heat setting selection

Hob Width 60cm

DirectSelect direct heat setting selection



Serie | 8 Serie | 6 000 00 **PIN675N17E PIN651F17E Specifications Specifications** 4 zone, black glass with 4 zone, black glass with 3 side brushed steel trim frameless beveled finish Electronic power level display Electronic power level display Control panel lock





Boost setting for all zones Automatic pan recognition 2 stage Hh residual heat

indicator for each zone

4 induction cooking zones

1 FlexInduction zone



Control panel lock

Boost setting for all zones

Automatic pan recognition

2 stage Hh residual heat indicator for each zone

4 induction cooking zones

1 FlexInduction zone

Quickstart

Restart

Energy consumption display

Hob Width 60cm

DirectSelect direct heat setting selection

Hob Width 60cm

DirectSelect direct heat setting selection

Induction hobs

Serie | 8



PIE975N14E 4 zone, black glass with brushed steel trim







Specifications

Electronic power level display

Control panel lock

Boost setting for all zones

Automatic pan recognition

2 stage Hh residual heat indicator for each zone

4 induction cooking zones

Freeze function

PIM875N14E 4 zone, black glass wit

4 zone, black glass with brushed steel trim







Specifications

Electronic power level display

Control panel lock

Boost setting for all zones

Automatic pan recognition

2 stage Hh residual heat indicator for each zone

5 induction cooking zones

Freeze function

Hob Width 90cm

DirectSelect direct heat setting selection

Hob Width 80cm

DirectSelect direct heat setting selection

Serie | 6











Specifications

Electronic power level display

Control panel lock

Boost setting for all zones

Automatic pan recognition

2 stage Hh residual heat indicator for each zone

5 induction cooking zones

Freeze function

Quickstart

Restart


Energy consumption display

PIL811F17E

4 zone, black glass frameless design







Specifications

Electronic power level display

Control panel lock

Boost setting for all zones

Automatic pan recognition

2 stage Hh residual heat indicator for each zone

4 induction cooking zones

Freeze function

Quickstart

Restart

Energy consumption display

Hob Width 80cm

DirectSelect direct heat setting selection

Hob Width 80cm

DirectSelect direct heat setting selection

Induction hobs

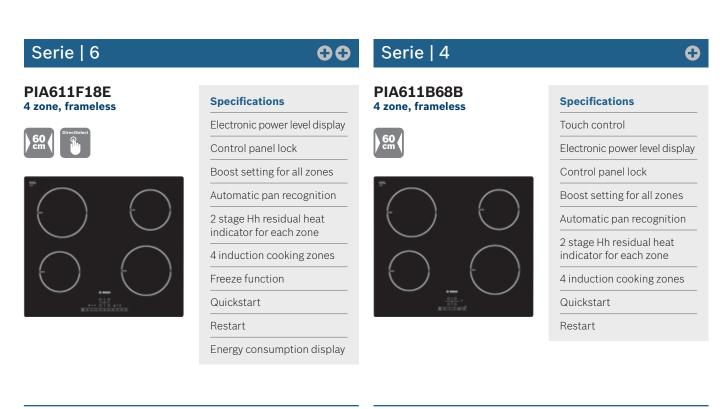


Hob Width 60cm

DirectSelect direct heat setting selection

Hob Width 60cm

DirectSelect direct heat setting selection



Hob Width 60cm

DirectSelect direct heat setting selection

Hob Width 60cm

Induction hobs


Quicktherm ceramic hobs

Serie | 2

PIE611B17E 4 zone, frameless







Specifications

Electronic power level display

Control panel lock

Boost setting for all zones

Automatic pan recognition

2 stage Hh residual heat indicator for each zone

4 induction cooking zones

Quickstart

Restart

PKN811D17E

Serie | 4







Specifications

Touch control

Electronic power level display

0

Control panel lock

2 stage Hh residual heat indicator for each zone

2 dual/extendable zones

4 cooking zones

Restart

Hob Width 60cm

DirectSelect direct heat setting selection

Hob Width 80cm


Quicktherm ceramic hobs

Serie | 4



4 zone, frameless





Specifications

Touch control

Electronic power level display

Control panel lock

2 stage Hh residual heat indicator for each zone

4 cooking zones

Serie | 2

PKF659C17E

4 zone, premium white frameless with facetted edge





Specifications

Variable 9-stage power settings for each zone

Residual heat indicator for each zone

1 dual/extendable zone

4 cooking zones

Hob Width 60cm

Hob Width 60cm


Quicktherm ceramic hobs

Sealed plate electric hobs

Serie | 2

PKE611C17E 4 zone, frameless





Specifications

Variable 9-stage power settings for each zone

Residual heat indicator for each zone

4 cooking zones

Serie | 2

NCT615C01 4 zone, brushed steel





Specifications

Variable 9-stage power settings for each zone

4 super fast sealed cooking plates



Alternative colours NCT616C01 Black

NCT612C01 White

Hob Width 60cm

Hob Width 60cm



Introducing the Bosch gas hob range.

Professional performance and control matched with stylish good looks, Bosch gas hobs are available in a variety of finishes and colours. To help you choose the right gas hob for your home we have divided them into the three ranges below.



Whichever model you choose from our Serie ranges, you'll find lots of reasons to love your Bosch gas hob.

Stunning good looks and ultimate control.

A gas hob delivers instant heat and is easy to adjust and control, making it a favourite in many kitchens. With a wide selection of widths and finishes to choose from, a gas hob can add as much elegance as practical functionality to any kitchen.

Chef's recommendation.

The hob of choice in most professional kitchens, modern gas hobs are as stylish as they are practical. Our gas hobs come with cast iron pan supports that are either front or side mounted. With ignition built in to the controls, all it takes is one action to ignite and set the hob to the correct cooking level.

A new level of style, safety and smart design.

From fast and furious wok cooking to a gentle rolling simmer, our built-in gas hobs are safe, cleverly designed and elegantly stylish.





A touch of the Orient.

Powerful, **dual ring wok burners** are perfect for oriental cooking. They deliver a boost both in power and speed, but can also be used very effectively at lower settings when required.



Safety you can rely on.

A **Quick Stop main switch** allows all gas burners on the hob to be turned off quickly and locked if needed, for instance if you have to answer the phone or door.



Smart design.

Square design pan supports don't just look good, but provide more stability for pots and pans. Cleverly designed to fit together, they are separate pieces, which make them easy to handle and clean. The elegant tempered glass base allows for a choice of surface mounting for quick and easy installation, or flush mounting which gives a continuous sleek worktop effect.



Serie | 6



PPS916B91E

5 burner, premium black frameless design



Hob Width 90cm

Specifications

1kW dual control wok burner

Easy to use front mounted controls

Flame failure safety device

5 gas burners: wok, high speed, 2 standard & 1 economy



Serie | 6

00

PPS816M91E

5 burner, premium black frameless design





Specifications

1 x wok style burner

Easy to use front mounted controls

Flame failure safety device

5 gas burners: wok, high speed, 2 standard, 1 economy

PPP616M91E

4 burner, premium black frameless design





Specifications

Easy to use front mounted controls

Flame failure safety device

4 gas burners: high speed, 2 standard, 1 economy

Hob Width 80cm

Hob Width 60cm

Easy to control.

Front mounted controls are more easily accessible and ignition is built into the dials. Ignite and power the hob in one action, meaning you have ultimate control of your cooking.





Need to know more?

For in-depth appliance details please refer to the **Product Specification** section at the back of this brochure.

To understand more about the innovative features on our appliances visit **bosch-home.co.uk**



Serie | 6

PCR715M90E 5 burner, brushed steel





Specifications

1 x dual control wok burner

Easy to use front mounted controls

Flame failure safety device

5 gas burners: wok, high speed, 2 standard, 1 economy

PCH615M90E

4 burner, brushed steel





Specifications

1 x wok style burner

Easy to use front mounted controls

00

Flame failure safety device

4 gas burners: wok, high speed, standard, economy

Hob Width 70cm

Hob Width 60cm

Serie | 6



PPQ716B91E

5 burner, black frameless design





Specifications

1 x wok style burner

Easy to use front mounted controls

Flame failure safety device

5 gas burners: wok, high speed, 2 standard, 1 economy

PPP616B91E

4 burner, black frameless design





Specifications

Easy to use front mounted controls

Flame failure safety device

4 gas burners: high speed, 2 standard, 1 economy

Hob Width 70cm

Hob Width 60cm

Serie | 6

PCS815B90E 5 burner, brushed steel





Specifications

1 x dual control wok burner

Easy to use front mounted controls

Flame failure safety device

5 gas burners: wok, high speed, 2 standard, 1 economy

PCR915B91E

5 burner, brushed steel





Specifications

1 x wok style burner

Easy to use front mounted controls

00

Flame failure safety device

5 gas burners: wok, high speed, 2 standard, 1 economy

Hob Width 80cm

Hob Width 90cm

Serie | 6



PCQ715B90E 5 burner, brushed steel





Specifications

1 x wok style burner

Easy to use front mounted controls

Flame failure safety device

5 gas burners: wok, high speed, 2 standard, 1 economy

PCP615B90B

4 burner, brushed steel





Specifications

Easy to use front mounted controls

Flame failure safety device

4 gas burners: high speed, 2 standard, 1 economy





Alternative colours

PCP616B90E Black
PCP612B90E White

Hob Width 70cm

Hob Width 60cm

Serie | 2

POP6B6B80 4 burner, black





Specifications

Side controls

Flame failure safety device

4 gas burners

PBH6B5B60

4 burner, brushed steel





Specifications

Dual control burner

Side controls

Flame failure safety device

4 gas burners

Hob Width 60cm

Hob Width 60cm

Serie | 2

PBP6B5B60

4 burner, brushed steel





Specifications

Side controls

Flame failure safety device

4 gas burners





Alternative colours

PBP6B6B60 Black PBP6B2B60 White

Hob Width 60cm

Domino hobs

Serie | 8



PRA326B70E Wok-style gas hob, brushed steel trim





Specifications

1 dual control wok burner

Front controls

Flame failure safety device

PRB326B70E

2 burner gas hob, brushed steel trim





Specifications

Front controls

Flame failure safety device

2 gas burners: 1 high speed, 1 standard

Hob Width 30cm


Hob Width 30cm

Serie | 2

PIE375C14E

2 zone ceramic induction hob, brushed steel trim





Specifications

Electronic control

Front controls

2 stage residual heat indicator

Automatic pan recognition

PKF375V14E

2 zone Quick-Therm ceramic hob, brushed steel trim





Specifications

Front controls

2 stage residual heat indicator

1 dual/extendable zone

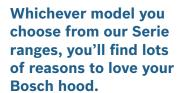
Hob Width 30cm

Hob Width 30cm



Introducing the Bosch hood range.

Offering a blend of function and form, Bosch hoods deliver quiet, effective extraction that makes the kitchen and home a more pleasant environment. Make a bold design statement, or complement a more minimalist look. To help you choose the right hood, we have divided them into the three ranges below.



Why shout when you can whisper?

The motors in all of our hoods need to deliver powerful performance for maximum extraction, but that doesn't mean your home environment has to suffer. We have designed state-of-the-art motors in most hoods that generate noise levels of just 45 decibels*, which is about the same level of sound as a quiet conversation. And our quietest model delivers a library quiet peacefulness of just 41 decibels**.

In this light, even your electricity bill looks good.

Our hood ranges incorporate energy efficient lighting that can be adjusted for bright illumination to work under, or lower illumination for ambient mood lighting in the kitchen. High-efficiency LED lights make both your kitchen and energy bill look good.

Designer looks.

Bosch has created a cooker hood design for every kitchen. From a stylish Island design, angled or curved contemporary glass to fully integrated or concealed. With a wide variety of sizes, types and finishes to choose from, it's easy to find the right cooker hood to perfectly match your kitchen.




⁽⁴⁵dB(A) re 20µPa sound pressure) * (40dB(A) re 20µPa sound pressure)

A breath of fresh air in hood design.

The right cooker hood can reduce smells and steam and leave your kitchen feeling fresh and clean. And a Bosch hood will do it all with silent efficiency.

Fresh thinking.



Metal grease filters efficiently filter grease and other solid particles out of the extracted air – which means your kitchen will be cleaner. And our filters are even designed to be washed in the dishwasher.

Designer looks.



The filter is concealed behind a stylish brushed steel cover with a brushed steel handle to hide grease build up, for a really sleek finish.

Your 'second nose' in the kitchen.

The EcoSensor regulates the extraction power of the cooker hood. Every few seconds it analyses the vapour intensity of the cooking and adjusts the power level automatically, so you can concentrate on your cooking rather than worrying about whether your hood is on the right setting.





EcoSilence Drive™.

Our EcoSilence Drive™ brushless friction-free motor and energy saving LED lights reduce energy consumption by up to 80% compared to a similar five-year-old model, without compromising results.*

DIY installation.

Our suspended ceiling hood is designed for easy installation. As it uses recirculation with charcoal filters, it doesn't require a ducting system to be in place or the ceiling to be lowered. It simply needs to be screwed in place, and thanks to a high-power extraction setting, you'll always have fantastic air quality in your kitchen.

Downdraft.

Discover our new downdraft ventilation hood **DDA097G59B** that blends seamlessly into our built-in hob appliances. Perfect for kitchen islands or minimalist designs, it can be neatly tucked away into your worktop when not in use.





Serie | 8



DDA097G59B

Downdraft hood





Energy Efficiency C

Hood Width 90cm





Serie | 8

DID106T50 Ceiling hood



Specifications

Easy installation

Rim ventilation

Filter saturation indicator

Remote electronic controls

3 power levels + intensive

2 strip LEDs

Auto intensive revert (6 mins)

Softlight with dimmer function

Runs for an extra 30 minutes

Suitable for recirculated operation



DIB091K50B

Island hood

Specifications

Electronic touch control

Rim ventilation

Filter saturation indicator

3 power levels + intensive

4 x LED lights

Softlight with dimmer function

Auto intensive revert (6 mins)

Ducted or recirculating operation

EcoSensor





00



Performance and design perfectly matched.

Serie 8 hoods have been designed to beautifully match the other appliances in the range and contain some of our most innovative, cutting edge and user-friendly technologies. The modern black touch panel uses touch control which looks stylish and is easy to use.

Specifications

Downdraft for installation in worktops

Extension height 401 mm

Grease filter saturation indicator

TouchControl with electronic display

4 power levels and intensive setting

LED lighting: for perfect, very energy-efficient illumination of the hob.

Automatic intensive revert (6 mins)

Runs for an extra 15 minutes

Twin channel high performance fan motor

Suitable for ducted or re-circulated extraction

Serie | 6



Need to know more?

For in-depth appliance details please refer to the **Product Specification** section at the back of this brochure.

To understand more about the innovative features on our appliances visit bosch-home.co.uk

Serie | 8 000 **DIB091U51B Specifications Island** hood Electronic power level display Filter saturation indicator Electronic touch control 3 power levels + intensive 4 x LED lights Softlight with dimmer function Auto intensive revert (6 mins) Ducted or recirculating operation EcoSensor



Energy Efficiency A+


Hood Width 90cm

Energy Efficiency A+

Hood Width 90cm

Chimney hoods with glass

Serie | 6 Serie | 8 000 00 **DWK098G61B DWK098E51B Specifications Specifications Angled hood Angled hood** Electronic control Electronic power level display Rim ventilation Touch control with electronic display Black glass 3 power levels + 2 intensive Touch control with 2 x LED lights electronic display 4 power levels + intensive Auto intensive revert (6 mins) 2 x LED lights Ducted or recirculating operation Auto intensive revert (6 mins) Softlight with dimmer Ducted or recirculating function operation 10 minute run on 15 minute automatic run on Alternative width **DWK068G61B** 60cm **Energy Efficiency** A **Energy Efficiency** A



Chimney hoods with glass

Serie | 2

DWA094W51B





Specifications

Electronic power level display

Rocker switch control

3 power levels

2 x 20W

Ducted or recirculating operation

DWA094W50B





Specifications

Electronic power level display

Rocker switch control

3 power levels

2 x 20W

Ducted or recirculating operation





Energy Efficiency D

Hood Width 90cm

Energy Efficiency D

Chimney hoods

000 Serie | 8 **DWB098J50B Specifications Box hood** Electronic touch control 3 power levels + 2 intensive 3 x LED lights Softlight with dimmer function Auto intensive revert (6 mins) Ducted or recirculating operation 10 minute automatic run on **Alternative width DWB068J50B** 60cm



00

DWB098E51B







Specifications

Electronic power level display

Filter saturation indicators

Soft touch button control

3 power levels + 2 intensive

3 x LED lights

Softlight with dimmer function

Auto intensive revert (6 mins)

Ducted or recirculating operation

10 minute automatic run on



Hood Width 90cm

Energy Efficiency A+

Hood Width 90cm

Serie | 4



Box hood





Specifications

Electronic power level display

Soft touch button control

3 power levels + intensive

3 x LED lights

Auto intensive revert (6 mins)

Ducted or recirculating operation



Serie | 2

DWB09W452B

Box hood





Specifications

Rocker switch control

3 power levels

2 X 30W halogen spotlights

Ducted or recirculating operation





Hood Width 90cm





Alternative width DWB06W452B 60cm

Energy Efficiency D

Chimney hoods

Serie | 2

DWB094W50B Box hood





Specifications

Rocker switch control

3 power levels

2 x 40W lights

Ducted or recirculating operation

Serie | 4

DWW097A50B Slimline pyramid hood





Specifications

Electronic power level display

0

Soft touch button control

3 power levels + intensive

3 x LED lights

Auto intensive revert (6 mins)

Ducted or recirculating operation





Alternative widths

DWB074W50B 70cm **DWB064W50B** 60cm





Alternative widths

DWW077A50B 70cm **DWW067A50B** 60cm

Energy Efficiency D

Hood Width 90cm

Energy Efficiency A+

Hood Width 90cm

Serie | 2

DWW09W460B Slimline pyramid hood





Specifications

Rocker switch control

3 power levels

2 x 40W lights

Ducted or recirculating operation

DWW09W450B Slimline pyramid hood





Specifications

Rocker switch control

3 power levels

2 x 40W lights

Ducted or recirculating operation





Alternative width
DWW06W460B 60cm





Alternative widths

DWW07W450B 70cm **DWW06W450B** 60cm

Energy Efficiency E

Hood Width 90cm

Energy Efficiency E

Telescopic hoods

Serie | 8 000 Serie | 4 **DFS097J50B DFS097A50B Specifications Specifications** Electronic touch control Electronic soft touch button control Filter saturation indicator 3 power levels + intensive 3 power levels + 2 intensive 2 x LED lights 2 x LED lights Auto intensive revert (6 mins) Auto intensive revert (6 mins) Runs for an extra 10 minutes Soft light with dimmer **Alternative width Alternative width** function Ducted or recirculating **DFS067J50B** 60cm **DFS067A50B** 60cm operation Runs for an extra 15 minutes Ducted or recirculating operation

Energy Efficiency A

Hood Width 90cm

Serie | 2 DFM063W50B Specifications For installation into a 60cm wide cupboard 2 power levels 2 x 20W halogen lights Ducted or recirculating operation Rocker switches

Energy Efficiency C

Energy Efficiency A

Hood Width 90cm

Integrated hoods

Serie | 2

DHE645MGB







Specifications

Installation between cupboards

Rocker switch control

3 power levels

2 x 40W lights

Ducted or recirculating operation

DHE635BGB







Specifications

Installation between cupboards

Rocker switch control

3 power levels

1 x 40W light

Ducted or recirculating operation

Energy Efficiency E

Hood Width 60cm

Energy Efficiency D

Hood Width 60cm

Canopy hoods

Serie | 6

DHL785CGB





Specifications

Kitchen cupboard installation

Rim ventilation

Soft touch button control

3 power levels + intensive

2 x LED lights

Auto intensive revert (6 mins)

Ducted or recirculating operation

DHL575CGB





Specifications

Kitchen cupboard installation

Rim ventilation

Soft touch button control

3 power levels + intensive

 $2\,x\,LED$ lights

Auto intensive revert (6 mins)

Ducted or recirculating operation



Energy Efficiency C

Hood Width 70cm

Energy Efficiency C



Canopy hoods

Serie | 4



Serie | 2

DHL555BGB





Specifications

Overhead canopy installation

3 power levels + intensive

2 x 20W halogen lights

Ducted or recirculating operation

Slide switch

DHL535BGB





Specifications

Overhead canopy installation

Rocker switch control

2 power levels + intensive

2 x 30W halogen lights

Ducted or recirculating operation





Energy Efficiency D

Hood Width 60cm

Energy Efficiency E

Hood Width 60cm

Conventional hoods

Serie | 2

DHU626MGB





Specifications

Wall mounted installation

3 power levels

2 x 20W halogen lights

Ducted or recirculating operation

Push button control

DHU645PGB





Specifications

Wall mounted installation

3 power levels

1 x 30W halogen light

Ducted or recirculating operation

Slide switch







Energy Efficiency D

Hood Width 60cm

Energy Efficiency E



Download a copy of our freestanding catalogue online at bosch-home.co.uk or call 0344 892 8979



Contact Bosch Customer Service

To arrange an engineer visit, obtain product advice or order replacement spare parts or accessories visit bosch-home.co.uk or call 0344 892 8979

Republic of Ireland customers should visit **bosch-home.ie** to arrange an engineer's visit, or to order spare parts and accessories, or call **(01) 450 2655**





Calls are charged at the basic rate, please check with your telephone service provider for exact charges.

Disclaimer: This brochure is current as from the publication date and supersedes all previous brochures for these products. This brochure should not be regarded as an infallible guide nor as an offer for sale of any particular product. Whilst BSH Home Appliances Ltd believes that all information contained within this brochure is correct at the time of going to print, no representation or warranty, express or implied, is or will be made and no responsibility or liability is or will be accepted by BSH Home Appliances Ltd in relation to the accuracy or completeness of this information and any liability is expressly disclaimed. To the extent permitted by law, BSH Home Appliances Ltd expressly excludes: i) all conditions, warranties and other terms which might otherwise be implied by statute, common law or the law of equity and ii) any liability for any direct, indirect or consequential loss or damage (including, without limitation, damages for loss of business or loss of profits) arising in contract, tort or otherwise from the use of or reliance on any information contained within this brochure or from any action or decision taken as a result of such use or reliance. BSH Home Appliances Ltd reserves the right to modify technical data and all other information contained within this brochure without notice. All rights reserved. No part of this publication may be reproduced in any form or without the prior written permission of BSH Home Appliances Ltd. All colour variations are due to the limitations of the printing process. This brochure is printed on environment-friendly chlorine-free bleached paper.

BSH Home Appliances Limited

Grand Union House Old Wolverton Road, Wolverton Milton Keynes MK12 5PT bosch-home.co.uk **BSH Home Appliances Limited**

M50 Business Park Ballymount, Dublin 12 Tel: 1890 626 041 bosch-home.ie

