1

# The evolution, ecology, and conservation of hummingbirds and their interactions with flowering plants

Kara G. Leimberger<sup>1\*</sup>, Bo Dalsgaard<sup>2</sup>, Joseph A. Tobias<sup>3</sup>, Christopher Wolf<sup>1</sup> and Matthew G. Betts<sup>1</sup>

<sup>1</sup>Forest Biodiversity Research Network, Department of Forest Ecosystems and Society, Oregon State University, 3100 SW Jefferson Way, Corvallis, OR, 97331, U.S.A.

<sup>2</sup>Center for Macroecology, Evolution and Climate, GLOBE Institute, University of Copenhagen, Universitetsparken 15, Copenhagen Ø, 2100, Denmark

<sup>3</sup>Department of Life Sciences, Imperial College London, Silwood Park, Buckhurst Road, Ascot, Berkshire, SL5 7PY, U.K.

#### ABSTRACT

The ecological co-dependency between plants and hummingbirds is a classic example of a mutualistic interaction: hummingbirds rely on floral nectar to fuel their rapid metabolisms, and more than 7000 plant species rely on hummingbirds for pollination. However, threats to hummingbirds are mounting, with 10% of 366 species considered globally threatened and 60% in decline. Despite the important ecological implications of these population declines, no recent review has examined plant-hummingbird interactions in the wider context of their evolution, ecology, and conservation. To provide this overview, we (*i*) assess the extent to which plants and hummingbirds have coevolved over millions of years, (ii) examine the mechanisms underlying plant-hummingbird interaction frequencies and hummingbird specialization, (iii) explore the factors driving the decline of hummingbird populations, and (iv) map out directions for future research and conservation. We find that, despite close associations between plants and hummingbirds, acquiring evidence for coevolution (versus one-sided adaptation) is difficult because data on fitness outcomes for both partners are required. Thus, linking plant-hummingbird interactions to plant reproduction is not only a major avenue for future coevolutionary work, but also for studies of interaction networks, which rarely incorporate pollinator effectiveness. Nevertheless, over the past decade, a growing body of literature on plant-hummingbird networks suggests that hummingbirds form relationships with plants primarily based on overlapping phenologies and trait-matching between bill length and flower length. On the other hand, species-level specialization appears to depend primarily on local community context, such as hummingbird abundance and nectar availability. Finally, although hummingbirds are commonly viewed as resilient opportunists that thrive in brushy habitats, we find that range size and forest dependency are key predictors of hummingbird extinction risk. A critical direction for future research is to examine how potential stressors - such as habitat loss and fragmentation, climate change, and introduction of non-native plants - may interact to affect hummingbirds and the plants they pollinate.

Key words: coevolution, interaction networks, mutualism, pollination ecology, pollen dispersal, specialization, species interactions, Trochilidae

#### CONTENTS

I.	Introduction	2
	The evolution of bird pollination	
III.	Hummingbirds and plants: a coevolutionary history?	7

<sup>\*</sup> Address for correspondence (E-mail: kara.leimberger@oregonstate.edu).

	(1) Mechanisms of coevolution in species-rich communities	. 7
	(2) Studying the coevolution of plant-hummingbird interactions	. 9
	(a) Measuring selection on plants and hummingbirds	
	$(b)$ Geographic mosaics of coevolution: examining how selection varies through space and time $\dots$	
	(c) Detecting contemporaneous co-speciation	. 9
IV.	Ecological relationships between hummingbirds and plants	.10
	(1) Network structure within communities	
	(a) Pairwise interaction frequencies	10
	(b) Specialization	
	(c) A note about intraspecific variation	14
	(2) Network structure across communities	
	(3) The plant perspective: are all hummingbirds equally effective pollinators?	15
	(a) Incorporating pollinator effectiveness into plant-hummingbird interaction networks	
	(b) Effects of hummingbird foraging behaviour on pollen dispersal	
V.	Hummingbird conservation	
	(1) Hummingbird traits and extinction risk	
	(2) Threats to hummingbirds	
	(a) Habitat loss	
	(b) Climate change	
	(i) Range shifts	
	(ii) Phenological mismatch with floral resources	
	(iii) Extreme weather events	23
	(3) Conservation of plant-hummingbird interactions	24
	Future directions in research and conservation	
VII.		
	Acknowledgements	
	References	
Х.	Supporting information	. 36

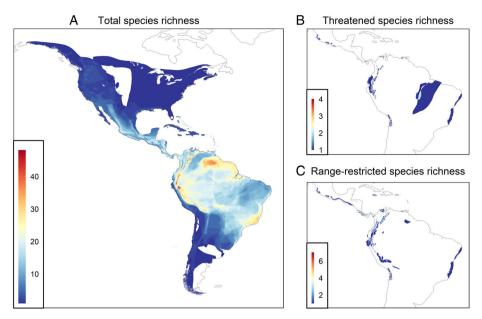
### I. INTRODUCTION

For centuries, hummingbirds have fascinated naturalists with their brilliantly coloured plumage, rapid and acrobatic movements, miniature size, and striking bill shapes (Schuchmann, 1999; Turner & Bhattacharyya, 2016; Sobrevilla et al., 2018). Hummingbirds diverged from swifts (Apodidae) between 30 and 70 million years ago (Ma) (Mayr, 2004; Klimov, Mironov & OConnor, 2017), and their subsequent evolutionary radiation has resulted in ~360 extant species across ~100 genera and nine major clades: Topazes, Hermits, Mangoes, Brilliants, Coquettes, the genus Patagona, Mountain Gems, Bees, and Emeralds (McGuire et al., 2014; IUCN, 2020a). Although hummingbird fossils have been discovered in Europe (Mayr, 2004), extant hummingbirds are found only in the Americas and nearby islands, ranging from south-eastern Alaska in North America to Tierra del Fuego, the southernmost point of South America (Fig. 1, see Appendix S1). Within this latitudinal range, a diverse array of behavioural strategies and morphological adaptations has enabled hummingbirds to thrive and radiate into diverse habitat types and climatic regimes, from humid tropical rainforests and seasonal wildflower meadows to arid savannas and cold Andean mountain ridges.

Within this geographical distribution, approximately 7000 plant species exhibit a suite of floral characteristics, such as brightly coloured flowers and large amounts of nectar, that

attract and reward hummingbirds for their pollination services (Abrahamczyk & Kessler, 2015). These adaptations associated with bird pollination ('ornithophily') are particularly common in the tropics, where several primarily hummingbird-pollinated genera – such as *Heliconia* (Heliconiaceae), *Columnea* (Gesneriaceae), and *Pitcairnia* (Bromeliaceae) – each comprise at least 200 species (Givnish *et al.*, 2014; Abrahamczyk & Kessler, 2015). The number of plant taxa benefitting from hummingbird pollination probably surpasses these tallies of ornithophilous plants, however, because hummingbirds are opportunistic foragers that also visit flowers shared with other pollinator groups (Arizmendi & Ornelas, 1990; Araujo & Sazima, 2003; Dalsgaard *et al.*, 2009; Maruyama *et al.*, 2013; Waser, CaraDonna & Price, 2018; Rodríguez-Flores *et al.*, 2019).

Due to their impressive taxonomic and functional diversity and roles as pollinators, hummingbirds are a particularly attractive taxon for evolutionary and ecological study. For example, hummingbirds are conducive to studying questions related to functional trait assembly (Graham *et al.*, 2012), how environmental factors and community context shape dietary specialization (Feinsinger & Swarm, 1982; Maglianesi *et al.*, 2015a; Dalsgaard *et al.*, 2018), and the ecological implications of losing certain species to environmental change (Hadley *et al.*, 2018; Tinoco, Santillán & Graham, 2018). Moreover, with the fastest metabolism of any vertebrate (Suarez, 1998), hummingbirds rely so extensively on floral



**Fig. 1.** Maps of (A) total, (B) threatened, and (C) range-restricted hummingbird species richness according to IUCN *Red List* (IUCN, 2020b) and BirdLife International species range maps (BirdLife International and Handbook of the Birds of the World, 2019). Species classified as Vulnerable, Endangered, or Critically Endangered are considered threatened, and those with estimated extent of occurrence (breeding and resident) below 50000 km<sup>2</sup> are considered range restricted. Richness was computed at a resolution of approximately 1 km<sup>2</sup> and resampled to 5 km<sup>2</sup> for visualization; see Appendix S1 for additional details. The numbers of species associated with each map are: 366 (total species), 40 (threatened species), and 93 (range-restricted species).

nectar that their close relationships with plants are ideal for understanding the economics of territoriality (Ewald & Carpenter, 1978; Hixon, Carpenter & Paton, 1983) and reciprocal evolutionary pressures (Temeles & Kress, 2003). Due to the relative ease of in-field identification and larger sizes compared to insect pollinators, hummingbirds are also natural candidates for studies of mutualistic plant–pollinator networks (Dalsgaard *et al.*, 2011) and pollinator movements (Hadley & Betts, 2009), both of which are expected to be influenced by global anthropogenic change. Finally, hummingbirds' remarkable physiology, bejewelled appearance, and reliable presence at backyard feeders make them attractive candidates for citizen science projects (Givot *et al.*, 2015; Courter, 2017; Greig, Wood & Bonter, 2017).

Previous reviews combining ecological and evolutionary perspectives on hummingbird pollination have mainly surveyed hummingbird morphological and behavioural diversity in foraging contexts (Feinsinger & Colwell, 1978; Stiles, 1995; Abrahamczyk & Kessler, 2015) and, more recently, linked these topics to the biomechanics of flight and nectar extraction (Altshuler & Dudley, 2002; Rico-Guevara et al., 2021; Sargent, Groom & Rico-Guevara, 2021). Numerous reviews have also addressed the evolution of bird-mediated pollination more generally (Stiles, 1978a, 1981; Cronk & Ojeda, 2008; Pauw, 2019) or summarized the physiology and behaviour of nectarivorous birds as a whole (Carpenter, 1987; Collins & Paton, 1989; Paton & Collins, 1989; Nicolson & Fleming, 2003, 2014). The last all-inclusive reviews of the hummingbird literature, however, were published more than 20 years ago

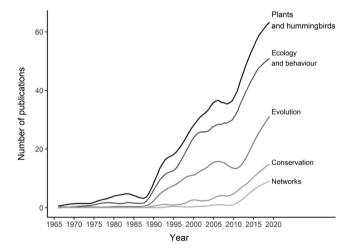
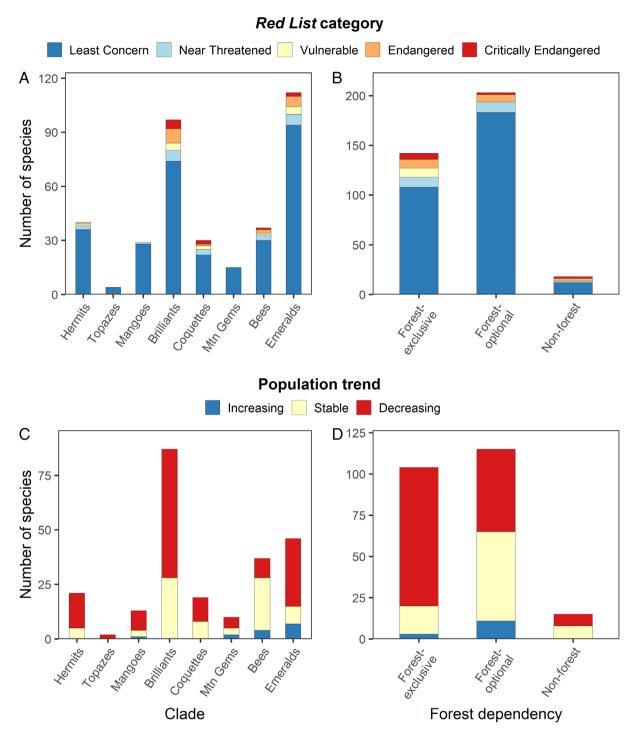


Fig. 2. Research on plant-hummingbird interactions has increased over time. Lines show the overall number of publications related to hummingbirds and plants (uppermost line), as well as the subcategories of research discussed in this review (1966–2019). Searches were conducted on the title, abstract, and author-provided key words using the *Web of Science* database. Note that the same publication may be present in several subcategories. Details of search terms and overlap between subcategories are provided in Appendix S1, Table S1 and Fig. S1.

(Johnsgard, 1997; Schuchmann, 1999). Since that time, the total number of publications related to plant-hummingbird interactions has more than doubled, and new research



**Fig. 3.** Number of hummingbird species per IUCN *Red List* category (A and B) and population trend (C and D), partitioned by hummingbird clade (A and C) and level of forest dependency (B and D). Out of 366 extant hummingbird species, the total number of species included per panel are: 364 (A), 363 (B), 235 (C), and 234 (D). The monotypic clade *Patagona* is not included in these plots. Additional details are provided in Appendix S1, including data in tabular form (Tables S2 and S3). Mtn Gems, Mountain Gems.

paradigms have emerged, such as the theory of interaction networks (Fig. 2, Table S1, Fig. S1). Moreover, although only 10% of hummingbird species are considered threatened by the International Union for Conservation of Nature (IUCN), populations are declining in 60% of species with data available for estimating population trends (Fig. 3; Tables S2 and S3; IUCN, 2020a). These trends are alarming, yet hummingbird declines have not been examined in

Biological Reviews (2022) 000-000 © 2022 Cambridge Philosophical Society.

relation to species traits, which precludes generalizations about potential causes. Moreover, no reviews have synthesized current research to predict how habitat loss and climate change may affect hummingbird populations and thus plant– hummingbird interactions.

In this review, we synthesize research related to the evolution, ecology, and conservation of plant-hummingbird interactions (Fig. 4) while incorporating recent findings made possible due to theoretical developments and technological advances, including new statistical tools to quantify network structure, the development of the geographic mosaic theory of coevolution, and the availability of miniaturized radio transmitters for monitoring movements (Bascompte et al., 2003; Thompson, 2005; Hadley & Betts, 2009). Across four major sections, we (i) evaluate the evidence for coevolutionary plant-hummingbird relationships and outline approaches for studying coevolution in species-rich communities (Section III), (i) synthesize current knowledge about the mechanisms structuring plant-hummingbird interaction networks and explore differences in pollinator effectiveness among hummingbird species (Section IV), (iii) predict how hummingbirds and their interactions with plants might be affected by climate change, habitat loss, and habitat fragmentation (Section V), and (iv) identify future directions for research and conservation of plant-hummingbird interactions (Section VI). To set the stage for these hummingbirdfocused sections, we begin by briefly reviewing the evolution of bird-mediated pollination (Section II).

#### **II. THE EVOLUTION OF BIRD POLLINATION**

Thousands of plant species, spanning at least 500 genera, are adapted for pollination by birds that consume floral nectar (Renner & Ricklefs, 1995; Abrahamczyk & Kessler, 2015). The most speciose taxonomic groups of avian nectarivores are hummingbirds and two passerine families that occur in Africa, Asia, and/or Oceania: sunbirds (Nectariniidae: 132 species, all three regions) and honeveaters (Meliphagidae: 180 species, Oceania only) (Collins & Paton, 1989; Cronk & Ojeda, 2008; Zanata et al., 2017; Pauw, 2019). Across these geographical regions, bird pollination has evolved multiple times, often from an ancestral state of bee pollination (e.g. Kay et al., 2005; Whittall & Hodges, 2007; Wilson et al., 2007; Specht et al., 2012; Valente et al., 2012). Many floral traits associated with certain pollinator groups ('pollination syndrome' sensu Fenster et al., 2004) relate to nectar reward. Compared to beepollinated plants, ornithophilous flowers produce larger nectar volumes [approximately 30 µl/day, on average, in hummingbird and sunbird flowers (Stiles & Freeman, 1993; Ornelas et al., 2007; Johnson & Nicolson, 2008)], albeit with relatively dilute sugar concentrations [approximately 20-25% sucroseequivalent mass/total mass, on average (Baker, 1975; Pyke & Waser, 1981; Stiles & Freeman, 1993; Johnson & Nicolson, 2008)]. Nectar chemistry, namely sugar composition and amino acid concentration, has also been linked to certain pollinator

groups, including nectarivorous birds (Baker & Baker, 1973, 1982, 1983). While the nectar chemistry of plants associated with honeyeaters has not been studied extensively (Fleming et al., 2008; Napier et al., 2013), hummingbird and sunbird flowers tend to have high percentages of sucrose and lesser amounts of its constituent hexose sugars, fructose and glucose [approximately 60-70% sucrose, on average (Stiles & Freeman, 1993; Baker, Baker & Hodges, 1998; Johnson & Nicolson, 2008)]. Although amino acids have received relatively little research attention, existing evidence suggests that ornithophilous nectars are low in amino acids (Baker & Baker, 1973), especially in hummingbird-pollinated plants (Cruden & Toledo, 1977; Baker & Baker, 1982; Tiedge & Lohaus, 2017; but see: Nicolson, 2007a). Finally, the nectar of ornithophilous plants is frequently odourless, available during the day, advertised with red-orange displays, and concealed within the tubular, fused corolla ('corolla tube') of flowers that lack a landing platform for insects (Faegri & Van der Pijl, 1979; Stiles, 1981; Cronk & Ojeda, 2008).

Evolutionary explanations for these plant characteristics have traditionally been ornithocentric, focusing on how plants adapt to the activity patterns, energetic and nutritional requirements, and preferences of avian pollinators (Baker & Baker, 1982; Martínez del Rio, Baker & Baker, 1992; Schondube & Martínez del Rio, 2003). For example, larger body sizes are associated with higher metabolic demands and therefore larger nectar volumes (Brown, Calder & Kodric-Brown, 1978; Stiles, 1978a; Cruden, Hermann-Parker & Peterson, 1983; Nicolson, 2007b). Similarly, low amino acid concentrations within the nectar of birdassociated flowers have been linked to the alternative protein sources available to birds (Baker & Baker, 1982, 1983). Hummingbirds, for example, obtain protein from insects, rather than nectar (Stiles, 1995; Abrahamczyk & Kessler, 2015). Additionally, the predominance of high-sucrose nectar corresponds to early studies demonstrating that hummingbirds prefer sucrose (Stiles, 1976; Martínez del Rio, 1990; but see Fleming et al., 2004).

Although these adaptive interpretations are firmly engrained within the hummingbird literature, some authors have questioned whether ornithocentric hypotheses can fully explain these nectar properties (Nicolson & Fleming, 2003; Schondube & Martínez del Rio, 2003; Fleming et al., 2004). For example, why do ornithophilous plants secrete sucrosedominated nectar when hummingbirds can utilize the monosaccharides glucose and/or fructose just as efficiently - if not more easily - than sucrose (Martínez del Rio, 1990; McWhorter & Martínez del Rio, 2000; Welch et al., 2006; Chen & Welch, 2014)? Multiple explanations exist (reviewed by Nicolson & Fleming, 2003), but hummingbird sucrose preference should also be confirmed using experiments with standardized methodology; in early studies, the sucrose solutions offered to hummingbirds were  $\sim 5\%$  more caloric than the hexose alternative (Nicolson & Fleming, 2003; Fleming et al., 2004; Brown, Downs & Johnson, 2008). Recent work using equicaloric sugar solutions suggests that hummingbird sucrose preference may be less ubiquitous than previously thought, varying with sugar concentration, ambient temperature, and hummingbird species (Schondube & Martínez del

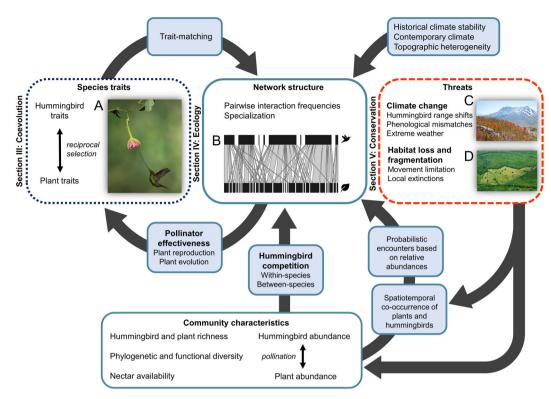


Fig. 4. Conceptual diagram showing the connections between the three main topics addressed in this review of hummingbird evolution, ecology, and conservation. Topics outlined in dark blue (dotted line) are covered in the coevolution section (Section III), topics outlined in blue (solid lines) are covered in the ecology section (Section IV), and topics outlined in red (dashed lines) are covered in the conservation section (Section V). Shaded boxes positioned over arrows represent mechanisms connecting different topics. Note that this figure is not intended to provide an exhaustive compilation of topics related to plant-hummingbird interactions, but rather to provide a roadmap of the topics presented in this review and highlight the connections among them. Plant-hummingbird relationships provide striking examples of trait-matching between bill shape and flower corolla shape (A; Section III), and these examples are highly suggestive of coevolution. Nevertheless, empirically demonstrating reciprocal selection remains an ongoing challenge (Section III.1), especially within species-rich communities where plants are visited by multiple hummingbird species and hummingbirds visit many species of plants (B). Within plant-hummingbird visitation networks, pairwise interaction frequencies (light grey bands in B) are primarily dictated by spatiotemporal co-occurrence and trait-matching between hummingbird bill length and flower corolla length, with probabilistic processes based on partner abundance playing a relatively minor role (Section IV.1*a*). Emerging from pairwise interaction frequencies are patterns such as specialization, which arises from the foraging decisions of individual hummingbirds and scales up to the level of species and networks. Existing research suggests that hummingbird specialization is largely determined by local context - such as nectar availability, hummingbird abundance, and competition - more so than functional traits such as bill length (Section IV.1b). At macroecological scales, specialization of planthummingbird interaction networks increases with species richness, topographic heterogeneity, historical climate stability, and large amounts of precipitation (Section IV.2). Although hummingbirds are often considered resilient opportunists and only 10% of hummingbirds are considered threatened (Vulnerable, Endangered, or Critically Endangered) by the IUCN, 60% of hummingbirds are thought to have declining populations (Section V). The primary threats to hummingbirds are climate change and habitat loss, which may reduce hummingbird survival directly, or indirectly via nectar availability (Section V.2). For example, climate change may lead to phenological mismatches between migratory hummingbird arrival and seasonal flowering peaks (C). Loss and fragmentation of native vegetation cover (D) has also been shown to reduce the abundance of large and morphologically specialized hummingbird species. Reductions in hummingbird abundance are expected to cause pollen limitation and subsequent declines in plant abundance (Section V.3). Additional details: (A) Sword-billed hummingbird (Ensifera ensifera) and Passiflora mixta flower. Photograph by Corey Hayes. (B) Plant-hummingbird visitation network from the Munchique Natural National Park in western Colombia, reproduced from Ramírez-Burbano et al. (2017). (C) Seasonally blooming wildflowers (primarily Castilleja) near Mount Saint Helens, Washington, USA. Photograph by Nav Tombros via CC BY-NC-SA 2.0. (D) Deforestation in the Amazon rainforest near Manaus, Brazil. Photograph by Neil Palmer/CIAT via CC BY-SA 2.0.

Rio, 2003; Fleming *et al.*, 2004; Medina-Tapia *et al.*, 2012). Another puzzling phenomenon involves ornithophilous flowers' dilute nectar, which is approximately 0.3–0.5 the concentration that hummingbirds prefer (Stiles, 1976; Pyke & Waser, 1981; Tamm & Gass, 1986; Roberts, 1996), sometimes leading to ornithophilous flowers and insectadapted flowers having similar caloric values (Arizmendi & Ornelas, 1990; Waser *et al.*, 2018). This 'evolutionary paradox' has invited numerous explanatory hypotheses, and no one hypothesis has emerged as a leading explanation (reviewed by Nicolson, 2007b). That said, an accumulation of evidence over the past decade has revealed that hummingbird tongues do not rely on capillary action for nectar uptake (Rico-Guevara & Rubega, 2011; Rico-Guevara, Fan & Rubega, 2015; Rico-Guevara *et al.*, 2019), weakening the argument that the viscosity of highly concentrated nectars limits hummingbird feeding efficiency (Baker, 1975).

For a comprehensive understanding of nectar properties and pollinator traits, it will be necessary to adopt a holistic approach that considers the evolutionary pressures and constraints experienced by both interaction partners. To understand the selection pressures imposed on plants by avian pollinators, future work could continue to investigate birds' sugar preferences, taste perception, and/or physiological constraints related to nectar uptake (Medina-Tapia et al., 2012; Nicolson & Fleming, 2014; Rico-Guevara et al., 2019). At the same time, there are many reasons why plants might not adapt to pollinators. First, plants do not necessarily evolve to suit pollinator preferences, but rather to manipulate pollinators into providing sufficient gene-transfer services (Zimmerman, 1988). Secondly, nectar properties may reflect plant physiology, phylogenetic constraints, and/or environmental factors such as water availability (Baker & Baker, 1982; Pacini & Nepi, 2007; Parachnowitsch, Manson & Sletvold, 2019) more so than pollinator-mediated selection. For instance, studies of individual plant lineages demonstrate that although nectar properties are sometimes associated with evolutionary transitions to hummingbird pollination (e.g. sugar concentration: Kaczorowski, Gardener & Holtsford, 2005; Krömer et al., 2008), numerous exceptions exist - especially for nectar chemistry (e.g. Perret et al., 2001; Galetto & Bernardello, 2004; Kaczorowski et al., 2005; reviewed by Nicolson & Thornburg, 2007).

Additional research is also needed to evaluate macroevolutionary explanations for transitions to ornithophily. The most common explanations invoke birds' (i) high mobility, which may provide long-distance pollen dispersal and thus higher gene flow (Stiles, 1978a; Cronk & Ojeda, 2008; Krauss et al., 2017; Pauw, 2019), and (ii) reliable flower visitation in areas with flight conditions too cold or wet for insects (Stiles, 1978a; Cronk & Ojeda, 2008), such as high-elevation cloud forests or deep, shady canyons (Cruden, 1972; Stebbins, 1989; Dalsgaard et al., 2009). Another hypothesized advantage is reduced pollen loss; unlike bees, which gather pollen to feed their offspring, birds adapted for nectar-feeding do not visit flowers to consume pollen (Martínez del Rio, 1994; Fleming et al., 2012) and do not groom pollen grains into pollen-carrying structures while foraging (Nicolson, 2007b). Thus, birds may transfer more pollen to subsequently visited plants (Thomson & Wilson, 2008; Krauss et al., 2017), as supported by experiments comparing pollen carryover in hummingbirds versus bumblebees (Waser, 1988; Castellanos, Wilson & Thomson, 2003). Other adaptive advantages relate to the relative longevity of birds in relation to insects, their spatial memory, and their ability to revisit patchily distributed plants year after year, and/or throughout a long flowering season (Stiles, 1978a; Stebbins, 1989; Gowda, Temeles & Kress, 2012). Additionally, birds have high visual acuity (Cronk & Ojeda, 2008), which may allow them to detect flowers hidden in thick vegetation. A promising approach for evaluating these potential mechanisms is to quantify pollen carryover, pollen flow, and fitness in plant species visited by pollinators from different functional groups (see also Section IV.3).

# III. HUMMINGBIRDS AND PLANTS: A COEVOLUTIONARY HISTORY?

Understanding how reciprocal evolutionary change occurs in species-rich communities characterized by asymmetric, non-exclusive ('generalized') interactions is a conceptual challenge, because conflicting selection pressures may arise when plants are visited by a suite of different pollinator types (Janzen, 1980; Schemske, 1983; Jordano, 1987; Waser *et al.*, 1996). Moreover, it is not straightforward to measure selection on pollinators, so empirically demonstrating coevolution (*versus* one-sided adaptation) is challenging. In this section, we (*i*) discuss potential mechanisms for coevolution in species-rich communities, and (*ii*) recommend several methodological approaches, both direct and indirect, to advance our understanding of plant–hummingbird coevolution.

## (1) Mechanisms of coevolution in species-rich communities

The conundrum of conflicting selection pressures quickly becomes apparent in hummingbird communities, which can be highly diverse and encompass a range of functional traits (Graham et al., 2012; Maruvama et al., 2018). For example, in the equatorial Andes, nearly 80 species occur within  $1 \times 1^{\circ}$ latitude-longitude grids (~12300 km<sup>2</sup>) (Rahbek & Graves, 2000), over 40 species can occur at a resolution of 5 km<sup>2</sup> (Fig. 1), and more than 25 species can occur at the scale of 1 ha (0.01 km<sup>2</sup>) (Dziedzioch, Stevens & Gottsberger, 2003). Hummingbird communities can also be highly diverse outside the Andes; at a resolution of 5 km<sup>2</sup>, the Atlantic Forest and Guiana Shield also emerge as richness hotspots (Fig. 1), and 15–20 species are the norm at study sites in Costa Rica and the Amazonian lowlands (Cotton, 1998a; Borgella, Snow & Gavin, 2001). Additionally, in Neotropical rainforests, ornithophilous plant diversity can exceed 100 species per 0.001 km<sup>2</sup> (Gentry, 1982), highlighting the likelihood of one-to-many (rather than one-toone) relationships between hummingbirds and their nectar resources.

Despite the rarity of one-to-one plant-hummingbird relationships in nature, highly suggestive examples of coevolution nonetheless exist between hummingbirds and plants. Many of these examples involve morphological matching between hummingbird bills and floral corolla tubes. For example, the extremely decurved bill of the white-tipped sicklebill (*Eutoxeres aquila*) closely mirrors the sharply curved flowers of some *Heliconia* and *Centropogon* species (Fig. 5; Stein, 1992), although recent research suggests that the resemblance with Centropogon may have emerged without reciprocal selection (Abrahamczyk, Poretschkin & Renner, 2017; see also Section III.2c). Similarly impressive sword-billed hummingbirds (Ensifera ensifera) have 10-cm bills that permit access to long-tubed Passiflora and Brugmansia flowers (Fig. 5; Snow & Snow, 1980; Lindberg & Olesen, 2001; Abrahamczyk, Souto-Vilarós & Renner, 2014). Finally, in the islands of the Lesser Antilles, male and female purple-throated caribs (Eulampis jugularis) have sexually dimorphic body sizes and bill morphologies, concentrate their flower visitation on different Heliconia species, and employ different foraging strategies. Males are larger with shorter, straighter bills and defend highly rewarding inflorescences of short, straight Heliconia caribea flowers, while smaller females have longer, more curved bills and primarily visit less-rewarding inflorescences of long, curved Heliconia bihai flowers (Fig. 5; Temeles et al., 2000; Temeles & Kress, 2003). In areas where one of the two Heliconia species is absent, the other Heliconia species has evolved a variant that serves as an 'ecological replacement'; that is, flower morphology and nectar reward match the bill morphology and body size of the hummingbird missing its preferred Heliconia partner (Temeles et al., 2000; Temeles & Kress, 2003). Although purple-throated caribs inhabit islands with simplified hummingbird communities and relatively few ornithophilous plants, white-tipped sicklebills and sword-billed hummingbirds occur within species-rich communities of Central America and the Andes. How might such striking pairwise complementarity emerge from a noisy background of alternative partners?

There are two main ways through which pairwise, reciprocal selection could occur in the context of multispecies interactions. First, if groups of functionally similar hummingbird species exert convergent evolutionary pressures, the assumption of specialized pairwise relationships could be substantially relaxed (Fenster et al., 2004). For instance, Neotropical hummingbird communities can be divided into functional groups exhibiting similar morphological features, foraging behaviours, and habitat preferences (Snow & Snow, 1972; Feinsinger & Colwell, 1978; Stiles, 1985; Hadley et al., 2018). In plant–hummingbird interaction networks, such functional groups can also be identified as 'modules', which arise when linkages are concentrated within morphologically similar 'trait-matched' groups of plants and hummingbirds (e.g. Maruyama et al., 2014; see also Section-IV.1b). Modules have been suggested to behave as 'coevolutionary units' in which reciprocal evolution occurs between groups of morphologically similar partners (Olesen et al., 2007).

Coevolution in species-rich networks could also occur if only some pollinators contribute to plant reproduction and therefore plant evolution (Fenster et al., 2004; Santiago-Hernández et al., 2019; see also Section IV.3a). Contributions to plant reproduction have rarely been quantified for different hummingbird species, but existing evidence suggests that hummingbirds may differ in their effectiveness as pollinators. For example, Betts, Hadley & Kress (2015) discovered that hummingbirds with long, curved bills are nearly six times better at pollinating Heliconia tortuosa than shortbilled species. To determine the generality of pollinator effectiveness as a mechanism for coevolution, additional research quantifying pollinator contributions to plant reproduction will be essential (see also Section IV.3a). Notably, to understand coevolution in plants visited by multiple pollinator groups, comprehensive assessments of pollinator effectiveness will require researchers to measure the contributions of both hummingbird and non-hummingbird visitors (e.g. Medel, Botto-Mahan & Kalin-Arroyo, 2003; Fumero-Cabán & Meléndez-Ackerman, 2007; Lehmann et al., 2019).



Fig. 5. Extreme examples of trait-matching between hummingbird bill and flower corollas. (A) White-tipped sicklebill (*Eutoxeres aquila*) and *Heliconia pogonantha* flower. Photograph by Juan Carlos Vindas. (B) Flower of *Centropogon granulosus*. Corolla curvature aligns closely with the bill shape of white-tipped sicklebill in A. Photograph by Jerry Oldenettel via CC BY-NC-SA 2.0. (C) *Brugmansia sanguinea* flower, approximately 15 cm in length (Soteras et al., 2018) and visited by sword-billed hummingbirds (*Ensifera ensifera*; D). Photograph by Rod Waddington via CC BY-SA 2.0. (D) Sword-billed hummingbird and *Passiflora mixta* flower. Photograph by Corey Hayes. (E) Male purple-throated carib (*Eulampis jugularis*). Photograph by John Mittermeier. (F) Female purple-throated carib (*Eulampis jugularis*). Photograph by Glenn Bartley. (G) Flower of *Heliconia caribea*. Note correspondence between the less curved corolla tube and the shorter, straight bill of the male purple-throated carib in E. Photograph by Ethan Temeles. (H) Flower of *Heliconia bihai*. Note the correspondence between the more curved corolla tube and the longer, more curved bill of the female purple-throated carib in F. Photograph by Ethan Temeles.

### (2) Studying the coevolution of plant-hummingbird interactions

Directly quantifying coevolution (i.e. reciprocal selection) requires measuring selection on both partners. In this subsection, we summarize ways to measure selection on plants and hummingbirds, then suggest how estimates of selection can be used to test Thompson's (1999, 2005) geographic mosaic theory of coevolution (GMTC; Section III.2b). Finally, recognizing that direct measures of selection are difficult to obtain, we review a growing body of literature that compares the estimated evolutionary ages of plant and hummingbird lineages; this approach indirectly tests for cospeciation, which could imply coevolution (Section III.2c).

#### (a) Measuring selection on plants and hummingbirds

Measuring selection on plants is relatively straightforward because individual fitness (i.e. contributions to the subsequent generation) can be approximated using standard metrics of reproductive success: seeds sired for male fitness and seed set for female fitness (Campbell, 1989), assuming that seed set correlates with seed germination probability and seedling survival (Young, 1982). Measures of reproductive success can then be linked to floral traits such as corolla length (e.g. Nattero, Sérsic & Cocucci, 2010; Temeles et al., 2013; Temeles & Bishop, 2019), assuming that floral traits are heritable (Campbell, 1996). Quantifying fitness for hummingbirds is substantially more challenging. Very few estimates of hummingbird survival and reproduction exist (see also Section V.2a), and potential fitness proxies (e.g. body condition: González-Gómez & Estades, 2009) have not been formally validated. In fact, body mass might not confer fitness benefits in hummingbirds due to aerodynamic constraints on flight performance and unique physiological adaptations, such as use of torpor to withstand short-term energy shortages (Barnett et al., 2015; Graham et al., 2016). To date, the strongest inference for selection on pollinators comes from experimental studies of feeding efficiency. These types of experiments measure time spent extracting nectar (Temeles & Roberts, 1993; Temeles, 1996; Temeles et al., 2009), volume of nectar consumed (Pauw, Stofberg & Waterman, 2009), and/or energy intake rate (Rico-Guevara et al., 2021) at flowers of different lengths, widths, and curvatures. Additional studies of feeding performance will be essential for furthering our understanding of coevolution between plants and hummingbirds (Section III.2b) – and for understanding potential fitness trade-offs between feeding efficiency and other selective pressures on hummingbird bill morphology [e.g. fighting ability (Rico-Guevara & Araya-Salas, 2015; Rico-Guevara et al., 2019)].

### (b) Geographic mosaics of coevolution: examining how selection varies through space and time

The GMTC recognizes that, because selection pressures vary across space and time, the most biologically relevant approach to studying coevolution is to examine multiple populations across a geographic landscape (Thompson, 1999, 2005). The GMTC hypothesizes that populations experiencing reciprocal selection ('coevolutionary hotspots') are interspersed with 'coevolutionary coldspots' where populations experience onesided selection or species do not co-occur. Moreover, even within coevolutionary hotspots, the outcome of selection may vary across space, producing a 'selection mosaic'; for example, an interaction may be mutualistic in one part of the geographic range but antagonistic in another (Thompson & Cunningham, 2002). Finally, the GMTC recognizes that these evolutionary processes exist against a background of continual trait remixing (e.g. gene flow, mutation), so selection pressures constantly change over time.

Thus, quantifying selection is paramount to studying coevolution within the framework of the GMTC. Specifically, researchers must collect data, for each interacting species, on (*i*) traits relevant to the interaction, such as bill length and flower length, and (*ii*) fitness consequences of the interaction (Gomulkiewicz *et al.*, 2007). As noted in Section III.2*a*, quantifying bird fitness is a particularly arduous task, most feasible using proxies such as feeding efficiency (e.g. Benkman, 1999).

Due to the challenges associated with identifying coevolutionary hotspots and coldspots, many researchers have adopted an incremental approach to testing the GMTC, starting by identifying patterns congruent with - although not necessarily indicative of - the underlying evolutionary processes. For example, patterns consistent with the GMTC include: few coevolved traits at the species level (across all populations), trait-matching in some populations but mismatching in others, and trait variation across a species' geographic range (Gomulkiewicz et al., 2007). Hummingbird research in this area is still nascent, but several studies have linked geographic variation in corolla shape to the identity of hummingbird visitors (Temeles & Kress, 2003; Nattero & Cocucci, 2007; Gowda & Kress, 2013), suggesting the potential for coevolutionary hotspots and coldspots. Moreover, geographic variation in hummingbird bill length has been documented within multiple species and lineages [e.g. Phaethornis (Hinkelmann, 1996); Metallura (Heindl & Schuchmann, 1998); Adelomvia (Chaves et al., 2007)]. Intriguingly, geographic variation in bill length is correlated with climate and associated habitat type in Metallura tyrianthina (Benham & Witt, 2016) and Adelomyia melanogenys (Chaves et al., 2007; Chaves & Smith, 2011) but has not yet been linked to the presence of certain plant species. Examining geographic turnover in plant assemblage and the associated changes in floral traits would be an exciting next step.

#### (c) Detecting contemporaneous co-speciation

Several recent studies have explored plant-hummingbird coevolution indirectly by using molecular data to estimate when hummingbird and plant lineages evolved (Tripp & McDade, 2013; Abrahamczyk *et al.*, 2015, 2017; Abrahamczyk & Renner, 2015). In some instances, plant lineages have similar evolutionary ages as their hummingbird pollinators, suggesting cospeciation and possibly coevolution (Page, 2003). For instance, the oldest hummingbird clades (Hermits and Topazes) likely began evolving in the Neotropics between 18 and 25 Ma (Bleiweiss, 1998; McGuire et al., 2014; Abrahamczyk & Renner, 2015), and diversification rates in Heliconiaceae and Gesneriaceae increased around this time (Specht et al., 2012; Roalson & Roberts, 2016; Serrano-Serrano et al., 2017). Approximately 10 million years later (~15 Ma), ornithophily arose in certain Andean bromeliad lineages (Bromeliaceae), coinciding with the origin of the Coquette and Brilliant clades (Givnish et al., 2014; McGuire et al., 2014). Similarly, the lineage of Passiflora (Passifloraceae) with extremely long corolla tubes began evolving about 11 Ma, which roughly coincides with the origin of the ancestral sword-billed hummingbird (Abrahamczyk et al., 2014). A notable exception to these parallel timings is the relationship between sicklebill hummingbirds and *Centropogon*; despite the uncanny resemblance between sharply curved flowers and bill shapes, the Centropogon lineage evolved approximately 15 Ma after Eutoxeres, which is thought to have originally depended on Heliconia species with curved corollas (Abrahamczyk et al., 2017). This finding highlights how traits of extant species may reflect adaptation to new mutualistic interactions arising long after speciation (e.g. Tripp & McDade, 2013; Abrahamczyk et al., 2017), and this ever-present possibility of asymmetric adaptation limits the conclusions that can be drawn from observations of coincident evolutionary ages and matching traits. For example, the evolution of floral traits might be affected by hidden drivers unrelated to hummingbird pollinators, such as resistance to desiccation, protection from insect herbivores, or deterrence of nectar thieves (Gannon et al., 2018; Gélvez-Zúñiga et al., 2018; Rusman et al., 2019). Moreover, the cospeciation approach to studying coevolution cannot differentiate between a plant coevolving with its current interaction partners versus coevolving with other (potentially extinct) hummingbird species with similar morphologies. Thus, while this approach is useful for identifying past evolutionary asymmetries and generating hypotheses about present-day coevolutionary relationships, we recommend that researchers investigating coevolutionary mechanisms build on cospeciation studies by measuring selection directly.

#### IV. ECOLOGICAL RELATIONSHIPS BETWEEN HUMMINGBIRDS AND PLANTS

To fuel its fast-paced lifestyle, a single hummingbird can visit hundreds, and in some cases thousands, of flowers each day (Hainsworth & Wolf, 1972; Gass, Angehr & Centa, 1976; Waser *et al.*, 2018) and must meet its caloric requirements within a community of competing nectarivores. Out of all the possible plant species a hummingbird could feed from, how do they choose which ones to visit? Are there any general patterns that emerge across hummingbird communities? Over recent decades, pollination ecologists have increasingly recognized that studying isolated subsets of interacting species is insufficient for understanding processes operating at the scale of communities; thus, network theory has become a popular approach for analysing plant–pollinator interactions at the community level (Jordano, 1987; Waser *et al.*, 1996; Bascompte & Jordano, 2007). Although researchers have investigated how communities of plants and hummingbirds are organized since the 1970s (e.g. Snow & Snow, 1972; Colwell, 1973; Stiles, 1975; Feinsinger, 1976; Wolf, Stiles & Hainsworth, 1976), formal network theory has only recently been applied to plant– hummingbird systems (e.g. Dalsgaard *et al.*, 2008, 2011; Rodríguez-Flores, Stiles & Arizmendi, 2012; Maglianesi *et al.*, 2014; Vizentin-Bugoni, Maruyama & Sazima, 2014).

In this section, we synthesize a growing body of literature about the structure of plant-hummingbird interaction networks and place it in the context of earlier hummingbird literature. Specifically, we evaluate (i) why hummingbirds visit certain plant species more frequently than others, (i) what factors determine the level of specialization in a planthummingbird relationship, and (iii) why different communities vary in their overall level of specialization at continental scales and across environmental gradients. We also point out that, although networks are usually constructed from interactions among species, individuals within hummingbird species may differ in their foraging choices. Finally, taking the plant perspective, we discuss the functional equivalence of different hummingbird species as pollinators. First, we emphasize the need to measure effectiveness when quantifying plant-hummingbird interaction networks and then explore the common assumption that territorial defence reduces pollen dispersal distance. Understanding differential contributions to plant reproduction is particularly important if certain hummingbird species (or species groups) become locally extinct due to habitat loss and/or climate change (Hadley et al., 2018; Tinoco et al., 2018; Maruyama et al., 2019; see also Section V.2).

#### (1) Network structure within communities

#### (a) Pairwise interaction frequencies

Network structure emerges from pairwise interactions between plants and animals; some partners interact frequently, while others interact rarely or not at all (Vázquez, Chacoff & Cagnolo, 2009b). What factors determine whether two species interact? Answering this question and developing a predictive framework for interaction frequencies has become a major research area (Vázquez *et al.*, 2009a; Eklöf *et al.*, 2013; Poisot, Stouffer & Gravel, 2015; Olito & Fox, 2015), from which two primary mechanisms have emerged: (*i*) neutral, probabilistic processes guided largely by partner abundance, and (*ii*) species traits and preferences (e.g. Vázquez *et al.*, 2009b). In other words, an individual hummingbird could frequent a cooccurring plant species simply because it encounters it regularly, or because the hummingbird has morphological or behavioural adaptions to facilitate feeding at that species. To distinguish between these competing mechanisms, interaction patterns expected under the null hypothesis of abundance can be compared to patterns that arise after including information about various species traits (e.g. Vizentin-Bugoni *et al.*, 2014; Maruyama *et al.*, 2014; Sonne *et al.*, 2020).

Many early studies of plant-hummingbird interactions noted that hummingbirds visit different plant species at different rates and emphasized the role of hummingbird foraging strategy in structuring these interactions (e.g. Linhart, 1973; Colwell, 1973; Stiles, 1975; Feinsinger, 1976). Building upon these observations, Feinsinger & Colwell (1978) developed a classification of hummingbird 'community roles' that linked hummingbird foraging strategy to the spatial distribution (and thus defensibility) of floral resources, as well as the nectar reward offered per flower. This classification included (i) 'high-reward trapliners' that repeatedly visit a sequence of spatially dispersed, nectar-rich flowers, (ii) 'low-reward trapliners' that piece together an assortment of scattered, less valuable floral resources, (iii) 'territory holders' that defend a localized clump of moderately to highly rewarding flowers, (4) 'territory parasites' that steal nectar from other birds' territories, and (5) 'generalists' that switch between stealing nectar and low-reward traplining. Although Hermits (subfamily Phaethornithinae) generally appear loyal to a single foraging strategy (i.e. have rarely been observed defending feeding territories: Stiles, 1975, 1985), species within the Trochilinae subfamily are not 'shackled to their roles' (Feinsinger & Colwell, 1978, p. 784). Rather, these hummingbirds adjust their strategy depending on community context and the spatiotemporal availability of nectar (reviewed by Sargent et al., 2021). For example, when floral resources are not valuable or clumped enough to make territory defence energetically worthwhile such as in the afternoon, when nectar secretion rate slows - territorial hummingbirds may abandon their perches (Stiles & Wolf, 1970; Cotton, 1998b; Temeles et al., 2005; Justino, Maruyama & Oliveira, 2012). Similarly, birds that are typically territorial can behave as low-reward trapliners in communities where that foraging role is vacant (e.g. copper-rumped hummingbird, Amazilia tobaci: Feinsinger & Colwell, 1978). Perhaps due to this within-species variability across space and time, foraging strategies have not yet been incorporated into network-level studies of pairwise interaction frequencies; instead, the primary traits evaluated have been bill length (for hummingbirds) and corolla length (for plants). These traits, along with spatiotemporal co-occurrence of interaction partners, have been found to largely explain why hummingbirds visit certain plants more frequently than others (e.g. Dalsgaard et al., 2021). Why might these mechanisms have such strong influences on the structure of plant-hummingbird networks?

First, for a hummingbird to interact with a plant, clearly both species must overlap in space and time. Spatial cooccurrence is particularly important to consider when studying networks at fine scales in heterogenous landscapes, because hummingbird habitat preferences may preclude or considerably reduce interaction rates with certain plant species. For example, Maruyama *et al.* (2014) found that, within the 11

heterogenous landscape of Brazil's Cerrado ecoregion, hummingbird preference for forest versus savanna dictated habitat occupancy and therefore pairwise interaction frequencies. Combining networks across Brazil using a meta-network approach, Araujo et al. (2018) similarly found that withinnetwork subgroups ('modules') largely corresponded to regional vegetation type. We suspect that these filtering effects, although rarely considered in studies of pairwise interaction frequencies, are widespread; hummingbirds exhibit preferences for different microhabitats (Cotton, 1998c; Borgella et al., 2001; Tinoco et al., 2018), and vertical resource partitioning between understorey and canopy strata has been well documented in forestassociated hummingbirds (Snow & Snow, 1972; Lack, 1973; Feinsinger, 1976; Stiles, 1985; Cotton, 1998c).

For an interaction to occur, hummingbird presence must also coincide with plant flowering; if temporal mismatches occur, then interactions are not realized (McKinnev et al., 2012). Given that hummingbird food plants typically exhibit seasonal flowering peaks (Stiles, 1978b; McKinney et al., 2012; Maglianesi et al., 2020), nearly 20% of hummingbird species make latitudinal or altitudinal migratory movements (BirdLife International, 2020; Wolf, 1970; Stiles, 1980; Arizmendi & Ornelas, 1990; Araujo & Sazima, 2003), and hummingbirds' foraging choices vary across seasons (Wolf et al., 1976; Stiles, 1985), phenology is expected to exert strong influence on observed interaction frequencies. Accordingly, phenological overlap has repeatedly emerged as an important driver of interaction frequencies in plant-hummingbird networks (e.g. Vizentin-Bugoni et al., 2014; Maruyama et al., 2014; Gonzalez & Loiselle, 2016; Vitória, Vizentin-Bugoni & Duarte, 2018; Sonne et al., 2020; Chávez-González et al., 2020).

Beyond the crucial prerequisite of spatiotemporal cooccurrence, interactions can be realized primarily due to neutral, probabilistic processes guided largely by partner abundance or because of species traits (Vázquez et al., 2009a; Vizentin-Bugoni et al., 2014; García, 2016; Sonne et al., 2020). In agreement with early studies noting an overall correspondence between flower corolla shape and hummingbird bill shape (e.g. Snow & Snow, 1972; Wolf et al., 1976; Kodric-Brown et al., 1984), studies of individual networks suggest that interaction frequencies emerge due to morphological matching more so than abundance (Vizentin-Bugoni et al., 2014; Maruyama et al., 2014; Weinstein & Graham, 2017; Vitória et al., 2018; Chávez-González et al., 2020). Recent analysis of more than 20 networks spanning a latitudinal gradient between Mexico and Brazil further underscores the importance of trait-matching, particularly in communities close to the Equator (Sonne et al., 2020). Moreover, using a recent compilation of 93 plant-hummingbird networks, Dalsgaard et al. (2021) demonstrated that hummingbird bill length is highly correlated with mean corolla length of visited flowers, suggesting that trait-matching is a strong recurrent phenomenon in planthummingbird networks across the Americas (Fig. 6).

Why is trait-matching so common in these interaction networks? For one, short-billed hummingbirds cannot access flowers with long corolla tubes unless they pierce the flower

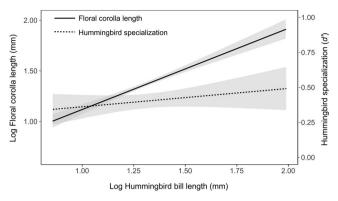


Fig. **6.** Trait-matching and trait-mediated resource specialization (niche partitioning) in 93 plant-hummingbird interaction networks scattered across the Americas (figure modified from Dalsgaard et al., 2021). The association between hummingbird bill length and mean floral corolla length of visited plant species (bold line, left y-axis) is strong and highly statistically significant ( $R^2_{\text{marginal}} = 0.45$ ; P < 0.01), while the association between hummingbird bill length and mean species-level specialization (dotted line, right y-axis) is weak and statistically non-significant  $(R^2_{\text{marginal}} = 0.01; P > 0.05)$ . Both lines are predicted values from linear mixed-effect models with hummingbird clade as a random effect. Hummingbird bill lengths were obtained from museum specimens and averaged across sexes ( $\mathcal{N} = 180$  species), and most floral corolla length estimates were gathered in the field  $(\mathcal{N} = 962 \text{ species})$ . Additional analysis that quantified specialization as niche breadth produced similar results. Details are available in Dalsgaard et al. (2021).

base or discover an unvisited flower overflowing with nectar (Wolf & Stiles, 1989; Feinsinger, 1983). Long-billed species, on the other hand, can extract nectar efficiently from flowers of all lengths, including short 'mismatched' flowers (Montgomerie, 1984; Temeles & Roberts, 1993), though they may make more insertion errors than short-billed hummingbirds when foraging on flowers with narrow openings (Temeles, 1996). For long-billed hummingbirds, traitmatching probably emerges because of several non-exclusive mechanisms. First, short-corolla flowers tend to produce less nectar than long-corolla flowers (Ornelas et al., 2007; Tavares, Freitas & Gaglianone, 2016), making it more energetically profitable for large, long-billed species to feed on longer, more rewarding flowers (Snow & Snow, 1972; Dalsgaard et al., 2009; but see Maruvama et al., 2014). Moreover, due to life history trade-offs, plants with more nectar per flower may produce fewer flowers per inflorescence (e.g. Harder & Cruzan, 1990; Sargent et al., 2007; but see Worley & Barrett, 2000; Caruso, Maherali & Benscoter, 2012). Because plants with smaller floral displays are less likely to constitute profitable territories, they may be avoided by hummingbird species prone to territoriality, which generally have short or medium-length bills (Feinsinger & Colwell, 1978). Finally, long-billed hummingbirds may prefer long-corolla flowers because of reduced competition with short-billed hummingbirds (RodríguezGironés & Santamaría, 2006, 2007; Temeles *et al.*, 2019). For example, when Maglianesi, Böhning-Gaese & Schleuning (2015b) experimentally negated the need for competition by providing unlimited nectar accessible through different length tubes, long-billed hummingbirds preferred to drink from the *shortest* tubes. Altogether, this evidence suggests that morphological matching is the norm in hummingbird communities, although we might expect relaxed trait-matching in long-billed hummingbirds when costs to visiting mismatched flowers are low, such as when floral resources are abundant or not defended by morphologically well-matched competitors (but see Weinstein & Graham, 2017).

Bevond spatiotemporal overlap, morphological traitmatching, and abundance, few other mechanisms have been incorporated in studies exploring the drivers of pairwise interaction frequencies within plant-hummingbird networks. For instance, we found only one study that incorporated information about nectar reward and hummingbird body size to test whether larger hummingbirds interacted more frequently with highly rewarding plant species (Maruyama et al., 2014). Contrary to expectations, these traits were poor predictors of plant-hummingbird interaction frequency, suggesting that trait-matching between body size and nectar reward may operate secondarily to traitmatching between bill and corolla length, at least in the tropical savannah of Brazil (Maruyama et al., 2014). Because interference and exploitative competition may reinforce within trait-matching hummingbird communities (Maglianesi et al., 2015b; Temeles et al., 2019; Rico-Guevara et al., 2021), future studies of interaction frequencies could include traits related to nectar defensibility, hummingbird foraging strategy, dominance rank, and/or competitive ability (Stiles & Wolf, 1970; Wolf et al., 1976; Feinsinger & Colwell, 1978; Cotton, 1998b; Altshuler, 2006; Becker et al., 2021). Experimental manipulations that temporarily remove dominant hummingbird species could also help elucidate the extent to which competition maintains the structure of plant-hummingbird interaction networks (for a nonhummingbird example, see Brosi & Briggs, 2013). Lastly, fine-scale examinations of interaction frequencies could include factors influencing nectar availability and/or hummingbird foraging preferences, such as nectar robbing (Irwin, 2000), nectar mites (Colwell, 1995; Lara & Ornelas, 2001; da Cruz, Righetti de Abreu & Van Sluys, 2007), nectar microbes (Vannette, Gauthier & Fukami, 2013), and flower sexual stage (Lara & Ornelas, 2001; Blanco, Galetto & Machado, 2013).

#### (b) Specialization

Ecological specialization can be conceptualized and measured in various ways, but it most commonly refers to a species having a relatively narrow niche breadth (Colwell & Futuyma, 1971; Futuyma & Moreno, 1988; Devictor *et al.*, 2010; Poisot *et al.*, 2011). That is, an ecologically specialized pollinator visits relatively few of the available floral resources compared to a generalist pollinator (Armbruster, 2017). Niche breadth was commonly measured in early studies of hummingbird community ecology (e.g. Feinsinger, 1976; Wolf et al., 1976; Feinsinger & Swarm, 1982; Cotton, 1998c), but in recent studies taking a network perspective, 'resource specialization' is often quantified using two metrics indicating the degree of niche partitioning (e.g. Martín González et al., 2015; Maruyama et al., 2018; Sonne et al., 2020). One such metric, complementary specialization (Blüthgen, Menzel & Blüthgen, 2006), occurs when a species shares its interaction partner(s) with few other species, indicating high niche exclusiveness (Blüthgen, 2010; Blüthgen & Klein, 2011). Conceptually, this metric is most comparable to measures of niche overlap used by early studies investigating how floral resources are divided among hummingbird species (e.g. Feinsinger, 1976; Feinsinger & Swarm, 1982). Another metric of niche partitioning, modularity, is highly correlated with complementary specialization and describes the extent to which subsets of species ('modules') interact frequently with each other but rarely with species outside the module (Olesen et al., 2007; Dormann & Strauss, 2014). Modules are conceptually similar to functional groups (Fenster et al., 2004; see also Section-III.1) and analogous to 'subcommunities' described in earlier hummingbird literature (e.g. Kodric-Brown et al., 1984; Stiles, 1985; Cotton, 1998c). We acknowledge that niche partitioning and niche breadth are distinct concepts and, in theory, may not always align (Sargeant, 2007). In this section, however, we discuss both niche-based properties under the umbrella of 'specialization', because they are likely correlated in nature (i.e. to avoid overlap, niches should be relatively narrow; Blüthgen & Klein, 2011).

Specialization is thought to promote speciation, facilitate species coexistence, and enhance ecosystem function but may also destabilize mutualistic networks if critical interaction partners go extinct (Blüthgen & Klein, 2011; Schleuning, Fründ & García, 2015; Phillips et al., 2020). Thus, understanding the drivers of specialization within mutualistic interaction networks has attracted substantial attention, and numerous mechanisms, such as species traits, abundance, interspecific competition, and nectar availability, have been identified (Stang, Klinkhamer & Meijden, 2006; Brosi & Briggs, 2013; Fründ et al., 2013; Junker et al., 2013; Dehling et al., 2016). To date, hummingbird researchers working towards a mechanistic understanding of specialization have largely focused on hummingbird traits (e.g. Cotton, 1998a; Maglianesi et al., 2014; Dalsgaard et al., 2018; Rodríguez-Flores et al., 2019) and, to a lesser extent, nectar availability (e.g. Feinsinger, 1976; Feinsinger & Swarm, 1982; Tinoco et al., 2017).

Many of these studies have investigated whether morphologically specialized hummingbirds (i.e. hummingbirds with long and/or curved bills) are also ecologically specialized foragers, but assembling consistent patterns has proved challenging. On the one hand, evidence suggests that long-billed hummingbirds have extremely wide niche breadths. For instance, Feinsinger *et al.* (1986) captured green hermits (*Phaethornis guy*) carrying pollen from >15 different plant species, and Cotton (1998a) similarly found that long-billed hummingbirds in the Colombian lowlands had wider diet breadths than short-billed species. Access to more floral resources has also been suggested to drive the evolution of bill length sexual dimorphism, because longer and/or more curved bills in subordinate females may provide an insurance policy during periods of nectar scarcity (Bleiweiss, 1999; Temeles, Miller & Rifkin, 2010). Conversely, a study of plant-hummingbird networks spanning a Costa Rican elevational gradient revealed higher levels of resource specialization in hummingbirds with long, curved bills (Maglianesi et al., 2014), a finding congruent with recent findings at the level of hummingbird clades. For instance, Rodríguez-Flores et al. (2019) discovered that although most hummingbirds clades were 'super-generalists' following Olesen et al.'s (2007) classification, the relatively short-billed Emerald and Bee clades were exceptionally generalized, with each clade linked to approximately 80 plant families. Dalsgaard et al. (2021) arrived at a similar conclusion using a database of 93 quantitative plant-hummingbird interaction networks; species within the Emerald and Bee clades were the least specialized, while species within the Hermits and Mountain Gems (the clades with the longest bills) were the most specialized.

At the same time, comparative work has shown that specialization is not tightly linked to static species traits such as bill length, instead fluctuating with nectar availability, hummingbird abundance, and potentially the degree of interspecific competition (Tinoco et al., 2017; Dalsgaard et al., 2018; Simmons et al., 2019; Morrison & Mendenhall, 2020). For example, in 19 networks comprising 103 hummingbird species, Simmons et al. (2019) found that resource specialization could largely be explained by species abundance; common species were more generalized, probably due to more chance encounters with potential plant partners. Moreover, in the largest comparative study to date, Dalsgaard *et al.* (2021) found that, across 181 hummingbird species, average resource specialization was only weakly mediated by bill length (Fig. 6). Although these are relatively new findings based on network theory and large databases of planthummingbird networks, the idea that specialization may depend on local conditions, notably nectar availability and competition, is not new. For instance, Feinsinger & Swarm (1982) found that copper-rumped hummingbirds on the island of Trinidad narrowed their niche breadth during a period of nectar scarcity, whereas niche expansion occurred during the same time period on nearby Tobago, which has fewer competing species of avian nectarivores. Findings from Tinoco et al. (2017) provide additional support for the influence of nectar availability on specialization; nectar declines led to niche contractions in long-billed species, which presumably intensified their foraging efforts on a narrow subset of long-corolla flowers inaccessible to short-billed competitors. Altogether, these findings suggest that although bill length may under certain conditions predict specialization, local conditions (e.g. nectar availability, abundance, and competition) are generally more important.

We suggest several avenues for future work on specialization within plant-hummingbird networks. One direction involves exploring the extent to which other species traits known to influence hummingbird feeding behaviour – such as bill curvature, body mass, competitive ability, or brain size – predict specialization (Temeles & Kress, 2003; Lefebvre, Reader & Sol, 2004; Altshuler, 2006; Maglianesi *et al.*, 2014). In addition, comparative studies could statistically model the interaction between morphological measurements and local conditions (such as nectar availability, habitat type, and community composition) to test the degree to which morphologically driven specialization is mediated by ecological context (e.g. Tinoco *et al.*, 2017). Finally, researchers could explore the extent to which specialization

varies within species, as discussed in the next section.

#### (c) A note about intraspecific variation

Although plant-hummingbird interaction networks are typically constructed by aggregating observations to the level of species, overall network patterns emerge from the foraging choices of individual animals (Brosi, 2016). Because of this underlying process, a species that appears generalized could in fact comprise individual specialists, leading to differing predictions about network stability (Tur et al., 2014; Brosi, 2016). Moreover, sex differences in foraging behaviour may lead to differences in plant reproduction (Smith, Bronstein & Papaj, 2019). Despite these potential implications of intraspecific variation and evidence that individual foraging choices can vary widely in hummingbirds (Maglianesi et al., 2015a), few studies have addressed intraspecific variation in a network context. In this section, we suggest some reasons why niche differences might exist within hummingbird species and encourage future analyses of plant-hummingbird interactions to consider this possibility. Although hummingbird foraging strategy can vary with age (e.g. juvenile *versus* adult) and/or competitive environment (Carpenter et al., 1993; Rodríguez-Flores & Arizmendi, 2016), here we focus on differences between hummingbird seves

Sex differences in floral resource use may be particularly common in hummingbirds, because parental care is conducted by females only (Schuchmann, 1999), an unusual pattern among birds (<10% of species: Cockburn, 2006). This division of labour may cause males and females to be spatially segregated for much of the annual cycle, leading to each sex encountering different floral resources. For example, male and female rufous hummingbirds Selasphorus rufus not only use different migration routes (Rousseau, Alexander & Betts, 2020), but are also believed to segregate altitudinally after reaching their wintering grounds in Mexico (Schondube et al., 2004; Moran et al., 2013; Rodríguez-Flores & Arizmendi, 2016). Interestingly, imbalanced sex ratios have been documented for many hummingbird species (e.g. Wolf, 1969; Borgella et al., 2001; Howell & Gardali, 2003; Bassett & Cubie, 2009; Cubie, 2014), raising the possibility of widespread sexual segregation in

hummingbirds, but further research is needed to eliminate alternative hypotheses (e.g. differential mortality or detection bias).

Moreover, sexual dimorphism in hummingbird bill shape and/or plumage coloration is common throughout the hummingbird phylogeny (Paton & Collins, 1989; Bleiweiss, 1999; Temeles et al., 2010). Given that trait-matching between bill morphology and corolla morphology structures interactions at the species level (Section IV.1a, Fig. 6), it is not surprising that sex differences in bill shape have been linked to differences in floral resource use (e.g. Snow & Snow, 1980; Temeles et al., 2000). Within the Trochilinae subfamily, sex differences in plumage coloration have also been linked to intraspecific differences in territoriality (Bleiweiss, 1985, 1999), presumably because interference competition in hummingbirds involves eye-catching displays of iridescent feathers (Stiles & Wolf, 1970; Ewald & Carpenter, 1978). For example, when males have brighter, more iridescent feathers than females (e.g. fork-tailed woodnymph, Thalurania *furcata*), they tend to establish feeding territories, while females of these species feed on spatially dispersed flowers except when defending nests (Wolf & Hainsworth, 1971; Bleiweiss, 1999). Conversely, when both sexes display flashy feathers (e.g. fiery throated hummingbird, Panterpe insignis; Wolf, 1969) or are equally lacklustre (e.g. steely vented hummingbird, Amazilia saucerottei; Stiles & Wolf, 1970), both males and females establish feeding territories. These differences in territoriality may translate into the use of different plant species (e.g. Temeles et al., 2000), because territoriality is only profitable when plants offer highly valuable, defendable nectar (Stiles, 1975). A first step toward exploring this possibility would be to examine whether resource preferences and specialization vary between sexes with pronounced sexual dimorphism in bill shape (e.g. Glaucis hirsutus, Phaethornis guy, P. longirostris, P. superciliosus, Campylopterus spp., Lafresnaya; Temeles et al., 2010). Resource preferences could be ascertained by observing certain plant species and recording the sex of each visitor (Taylor & White, 2007; Temeles et al., 2010), while individual-level specialization could be quantified through intensive hummingbird mark-recapture studies that compare pollen types carried within versus among individuals (Maglianesi et al., 2015a).

#### (2) Network structure across communities

Over the past decade, researchers have leveraged a compilation of plant-hummingbird visitation networks to explore the biotic and abiotic drivers of network-level resource specialization (*sensu* Blüthgen *et al.*, 2006; see also Section IV.1*b*). As found for plant-pollinator networks more generally (Dalsgaard *et al.*, 2013; but see Schleuning *et al.*, 2012), specialization of hummingbird networks increases closer to the equator (Dalsgaard *et al.*, 2011). Because lower latitudes have greater avian and plant biodiversity (Willig, Kaufman & Stevens, 2003), species richness has naturally emerged as a strong correlate of specialization. This pattern may arise if species-rich communities experience intense interspecific competition that triggers resource partitioning, especially among close relatives (Dalsgaard *et al.*, 2011, 2018; Martín González *et al.*, 2015). Alternatively, species-rich networks may simply have higher niche availability, particularly in communities with high plant diversity (Martín González *et al.*, 2015; but see Schleuning *et al.*, 2012).

In addition to species richness, specialized relationships between hummingbirds and their food plants have been linked to topographic heterogeneity, historically stable climates, large amounts of precipitation, and warm temperatures (Dalsgaard et al., 2011, 2018; Martín González et al., 2015; Sonne et al., 2016; Maruyama et al., 2018). The importance of both topographic heterogeneity and historical climate stability - which can be greater in mountainous areas due to microclimatic refugia and opportunities to move up or downslope (Sandel et al., 2011; Suggitt et al., 2018) - suggests that tropical mountains may have facilitated partner persistence during periods of climate upheaval, promoting exclusive relationships over evolutionary timescales (Dalsgaard et al., 2011; Martín González et al., 2015; Sonne et al., 2016). Contemporary climate, especially precipitation, is also important; resource specialization is higher in areas with large amounts of rainfall (Dalsgaard et al., 2011, 2018; Sonne et al., 2016; Maruyama et al., 2018). Two hypotheses have been proposed to explain this relationship. First, precipitation may have facilitated specialization between plants and hummingbirds (Dalsgaard et al., 2009, 2011), because insect pollinators tend to be less active in rainy conditions (Cruden, 1972) and/or because water availability allows plants to produce large nectar volumes that attract hummingbirds (Aizen & Ezcurra, 1998). Second, because precipitation is strongly associated with Neotropical plant diversity (Gentry, 1982), precipitation may facilitate niche partitioning through its effects on plant richness and hummingbird functional trait diversity (Maruyama et al., 2018). To understand further the mechanisms driving these macroecological patterns of specialization and to reduce confounds associated with the latitudinal biodiversity gradient [e.g. climate versus time since disturbance (Gaston, 2000; Willig et al., 2003)], intermediate-scale studies that directly measure and account for confounding variables will be valuable (e.g. Craven et al., 2019).

However, these explanations for latitudinal trends in specialization tend to focus on why tropical networks are more specialized, rather than why networks of temperate North America are less specialized. As mentioned previously, one potential reason for low specialization in North America is the relatively low species richness in temperate regions, particularly in seasonal mountain environments. For instance, the two temperate networks included in macroecological analyses of network specialization include two hummingbird species and no more than four plant species (Dalsgaard et al., 2021). Additionally, plants in temperate regions frequently exhibit a mixed pollination system – relying on both migratory hummingbirds and insects (e.g. Chase & Raven, 1975; Miller, 1978; Waser, 1978; Lange & Scott, 1999) – rather than the classical ornithophilous pollination syndrome that is more common in the tropics (Abrahamczyk & Kessler, 2015). If the relatively few plant species present in temperate networks also exhibit more generalized floral morphologies, opportunities for niche partitioning may be scarce in these communities. Moreover, the hummingbird species that co-occur in North American communities can be close relatives with similar bill morphologies, such as the broad-tailed hummingbird (*Selasphorus platycercus*) and rufous hummingbird (*S. rufus*) (Calder, 2004). This similarity in functional traits may also preclude high levels of niche partitioning (Maruyama *et al.*, 2018). Macroecological analyses that include a more complete sample of plant–hummingbird networks from temperate regions may help disentangle these explanations.

### (3) The plant perspective: are all hummingbirds equally effective pollinators?

### (a) Incorporating pollinator effectiveness into plant-hummingbird interaction networks

From a plant's perspective, the importance of a given pollinator species depends on (i) how frequently the pollinator visits the plant, and (ii) pollinator performance during the visit, i.e. the pollinator's effectiveness at delivering pollen grains of sufficient quantity and quality (Ne'eman et al., 2010; King, Ballantyne & Willmer, 2013; Ballantyne, Baldock & Willmer, 2015). Pollen *quantity* can be measured by counting conspecific pollen grains delivered to a stigma during a single visit ('single-visit deposition': King et al., 2013; Ballantyne et al., 2015), while pollen quality depends on numerous plant-specific variables (e.g. genetic compatibility, relatedness, presence of multiple sires) and is best ascertained through seed set (Ne'eman et al., 2010; Santiago-Hernández et al., 2019) or genetic measures (Torres-Vanegas et al., 2021). Additionally, in plant species with pollinator filtering mechanisms (i.e. 'pollinator recognition'; Betts et al., 2015), pollinator effectiveness may vary independently from pollen quantity or quality (Table 1).

To construct plant-hummingbird interaction networks, links between species are usually ascertained by (i) observing that hummingbirds contact the reproductive parts of various plant species ('visitation networks'), or (ii) identifying pollen grains collected from captured hummingbirds ('pollen transport networks') (Table 1). Within the hummingbird literature, pollen transport networks (e.g. Rodríguez-Flores et al., 2012; Maglianesi et al., 2015a) are generally less common than feeding observations collected by human observers or video cameras (e.g. Snow & Snow, 1980; Weinstein & Graham, 2017). Pollen networks have several potential advantages over visitation networks. First, they may detect more interactions (Ramírez-Burbano et al., 2017; Zanata et al., 2017), possibly because they sample a larger geographic area over which birds are moving. Moreover, pollen networks confirm that a given hummingbird species is transporting pollen, rather than only consuming nectar (Table 1). On the other hand, pollen-based approaches typically produce

Table 1. Quantification of plant-hummingbird interaction networks and limits to interpretation. Plant-hummingbird interactions are most frequently ascertained by directly observing hummingbirds visiting plants of various species, and less frequently by identifying pollen grains collected from captured hummingbirds. Neither of these methods fully characterizes potential contributions to plant reproduction, however, because different hummingbird species may vary in their effectiveness as pollinators. To better represent the plant perspective, studies that link single hummingbird visits to pollen deposition, fruit set, and/or seed set are warranted

		Limitations for interpretation			
Approach	Network type	Plant perspective	Bird perspective		
Direct observations of birds visiting plants <sup>a</sup> (visitation networks)	$\begin{array}{l} Qualitative \\ {(unweighted)}^{\rm b} \end{array}$	No data on interaction frequency; e.g. assumes one visit is equivalent to 100 visits.	No data on interaction frequency; e.g. assumes one visit is equivalent to 100 visits.		
(	$\begin{array}{c} Quantitative \\ (weighted)^b \end{array}$	Assumes interaction frequency translates to pollinator effectiveness.	Assumes interaction frequency translates to caloric importance, but not all plants are equal in nectar reward.		
Pollen grains collected from captured birds (pollen transport networks)	$\begin{array}{c} Quantitative \\ (weighted)^c \end{array}$	Assumes pollen on a bird is deposited onto a conspecific stigma.	Assumes the bird visited that plant species, rather than secondarily picking up pollen from interspecific pollen transfer. Low taxonomic resolution of pollen identification may also preclude species- level identification of nectar resources used.		
Single-visit deposition (amount of pollen deposited on stigma from a single hummingbird visit)	Quantitative (weighted)	Assumes no additional filters between pollen deposition and fruit/seed set (e.g. self-compatibility barriers, pollinator recognition).	Not applicable		

<sup>a</sup>Visitation networks may include all plant species, regardless of apparent pollination syndrome (Dalsgaard *et al.*, 2011; Ramírez-Burbano *et al.*, 2017), or species thought to be visited by hummingbirds (e.g. ornithophilous species; Maglianesi *et al.*, 2014). Either including all visitors or omitting visitors that did not contact reproductive structures (e.g. nectar thieves). 'Networks constructed from pollen grains are generally analysed as quantitative networks, with interaction frequencies created by scoring presence/absence of a certain pollen species (or morphotype) in samples collected from individual hummingbirds (e.g. Maglianesi *et al.*, 2015a; Ramírez-Burbano *et al.*, 2017).

networks of lower taxonomic resolution because pollen grains can rarely be identified to species without genetic techniques. Further, pollen transport networks assume that pollen on a bird is deposited onto a conspecific stigma (Table 1). To reflect the plant perspective most accurately, we thus encourage researchers to begin generating networks from single-visit deposition data and eventually work towards creating networks that incorporate relative contributions of different hummingbird species to fruit and seed set (e.g. King et al., 2013; Santiago-Hernández et al., 2019; Table 1).

Understanding how different pollinators influence plant reproduction is not only important for understanding coevolution (Section III.1), but also for enhancing plant conservation, because strong dependencies on certain pollinators may trigger population declines if those pollinators are lost due to habitat loss or climate change (Section V). However, most published 'pollination networks' are in fact visitation networks, which tend to underestimate specialization relative to networks constructed using data on pollen deposition, fruit production, and/or seed production (Ballantyne et al., 2015; Santiago-Hernández et al., 2019). This underestimation could lead to overly optimistic predictions about how networks respond to species loss (Betts et al., 2015), because theoretical work suggests that specialization may compromise the stability of mutualistic networks (Okuvama & Holland, 2008; Bastolla et al., 2009; Thébault & Fontaine, 2010; Rohr, Saavedra & Bascompte, 2014).

Although several studies have compared the pollination performance of hummingbirds to that of insects (e.g. Castellanos et al., 2003; Magalhães et al., 2018; Lehmann et al., 2019), less is known about how pollinator effectiveness differs among (or within) hummingbird species and how any differences may affect network stability. Clearly, hummingbirds that obtain nectar by puncturing the flower base and bypassing the plant's reproductive structures ('robbing') are unlikely to be good pollinators (Fumero-Cabán & Meléndez-Ackerman, 2007), and these observations are typically excluded from network analyses (Maruyama et al., 2015). Of the hummingbirds that visit a given plant species without robbing, some evidence suggests that species (or sexes) with well-matched bills can be better pollinators. For example, aviary experiments comparing the effectiveness of six hummingbird species revealed that pollination of long, curved Heliconia tortuosa flowers was more likely following visitation by hummingbirds with longer and more curved bills, compared to shorter and straighter bills (Betts et al., 2015). Similarly, long-billed hummingbirds were better at delivering

pollen to long-corolla flowers of H. bihai (Temeles et al., 2019). On the other hand, bill-corolla mismatches may not necessarily preclude pollination, since long-billed hummingbirds can effectively deposit pollen on the stigmas of short-corolla flowers (Ornelas et al., 2004; Temeles et al., 2019). Short-billed hummingbirds might also be able to pollinate long-corolla flowers, at least when the corolla tube opening is wide enough to allow partial head insertion (Missagia & Alves, 2018). Additional studies will be necessary before drawing firm conclusions about the role of trait-matching and hummingbird pollination performance. Moreover, to understand reproductive isolation and/or ecological dependence within plantpollinator interaction networks, information about pollinator performance must be combined with visitation rates from real-world networks. For instance, although Heliconia caribea received similar amounts of pollen from both sexes of purple-throated caribs, females rarely visited *H. caribea* during field observations, probably due to competitive exclusion (Temeles et al., 2019).

#### (b) Effects of hummingbird foraging behaviour on pollen dispersal

High pollinator mobility is believed to increase pollen dispersal, thereby decreasing rates of self-pollination and enhancing genetic diversity (Ghazoul, 2005; Krauss et al., 2017; Wessinger, 2021). In support of this hypothesis, a recent meta-analysis found higher rates of multiple paternity (genetic diversity within seeds) in bird-pollinated plants, compared to plants pollinated by insects only (Krauss et al., 2017). Within hummingbird-pollinated plants, however, few studies have tested how variation in hummingbird mobility influences plant genetic diversity. Early studies using fluorescent dye as a pollen analogue found that plants not defended by territorial hummingbirds had their pollen (dye) dispersed greater distances than defended plants (Linhart, 1973; Linhart & Feinsinger, 1980), and recent work demonstrates that highly mobile, traplining hummingbirds indeed disperse pollen widely, resulting in delivery of genetically diverse pollen grains from unrelated plants (Torres-Vanegas et al., 2019, 2021). Similarly, Maruyama, Justino & Oliveira (2016a) found that flowers within hummingbird territories received more compatible pollen grains when visited by territory intruders, rather than the territory holder. Thus, it has been suggested that visitation by hummingbird species prone to territoriality might decrease gene flow, increase plant inbreeding, and potentially compromise plant fitness (e.g. Betts et al., 2015).

To assess the generality of this hypothesis, further consideration and future study are warranted. Hummingbird territoriality varies with nectar availability and individual attributes (Section IV.1*c*), long-distance movements can occur between foraging bouts (Feinsinger, 1976; Campbell, 1991), and territory intruders may facilitate pollen exchange for plants within territories (Wolowski *et al.*, 2013; Maruyama *et al.*, 2016a). For these reasons, territorial behaviour may not necessarily hamper plant reproduction, particularly if plants that are normally defended are self-compatible and/or tolerant of inbreeding (Wolowski *et al.*, 2013). However, empirical evidence supporting either scenario remains limited.

To evaluate the relationship between pollen dispersal and hummingbird foraging behaviour (i.e. territorial defence of a plant), we searched the literature for pollen dispersal experiments conducted in natural settings using plant species primarily visited by hummingbirds (Appendix S1, Table S4). We found a total of nine studies in which researchers applied fluorescent dye to the flowers of a central source plant and later inspected surrounding flowers for dye transfer events (Table 2). Five of these studies had comparable methods and were included in an exploratory analysis comparing pollen dispersal from defended versus undefended source plants. For this analysis, we digitized the original figures, fitted exponential decay curves to the digitized data points, and calculated summary statistics describing the dispersal distance and the fitted decay function (Fig. 7, Table S5; see Appendix S1 for full methods).

Overall, we found pollen was dispersed over shorter distances when defended by territorial hummingbirds, but there was substantial overlap in the dispersal curves between defence categories (Fig. 7). We caution that these conclusions stem from a small number of studies, many of which had relatively low replication (Table S4) and relatively short search distances (median: 50 m), which may have precluded detection of long-distance dispersal events. Ultimately, additional work is needed to determine how different hummingbird species (and sexes) influence pollen dispersal and plant reproduction. We recommend that researchers conduct dye dispersal experiments while simultaneously documenting all floral visitors to the source plant (e.g. by using video cameras), replicate the experiments across many days and/or source plants, and increase search radii as much as possible. Researchers could alternatively focus on pollen receipt by genotyping all plants within a certain radius, collecting pollen received by a focal plant during a single hummingbird visit, and using paternity analysis to pinpoint the exact location of the donor plant (e.g. Castilla et al., 2017). We also encourage a more nuanced, context-specific view of pollen dispersal and plant reproduction that considers resource context and species traits. For example, high nectar availability can concentrate pollinator movements (Castilla et al., 2017) but also increase intruder pressure (Ewald & Carpenter, 1978; Trombulak, 1990; Justino et al., 2012). Moreover, the extent to which territoriality hinders plant reproduction likely depends on the traits of each plant species, such as the number of outcross pollen grains needed for pollination and whether the plant is self-compatible (Wolowski et al., 2013; Maruyama et al., 2016a). Thus, future work could not only investigate the link between hummingbird foraging strategy and pollen flow, but also examine how resource context and plant traits mediate this relationship.

#### V. HUMMINGBIRD CONSERVATION

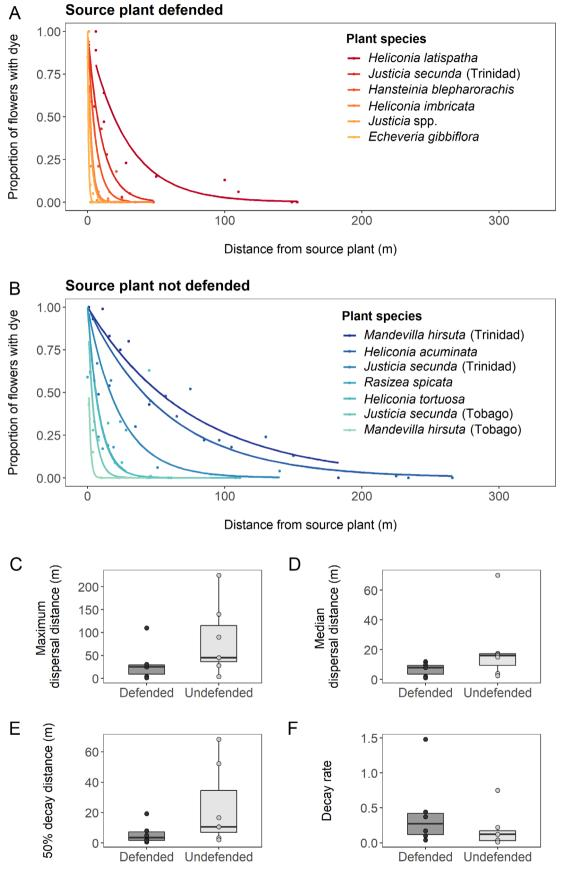
It is well established that pollinators are declining worldwide (Regan *et al.*, 2015), and hummingbird populations are

Table 2. Summary of pollen dispersal experiments with hummingbirds. In these experiments, fluorescent dye (a pollen analogue) was applied to flowers of a central source plant prior to hummingbird visitation, and surrounding flowers were subsequently examined for dye transfer events. Exponential decay curves were fitted to data points digitized from original figures, which presented information about the proportion of flowers with dye (y-axis) and distance from the source plant (x-axis). Maximum and median dispersal distances were calculated from these data, while maximum search distance was inferred from the figures (i.e. the largest distance on the x-axis). The lower section of the table lists studies of dye dispersal not directly comparable to the studies included in our analysis, either because dispersal was quantified using a different response variable or the source flower was removed after a single visit.

Study	Plant species	Study site	Dye source defended	Max distance at which dye found (m)	Median distance at which dye found (m)	Max search distance (m)
Linhart (1973)	Heliconia acuminata	Tilarán, Costa Rica	No	225	70	266
	Heliconia imbricata	La Selva, Costa Rica	Yes (Thalurania furcata)	25	8	48
	Heliconia latispatha	Tilarán, Costa Rica	Yes (Amazilia saucerottei)	110	12	153
	Heliconia tortuosa	La Selva, Costa Rica	No	45	17.5	111
Linhart & Feinsinger (1980)	Justicia secunda	Tobago	No	90	4	90
	Justicia secunda	Arima Valley, Trinidad <sup>a</sup>	Yes (Amazilia tobaci)	25	10	48
	Justicia secunda	Arima Valley, Trinidad <sup>b</sup>	No	140	17	140
	Mandevilla hirsuta	Tobago	No	4	2.5	43
	Mandevilla hirsuta	Arima Valley, Trinidad <sup>a</sup>	No	45	16	183
Linhart <i>et al.</i> (1987)	Hansteinia blepharorachis	Monteverde, Costa Rica	Yes (Lampornis calolaema)	31	8	31
	Rasizea spicata	Monteverde, Costa Rica	No	28	15	28
Parra et al. (1993)	Echeveria gibbiflora	Mexico City, Mexico	Yes (Cynanthus latirostris)	4	2	8
Schmidt-Lebuhn et al. (2019)	<i>Justicia</i> spp. <sup>c</sup>	Yungas region, Bolivia	Yes (unknown species)	$1^{\mathrm{d}}$	1	30
Webb & Bawa (1983)	Malvaviscus arboreus	Hacienda La Pacifica, Costa Rica				
Murawski & Gilbert (1986)	Psiguria warscewiczii	Osa Peninsula, Costa Rica				
Campbell & Waser (1989)	Ipomopsis aggregata	Rocky Mountains, Colorado USA				
Campbell (1991)	Ipomopsis aggregata	Rocky Mountains, Colorado USA				

<sup>a</sup>Site with high flower density. <sup>b</sup>Site with low flower density. <sup>c</sup>Six *Justicia* species: *J. aequilabris, J. boliviensis, J. consanguinea, J. monopleurantha, J. oranensis*, and *J. tocantina* (all species were combined in original study). <sup>a</sup>Dye was dispersed up to 7 m for some of the *Justicia* species, but central value digitized from boxplots (median) was zero at all distances >1 m.

consistent with this trend; for the 236 species with data available to estimate population trends, 60% are in decline (Fig. 3; Tables S2 and S3; IUCN, 2020a). Due to such declines and restricted range sizes for many species, 10% of hummingbird species are listed as Vulnerable, Endangered, or Critically Endangered (Fig. 3; Tables S2 and S3; IUCN, 2020a). Most of these threatened hummingbirds are tropical species with small geographical ranges (Fig. 1), although population declines have also been noted in Nearctic migrants, such as the rufous hummingbird (Sauer et al., 2014; English et al., 2021). Given the importance of hummingbirds as pollinators and the potential for specialization in pollination



(Figure legend continues on next page.)

Biological Reviews (2022) 000-000 © 2022 Cambridge Philosophical Society.

networks (Section IV), these population declines may eventually lead to secondary extinctions of the plants that depend on them (Lindberg & Olesen, 2001; Hadley *et al.*, 2014). In the following subsections, we first identify hummingbird traits associated with IUCN extinction risk, then synthesize research on the main threats to hummingbird populations: habitat loss and climate change.

#### (1) Hummingbird traits and extinction risk

To identify specific hummingbird traits associated with high conservation concern, we modelled hummingbird extinction risk as a function of various morphological and naturalhistory traits using phylogenetic logistic regression (Appendix S1, Table S6). Extinction risk was quantified using species-level conservation assessment data from the IUCN Red List (IUCN, 2020a); hummingbirds listed as Vulnerable, Endangered, or Critically Endangered (i.e. threatened) or having a decreasing population trend were considered at risk of extinction. Trait data were compiled from various existing data sets and included geographic range size (Tobias & Pigot, 2019), elevational range (Quintero & Jetz, 2018), morphology (body mass: Wilman et al., 2014; bill length: Pigot et al., 2020), overall human footprint within geographic range (Betts et al., 2017), and natural history (forest dependency and migratory behaviour: BirdLife International, 2020). We also designated whether the species belonged to the Hermit clade (subfamily Phaethornithinae), because several species within this group exhibit reduced abundances and/or restricted movements in fragmented habitats [Eutoxeres aquila (Borgella et al., 2001); Phaethornis guy (Hadley & Betts, 2009; Hadley et al., 2018); P. pretrei (Maruvama et al., 2019)]. Full methods are available in Appendix S1, together with bill length data compiled from 2172 individuals representing 336 hummingbird species (Table S7).

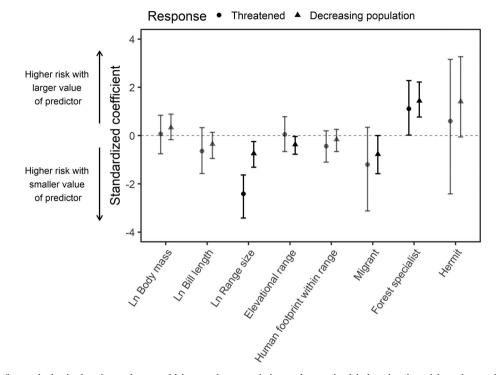
We found that the most important predictors of hummingbird extinction risk are range size and reliance on forests (Fig. 8, Table S9). For example, for a halving of range size, we estimate that the odds of a species being threatened increase by 5.33 times (95% CI: 3.09–10.69), and the odds of having a decreasing population trend increase by 1.67 times (95% CI: 1.19–2.48), accounting for all other predictor variables (Table S9). This finding corroborates widespread evidence supporting the strong relationship between range size and extinction risk (Tobias & Pigot, 2019), which in part reflects a methodological circularity because range size is one of the criteria by which conservation status is assigned (IUCN, 2012). We also found that, accounting for all other predictor variables, extinction risk was higher for forest specialists, with the odds of being threatened increasing by 3.03 times (95% CI: 1.02–9.8) and the odds of having a decreasing population trend increasing by 4.23 times (95% CI: 2.16–9.2 times) relative to hummingbirds without high forest dependency (Fig. 8, Table S9).

For all other predictors, we observed weaker effects, with confidence intervals of standardized coefficient estimates frequently approaching or overlapping zero. However, some notable trends emerged in the analysis of population declines. Specifically, the odds of having a decreasing population tended to be higher in species that had smaller elevational ranges or were non-migratory (Fig. 8, Table S9). For every one standard deviation increase in elevational range, the odds of having a decreasing population trend decreased by about 30% (0.69 times, 95% CI: 0.46-0.96), and the odds of a decreasing population trend in migratory species were about half that of non-migratory species (0.46 times, 95% CI: 0.20-1.0). The latter result is unexpected but may arise if sedentary species generally have lower dispersal abilities through non-habitat, which could hamper their ability to adapt to habitat loss and fragmentation at local scales (Şekercioğlu, 2007).

While we caution that the exact magnitudes of estimated effects depend on other predictor variables in the model, these results highlight the importance of range size and high forest dependency as key predictors of extinction risk. Thus, forest conservation efforts are a key strategy in buffering against further hummingbird declines. We also encourage additional research investigating how climate change may not only affect hummingbird range sizes, but also cause range shifts into unsuitable habitat (e.g. by linking projected range shifts to remotely sensed land cover data; Velásquez-Tibata, Salaman & Graham, 2012). These projections could be used in IUCN assessments and to prioritize monitoring efforts for species especially vulnerable to the combined effects of deforestation and climate change.

<sup>(</sup>Figure legend continued from previous page.)

**Fig. 7.** Summary of experiments using fluorescent dye, a pollen analogue, to measure pollen dispersal by hummingbirds (i.e. Linhart, 1973; Linhart & Feinsinger, 1980; Linhart *et al.*, 1987; Parra *et al.*, 1993; Schmidt-Lebuhn *et al.*, 2019; see also Table 2). In these experiments, dye was applied to flowers of a central source plant prior to hummingbird visitation, and surrounding plants were subsequently examined for dye transfer events. (A, B) Exponential decay curves fitted to data points digitized from original figures. In A, source plants were defended by territorial hummingbirds, while source plants in B were not defended. (C) Maximum distance that pollen was dispersed in experiments with defended *versus* undefended source plants. (D) Median distance that pollen was dispersed. (E) Distance at which the proportion of plants receiving pollen reached 50% of the initial value, calculated based on the fitted exponential decay equations. (F) Decay rate parameter of the fitted exponential decay equations. The decay rate parameter indicates whether pollen dispersal decays toward zero rapidly (larger values) or gradually (smaller values). In all boxplots, the median is indicated by the darker black line, while lower and upper lines represent the first and third quartiles, respectively. Whiskers extend from the first and third quartiles to the lowest and highest values within 1.5 times the interquartile range. Boxplots are overlaid by individual data points. See Appendix S1 for full methods.



**Fig. 8.** Effects of morphological traits and natural history characteristics on hummingbird extinction risk as determined by the IUCN (International Union for Conservation of Nature). Hummingbird species considered at risk of extinction are Vulnerable, Endangered, or Critically Endangered (i.e. threatened) and/or exhibit a decreasing population trend. The categorical predictors 'Migrant', 'Forest specialist', and 'Hermit' are coded as '1' if the species migrates latitudinally or altitudinally, depends heavily on forests, or is in the subfamily Phaethornithinae (Hermits). The analysis of *Red List* category (i.e. threatened or not) included 307 species, and the analysis of population trend (i.e. decreasing or not) included 195 species. Standardized coefficient estimates and 95% bootstrap confidence intervals are calculated from a phylogenetic logistic regression and are thus conditional on estimates of phylogenetic relatedness (Table S9). For a given predictor variable, positive coefficient estimates indicate that higher extinction risk is associated with *larger* predictor values; negative coefficient estimates indicate that higher extinction risk is associated with *smaller* predictor values. For instance, extinction risk increases for species that have small range sizes or are forest specialists. Black error bars indicate 95% confidence intervals that do not overlap zero and are thus considered statistically significant. See Appendix S1 for full methods.

#### (2) Threats to hummingbirds

#### (a) Habitat loss

As is the case for plants (Brummitt *et al.*, 2015) and birds in general (Owens & Bennett, 2000), habitat loss or conversion is the greatest threat to hummingbirds; all 40 species listed as Vulnerable, Endangered, or Critically Endangered show habitat modification (i.e. agriculture or natural resource use) as a cause of threat (IUCN, 2020a). Since most (>95%) hummingbird species are at least partially forest dependent (Fig. 3; Table S3; BirdLife International, 2020) and forest dependency is associated with elevated extinction risk (Section V.1), forest loss is a primary determinant of hummingbird decline.

Surprisingly, early work on hummingbird responses to rainforest clearing showed hummingbird abundances were not strongly influenced by experimental isolation of forest fragments, initially or following regeneration of the surrounding matrix (Stouffer & Bierregaard, 1995; Stouffer *et al.*, 2006). These findings are consistent with other studies showing that some hummingbird species may be resilient to stand-replacing disturbance [e.g. fires (Smucker, Hutto & Steele, 2005; Kotliar, Kennedy & Ferree, 2007; Mestre, Cochrane & Barlow, 2013)] and tend to be associated with shrubby habitats (Blake & Loiselle, 2001; Barlow et al., 2007; Tinoco et al., 2009). However, it is important to note that these studies measured presence or abundance, not fitness, which is a critical metric when quantifying habitat quality (Van Horne, 1983). Shrubby, disturbed habitats may provide abundant nectar resources for hummingbirds but also act as population sinks or ecological traps (Schlaepfer, Runge & Sherman, 2002). For example, edge habitats have been linked to higher rates of avian nest predation (Paton, 1994; Weldon & Haddad, 2005), and nest predation is a major cause of hummingbird nest failure (Baltosser, 1986; Fierro-Calderón & Martin, 2007; Smith, Finch & Hawksworth, 2009). Unfortunately, studies on hummingbird reproduction and survival across humanmodified habitats are exceedingly rare (we located two papers: Gleffe et al., 2006 and Smith et al., 2009). We thus recommend studies that examine fitness measures across gradients in expected habitat quality, especially given newly available radio-tagging techniques for tracking hummingbirds to their nests (Hadley & Betts, 2009; Zenzal, Diehl & Moore, 2014; Céspedes *et al.*, 2019).

Additionally, many studies showing hummingbird resilience to disturbance were carried out in locations or landscapes where permanent deforestation did not occur (i.e. forest was not converted to agriculture). Borgella et al. (2001) were the first to examine how such 'hard' habitat loss and fragmentation influenced hummingbirds, finding that hummingbird species richness increased asymptotically with forest patch size. Moreover, certain species such as the white-tipped sicklebill occurred only in the three largest patches (Borgella et al., 2001). Subsequent studies have also shown that loss of native vegetation causes functional shifts in hummingbird communities by reducing the abundance of large and morphologically specialized traplining hummingbirds, such as sicklebills and hermits (Lindberg & Olesen, 2001; Matias, Maruyama & Consolaro, 2016; Hadley et al., 2018; Tinoco et al., 2018; Maruyama et al., 2019; Morrison & Mendenhall, 2020). Because traplining hummingbirds are thought to travel long distances each day, such community shifts may stem from movement limitation in fragmented landscapes; for example, green hermits rely on forested corridors to traverse a landscape of cattle pasture and remnant forest patches (Hadley & Betts, 2009; Volpe et al., 2014, 2016; Kormann et al., 2016).

Thus, although shrubby secondary growth may support opportunistic, generalist hummingbirds, other species – especially those with larger body sizes, specialized morphologies, and/or fragmentation-sensitive movements – are unlikely to thrive in heavily disturbed habitats. Importantly, these specialist hummingbirds are also more likely to have highly coevolved relationships with native plants. For example, reliance on movement-limited traplining hummingbirds has likely contributed to reproductive declines in *Heliconia* within isolated forest fragments (Hadley *et al.*, 2014). Reconnecting landscapes with narrow corridors (Kormann *et al.*, 2016) or scrub habitat (Renjifo, 2001; Jackson, 2017) may facilitate hummingbird movement and preserve, or even restore, coevolved plant–hummingbird relationships.

#### (b) Climate change

Within the global range of hummingbirds, multiple dimensions of climate are expected to change over the coming decades. Mean global temperature has already increased by approximately 1°C relative to preindustrial levels, and northern latitudes are warming more quickly than this global average (Allen *et al.*, 2018). In addition to rising average temperatures, temperature extremes of 2–4°C above normal are forecast for central North America and the Brazilian Amazon by the year 2100 (Hoegh-Guldberg *et al.*, 2018). Temperature-associated changes in precipitation patterns, drought, and tropical cyclones are more difficult to predict with high certainty, but

existing evidence points toward an overall reduction in mean precipitation across central North America, Central America, and much of South America (Hoegh-Guldberg *et al.*, 2018) and soil moisture deficits across the western United States and northern Mexico (Wehner *et al.*, 2017). Finally, the North Atlantic region – which includes the Caribbean islands that support 16 endemic hummingbird species (Abrahamczyk *et al.*, 2015; Feo *et al.*, 2015) – has experienced an increase in tropical cyclone activity since the 1970s, although experts are still uncertain whether a warmer world will lead to increased frequency of severe (Category 4–5) hurricanes in this area (Walsh *et al.*, 2016; Kossin *et al.*, 2017).

Despite some uncertainty about how rising temperatures will influence other aspects of climate, recent climate change is already exerting a clear influence on bird populations and biodiversity overall (Thomas *et al.*, 2004; Parmesan, 2006; Both *et al.*, 2006; Maclean & Wilson, 2011; Gutiérrez Illán *et al.*, 2014). We thus identify several potential mechanisms through which climate change could influence hummingbird populations directly (e.g. by exceeding thermoregulatory capabilities) or indirectly (e.g. by altering nectar resources), although research in this area is still nascent and most work to date projects future changes, rather than examining historical patterns or elucidating mechanisms for potential climate effects.

(i) Range shifts. Climate change is likely to cause geographic range shifts to higher latitudes and elevations (Parmesan, 2006), but elevational range shifts have been the focus of most hummingbird research on this topic. For instance, Buermann et al. (2011) used climate-envelope models (i.e. species distribution models with climate data as predictors; Thomas et al., 2004) to predict the future distributions of five species of Andean hummingbird. All species were expected to shift their ranges 300-700 m upslope by the year 2080 (Buermann et al., 2011). Similarly, Graham et al. (2017) predicted how Ecuadorian hummingbird communities might reshuffle under climate change, finding that novel species assemblages are particularly likely at the extreme ends of climatic gradients, such as high elevations; by year 2070, communities above 1000 m are expected to share fewer than 20% of their species with current assemblages (Graham et al., 2017). We caution, however, that hummingbird range shifts may also be affected by factors other than temperature and precipitation, such as biotic interactions and land use.

Biotic interactions such as competition and mutualism may constrain range shifts, although these interactions are rarely incorporated into predictive models (HilleRisLambers *et al.*, 2013; Jankowski *et al.*, 2013), including those for hummingbirds. This could be problematic for predicting range shifts, because competition is thought to influence hummingbird foraging behaviour (Section IV) and hummingbird community composition (e.g. Graham *et al.*, 2012; Weinstein & Graham, 2016; Weinstein, Graham & Parra, 2017). Moreover, hummingbird existence is ultimately intertwined with nectar resources, but range shifts of plants are generally expected to lag behind changing climatic conditions

(Corlett & Westcott, 2013). If hummingbird range shifts proceed without parallel shifts in plants, hummingbirds are likely to encounter novel flowers as they move into different vegetational zones. For example, Andean communities of hummingbird food plants are generally dominated by Heliconiaceae and Rubiaceae in the lowlands but shift to Campanulaceae, Gesneriaceae, Bromeliaceae, and Ericaceae at higher elevations (Stiles, 2004; Weinstein et al., 2014). The long-term, population-level consequences of novel resource use have not been studied, and the extent to which behavioural plasticity allows hummingbirds to locate and feed from unfamiliar food plants has not been formally tested. However, existing evidence suggests that behavioural plasticity is generally high; hummingbirds are known to visit non-native plants (Maruvama et al., 2016b; Temeles & Bishop, 2019) and routinely visit flowers adapted for insect pollination on islands and/or in nectar-poor habitats (Arizmendi & Ornelas, 1990; Araujo & Sazima, 2003; Dalsgaard et al., 2009; Maruyama et al., 2013). On the other hand, hummingbirds with particularly close relationships with certain plants and/or highly specialized bill shapes may have limited long-term foraging flexibility. For example, hummingbirds that rely heavily on lowland plant lineages, such as hermits and Heliconia, have not colonized high-elevation habitats despite the presence of alternative floral resources that seem suitable (Stiles, 2004). Similarly, range expansions of morphologically specialized sicklebill hummingbirds (Eutoxeres) into mid-elevation cloud forests - away from the lowland Heliconia species with which they probably evolved initially - may have been restricted until the evolution of ornithophily in Andean bellflowers (Campanulaceae) (Lagomarsino et al., 2016; Abrahamczyk et al., 2017). To understand better how biotic interactions might constrain projected range shifts, future research could explore how species-level foraging choices and competitive interactions change across elevational gradients, especially at species range limits and across transitional vegetational zones (HilleRisLambers et al., 2013; Jankowski et al., 2013).

Range shifts may also be constrained if hummingbirds are pushed into unsuitable or non-existent habitat. Using climate envelope models, Marini et al. (2009) found that many bird species from the Brazilian Cerrado, including the horned sungem (Heliactin bilophus), are expected to shift their ranges toward the country's most urbanized, populated region by 2099. Moreover, in mountainous regions, following climatic niches upslope may be impossible, leading to dramatic range contractions; for instance, by 2060, the climatically suitable range for the hyacinth visorbearer (Augastes scutatus) is expected to contract by 95% (Marini et al., 2009). Similarly, the climate envelope for the white-tailed starfrontlet (Coeligena phalerata), a Colombian endemic, is expected to disappear entirely by 2050 (Velásquez-Tibata et al., 2012). Such dramatic range contractions are particularly worrisome given that range size is a key predictor of extinction risk.

Elevational range shifts may also expose hummingbirds to physiological stress, particularly while navigating a novel assemblage of competitors. High-elevation flight poses physiological challenges due to reduced oxygen availability and air density (Altshuler & Dudley, 2002), and although hummingbirds are remarkably tolerant to hypoxic environments (Chai & Dudley, 1996; Altshuler & Dudley, 2003; Segre et al., 2016), low air density can compromise their ability to stay aloft while hovering (Chai & Dudley, 1995). For the relatively small range shifts predicted within this century (<1000 m in elevation), hovering requires minimal flight adjustments and introduces negligible energetic costs (Buermann et al., 2011). Hovering, however, is less energetically intense than competitive behaviours requiring short bursts of flight power (e.g. vertical ascents, sharp turns), and these flight manoeuvres are more strongly constrained at high elevation (Altshuler, Dudley & McGuire, 2004; Segre et al., 2016). Constraints on burst power ability influence hummingbird competitive ability at high altitude, and dominance reversals between broad-tailed and rufous hummingbirds occur across just 1000 m in elevation (Altshuler, 2006). Thus, in the novel hummingbird communities created by range shifts, the physiological costs of complex flight behaviour may regulate competitive relationships. To our knowledge, no studies have predicted the competitive dynamics of novel hummingbird assemblages using species traits or explored consequences to species populations (but see Graham et al., 2017).

(ii) Phenological mismatch with floral resources. Changes in temperature and precipitation have been implicated in declines of migratory hummingbirds in recent correlative models of broad-scale bird population trends (Gutiérrez Illán et al., 2014), particularly in the presence of habitat loss (Northrup et al., 2019). Whether such broad-scale declines are due to phenological mismatches or other mechanisms (e.g. increased interspecific competition; Samplonius & Both, 2019) requires further research, but climate change is known to cause temporal mismatches between seasonal floral resources and migratory hummingbird arrival. For example, McKinney et al. (2012) used long-term data across the breeding range of broad-tailed hummingbirds to show that flowering of major food plants has advanced substantially in northern areas, but hummingbird arrival has not kept pace. Such phenological mismatches could ultimately result in reduced hummingbird fitness unless behavioural plasticity enables individuals to shift to other flowering plant species or adjust migration timing. Interestingly, adjustment of migration timing has been observed in rufous hummingbirds, which arrive in the Pacific Northwest region of the United States about 1–2 weeks earlier than they did throughout most of the 20th century (Courter, 2017). While these changes are probably due to climate change, there has been no exploration of particular mechanisms such as floral resource availability.

(iii) Extreme weather events. Climate change may also result in a higher frequency and/or intensity of extreme weather events – such as heat waves, hurricanes, and droughts – that could affect hummingbirds directly and indirectly. The direct, physiological effects of rising temperatures on birds are typically thought to be less important than indirect effects on vegetation and have received relatively little attention (Şekercioğlu, Primack & Wormworth, 2012). However, extreme heat events are known to cause mass avian die-offs and are expected to affect smaller birds disproportionately, particularly desertdwelling species and species that forage in sunny microclimates within tropical lowlands (McKechnie & Wolf, 2010, 2019).

Because hummingbirds inhabit both deserts and humid lowlands, and because nectar-producing plants thrive in sunny microclimates such as canopy gaps and meadows, the direct physiological effects of extreme heat should not be discounted. Moreover, hummingbirds generate large amounts of body heat while hovering and may rely strongly on passive heat dissipation, which requires a temperature differential between the hummingbird and a cooler external environment (Powers et al., 2012, 2017). To achieve this temperature differential in a warming climate, hummingbirds may increasingly depend on microclimatic refugia such as riparian forests. For instance, broad-billed hummingbirds (Cynanthus latirostris) in the Arizona desert may already use riparian areas to thermoregulate between foraging flights (Powers et al., 2017). If habitat destruction or further climate change erode these thermal refugia, hummingbirds may be forced to reduce time spent foraging, leading to caloric deficits and eventual population declines.

Extreme weather events can also affect hummingbirds indirectly if nectar plants are destroyed by strong winds, delay their flowering, or reduce nectar production (Wiley & Wunderle, 1993; Calder, 2004). The increasing frequency and intensity of extreme weather events, such as hurricanes, are of particular concern for island species. For example, after Hurricane Maria destroyed much of the understorey vegetation on the island of Dominica in 2017, hundreds of desperate hummingbirds gathered to feed from broken fruits, but only 25% of the purple-throated carib population is thought to have survived the severe loss of nectar resources (Temeles & Bishop, 2019). Similarly, after two consecutive hurricanes hit the Bahamas in the mid-1990s, populations of Bahama woodstars (Calliphlox evelynae) declined sharply, leading to pollen limitation and reproductive failure of an endemic shrub (Rathcke, 2000, 2001).

Droughts may also affect hummingbird abundance and behaviour, because water availability can regulate flower number, nectar volume, and nectar concentration (Zimmerman, 1983; Waser & Price, 2016; Gallagher & Campbell, 2017; Phillips et al., 2018). If soil moisture deficits reduce floral resource availability, hummingbirds may repeatedly visit the few available resources, abandon the area, and/or suffer high mortality (Kodric-Brown & Brown, 1978; Smith, 1982; Stiles, 1992; Waser & Price, 2016). For example, many male long-tailed hermits (Phaethomis superciliosus) died during a severe drought and nectar shortage in Costa Rica, and the population took 3-4 years to recover (Stiles, 1992). Such a dramatic decline in pollinator abundance could clearly impede pollination, but so could subtle changes in hummingbird behaviour. During drought years, Ipomopsis aggregata in the Rocky Mountains received less pollen, despite high hummingbird visitation rates; this unexpected finding could arise if reduced nectar volume shortened hummingbird visit durations and subsequently reduced the amount of pollen transferred per visit (Price et al., 2005; Waser & Price, 2016). Untangling the mechanisms through which drought mediates phenotypic plasticity in plant traits (e.g. nectar properties and corolla length; Gallagher & Campbell, 2017), hummingbird foraging behaviour, and plant reproductive success is certainly an area for future research.

## (3) Conservation of plant-hummingbird interactions

Climate change, habitat loss and fragmentation, urbanization, and introduction of non-native species are known to affect pollinator visitation and plant reproduction (Kearns, Inouye & Waser, 1998; Aizen & Feinsinger, 2003; Morales & Traveset, 2009; Geslin *et al.*, 2013; Traveset *et al.*, 2018), but how these conservation concerns influence interactions between hummingbirds and plants remains poorly understood. In this subsection, we briefly outline ways in which these anthropogenic changes may influence plant– hummingbird interaction networks.

One way that climate change may influence planthummingbird interaction networks is through its effects on specialization. We know that hummingbird communities from regions experiencing historical climate instability since the Last Glacial Maximum (~21 ka) exhibit less-specialized interactions, possibly because unstable climates prevent partner coexistence over longer, evolutionary timescales (Dalsgaard et al., 2011; Martín González et al., 2015; Sonne et al., 2016). We thus hypothesize that phenological decoupling and associated nectar shortages are likely to erode specialized relationships, particularly if shortages are extreme enough that an entire hummingbird community depends on relatively few shared nectar resources. Studies that capture variability in the resource base, for instance across seasons or elevational gradients, will be key to understanding flexibility in hummingbird foraging choices and species-level specialization (e.g. Petanidou et al., 2008; Benadi et al., 2014; Feinsinger & Swarm, 1982).

Similarly, existing research suggests that hummingbird interaction networks in highly modified habitats such as urban and agricultural areas are less specialized than networks in ecosystems with minimal human influence (Maruyama *et al.*, 2019; Morrison & Mendenhall, 2020), possibly due to lower abundances (or complete loss) of large, long-billed hummingbirds in disturbed habitats (Hadley *et al.*, 2018; Tinoco *et al.*, 2018; Maruyama *et al.*, 2019). Future work could further investigate the mechanisms behind these changes in network structure, as well as the repercussions for hummingbird-pollinated plants. For example, reduced levels of ecological specialization can increase heterospecific pollen transfer and conspecific pollen loss, reducing plant reproduction (Feinsinger, Tiebout & Young, 1991; Morales & Traveset, 2008; Brosi & Briggs, 2013; Briggs *et al.*, 2016; Fonseca *et al.*, 2016).

Less is known about the effects of non-native plants in hummingbird pollination networks, although hummingbirds readily incorporate non-native plants into their diets (Feinsinger *et al.*, 1988; Rodríguez-Flores *et al.*, 2012). In a study analysing more than 20 Neotropical plant–hummingbird networks, Maruyama *et al.* (2016b) found that non-native plant species attracted more hummingbird species than native plants. At the same time, non-native plant species formed exclusive relationships with certain short-billed hummingbird species, which relied on nonnative plants to the exclusion of other nectar resources (Maruyama *et al.*, 2016b). To our knowledge, no research has explored whether hummingbird networks that include nonnative plants are more specialized overall, whether the presence of non-native plants usurps hummingbird visits from native plant species (Aizen, Morales & Morales, 2008), or whether an influx of non-native pollen compromises pollination success through heterospecific pollen transfer (e.g. Grabas & Laverty, 1999). Alternatively, non-native plants with highly attractive nectar rewards may act as pollinator 'magnets', indirectly increasing visitation rate to nearby native plants (e.g. Molina-Montenegro, Badano & Cavieres, 2008); we anticipate that this effect could be particularly strong for pollen-limited plants in isolated habitat patches, such as forest fragments surrounded by banana plantations.

## VI. FUTURE DIRECTIONS IN RESEARCH AND CONSERVATION

In this section, we emphasize major directions for future study, starting with hummingbirds' evolutionary and ecological relationships with plants and concluding with hummingbird conservation. Although hummingbirds have been a focus of western science for more than 50 years (Fig. 2), there are many opportunities to refine, and perhaps revolutionize, how we study plant-hummingbird interactions. These opportunities range from explicitly including pollinator function and individual behaviour to leveraging the potential of genetic techniques, miniaturized tracking devices, and satellite-derived estimates of land cover. Moreover, hummingbirds are not the only taxon of nectar-feeding birds, so future work could apply these research directions to studying their larger-bodied, distant cousins (e.g. sunbirds and honeyeaters). We hope that this section will serve as a reference for researchers designing studies to understand and conserve these magnificent birds and the plants they pollinate.

Within the realm of evolutionary research, increased efforts to quantify the fitness of interacting partners holds great promise for uncovering the intricacies of coevolution between plants and hummingbirds. For example, to apply the geographic mosaic theory of coevolution (Thompson, 2005) to planthummingbird interactions, researchers could quantify spatial variation in species traits and fitness (or proxies of fitness) for both interacting partners across their geographical ranges, as has been done for some insect pollinators (e.g. Anderson & Johnson, 2008). Such an endeavour would be a major contribution to evolutionary biology, yet monumental field effort would be required to quantify pollinator effectiveness and nectar extraction efficiency across broad spatial scales; as such, it would be an ideal candidate for a coordinated research effort among researchers across multiple field sites (e.g. Borer et al., 2014). As an incentive to participate in such a collaborative effort, we note that quantifying fitness can lead to novel findings and a cascade of additional research directions. For example, many questions remain following the accidental discovery of 'pollinator recognition' in a species of hummingbird-pollinated Heliconia (Betts et al., 2015); how commonly do plants preferentially accept pollen from certain hummingbirds, what is the role of reproductive assurance, and to what extent is this plant behaviour phylogenetically conserved? Answering these questions about pollinator recognition and quantifying pollinator effectiveness more broadly could further our mechanistic understanding of coevolution in species-rich interaction networks (Section III.1).

As network-based approaches become more common and the need for predicting community responses to unprecedented anthropogenic change intensifies, there is opportunity for future studies of plant–hummingbird interactions to mirror broader trends emerging in the pollination ecology literature. In particular, directions for future research include recognizing intraspecific variation in foraging behaviour, incorporating pollinator contributions to ecosystem functioning, understanding drivers of pollinator declines at landscape and local scales, and making predictions about network stability in response to disturbance (e.g. Kaiser-Bunbury *et al.*, 2010; Brosi, 2016; Knight *et al.*, 2018; Smith *et al.*, 2019).

Pollination networks are typically constructed by aggregating the foraging observations of individual pollinators to the level of species (Section IV.1c). However, this approach may obscure the underlying mechanisms of species- and network-level specialization, because a 'generalist' species may in fact comprise individual specialists (Brosi, 2016). Intraspecific variation in floral resource use has not been studied extensively, but existing evidence suggests that hummingbird foraging behaviour can differ considerably among individuals, with consequences for pollination success (Temeles et al., 2010; Maglianesi et al., 2015a; Volpe et al., 2016; Maruyama et al., 2016a; Section IV.1c). Future research could employ pollinator-focused network sampling approaches, such as identifying pollen grains carried by individual hummingbirds (Table 1; Maglianesi et al., 2015a), to investigate whether intraspecific variation in hummingbird bill shape (e.g. between sexes) corresponds to systematic differences in resource use and ecological specialization.

There is also ample room to incorporate ecological function into studies of plant-hummingbird communities. Researchers are increasingly adopting a functional trait perspective when studying hummingbird communities (Maruyama *et al.*, 2018; Hadley *et al.*, 2018; Tinoco *et al.*, 2018), but how variation in functional traits and hummingbird behaviour affect plant reproduction remains poorly understood. For example, additional work is needed to understand how hummingbird territoriality influences pollen dispersal and plant reproduction (Section IV.3*b*). We thus encourage additional studies using fluorescent dye as pollen analogues, or more ambitiously, the landscape genetic approach of Castilla *et al.* (2017): genotyping all plants within a certain area to identify the source of pollen grains delivered to a flower during a single pollinator visit.

Another major contribution to our understanding of plant-hummingbird interactions involves incorporating pollinator effectiveness into plant-hummingbird interaction networks. Effectiveness is best measured as the number of conspecific pollen grains deposited and/or seeds produced from a single pollinator visit (e.g. Ballantyne *et al.*, 2015;

Lehmann et al., 2019; Santiago-Hernández et al., 2019; Table 1, Section IV.3a). In speciose plant communities, tracking outcomes of single pollinator visits for each plant species requires extensive field effort, but this challenge is not insurmountable; for example, Ballantyne et al. (2017) recently constructed single-visit pollen deposition networks for 23 plant species using data from more than 2000 pollinator visits. Networks that incorporate pollinator effectiveness can also highlight the functional importance of certain hummingbird species and guide conservation efforts. For instance, pollen transport networks have emphasized the functional importance of the Endangered colourful puffleg hummingbird, Eriocnemis mirabilis, endemic to the Colombian Andes (Ramírez-Burbano et al., 2017). Moreover, pollen deposition networks tend to be more specialized than either visitation or pollen transport networks, which has implications for the structure, function and stability of species-rich hummingbird communities (Ballantyne et al., 2015; Santiago-Hernández et al., 2019).

Another important avenue for future research involves understanding network stability and ecosystem function in response to novel community assemblages created by nonnative species invasions, declines of native plants, and/or climate change (Tylianakis & Morris, 2017). For example, to what extent do interactions rearrange in response to disturbance, and what are the consequences for plant reproduction? Can non-native plants buffer against native plant declines? How will competitive dynamics between hummingbirds shift in novel communities created by climate change? Formulating predictions about these scenarios is difficult because pollinator function and the mechanisms underlying pollinator foraging choices are not fully understood. For example, although species traits strongly predict pairwise interaction frequencies (Sonne et al., 2020), they only weakly predict species-level specialization (Dalsgaard et al., 2021 Fig. 6; Section IV.1). Similarly, the precise mechanisms that underlie macroecological patterns of specialization in plant-pollinator networks have not yet been identified (Section IV.2).

There are several ways to study hummingbird foraging responses to changing resource landscapes, the competitive dynamics of novel hummingbird communities, and the consequences for plant reproduction. One approach involves studying how plant-hummingbird interactions change over different spatial scales, environmental gradients, or seasons with varying nectar availabilities and competitive contexts (e.g. Maglianesi et al., 2015a,b; Weinstein & Graham, 2017). Studies at geographical range boundaries will also be informative to predict how biotic interactions, such as competition with other hummingbird species or turnover in plant communities, might constrain range shifts (HilleRisLambers et al., 2013; Jankowski et al., 2013). More directly, researchers could design manipulative experiments that add or remove species to quantify how interaction networks 'rewire' as hummingbird foraging choices shift. Although experimental manipulations of nectar resources are common in studies of hummingbird territoriality (Kodric-Brown & Brown, 1978; Ewald & Carpenter, 1978; Hixon *et al.*, 1983; Eberhard & Ewald, 1994; Temeles *et al.*, 2004), to our knowledge, only one study has quantified changes in hummingbird resource use following experimental reductions in nectar availability (Hazlehurst & Karubian, 2018).

Finally, our understanding of how landscape-level habitat loss and fragmentation affect plant-hummingbird interactions remains limited, especially with respect to long-term responses and/or responses that are challenging to measure in the field (e.g. hummingbird population dynamics, plant reproduction, hummingbird movement behaviour). Although hummingbirds are generally assumed to be resilient to disturbance (Section V.2a), a major challenge to hummingbird conservation is the lack of long-term population monitoring data. Hummingbirds have historically been omitted from systematic bird banding efforts (Wethington, Russell & West, 2005), and data are often insufficient to assess hummingbird population trends, even via indirect proxies such as habitat loss (Tables S2 and S3; IUCN, 2020a). Further, only a few studies have quantified reproductive success (e.g. Gleffe et al., 2006), documented changes in historical gene flow, or tracked individual-level movements (e.g. Hadley & Betts, 2009), all of which may unveil species' responses to changing land cover and climate. As tracking devices become smaller and lighter, future studies of hummingbird movement may not only elucidate latitudinal and altitudinal movements, but also allow researchers to identify habitats within human-altered landscapes important for reproduction (versus opportunistic foraging) and detect behavioural changes overlooked by standard biodiversity metrics. We also recommend that researchers studying patterns of hummingbird diversity include both landscape and local measures of habitat and/or nectar availability to pinpoint the mechanisms driving observed patterns more effectively (e.g. Hadley et al., 2018; Tinoco et al., 2018). Long-term hummingbird monitoring efforts, such as those led by the Hummingbird Monitoring Network in western North America, would allow better detection of hummingbird population changes. Similarly, long-term studies of plant phenology (McKinney et al., 2012) could help untangle the mechanisms underpinning recent range expansions, arrival times, and declines in some migratory hummingbird species (Sauer et al., 2014; Courter, 2017; Greig et al., 2017).

#### VII. CONCLUSIONS

(1) Despite close associations between plants and hummingbirds, acquiring evidence for coevolution between hummingbirds and plants (*versus* one-sided adaptation) is difficult because it requires data on fitness outcomes for both partners. Moreover, researchers are still grappling with how coevolution proceeds in species-rich communities, in which a diversity of hummingbird visitors appear to exert conflicting selection pressures. These conflicting pressures may be reconciled by examining differences in pollinator effectiveness or testing for the existence of hummingbird functional groups with internally similar morphologies and foraging behaviours. Intensified efforts to quantify hummingbird and plant fitness using proxies (e.g. feeding efficiency and seed set) hold great promise in demonstrating plant—hummingbird coevolution and can be used to test the geographic mosaic theory of coevolution if applied across broad spatial scales.

- (2) Over the past decade, network approaches have increasingly been applied to the study of planthummingbird interactions. Studies of pairwise interaction frequencies within these networks suggest that hummingbirds interact more frequently with plant species whose flower lengths correspond to their bill length. Spatial and phenological overlap between partners is also important in determining interaction frequencies, and all of these mechanisms are more important than neutral, probabilistic processes based on partner abundance. On the other hand, local abiotic and biotic context (e.g. nectar availability, competition, and hummingbird abundance) seem to be more important than hummingbird traits for determining whether hummingbird species form specialized relationships with their plant partners. The ecological specialization of individuals within hummingbird species warrants further study, particularly given large variation in individual foraging choices and widespread sex differences in hummingbird bill morphology and plumage coloration.
- (3) At macroecological scales, the specialization of plant– hummingbird interaction networks increases with species richness, topographic heterogeneity, historically stable climates, and precipitation. The importance of these climatic and topographic variables – all of which typify species-rich, tropical communities in mountainous regions – suggests that interspecific competition and partner persistence over evolutionary time intensify network-level niche partitioning. Additional work at finer spatial scales and organizational levels is needed to understand fully the mechanisms underlying these patterns.
- (4) Linking plant-hummingbird interactions to plant reproduction is not only a major avenue for future coevolutionary work, but also critical for enhancing our understanding of the ecological dependencies between plants and hummingbirds. For example, when studies have implications for plant conservation, it is important to distinguish between hummingbird visitors that only consume nectar and those that contribute to fruit and seed production by depositing pollen onto conspecific stigmas. Further work is also needed to confirm the generality of the often-assumed

link between hummingbird foraging strategies and pollen dispersal distance; in our analysis of studies using fluorescent dye as pollen analogues, we found that pollen is generally dispersed over shorter distances when the source plant is defended by territorial hummingbirds, but there tends to be substantial overlap in the dispersal curves for defended and undefended plants.

- (5) We used conservation assessment data from the IUCN to model hummingbird extinction risk as a function of various morphological and natural-history traits. We found that small range size and high reliance on forests were the most important predictors of a hummingbird being listed as threatened (Vulnerable, Endangered, or Critically Endangered) and/or having a decreasing population trend. These results suggest that forest conservation efforts are a key strategy for ameliorating hummingbird declines.
- (6) Habitat loss and climate change pose the greatest threats to hummingbird populations. Although hummingbirds are commonly viewed as resilient opportunists that thrive in brushy habitats, very few studies have explicitly quantified hummingbird reproductive success across a range of expected habitat quality. Moreover, studies of hummingbird communities and foraging movements in disturbed habitats indicate that loss of native vegetation cover leads to movement limitation and reduced abundance of large and morphologically specialized hummingbirds, such as sicklebills and hermits. Climate change is expected to cause geographical range shifts into higher latitudes and elevations, phenological mismatches between migratory hummingbirds and their food plants, and, possibly, mass mortality during extreme weather events such as heat waves, hurricanes, and droughts. Additional research is needed to understand potential constraints and costs associated with hummingbird range shifts, such as novel assemblages of competitors, absence of coevolved plant partners, and reduced competitive performance due to physiological limitations of highelevation flight.

#### VIII. ACKNOWLEDGEMENTS

This review was greatly improved by the many thoughtful comments received from Ethan Temeles, Susan Wethington, and William Foster. Data were provided by the International Union for Conservation of Nature (IUCN) and Stuart Butchart of BirdLife International. This material is based upon work supported by the National Science Foundation Graduate Research Fellowship Program under Grant No. 1840998 to K.G.L. and was partly funded by National Science Foundation Grant Nos. DEB-1050954 and DEB-1457837 to M.G.B. The Independent Research Fund Denmark (Grant No. 0135-00333B) provided support to B.D.

#### **IX. REFERENCES**

- References marked with asterisk are cited within the supporting information only. ABRAHAMCZYK, S. & KESSLER, M. (2015). Morphological and behavioural adaptations to feed on nectar: how feeding ecology determines the diversity and composition of hummingbird assemblages. Journal of Ornithology 156, 333–347.
- ABRAHAMCZYK, S., PORETSCHKIN, C. & RENNER, S. S. (2017). Evolutionary flexibility in five hummingbird/plant mutualistic systems: testing temporal and geographic matching. *Journal of Biogeography* **44**, 1847–1855.
- ABRAHAMCZYK, S. & RENNER, S. S. (2015). The temporal build-up of hummingbirdplant mutualisms in North America and temperate South America. *BMC Evolutionary Biology* 15, 104.
- ABRAHAMCZYK, S., SOUTO-VILARÓS, D., MCGUIRE, J. A. & RENNER, S. S. (2015). Diversity and clade ages of West Indian hummingbirds and the largest plant clades dependent on them: a 5–9 Myr young mutualistic system. *Biological Journal of the Linnean Society* 114, 848–859.
- ABRAHAMCZYK, S., SOUTO-VILARÓS, D. & RENNER, S. S. (2014). Escape from extreme specialization: passionflowers, bats and the sword-billed hummingbird. *Proceedings of the Royal Society B: Biological Sciences* 281, 20140888.
- AIZEN, M. A. & EZCURRA, C. (1998). High incidence of plant-animal mutualisms in the woody flora of the temperate forest of southern South America: biogeographical origin and present ecological significance. *Ecología Austral* 8, 217–236.
- AIZEN, M. A. & FEINSINGER, P. (2003). Bees not to be? Responses of insect pollinator faunas and flower pollination to habitat fragmentation. In *How Landscapes Change: Human Disturbance and Ecosystem Fragmentation in the Americas* (eds G. A. BRADSHAW and P. A. MARQUET), pp. 111–129. Springer-Verlag, Berlin.
- AIZEN, M. A., MORALES, C. L. & MORALES, J. M. (2008). Invasive mutualists erode native pollination webs. *PLoS Biology* 6, e31.
- ALLEN, M. R., DUBE, O. P., SOLECKI, W., ARAGÓN-DURAND, F., CRAMER, W., HUMPHREYS, S., KAINUMA, M., KALA, J., MAHOWALD, N., MULUGETTA, Y., PEREZ, R., WAIRIU, M. & ZICKFELD, K. (2018). Framing and context. In Global Warning of 1.5° C. An IPCC Special Report on the Impacts of Global Warning of 1.5° C above Pre-Industrial Levels and Related Global Greenhouse Gas Emission Pathways, in the Context of Strengthening the Global Response to the Threat of Climate Change, Sustainable Development, and Efforts to Eradicate Poverty (eds V. MASSON-DELMOTTE, P. ZHAI, H. O. PORTNER, D. ROBERTS, J. SKEA, P. R. SHUKLA, A. PIRANI, W. MOUFOUMA-OKIA, C. PÉAN, R. PIDCOCK, S. CONNORS, J. B. R. MATTHEWS, Y. CHEN, X. ZHOU, M. I. GOMIS, et al.).
- ALTSHULER, D. L. (2006). Flight performance and competitive displacement of hummingbirds across elevational gradients. *The American Naturalist* 167, 216-229.
- ALTSHULER, D. L. & DUDLEY, R. (2002). The ecological and evolutionary interface of hummingbird flight physiology. *Journal of Experimental Biology* 205, 2325–2336.
- ALTSHULER, D. L. & DUDLEY, R. (2003). Kinematics of hovering hummingbird flight along simulated and natural elevational gradients. *Journal of Experimental Biology* 206, 3139–3147.
- ALTSHULER, D. L., DUDLEY, R. & MCGUIRE, J. A. (2004). Resolution of a paradox: hummingbird flight at high elevation does not come without a cost. *Proceedings of the National Academy of Sciences* **101**, 17731–17736.
- ANDERSON, B. & JOHNSON, S. D. (2008). The geographical mosaic of coevolution in a plant–pollinator mutualism. *Evolution* 62, 220–225.
- ARAUJO, A. C., GONZÁLEZ, A. M. M., SANDEL, B., MARUYAMA, P. K., FISCHER, E., VIZENTIN-BUGONI, J., DE ARAÚJO, F. P., COELHO, A. G., FARIA, R. R., KOHLER, G., LAS-CASAS, F. M. G., LOPES, A. V., MACHADO, A. O., MACHADO, C. G., MACHADO, I. C., et al. (2018). Spatial distance and climate determine modularity in a cross-biomes plant-hummingbird interaction network in Brazil. *Journal of Biogeography* **45**, 1846–1858.
- ARAUJO, A. C. & SAZIMA, M. (2003). The assemblage of flowers visited by hummingbirds in the "capões" of Southern Pantanal, Mato Grosso do Sul, Brazil. *Flora - Morphology, Distribution, Functional Ecology of Plants* **198**, 427–435.
- ARIZMENDI, M. C. & ORNELAS, J. F. (1990). Hummingbirds and their floral resources in a tropical dry forest in Mexico. *Biotropica* 22, 172–180.
- ARMBRUSTER, W. S. (2017). The specialization continuum in pollination systems: diversity of concepts and implications for ecology, evolution and conservation. *Functional Ecology* **31**, 88–100.
- BAKER, H. G. (1975). Sugar concentrations in nectars from hummingbird flowers. Biotropica 7, 37–41.
- BAKER, H. G. & BAKER, I. (1973). Amino-acids in nectar and their evolutionary significance. *Nature* 241, 543–545.
- BAKER, H. G. & BAKER, I. (1982). Chemical constituents of nectar in relation to pollination mechanisms and phylogeny. In *Biochemical Aspects of Evolutionary Biology* (ed. M. H. NITECKI), pp. 131–171. University of Chicago Press, Chicago.
- BAKER, H. G. & BAKER, I. (1983). Floral nectar sugar constituents in relation to pollinator type. In *Handbook of Experimental Pollination Biology* (eds C. E. JONES and R. J. LITTLE), pp. 117–141. Van Nostrand Reinhold, New York.

- BAKER, H. G., BAKER, I. & HODGES, S. A. (1998). Sugar composition of nectars and fruits consumed by birds and bats in the tropics and subtropics. *Biotropica* 30, 559–586.
- BALLANTYNE, G., BALDOCK, K. C. R., RENDELL, L. & WILLMER, P. G. (2017). Pollinator importance networks illustrate the crucial value of bees in a highly speciose plant community. *Scientific Reports* 7, 8389.
- BALLANTYNE, G., BALDOCK, K. C. R. & WILLMER, P. G. (2015). Constructing more informative plant–pollinator networks: visitation and pollen deposition networks in a heathland plant community. *Proceedings of the Royal Society B: Biological Sciences* 282, 20151130.
- BALTOSSER, W. H. (1986). Nesting success and productivity of hummingbirds in southwestern New Mexico and southeastern Arizona. *The Wilson Bulletin* 98, 353–367.
- BARLOW, J., MESTRE, L. A., GARDNER, T. A. & PERES, C. A. (2007). The value of primary, secondary and plantation forests for Amazonian birds. *Biological Conservation* 136, 212–231.
- BARNETT, C. A., SUZUKI, T. N., SAKALUK, S. K. & THOMPSON, C. F. (2015). Massbased condition measures and their relationship with fitness: in what condition is condition? *Journal of Zoology* 296, 1–5.
- BASCOMPTE, J. & JORDANO, P. (2007). Plant-animal mutualistic networks: the architecture of biodiversity. Annual Review of Ecology, Evolution, and Systematics 38, 567–593.
- BASCOMPTE, J., JORDANO, P., MELIÁN, C. J. & OLESEN, J. M. (2003). The nested assembly of plant–animal mutualistic networks. *Proceedings of the National Academy of Sciences* 100, 9383–9387.
- BASSETT, F. & CUBIE, D. (2009). Wintering hummingbirds in Alabama and Florida: species diversity, sex and age ratios, and site fidelity. *Journal of Field Omithology* 80, 154–162.
- BASTOLLA, U., FORTUNA, M. A., PASCUAL-GARCÍA, A., FERRERA, A., LUQUE, B. & BASCOMPTE, J. (2009). The architecture of mutualistic networks minimizes competition and increases biodiversity. *Nature* **458**, 1018–1020.
- BECKER, C. D., LOUGHIN, T. M., ASTUDILLO-SÁNCHEZ, E., AGREDA, A. E. & WETHINGTON, S. M. (2021). Flower abundance and defendability at two massblooming understory plants structure nectar-feeding bird guilds in garúa forest of western Ecuador. *The Wilson Journal of Ornithology* **132**, 522–536.
- BENADI, G., HOVESTADT, T., POETHKE, H. J. & BLÜTHGEN, N. (2014). Specialization and phenological synchrony of plant–pollinator interactions along an altitudinal gradient. *Journal of Animal Ecology* 83, 639–650.
- BENHAM, P. M. & WITT, C. C. (2016). The dual role of Andean topography in primary divergence: functional and neutral variation among populations of the hummingbird, *Metallura tyrianthina. BMC Evolutionary Biology* 16, 22.
- BENKMAN, C. W. (1999). The selection mosaic and diversifying coevolution between crossbills and lodgepole pine. *The American Naturalist* 153, S75–S91.
- \*BENNETT, P. M. & OWENS, I. P. F. (1997). Variation in extinction risk among birds: chance or evolutionary predisposition? *Proceedings of the Royal Society of London. Series B: Biological Sciences* 264, 401–408.
- BETTS, M. G., HADLEY, A. S. & KRESS, W. J. (2015). Pollinator recognition by a keystone tropical plant. *Proceedings of the National Academy of Sciences* **112**, 3433–3438.
- BETTS, M. G., WOLF, C., RIPPLE, W. J., PHALAN, B., MILLERS, K. A., DUARTE, A., BUTCHART, S. H. M. & LEVI, T. (2017). Global forest loss disproportionately erodes biodiversity in intact landscapes. *Nature* 547, 441–444.

BIRDLIFE INTERNATIONAL (2020). IUCN Red List for birds.

- BIRDLIFE INTERNATIONAL AND HANDBOOK OF THE BIRDS OF THE WORLD (2019). Bird species distribution maps of the world. Version 2019.1.
- \*BIRDLIFE INTERNATIONAL AND NATURESERVE (2012). Bird species distribution maps of the world. Version 2.0.
- \*BIRDLIFE INTERNATIONAL AND NATURESERVE (2015). Bird species distribution maps of the world. Version 5.0.
- BLAKE, J. G. & LOISELLE, B. A. (2001). Bird assemblages in second-growth and oldgrowth forests, Costa Rica: perspectives from mist nets and point counts. *The Auk* 118, 304–326.
- BLANCO, T. V., GALETTO, L. & MACHADO, I. C. (2013). Nectar regulation in Euphorbia tithymaloides L., a hummingbird-pollinated Euphorbiaceae. Plant Biology 15, 910–918.
- BLEIWEISS, R. (1985). Iridescent polychromatism in a female hummingbird: is it related to feeding strategies? *The Auk* 102, 701–713.
- BLEIWEISS, R. (1998). Origin of hummingbird faunas. Biological Journal of the Linnean Society 65, 77–97.
- BLEIWEISS, R. (1999). Joint effects of feeding and breeding behaviour on trophic dimorphism in hummingbirds. *Proceedings of the Royal Society B: Biological Sciences* 266, 2491–2497.
- BLÜTHGEN, N. (2010). Why network analysis is often disconnected from community ecology: a critique and an ecologist's guide. *Basic and Applied Ecology* 11, 185–195.
- BLÜTHGEN, N. & KLEIN, A. M. (2011). Functional complementarity and specialisation: the role of biodiversity in plant–pollinator interactions. *Basic and Applied Ecology* 12, 282–291.

- BLÜTHGEN, N., MENZEL, F. & BLÜTHGEN, N. (2006). Measuring specialization in species interaction networks. *BMC Ecology* 6, 9.
- BORER, E. T., HARPOLE, W. S., ADLER, P. B., LIND, E. M., ORROCK, J. L., SEABLOOM, E. W. & SMITH, M. D. (2014). Finding generality in ecology: a model for globally distributed experiments. *Methods in Ecology and Evolution* 5, 65–73.
- BORGELLA, R., SNOW, A. A. & GAVIN, T. A. (2001). Species richness and pollen loads of hummingbirds using forest fragments in southern Costa Rica. *Biotropica* 33, 90–109.
- BOTH, C., BOUWHUIS, S., LESSELLS, C. M. & VISSER, M. E. (2006). Climate change and population declines in a long-distance migratory bird. *Nature* 441, 81–83.
- BRIGGS, H. M., ANDERSON, L. M., ATALLA, L. M., DELVA, A. M., DOBBS, E. K. & BROSI, B. J. (2016). Heterospecific pollen deposition in *Delphinium barbeyi*: linking stigmatic pollen loads to reproductive output in the field. *Annals of Botany* 117, 341–347.
- BROSI, B. J. (2016). Pollinator specialization: from the individual to the community. *New Phytologist* 210, 1190–1194.
- BROSI, B. J. & BRIGGS, H. M. (2013). Single pollinator species losses reduce floral fidelity and plant reproductive function. *Proceedings of the National Academy of Sciences* 110, 13044–13048.
- BROWN, J. H., CALDER, W. A. & KODRIC-BROWN, A. (1978). Correlates and consequences of body size in nectar-feeding birds. *Integrative and Comparative Biology* 18, 687–738.
- BROWN, M., DOWNS, C. T. & JOHNSON, S. D. (2008). Sugar preferences of nectar feeding birds – a comparison of experimental techniques. *Journal of Avian Biology* 39, 479–483.
- BRUMMITT, N. A., BACHMAN, S. P., GRIFFITHS-LEE, J., LUTZ, M., MOAT, J. F., FARJON, A., DONALDSON, J. S., HILTON-TAYLOR, C., MEAGHER, T. R., ALBUQUERQUE, S., ALETRARI, E., ANDREWS, A. K., ATCHISON, G., BALOCH, E., BARLOZZINI, B., et al. (2015). Green plants in the red: a baseline global assessment for the IUCN Sampled Red List Index for plants. *PLoS One* 10, e0135152.
- \*BUCKLEY, S. & NABHAN, G. P. (2016). Food chain restoration for pollinators: regional habitat recovery strategies involving protected areas of the southwest. *Natural Areas Journal* 36, 489–497.
- \*BUENO, A. S., DANTAS, S. M., HENRIQUES, L. M. P. & PERES, C. A. (2018). Ecological traits modulate bird species responses to forest fragmentation in an Amazonian anthropogenic archipelago. *Diversity and Distributions* 24, 387–402.
- BUERMANN, W., CHAVES, J. A., DUDLEY, R., MCGUIRE, J. A., SMITH, T. B. & ALTSHULER, D. L. (2011). Projected changes in elevational distribution and flight performance of montane Neotropical hummingbirds in response to climate change. *Global Change Biology* 17, 1671–1680.
- CALDER, W. A. & (2004). Rufous and broad-tailed hummingbirds. In Conserving Migratory Pollinators and Nectar Corridors in Western North America, (ed. NABHAN, G. P.), pp. 59–79. The University of Arizona Press, Tucson.
- CAMPBELL, D. R. (1989). Measurements of selection in a hermaphroditic plant: variation in male and female pollination success. *Evolution* 43, 318–334.
- CAMPBELL, D. R. (1991). Comparing pollen dispersal and gene flow in a natural population. *Evolution* 45, 1965–1968.
- CAMPBELL, D. R. (1996). Evolution of floral traits in a hermaphroditic plant: field measurements of heritabilities and genetic correlations. *Evolution* 50, 1442–1453.
- CAMPBELL, D. R. & WASER, N. M. (1989). Variation in pollen flow within and among populations of *Ipomopsis aggregata*. Evolution 43, 1444–1455.
- CARPENTER, F. L. (1987). Food abundance and territoriality: to defend or not to defend? American Zoologist 27, 387–399.
- CARPENTER, F. L., HIXON, M. A., RUSSELL, R. W., PATON, D. C. & TEMELES, E. J. (1993). Interference asymmetries among age-sex classes of rufous hummingbirds during migratory stopovers. *Behavioral Ecology and Sociobiology* 33, 297–304.
- \*CARRARA, E., ARROYO-RODRÍGUEZ, V., VEGA-RIVERA, J. H., SCHONDUBE, J. E., DE FREITAS, S. M. & FAHRIG, L. (2015). Impact of landscape composition and configuration on forest specialist and generalist bird species in the fragmented Lacandona rainforest, Mexico. *Biological Conservation* 184, 117–126.
- CARUSO, C. M., MAHERALI, H. & BENSCOTER, A. M. (2012). Why are trade-offs between flower size and number infrequently detected? A test of three hypotheses. *International Journal of Plant Sciences* 173, 26–35.
- CASTELLANOS, M. C., WILSON, P. & THOMSON, J. D. (2003). Pollen transfer by hummingbirds and bumblebees, and the divergence of pollination modes in *Penstemon. Evolution* 57, 2742–2752.
- CASTILLA, A. R., POPE, N. S., O'CONNELL, M., RODRIGUEZ, M. F., TREVIÑO, L., SANTOS, A. & JHA, S. (2017). Adding landscape genetics and individual traits to the ecosystem function paradigm reveals the importance of species functional breadth. *Proceedings of the National Academy of Sciences* **114**, 12761–12766.
- CÉSPEDES, L. N., PAVAN, L. I., HAZLEHURST, J. A. & JANKOWSKI, J. E. (2019). The behavior and diet of the Shining Sunbeam (Aglaeactis cupripennis): a territorial highelevation hummingbird. The Wilson Journal of Omithology 131, 24–34.

- CHAI, P. & DUDLEY, R. (1995). Limits to vertebrate locomotor energetics suggested by hummingbirds hovering in heliox. *Nature* 377, 722–725.
- CHAI, P. & DUDLEY, R. (1996). Limits to flight energetics of hummingbirds hovering in hypodense and hypoxic gas mixtures. *Journal of Experimental Biology* 199, 2285–2295.
- CHASE, V. C. & RAVEN, P. H. (1975). Evolutionary and ecological relationships between Aquilegia formosa and A. pubescens (Ranunculaceae), two perennial plants. Evolution 29, 474–486.
- CHAVES, J. A., POLLINGER, J. P., SMITH, T. B. & LEBUHN, G. (2007). The role of geography and ecology in shaping the phylogeography of the speckled hummingbird (*Adelonyia melanogenys*) in Ecuador. *Molecular Phylogenetics and Evolution* 43, 795–807.
- CHAVES, J. A. & SMITH, T. B. (2011). Evolutionary patterns of diversification in the Andean hummingbird genus Adelonyia. Molecular Phylogenetics and Evolution 60, 207–218.
- CHÁVEZ-GONZÁLEZ, E., VIZENTIN-BUGONI, J., VÁZQUEZ, D. P., MACGREGOR-FORS, I., DÁTTILO, W. & ORTIZ-PULIDO, R. (2020). Drivers of the structure of plant–hummingbird interaction networks at multiple temporal scales. *Oecologia* 193, 913–924.
- CHEN, C. C. W. & WELCH, K. C. (2014). Hummingbirds can fuel expensive hovering flight completely with either exogenous glucose or fructose. *Functional Ecology* 28, 589–600.
- COCKBURN, A. (2006). Prevalence of different modes of parental care in birds. Proceedings of the Royal Society B: Biological Sciences 273, 1375–1383.
- COLLINS, B. G. & PATON, D. C. (1989). Consequences of differences in body mass, wing length and leg morphology for nectar-feeding birds. *Australian Journal of Ecology* 14, 269–289.
- COLWELL, R. K. (1973). Competition and coexistence in a simple tropical community. *The American Naturalist* 107, 737–760.
- COLWELL, R. K. (1995). Effects of nectar consumption by the hummingbird flower mite Proctolaelaps kirmsei on nectar availability in Hamelia patens. Biotropica 27, 206–217.
- COLWELL, R. K. & FUTUYMA, D. J. (1971). On the measurement of niche breadth and overlap. *Ecology* 52, 567–576.
- CORLETT, R. T. & WESTCOTT, D. A. (2013). Will plant movements keep up with climate change? *Trends in Ecology & Evolution* 28, 482–488.
- COTTON, P. A. (1998a). Coevolution in an Amazonian hummingbird-plant community. *Ibis* 140, 639–646.
- COTTON, P. A. (1998b). Temporal partitioning of a floral resource by territorial hummingbirds. *Ibis* 140, 647–653.
- COTTON, P. A. (1998c). The hummingbird community of a lowland Amazonian rainforest. *Ibis* 140, 512–521.
- COURTER, J. R. (2017). Changes in spring arrival dates of rufous hummingbirds (Selasphorus rufus) in western North America in the past century. The Wilson Journal of Omithology 129, 535–544.
- CRAVEN, D., KNIGHT, T. M., BARTON, K. E., BIALIC-MURPHY, L. & CHASE, J. M. (2019). Dissecting macroecological and macroevolutionary patterns of forest biodiversity across the Hawaiian archipelago. *Proceedings of the National Academy of Sciences* 116, 16436–16441.
- CRONK, Q. & OJEDA, I. (2008). Bird-pollinated flowers in an evolutionary and molecular context. *Journal of Experimental Botany* 59, 715–727.
- CRUDEN, R. W. (1972). Pollinators in high-elevation ecosystems: relative effectiveness of birds and bees. *Science* 176, 1439–1440.
- CRUDEN, R. W., HERMANN-PARKER, S. M. & PETERSON, S. (1983). Patterns of nectar production and plant-pollinator coevolution. In *The Biology of Nectaries* (eds T. S. ELIAS and B. BENTLEY), pp. 80–125. Columbia University Press, New York.
- CRUDEN, R. W. & TOLEDO, V. M. (1977). Oriole pollination of *Erythrina breviflora* (Leguminosae): evidence for a polytypic view of ornithophily. *Plant Systematics and Evolution* **126**, 393–403.
- DA CRUZ, D. D., RIGHETTI DE ABREU, V. H. & VAN SLUYS, M. (2007). The effect of hummingbird flower mites on nectar availability of two sympatric *Heliconia* species in a Brazilian Atlantic Forest. *Annals of Botany* **100**, 581–588.
- CUBIE, D. (2014). Site fidelity, residency, and sex ratios of wintering ruby-throated hummingbirds (Archilochus colubris) on the southeastern U.S. Atlantic coast. The Wilson Journal of Ornithology 126, 775–778.
- DALSGAARD, B., GONZÁLEZ, A. M. M., OLESEN, J. M., OLLERTON, J., TIMMERMANN, A., ANDERSEN, L. H. & TOSSAS, A. G. (2009). Planthummingbird interactions in the West Indies: floral specialisation gradients associated with environment and hummingbird size. *Oecologia* 159, 757–766.
- DALSGAARD, B., GONZÁLEZ, A. M. M., OLESEN, J. M., TIMMERMANN, A., ANDERSEN, L. H. & OLLERTON, J. (2008). Pollination networks and functional specialization: a test using Lesser Antillean plant-hummingbird assemblages. *Oikos* 117, 789–793.
- DALSGAARD, B., KENNEDY, J. D., SIMMONS, B. I., BAQUERO, A. C., GONZÁLEZ, A. M. M., TIMMERMANN, A., MARUYAMA, P. K., MCGUIRE, J. A., OLLERTON, J., SUTHERLAND, W. J. & RAHBEK, C. (2018). Trait evolution, resource specialization and vulnerability to plant extinctions among Antillean hummingbirds. *Proceedings of the Royal Society B: Biological Sciences* 285, 20172754.

- DALSGAARD, B., MAGÅRD, E., FJELDSÅ, J., GONZÁLEZ, A. M. M., RAHBEK, C., OLESEN, J. M., OLLERTON, J., ALARCÓN, R., ARAUJO, A. C., COTTON, P. A., LARA, C., MACHADO, C. G., SAZIMA, I., SAZIMA, M., TIMMERMANN, A., et al. (2011). Specialization in plant-hummingbird networks is associated with species richness, contemporary precipitation and quaternary climate-change velocity. *PLoS One* 6, e25891.
- DALSGAARD, B., MARUYAMA, P. K., SONNE, J., HANSEN, K., ZANATA, T. B., ABRAHAMCZYK, S., ALARCÓN, R., ARAUJO, A. C., ARAÚJO, F. P., BUZATO, S., CHÁVEZ-GONZÁLEZ, E., COELHO, A. G., COTTON, P. A., DÍAZ-VALENZUELA, R., DUFKE, M. F., et al. (2021). The influence of biogeographical and evolutionary histories on morphological trait-matching and resource specialization in mutualistic hummingbird-plant networks. *Functional Ecology* 35, 1120–1133.
- DALSGAARD, B., TRØJELSGAARD, K., MARTÍN GONZÁLEZ, A. M., NOGUÉS-BRAVO, D., OLLERTON, J., PETANIDOU, T., SANDEL, B., SCHLEUNING, M., WANG, Z., RAHBEK, C., SUTHERLAND, W. J., SVENNING, J. C. & OLESEN, J. M. (2013). Historical climate-change influences modularity and nestedness of pollination networks. *Ecography* **36**, 1331–1340.
- DEHLING, D. M., JORDANO, P., SCHAEFER, H. M., BÖHNING-GAESE, K. & SCHLEUNING, M. (2016). Morphology predicts species' functional roles and their degree of specialization in plant-frugivore interactions. *Proceedings of the Royal Society* B: Biological Sciences 283, 20152444.
- \*DEL HOYO, J., ELLIOTT, A., SARGATAL, J., CHRISTIE, D. A. & DE JUANA, E. (2014). Handbook of the Birds of the World Alive. Lynx Edicions, Barcelona.
- DEVICTOR, V., CLAVEL, J., JULLIARD, R., LAVERGNE, S., MOUILLOT, D., THUILLER, W., VENAIL, P., VILLÉGER, S. & MOUQUET, N. (2010). Defining and measuring ecological specialization. *Journal of Applied Ecology* 47, 15-25.
- \*DORMANN, C. F., ELITH, J., BACHER, S., BUCHMANN, C., CARL, G., CARRÉ, G., MARQUÉZ, J. R. G., GRUBER, B., LAFOURCADE, B. & LEITÃO, P. J. (2013). Collinearity: a review of methods to deal with it and a simulation study evaluating their performance. *Ecography* 36, 27–46.
- DORMANN, C. F. & STRAUSS, R. (2014). A method for detecting modules in quantitative bipartite networks. *Methods in Ecology and Evolution* 5, 90–98.
- \*DUNNING, J. B. (2008). CRC Handbook of Avian Body Masses. 2nd, CRC Press, Boca Raton.
- DZIEDZIOCH, C., STEVENS, A.-D. & GOTTSBERGER, G. (2003). The hummingbird plant community of a tropical montane rain forest in southern Ecuador. *Plant Biology* 5, 331–337.
- EBERHARD, J. R. & EWALD, P. W. (1994). Food availability, intrusion pressure and territory size: an experimental study of Anna's hummingbirds (Calypte anna). *Behavioral Ecology and Sociobiology* **34**, 11–18.
- EKLÖF, A., JACOB, U., KOPP, J., BOSCH, J., CASTRO-URGAL, R., CHACOFF, N. P., DALSGAARD, B., DE SASSI, C., GALETTI, M., GUIMARÃES, P. R., LOMÁSCOLO, S. B., GONZÁLEZ, A. M. M., PIZO, M. A., RADER, R., RODRIGO, A., et al. (2013). The dimensionality of ecological networks. *Ecology Letters* 16, 577–583.
- \*ELLIS-SOTO, D., MEROW, C., AMATULLI, G., PARRA, J. L. & JETZ, W. (2021). Continental-scale 1 km hummingbird diversity derived from fusing point records with lateral and elevational expert information. *Ecography* **44**, 640–652.
- ENGLISH, S. G., BISHOP, C. A., WILSON, S. & SMITH, A. C. (2021). Current contrasting population trends among North American hummingbirds. *Scientific Reports* 11, 18369.
- EWALD, P. W. & CARPENTER, F. L. (1978). Territorial responses to energy manipulations in the Anna hummingbird. Oecologia 31, 277–292.
- FAEGRI, K. & VAN DER PIJL, L. (1979). Principles of Pollination Ecology, Third Edition . Pergamon Press, Oxford.
- FEINSINGER, P. (1976). Organization of a tropical guild of nectarivorous birds. Ecological Monographs 46, 257–291.
- FEINSINGER, P. (1983). Coevolution and pollination. In *Coevolution* (eds D. FUTUYAMA and M. SLATKIN), pp. 282–310. Sinauer, Sunderland.
- FEINSINGER, P., BUSBY, W. H., MURRAY, K. G., BEACH, J. H., POUNDS, W. Z. & LINHART, Y. B. (1988). Mixed support for spatial heterogeneity in species interactions: hummingbirds in a tropical disturbance mosaic. *The American Naturalist* 131, 33–57.
- FEINSINGER, P. & COLWELL, R. K. (1978). Community organization among Neotropical nectar-feeding birds. American Zoologist 18, 779–795.
- FEINSINGER, P., MURRAY, K., KINSMAN, S. & BUSBY, W. (1986). Floral neighborhood and pollination success in four hummingbird-pollinated cloud forest plant-species. *Ecology* 67, 449–464.
- FEINSINGER, P. & SWARM, L. A. (1982). 'Ecological release', seasonal variation in food supply, and the hummingbird *Amazilia tobaci* on Trinidad and Tobago. *Ecology* 63, 1574–1587.
- FEINSINGER, P., TIEBOUT, H. M. & YOUNG, B. E. (1991). Do tropical bird-pollinated plants exhibit density-dependent interactions? Field experiments. *Ecology* 72, 1953–1963.

- FENSTER, C. B., ARMBRUSTER, W. S., WILSON, P., DUDASH, M. R. & THOMSON, J. D. (2004). Pollination syndromes and floral specialization. Annual Review of Ecology, Evolution, and Systematics 35, 375–403.
- FEO, T. J., MUSSER, J. M., BERV, J. & CLARK, C. J. (2015). Divergence in morphology, calls, song, mechanical sounds, and genetics supports species status for the Inaguan hummingbird (Trochilidae: *Calliphlox "evelynae" lynua*). *The Auk* 132, 248–264.
- FIERRO-CALDERÓN, K. & MARTIN, T. E. (2007). Reproductive biology of the violetchested hummingbird in Venezuela and comparisons with other tropical and temperate hummingbirds. *The Condor* 109, 680–685.
- FLEMING, P. A., BAKKEN, B. H., LOTZ, C. N. & NICOLSON, S. W. (2004). Concentration and temperature effects on sugar intake and preferences in a sunbird and a hummingbird. *Functional Ecology* 18, 223–232.
- FLEMING, P. A., MOORE, T. L., FLEMING, P. A. & MOORE, T. L. (2012). Do experimental methods affect estimates of pollen digestion by birds? *Australian Journal of Zoology* 59, 407–415.
- FLEMING, P. A., XIE, S., NAPIER, K., MCWHORTER, T. J. & NICOLSON, S. W. (2008). Nectar concentration affects sugar preferences in two Australian honeyeaters and a lorikeet. *Functional Ecology* 22, 599–605.
- FONSECA, L. C. N., RECH, A. R., BERGAMO, P. J., GONÇALVES-ESTEVES, V. & SAZIMA, M. (2016). Heterospecific pollen deposition among plants sharing hummingbird pollinators in the Brazilian Atlantic Forest. *Rodriguésia* 67, 335–345.
- FRÜND, J., DORMANN, C. F., HOLZSCHUH, A. & TSCHARNTKE, T. (2013). Bee diversity effects on pollination depend on functional complementarity and niche shifts. *Ecology* 94, 2042–2054.
- FUMERO-CABÁN, J. J. & MELÉNDEZ-ACKERMAN, E. J. (2007). Relative pollination effectiveness of floral visitors of *Pitcaimia angustifolia* (Bromeliaceae). *American Journal* of Botany 94, 419–424.
- FUTUYMA, D. J. & MORENO, G. (1988). The evolution of ecological specialization. Annual Review of Ecology and Systematics 19, 207–233.
- GALETTO, L. & BERNARDELLO, G. (2004). Floral nectaries, nectar production dynamics and chemical composition in six *Ipomoea* species (Convolvulaceae) in relation to pollinators. *Annals of Botany* 94, 269–280.
- GALLAGHER, M. K. & CAMPBELL, D. R. (2017). Shifts in water availability mediate plant–pollinator interactions. New Phytologist 215, 792–802.
- GANNON, D. G., KORMANN, U. G., HADLEY, A. S., BETTS, M. G. & JONES, F. A. (2018). The "jack-in-the-box" stamens of *Heliconia wagneriana* (Heliconiaceae). *Ecology* **99**, 488–490.
- GARCÍA, D. (2016). Birds in ecological networks: insights from bird-plant mutualistic interactions. Ardeola 63, 151–180.
- GASS, C. L., ANGEHR, G. & CENTA, J. (1976). Regulation of food supply by feeding territoriality in the rufous hummingbird. *Canadian Journal of Coology* **54**, 2046–2054.
- GASTON, K. J. (2000). Global patterns in biodiversity. *Nature* 405, 220–227.
  \*GEHLENBORG, N. (2019). UpSetR: a more scalable alternative to Venn and Euler diagrams for visualizing intersecting sets.
- GÉLVEZ-ZÚÑIGA, I., TEIXIDO, A. L., NEVES, A. C. O. & FERNANDES, G. W. (2018). Floral antagonists counteract pollinator-mediated selection on attractiveness traits in the hummingbird-pollinated *Collaea cipoensis* (Fabaceae). *Biotropica* 50, 797–804.
- GENTRY, A. H. (1982). Patterns of Neotropical plant species diversity. In *Evolutionary Biology* (eds M. K. HECHT, B. WALLACE and G. T. PRANCE), pp. 1–84. Springer, Boston.
- GESLIN, B., GAUZENS, B., THÉBAULT, E. & DAJOZ, I. (2013). Plant pollinator networks along a gradient of urbanisation. *PLoS One* 8, e63421.
- GHAZOUL, J. (2005). Pollen and seed dispersal among dispersed plants. *Biological Reviews* 80, 413-443.
- GIVNISH, T. J., BARFUSS, M. H. J., EE, B. V., RIINA, R., SCHULTE, K., HORRES, R., GONSISKA, P. A., JABAILY, R. S., CRAYN, D. M., SMITH, J. A. C., WINTER, K., BROWN, G. K., EVANS, T. M., HOLST, B. K., LUTHER, H., et al. (2014). Adaptive radiation, correlated and contingent evolution, and net species diversification in Bromeliaceae. *Molecular Phylogenetics and Evolution* **71**, 55–78.
- GIVOT, R., O'CONNELL, K., HADLEY, A. S. & BETTS, M. G. (2015). Hummingbird citizen science. Science Teacher 82, 25–33.
- GLEFFE, J. D., COLLAZO, J. A., GROOM, M. J. & MIRANDA-CASTRO, L. (2006). Avian reproduction and the conservation value of shaded coffee plantations. *Omitologia Neotropical* 17, 271–282.
- GOMULKIEWICZ, R., DROWN, D. M., DYBDAHL, M. F., GODSOE, W., NUISMER, S. L., PEPIN, K. M., RIDENHOUR, B. J., SMITH, C. I. & YODER, J. B. (2007). Dos and don'ts of testing the geographic mosaic theory of coevolution. *Heredity* **98**, 249–258.
- GONZALEZ, O. & LOISELLE, B. A. (2016). Species interactions in an Andean birdflowering plant network: phenology is more important than abundance or morphology. *Peerj* 4, e2789.
- GONZÁLEZ-GÓMEZ, P. L. & ESTADES, C. F. (2009). Is natural selection promoting sexual dimorphism in the green-backed firecrown hummingbird (*Sephanoides* sephaniodes)? *Journal of Ornithology* 150, 351–356.

- GOWDA, V. & KRESS, W. J. (2013). A geographic mosaic of plant pollinator interactions in the eastern Caribbean islands. *Biotropica* 45, 224–235.
- GOWDA, V., TEMELES, E. J. & KRESS, W. J. (2012). Territorial fidelity to nectar sources by purple-throated caribs, *Eulampis jugularis*. The Wilson Journal of Ornithology 124, 81–86.
- GRABAS, G. & LAVERTY, T. (1999). The effect of purple loosestrife (*Lythrum salicaria* L.; Lythraceae) on the pollination and reproductive success of sympatric co-flowering wetland plants. *Écoscience* 6, 230–242.
- GRAHAM, C. H., PARRA, J. L., TINOCO, B. A., STILES, F. G. & MCGUIRE, J. A. (2012). Untangling the influence of ecological and evolutionary factors on trait variation across hummingbird assemblages. *Ecology* **93**, S99–S111.
- GRAHAM, C. H., SUPP, S. R., POWERS, D. R., BECK, P., LIM, M. C. W., SHANKAR, A., CORMIER, T., GOETZ, S. & WETHINGTON, S. M. (2016). Winter conditions influence biological responses of migrating hummingbirds. *Ecosphere* 7, e01470.
- GRAHAM, L. J., WEINSTEIN, B. G., SUPP, S. R. & GRAHAM, C. H. (2017). Future geographic patterns of novel and disappearing assemblages across three dimensions of diversity: a case study with Ecuadorian hummingbirds. *Diversity and Distributions* 23, 944–954.
- GREIG, E. I., WOOD, E. M. & BONTER, D. N. (2017). Winter range expansion of a hummingbird is associated with urbanization and supplementary feeding. *Proceedings of the Royal Society B: Biological Sciences* 284, 20170256.
- GUTIÉRREZ ILLÁN, J., THOMAS, C. D., JONES, J. A., WONG, W. K., SHIRLEY, S. M. & BETTS, M. G. (2014). Precipitation and winter temperature predict long-term rangescale abundance changes in Western North American birds. *Global Change Biology* 20, 3351–3364.
- HADLEY, A. S. & BETTS, M. G. (2009). Tropical deforestation alters hummingbird movement patterns. *Biology Letters* 5, 207–210.
- HADLEY, A. S., FREY, S. J., ROBINSON, W. D., KRESS, W. J. & BETTS, M. G. (2014). Tropical forest fragmentation limits pollination of a keystone understory herb. *Ecology* 95, 2202–2212.
- HADLEY, A. S., FREY, S. J. K., ROBINSON, W. D. & BETTS, M. G. (2018). Forest fragmentation and loss reduce richness, availability, and specialization in tropical hummingbird communities. *Biotropica* 50, 74–83.
- HAINSWORTH, R. & WOLF, L. L. (1972). Energetics of nectar extraction in a small, high altitude, tropical hummingbird, *Selasphorus flammula*. *Journal of Comparative Physiology* 80, 377–387.
- HARDER, L. D. & CRUZAN, M. B. (1990). An evaluation of the physiological and evolutionary influences of inflorescence size and flower depth on nectar production. *Functional Ecology* 4, 559–572.
- HAZLEHURST, J. A. & KARUBIAN, J. O. (2018). Impacts of nectar robbing on the foraging ecology of a territorial hummingbird. *Behavioural Processes* 149, 27–34.
- HEINDL, M. & SCHUCHMANN, K. L. (1998). Biogeography, geographical variation and taxonomy of the Andean hummingbird genus *Metallura* GOULD, 1847. *Journal für Ornithologie* 139, 425–473.
- HILLERISLAMBERS, J., HARSCH, M. A., ETTINGER, A. K., FORD, K. R. & THEOBALD, E. J. (2013). How will biotic interactions influence climate changeinduced range shifts? Annals of the New York Academy of Sciences 1297, 112–125.
- HINKELMANN, C. (1996). Systematics and geographic variation in long-tailed hermit hummingbirds, the *Phaethornis superciliosus-malaris-longirostris* species group (Trochilidae), with notes on their biogeography. *Ornitologia Neotropical* 7, 119–148.
- \*HINKELMANN, C. & SCHUCHMANN, K. L. (1997). Phylogeny of the hermit hummingbirds (Trochilidae: Phaethornithinae). Studies on Neotropical Fauna and Environment 32, 142–163.
- HIXON, M. A., CARPENTER, F. L. & PATON, D. C. (1983). Territory area, flower density, and time budgeting in hummingbirds: an experimental and theoretical analysis. *The American Naturalist* **122**, 366–391.
- \*Ho, L. S. T. & ANÉ, C. (2014). A linear-time algorithm for Gaussian and non-Gaussian trait evolution models. Systematic Biology 63, 397–408.
- HOEGH-GULDBERG, O., JACOB, D., TAYLOR, M., BINDI, M., BROWN, S., CAMILLONI, I., DIEDHIOU, A., DJALANTE, R., EBI, K., ENGELBRECHT, F., GUIOT, J., HIJIOKA, Y., MEHROTRA, S., PAYNE, A., SENEVIRATNE, S. I., et al. (2018). Impacts of 1.5°C global warming on natural and human systems. In *Global* Warming of 1.5°C An IPCC Special Report on the Impacts of Global Warming of 1.5°C above Pre-Industrial Levels and Related Global Greenhouse Gas Emission Pathways, in the Context of Strengthening the Global Response to the Threat of Climate Change, Sustainable Development, and Efforts to Eradicate Poverty [V. MASSON-DELMOTTE, P. ZHAI, H. O. PORTNER, D. ROBERTS, J. SKEA, P. R. SHUKLA, A. PIRANI, W. MOUFOUMA-OKIA, C. PÉAN, R. PIDCOCK, S. CONNORS, J. B. R. MATTHEWS, Y. CHEN, X. ZHOU, M. I. GOMIS, E. LONNOY, T. MAYCOCK, M. TIGNOR, and T. WATERFIELD (eds.)]. In Press.
- HOWELL, S. N. G. & GARDALI, T. (2003). Phenology, sex ratios, and population trends of *Selasphorus* hummingbirds in central coastal California. *Journal of Field Ornithology* 74, 17–25.
- IRWIN, R. E. (2000). Hummingbird avoidance of nectar-robbed plants: spatial location or visual cues. *Oikos* 91, 499–506.

- IUCN (2012). IUCN Red List Categories and Criteria, Version 3.1, Second Edition. Gland: IUCN.
- IUCN (2020a). The International Union for Conservation of Nature (IUCN) Red List of Threatened Species. Version 2019-3. Electronic file available at http://www. iucnredlist.org. Accessed 5.2.2020.
- IUCN (2020b). The International Union for Conservation of Nature (IUCN) Red List of Threatened Species. Version 2020-2. Electronic file available at http://www. iucnredlist.org. Accessed 24.7.2020.
- \*IUCN RED LIST TECHNICAL WORKING GROUP (2019). Mapping standards and data quality for IUCN Red List spatial data. Version 1.18. Electronic file available at https://www.iucnredlist.org/resources/mappingstandards. Accessed December 17, 2021.
- \*IVES, A. R. & GARLAND, T. (2010). Phylogenetic logistic regression for binary dependent variables. Systematic Biology 59, 9–26.
- JACKSON, E.R. (2017). Does the matrix matter? Using radio frequency identification (RFID) technology to examine hummingbird movements in fragmented tropical landscapes. Master's thesis, Oregon State University.
- JANKOWSKI, J. E., LONDOÑO, G. A., ROBINSON, S. K. & CHAPPELL, M. A. (2013). Exploring the role of physiology and biotic interactions in determining elevational ranges of tropical animals. *Ecography* 36, 1–12.
- JANZEN, D. H. (1980). When is it coevolution? Evolution 34, 611-612.
- \*JENKINS, C. N., PIMM, S. L. & JOPPA, L. N. (2013). Global patterns of terrestrial vertebrate diversity and conservation. *Proceedings of the National Academy of Sciences* 110, E2602–E2610.
- \*JETZ, W., THOMAS, G. H., JOY, J. B., HARTMANN, K. & MOOERS, A. O. (2012). The global diversity of birds in space and time. *Nature* **491**, 444–448.
- JOHNSGARD, P. A. (1997). The Hummingbirds of North America, Second Edition . Smithsonian Institution Press, Washington.
- JOHNSON, S. D. & NICOLSON, S. W. (2008). Evolutionary associations between nectar properties and specificity in bird pollination systems. *Biology Letters* 4, 49–52.
- JORDANO, P. (1987). Patterns of mutualistic interactions in pollination and seed dispersal: connectance, dependence asymmetries, and coevolution. *The American Naturalist* **129**, 657–677.
- JUNKER, R. R., BLÜTHGEN, N., BREHM, T., BINKENSTEIN, J., PAULUS, J., SCHAEFER, H. M. & STANG, M. (2013). Specialization on traits as basis for the niche-breadth of flower visitors and as structuring mechanism of ecological networks. *Functional Ecology* 27, 329–341.
- JUSTINO, D. G., MARUYAMA, P. K. & OLIVEIRA, P. E. (2012). Floral resource availability and hummingbird territorial behaviour on a Neotropical savanna shrub. *Journal of Omithology* 153, 189–197.
- KACZOROWSKI, R. L., GARDENER, M. C. & HOLTSFORD, T. P. (2005). Nectar traits in *Nicotiana* section Alatae (Solanaceae) in relation to floral traits, pollinators, and mating system. *American Journal of Bolany* 92, 1270–1283.
- KAISER-BUNBURY, C. N., MUFF, S., MEMMOTT, J., MÜLLER, C. B. & CAFLISCH, A. (2010). The robustness of pollination networks to the loss of species and interactions: a quantitative approach incorporating pollinator behaviour. *Ecology Letters* **13**, 442–452.
- KAY, K. M., REEVES, P. A., OLMSTEAD, R. G. & SCHEMSKE, D. W. (2005). Rapid speciation and the evolution of hummingbird pollination in neotropical *Costus* subgenus *Costus* (Costaceae): evidence from nrDNA ITS and ETS sequences. *American Journal of Botany* 92, 1899–1910.
- KEARNS, C. A., INOUYE, D. W. & WASER, N. M. (1998). Endangered mutualisms: the conservation of plant-pollinator interactions. *Annual Review of Ecology and Systematics* 29, 83–112.
- \*KERR, J. T. & CURRIE, D. J. (1995). Effects of human activity on global extinction risk. Conservation Biology 9, 1528–1538.
- KING, C., BALLANTYNE, G. & WILLMER, P. G. (2013). Why flower visitation is a poor proxy for pollination: measuring single-visit pollen deposition, with implications for pollination networks and conservation. *Methods in Ecology and Evolution* 4, 811–818.
- KLIMOV, P. B., MIRONOV, S. V. & OCONNOR, B. M. (2017). Detecting ancient codispersals and host shifts by double dating of host and parasite phylogenies: application in proctophyllodid feather mites associated with passerine birds. *Evolution* 71, 2381–2397.
- KNIGHT, T. M., ASHMAN, T.-L., BENNETT, J. M., BURNS, J. H., PASSONNEAU, S. & STEETS, J. A. (2018). Reflections on, and visions for, the changing field of pollination ecology. *Ecology Letters* 21, 1282–1295.
- KODRIC-BROWN, A. & BROWN, J. H. (1978). Influence of economics, interspecific competition, and sexual dimorphism on territoriality of migrant rufous hummingbirds. *Ecology* 59, 285–296.
- KODRIC-BROWN, A., BROWN, J. H., BYERS, G. S. & GORI, D. F. (1984). Organization of a tropical island community of hummingbirds and flowers. *Ecology* 65, 1358–1368.
- KORMANN, U., SCHERBER, C., TSCHARNTKE, T., KLEIN, N., LARBIG, M., VALENTE, J. J., HADLEY, A. S. & BETTS, M. G. (2016). Corridors restore animalmediated pollination in fragmented tropical forest landscapes. *Proceedings of the Royal Society B: Biological Sciences* 283, 20152347.

- KOSSIN, J. P., HALL, T., KNUTSON, T., KUNKEL, K. E., TRAPP, R. J., WALISER, D. E. & WEHNER, M. F. (2017). Extreme storms. In *Climate Science Special Report: Fourth National Climate Assessment, Volume I* (eds D. J. WUEBELES, D. W. FAHEY, K. A. HIBBARD, D. J. DOKKEN, B. C. STEWART and T. K. MAYCOCK), pp. 257–276. U.S. Global Change Research Program, Washington.
- KOTLIAR, N. B., KENNEDY, P. L. & FERREE, K. (2007). Avifaunal responses to fire in southwestern montane forests along a burn severity gradient. *Ecological Applications* 17, 491–507.
- KRAUSS, S. L., PHILLIPS, R. D., KARRON, J. D., JOHNSON, S. D., ROBERTS, D. G. & HOPPER, S. D. (2017). Novel consequences of bird pollination for plant mating. *Trends in Plant Science* 22, 395–410.
- KRÖMER, T., KESSLER, M., LOHAUS, G. & SCHMIDT-LEBUHN, A. N. (2008). Nectar sugar composition and concentration in relation to pollination syndromes in Bromeliaceae. *Plant Biology* 10, 502–511.
- LACK, D. (1973). The numbers of species of hummingbirds in the West Indies. *Evolution* 27, 326–337.
- LAGOMARSINO, L. P., CONDAMINE, F. L., ANTONELLI, A., MULCH, A. & DAVIS, C. C. (2016). The abiotic and biotic drivers of rapid diversification in Andean bellflowers (Campanulaceae). *New Phytologist* **210**, 1430–1442.
- LANGE, R. S. & SCOTT, P. E. (1999). Hummingbird and bee pollination of Penstenon pseudospectabilis. The Journal of the Torrey Botanical Society 126, 99–106.
- LARA, C. & ORNELAS, J. F. (2001). Nectar 'theft' by hummingbird flower mites and its consequences for seed set in *Moussonia deppeana*. Functional Ecology 15, 78–84.
- \*LEE, T. M. & JETZ, W. (2011). Unravelling the structure of species extinction risk for predictive conservation science. *Proceedings of the Royal Society B: Biological Sciences* 278, 1329–1338.
- LEFEBVRE, L., READER, S. M. & SOL, D. (2004). Brains, innovations and evolution in birds and primates. *Brain, Behavior and Evolution* 63, 233–246.
- LEHMANN, L. J., MARUYAMA, P. K., BERGAMO, P. J., MAGLIANESI, M. A., RAHBEK, C. & DALSGAARD, B. (2019). Relative effectiveness of insects versus hummingbirds as pollinators of Rubiaceae plants across elevation in Dominica, Caribbean. *Plant Biology* 21, 738–744.
- LINDBERG, A. B. & OLESEN, J. M. (2001). The fragility of extreme specialization: Passiflora mixta and its pollinating hummingbird Ensifera ensifera. Journal of Tropical Ecology 17, 323–329.
- LINHART, Y. B. (1973). Ecological and behavioral determinants of pollen dispersal in hummingbird-pollinated *Heliconia*. The American Naturalist 107, 511–523.
- LINHART, Y. B., BUSBY, W. H., BEACH, J. H. & FEINSINGER, P. (1987). Forager behavior, pollen dispersal, and inbreeding in two species of hummingbirdpollinated plants. *Evolution* 41, 679–682.
- LINHART, Y. B. & FEINSINGER, P. (1980). Plant-hummingbird interactions: effects of island size and degree of specialization on pollination. *Journal of Ecology* **68**, 745–760.
- MACLEAN, I. M. D. & WILSON, R. J. (2011). Recent ecological responses to climate change support predictions of high extinction risk. *Proceedings of the National Academy* of Sciences 108, 12337–12342.
- MAGALHÃES, A. F. P., MARUYAMA, P. K., TAVARES, L. A. F. & MARTINS, R. L. (2018). The relative importance of hummingbirds as pollinators in two bromeliads with contrasting floral specializations and breeding systems. *Botanical Journal of the Linnean Society* 188, 316–326.
- MAGLIANESI, M. A., BLÜTHGEN, N., BÖHNING-GAESE, K. & SCHLEUNING, M. (2014). Morphological traits determine specialization and resource use in plant– hummingbird networks in the neotropics. *Ecology* 95, 3325–3334.
- MAGLIANESI, M. A., BLÜTHGEN, N., BÖHNING-GAESE, K. & SCHLEUNING, M. (2015a). Functional structure and specialization in three tropical plant– hummingbird interaction networks across an elevational gradient in Costa Rica. *Ecography* 38, 1119–1128.
- MAGLIANESI, M. A., BÖHNING-GAESE, K. & SCHLEUNING, M. (2015b). Different foraging preferences of hummingbirds on artificial and natural flowers reveal mechanisms structuring plant–pollinator interactions. *Journal of Animal Ecology* 84, 655–664.
- MAGLIANESI, M. A., HANSON, P., BRENES, E., BENADI, G., SCHLEUNING, M. & DALSGAARD, B. (2020). High levels of phenological asynchrony between specialized pollinators and plants with short flowering phases. *Ecology* **101**, e03162.
- \*MANNE, L. L. & PIMM, S. L. (2001). Beyond eight forms of rarity: which species are threatened and which will be next? *Animal Conservation* 4, 221–229.
- MARINI, M. A., BARBET-MASSIN, M., LOPES, L. E. & JIGUET, F. (2009). Predicted climate-driven bird distribution changes and forecasted conservation conflicts in a Neotropical savanna. *Conservation Biology* 23, 1558–1567.
- MARTÍN GONZÁLEZ, A. M., DALSGAARD, B., NOGUÉS-BRAVO, D., GRAHAM, C. H., SCHLEUNING, M., MARUYAMA, P. K., ABRAHAMCZYK, S., ALARCÓN, R., ARAUJO, A. C., ARAÚJO, F. P., DE AZEVEDO, S. M., BAQUERO, A. C., COTTON, P. A., INGVERSEN, T. T., KOHLER, G., et al. (2015). The macroecology of phylogenetically structured hummingbird-plant networks. *Global Ecology and Biogeography* 24, 1212–1224.
- MARTÍNEZ DEL RIO, C. (1990). Sugar preferences in hummingbirds: the influence of subtle chemical differences on food choice. *The Condor* 92, 1022–1030.

- MARTÍNEZ DEL RIO, C. (1994). Nutritional ecology of fruit-eating and flower-visiting birds and bats. In *The Digestive System in Mammals: Food Form and Function* (eds D. J. CHIVERS and P. LANGER), pp. 103–127. Cambridge University Press, Cambridge.
- MARTÍNEZ DEL RIO, C., BAKER, H. G. & BAKER, I. (1992). Ecological and evolutionary implications of digestive processes: bird preferences and the sugar constituents of floral nectar and fruit pulp. *Experientia* **48**, 544–551.
- MARUYAMA, P. K., BONIZÁRIO, C., MARCON, A. P., D'ANGELO, G., DA SILVA, M. M., DA SILVA NETO, E. N., OLIVEIRA, P. E., SAZIMA, I., SAZIMA, M., VIZENTIN-BUGONI, J., DOS ANJOS, L., RUI, A. M. & MARÇAL JÚNIOR, O. (2019). Plant-hummingbird interaction networks in urban areas: generalization and the importance of trees with specialized flowers as a nectar resource for pollinator conservation. *Biological Conservation* 230, 187–194.
- MARUYAMA, P. K., JUSTINO, D. G. & OLIVEIRA, P. E. (2016a). Does intraspecific behavioural variation of pollinator species influence pollination? A quantitative study with hummingbirds and a Neotropical shrub. *Plant Biology* 18, 913–919.
- MARUYAMA, P. K., OLIVEIRA, G. M., FERREIRA, C., DALSGAARD, B. & OLIVEIRA, P. E. (2013). Pollination syndromes ignored: importance of nonornithophilous flowers to Neotropical savanna hummingbirds. *Naturwissenschaften* **100**, 1061–1068.
- MARUYAMA, P. K., SONNE, J., VIZENTIN-BUGONI, J., GONZÁLEZ, A. M. M., ZANATA, T. B., ABRAHAMCZYK, S., ALARCÓN, R., ARAUJO, A. C., ARAÚJO, F. P., BAQUERO, A. C., CHÁVEZ-GONZÁLEZ, E., COELHO, A. G., COTTON, P. A., DEHLING, D. M., FISCHER, E., et al. (2018). Functional diversity mediates macroecological variation in plant–hummingbird interaction networks. *Global Ecology and Biogeography* 27, 1186–1199.
- MARUYAMA, P. K., VIZENTIN-BUGONI, J., DALSGAARD, B., SAZIMA, I. & SAZIMA, M. (2015). Nectar robbery by a hermit hummingbird: association to floral phenotype and its influence on flowers and network structure. *Oecologia* **178**, 783–793.
- MARUYAMA, P. K., VIZENTIN-BUGONI, J., OLIVEIRA, G. M., OLIVEIRA, P. E. & DALSGAARD, B. (2014). Morphological and spatio-temporal mismatches shape a Neotropical savanna plant-hummingbird network. *Biotropica* 46, 740–747.
- MARUYAMA, P. K., VIZENTIN-BUGONI, J., SONNE, J., MARTÍN GONZÁLEZ, A. M., SCHLEUNING, M., ÁRAUJO, A. C., BAQUERO, A. C., CARDONA, J., CARDONA, P., COTTON, P. A., KOHLER, G., LARA, C., MALUCELLI, T., MARÍN-GÓMEZ, O. H., OLLERTON, J., et al. (2016b). The integration of alien plants in mutualistic plant– hummingbird networks across the Americas: the importance of species traits and insularity. *Diversity and Distributions* 22, 672–681.
- MATIAS, R., MARUYAMA, P. K. & CONSOLARO, H. (2016). A non-hermit hummingbird as main pollinator for ornithophilous plants in two isolated forest fragments of the Cerrados. *Plant Systematics and Evolution* **302**, 1217–1226.
- MAYR, G. (2004). Old world fossil record of modern-type hummingbirds. Science 304, 861-864.
- MCGUIRE, J. A., WITT, C. C., REMSEN, J. V., CORL, A., RABOSKY, D. L., ALTSHULER, D. L. & DUDLEY, R. (2014). Molecular phylogenetics and the diversification of hummingbirds. *Current Biology* 24, 910–916.
- MCKECHNIE, A. E. & WOLF, B. O. (2010). Climate change increases the likelihood of catastrophic avian mortality events during extreme heat waves. *Biology Letters* 6, 253–256.
- MCKECHNIE, A. E. & WOLF, B. O. (2019). The physiology of heat tolerance in small endotherms. *Physiology* **34**, 302–313.
- MCKINNEY, A. M., CARADONNA, P. J., INOUYE, D. W., BARR, B., BERTELSEN, C. D. & WASER, N. M. (2012). Asynchronous changes in phenology of migrating broad-tailed hummingbirds and their early-season nectar resources. *Ecolory* **93**, 1987–1993.
- MCWHORTER, T. J. & MARTÍNEZ DEL RIO, C. (2000). Does gut function limit hummingbird food intake? *Physiological and Biochemical Zoology* 73, 313–324.
- MEDEL, R., BOTTO-MAHAN, C. & KALIN-ARROYO, M. (2003). Pollinator-mediated selection on the nectar guide phenotype in the Andean monkey flower, *Minulus luteus. Ecology* 84, 1721–1732.
- MEDINA-TAPIA, N., AYALA-BERDON, J., MORALES-PÉREZ, L., MELO, L. M. & SCHONDUBE, J. E. (2012). Do hummingbirds have a sweet-tooth? Gustatory sugar thresholds and sugar selection in the broad-billed hummingbird *Gynanthus lativostris*. *Comparative Biochemistry and Physiology Part A: Molecular & Integrative Physiology* 161, 307–314.
- MESTRE, L. A., COCHRANE, M. A. & BARLOW, J. (2013). Long-term changes in bird communities after wildfires in the central Brazilian Amazon. *Biotropica* 45, 480–488.
- MILLER, R. B. (1978). The pollination ecology of Aquilegia elegantula and A. caerulea (Ranunculaceae) in Colorado. American Journal of Botany 65, 406–414.
- MISSAGIA, C. C. & ALVES, M. A. S. (2018). Does beak size predict the pollination performance of hummingbirds at long and tubular flowers? A case study of a Neotropical spiral ginger. *Journal of Zoology* 305, 1–7.
- MOLINA-MONTENEGRO, M. A., BADANO, E. I. & CAVIERES, L. A. (2008). Positive interactions among plant species for pollinator service: assessing the 'magnet species' concept with invasive species. *Oikos* 117, 1833–1839.
- MONTGOMERIE, R. D. (1984). Nectar extraction by hummingbirds: response to different floral characters. *Oecologia* 63, 229–236.

- MORALES, C. L. & TRAVESET, A. (2008). Interspecific pollen transfer: magnitude, prevalence and consequences for plant fitness. *Critical Reviews in Plant Sciences* 27, 221–238.
- MORALES, C. L. & TRAVESET, A. (2009). A meta-analysis of impacts of alien vs. native plants on pollinator visitation and reproductive success of co-flowering native plants. *Ecology Letters* 12, 716–728.
- MORAN, J. A., WASSENAAR, L. I., FINLAY, J. C., HUTCHESON, C., ISAAC, L. A. & WETHINGTON, S. M. (2013). An exploration of migratory connectivity of the rufous hummingbird (*Selasphorus rufus*), using feather deuterium. *Journal of Ornithology* 154, 423–430.
- MORRISON, B. M. & MENDENHALL, C. D. (2020). Hummingbird-plant interactions are more specialized in forest compared to coffee plantations. *Diversity* 12, 126.
- MURAWSKI, D. A. & GILBERT, L. E. (1986). Pollen flow in *Psiguria warscewiczii*: a comparison of *Heliconius* butterflies and hummingbirds. *Oecologia* 68, 161–167.
- NAPIER, K. R., MCWHORTER, T. J., NICOLSON, S. W. & FLEMING, P. A. (2013). Sugar preferences of avian nectarivores are correlated with intestinal sucrase activity. *Physiological and Biochemical Zoology* 86, 499–514.
- NATTERO, J. & COCUCCI, A. A. (2007). Geographical variation in floral traits of the tree tobacco in relation to its hummingbird pollinator fauna. *Biological Journal of the Linnean Society* **90**, 657–667.
- NATTERO, J., SÉRSIC, A. N. & COCUCCI, A. A. (2010). Patterns of contemporary phenotypic selection and flower integration in the hummingbird-pollinated *Nicotiana glauca* between populations with different flower–pollinator combinations. *Oikos* 119, 852–863.
- NE'EMAN, G., JÜRGENS, A., NEWSTROM-LLOYD, L., POTTS, S. G. & DAFNI, A. (2010). A framework for comparing pollinator performance: effectiveness and efficiency. *Biological Reviews* 85, 435–451.
- NICOLSON, S. W. (2007a). Amino acid concentrations in the nectars of Southern African bird-pollinated flowers, especially *Aloe* and *Erythrina. Journal of Chemical Ecology* 33, 1707–1720.
- NICOLSON, S. W. (2007b). Nectar consumers. In *Nectaries and Nectar* (eds S. W. NICOLSON, M. NEPI and E. PACINI), pp. 289–342. Springer, Dordrecht.
- NICOLSON, S. W. & FLEMING, P. A. (2003). Nectar as food for birds: the physiological consequences of drinking dilute sugar solutions. *Plant Systematics and Evolution* 238, 139–153.
- NICOLSON, S. W. & FLEMING, P. A. (2014). Drinking problems on a 'simple' diet: physiological convergence in nectar-feeding birds. *Journal of Experimental Biology* 217, 1015–1023.
- NICOLSON, S. W. & THORNBURG, R. W. (2007). Nectar chemistry. In *Nectaries and Nectar* (eds S. W. NICOLSON, M. NEPI and E. PACINI), pp. 215–264. Springer, Dordrecht.
- NORTHRUP, J. M., RIVERS, J. W., YANG, Z. & BETTS, M. G. (2019). Synergistic effects of climate and land-use change influence broad-scale avian population declines. *Global Change Biology* 25, 1561–1575.
- OKUYAMA, T. & HOLLAND, J. N. (2008). Network structural properties mediate the stability of mutualistic communities. *Ecology Letters* **11**, 208–216.
- OLESEN, J. M., BASCOMPTE, J., DUPONT, Y. L. & JORDANO, P. (2007). The modularity of pollination networks. *Proceedings of the National Academy of Sciences* 104, 19891–19896.
- OLITO, C. & FOX, J. W. (2015). Species traits and abundances predict metrics of plant– pollinator network structure, but not pairwise interactions. *Oikos* 124, 428–436.
- ORNELAS, J. F., JIMÉNEZ, L., GONZÁLEZ, C. & HERNÁNDEZ, A. (2004). Reproductive ecology of distylous *Palicourea padifolia* (Rubiaceae) in a tropical montane cloud forest. I. Hummingbirds' effectiveness as pollen vectors. *American Journal of Botany* **91**, 1052– 1060.
- ORNELAS, J. F., ORDANO, M., DE-NOVA, A. J., QUINTERO, M. E. & GARLAND, T. (2007). Phylogenetic analysis of interspecific variation in nectar of hummingbirdvisited plants. *Journal of Evolutionary Biology* **20**, 1904–1917.
- OWENS, I. P. F. & BENNETT, P. M. (2000). Ecological basis of extinction risk in birds: habitat loss versus human persecution and introduced predators. *Proceedings of the National Academy of Sciences* 97, 12144–12148.
- PACINI, E. & NEPI, M. (2007). Nectar production and presentation. In *Nectaries and Nectar* (eds S. W. NICOLSON, M. NEPI and E. PACINI), pp. 167–214. Springer, Dordrecht.
- PAGE, R. D. M. (2003). Introduction. In Tangled Trees: Phylogeny, Cospeciation, and Coevolution (ed. R. D. M. PAGE), pp. 1–21. University of Chicago Press, Chicago.
- PARACHNOWITSCH, A. L., MANSON, J. S. & SLETVOLD, N. (2019). Evolutionary ecology of nectar. Annals of Botany 123, 247–261.
- PARMESAN, C. (2006). Ecological and evolutionary responses to recent climate change. Annual Review of Ecology, Evolution, and Systematics 37, 637–669.
- PARRA, V., VARGAS, C. F. & EGUIARTE, L. E. (1993). Reproductive biology, pollen and seed dispersal, and neighborhood size in the hummingbird-pollinated *Echeveria* gibbiflora (Crassulaceae). American Journal of Botany 80, 153–159.
- PATON, D. C. & COLLINS, B. G. (1989). Bills and tongues of nectar-feeding birds: a review of morphology, function and performance, with intercontinental comparisons. *Australian Journal of Ecology* 14, 473–506.

- PATON, P. W. C. (1994). The effect of edge on avian nest success: how strong is the evidence? *Conservation Biology* **8**, 17–26.
- PAUW, A. (2019). A bird's-eye view of pollination: biotic interactions as drivers of adaptation and community change. *Annual Review of Ecology, Evolution, and Systematics* 50, 477–502.
- PAUW, A., STOFBERG, J. & WATERMAN, R. J. (2009). Flies and flowers in Darwin's race. Evolution 63, 268–279.
- PERRET, M., CHAUTEMS, A., SPICHIGER, R., PEIXOTO, M. & SAVOLAINEN, V. (2001). Nectar sugar composition in relation to pollination syndromes in Sinningicae (Gesneriaceae). *Annals of Botany* 87, 267–273.
- PETANIDOU, T., KALLIMANIS, A. S., TZANOPOULOS, J., SGARDELIS, S. P. & PANTIS, J. D. (2008). Long-term observation of a pollination network: fluctuation in species and interactions, relative invariance of network structure and implications for estimates of specialization. *Ecology Letters* 11, 564–575.
- PHILLIPS, B. B., SHAW, R. F., HOLLAND, M. J., FRY, E. L., BARDGETT, R. D., BULLOCK, J. M. & OSBORNE, J. L. (2018). Drought reduces floral resources for pollinators. *Global Change Biology* 24, 3226–3235.
- PHILLIPS, R. D., PEAKALL, R., VAN DER NIET, T. & JOHNSON, S. D. (2020). Niche perspectives on plant–pollinator interactions. *Trends in Plant Science* 25, 779–793.
- PIGOT, A. L., SHEARD, C., MILLER, E. T., BREGMAN, T. P., FREEMAN, B. G., ROLL, U., SEDDON, N., TRISOS, C. H., WEEKS, B. C. & TOBIAS, J. A. (2020). Macroevolutionary convergence connects morphological form to ecological function in birds. *Nature Ecology & Evolution* 4, 230–239.
- POISOT, T., BEVER, J. D., NEMRI, A., THRALL, P. H. & HOCHBERG, M. E. (2011). A conceptual framework for the evolution of ecological specialisation. *Ecology Letters* 14, 841–851.
- POISOT, T., STOUFFER, D. B. & GRAVEL, D. (2015). Beyond species: why ecological interaction networks vary through space and time. *Oikos* 124, 243–251.
- POWERS, D. R., GETSINGER, P. W., TOBALSKE, B. W., WETHINGTON, S. M., POWERS, S. D. & WARRICK, D. R. (2012). Respiratory evaporative water loss during hovering and forward flight in hummingbirds. *Comparative Biochemistry and Physiology Part A: Molecular & Integrative Physiology* 161, 279–285.
- POWERS, D. R., LANGLAND, K. M., WETHINGTON, S. M., POWERS, S. D., GRAHAM, C. H. & TOBALSKE, B. W. (2017). Hovering in the heat: effects of environmental temperature on heat regulation in foraging hummingbirds. *Royal* Society Open Science 4, 171056.
- PRICE, M. V., WASER, N. M., IRWIN, R. E., CAMPBELL, D. R. & BRODY, A. K. (2005). Temporal and spatial variation in pollination of a montane herb: a seven-year study. *Ecology* 86, 2106–2116.
- PYKE, G. H. & WASER, N. M. (1981). The production of dilute nectars by hummingbird and honeyeater flowers. *Biotropica* 13, 260–270.
- QUINTERO, I. & JETZ, W. (2018). Global elevational diversity and diversification of birds. *Nature* 555, 246–250.
- \*R CORE TEAM (2020). R: A Language and Environment for Statistical Computing. R Foundation for Statistical Computing, Vienna.
- RAHBEK, C. & GRAVES, G. R. (2000). Detection of macro-ecological patterns in South American hummingbirds is affected by spatial scale. *Proceedings of the Royal Society B: Biological Sciences* 267, 2259–2265.
- RAMÍREZ-BURBANO, M. B., STILES, F. G., GONZÁLEZ, C., AMORIM, F. W., DALSGAARD, B. & MARUYAMA, P. K. (2017). The role of the endemic and critically endangered colorful puffleg *Eriocnemis mirabilis* in plant-hummingbird networks of the Colombian Andes. *Biotropica* 49, 555–564.
- RATHCKE, B. J. (2000). Hurricane causes resource and pollination limitation of fruit set in a bird-pollinated shrub. *Ecology* 81, 1951–1958.
- RATHCKE, B. J. (2001). Pollination and predation limit fruit set in a shrub, *Bourreria succulenta* (Boraginaceae), after hurricanes on San Salvador Island, Bahamas. *Biotropica* 33, 330–338.
- REGAN, E. C., SANTINI, L., INGWALL-KING, L., HOFFMANN, M., RONDININI, C., SYMES, A., TAYLOR, J. & BUTCHART, S. H. M. (2015). Global trends in the status of bird and mammal pollinators. *Conservation Letters* 8, 397–403.
- RENJIFO, L. M. (2001). Effect of natural and anthropogenic landscape matrices on the abundance of subandean bird species. *Ecological Applications* 11, 14–31.
- RENNER, S. S. & RICKLEFS, R. E. (1995). Dioecy and its correlates in the flowering plants. *American Journal of Botany* 82, 596–606.
- RICO-GUEVARA, A. & ARAYA-SALAS, M. (2015). Bills as daggers? A test for sexually dimorphic weapons in a lekking hummingbird. *Behavioral Ecology* 26, 21–29.
- RICO-GUEVARA, A., FAN, T.-H. & RUBEGA, M. A. (2015). Hummingbird tongues are elastic micropumps. Proceedings of the Royal Society B: Biological Sciences 282, 20151014.

RICO-GUEVARA, A., HURME, K. J., ELTING, R. & RUSSELL, A. L. (2021). Bene"fit" assessment in pollination coevolution: mechanistic perspectives on hummingbird bill-flower matching. *Integrative and Comparative Biology* **61**, 681–695.

- RICO-GUEVARA, A. & RUBEGA, M. A. (2011). The hummingbird tongue is a fluid trap, not a capillary tube. *Proceedings of the National Academy of Sciences* **108**, 9356–9360.
- RICO-GUEVARA, A., RUBEGA, M. A., HURME, K. J. & DUDLEY, R. (2019). Shifting paradigms in the mechanics of nectar extraction and hummingbird bill morphology. *Integrative Organismal Biology* 1, oby006.

- **ROBERTS**, M. W. (1996). Hummingbirds' nectar concentration preferences at low volume: the importance of time scale. *Animal Behaviour* **52**, 361–370.
- RODRÍGUEZ-FLORES, C. I. & ARIZMENDI, M. C. (2016). The dynamics of hummingbird dominance and foraging strategies during the winter season in a highland community in Western Mexico. *Journal of Zoology* **299**, 262–274.
- RODRÍGUEZ-FLORES, C. I., ORNELAS, J. F., WETHINGTON, S. & ARIZMENDI, M. C. (2019). Are hummingbirds generalists or specialists? Using network analysis to explore the mechanisms influencing their interaction with nectar resources. *PLoS One* 14, e0211855.
- RODRÍGUEZ-FLORES, C. I., STILES, F. G. & ARIZMENDI, M. C. (2012). Pollination network of a hermit hummingbird community (Trochilidae, Phaethornithinae) and their nectar resources in the Colombian Amazon. *Omitologia Neotropical* 23, 85–100.
- RODRÍGUEZ-GIRONÉS, M. A. & SANTAMARÍA, L. (2006). Models of optimal foraging and resource partitioning: deep corollas for long tongues. *Behavioral Ecology* 17, 905–910.
- RODRÍGUEZ-GIRONÉS, M. A. & SANTAMARÍA, L. (2007). Resource competition, character displacement, and the evolution of deep corolla tubes. *The American Naturalist* 170, 455–464.
- ROHR, R. P., SAAVEDRA, S. & BASCOMPTE, J. (2014). On the structural stability of mutualistic systems. *Science* 345, 1253497.
- ROUSSEAU, J., ALEXANDER, J. & BETTS, M. (2020). Using continental-scale bird banding data to estimate demographic migratory patterns for rufous hummingbird (*Selasphorus rufus*). Avian Conservation and Ecology 15, 2.
- RUSMAN, Q., POELMAN, E. H., NOWRIN, F., POLDER, G. & LUCAS-BARBOSA, D. (2019). Floral plasticity: herbivore-species-specific-induced changes in flower traits with contrasting effects on pollinator visitation. *Plant, Cell & Environment* 42, 1882–1896.
- SAMPLONIUS, J. M. & BOTH, C. (2019). Climate change may affect fatal competition between two bird species. *Current Biology* 29, 327–331.
- SANDEL, B., ARGE, L., DALSGAARD, B., DAVIES, R. G., GASTON, K. J., SUTHERLAND, W. J. & SVENNING, J. C. (2011). The influence of Late Quaternary climate-change velocity on species endemism. *Science* **334**, 660–664.
- SANTIAGO-HERNÁNDEZ, M. H., MARTÉN-RODRÍGUEZ, S., LOPEZARAIZA-MIKEL, M., OYAMA, K., GONZÁLEZ-RODRÍGUEZ, A. & QUESADA, M. (2019). The role of pollination effectiveness on the attributes of interaction networks: from floral visitation to plant fitness. *Ecology* **100**, e02803.
- SARGEANT, B. L. (2007). Individual foraging specialization: niche width versus niche overlap. Oikos 116, 1431–1437.
- SARGENT, A. J., GROOM, D. J. E. & RICO-GUEVARA, A. (2021). Locomotion and energetics of divergent foraging strategies in hummingbirds: a review. *Integrative and Comparative Biology* 61, 736–748.
- SARGENT, R. D., GOODWILLIE, C., KALISZ, S. & REE, R. H. (2007). Phylogenetic evidence for a flower size and number trade-off. *American Journal of Botany* 94, 2059–2062.
- SAUER, J. F., HINES, J. E., FALLON, J. E., PARDIECK, K. L., ZIOLKOWSKI, JR. D. J. & LINK, W. A. (2014). The North American Breeding Bird Survey, Results and Analysis 1966 -2012. USGS Patuxent Wildlife Research Center, Laurel.
- SCHEMSKE, D. W. (1983). Limits to specialization and coevolution in plant-animal interactions. In *Coevolution* (ed. M. H. NITECKI), pp. 67–109. University of Chicago Press, Chicago.
- SCHLAEPFER, M. A., RUNGE, M. C. & SHERMAN, P. W. (2002). Ecological and evolutionary traps. Trends in Ecology & Evolution 17, 474–480.
- SCHLEUNING, M., FRÜND, J. & GARCÍA, D. (2015). Predicting ecosystem functions from biodiversity and mutualistic networks: an extension of trait-based concepts to plant–animal interactions. *Ecography* 38, 380–392.
- SCHLEUNING, M., FRÜND, J., KLEIN, A. M., ABRAHAMCZYK, S., ALARCÓN, R., ALBRECHT, M., ANDERSSON, G. K. S., BAZARIAN, S., BÖHNING-GAESE, K., BOMMARCO, R., DALSGAARD, B., DEHLING, D. M., GOTLIEB, A., HAGEN, M., HICKLER, T., et al. (2012). Specialization of mutualistic interaction networks decreases toward tropical latitudes. *Current Biology* 22, 1925–1931.
- SCHMIDT-LEBUHN, A. N., MÜLLER, M., INOFUENTES, P. P., VISO, F. E. & KESSLER, M. (2019). Pollen analogues are transported across greater distances in bee-pollinated than in hummingbird-pollinated species of *Justicia* (Acanthaceae). *Biotropica* 51, 99–103.
- SCHONDUBE, J. E., CONTRERAS-MARTÍNEZ, S., RUAN-TEJEDA, I., CALDER, W. A. & SANTANA, C. E. (2004). Migratory patterns of the rufous hummingbird in western Mexico. In *Conserving Migratory Pollinators and Nectar Corridors in Western North America*, (ed. NABHAN, G. P.), pp. 80–95. The University of Arizona Press, Tucson.
- SCHONDUBE, J. E. & MARTÍNEZ DEL RIO, C. (2003). Concentration-dependent sugar preferences in nectar-feeding birds: mechanisms and consequences. *Functional Ecology* 17, 445–453.

- SCHUCHMANN, K. L. (1999). Family Trochilidae (Hummingbirds). In Handbook of the Birds of the World, (eds. DEL HOYO, J., ELLIOTT, A. & SARGATAL, A.), Fifth Edition, pp. 468–680. Barcelona: Lynx Edicions.
- SEGRE, P. S., DAKIN, R., READ, T. J. G., STRAW, A. D. & ALTSHULER, D. L. (2016). Mechanical constraints on flight at high elevation decrease maneuvering performance of hummingbirds. *Current Biology* 26, 3368–3374.
- SEKERCIOČLU, C. H. (2007). Conservation ecology: area trumps mobility in fragment bird extinctions. *Current Biology* 17, R283–R286.
- \*SEKERCIOĞLU, C. H., DAILY, G. C. & EHRLICH, P. R. (2004). Ecosystem consequences of bird declines. Proceedings of the National Academy of Sciences 101, 18042–18047.
- \*ŞEKERCIOĞLU, Ç. H., SCHNEIDER, S. H., FAY, J. P. & LOARIE, S. R. (2008). Climate change, elevational range shifts, and bird extinctions. *Conservation Biology* 22, 140–150.
- ŞEKERCIOĞLU, Ç. H., PRIMACK, R. B. & WORMWORTH, J. (2012). The effects of climate change on tropical birds. *Biological Conservation* 148, 1–18.
- SERRANO-SERRANO, M. L., ROLLAND, J., CLARK, J. L., SALAMIN, N. & PERRET, M. (2017). Hummingbird pollination and the diversification of angiosperms: an old and successful association in Gesneriaceae. *Proceedings of the Royal Society B: Biological Sciences* 284, 20162816.
- SIMMONS, B. I., VIZENTIN-BUGONI, J., MARUYAMA, P. K., COTTON, P. A., MARÍN-GÓMEZ, O. H., LARA, C., ROSERO-LASPRILLA, L., MAGLIANESI, M. A., ORTIZ-PULIDO, R., ROCCA, M. A., RODRIGUES, L. C., TINOCO, B. A., VASCONCELOS, M. F., SAZIMA, M., GONZÁLEZ, A. M. M., et al. (2019). Abundance drives broad patterns of generalisation in plant–hummingbird pollination networks. *Oikos* 128, 1287–1295.
- SMITH, D. M., FINCH, D. M. & HAWKSWORTH, D. L. (2009). Black-chinned hummingbird nest-site selection and nest survival in response to fuel reduction in a southwestern riparian forest. *The Condor* 111, 641–652.
- SMITH, G. P., BRONSTEIN, J. L. & PAPAJ, D. R. (2019). Sex differences in pollinator behavior: patterns across species and consequences for the mutualism. *Journal of Animal Ecology* 88, 971–985.
- SMITH, K. G. (1982). Drought-induced changes in avian community structure along a montane sere. *Ecology* 63, 952–961.
- SMUCKER, K. M., HUTTO, R. L. & STEELE, B. M. (2005). Changes in bird abundance after wildfire: importance of fire severity and time since fire. *Ecological Applications* 15, 1535–1549.
- SNOW, B. K. & SNOW, D. W. (1972). Feeding niches of hummingbirds in a Trinidad valley. *Journal of Animal Ecology* 41, 471–485.
- SNOW, D. W. & SNOW, B. K. (1980). Relationships between hummingbirds and flowers in the Andes of Colombia. Bulletin of the British Museum (Natural History): Zoology 38, 105–139.
- SOBREVILLA, I. M., CURRY, H. A., JARDINE, N., SECORD, J. A. & SPARY, E. C. (2018). Indigenous naturalists. In Worlds of Natural History, pp. 112–130. Cambridge University Press, Cambridge.
- SONNE, J., GONZÁLEZ, A. M. M., MARUYAMA, P. K., SANDEL, B., VIZENTIN-BUGONI, J., SCHLEUNING, M., ABRAHAMCZYK, S., ALARCÓN, R., ARAUJO, A. C., ARAÚJO, F. P., DE AZEVEDO, S. M., BAQUERO, A. C., COTTON, P. A., INGVERSEN, T. T., KOHLER, G., et al. (2016). High proportion of smaller ranged hummingbird species coincides with ecological specialization across the Americas. *Proceedings of the Royal Society B: Biological Sciences* 283, 20152512.
- SONNE, J., VIZENTIN-BUGONI, J., MARUYAMA, P. K., ARAUJO, A. C., CHÁVEZ-GONZÁLEZ, E., COELHO, A. G., COTTON, P. A., MARÍN-GÓMEZ, O. H., LARA, C., LASPRILLA, L. R., MACHADO, C. G., MAGLIANESI, M. A., MALUCELLI, T. S., GONZÁLEZ, A. M. M., OLIVEIRA, G. M., et al. (2020). Ecological mechanisms explaining interactions within plant-hummingbird networks: morphological matching increases towards lower latitudes. *Proceedings of the Royal Society B: Biological Sciences* 287, 20192873.
- SOTERAS, F., MORÉ, M., IBAÑEZ, A. C., IGLESIAS, M. R. & COCUCCI, A. A. (2018). Range overlap between the sword-billed hummingbird and its guild of longflowered species: an approach to the study of a coevolutionary mosaic. *PLoS One* 13, e0209742.
- SPECHT, C. D., YOCKTENG, R., ALMEIDA, A. M., KIRCHOFF, B. K. & KRESS, W. J. (2012). Homoplasy, pollination, and emerging complexity during the evolution of floral development in the tropical gingers (Zingiberales). *The Botanical Review* 78, 440–462.
- STANG, M., KLINKHAMER, P. G. L. & MEIJDEN, E. V. D. (2006). Size constraints and flower abundance determine the number of interactions in a plant–flower visitor web. *Oikos* 112, 111–121.
- \*STATTERSFIELD, A. J., CROSBY, M. J., LONG, A. J. & WEGE, D. C. (1998). Endemic Bird Areas of the World: Priorities for Biodiversity Conservation. BirdLife International, Cambridge.
- STEBBINS, G. L. (1989). Adaptive shifts toward hummingbird pollination. In *The Evolutionary Ecology of Plants* (eds J. H. BOCK and Y. B. LINHART), pp. 39–60. Westview, Boulder.
- STEIN, B. A. (1992). Sicklebill hummingbirds, ants, and flowers. BioScience 42, 27-33.

- STILES, F. G. (1975). Ecology, flowering phenology, and hummingbird pollination of some Costa Rican *Heliconia* species. *Ecology* 56, 285–301.
- STILES, F. G. (1976). Taste preferences, color preferences, and flower choice in hummingbirds. *The Condor* 78, 10–26.
- STILES, F. G. (1978a). Ecological and evolutionary implications of bird pollination. *American Zoologist* 18, 715–727.
- STILES, F. G. (1978b). Temporal organization of flowering among the hummingbird foodplants of a tropical wet forest. *Biotropica* 10, 194–210.
- STILES, F. G. (1980). The annual cycle in a tropical wet forest hummingbird community. *Ibis* 122, 322–343.
- STILES, F. G. (1981). Geographical aspects of bird-flower coevolution, with particular reference to Central America. Annals of the Missouri Botanical Garden 68, 323–351.
- STILES, F. G. (1985). Seasonal patterns and coevolution in the hummingbird-flower community of a Costa Rican subtropical forest. Ornithological Monographs 36, 757–787.
- STILES, F. G. (1992). Effects of a severe drought on the population biology of a tropical hummingbird. *Ecology* 73, 1375–1390.
- STILES, F. G. (1995). Behavioral, ecological and morphological correlates of foraging for arthropods by the hummingbirds of a tropical wet forest. *The Condor* 97, 853–878.
- STILES, F. G. (2004). Phylogenetic constraints upon morphological and ecological adaptation in hummingbirds (Trochilidae): why are there no hermits in the Paramo? *Omitologia Neotropical* 15, 191–198.
- STILES, F. G. & FREEMAN, C. E. (1993). Patterns in floral nectar characteristics of some bird-visited plant species from Costa Rica. *Biotropica* 25, 191–205.
- STILES, F. G. & WOLF, L. L. (1970). Hummingbird territoriality at a tropical flowering tree. *The Auk* 87, 467–491.
- STOUFFER, P. C. & BIERREGAARD, JR. R. O. (1995). Effects of forest fragmentation on understory hummingbirds in Amazonian Brazil. *Conservation Biology* 9, 1085–1094.
- STOUFFER, P. C., BIERREGAARD, JR. R. O., STRONG, C. & LOVEJOY, T. E. (2006). Long-term landscape change and bird abundance in Amazonian rainforest fragments. *Conservation Biology* 20, 1212–1223.
- SUAREZ, R. K. (1998). Oxygen and the upper limits to animal design and performance. *The Journal of Experimental Biology* **201**, 1065–1072.
- \*SUCHARD, M. A., LEMEY, P., BAELE, G., AYRES, D. L., DRUMMOND, A. J. & RAMBAUT, A. (2018). Bayesian phylogenetic and phylodynamic data integration using BEAST 1.10. *Virus Evolution* 4, vey016.
- SUGGITT, A. J., WILSON, R. J., ISAAC, N. J. B., BEALE, C. M., AUFFRET, A. G., AUGUST, T., BENNIE, J. J., CRICK, H. Q. P., DUFFIELD, S., FOX, R., HOPKINS, J. J., MACGREGOR, N. A., MORECROFT, M. D., WALKER, K. J. & MACLEAN, I. M. D. (2018). Extinction risk from climate change is reduced by microclimatic buffering. *Nature Climate Change* 8, 713–717.
- TAMM, S. & GASS, C. L. (1986). Energy intake rates and nectar concentration preferences by hummingbirds. Oecologia 70, 20–23.
- TAVARES, D. C., FREITAS, L. & GAGLIANONE, M. C. (2016). Nectar volume is positively correlated with flower size in hummingbird-visited flowers in the Brazilian Atlantic Forest. *Journal of Tropical Ecology* 32, 335–339.
- TAYLOR, J. & WHITE, S. A. (2007). Observations of hummingbird feeding behavior at flowers of *Heliconia beckneri* and *H. tortuosa* in southern Costa Rica. *Ornitologia Neotropical* 18, 133–138.
- TEMELES, E. J. (1996). A new dimension to hummingbird-flower relationships. *Oecologia* 105, 517–523.
- TEMELES, E. J. & BISHOP, G. A. (2019). A hurricane alters pollinator relationships and natural selection on an introduced island plant. *Biotropica* **51**, 129–138.
- TEMELES, E. J., GOLDMAN, R. S., KUDLA, A. U. & STOUFFER, P. C. (2005). Foraging and territory economics of sexually dimorphic purple-throated caribs (*Eulampis* jugularis) on three *Heliconia* morphs. *The Auk* 122, 187–204.
- TEMELES, E. J., KOULOURIS, C. R., SANDER, S. E. & KRESS, W. J. (2009). Effect of flower shape and size on foraging performance and trade-offs in a tropical hummingbird. *Ecology* **90**, 1147–1161.
- TEMELES, E. J. & KRESS, W. J. (2003). Adaptation in a plant-hummingbird association. Science 300, 630–633.
- TEMELES, E. J., LIANG, J., LEVY, M. C. & FAN, Y. L. (2019). Floral isolation and pollination in two hummingbird-pollinated plants: the roles of exploitation barriers and pollinator competition. *Evolutionary Ecology* 33, 481–497.
- TEMELES, E. J., MILLER, J. S. & RIFKIN, J. L. (2010). Evolution of sexual dimorphism in bill size and shape of hermit hummingbirds (Phaethornithinac): a role for ecological causation. *Philosophical Transactions of the Royal Society B: Biological Sciences* 365, 1053–1063.
- TEMELES, E. J., MUIR, A. B., SLUTSKY, E. B. & VITOUSEK, M. N. (2004). Effect of food reductions on territorial behavior of purple-throated caribs. *The Condor* 106, 691–695.
- TEMELES, E. J., PAN, I. L., BRENNAN, J. L. & HORWITT, J. N. (2000). Evidence for ecological causation of sexual dimorphism in a hummingbird. *Science* 289, 441–443.
- TEMELES, E. J., RAH, Y. J., ANDICOECHEA, J., BYANOVA, K. L., GILLER, G. S. J., STOLK, S. B. & KRESS, W. J. (2013). Pollinator-mediated selection in a specialized

hummingbird-Heliconia system in the Eastern Caribbean. Journal of Evolutionary Biology 26, 347-356.

- TEMELES, E. J. & ROBERTS, W. M. (1993). Effect of sexual dimorphism in bill length on foraging behavior: an experimental analysis of hummingbirds. *Oecologia* 94, 87-94.
- THÉBAULT, E. & FONTAINE, C. (2010). Stability of ecological communities and the architecture of mutualistic and trophic networks. *Science* 329, 853–856.
- THOMAS, C. D., CAMERON, A., GREEN, R. E., BAKKENES, M., BEAUMONT, L. J., COLLINGHAM, Y. C., ERASMUS, B. F. N., DE SIQUEIRA, M. F., GRAINGER, A., HANNAH, L., HUGHES, L., HUNTLEY, B., VAN JAARSVELD, A. S., MIDGLEY, G. F., MILES, L., et al. (2004). Extinction risk from climate change. *Nature* 427, 145–148.
- THOMPSON, J. N. (1999). Specific hypotheses on the geographic mosaic of coevolution. The American Naturalist 153, S1–S14.
- THOMPSON, J. N. (2005). The Geographic Mosaic of Coevolution. University of Chicago Press, Chicago.
- THOMPSON, J. N. & CUNNINGHAM, B. M. (2002). Geographic structure and dynamics of coevolutionary selection. *Nature* 417, 735–738.
- THOMSON, J. D. & WILSON, P. (2008). Explaining evolutionary shifts between bee and hummingbird pollination: convergence, divergence, and directionality. *International Journal of Plant Sciences* 169, 23–38.
- TIEDGE, K. & LOHAUS, G. (2017). Nectar sugars and amino acids in day- and nightflowering *Nicotiana* species are more strongly shaped by pollinators' preferences than organic acids and inorganic ions. *PLoS One* **12**, e0176865.
- TINOCO, B. A., ASTUDILLO, P. X., LATTA, S. C. & GRAHAM, C. H. (2009). Distribution, ecology and conservation of an endangered Andean hummingbird: the violet-throated metaltail (*Metallura baroni*). *Bird Conservation International* 19, 63–76.
- TINOCO, B. A., GRAHAM, C. H., AGUILAR, J. M. & SCHLEUNING, M. (2017). Effects of hummingbird morphology on specialization in pollination networks vary with resource availability. *Oikos* 126, 52–60.
- TINOCO, B. A., SANTILLÁN, V. E. & GRAHAM, C. H. (2018). Land use change has stronger effects on functional diversity than taxonomic diversity in tropical Andean hummingbirds. *Ecology and Evolution* 8, 3478–3490.
- TOBIAS, J. A. & PIGOT, A. L. (2019). Integrating behaviour and ecology into global biodiversity conservation strategies. *Philosophical Transactions of the Royal Society B: Biological Sciences* 374, 20190012.
- TORRES-VANEGAS, F., HADLEY, A. S., KORMANN, U. G., JONES, F. A., BETTS, M. G. & WAGNER, H. H. (2019). The landscape genetic signature of pollination by trapliners: evidence from the tropical herb, *Heliconia tortuosa. Frontiers* in Genetics 10, 1206.
- TORRES-VANEGAS, F., HADLEY, A. S., KORMANN, U. G., JONES, F. A., BETTS, M. G. & WAGNER, H. H. (2021). Tropical deforestation reduces plant mating quality by shifting the functional composition of pollinator communities. *Journal of Ecology* **109**, 1730–1746.
- TRAVESET, A., CASTRO-URGAL, R., ROTLLÀN-PUIG, X. & LÁZARO, A. (2018). Effects of habitat loss on the plant-flower visitor network structure of a dune community. *Oikos* 127, 45–55.
- TRIPP, E. & MCDADE, L. (2013). Time-calibrated phylogenies of hummingbirds and hummingbird-pollinated plants reject a hypothesis of diffuse co-evolution. *Aliso: A Journal of Systematic and Evolutionary Botary* 31, 89–103.
- TROMBULAK, S. C. (1990). Assessment of territory value by a tropical hummingbird (*Amazilia saucerottei*). Biotropica 22, 9–15.
- TUR, C., VIGALONDO, B., TRØJELSGAARD, K., OLESEN, J. M. & TRAVESET, A. (2014). Downscaling pollen-transport networks to the level of individuals. *Journal of Animal Ecology* 83, 306–317.
- TURNER, N. J. & BHATTACHARVYA, J. (2016). Salmonberry bird and goose woman: birds, plants, and people in Indigenous Peoples' lifeways in Northwestern North America. *Journal of Ethnobiology* 36, 717–745.
- TYLIANAKIS, J. M. & MORRIS, R. J. (2017). Ecological networks across environmental gradients. Annual Review of Ecology, Evolution, and Systematics 48, 25–48.
- VALENTE, L. M., MANNING, J. C., GOLDBLATT, P. & VARGAS, P. (2012). Did pollination shifts drive diversification in Southern African *Gladiolus*? Evaluating the model of pollinator-driven speciation. *The American Naturalist* 180, 83–98.
- VAN HORNE, B. (1983). Density as a misleading indicator of habitat quality. *The Journal of Wildlife Management* 47, 893–901.
- VANNETTE, R. L., GAUTHIER, M. P. L. & FUKAMI, T. (2013). Nectar bacteria, but not yeast, weaken a plant–pollinator mutualism. *Proceedings of the Royal Society of London B: Biological Sciences* 280, 20122601.
- \*VAN ROSSUM, F., STIERS, I., VAN GEERT, A., TRIEST, L. & HARDY, O. J. (2011). Fluorescent dye particles as pollen analogues for measuring pollen dispersal in an insect-pollinated forest herb. *Oecologia* 165, 663–674.
- VÁZQUEZ, D. P., BLÜTHGEN, N., CAGNOLO, L. & CHACOFF, N. P. (2009a). Uniting pattern and process in plant–animal mutualistic networks: a review. *Annals of Botany* 103, 1445–1457.

- VELÁSQUEZ-TIBATA, J., SALAMAN, P. & GRAHAM, C. H. (2012). Effects of climate change on species distribution, community structure, and conservation of birds in protected areas in Colombia. *Regional Environmental Change* 13, 235–248.
- VITÓRIA, R. S., VIZENTIN-BUGONI, J. & DUARTE, L. D. S. (2018). Evolutionary history as a driver of ecological networks: a case study of plant-hummingbird interactions. *Oikos* 127, 561–569.
- VIZENTIN-BUGONI, J., MARUYAMA, P. K. & SAZIMA, M. (2014). Processes entangling interactions in communities: forbidden links are more important than abundance in a hummingbird–plant network. *Proceedings of the Royal Society B: Biological Sciences* 281, 20132397.
- VOLPE, N. L., HADLEY, A. S., ROBINSON, W. D. & BETTS, M. G. (2014). Functional connectivity experiments reflect routine movement behavior of a tropical hummingbird species. *Ecological Applications* 24, 2122–2131.
- VOLPE, N. L., ROBINSON, W. D., FREY, S. J., HADLEY, A. S. & BETTS, M. G. (2016). Tropical forest fragmentation limits movements, but not occurrence of a generalist pollinator species. *PLoS One* 11, e0167513.
- WALSH, K. J. E., MCBRIDE, J. L., KLOTZBACH, P. J., BALACHANDRAN, S., CAMARGO, S. J., HOLLAND, G., KNUTSON, T. R., KOSSIN, J. P., LEE, T., SOBEL, A. & SUGI, M. (2016). Tropical cyclones and climate change. WIREs Climate Change 7, 65–89.
- WASER, N. M. (1978). Competition for hummingbird pollination and sequential flowering in two Colorado wildflowers. *Ecology* 59, 934–944.
- WASER, N. M. (1988). Comparative pollen and dye transfer by pollinators of *Delphinium* nelsonii. Functional Ecology 2, 41–48.
- WASER, N. M., CARADONNA, P. J. & PRICE, M. V. (2018). Atypical flowers can be as profitable as typical hummingbird flowers. *The American Naturalist* **192**, 644–653.
- WASER, N. M., CHITTKA, L., PRICE, M. V., WILLIAMS, N. M. & OLLERTON, J. (1996). Generalization in pollination systems, and why it matters. *Ecology* 77, 1043–1060.
- WASER, N. M. & PRICE, M. V. (2016). Drought, pollen and nectar availability, and pollination success. *Ecology* 97, 1400–1409.
- WEBB, C. J. & BAWA, K. S. (1983). Pollen dispersal by hummingbirds and butterflies: a comparative study of two lowland tropical plants. *Evolution* 37, 1258–1270.
- WEHNER, M. F., ARNOLD, J. R., KNUTSON, T., KUNKEL, K. E. & LEGRANDE, A. N. (2017). Droughts, floods, and wildfires. In *Climate Science Special Report: Fourth National Climate Assessment, Volume 1* (cds D. J. WUEBBLES, D. W. FAHEY, K. A. HIBBARD, D. J. DOKKEN, B. C. STEWART and T. K. MAYCOCK), pp. 231–256. U.S. Global Change Research Program, Washington.
- WEINSTEIN, B. G. & GRAHAM, C. H. (2016). Evaluating broad scale patterns among related species using resource experiments in tropical hummingbirds. *Ecology* 97, 2085–2093.
- WEINSTEIN, B. G. & GRAHAM, C. H. (2017). Persistent bill and corolla matching despite shifting temporal resources in tropical hummingbird-plant interactions. *Ecology Letters* 20, 326–335.
- WEINSTEIN, B. G., GRAHAM, C. H. & PARRA, J. L. (2017). The role of environment, dispersal and competition in explaining reduced co-occurrence among related species. *PLoS One* **12**, e0185493.
- WEINSTEIN, B. G., TINOCO, B., PARRA, J. L., BROWN, L. M., MCGUIRE, J. A., STILES, F. G. & GRAHAM, C. H. (2014). Taxonomic, phylogenetic, and trait beta diversity in South American hummingbirds. *The American Naturalist* 184, 211–224.
- WELCH, K. C., BAKKEN, B. H., MARTÍNEZ DEL RIO, C. & SUAREZ, R. K. (2006). Hummingbirds fuel hovering flight with newly ingested sugar. *Physiological and Biochemical Zoology* 79, 1082–1087.
- WELDON, A. J. & HADDAD, N. M. (2005). The effects of patch shape on indigo buntings: evidence for an ecological trap. *Ecology* 86, 1422–1431.
- WESSINGER, C. A. (2021). From pollen dispersal to plant diversification: genetic consequences of pollination mode. *New Phytologist* 229, 3125–3132.
- WETHINGTON, S.M., RUSSELL, S.M. & WEST, G.C. (2005). Timing of hummingbird migration in southeastern Arizona: implications for conservation. General Technical Report, US Department of Agriculture, Forest Service, Pacific Southwest Research Station, Albany.
- WHITTALL, J. B. & HODGES, S. A. (2007). Pollinator shifts drive increasingly long nectar spurs in columbine flowers. *Nature* 447, 706–709.
- \*WICKHAM, H. (2016). ggplot2: Elegant Graphics for Data Analysis.
- \*WILDLIFE CONSERVATION SOCIETY WCS & CENTER FOR INTERNATIONAL EARTH SCIENCE INFORMATION NETWORK - CIESIN - COLUMBIA UNIVERSITY (2005). Last of the Wild Project, Version 2, 2005 (LWP-2): Global Human Foolprint Dataset (Geographic). NASA Socioeconomic Data and Applications Center (SEDAC), Palisades. https://doi.org/10.7927/H4M61H5F.
- WILEY, J. W. & WUNDERLE, J. M. (1993). The effects of hurricanes on birds, with special reference to Caribbean islands. *Bird Conservation International* 3, 319–349.
- WILLIG, M. R., KAUFMAN, D. M. & STEVENS, R. D. (2003). Latitudinal gradients of biodiversity: pattern, process, scale, and synthesis. *Annual Review of Ecology, Evolution,* and Systematics 34, 273–309.
- WILMAN, H., BELMAKER, J., SIMPSON, J., DE LA ROSA, C., RIVADENEIRA, M. M. & JETZ, W. (2014). EltonTraits 1.0: species-level foraging attributes of the world's birds and mammals. *Ecology* 95, 2027–2027.

Wilson, P., Wolfe, A. D., Armbruster, W. S. & Thomson, J. D. (2007).

Kara G. Leimberger et al.

- Constrained lability in floral evolution: counting convergent origins of hummingbird pollination in *Perstemon* and *Keckiella*. New Phylologist **176**, 883–890.
- WOLF, L. L. (1969). Female territoriality in a tropical hummingbird. *The Auk* 86, 490–504.
- WOLF, L. L. (1970). The impact of seasonal flowering on the biology of some tropical hummingbirds. *The Condor* 72, 1–14.
- WOLF, L. L. & HAINSWORTH, F. R. (1971). Time and energy budgets of territorial hummingbirds. *Ecology* 52, 980–988.
- WOLF, L. L. & STILES, F. G. (1989). Adaptations for the 'fail-safe' pollination of specialized ornithophilous flowers. *The American Midland Naturalist* **121**, 1–10.
- WOLF, L. L., STILES, F. G. & HAINSWORTH, F. R. (1976). Ecological organization of a tropical, highland hummingbird community. *Journal of Animal Ecology* 45, 349–379.
- WOLOWSKI, M., SAAD, C. F., ASHMAN, T. L. & FREITAS, L. (2013). Predominance of self-compatibility in hummingbird-pollinated plants in the Neotropics. *Naturevissenschaften* 100, 69–79.
- WORLEY, A. C. & BARRETT, S. C. H. (2000). Evolution of floral display in *Eichhornia paniculata* (Pontederiaceae): direct and correlated responses to selection on flower size and number. *Evolution* 54, 1533–1545.
- YOUNG, T. P. (1982). Bird visitation, seed-set, and germination rates in two species of *Lobelia* on Mount Kenya. *Ecology* 63, 1983–1986.
- ZANATA, T. B., DALSGAARD, B., PASSOS, F. C., COTTON, P. A., ROPER, J. J., MARUYAMA, P. K., FISCHER, E., SCHLEUNING, M., MARTÍN GONZÁLEZ, A. M., VIZENTIN-BUGONI, J., FRANKLIN, D. C., ABRAHAMCZYK, S., ALÁRCON, R., ARAUJO, A. C., ARAÚJO, F. P., et al. (2017). Global patterns of interaction specialization in bird-flower networks. *Journal of Biogeography* 44, 1891–1910.
- ZENZAL, JR. T. J., DIEHL, R. H. & MOORE, F. R. (2014). The impact of radio-tags on ruby-throated hummingbirds (Archilochus colubris). The Condor 116, 518–526.
- ZIMMERMAN, M. (1983). Plant reproduction and optimal foraging: experimental nectar manipulations in *Delphinium nelsonii*. Oikos **41**, 57–63.
- ZIMMERMAN, M. (1988). Nectar production, flowering phenology, and strategies for pollination. In *Plant Reproductive Ecology: Patterns and Strategies* (eds J. L. DOUST and L. L. DOUST), pp. 157–178. Oxford University Press, New York.

#### X. Supporting information

Additional supporting information may be found online in the Supporting Information section at the end of the article. Data sets and code used for analyses of pollen dispersal and hummingbird extinction risk are available in Zenodo at https://doi.org/10.5281/zenodo.5787072.

### Appendix S1.

#### **Supplementary Methods**

(1) Mapping total, threatened, and range-restricted species richness (Fig. 1).

(2) Estimating numbers of publications over time (Fig. 2).

(3) Summarizing number of species per category of IUCN extinction risk (Fig. 3).

(4) Literature survey of pollen dispersal (Fig. 7, Table 2).

(5) Analysis of IUCN extinction risk and hummingbird traits (Fig. 8).

#### **Supplementary Figures**

**Fig. S1.** Amount of overlap between subcategories of plant– hummingbird interaction research, visualized using a quantitative alternative to a Venn diagram.

#### **Supplementary Tables**

**Table S1.** Search terms used to find publications related to plant–hummingbird interactions in the *Web of Science* database.

**Table S2.** Summary of IUCN extinction risk for each extant hummingbird clade.

**Table S3.** Summary of IUCN extinction risk and forest dependency for extant hummingbirds.

**Table S4.** Replication of dye dispersal experiments in the hummingbird literature.

**Table S5.** Results of dye dispersal experiments in the hummingbird literature.

**Table S6.** Description of variables included in phylogenetic logistic regression.

(Received 9 November 2020; revised 6 December 2021; accepted 8 December 2021)

**Table S7.** Average bill length for 336 hummingbird species. **Table S8.** Variance inflation factors for phylogenetic logistic regression models.

**Table S9.** Summary of phylogenetic logistic regression models testing how morphological, ecological, and anthropogenic variables affect hummingbird extinction risk.