ISSN 0966 2235

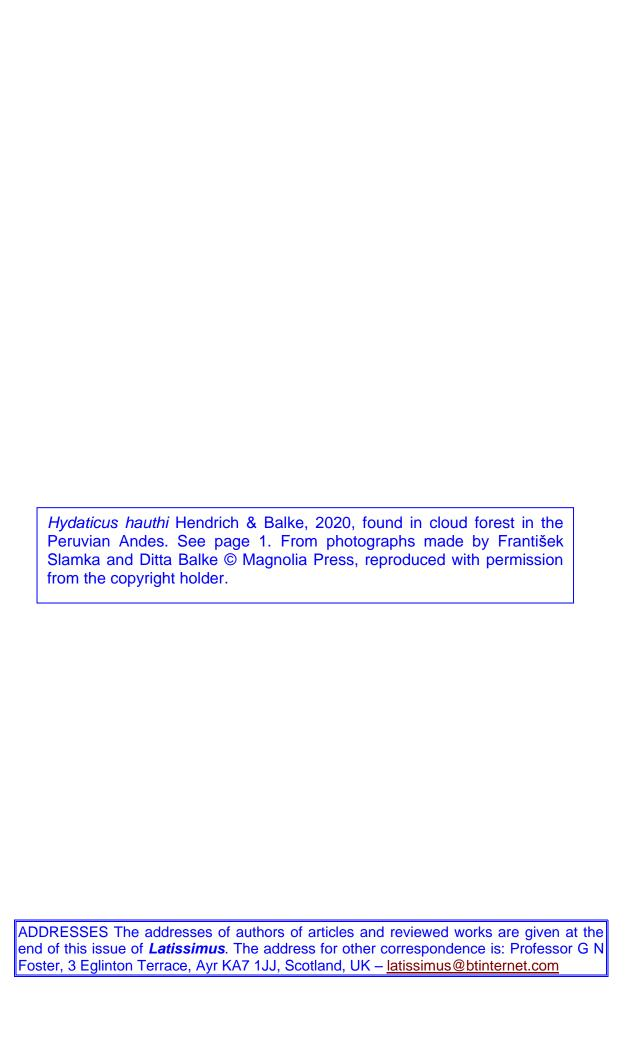
LATISSIMUS

NEWSLETTER OF THE BALFOUR-BROWNE CLUB



Number Forty Six

May 2020



IGNACIO RIBERA 1963-2020

This issue of *Latissimus* is earlier than usual. It not only reflects the loss of a great friend of the Club but it marks the changes associated with the virus pandemic. We have no meetings to report and not even any in sight, though we must hope that our meetings have been postponed, not just cancelled.

PERUVIAN HYDATICUS

This is the 150th known *Hydaticus*, described from 1550 m above sea level in a fairly isolated part of the Andes, surrounded by Amazonian lowlands. It is unusual in that the upper side is almost entirely black (see the front cover). Another unusual feature is that the "local collector" is not named. A revised key to Neotropical *Hydaticus* (*Prodaticus*) is provided – but see page 39.

HENDRICH L & BALKE M 2020. *Hydaticus* (*Prodaticus*) *hauthi* sp. nov., a new diving beetle from the cloud forest in the Cordillera Ela Sira, Peru (Coleoptera: Dytiscidae). *Zootaxa* **4743** 419-4126.

ALPINE RESERVOIRS

The biodiversity of eight small reservoirs in the Swiss Alps was compared with that of 39 natural or newly excavated ponds. The reservoirs were no different from natural ponds in surface area, conductivity, trophic level, and lack of vegetation. There was no evidence of pollution from ski resort run-off. Dragonfly diversity was lower than for natural ponds but beetle diversity was about the same. Ten species of beetle were found in reservoirs as against 26 in ponds. All were listed as of Least Concern in the Swiss Red List. Two, *Hydroporus foveolatus* Heer and *Boreonectes griseostriatus* (De Geer) are known to be boreo-alpine. The correspondent is Beat Oertli.



FAIT P, DEMIERRE E, ILG C & OERTLI B 2020. Small mountain reservoirs in the Alps: new habitats for alpine freshwater biodiversity? *Aquatic Conservation* doi 10.1002/aqc.3306 14 pp.

GYRINID LIFE-CYCLE & NEW PARASITOID

The egg, larva and pupa of Gyrinus rozei are described from northern Brazil. Pupae collected in the field in their cocoons produced a chalcid wasp, Melanosmicra Ashmead, previously with its host unknown. The paper usefully lists other parasite records in the Gyrinidae. The first was pteromalid, Cyrtogaster Walker, Dineutus. attacking а Other pteromalids associated with Gyrinidae are Gyrinophagus Ruschka and Dineuticola Boucek,



and ichneumonids *Gausocentrus gyrini* Ashmead and *Hemiteles hungerfordi* Cushman. Mark Shaw (pers. comm. to GNF) has noted Old World records of parasitisation. The ichneumonid *Bathythrix rugulosa* (Thomson) was reared from a *Gyrinus* cocoon in Shropshire, England (Schwarz & Shaw, 2010). The *Bathythrix* larva would be an endoparasitoid. The Universal Chalcidoidea Database is online and it lists whirligig associations.

COLPANI D, BENETTI C J, HAMADA N, ANDRADE-SOUZA V, SCHOENINGER K & MICHAT M C 2020. Description of the immature stages of the Neotropical whirligig beetle *Gyrinus* (*Neogyrinus*) rozei Ochs, 1953 (Coleoptera: Gyrinidae) and first report of the parasitoid wasp *Melanosmicra* sp. (Hymenoptera: Chalcidae) on a *Gyrinus* species. *Zootaxa* 4732 99-116.

SCHWARZ M & SHAW M R 2010. Western Palaearctic Crypinae (Hymenoptera: Ichneumonidae) in the National Museums of Scotland, with nomenclatural changes, taxonomic notes, rearing records and special reference to the British check list. Part 4. Tribe Phygadeuonitini, subtribes Mastrina, Ethelurgina, Endascia (excluding *Endasys*), Bathythrichina and Cremnodina. *Entomologist's Gazette* **61** 187-206.

DRAGONFLIES FAIL TO CATCH WHIRLIGIGS

An interesting item of non-news – a hawking dragonfly failed to make an impression on a flotilla of about 25 *Gyrinus marinus* Gyllenhal. It used the steep dive approach and it didn't work!

DENTON J 2020. Brown hawker *Aeshna grandis* (L.) (Odonata: Aeshnidae) attacking surface-dwelling prey. *British Journal of Entomology & Natural History* **33** 76.

PAPUAN LIMBODESSUS


The four species of *Limbodessus* known from New Guinea are illustrated, showing the great range of size, with the new species just over 2 mm, as well as the variations in shape and colour. The new species is assigned to *Limbodessus* Guignot mainly on the basis of the peculiar apical lobe to the paramere. We don't know who collected the specimens but André Skale donated them for study and was appropriately rewarded.

HENDRICH L, SURBAKT S & BALKE M 2020. *Limbodessus skalei* sp. nov., a new diving beetle species from the west Papuan Archipelago (Coleoptera: Dytiscidae, Bidessini). *Zootaxa* **4763** 587-592.

NINO SANFILIPPO'S COLLECTION

The Natural History Museum in Genoa holds the collection of Nino (short for Antonino) Sanfilippo (1922-1994). The Palearctic Hydradephaga are catalogued here, with material ranging from the Azores to Japan and Pakistan. Entries are annotated with discussion about recent changes in nomenclature, etc. The photograph is from the archives of the Museum.

ROCCHI S & POGGI R 2020. La collezione Nino Sanfilippo di coleotteri idroadefagi della Regione Paleartica, conservata nel Museo Civico di Storia Naturale "Giacomo Doria" di Genova. I. Ditiscidi (Coleoptera, Dytiscidae). *Annali del Museo Civico di Storia Naturale "G. Doria"* 112 167-222.



RIVER HELME IN THURINGIA

Water beetles were sampled between 155 and 400 m above sea level in this river in North-west Thuringia. Thirty-two species were recorded, including *Brychius elevatus* (Panzer), *Helophorus arvernicus* Mulsant, *Hydraena excisa* Kiesenwetter, *Ochthebius bicolon* Germar, *Elmis aenea* (Müller), *E. maugetii* Latreille, and *Limnius perrisi* (Dufour). Two species found had been listed as regionally extinct in the 2011 Thuringian Red List. These were *Elmis obscura* (Müller), last reported in 1873, and *Esolus parallelepipedus* (Müller), frequent in the Helme and known in other sites in Thuringia in 2012 and 2013. The paper includes illustrations of the elmids found.

KLEINSTEUBER W 2019. Beitrag zur Wasserkäferfauna der Helme in Thüringen (Insecta: Coleoptera aquatica). *Mitteilungen des Thüringer Entomologenverbandes e. V.* **26** 72-77.

DYTISCUS DIMIDIATUS METAMORPHOSIS

The opportunity arose to watch pupation and development of the adult when rearing *D. dimidiatus* Bergsträsser. This is shown in a sequence of 26 photographs. The actual pupation takes 45 minutes when the beetle sheds its larval skin. The eclosion of a pupa also takes 45 minutes during which its stretches its unfolding elytra and wings as the skin tears across the back. After eclosion it takes eight hours from being white to go yellow, and a further eleven hours to take on typical adult colouring.

HENDRIKS P 2020. Verpopping van de veengeelgerande waterroofkever (Coleoptera: Dytiscidae: *Dytiscus dimidiatus*). *Entomologische Berichten* **80** 59-67.

CENTRAL EUROPEAN DIVERSITY DOWN

Hydradephaga were surveyed in southern Germany in 1991-1995, 2007/8 and 2017/18. Eight-one species were found with an annual decline of about 1% and abundance at 20%. Community composition also changed over time partly reflecting natural succession processes. Moorland beetles suffered a distinct decline. Lower abundances and fewer species could be linked to site with a conductivity of 600 µS/cm. The correspondent is Jürgen Schmidl.

ROTH N, ZODER S, ZAMAN A A, THORN S & SCHMIDL J 2020. Long-term monitoring reveals decreasing water beetle diversity, loss of specialists and community shifts over the past 28 years. *Insect Conservation and Diversity doi*: 10.111/icad.12411 140-150.

TAIWANESE COELOSTOMA

Seven species are recognised from Taiwan including the newly described *C.* (*Lachnocoelostoma*) *taiwanense*. Another species, *C. vagum* d'Orchymont, is left out of this list until some vouchers can be found. The corresponding author is Fang-Shuo Hu.

LIU H-C, HU F-S & FIKÁČEK M 2020. Review of the genus *Coelostoma* of Taiwan with description of a new species (Coleoptera: Hydrophilidae). *Acta Entomologica Musei Nationalis Pragae* **60** 155-162.

AGABUS GUTTATUS IN POLAND

This rediscovery is from west central Poland.

BUCZYŃSKI P & WENDZONKA J 2020. Agabus guttatus guttatus (Paykull, 1798) (Coleoptera: Dytiscidae) stwierdzony pierwszy raz od 100 lat na Nizinie Wielkopolsko-Kujawskiej. {[Agabus guttatus guttatus (Paykull, 1798) (Coleoptera: Dytiscidae) rediscovered after 100 years in the Wielkopolsko-Kujawska Lowland] Wiadomości Entomologiczne 39 3-4.

LABOULBENIALES ON OCHTHEBIUS

Several new species of Laboulbeniales are described from beetles including *Hydrophilomyces deflexus* and *H. riberae* on *Ochthebius nanus* Stephens in Spain. *H. deflexus* was found between the hind coxae and *H. riberae* on the ventrites and below the elytral margins. Carles Hernando was the collector.

SANTAMARIA S, CUESTA-SEGURA A D & GUARDIA L 2020 (in press). New and remarkable species of Laboulbeniales (Ascomycota) from Spain. *Nova Hedwigia*, in press.

METHLES IN SARDINIA

Methles cribratellus is newly recorded for Sardinia in one of its typical habitats, Typha on black mud! With it were Hydaticus leander (Rossi), Ilybius meridionalis Aubé and Liopterus atriceps (Sharp). Photograph courtesy of the authors.

HENDRICH L & BALKE M 2020. Ein weiterer Fund des Schwimmkäfers *Methles cribratellus* (Fairmaire, 1880) von Sardinien. *Nachrichtblatt der Bayerischen Entomologen* **69** 16-19.



LAKE POSTREZHSKOYE, BELARUS

This is a dystrophic lake in the Berezinsky Biosphere Reserve. It doesn't seem to have been visited during the Club meeting there in 2013. Beetles dominate the list with 31 species including *Agabus biguttulus* (Thomson), *Hydroporus dorsalis* (Fab.), *H. elongatulus* Sturm, *Clemnius decoratus* (Gyllenhal) and *Limnebius parvulus* (Herbst).

RYNDEVICH S K, LUKASHUK A O, NATAROV V M & TOKARCHUK O V 2018. Water and amphibious insects (Insecta: Odonata, Ephemeroptera, Trichoptera, Hemiptera, Coleoptera) of Lake Postrezhskoye (Berezinsky Biosphere Reserve, Belarus) as an intact ecosystem. *Management of Specially Protected Natural Territories of Belarus. Collection of scientific papers.* 13 79-89. [In Russian with English abstract]

S'ALBUFERA, MALLORCA





Forty-nine species are recorded from the Parc Natural de s'Albufera. At about 1700 ha this is the largest wetland area in the Balearics. There are abandoned canals, reedbeds and lagoons largely protected from the sea by dunes. Records go back to at least 1915 but most of this work is based on surveys in 2011-15. Species include

Laccophilus poecilus Klug, Bidessus pumilus (Aubé) Eretes griseus Fab., Helophorus illustris Sharp, Enochrus segmentinotatus (Kuwert), Cercyon subsulcatus Rey, Ochthebius deletus Rey, Botriophorus atomus Mulsant & Rey, and Contacyphon lindbergi (Nyholm). Water abstraction and intensive agriculture around its periphery pose major problems for ecosystem recovery. Nick Riddiford has supplied an aerial photograph and a shot of some of the volunteers working for TAIB, The Albufera International Biodiversity group.

RIDDIFORD N J & FOSTER G N 2020. The aquatic beetles (Coleoptera) of the Parc Natural de d'Albufera de Mallorca, Balearic Islands. *Bolleti – Societat d'Història Natural de las Balears* **63** 9-22.

EDINBURGH BOTANIC GARDEN

The pond in the Royal Botanic Garden was excavated some time before 1870, and there are 19th Century records from the RBG for *Hydroporus tessellatus* (Drapiez), *Hygrotus versicolor* (Schaller), *Ochthebius exsculptus* Germar and *Bagous alismatis* (Marsham). In the present day the pond's hydrology has been modelled so as to predict retention rates during "extreme" (as we used to call them in Britain before February 2020)



rainfall events. For example the pond might be expected to delay discharge by six minutes for a storm event of 15 minutes duration with a peak rate of rainfall of 227 mm per hour, or nine minutes including the surrounding rain garden. As one might expect that the flora of a botanic garden has been comprehensively surveyed: here we have, for example, 21 species of bryophyte and a promise to check old plant labels for more exotic flowering plants. The fauna is a bit more limited, the following beetles having been seen – *Haliplus flavicollis* Sturm, *H. sibiricus* Motschulsky, *Helophorus aequalis* Thomson, *H. brevipalpis* Bedel and *Elmis aenea* (Müller). The correspondent is Steve Birkinshaw.

KRIVTSOV V, BIRKINSHAW S, ARTHUR S, KNOTT D, MONFRIES R, WILSON K, CHRISTIE D, CHAMBERLAIN D, BROWNLESS P, KELLY D, BUCKMAN J, FORBES H & MONTEIRO Y 2020. *Philosophical Transactions of the Royal Society A* **378** 1-19.

HYDROPHILIDAE - PALEARCTIC CATALOGUE ONLINE

Marek Przewoźny has updated this catalogue. Go online to www.waterbeetles.eu and click on 2020. The catalogues there not only save money on printed paper but also a lot of shelf space! A boon!

PRZEWOŹNY M 2020. Catalogue of Palearctic Hydrophiloidea (Coleoptera). Internet version 2020-01-01.

RUSSIAN BIOINDICATORS OVER 40 YEARS

The title is great. Are the results exciting? Are beetles involved? Well, we are not really sure as the supplementary data just comprised strings of figures. Perhaps no water beetles were harmed in this study of "zoobenthos"? You think they might have named one bioindicator species.

OVASKAINEN O, WEIGEL B, POTYUTKO O & BUYVOLOV Y 2019. Long-term shifts in water quality show scale-dependent bioindicator responses across Russia – insights from 40-year long bioindicator monitoring program. *Ecological Indicators* **98** 476-482.

CZECH NATURE RESERVE



A year-long survey of this clearing in a western Bohemian forest with a naturally eutrophic lake (bottom left in image) yielded 317 species of beetle. These included *Haliplus fulvus* (Fab.), *Graphoderus zonatus* (Hoppe), and *Contacyphon kongsbergensis* Münster.

OUDA M 2020. Fauna brouků (Coleoptera) přírodní památky Velikonoční rybnék. Západočeské entomologické listy **11** 5-14.

ZANZIBAR (3AH3U6AP) HYDROPHILOIDEA

There are a series of papers in this issue from Sergey Ryndevich dating to 2017-18; something went wrong with the post earlier. These preliminary findings report the following genera:- Spercheus Kugelann, Allocoterus Kraatz, Regimbartia Zaitzev, Paracymus Thomson, Sternolophus Solier, Enochrus Thomson, Helochares Mulsant, Coelostoma Brullé, Cercyon Leach, Pachysternum Motschulsky, and Sphaeridium Fab.

RYNDEVICH S K 2017. Preliminary results of studying Hydrophiloidea (Coleoptera: Hydrophiloidea: Spercheidae, Hydrophilidae) in Zanzibar Islands. Digest of articles for an international scientific and practical conference dedicated to the memory of Professor Konstantin Mikhailovsky Yelsky, Grodno, March 15-17, 2017 191-192. [all in Russian]

EURASIAN HYDROPHILID NOTES

Cercyon bifenestratus Küster is newly recorded from China in Xinjiang. Records are given for C. analis (Paykull), C. cultriformis Wu & Pu, C. lencoranus Kuwert, and C. strandi Roubal, Coelostoma orbiculare Fab., Enochrus fuscipennis Thomson, Hydrobius rottenbergii Gerhardt, the true Megasternum concinnum (Marsham), M. immaculatum (Stephens), and M. prometheus Shatrovskiy. A syntype is designated for C. nigriceps (Marsham, 1802), a specimen in the Motschulsky collection in the Zoological Museum of Moscow State University.

RYNDEVICH S K 2017. New faunistic records of hydrophilid beetles (Coleoptera: Hydrophiloidea: Hydrophilidae) from Eurasia. *Bulletin of the Baranovichi State University*, Series Biological Sciences. Agricultural Sciences **5** 65-70. [in English with Russian abstract]

KALININGRAD LIGHT TRAPPING

In 2018 10,719 beetles in 173 species were light-trapped in the Curonian Spit. Despite the terrain, mainly dunes and pine forest, an impressive number of water beetles were caught - Haliplus ruficollis (De Geer), Ilybius ater (De Geer), I. fuliginosus (Fab.), I. guttiger (Gyllenhal), I. quadriguttatus (Lacordaire), Rhantus frontalis (Marsham), R. suturalis (MacLeay), Nartus grapii (Gyllenhal), Colymbetes fuscus (L.), Dytiscus dimidiatus Bergsträsser, Hydaticus seminiger (De Geer), H. transversalis (Pontoppidan), Hydroporus angustatus Sturm, H. dorsalis (Fab.) – not sure which species, H. obscurus Sturm, H. palustris (L.), Hydroglyphus geminus Hygrotus impressopunctatus (Schaller), Н. inaegualis parallellogrammus (Ahrens), H. polonicus (Aubé), Laccophilus minutus (L.), Helophorus brevipalpis Bedel, H. strigifrons Thomson, Hydrochus elongatus (Schaller), Berosus spinosus (von Steven), Laccobius minutus (L.), Hydrobius fuscipes (L.), Hydrochara caraboides (L.), Hydrophilus aterrimus Eschscholtz, Anacaena lutescens (Stephens), Cymbiodyta marginella (Fab.), Enochrus bicolor (Fab.), E. coarctatus (Gredler), E. melanocephalus (Olivier), E. quadripunctatus (Herbst), E. testaceus (Fab.), 9 species of Cercyon, Cryptopleurum subtile Sharp. Hydraena palustris Erichson, Ochthebius minimus (Fab.), two Contacyphon, Augyles hispidulus (Kiesenwetter), Heterocerus fenestratus (Thunberg), and H. fusculus Kiesenwetter. The catches were dominated by hydrophilids, staphylinids and heterocerids. H. polonicus and B. spinosus are newly recorded from Kaliningrad.

ALEKSEEV V I & SHAPOVAL A P 2019. Beetles (Insecta, Coleoptera), sampled with use of light trap on the Curonian Spit: the materials of the sixth season. Acta Biologica Sibirica 5 (2) 68-82.

VERRALL DAY 2020

Some of us mourned the passing of Commendatore Antonio Carluccio in 2017 at the age of 80. He could often be seen in one of his chain of restaurants, Carluccio's, the one roughly opposite South Kensington Tube Station. Sadly, that one and all currently the others are

> administration as a result of the coronavirus outbreak.

Verrall Day is





usually scheduled as the first Wednesday in March, with a dinner commemorating the entomologist George Verrall (1848-1911). Some Balfour-Browne Club members have been in attendance at the Verrall Supper for more than fifty years, originally in a Lyon's Corner House and then mainly in the premises of Imperial College, culminating in Verrall's Centenary in 2011. That year was also marked by our first managing to get all three of the first tickets issued. A clash with a dinner set up for Boris Johnson, then Mayor of London, meant that later suppers were moved to the Rembrandt, a posh hotel opposite the Victoria & Albert Museum. Poshness apart, the slowness of service and the acoustics provided the last straw in 2018, because it was only when some of us got up to leave that we found that the speeches were still going on at the other end of the room! So, in 2019 we gathered for our own "Verrall" in the happy din of a Carluccio's in full swing. It seemed somehow appropriate that the disposal of some butterfly books belonging to the Balfour-Browne Club Library supported this venture [Jack Balfour-Browne is on record for saying "if there is any difficulty, just sell a book!"]. Even now though there is a guilty feeling about quitting the Verrall proper, tempered by the absence of terrestrial coleopterists from the main event. In 2020 no books were sold and we reenacted in Carluccio's a "tradition" of 2000 in Poitiers when Professor Balfour-Browne's pond net magically extracted the funds to pay for dinner – see *Latissimus* 13 21. Assuming we survive into 2021 where will we be on the first Wednesday of March? And will we still have late night recitals?

MEGAPORUS LARVAE

Megaporus is a dytiscid genus within the Sternopriscina found in Australia, New Guinea and New Caledonia. The most striking feature of these larvae is their very long siphon.

ALARIE Y, MICHAT M C & WATTS C H S 2020. Larval morphology of *Megaporus* Brinck, 1843 (Coleoptera: Dytiscidae): descriptions of *M. hamatus* (Clark, 1862) and *M. gardnerii* (Clark, 1862) and phylogenetic considerations. *The Coleopterists Bulletin* **74** 139-160.

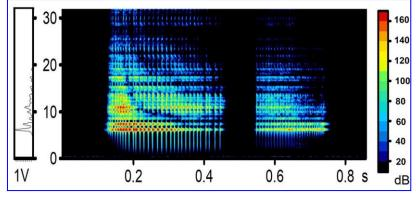
BELARUS & UKRAINE: NEW RECORDS

Hydrobius rottenbergii Gerhardt is newly recorded from Ukraine. Other Ukrainian records are provided for *Colymbetes semenowi* (Jakovlev) and *Enochrus halophilus* (Bedel). Modern records for Belarus are for *Enochrus bicolor* (Fab.) and *Limnoxenus niger* (Gmelin).

RYNDEVICH S K 2017. Contribution to fauna of Hydrophilidae and Dytiscidae (Insecta: Coleoptera) of Belarus and Ukraine. Actual problems in zoology in Belarus: collection of articles from XI Conference dedicated to the 10th anniversary of the foundation of the Scientific and Production Association, Belarus, Minsk, November 1-3, 2017 **2** 16-19.

CHIRP CHIRP FOR THE SQUEAK BEETLE

The plectra and pars stridens of the stridulatory apparatus were examined both sexes of the squeak beetle, and only partes stridens the differed slightly between the sexes, probably enough for sound production being part of communication,



as well as an antipredator device. The call is in two parts, probably relating to the forward and backward strokes of the 7th ventrite against the partes stridens. The correspondent is David Bilton.

BLAIR J & BILTON D T 2020. The call of the squeak beetle: bioacoustics of *Hygrobia hermanni* (Fabricius, 1775) revisited (Coleoptera: Hygrobiidae). *Aquatic Insects* doi.org/10.1080/01650424.2020.1726963 14 pp.

CHOROLOGY EXPLAINED

Range names are discussed with particular reference to Hydrophiloidea.

RYNDEVICH S K 2017. Principles of construction of range names and typology of range of insects on the example of superfamily Hydrophiloidea (Insect: Coleoptera). Results and prospects of entomological development in Eastern Europe. Digest of papers II International Scientific and Applied Conference, 6-8 September, Minsk 351-365. [in Russian with English summary]

HELSINKI – BLUE INFRASTRUCTURE

Using activity traps in the Helsinki Metropolitan Area Wenfei Liao found that urbanisation reduced the number of species of dytiscid but not their abundance. Dytiscids preferred ponds with gently sloping edges and there were 80% more species and 79% greater abundance in ponds without fish, but medium to large-sized species were better able to coexist with fish. The diversity of ponds in an urban setting is to be encouraged, preferably with some having no fish. Blue infrastructure of urban areas is just as important as green infrastructure. A total of 39 species was identified from 525 individuals caught. Interesting species recorded include *Ilybius angustior* (Gyllenhal), *I. crassus* Thomson, *I. subtilis* (Erichson), *I. wasastjernae* (Sahlberg), *Colymbetes paykulli* Erichson, *Dytiscus circumcinctus* Ahrens, three species of *Graphoderus*, and *Hydroporus notatus* Sturm.

Wenfei assures us that not all Helsinki ponds look as idyllic as this one at Annala in the Old Town.

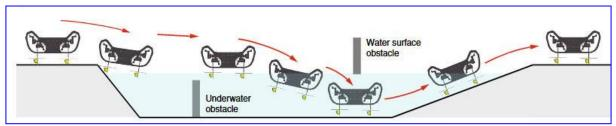


LAIO W, VENN S & NIEMALÄ J 2020. Environmental determinants of diving beetle assemblages (Coleoptera: Dytiscidae) in an urban landscape. *Biodiversity and Conservation* doi.org/10.1007/s10531-202-01977-9

WATER BEETLERS IN LOCKDOWN?

Those water beetles who survive the 2020 Coronavirus-19 Pandemic will presumably not only have put their house into decorative order but also their collection and their data as well. It has been suggested that there will be a baby boom afterwards, and one might also expect a scientific paper boom. Any other ideas?

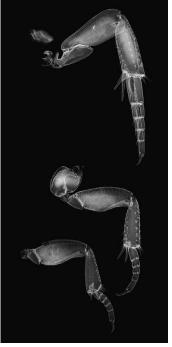
Modelling Professor Whittlesey's paper on modelling water beetle swimming has already been reviewed (*Latissimus* 31 17). More recent interest has been around developing microbots. For example Yufeng Chen *et al.* (2018) produced one weighing 1.6 grams that was amphibious walking on and under water and regaining



dry land. (image courtesy of SpringerNature). In addition to features of all bots this one had a pad on each foot that could set up a local electric field to reduce surface tension. Perhaps we should all be making our own beetles out of Technic LEGO®? CHEN Y, DOSHI N, GOLDBERG B, WANG H & WOOD R J 2018. Controllable water surface to underwater transition through electrowetting in a hybrid terrestrial-aquatic microbot. *Nature Communications* **9** 1-11.

Microscope work Mike Samworth, Secretary to the Postal Microscopical Society, has taken the time to look at the microscope collection of the late Douglas T. Richardson. Here, for example, are the legs of *Agabus guttatus* (Paykull) (© Mike Samworth). Rather than just leaving a beetle on a card take it to bits so as to appreciate its fine structure!

Read the Classics and spot the beetle connections. Some coleopterists are well known in the literature. Take the Moluccan trader Stein in Joseph Conrad's *Lord Jim* – Stein is generally thought to be based on Alfred Russell Wallace – there is a weak link with David Sharp in that one of Conrad's closest friends was Don Roberto, whose father was Sharp's sole patient for sixteen years. "He [Stein] was also a naturalist of some distinction, or perhaps I should say a learned collector. Entomology was his special study. His collection of Buprestidae and Longicorns - beetles all - horrible miniature monsters, looking malevolent in death and immobility, and his cabinet of butterflies, beautiful and hovering under the glass of cases on lifeless wings, had spread his fame far over the



earth." And then there is George Eliot's *Middlemarch*, in which appeared Farebrother, minister to Tertius Lydgate, a scientific doctor. Farebrother claimed from Lydgate the fulfilment of a promise to come and see him. "I can't let you off, you know, because I have some beetles to show you. We collectors feel an interest in every new man till he has seen all we have to show him." Eliot was the pen name of Mary Ann Evans, a friend of the philosopher Herbert Spencer (he gave Darwin 'survival of the fittest') and who was in turn a friend of David Sharp. That reference to beetle collecting must have stemmed from some dealings with Sharp. Thanks go to Rob Close for drawing attention to the *Middlemarch* link.

LET THE HOLY DIVER LEAD THE QUEST FOR WATER Anders N. Nilsson

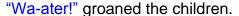
It is not unusual to find children's books dealing with insects. Normally the insects are being represented by butterflies or aculeate wasps like bees or ants. Beetles tend to be a lot scarcer and water beetles rare to say the least. I therefore would like to present an example of a story in which a diving beetle contributes to save the life of the two Russian children Karik and Valya as well as their mentor Professor Enotoff.

It all happens in the classic Russian children's book *The extraordinary adventures* of *Karik and Valya*, written by Yan Larri and first published in Russian in 1937, first serialised in the journal *Kostjor* and later in the same year as a separate book. There is an English translation from 1945. Whereas the Russian original was illustrated with black and white rather surrealistic photomontage, the British edition had original drawings by Grace Lodge, a few of them in colour.

The book was later translated into many different European languages including a good number of editions in Russia. In 1987 it was also filmed for Russian television using back-projection and other photographic tricks, but without animation.

As the story goes the Professor has produced a substance that shrinks live animals and when the two kids swallow it they become assmall as lice. They fly on the back of an odonate to a pond outside town, followed by the Professor who shrinks himself in order to find and save the kids. Before being shrunk he has marked with a red flag on a pole a box with a substance that will return normal size when eaten. He finds the children and then they start their long and winding road back to the box. They encounter many different insects and spiders, and their bug interactions are used to provide the reader with knowledge about bugs' life.

Most of the adventures of the trio are related to not being eaten by bugs, but our tiny humans also require food and water to survive. Water is at time abundant and dangerous when rain drops are huge and trickles flood the landscape. But walking in dry surroundings during a warm day may also result in desiccation. This is where a diving beetle becomes the saviour, starting on page 79 of the British edition:





Swaving from side to side the Professor stood up. They must move on. But which In which way? direction would they find water. He leant against a tree and with his head stuck forward upon his chest he stared gloomily at the ground. Suddenly right beside him an earthy hillock started to move. Stones fell from its top to the ground around. Then suddenly the hillock split open. feelers stuck up into the air and from within the hillock a huge head appeared and then a dark body with a yellow edge slid out of the ground.

"Saved!" shouted the Professor. The children raised their heads from the ground.

"Get up! Here's the water!" he continued.

Having grasped the last word, the children both struggled up.

"Give us a drink!"

"In a minute or two you'll have a whole river but now we must accompany a very good friend of mine who is going to the water."

The Professor waved his hand to where at one side there stood the monster with the yellow streak cleaning the dust and dirt from its body. It was like a beetle of some sort, only this beetle was the size of a motor-bus.

"What is this?" whispered Karik.

"Dytiscus, the water beetle! It will lead us to the water!" said the Professor.

The water beetle stretched out its whiskers, turned to the right and confidently went ahead crashing its way through the grassy trees. The travellers ran behind it. They had all become more cheerful. Karik's eyes were glistening.

"But how does the water beetle know where the water is?" he croaked.

"Very simple, considering it lives and hunts in water. It could hardly get on without knowing."

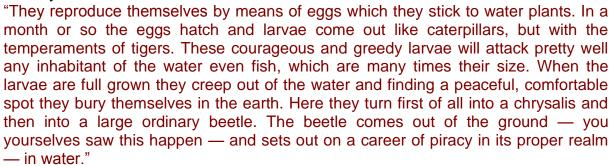


"Out of the earth."

"But why?" marvelled Valya.

"Well, it is such an amazing creature, is this water beetle."

As they followed in the wake of the beetle the Professor went on:



"But how does it know where the water is?"


"Well, how do birds know which is south when they fly away from us in the Autumn to winter in a warm climate?"

The Professor was talking without stopping. He knew well that a journey seems much shorter to those who travel talking. "This beetle," he continued, "is perhaps one of the most remarkable creatures in the world. You can come across it in any water butt. When you next see one look at it closely. Think, my dears, it charges over the water like a speed boat, dives like a diving duck, is able to sit at the bottom of a pond longer than a human diver, travels under the water as well as any submarine, flies through the air like an aeroplane and walks on dry land like a human.

You do not meet a creature like that everyday. Once I was — "

"Water!" screamed Valya.

Without waiting to hear what the Professor had to say both children rushed ahead.



Amid green foliage there was now mirrored a blue unruffled expanse of water.

The beetle made for the steep bank of the lake, hurled itself down into the water and vanished. Circles of waves spread across the mirror.

"Water!" "Water!"

On the bank of the lake there stood a tree with huge blue flowers. Dark leaves cast a dense cool shadow on the ground beneath.

Karik, not waiting, ran down a slope, jumped down and stretching out his arms flung himself in the water like the beetle had done.

Larri's story was also used in 1953 for the episode *Le Jardin Fantastique* of the French SF comic *Les Pionniers de l'Espérance* by Roger Lécureux and Raymond Poïvet, and first published in the magazine *Vaillant*. However, the scene with the diving beetle walking towards the water was not included in the comic. But at least a



diving beetle can be seen in a drawing of when Tsin-Lu, one of the four space pioneers, is being caught by the water spider's sticky threads. The diving beetle scene was also excluded from the 1987 Russian film version.

What Larri has to say about *Dytiscus* biology in the text cited above all make sense, and as a bonus an interesting question is raised but never answered. I here think of the question of which clues the diving beetle will use to find its way to the water? In the situation described, the water is obviously not within sight so visual clues have to be excluded. Flying water beetles are known to recognize water from the kind of light it reflects, a method of course not possible to apply when walking in dense vegetation. It is often stated in cowboy books that horses and cows have the ability to smell water from a distance, often resulting in thirsty

critters stampeding. As insects and mammals are very different kinds of animals, this remains a possibility at most for the diver. Finally, one could think that the ability to make use of the slope of the ground, if present, could turn out to be useful. Plenty of room for experiments to be carried out within this field.

LARRI Y 1937 Neobyknovennye prikljuchenija Karika i Vali. Leningrad: Detskaya Literatura. [first serialised in journal Kostjor]

LARRI Y 1945 *The extraordinary adventures of Karik and Valya* (translated by J. P. Mandeville and illustrated by Grace Lodge). London: Hutchinson's Books for Young People.

LÉCUREUX R & RAYMOND P 1988 Les Pionniers de l'Espérance. **4**, 1953 & 1956. Le Jardin Fantastique & Caluda. Paris: Futuropolis.

RODCHENKO V 2001 (1987) Neobyknovennye prikljuchenija Karika i Vali. DVD. St Petersburg: Lenfilm-Video.

Received April 2020

COLOMBIAN LIODESSUS



Another paper with a totally descriptive title right down to latinisation of the Laguna Verde at 3,300 metres asl in the Andes. There are now 32 American species in this genus, twelve of them from the Andes. Photograph courtesy of Brill.

BALKE M, OSPINA-TORRES R, SUAREZ-MEGNA Y & HENDRICH L 2020. *Liodessus lacunaviridis* sp. n. from the high Andes of Colombia (Coleoptera: Dytiscidae: Hydroporinae: Bidessini). *Tijdschrift voor Entomologie* doi 10.1163/22119434-20192084 1-5.

DESMOPACHRIA

D. manco, described from Guyana, is one of the smallest dytiscids at 1.2-1.3 mm long. D. mortimer is from Costa Rica and a little larger, 1.7 mm. The accompanying picture might give a clue as to the name Mortimer. Whenever I see the name Desmopachria I feel obliged to recognise a fellow johnian, Cardale Babington (1808-1895) WIKIPEDIA will tell you that he was a famous botanist and archaeologist but he took an interest in beetles alongside Charles Darwin when at Cambridge. The paper has illustrations of the male genitalia of 21 species in the convexa-convexa and convexa-signata species groups.

MILLER K B 2020. Two new species of *Desmopachria* Babington, 1841 in the *D. convexa* species group (Coleoptera, Adephaga, Dytiscidae, Hydroporinae, Hyphydrini). *ZooKeys* **923** 65-77.



GRAPHODERUS BILINEATUS HAPLOTYPES

In Italy *bilineatus* is only confirmed recently from Lake Pratignano. A sample from 2009 of mitochondrial COI DNA was compared with that from specimens obtained from Croatia, Hungary, Italy, and Lithuania. The analysis also included COI sequences from Austria, Germany, the Netherlands, Russia and Sweden obtained by Bram Koese and others previously. The Italian population appears to be based on a unique haplotype, suggesting an extreme bottlenecking process. More work needs to be done, for example checking on French and Swiss material, to establish the most appropriate donor population before embarking on a reintroduction. The correspondent is Alessandro Grapputo.

BOSCARI E, KOESE B, PALAZZINI CERQUETELLA M, FABBRI R & GRAPPUTO A 2020. Analyses of rare collection samples as conservation tool for the last known Italian population of *Graphoderus bilineatus* (Insecta: Coleoptera). *The European Zoological Journal* **2020** 131-137.

EXOCELINA UNDERGROUND

Exocelina is teetering on 200 species with the 198th (or is it the 197th?) being quite a surprise, having the full trappings of subterranean life plus the male antennae being club-like. It occurs in the Cameron Highlands on the Malay Peninsula, bridging the gap between the one species known from China and the rest in New Guinea (141 species), New Caledonia (37), Australia (16), Hawaii and Vanuatu (one each). E. sugayai is compared with E. abdita Balke et al., one of the two subterranean species known from Australia. It appears to hide in gravel bedd when disturbed, and it may well prefer coarser-grained substrata which do not clog the spaces between pebbles. DNA-wise E. sugayai is sister to the Chinese E. shizong Balke & Bergsten and the New Caledonian E. nehoue Balke et al.



BALKE M & RIBERA I 2020. A subterranean species of *Exocelina* diving beetle from the Malay Peninsula filling a 4,000 km distribution gap between Melanesia and southern China. *Subterranean Biology* **34** 25-37.

NEW SPECIES OF CERCYON

In China two new species of *Cercyon* s. str. are described, *bellus* and *biltoni*. *C. biltoni* gives the impression when viewed from above as having two dark spots near the sides of each elytron though these can be seen joined up when viewed from the side. *C. bellus* was caught at light and *C. biltoni* was found in forest litter and caught in baited pitfall traps. In Russia *C. retius* is described for the subgenus *Clinocercyon* d'Orchymont. It has mainly been found in badger dung. A distinctive feature is the microreticulation of the femora. *C. primoricus* is described from various types of decaying material. A key is provided to the six known species of *Clinocercyon*.

JIA F, LANG Z, RYNDEVICH S K & FIKÁČEK M 2019. Two new species and additional records of *Cercyon* Leach, 1817 from China (Coleoptera: Hydrophilidae). *Zootaxa* **4565** 501-514.

RYNDEVICH S K & PROKIN A A 2017. Two new species of *Cercyon* (*Clinocercycon*) from Russian Far East (Coleoptera: Hydrophilidae). *Zootaxa* **4300** 125-134.

INFRASUBSPECIFIC OR SUBSPECIFIC – A COMMENT ON ARTICLE 45.6 OF THE ICZN CODE Hans Fery

Nomenclature is boring stuff – for some of us more, for others less and only a few are really happy with it. But we all need a solid basis for what we are talking about. One issue is the formation of names when describing new taxa, another is handling of synonyms and homonyms etc, etc.

The newest version of the Code (ICZN 1999) gives a large number of rules (some newer amendments are added since), recommendations and, additionally, a Glossary. A large majority of the rules are well understandable, but there are several that are disputable and in some cases even the members of the Commission have different interpretations.

Especially problematic can be articles in the Code where terms like "unambiguously" are used and a very special one is article 45.6 which deals with "Determination of subspecific or infrasubspecific rank of names following a binomen". This article includes the adverb "unambiguously" twice and starts with a clear statement - "The rank denoted by a species-group name following a binomen is subspecific"; however, already in its third line it allows for an exception, some lines further on an exception to the exception and in its last part (45.6.4.1) an exception to the exception of the exception.

Of particular interest are names which contain additional terms like "variety", "form", "aberration", "morph" or some modification or abbreviations of these terms. And it can be very important to know whether such names are of infrasubspecific rank (and thus unavailable) or of subspecific rank (and thus available). In Hydradephaga such terms were in use mainly in the second part of the 19th and the first part of the 20th centuries, but I also know of two published after 2000.

Lingafelter and Nearns (2013) published a dichotomous key for the determination of subspecific or infrasubspecific rank which can be quite helpful. I believe, however, that some additions and precisions can improve its application. This is why I propose the following modification of their **Key for determining subspecific or infrasubspecific rank of names following a binomen (ICZN Article 45.6):**

	•
1.	Name includes no additional term like "variety", "form", "aberration" or "morph", or some modification or abbreviations of these termssubspecific.
-	Name includes an additional term of those given above
2.	Name includes the term "aberration" or "morph" or a modification or
	abbreviation of these terms infrasubspecific
_	Name does not include the former terms, but the term "variety" or "form" or
	some modifications or abbreviations of these terms
2	
3.	Name was published after 1960 infrasubspecific
-	Name was published before 1961 4
4.	Name was adopted as valid name of a species or subspecies or treated as
	senior homonym before 1985 (no matter what the content of the original work is
	indicating) subspecific
_	Name was not adopted as valid name of a species or subspecies or treated as
	senior homonym before 1985.
5.	The work indicates unambiguously that the name is infra-
ე.	
	subspecificinfrasubspecific
-	The work does not indicate unambiguously that the name is infra-
	subspecific subspecific
	1

As can be seen, the adverb "unambiguously" is still included and this may cause again some kind of irritation. However, the following examples may help in many cases (see also example 5 in Lingafelter & Nearns): A new trinominal name is proposed including the term "variety" or "form" and in the same publication another trinominal name is given by using the term "subspecies" – the name proposed as "variety" or "form" is infrasubspecific.

Although more or less included in the second part of couplet 5 of the key, the following example can help too: A new trinominal name is proposed including the term "variety" or "form" and the term "subspecies" is not used in the same publication; however, another trinominal name is given by using the term "aberration" or "morph"— since the latter name is clearly infrasubspecific the new name proposed as "variety" or "form" is subspecific.

It is possible that such rules cannot help in all cases and further contents of the respective original publication may lead to different results. However, isn't it better to have such a "vade mecum" than be helpless?

I want to close with a related issue. Recently, I had to decide whether the name *lugubris* – proposed by Ochs (1929 p 90) as "fa. $\[> \]$ *lugubris*" of *Gyretes dorsalis* Brullé, 1837 – has infrasubspecific or subspecific rank. Such "female forms" are not mentioned as such in the Code. It would be absurd if such names had to be treated with subspecific rank, and thus as available names. Fortunately, the Code is here quite precise: in the Glossary can be found under the entry "infrasubspecific entities": "*Specimen(s) within a species differing from other specimens in consequence of intrapopulational variability (e.g. opposite sexes, castes, gynandromorphs and intersexes, aberrant individuals, age and seasonal forms, variants of noninterrupted variability or polymorphism, differing generations).*" And such deviating female forms are no doubt what is called polymorphism. Some of us may ask why female forms like " $\[> \]$ *conformis* Kunze" of *Dytiscus marginalis* or " $\[> \]$ *deplanatus* Gyllenhal" of *Hydroporus erythrocephalus* are included in the main part of the *World Catalogue of Dytiscidae* (which lists only available names) – these names were originally published with specific rank, and thus are available forever.

LINGAFELTER S W & NEARNS E H 2013: Elucidating Article 45.6 of the International Code of Zoological Nomenclature: a dichotomous key for the determination of subspecific or infrasubspecific rank. *Zootaxa* **3709** (6) 597–600.

OCHS G 1929. Bestimmungstabelle der Gyrinidengattung *Gyretes* Brullé nebst Neubeschreibungen und kritischen Bemerkungen. *Koleopterologische Rundschau* **15** (2–3) 62–93.

OCHS G 1965: Vierter Beitrag zur Kenntnis der Taumelkäfer des Amazonas-Gebietes (Col., Gyrinidae). *Amazoniana* 1 (1) 36–73.

Received May 2020

Footnote by HF Georg Ochs (1965) was not at all in accord with the new nomenclatural rules (1958/1961) and wrote (my somewhat free translation from German): ".. a large complex of forms [and aberrations etc.; in the meaning of infrasubspecific entities] cannot anymore be named validly [legally]. A specialist, when working on a little investigated group, is thankful for every information about such forms; however, what has no name that cannot be catalogued. The so-called infrasubspecific categories belong to the knowledge of a species as well!"

FAMILY NAMES CHANGES

The original document was kaleidoscopically reviewed in *Latissimus* **30** 9-11. Changes affecting water beetles seem to be quite slight. Orectochilini Régimbart, 1882 is upstaged by Orectochilini Régimbart, 1880.

BOUCHARD P & BOUSQUET Y 2020. Additions and corrections to "Family-group names in Coleoptera (Insecta)". *ZooKeys* **922** 65-139.

IGNACIO RIBERA GALÁN 9 MARCH 1963 -15 APRIL 2020

Ignacio Ribera (Nacho for his family and friends) was born the second of six brothers (three boys and three girls). Ever since he was very young his passion was insects, mainly beetles, and particularly those living in water and caves. Very quickly, he started to collect and recognise the species and love Nature. In parallel, he began a biology degree studies at the Barcelona University, finishing it in five years and being awarded as the best student of Biology in the period 1981-1986. At the end of this period, he suffered a major problem with his kidneys, losing both of them. This caused him to need dialysis and to have a series of transplants including one kidney from his father. Obviously, this situation affected his career, but made him stronger and wiser.

After finishing his degree, he sought a research place at the Department of Ecology of the University of Barcelona. Unfortunately, it was not accepted because of prejudices concerning his illness. This provoked him to look for other investigation centres to follow with his passion: studying beetles. Thus, he began his PhD after getting a Spanish government fellowship to work in the CSIC-Barcelona (Laboratorio de Entomologia y Análisis Ambiental), finishing it in 1993. In parallel, he started a strong and crucial collaboration with Pedro Aguilera, who unfortunately died in 2008, and Carles Hernando, friends and field companions since then, always thinking about beetles. A few months later, Andrés Millán, from Murcia University, joined this fantastic and friendly Iberian group.



Because of a controversial situation at CSIC Barcelona, in 1993 he moved to Scotland and reinforced scientific and friend collaborations with Garth Foster, after meeting him in 1990 in Villamanín, Spain. But Ignacio was also happy looking for other collaborations and started scientific relationship with other recognised entomologists such as Robert Angus, Anders Nilsson, David Bilton, Philippe Ponel, Franck Bameul, Manfred Jäch and many others. The publications list is a good guide as to the number of these collaborators.

A few years later, in 1997, he spent a year at Murcia University trying to get a permanent position at the Spanish university and collaborating with the Aquatic Ecology group. Unfortunately, the Department of Zoology from this university failed to recognise his scientific and human value, probably because of a subjective interest rather than on scientific or academic criteria. A pity because the passage of time has shown that Nacho was one of the best Spanish entomologists we have ever had.

Ignacio returned to Britain and started a productive collaboration with Alfried Vogler from Imperial College, London. After three or four years he got a position in the Museo Nacional de Ciencias Naturales (Madrid, Spain) and later he moved to the Instituto de Biología Evolutiva-CSIC at Barcelona where he worked until the end. He was mainly an evolutionary biologist, but also a strong taxonomist, ecologist, ecophysiologist, macroecologist, and one of the best specialists in many other research topics. He also helped many research groups to develop with his scientific advice, particularly the Aquatic Ecology group from Murcia, where he was co-director of two Doctoral theses.



During all this time he has published an impressive number of papers, books and book chapters in the most important journals of the world. He visited all continents except Antarctica, where there are no beetles, and many countries looking for beetles, mainly those living in water. A lot of amazing anecdotes deserve to be remembered. Only a some of them here. We are sure if Ignacio continued with us he would fall to the ground laughing uncontrollably.......



GNF writes....As Andres indicates here some of us became acquainted with Ignacio at the first of the Club meetings in Cantabria, in June 1990. In July 1991 Ignacio visited Scotland and together with Davy McCracken, Philippe Ponel and Melanie Spirit we spent two days surveying the Borders Mosses. During a trip to Granada in September 1991 we ascended to 3,000 metres in the Sierra Nevada with Ignacio's sister Macucha (Macu). As tourists we were obliged to visit Alhambra, and also the Sierra y Cazorla Park where we were thrown out by the police. As a result of that problem in CSIC Barcelona GNF leapt at the chance to employ him in the Scottish Agricultural College, mainly to analyse data from an agroecological survey and data concerning traits in ground beetles. Ignacio's credentials as an ecologist go back to all that reading whilst undergoing dialysis, plus the benefits of studying under Ramon Margalef (1919-2004), Spain's first professor of ecology. GNF was obliged to ratify Ignacio's visitor status when he achieved 60 mph on the roundabout outside the police station in a car with a cracked windscreen: the police were not too concerned so long as the car had not been stolen. Some staff alongside GNF were not quite sure how to deal with such a seemingly reticent individual, especially when they began to realise how much he knew. "What do you do in Barcelona?" "In the morning we go to the Mediterranean to swim and in the afternoon we ski in the Pyrenees". Probably an old Barna joke, but that sort of thing goes down well. Ignacio's concern when working in Scotland was that he may have burnt his boats in Spain. But he got back to Madrid Museum, where he hosted the Club's meeting in the Sierra Guadarrama in 2007. He pointed out then that now he had the Spanish equivalent of "tenure" he did not need to do anything. The publications file suggests that he had other plans! The modern Palaearctic checklist owes a lot to his genetic analyses in association with several postgraduate students, and his contributions

biogeography will have a lasting impact. Socially he helped to set up several Club meetings, and he has been greatly missed from recent meetings. Condolences go to his wife Ali Cieslak and son Bernard, also to his parents Andres and Rosalia, brothers Andres and Javi, and sisters Belen, Elisa and, last but never least, Macu.

Carles Hernando writes.....

Morocco During a dinner in early 1997, Ignacio, Carles and Pedro Aguilera began to talk about the possibility of an entomological trip to a geographical area where aquatic beetles were poorly studied. Tropical countries were immediately ruled out owing to Ignacio's illness as he could not take any kind of preventive vaccines, so they decided to go to Morocco, close to Barcelona, where one could go by car without problems and, most importantly, the water beetle fauna was poorly studied, only the north-west part having been moderately studied. The first trip was in April 1997. The country fascinated us and the entomological results were excellent. On the way back, stopping in Murcia, at Andrés Millán, home who was immediately imbued with that enthusiasm, listening to the anecdotes Ignacio, Pedro and Carles explained during a copious Murcian dinner. Thus, in the next trip to Morocco a few months later in July of the same year, Andrés became part of the "Morocco" group. The four friends made many more trips to Morocco, but the second trip to this country would be a good example to explain Ignacio's global vision of Nature and science: In May 1997 an article was published (Benabid & Cuzin 1997) on the special botanical characteristics of the Anti-Atlas mountains. At the southernmost end of these mountains and close to the Atlantic Ocean, authors described a rugged terrain, difficult to access and with a significant population of Dragon Trees never found before by botanists. Individuals of such population were considered to be a distinct subspecies (Dracaena draco L. ajgal Benabid & Cuzin). Ignacio thought that if the site had special botanical characteristics, this could also be reflected in the aquatic beetles community, it was enough to consult the beetle catalogues of Morocco to verify that there were no data from that area of Morocco, so two months after the publication of the article we were travelling to the Anti-Atlas, from where we returned with the first data on aquatic beetles in this area and with five species new to science!

BENABID A & CUZIN F 1997. Populations de dragonnier (*Dracaena draco* L. subsp. *ajgal* Benabid & Cuzin) au Maroc: valeurs taxinomique, biogéographique et phytosociologique. *Comptes Rendus de l'Académie des Sciences, Series III, Sciences de la Vie* **320** 267-277.

Vienna In March 1998 Ignacio and Carles travelled for the first time to the Natural History Museum at Vienna. In the first years, the trips were always by car, driving from Barcelona, even from London on one occasion. They spent almost two days on the road. Sometimes, they slept in rest areas, inside the car. In others it would have been better to move with a sled because of the accumulated snow! For Ignacio, this museum was one of the most important in the world and the Mecca for water beetles and coleopterologists! Whenever he had the occasion, he commented on the splendid treatment and facilities received by the museum staff and collaborators: Manfred Jäch, Harald Schönmann, Helena Shaverdo, Harald Shildhammer, Ms. Fuchs and so many others ... Immediately these visits to the Vienna Museum became part of a whole tradition, which has lasted over the last twenty-two years. Their last visit was in July 2019, with Ignacio's health somewhat diminished, but capable of enjoying for the last time together the friendship of their Austrian colleagues, the city walks, the coffee bars and the water beetles species in the Museum.

Species described by Ignacio Ribera

COLEOPTERA

Carabidae

1 Parazuphium aguilerai Andújar, Hernando & Ribera, 2011 (Morocco)

Dytiscidae

- 2 Deronectes fosteri Aguilera & Ribera, 1996 (Spain)
- 3 Graptodytes eremitus Ribera & Faille, 2010 (Morocco)
- 4 Hydroporus bithynicus Hernando, Aguilera, Castro & Ribera, 2012 (Turkey)
- 5 Iberoporus pluto Ribera & Reboleira, 2019 (Portugal)
- 6 Agabus (Gaurodytes) ramblae Millán & Ribera, 2001 (Spain)
- 7 Agabus alexandrae Ribera, Hernando & Aguilera, 2001 (Morocco)
- 8 Ilybius minakawai Nilsson & Ribera, 2007 (Russia)
- 9 Meladema lepidoptera Bilton & Ribera, 2017 (France, Italy)
- 10 Exocelina sugayai Balke & Ribera, 2020 (Borneo)
- 11 Rhantus monteithi Balke, Wewalka, Alarie & Ribera, 2007 (New Caledonia)
- 12 Rhantus pollerbauerae Balke, Wewalka, Alarie & Ribera, 2007 (New Caledonia)
- 13 Rhantus bula Balke, Wewalka, Alarie & Ribera, 2007 (Fiji)
- 14 Rhantus kini Balke, Wewalka, Alarie & Ribera, 2007 (Fiji)
- 15 Microdytes trontelji Wewalka, Ribera & Balke, 2007 (China)

Aspidytidae

- 16 Aspidytes niobe Ribera, Beutel, Balke & Vogler, 2002 (South Africa)
- 17 Aspidytes wrasei Balke, Ribera & Beutel, 2003 (China)

Leiodidae

- 18 Sciaphyes shestakovi Fresneda, Ribera & Grebennikov 2011 (Russia)
- 19 Aphaobius haraldi Faille, Ribera & Fresneda 2016 (Austria)
- 20 Speonemadus brusteli Fresneda, Faille, Fery & Ribera, 2019 (Morocco)
- 21 Speonemadus comasi Fresneda, Faille, Fery & Ribera, 2019 (Morocco)

Hydraenidae

- 22 Hydraena (Hydraena) naja Ribera, Hernando & Cieslak, 2019 (Oman)
- 23 Hydraena (Hydraena) diazi Trizzino, Jäch & Ribera, 2011 (Spain, France)
- 24 Hydraena (Hydraena) fosterorum Trizzino, Jäch & Ribera, 2011 (Spain)
- 25 Hydraena (Hydraena) marcosae Aguilera, Hernando & Ribera, 1997 (Spain)
- 26 Hydraena (Hydraenopsis) pagaluensis Hernando & Ribera, 2001 (Annobon Island)
- 27 Hydraena (Hydraenopsis) bubi Hernando & Ribera, 2017 (Bioko Island)
- 28 Hydraena (Hydraenopsis) grebennikovi Hernando & Ribera, 2017 (Bioko Island)
- 29 Hydraenida guerreroi Ribera, 2000 (Chile)
- 30 Ochthebius (Ochthebius) alhajarensis Ribera, Hernando & Cieslak, 2019 (Oman)
- 31 Ochthebius (Ochthebius) bernard Ribera, Hernando & Cieslak, 2019 (Oman)
- 32 Ochthebius (Ochthebius) caesaraugustae Jäch, Ribera & Aguilera, 1998 (Spain)
- 33 Ochthebius (Asiobates) irenae Ribera & Millán, 1999 (Spain)
- 34 Ochthebius (Enicocerus) aguilerai Ribera, Castro & Hernando, 2010 (Spain)
- 35 Ochthebius (Cobalius) lanthanus Ribera & Foster, 2018 (Canary Is.)
- 36 Ochthebius (Micragasma) minoicus Hernando, Villastrigo & Ribera 2017 (Crete)

- 37 Ochthebius (Aulacochthebius) libertarius Aguilera, Ribera & Hernando, 1998 (Morocco)
- 38 Limnebius alibeii Hernando, Aguilera & Ribera, 1999 (Morocco)
- 39 Limnebius zaerensis Hernando, Aguilera & Ribera, 2008 (Morocco)
- 40 Limnebius aguilerai Ribera & Millán, 1998 (Morocco)
- 41 Limnebius millani Ribera & Hernando, 1998 (Spain)
- 42 Limnebius monfortei Fresneda & Ribera, 1999 (Spain)
- 43 Limnebius ordunyai Fresneda & Ribera, 1999 (Spain)

Hydrophilidae

- 44 Laccobius gloriana Gentili & Ribera, 1998 (Spain)
- 45 Agraphydrus elongatus Ribera, Hernando & Cieslak, 2019 (Oman) **Hydrochidae**
- 46 Hydrochus tariqui Ribera, Hernando & Aguilera, 1999 (Spain)
- 47 Hydrochus farsicus Hidalgo-Galiana, Jäch & Ribera, 2010 (Iran) Scirtidae
- 48 Contacyphon lithophilus (Hernando, Aguilera & Ribera, 2003) (Morocco)
- 49 *Hydrocyphon gereckei* Hernando, Aguilera & Ribera, 2004 (Morocco) **Elmidae**
- 50 Oulimnius jaechi Hernando, Ribera & Aguilera, 1998 (Morocco)
- 51 *Limnius stygius* Hernando, Aguilera & Ribera, 2001 (Morocco) **Limnichidae**
- 52 Limnichus mateui Hernando & Ribera, 1998 (Gabon)
- 53 Limnichomorphus puetzi Hernando & Ribera, 2004 (Nepal)
- 54 Limnichomorphus ciampori Hernando & Ribera, 2003 (Malaysia)
- 55 Geolimnichus endroedyi Hernando & Ribera, 2004 (South Africa)
- 56 Geolimnichus coprophilus Hernando & Ribera, 2004 (South Africa)
- 57 Pelochares fauveli Hernando & Ribera, 2010 (New Caledonia)
- 58 Pelochares sinbad Hernando & Ribera, 2014 (Oman, UAE)
- 59 Pelochares sabaeanus Hernando & Ribera, 2014 (Yemen)
- 60 Phalacrichus max Ribera & Hernando, 2008 (Peru)
- 61 Phalacrichus semicaecus Hernando & Ribera, 2003
- 62 Platypelochares periculosissimus Ribera & Hernando, 1999 (Vietnam, Myanmar, Thailand & Laos)
- 63 Platypelochares petrus Ribera & Hernando, 1999 (Malaysia)
- 64 Platypelochares electricus Hernando, Szawaryn & Ribera, 2018 (Baltic amber)
- 65 Tricholimnichus maior Hernando & Ribera, 2001 (Malaysia, Borneo)
- 66 Tricholimnichus minor Hernando & Ribera, 2001 (Malaysia, Borneo)
- 67 Tricholimnichus sabahesis Hernando & Ribera, 2001 (Malaysia, Borneo)
- 68 Cyclolimnichus jaechi Hernando & Ribera, 2000 (Kenya)
- 69 Cyclolimnichus ovalis Hernando & Ribera, 2000 (Cameroon)
- 70 Cyclolimnichus dentoni Hernando & Ribera, 2000 (Cameroon)
- 71 Caccothryptus occidentalis Hernando & Ribera, 2017 (India)
- 72 Caccothryptus schillhammeri Hernando & Ribera, 2017 (Myanmar)
- 73 Caccothryptus thai Hernando & Ribera, 2017 (Thailand)
- 74 Caccothryptus auratus Hernando & Ribera, 2014 (Thailand)
- 75 Caccothryptus jujianensis Hernando & Ribera, 2014 (China)

- 76 Caccothryptus jaechi Hernando & Ribera, 2014 (Indonesia, Sulawesi)
- 77 Caccothryptus jendeki Hernando & Ribera, 2014 (India)
- 78 Caccothryptus malickyi Hernando & Ribera, 2014 (Vietnam)
- 79 Caccothryptus luzonensis Hernando & Ribera, 2014 (Philippines)
- 80 Caccothryptus nanus Hernando & Ribera, 2014 (Philippines)
- 81 Caccothryptus nepalensis Hernando & Ribera, 2014 (Nepal)
- 82 Caccothryptus schuhi Hernando & Ribera, 2014 (Indonesia, Java)
- 83 Caccothryptus sinensis Hernando & Ribera, 2014 (China)
- 84 Caccothryptus sulawesianus Hernando & Ribera, 2014 (Indonesia, Sulawesi)
- 85 Caccothryptus ticaoensis Hernando & Ribera, 2014 (Philippines)
- 86 Caccothryptus wooldridgei Hernando & Ribera, 2014 (Indonesia, Sulawesi)
- 87 Caccothryptus zetteli Hernando & Ribera, 2014 (Philippines)
- 88 Resachus schuhi Hernando & Ribera, 2006 (Madagascar)
- 89 Byrrhinus helicophallus Hernando & Ribera, 2014 (Yemen)
- 90 Byrrhinus socotrensis Hernando & Ribera, 2014 (Yemen, Socotra Is.)
- 91 Mexico splendens (Hernando & Ribera, 2003) (Tonga)
- 92 Hyphalus crowsoni Hernando & Ribera, 2000 (Seychelles)
- 93 Hyphalus madli Hernando & Ribera, 2004 (Seychelles)
- 94 Palaeoersachus bicarinatus Pütz, Hernando & Ribera, 2004 (Baltic amber)

 Malachiidae
- 95 Brachemys (Atelestodes) minotaurus Hernando & Ribera, 2019 (Crete)

NEMATOMORPHA

Gordiidae

- 96 Gordionus linourgos Villalobos, Ribera & Downie, 1999 (Scotland, UK)
- 97 Gordionus diligens Villalobos, Ribera & Downie, 1999 (Scotland, UK)

New Family

1 Aspyditidae Ribera, Beutel, Balke & Vogler, 2002

New genera

Dytiscidae

- 1 Clarkhydrus Fery & Ribera, 2018
- 2 Hornectes Fery & Ribera, 2018
- 3 Iberonectes Fery & Ribera, 2018
- 4 Larsonectes Fery & Ribera, 2018
- 5 Leconectes Fery & Ribera, 2018
- 6 Mystonectes Fery & Ribera, 2018
- 7 Nectoboreus Fery & Ribera, 2018
- 8 Nectomimus Fery & Ribera, 2018
- 9 Zaitzevhydrus Fery & Ribera, 2018
- 10 Clemnius Villastrigo, Ribera, Manuel, Millán & Fery, 2017

Aspyditidae

11 Aspydites Ribera, Beutel, Balke & Vogler, 2002

Hydraenidae

12 Angiochthebius Jäch & Ribera, 2018 (subgenus of Ochthebius)

Limnichidae

- 13 Tricholimnichus Hernando & Ribera, 2001
- 14 Geolimnichus Hernando & Ribera, 2004

- 15 Palaeoersachus Pütz, Hernando & Ribera, 2004
- 16 Pseudothryptus Hernando & Ribera, 2005

New subgenera

- 1 Cyclopius Villastrigo, Ribera, Manuel, Millán & Fery, 2017 (subgenus of Clemnius)
- 2 Leptolambus Villastrigo, Ribera, Manuel, Millán & Fery, 2017 (subgenus of *Hygrotus*)

Patronymics

COLEOPTERA

Carabidae

1 Trechus (Trechus) riberai Faille & Valenzuela, 2019 (Spain)

Dytiscidae

- 2 Boreonectes riberae (Dutton & Angus, 2007) (Turkey)
- 3 Deronectes riberai Fery & Hosseinie, 1998 (Turkey & Iraq)

Hydraenidae

4 *Hydraena (Hydraena) riberai* Jäch, Hernando & Aguilera, 1998 (Morocco) **Staphylinidae**

- 5 Mayetia amicorum Hernando, 2005 (Spain, Basc Country) (ex-aequo with other entomologist friends)
- 6 Paratyphlus riberai Hernando, 2015 (Spain, Catalonia)

FUNGI ASCOMYCOTA

Laboulbeniales

7 Hydrophilomyces riberae Santamaria, 2020 in press (Spain) (host Ochthebius nanus Stephens)

1988

RIBERA I, ISART J & VALLE M A N 1988. Contribución al conocimiento de los Coleópteros acuáticos (Coleoptera: Adephaga) de la Cerdaña. In *Act. III Congreso Ibérico de Entomología*. *Asociacíon Española de Entomología* 637-650, Granada.

1990

RIBERA I & FOSTER G N 1990. Uso de coleópteros acuaticos como indicadores biologicos. Libro de Resumenes, VI Congreso Español de Limnología p. 44.

RIBERA GALÁN I. & ISART J 1990. Coexistencia de especies del genero *Graptodytes* (Coleoptera, Dytiscidae) en los estanques de Capmany (Gerona): morfometria y ecologia. *Abstracts, IV Congreso Ibérico de Entomología, Gerona* 71-72.

1991

RIBERA GALÁN I 1991. *Estudio de los Hydradephaga (Coleoptera) del Pirineo y Prepirineo: morfometría y ecología*. Ph. D. thesis, University of Barcelona. This thesis was examined in December 1991. The Club has a hard copy.

RIBERA I & FOSTER G N 1991. *Hydroporus longicornis* Sharp (Coleoptera: Dytiscidae) rediscovered in Ireland. *Irish Naturalists' Journal* **23** 507.

1992

RIBERA GALÁN I 1992. Estudio de los hydradephaga (Coleóptera) del Pirineo y Prepirineo. ISBN 84 475 0048 9. [Microforma] Publicacions Universitat de Barcelona, Gran Via de les Corts Catalanes 585, 08007 Barcelona.

RIBERA I & ISART J 1992. Morphometric study of the Dytiscidae (Coleoptera, Adephaga, from the Pyrenaic and Prepyrenaic mountains. *In* M. Zunino, X. Belles & M. Blas (eds) *Advances in Coleopterology*. Asociacion Europea de Coleopterologia 233-248.

RIBERA I & ISART J 1992. Relación entre morfometría y tipo de natación en los Dytiscoidea (Coleoptera: Hygrobiidae, Noteridae, Dytiscidae). Actas do V Congresso Ibérica de Entomologia, Suplemento no. 3 ao Boletim da Sociedade Portuguesa de Entomologia 353-362.

1993

RIBERA I 1993. Two strategies to cope with temporary habitats used by some Pyrenean Hydradephaga. *Latissimus* 2 2-5.

RIBERA GALÁN I & FOSTER G N 1993. Uso de Coleópteros acuáticos como indicadores biologicos. *Elytron* **6** (1992) 61-75.

RIBERA I, HERNANDO C, FRESNEDA P, AGUILERA P, FOSTER G N & BIGNAL S 1993. A preliminary checklist of the Hydradephaga from the Pyrenees. *Latissimus* 3 6-9.

VALLADARES L F & RIBERA I 1993. Sobre la presencia de *Hydrochara caraboides* (Linnaeus, 1758) e *Hydrophilus piceus* (Linnaeus, 1758) en la Península Ibérica (Coleoptera: Hydrophilidae). *Zoologica Baetica* **4** 7-12.

1994

AGUILERA P & RIBERA I 1994. *Berosus jaechi* Schödl in the Iberian Peninsula. *Latissimus* 4 3.

RIBERA I & ISART J 1994. Classification of the communities of Hydradephaga (Coleoptera) from the Spanish Pyrenees. *Verhandlungen des Internationalen Verein Limnologie* **25** 2475-2477.

RIBERA I, ISART J & RÉGIL J A 1994. Coleópteros acuáticos de los estanys de Capmany (Girona): Hydradephaga. *Scientia gerundensis* **20** 17-34.

1995

RIBERA I 1995. Sex ratios and intersexual size and shape differences in selected Hydradephaga species from the Pyrenees (Coleoptera: Noteridae, Hygrobiidae, Dytiscidae). *Elytron* **8** (1994) 79-92.

RIBERA I & AGUILERA P 1995. Coleópteros acuáticos de la provincia de Huesca (Aragón, España). *Zapateri, Revista aragonesa de entomología* **6** 7-34.

RIBERA I & AGUILERA P 1995. Heron predation on aquatic Coleoptera. Latissimus 5 1-2

RIBERA I & AGUILERA P 1995. Metodos de recolección y estudio de coleópteros acuáticos. *Boletin de la Sociedad entomologica Aragonesa* **12** 43-48.

RIBERA I, AGUILERA P, BILTON D T, FERY H, FRESNEDA J, HERNANDO C. & FOSTER G N 1995. Towards a critical checklist of Iberian water beetles – some old records reconsidered. *Latissimus* 6 3-7.

RIBERA I, ISART J & RÉGIL J A 1995. Autoecología de algunas especies de Hydradephaga (Coleoptera) de los Pirineos. I. Gyrinidae, Haliplidae, Noteridae e Hygrobiidae. *Zoologica baetica* **6** 33-58.

RIBERA I & NILSSON A N 1995. Morphometric patterns among diving beetles (Coleoptera: Noteridae, Hygrobiidae, and Dytiscidae). *Canadian Journal of Zoology* **73** 2243-2360.

1996

AGUILERA P & RIBERA I 1996. *Deronectes fosteri* sp. n. from northeastern Spain (Coleoptera: Dytiscidae). *Koleopterologische Rundschau* **66** 39-45.

AGUILERA P, RIBERA I & FOSTER G N 1996. Notes on *Hydraena (Phothydraena) atrata* Desbrochers des Loges, 1891, with comments on the Iberian species of the subgenus (Coleoptera: Hydraenidae). *Boletín de la Asociación Española de Entomología* 20 (102) 111-118.

ANGUS R B & RIBERA I 1996. Entomologia del Cuaternario. Boletin de la Sociedad entomologica Aragonesa **16** PaleoEntomología 175-182.

MELIC A & RIBERA I 1996. La Cronodiversidad biologica. Boletin de la Sociedad entomologica Aragonesa 16 Paleo Entomología 189-206.

RIBERA I & AGUILERA P 1996. Els Estanys de Capmany: the missing Spanish pingo (or palsa) fen? [and is the *interesting* life on Mars?]. *Latissimus* 7 2-6.

RIBERA I, BILTON D T, AGUILERA P & FOSTER G N 1996. A North African-European transition fauna: water beetles (Coleoptera) from the Ebro delta and other Mediterranean

coastal wetlands in the Iberian peninsula. *Aquatic Conservation: Marine and Freshwater Ecosystems* **6** 121-140.

RIBERA I, FRESNEDA J, AGUILERA P & HERNANDO C 1996. Catalogus: 10. Insecta: Coleoptera 8 (Familias 11-26): Coleópteros acuáticos. Familias: Gyrinidae, Haliplidae, Noteridae, Hygrobiidae, Dytiscidae, Hydraenidae, Helophoridae, Georissidae, Hydrochidae, Hydrophilidae, Elmidae, Dryopidae, Heteroceridae, Psephenidae, Scirtidae, Chrysomelidae Donaciinae. *Catalogus de la entomofauna aragonesa* **10** 3-22.

1997

AGUILERA P, HERNANDO C & RIBERA I 1997. *Hydraena* (*Hydraena*) *marcosae* sp. n. from the Iberian Peninsula (Coleoptera: Hydraenidae). *Koleopterologische Rundschau* **67** 169-172

HERNANDO C, RIBERA I, AGUILERA P & FRESNEDA J 1997. *Enochrus (Lumetus) falcarius* Hebauer, 1991, new for continental Europe (Coleoptera, Hydrophilidae). *Nouvelle Revue d'Entomologie* **14** (2) 133-134

MILLÁN A, RIBERA I, FRESNEDA J & FERY H 1997. *Agabus brunneus* (Fab.) a circum-Mediterranean species complex. *Latissimus* 9 2-5.

RIBERA I, AGUILERA P & BLASCO ZUMETA J 1997. Coleópteros acuáticos capturados en trampas de luz en la Retuerta de Pina (Monegros, Zaragoza), con comentarios sobre las implicaciones ecológicas y biogeográficas de su capacidad de dispersión mediante el vuelo. *Zapateri, Revista aragonesa de entomología* **6** (1996) 51-57.

RIBERA I, FOSTER G N & HOLT W V 1997. Functional types of diving beetle (Coleoptera: Hygrobiidae and Dytiscidae), as identified by comparative swimming behaviour. *Biological Journal of the Linnean Society* **61** 537-558.

RIBERA I, HERNANDO C, AGUILERA P & MILLÁN A. 1997. Especies poco conocidas o nuevas para la fauna ibérica de coleópteros acuáticos (Coleoptera: Dytiscidae, Hydrophilidae, Hydraenidae, Dryopidae). *Zapateri, Revista aragonesa de entomología* **7** 83-90.

RIBERA I, SCHÖDL S & HERNANDO C 1997. *Enochrus ater* (Kuwert) and *E. salomonis* (Sahlberg) (Coleoptera: Hydrophilidae), two widespread but overlooked species new to the European fauna. *Hydrobiologia* **354** 183-188.

1998

AGUILERA P, MASCAGNI A & RIBERA I 1998. The family Heteroceridae MacLeay, 1825 (Coleoptera, Dryopoidea) in the Iberian peninsula and the Balearic Islands. *Miscel.lània Zoològica* **21** (1) 75-100.

AGUILERA P, RIBERA I & HERNANDO C 1998. Notes on the Palaearctic species of *Aulacochthebius*, with a description of *A. libertanus* sp. n. from the Moroccan Anti Atlas (Coleoptera: Hydraenidae). *European Journal of Entomology* **95** 629-637.

GENTILI E & RIBERA I 1998. Description of *Laccobius glorianae* sp. n. from Spain, and notes on *L. ytenensis* Sharp, 1910 and *L. atrocephalus* Reitter, 1872 (Insecta: Coleoptera: Hydrophilidae). *Annalen des Naturhistorischen Museums in Wien* **100** B 193-198.

HÉRNANDO C & RIBERA I 1998. *Limnichus mateui* n.sp. (Coleoptera, Limnichidae) from Gabon (Africa). *Miscel.lània Zoològica* **21** (2) 91-94.

HERNANDO C, RIBERA I & AGUILERA P 1998. Description of the adults and larvae of a remarkable new *Oulimnius* Gozis from the Anti-Atlas (S.W. Morocco) (Coleoptera: Elmidae). *Annales de la Société entomologique de France* **34** (3) 253-258.

JACH M A, RIBERA I & AGUILERA P 1998. Revision of the Palearctic species of the genus *Ochthebius* Leach (Coleoptera: Hydraenidae). XV. Additional notes on the *Iobicollis* group. *Aquatic Insects* **20** 197-202.

MILLÁN A, RIBERA I, FOSTER G N & SÁNCHEZ-MECA J J 1998. Distribution of *Laccobius atrocephalus* Reitter, 1872 and *L. atrocephalus ytenensis* Sharp, 1910 in the Iberian Peninsula (Coleoptera, Hydrophilidae). *Miscel.lanea Zoològica*, **20** (1997) 113-117.

RIBERA I & HERNANDO C 1998. Description of *Limnebius millani* sp. n. (Insecta: Coleoptera: Hydraenidae) from the Sierra de Alcaraz (Southeast Spain). *Annalen des Naturhistorischen Museums in Wien* **100 B** 199-202.

RIBERA I, HERNANDO C & AGUILERA P 1998. An annotated checklist of the Iberian water beetles (Coleoptera). Zapateri, Revista aragonesa de entomología 8 43-111.

RIBERA I, HERNANDO C, AGUILERA P & MILLÁN A 1998. Especies poco conocidas o nuevas para la fauna Ibérica de coleópteros acuáticos (Coleoptera: Dytiscidae, Hydrophilidae, Hydraenidae, Dryopidae). *Zapateri, Revista aragonesa de entomología* **7** (1997) 83-90.

RIBERA I & MILLÁN A 1998. *Limnebius aguilerai* sp. nov. from south Morocco (Coleoptera: Hydraenidae). *Entomological Problems* **29** (2) 109-110.

1999

FRESNEDA, J. & RIBERA, I. 1999. Revision of the *Limnebius nitidus* (Marsham) subgroup (Coleoptera: Hydraenidae), with description of two new species and comments on their phylogeny and biogeography. *Entomologica scandinavica* **29** 395-409.

HERNANDO C, AGUILERA P & RIBERA I 1999. *Bothriophorus atomus* Mulsant & Rey, 1852 nuevo para la peninsula Ibérica (Coleoptera: Limnichidae). *Orsis* **14** 39-41.

HERNANDO C, AGUILERA P & RIBERA I 1999. *Limnebius alibeii* sp. n. (Coleoptera: Hydraenidae) from Morocco. *Aquatic Insects* **21** 141-145.

MILLÁN A, RIBERA I & BAMEUL F 1999. Presencia de Hydaticus seminiger (DeGeer, 1774) (Coleoptera: Dytiscidae) en la Sierra de Alcaraz (SE España). Boletín de la Asociación Española de Entomología 23 (1-2) 135-136.

RIBERA I 1999. Evolución, filogenia y clasificación de los Coleoptera (Arthropoda: Hexapoda). *Boletin de la Sociedad entomológica Aragonesa* **26** 435-458.

RIBERA I & HERNANDO C 1999. Taxonomic revision of *Platypelochares* Champion (Coleoptera: Limnichidae). *Koleopterologische Rundschau* **69** 103-110.

RIBERA I, HERNANDO C & AGUILERA P 1999. Notes on the status of *Hydrochus interruptus* Heyden and *H. martinae* Makhan. *Latissimus* 11 22-23.

RIBERA I, HERNANDO C & AGUILERA P 1999. *Hydrochus tariqi* sp.n. from south Spain (Coleoptera: Hydrochidae). *Koleopterologische Rundschau* **69**, 99-102.

RIBERA I & MILLÁN A 1999. Description of *Ochthebius* (*Asiobates*) *irenae* sp. n. (Coleoptera: Hydraenidae) from the Iberian Peninsula, with notes on its ecology. *Aquatic Insects* **21** 147-152.

VALLADARES L F & RIBERA I 1999. Lista faunística y bibliográfica de los Hydrophiloidea acuáticos (Coleoptera) de la Península Ibérica e Islas Baleares. Listas de la flora y fauna de las aguas continentales de la Península Ibérica 15. Asociación Española de Limnología, Villarcayo.

2000

FOSTER G N & RIBERA I 2000. *Hydrochus aljibensis* Castro & Delgado new for Portugal, and other records of interest. *Latissimus* 12 13.

HERNANDO C & RIBERA I 2000. Notes on Limnichidae (Coleoptera): *Cyrtolimnichus punctulatus* Delève new junior synonym of *Simplocarina curticollis* Pic. *The Coleopterists Bulletin* **54** (3) 291.

HERNANDO C & RIBERA I 2000. The first species of the intertidal genus *Hyphalus* Britton from the Indian Ocean (Coleoptera: Limnichidae: Hyphalinae). *Annales de la Société entomologique de France* **36** (3) 239-243.

HERNANDO C & RIBERA I 2000. Taxonomic revision of the Afrotropical genus *Cyclolimnichus* Delève (Coleoptera: Limnichidae). *African Entomology* **8** (2) 211-216.

RIBERA I 2000. Biogeography and conservation of Iberian water beetles. *Biological Conservation* **92** 131-150.

RIBERA I 2000. Notes on the genus *Hydraenida* Germain, with description of a new species from Chile (Coleoptera: Hydraenidae). *Koleopterologische Rundschau* **70** 53-56.

RIBERA I & HERNANDO C 2000. *Phalacrus max* n. sp. (Coleoptera, Limnichidae) from Peru (America). *Miscel.lania Zoològica* **23** (2) 103-106.

RIBERA I & VOGLER A P 2000. Habitat type as a determinant of species range sizes: the example of lotic-lentic differences in aquatic Coleoptera. *Biological Journal of the Linnean Society* **71** 33-52.

2001

BARCLAY M V L, MANN D J & RIBERA I 2001. *Canthydrus diophthalmus* (Reiche & Saulcy) in Turkey. *Latissimus* 14 27-28.

FOSTER G N & RIBERA I 2001. Aquatic Coleoptera – the fastest and slowest to change? pp. 6. EIS International Colloquium 2001, *Recent changes in ranges of invertebrates, invertebrates on the move*. Leiden: European Invertebrate Survey.

GAYOSO A & RIBERA I 2001. Hydrochus martinae revisited. Latissimus 13 19.

HERNANDO C, AGUILERA P & RIBERA I 2001. *Limnius stygius* sp. nov., the first stygobiontic riffle beetles from the Palearctic Region (Coleoptera; Elmidae). *Entomological Problems* **32** (1) 69-72

HERNANDO C & RIBERA I 2001. *Tricholimnichus* gen.n. and three new species from Borneo. *Koleopterologische Rundschau* **71** 153-161.

HERNANDO C & RIBERA I 2001. *Hydraena* (*Hydraenopsis*) *paguluensis* n.sp., the first known hydraenid from Pagua Island, Gulf of Guinea (Coleoptera, Hydraenidae). *Entomologischer Blätter* **97** 9-12.

MILLÁN A & RIBERA I 2001. The *Agabus* (*Gaurodytes*) *brunneus* group, with description of a new species from the Western Mediterranean (Coleoptera: Dytiscidae). *The Coleopterists Bulletin* **55** 107-112.

RIBERA I, BARRACLOUGH T G & VOGLER A P 2001. The effect of habitat type on speciation rates and range movements in aquatic beetles: inferences from species-level phylogenies. *Molecular Ecology* **10** 721-735.

RIBERA I, HERNANDO C & AGUILERA P 2001. *Agabus alexandrae* sp. n. from Morocco, with a molecular phylogeny of the Western Mediterranean species of the *A. guttatus* group (Coleoptera: Dytiscidae). *Insect Systematics & Evolution* **32** 253-26.

2002

RIBERA I, AGUILERA P, HERNANDO C & MILLÁN A 2002. Los coleópteros acuáticos de la península Ibérica. *Quercus* **201** 38-42.

RIBERA I, BEUTEL R G, BALKE M & VOGLER A P 2002. Discovery of Aspidytidae, a new family of aquatic Coleoptera. *Proceedings of the Royal Society, London, Series B* **269** 2351-2356

RIBERA I, HOGAN J E & VOGLER A P 2002. Phylogeny of Hydradephagan water beetles inferred from 18S rRNA sequences. Molecular *Phylogenetics & Evolution* **23** (1) 43-62.

2003

BALKE, M., RIBERA, I. & BEUTEL, R.G. 2003. Aspidytidae: On the discovery of a new beetle family: detailed morphological analysis, description of a second species, and key to fossil and extant adephagan families (Coleoptera). *In* M.A. Jäch & L. Ji (eds) *Water Beetles of China* **3** 53-66.

HERNANDO C, AGUILERA, P & RIBERA, I 2003 A new species of *Cyphon* Paykull from the Anti-Atlas (SW Morocco) (Coleoptera: Scirtidae). *Koleopterologische Rundschau* **73** 275-278.

HERNANDO C & RIBERA I 2003 *Babalimnichus splendens* sp. n., a new jumping shore beetle from the Tonga Islands (Polynesia) (Coleoptera: Limnichidae, Thaumastodinae). *Koleopterologische Rundschau* **73** 269-273.

HERNANDO C & RIBERA, I 2003. *Geolimnichus* n. gen. a new apterous forest floor litter Limnichidae from South Africa (Coleoptera). *Annales de la Société entomologique de France* **39** (4) 385-389.

HERNANDO, C & RIBERA I 2003. *Phalacrichus semicaecus* sp. nov., the first micropterous and microphthalmic forest-litter species of Limnichidae (Coleoptera). *Entomological Problems* **33** (1-2) 25-29.

RIBERA I, BILTON D T, BALKE M & HENDRICH L 2003. Evolution, mitochondrial DNA phylogeny and systematic position of the Macaronesian endemic *Hydrotarsus* Falkenström (Coleoptera: Dytiscidae). *Systematic Entomology* **28** 493-508.

RIBERA I, FOSTER G N & VOGLER A P 2003. Does habitat use explain large scale species richness patterns of aquatic beetles in Europe? *Ecography* **26** 145-152.

RIBERA I, BILTON D T & VOGLER A P 2003. Mitochondrial DNA phylogeography and population history of *Meladema* diving beetles on the Atlantic Islands and in the Mediterranean basin (Coleoptera, Dytiscidae). *Molecular Ecology* **12** 153-167.

2004

BALKE M & RIBERA I 2004. Jumping across Wallace's Line: *Allodessus* Guignot and *Limbodessus* Guignot revisited (Coleoptera: Dytiscidae, Bidessini) based on molecular-phylogenetic and morphological data. *Australian Journal of Entomology* **43** 114-128.

BALKE M, RIBERA I & VOGLER A P 2004. MtDNA phylogeny and biogeography of Copelatinae, a highly diverse group of tropical diving beetles (Dytiscidae). *Molecular Phylogenetics and Evolution* **32** 866-880.

HERNANDO C & RIBERA I 2004. Synopsis of the genus *Limnichomorphus*, with description of two Oriental and Palaearctic species (Coleoptera: Limnichidae). *Entomological Problems* **34** (1-2) 37-45.

HERNANDO C, AGUILERA P & RIBERA I 2004. *Hydrocyphon gereckei* sp. n. from Morocco (Coleoptera: Scirtidae). *Linzer biologische Beitrage* **36** 389-392.

HERNANDO H & RIBERA I 2004. *Hyphalus madli* sp. n., a new intertidal limnichid beetle from the Seychelles (Coleoptera: Limnichidae: Hyphalinae). *Koleopterologische Rundschau* **74** 413-417.

KORTE A, RIBERA I, BEUTEL R G & BERNHARD D 2004. Interrelationships of staphyliniform groups inferred from 18S and 28S rDNA sequences, with special emphasis on Hydrophiloidea (Coleoptera, Staphyliniformia). *Journal of Zoological Systematics and Evolution Research* **42** 281-288.

PÜTZ A, HERNANDO C & RIBERA I 2004. A new genus of Limnichidae (Coleoptera) from Baltic amber. *Insect Systematics & Evolution* **35** 329-334

RIBERA I 2004. Are Iberian endemics Iberian? A case-study using water beetles of family Dytiscidae (Coleoptera). *Graellsia* **59** (2-3) 475-502.

RIBERA I & VOGLER A P 2004. Speciation of Iberian diving beetles in Pleistocene refugia (Coleoptera, Dytiscidae). *Molecular Ecology* **13** 179-193.

RIBERA I, NILSSON A N & VOGLER A P 2004. Phylogeny and historical biogeography of Agabinae diving beetles (Coleoptera) inferred from mitochondrial DNA sequences. *Molecular Phylogenetics and Evolution* **30** 545-562.

2005

ABÉLLAN P, SÁNCHEZ-FERNÁNDEZ D, RIBERA I, VELASCO J & MILLÁN A 2005. Propuesta de una metodología evaluar la vulnerabilidad de insectos. *Boletin Sociedad Entomológica Aragonesa* **36** 4-8.

ABÉLLAN P, SÁNCHEZ-FERNÁNDEZ D, RIBERA I, VELASCO J & MILLÁN A 2005. Ochthebius glaber (Coleoptera, Hydraenidae), un coleóptero endemico de la Peninsula Ibérica con elevada especificidad de hábitat. Boletin Sociedad Entomológica Aragonesa 36 9-14.

BALKE M, RIBERA, I & BEUTEL R G 2005. The systematic position of Aspidytidae, the diversification of Dytiscoidea (Coleoptera, Adephaga) and the phylogenetic signal of third codon positions. *Journal of the Zoological Society* **43** (3) 223-242.

BEUTEL R G & RIBERA I 2005. 7. Adephaga Schellenberg, 1806 pp. 53-55 and RIBERA I & HERNANDO C 2005. 18.5. Limnichidae Erichson, 1846. 512-518 in R.G. Beutel & R.A.B. Leschen (eds). Handbook of Zoology. Coleoptera, Beetles. Volume 1: Morphology and Systematics (Archostemata, Adephaga, Myxophaga, Polyphaga partim). Handbook of Zoology, Volume IV, Arthropoda: Insecta Part 38. Walter de Gruyter, Berlin

HERNANDO C & RIBERA I 2005. *Pseudothryptus*, a new genus of Limnichidae (Coleoptera) for *Caccothryptus multiseriatus*. *Entomological Problems* **35** (2) 131-135.

MILLÁN A, HERNANDO C, AGUILERA P, CASTRO A & RIBERA I 2005. Los coleópteros acuáticos y semiacuáticos de Doñana: reconocimiento de su biodiversidad y prioridades de conservación. *Boletin Sociedad Entomológica Aragonesa* **36** 157-165.

SÁNCHEZ-FERNÁNDEZ D, ABÉLLAN P, RIBERA I, VELASCO J & MILLÁN A 2005. Estado de amenaza de *Ochthebius montesi* (Coleoptera, Hydraenidae), un coleóptero acuáticos

muy raro y endémico del Sur de la Peninsula Ibérica. *Boletin Sociedad Entomológica Aragonesa* **36** 15-19.

2006

AGUILERA P, HERNANDO C, & RIBERA I 2006. The Galapagos "endemic" *Ochthebius batesoni* Blair (Coleoptera: Hydraenidae) found on mainland South America. *Coleopterists Bulletin* **60** 230-230.

ČIAMPOR F & RIBERA I 2006. *Hedyselmis opis*: description of the larva and its phylogenetic relation to *Graphelmis* (Coleoptera: Elmidae: Elminae). *European Journal of Entomology* **103** 627-636.

HERNANDO C & RIBERA I 2006. *Resachus* Delève: new faunistic records and description of a new species from Madagascar (Coleoptera: Limnichidae). *Koleopterologische Rundschau* **76** 367-371.

HERNANDO C & RIBERA I 2006. Family Limnichidae Erichson, 1847 pp. 443-446 in: I. Löbl & A. Smetana (eds) *Catalogue of Palaearctic Coleoptera* **4**. Steenstrup: Apollo Books.

MILLÁN A, ABELLÁN P, RIBERA I, SÁNCHEZ D & VELASCO J 2006. The Hydradephaga of the Segura basin (SE Spain): twentyfive years studying water beetles (Coleoptera). *Memorie della Società entomologica Italiana* 85 137-158.

2007

BALKE M, WEWALKA G, ALARIE Y & RIBERA I 2007. Molecular phylogeny of Pacific Island Colymbetinae: radiation of New Caledonian and Fijian species (Coleoptera, Dytiscidae). *Zoologica Scripta* **36** (2) 173-200.

GÓMEZ-ZURITA J, RIBERA I, BARRACLOUGH T G, BOCAKOVA M, BOCAK L, & VOGLER A P 2007. A comprehensive phylogeny of beetles reveals the evolutionary origins of a superradiation. *Science* **318** 1913-1916.

HUNT T, BERGSTEN J, LEVKANICOVA Z, PAPADOPOULOU A, St. JOHN O, WILD R, HAMMOND P M, AHRENS D, BALKE M, CATERONO M S, GÓMEZ-ZURITA J, RIBERA I, BARRACLOUGH T G, BOCAKOVA M, BOCAK L, & VOGLER A P 2007. A comprehensive phylogeny of beetles reveals the evolutionary origins of a superradiation. *Science* **318** 1913-1916.

JÄCH M A, FERY H, NILSSON A N, PETROV P N & RIBERA I 2007. Case 3337. Hydroporus discretus Fairmaire & Brisout de Barneville, 1859 (Insecta, Coleoptera): proposed conservation of the specific name. Bulletin of Zoological Nomenclature 64 (2) 87-130.

NILSSON A N & RIBERA I 2007. Morphological and molecular species delimitation within the Holarctic *Ilybius angustior* complex with a focus on Beringia (Coleoptera: Dytiscidae). *Aquatic Insects* **29** 159-171.

RIBERA I & BALKE M 2007. Recognition of a species-poor, geographically restricted but morphologically diverse Cape lineage of diving beetles (Coleoptera: Dytiscidae: Hyphydrini). *Journal of Biogeography* **34** 1220-1232.

SÁNCHEZ-FERNÁNDEZ D, ABELLÁN P, CAMARERO F, ESTEBAN I, GUTIÉRREZ-CÁNOVAS C, RIBERA I, VELASCO J & MILLÁN A 2007. Los macroinvertebrados acuáticos de las salinas de Añana (Álava, España): biodiversidad, vulnerabilidad y especies indicadoras. *Boletín de la Sociedad Aragonesa* **40** 233-245.

WEWALKA G, RIBERA I & BALKE M 2007. Description of a new subterranean hyphydrine species from Hainan (China), based on morphology and DNA sequence data (Coleoptera: Dytiscidae). *Koleopterologische Rundschau* 77 61-66.

2008

BALKE M, GÓMEZ-ZURIA J, RIBERA I, VILORIA A, ZILLIKENS A, STEINER J, GARCIA M, HENDRICH L & VOGLER A P 2008. Ancient associations of aquatic beetles and tank bromeliads in the Neotropical forest canopy. *Proceedings of the National Academy of Sciences* **105**: 6356-6361.

BALKE M, RIBERA I, BEUTEL R, VILORIA A, GARCÍA M & VOGLER A P 2008. Systematic placement of the recently discovered family Meruidae (Coleoptera: Dytiscoidea) based on molecular data. *Zoologica Scripta* **37** 647-650.

HERNANDO C, AGUILERA P & RIBERA I 2008. *Limnebius zaerensis*, a new species from the Pays Zäer-Zaïane, central Morocco (Coleoptera: Hydraenidae). *Koleopterologische Rundschau* **78** 195-198.

RIBERA I 2008. Habitat constraints and the generation of diversity in freshwater macroinvertebrates. 289-311 in J. Lancaster & R.A. Briers (eds) *Aquatic Insects. Challenges to populations. Proceedings of the Royal Entomological Society's 24th Symposium.* Wallingford: CABI.

RIBERA I, VOGLER A P & BALKE M 2008. Phylogeny and diversification of diving beetles (Coleoptera: Dytiscidae). *Cladistics* **24** 563-590.

SÁNCHEZ-FERNÁNDEZ D, BILTON D T, ABELLÁN P, RIBERA I, VELASCO J & MILLÁN A 2008. Are the endemic water beetles of the Iberian Peninsula and the Balearic Islands effectively protected? *Biological Conservation* **141** 1612-1627.

SÁNCHEZ-FERNÁNDEZ D, LOBO J M, ABELLÁN P, RIBERA I & MILLÁN A 2008. Bias in freshwater biodiversity sampling: the case of Iberian water beetles. *Diversity and Distributions* doi: 10.1111/j, 1472-4624.2008.00474.x 9 pp.

2009

ABELLÁN P, MILLÁN A & RIBERA I 2009. Parallel habitat-driven differences in the phylogeographic structure of two independent lineages of Mediterranean saline water beetles. *Molecular Ecology* **18** 3885-3902.

BALKE M, RIBERA I, HENDRICH L, MILLER M A, SAGATA K, POSMAN A, VOGLER A P & MEIER R 2009. New Guinea highland origin of a widespread arthropod supertramp. *Proceedings of the Royal Society Series* B **276** 2359-2367 doi:10.1098/rspb.2009.0015

BERNHARD D, RIBERA I, KOMAREK A & BEUTEL R G 2009. Phylogenetic analysis of Hydrophiloidea (Coleoptera: Polyphaga) based on molecular data and morphological characters of adults and immature stages. *Insect Systematics & Evolution* **40** 3-41.

RIBERA I & BILTON D T 2009. Chapter 7: Aspidytidae pp 85-88 in R. Stals & I.J. de Moor (eds) *Guides to the Freshwater Invertebrates of Southern Africa* **10**: Coleoptera. Water Research Commission Report TT 320/07, Pretoria.

RIBERA I, HERNANDO C & MILLÁN A 2009. Pedro Aguilera, 1966-2009. *Latissimus* 26 8-11.

2010

BALKE M, WEWALKA G, ALARIE Y & RIBERA I 2010. Dytiscidae: the genus *Rhantus* Dejean. 129-147 *in* M.A. Jäch & M. Balke (eds) *Water Beetles of New Caledonia*, part 1.

HENDRICH L, PONS J, RIBERA I & BALKE M 2010. Mitochondrial Cox1 sequence data reliably uncover patterns of insect diversity but suffer from high lineage-idiosyncratic error rates. *Plos One* **5** (12) 1-13 e14448.

HERNANDO C & RIBERA I 2010. Limnichidae: Description of a new species from New Caledonia, and checklist of the taxa recorded from the Australian/Pacific Region (Coleoptera) pp. 439-449 in M.A. Jäch & M. Balke (eds) *Water Beetles of New Caledonia*, Part 1. Vienna: Zoologisch-Botanische Gesellschaft in Österreich und Wiener Coleopterologenverein.

HIDALGO-GALIANA A, JÄCH M A & RIBERA I 2010. *Hydrochus farsicus* sp.n. from Iran and notes on other Palearctic species of the genus (Coleoptera: Hydrophiloidea: Hydrochidae). *Zootaxa* **2344** 61-64.

PONS J, RIBERA I, BERTRANPETIT J & BALKE M 2010. Nucleotide substitution rates for the full set of mitochondrial protein-coding genes in Coleoptera. *Molecular Phylogenetics and Evolution* **56** 796-807 + supplementary information

RIBERA I, CASTRO A & HERNANDO C 2010. *Ochthebius* (*Enicocerus*) *aguilerai* sp. n. from central Spain, with a molecular phylogeny of the western Palearctic species of *Enicocerus* (Coleoptera: Hydraenidae). *Zootaxa* **2351** 1-13.

RIBERA I & FAILLE A 2010. A new microphthalmic stygobitic *Graptodytes* Seidlitz from Morocco, with a molecular phylogeny of the genus (Coleoptera, Dytiscidae). *Zootaxa* **2641** 1-14.

2011

ABELLÁN P, BENETTI C J, ANGUS R B & RIBERA I 2011. A review of Quaternary range shifts in European aquatic Coleoptera. *Global Ecology & Biogeography* **20** 87-100.

ABELLÁN P & RIBERA I 2011. Geographic location and phylogeny are the main determinants of the size of the geographical range in aquatic beetles *BMC Evolutionary Biology* **11** 344.

HIDALGO-GALIANA A & RIBERA I 2011. Late Miocene diversification of the genus *Hydrochus* (Coleoptera, Hydrochidae) in the west Mediterranean area. *Molecular Phylogenetics and Evolution* **59** 377-385.

RIBERA I & BERGSTEN J 2011. An inordinate neglect of dytiscids: international endeavors to understand the behavior, ecology, and systematics of predaceous diving beetles. *Latissimus* 29 1-3.

RIBERA I, CASTRO A, DÍAZ J A, GARRIDO J, IZQUIERDO A, JÄCH MA & VALLADARES L F 2011. The geography of speciation in narrow-range endemics of the 'Haenydra' lineage (Coleoptera, Hydraenidae, Hydraena). Journal of Biogeography 38 502-516.

TRIZZINO M, AUDISIO P A, ANTONINI G, MANCINI G & RIBERA A 2011. Molecular phylogeny and diversification of the "*Haenydra*" lineage (Hydraenidae, genus *Hydraena*), a north Mediterranean endemic-rich group of rheophilic Coleoptera. *Molecular Phylogenetics and Evolution* **61** 772-783.

TRIZZINO M, JÄCH M A, AUDISIO P & RIBERA I 2011. Molecular and morphological analyses confirm two new species of the *Hydraena emarginata-saga* clade (Coleoptera, Hydraenidae) from Spain and France. *Zootaxa* **2760** 29-38.

2012

ARRIBAS P, VELASCO J, ABELLÁN P, SÁNCHEZ-FERNÁNDEZ D, ANDÚJAR C, CALOSI P, MILLÁN A, RIBERA I & BILTON D T 2012. Dispersal ability rather than ecological tolerance drives differences in range size between lentic and lotic water beetles (Coleoptera: Hydrophilidae). *Journal of Biogeography* **39** 984-994.

BERGSTEN J, BILTON D T, FUJISAWA T, ELLIOTT M, MONAGHAN M T, BALKE M, HENDRICH L, GEIJER J, HERRMANN J, FOSTER G N, RIBERA I, NILSSON A N, BARRACLOUGH T G, & VOGLER A P 2012. The effect of geographical scale of sampling on DNA barcoding. Systematic Biology 61 (5) 851-869.

CALOSI P, MILLÁN A, RIBERA I & BILTON D T 2012. Dispersal ability rather than ecological tolerance drives differences in range size between lentic and lotic water beetles (Coleoptera: Hydrophilidae). *Journal of Biogeography* **39** 984-994.

HERNANDO C, CASTRO A, AQUILERA P & RIBERA I 2012. A new interstitial species of the *Hydroporus ferrugineus* group from north-west Turkey, with a molecular phylogeny of the *H. memnonius* and related groups (Coleoptera: Dytiscidae: Hydroporinae). *Zootaxa* **3173** 37-53.

SÁNCHEZ-FERNÁDEZ D, LOBO J M, MILLÁN A & RIBERA I 2012. Habitat type mediates equilibrium with climatic conditions in the distribution of Iberian diving beetles. *Global Ecology and Biogeography* **21** 988-997.

TRIZZINO M, JÄCH M A, AUDISIO P, ALONSO R & RIBERA I 2012. A molecular phylogeny of the cosmopolitan hyperdiverse genus *Hydraena* Kugelann (Coleoptera, Hydraenidae). *Systematic Entomology* DOI: 10.1111/j.1365-3113.2012.00654.x

2013

ABELLÁN P, SÁNCHEZ-FERNÁNDEZ D, PICAZO F, MILLÁN A, LOBO J M & RIBERA I 2013. Preserving the evolutionary history of freshwater biota in Iberian National Parks. *Biological Conservation* **162** 116-126.

MILLÁN A, PICAZO F, SÁNCHEZ-FERNÁNDEZ D, ABELLÁN P & RIBERA I 2013. Los Coleópteros acuáticos amenzados (Coleoptera) pp. 442-456 in F. Díaz Ruano, J.M. Tierno de Figueroa & J.A. Tinaut (eds) *Los Insectos de Sierra Nevada. 200 años de historia.* Asociación Española de Entomologia.

RIBERA I (compiler) for The Balfour-Browne Club 2013. Los coleópteros acuáticos de Gipuzkoa (Coleoptera: Chrysomelidae, Curculionidae, Dryopidae, Dytiscidae, Elmidae, Gyrinidae, Haliplidae, Helophoridae, Hydraenidae, Hydrochidae, Hydrophilidae, Noteridae, Psephenidae, Scirtidae). Heteropterus Revista di Entomología 13 127-145.

SÁNCHEZ-FERNÁNDEZ D, ABELLÁN P, PICAZO F, MILLÁN A, RIBERA I 7 LOBO J M 2013. Do protected areas represent species' optimal climatic conditions? A test using Iberian water beetles. *Diversity and Distributions* **19** 1407-1417.

TRIZZINO M, JÄCH M A, AUDISIO P, ALONSO R & RIBERA I 2013. A molecular phylogeny of the cosmopolitan hyperdiverse genus *Hydraena* Kugelann (Coleoptera, Hydraenidae). *Systematic Entomology* **38** 192-208.

2014

ARRIBAS P, ANDÚJAR C, ABELLÁN P, VELASCO J, MILLÁN A & RIBERA I 2014. Tempo and mode of the multiple origins of salinity tolerance in a water beetle lineage. *Molecular Ecology* **23** 360-373.

MILLÁN A, SÁNCHEZ-FERNÁNDEZ D, ABÉLLAN P, PICAZO F, CARBONELL J A, LOBO J M & RIBERA I 2014. *Atlas de los Coleópteros acuáticos de España Peninsular*. Madrid: Ministerio de Agricultura, Alimentacíon y Medio ambiente.

HERNANDO C & RIBERA I 2014. Taxonomic revision of the genus *Caccothryptus* Sharp (Coleoptera: Limnichidae). *Koleopterologische Rundschau* **84** 281-304.

HERNANDO C & RIBERA I 2014. The Limnichidae (Coleoptera) of the Arabian Peninsula and the island of Socotra. *Acta entomologica musei nationalis Pragae* **54** 173-189.

HIDALGO-GALIANA A, MONGE M, BIRÓN D G, CANALS F, RIBERA I & CIESLAK A 2014. Reproducibility and consistency of proteomic experiments on natural populations of a non-model aquatic insect. *Plos One* **9** (8) 1-11.

HIDALGO-GALIANA A, SÁNCHEZ-FERNÁNDEZ D, BILTON D T, CIESLAK A & RIBERA I 2014. Thermal niche evolution and geographical range expansion in a species complex of western Mediterranean diving beetles. *BioMed Central Evolutionary Biology* **14** 187 doi:10.1186/s12862-014-0187-y

RIBERA I & BEUTEL R 2014. Chapter 33: *Coleopterans: Beetles*. In P. Vargas & R. Zardoya (eds) The Tree of life. Sunderland, MA: Sinauer Associates.

2015

SÁNCHEZ-FERNÁNDEZ D, MILLÁN A, ABELLÁN P, PICAZO F, CARBONELL J A & RIBERA I 2015. Atlas of Iberian water beetles (ESACIB database). *ZooKeys* **520** 147-154.

BEUTEL R & RIBERA I 2016. 7. Adephaga Schellenberg, 1806. pp. 77-79 in R.G. Beutel & R.A.B. Leschen (eds) *Handbook of Zoology, Arthropoda: Insecta. Coleoptera, Beetles* 1: Morphology and systematics (Archostemata, Adephaga, Myxophaga, Polyphaga partim). 2nd edition. Berlin: Walter de Gruyter.

BEUTEL R, BALKE M & RIBERA I 2016. 7.7. Aspidytidae Ribera, Beutel, Balke & Vogler, 2002. pp. 141-149 in R.G. Beutel & R.A.B. Leschen (eds) *Handbook of Zoology, Arthropoda: Insecta. Coleoptera, Beetles* 1: Morphology and systematics (Archostemata, Adephaga, Myxophaga, Polyphaga partim). 2nd edition. Berlin: Walter de Gruyter.

GARCÍA-VÁSQUEZ D, BILTON D T, ALONSO R, BENNETTI C J, GARRIDO J VALLADARES L.F. & RIBERA I 2016. Reconstructing ancient Mediterranean crossroads in *Deronectes* diving beetles. *Journal of Biogeography* **43** 1533-1545.

GARCÍA-VÁSQUEZ D & RIBERA 2016. The origin of widespread species in a poor dispersing lineage (Diving beetles genus *Deronectes*). *PeerJ* **4**:e2514.

HERNANDO C & RIBERA I 2016. Family Limnichidae pp. 607-610 in I Löbl & D. Löbl (eds) Catalogue of Palaearctic Coleoptera: 3. Scarabaeoidea Scirtoidea Dascilloidea Buprestoidea – Byrrhoidea. Leiden: Brill.

HIDALGO-GALIANA A, MONGE M, BIRON D G, CANALS F, RIBERA I & CIESLAK A 2016. Protein expression parallels thermal tolerance and ecologic changes in the diversification of a diving beetle species complex. *Heredity* **116** 114-123.

MORINIÈRE J, VAN DAM M H, HAWLITSCHEK O, BERGSTEN J, MICHAT M C, HENDRICH L, RIBERA I, TOUSSAINT F A & BALKE M 2016. Phylogenetic niche conservatism explains an inverse latitudinal diversity gradient in freshwater arthropods. *Scientific Reports* **6** 26340 doi: 10.1038/srep26340 12 pp.

RUDOY A, BEUTEL R G & RIBERA I 2016. Evolution of the male genitalia in the genus *Limnebius* Leach, 1815 (Coleoptera, Hydraenidae). *Zoological Journal of the Linnean Society* **178** 97-127.

RUDOY A & RIBERA 1 2016. The macroevolution of size and complexity in male genitalia. *PeerJ* 4:e1882; DOI 10.7717/peerj. 1882.

TOUSSAINT E F A, BEUTEL R G, MORINIÈRE J, JIA F, XU S, MICHAT M C, ZHOU X, BILTON D T, RIBERA I, HÁJEK J & BALKE M 2016. Molecular phylogeny of the highly disjunct cliff water beetles from South Africa and China (Coleoptera: Aspidytidae). *Zoological Journal of the Linnean Society* **176** 537-546.

VALLADARES L F & RIBERA I 2016. Reconstructing ancient Mediterranean crossroads in *Deronectes* diving beetles. *Journal of Biogeography* doi: 10.1111/jbi.12740 13 pages + supporting information.

2017

ABELLÁN P & RIBERA I 2017. Using phylogenies to trace the geographic signal of speciation. *Journal of Biogeography* **44** 2236-2246.

ANGUS R B, RIBERA I & JIA F 2017. Further studies on *Boreonectes* Angus, 2010, with a molecular phylogeny of the Palaearctic species of the genus. *Comparative Cytogenetics* **11** 189-201.

BILTON D T & RIBERA I 2017. A revision of *Meladema* diving beetles (Coleoptera, Dytiscidae), with the description of a new species from the central Mediterranean based on molecules and morphology. *ZooKeys* **702** 45-112.

GARCÍA-VÁSQUEZ D, BILTON D T, FOSTER G N & RIBERA I 2017. Pleistocene range shifts, refugia and the origin of widespread species in Western Palaearctic water beetles. *Molecular Phylogenetics and Evolution* **114** 122-136.

HERNANDO C & RIBERA I 2017. Three new species of the genus *Caccothryptus* Sharp, 1902 from Asia (Coleoptera: Limnichidae). *Zootaxa* **4243** 366-370.

HERNANDO C & RIBERA I 2017. Two new terrestrial species of *Hydraena* from the island of Bioko, Gulf of Guinea (Coleoptera: Hydraenidae). *Zootaxa* **4238** 281-286.

HERNANDO C, VILLASTRIGO A & RIBERA I 2017. A new species of *Micragasma* J. Sahlberg, 1900 (Coleoptera: Hydraenidae) from Crete. *Aquatic Insects* **38** 185-196.

PALLARÈS S, ARRIBAS P, BILTON D T, MILLÁN A, VELASCO J & RIBERA I 2017. The chicken or the egg? Adaptation to desiccation and salinity tolerance in a lineage of water beetles. *ComEc,* 1st *International Conference on Community Ecology* doi.10.1111/med.14334

RUDOY A & RIBERA I 2017. Evolution of sexual dimorphism and Rensch's rule in the beetle genus *Limnebius* (Hydraenidae): is sexual selection opportunistic? *PeerJ* doi 10.7717/peerj.3060

SÝKORA V, GARCÍA-VÁSQUEZ D, SÁNCHEZ-FERNÁNDEZ D & RIBERA I 2017. Range expansion and ancestral niche reconstruction in the Mediterranean diving beetle genus *Meladema* (Coleoptera, Dytiscidae). *Zoologica Scripta* **46** 445-458.

VILLASTRIGO A, RIBERA I, BILTON D T, VELÁSCO J & MILLÁN A 2017. An updated checklist of the water beetles and bugs of Cyprus. *Latissimus* 40 9-17

VILLASTRIGO A, RIBERA I, MANUEL M, MILLÁN A & FERY H. 2017. A new classification of the tribe Hygrotini Portevin, 1929 (Coleoptera: Dytiscidae: Hydroporinae). *Zootaxa* **4317** (3) 499-529.

2018

FERY H & RIBERA I 2018. Phylogeny and taxonomic revision of Deronectina Galewski, 1994 (Coleoptera: Dytiscidae: Hydroporinae: Hydroporini). *Zootaxa* **4474** 104 pp.

GARCÍA-VÁZQUEZ D & RIBERA I 2018. The origin of widespread species in a poor dispersing lineage (diving beetle genus *Deronectes*). *PeerJ* doi 10.7717/peerl.2514

HERNANDO C, SZAWARYN K & RIBERA I 2018. A new species of *Platypelochares* from Baltic amber (Coleoptera: Limnichidae). *Acta entomologica musei nationalis Pragae* **58** 17-20.

JÄCH M A & RIBERA I 2018. *Angiochthebius* subgen. n., a new subgenus of *Ochthebius* Leach, 1815 from the southern Neotropical Region. *Koleopterologische Rundschau* **88** 17-22.

RIBERA I, BILTON D T & CARDOSO A 2018. The *Meladema* Laporte, 1835 (Coleoptera, Dytiscidae) of the Sahara Desert. *Zootaxa* **4399** 119-122.

RIBERA I & FOSTER GN 2018. Report of Frank Balfour-Browne's collecting in Gran Canaria and Madeira (1932-1933), with the description of *Ochthebius* (*Cobalius*) *lanthanus* sp. nov. (Coleoptera, Hydraenidae). *Zootaxa* **4524** 65-76.

VILLASTRIGO A, FERY H, MANUEL M, MILLÁN A & RIBERA I 2018. Evolution of salinity tolerance in the diving beetle tribe Hygrotini (Coleoptera, Dytiscidae). *Zoologica Scripta* **47** 63-71.



2019

BILTON D T, RIBERA I & SHORT A E Z 2019. Water beetles as models in ecology and evolution. *Annual Review of Entomology* **64** 359-377.

HERNANDO C & RIBERA I 2019. *Brachemys (Atelestodes) minotaurus* sp. n., a new coastal Malachidae (Coleoptera) from Crete. *Zootaxa* **4712** (4) 589-594.

RIBERA I & CIESLAK A 2019. New data on *Ochthebius* (*Cobalius*) *algicola* Wollaston from Madeira, with other records of interest. *Latissimus* 43 24-25.

RIBERA I & HERNANDO C 2019. Notes on the distribution and habitat of *Ochthebius lobicollis* Rey, 1885, a poorly known north-western Mediterranean coastal species (Coleoptera: Hydraenidae). *Fragmenta entomologica* **51** 51-54.

RIBERA I & REBOLEIRA A S P S 2019. The first stygobiont species of Coleoptera from Portugal, with a molecular phylogeny of the *Siettitia* group of genera (Dytiscidae, Hydroporinae, Hydroporini, Siettitiina). *ZooKeys* 813 21-38.

RIBERA I, HERNANDO C & CIESLAK A 2019. Aquatic Coleoptera of North Oman, with description of new species of Hydraenidae and Hydrophilidae. *Acta entomologica Musei Nationalis Pragae* **59** 253-272.

VILLASTRIGO A, JÄCH M A, CARDOSO A, VALLADARES L F & RIBERA I 2019. A molecular phylogeny of the tribe Ochthebiini (Coleoptera, Hydraenidae, Ochthebiinae). *Systematic Entomology* **44** (2) 273-288.

2020

BEUTEL R G, RIBERA I, FIKAČEK M, VASILIKOPOULOS A, MISOF B & BALKE M. 2020. The morphological evolution of the Adephaga (Coleoptera). *Systematic Entomology* **45** 378-395.

...and finally, just as this note was nearing completion a new paper was spotted FISH F E, DiNENNO N K & TRAIL J 2020. The "dog paddle": stereotypic swimming gait pattern in different dog breeds. *Anatomical Record* 2020 1-11.

This paper shows that dogs really do dog-paddle, and that they share this trait with, for example, the armadillo, the blue crab, the human, the sea turtle, the woodchuck and.....the squeak beetle. Hence the citing of Ignacio's 1997 paper, which he would have found very funny, especially as that paper was in turn based on analysis of video tracks of sperm!

This obituary can be cited as Millán, A.C., Hernando, C. & Foster, G.N. 2020. Ignacio Ribera 1963-2020. *Latissimus* 46 17-36.

FERN WEEVIL IN LOUGH DERG

Azolla filiculoides became established in a small boat harbour in Lough Derg in either 2011 or 2012, but was absent by 2016. The loss was put down to attack by Stenopelmus rufinasus Gyllenhal. "H9" refers to County Clare.

MINCHIN D & BAARS J-R 2020. The water fern *Azolla filiculoides* Lam. (Azollaceae): from well-established to disappeared (H9). *The Irish Naturalists' Journal* **37** 14-17.

EASTERN MOROCCO CATALOGUE

This comprehensive catalogue of the beetles of eastern Morocco includes a description of the habitats in the province of Guercif. Water beetles recorded with certainty include 4 Gyrinidae, 4 Haliplidae, 2 Noteridae, 43 Dytiscidae, 12 Helophoridae, 2 Hydrochidae, 21 Hydrophilidae, 32 Hydraenidae, 9 Elmidae, 5 Dryopidae, 1 limnichid, and 5 Heteroceridae. Robert Angus has noted that the *Helophorus obscurus* Mulsant should be referred to *H. algiricus* Motschulsky. Of the weevils, *Bagous argillaceus* Gyllenhal and *B. subruber* Reitter are of interest, both feeding on halophytic plants, and only barely aquatic. The document is dated 2018 and the nomenclature is rather more dated in parts, but it is possible that this catalogue first became available in February 2020.

CHAVANON G 2018. Catalogue des Coléoptères de la région orientale du Maroc (Province de Guercif exceptée). *Travaux de l'Institut Scientifique, Série Zoologie* **57** 1-192. Université Mohammed V de Rabat.

A DYTISCUS IN TROUBLE

Richard Brown posted photographs of this *Dytiscus marginalis* L. from his garden pond in Barrhill, Ayrshire, Scotland, found in May 2020. Not only were mites involved but the beetle had a massive protistan colony towards the rear. There was another individual similarly afflicted. Can anyone put a certain name to the mites? And can someone recall a similar case?



IBERIAN BARCODES

A review of what's available about freshwater animals in the Iberian barcode library indicates that of the 650 species in 17 families of beetles under consideration 44-45% have some DNA fragments analysed and available in the public domain.

MÚRRIA C, VÄISÄNEN L O S, SOMMA S, WANGENSTEEN O S, ARNEDO M A & PRAT N 2020. Towards an Iberian DNA barcode reference library of freshwater macroinvertebrates and fishes. *Limnetica* **39** 73-92.

A NEW HYDATICUS IN PARIS MUSEUM!

This species was found in 1945 by R. Peschet very close to what is now the space centre in French Guiana. A key is provided to Neotropical *Prodaticus* based on one produced recently by the same authors (see page 1).

HENDRICH L & BALKE M 2020. *Hydaticus* (*Prodaticus*) *kourouensis* sp. n., a new diving beetle species from French Guiana (Coleoptera: Dytiscidae). *Aquatic Insects* doi.org/10.1080/01650424.2020.1748201 5 pp.

MONGOLIAN BEETLES

The Mongolian dytiscid fauna is reviewed in the first paper. Eighty species (81% of the 99 species in total) are associated with the river basins discharging into the Arctic Ocean, with 60 species associated inland Central Asia. Twenty-seven species are Palaearctic. This inventory has greatly benefited from 3,517 specimens found in 630 sites. *Oreodytes mongolicus* Brinck and *Agabus kaszabi* Guéorguiev are endemic to Mongolia.

In the second paper, for which Bazartseren Boldgiv is given as the correspondent, 4,193 specimens of 66 diving beetle species were sampled from 146 sites. Altitude and dissolved oxygen had the strongest relationship with community structure. The commonest species were *Nectoporus sanmarkii* (Sahlberg), *Hygrotus impressopunctatus* (Schaller), *Laccophilus biguttatus* Kirby, *Rhantus notaticollis* (Aubé) and *Hygrotus unguicularis* (Crotch).

ENKHNASAN D & BOLDGIV B 2020. Biogeography of predaceous diving beetles (Coleoptera, Dytiscidae) of Mongolia. *ZooKeys* **853** 87-108.

ENKHNASAN D & BOLDGIV B 2020. Community and habitat analysis of predaceous diving beetles (Coleoptera, Dytiscidae) in central and western Mongolia. *Inland Waters* **853** 87-108.

MEETINGS

Our meetings in Scotland and Italy both had to be postponed. Similarly the International Congress of Entomology 19-24 July 2020 in Helsinki, at which had been planned a symposium entitled *Monitoring freshwater biodiversity - taxonomy, systematics and biogeography of water beetles.*

Correction to Latissimus 45

On page 25 Jean-Philippe Tamisier was given as the editor of Supplément 5 of the French Catalogue. This should have been the late Marc Tronquet.

TRONQUET M J-P (ed.) 2019. *Catalogue des Coléoptères de France*. Supplément **5**. Perpignan: Association Roussillonnaise d'Entomologie.

Latissimus is the newsletter of the Balfour~Browne Club.

Latissimus 46 was produced as a PDF in May 2020.

Addresses for correspondence

Yves Alarie, Department of Biology, Laurentian University, Ramsey Lake Road, Sudbury, Ontario, Canada P3E 2C6 yalarie/at/laurentian.ca

V.I. Alekseev, Shirshov Institute of Oceanology, Russian Academy of Sciences, Moscow 117997, Russia alekseew0802/at/yahoo.com

Michael Balke, Zoologische Staatsammlung, Münchhausenstrasse 21, D-81247 Munich, Germany balke.m/at/snsb.de

David Bilton, Marine Biology and Ecology Research Centre, School of Biological and Marine Sciences, University of Plymouth, Drake Circus, Plymouth PL4 8AA, England, UK d.bilton/at/plymouth.ac.uk

Steve Birkinshaw, Newcastle University, Newcastle upon Tyne, England, UK stephen.birkinshaw/at/newcastle.ac.uk

Bazartseren Boldgiv, Ecology Group, Department of Biology, National University of Mongolia, Ikh Surguuliin Gudamj 1, Ulaanbaatar 14201, Mongolia boldgiv@num.edu.mn

Patrice Bouchard, Canadian National Collection of Insects, Arachnids and Nematodes, Agriculture and Agri-Food Canada, 960 Carling Avenue, Ottawa, Ontario K1A 0C6, Canada pysemtrice.bouchard/at/canada.ca

Richard Brown richardbrown2910/at/gmail.com

Paweł Buczyński, Department of Zoology, Marie Curie-Skłodowska University, Akademicka 19, 20-033 Lublin, Lublin, Poland pawbucz/at/gmail.com

Guy Chavanon, Université Mohammed lier, Faculté de Biologie, Oujda, Morocco gochavanon/at/yahoo.fr

Yufeng Chen, John A. Paulson School of Engineering and Applied Sciences, Harvard University, Cambridge MA 02138, USA yufenchen/at/seas.hardbard.edu

Daniara Colpani, Coordenação de Biodiversidade, Programa de Pós-Graduação erm Entomologia, Instituto Nacional Pesquisas da Amazônia (INPA), Av. André Araújo 2936, CEP 69067-375, Manaus, AM, Brazil <u>daniara.entomo/at/gmail.com</u> Jonty Denton, 31 Thorn Lane, Four Marks, Hants GU34 5BX, England, UK <u>jontydenton/at/aol.com</u>

Davaardoj Enkhnasan, Institute of General and Experimental Biology, Mongolian Academy of Sciences, Peace Avenue 54b, Ulaan-baatar 13330, Mongolia bodgiv/at/num.edu.mn

Dr Hans Fery, Räuschstraße 73, D 13509 Berlin, Germany hanfry/at/aol.com

Frank E. Fish, Department of Biology, West Chester University, West Chester, PA 19383, USA ffish/at/wcupa.edu

Alessandro Grapputo, Department of Biology, University of Padova, Padova, Italy alessandro grapputo/at/unipd.it

Lars Hendrich, SNSB-Zoologische Staatssammlung München, Münchhausenstraße 21, 81247 Munich, Germany Hendrich/at/snsb.de

Paul Hendriks, Oostwold, The Netherlands hendriksmast/at/home.nl

Carles Hernando leptotyphlus/at/gmail.com

Fang-Shuo Hu, Department of Entomology, National Chung Hsing University, No. 145, Xingda Rd., South District, Taiching City 402, Taiwan fangshuo_hu/at/smail.nchu.edu.tw

Fenlong Jia, Institute of Entomology, Life Science School, Sun Yat-sen University, Guangzhou, China fenglongjia/at/aliyon.com

Wolfgang Kleinsteuber, Hirtenweg 15, D-04425 Taucha, Germany aquahet/at/gmx.net

Vladimir Krivtsov, University of Edinburgh, 1.02 Rutherford Building, The King's Buildings, 190 Mayfield Road, Edinburgh EH9 3BF, Scotland, UK wkrivso/at/exseed.ed.ac.uk

Wenfei Liao, Faculty of Biological and Environmental Sciences, University of Helsinki, PO Box 65, 0014 Helsinki, Finland wenfei.liao/at/helsinki.fi

Andres Millán, Departemento de Ecología e Hidrología, Universidad de Murcia, 30003 Murcia, Spain <u>acmillan/at/um.es</u>
Kelly B. Miller, Department of Biology and Museum of Southwestern Biology, University of New Mexico, Albuquerque, NM 87131-0001 USA kbmiller/at/unm.edu

Dan Minchin, Lough Derg Science Group, Marina Village, Ballina, Killaloe, Co. Clare, Ireland moiireland/at/yahoo.ie

Cesc Múrria, Grup de Recerca Freshwater Ecology and Management, Departament de Biologia Evolutiva, Ecologia i Ciències Ambientals, Universitat de Barcelona, Catalonia, "m';Lz~@?>Spain. cmurria@ub.edu

Anders Nilsson, Mullajö 258, S-41490 Nordmaling, Sweden andersnnilsson258/at/gmail.com

Beat Oertli, HES-SO//GE, University of Applied Sciences and Arts Western Switzerland, 150 route de Presinge CH-1254 Jussy, Geneva, Switzerland beat.oertli/at/hsge.ch

Michal Ouda, Ke Štěnici 563, CZ-331 01, Plasy, Czech Republic michallouda/at/seznam.cz

Otso Ovaskainen, Research Centre for Ecological Change, Organismal and Evolutionary Biology Research Programme, University of Helsinki, PO Box 65, Helsinki, Finland otso.ovaskainen/at/helsinki.fi

Marek Przewoźny, Adam Mickiewicz University, Poland hygrotus/at/amu.edu.pl

Nick Riddiford, TAIB, Schoolton, Fair Isle, Shetland ZE2 9JU, Scotland, UK taibnick/at/gmail.com

Saverio Rocchi, Museo di Storia Naturale dell'Università degli Studi di Firenze, sezione di Zoologia "La Specola", via Romana 17, I-50125 Firenze, Italy <u>rocchisaverio/at/gmail.com</u>

Sergey Ryndevich, Baranovichi State University, 21 Voykova str., Baranovichi, Brest Prov. 225404, Belarus ryndevichsk/at/mail.ru

Mike Samworth, Postal Microscopical Society podophyra/at/gmail.com

Sergi Santamaria, Unitat de Botànica, Departament de Biologia Animal, de Biologia Vegetal i d'Ecologia, Facultat de Biociències, Universitat Autònoma de Barcelona, 08193-Cerdayola del Vallès (Barcelona), Spain sergi.santamaria/at/uab.cat Jürgen Schmidl, Ecology Group/Developmental Biology Division. Biology Department, University of Erlangen-Nuremberg, Staudstr. 5, 91058, Erlangen, Germany juergen.schmidl/at/fau.de

A.P. Shapoval, Biological Station "Rybachy", Zoological Institute of Russian Academy of Sciences, Rybachy 238535, Kaliningrad Region, Russia apshap/at/mail.ru

Mark Shaw, c/o National Museums of Scotland, Chambers Street, Edinburgh EH1 1JF, Scotland, UK markshaw1945/at/gmail.com

CONTENTS				
INFRASUBSPECIFIC OR SUBSPECIFIC – A COMMENT ON ARTICLE 45.6 H Fery				
LET THE HOLY DIVER LEAD THE QUEST FOR WATER A N Nilsson				
Editorial and miscellanea				
Addresses for correspondence	40	VERRALL DAY 2020	8	
Correction to Latissimus 45	39	WATER BEETLERS IN LOCKDOWN?	11	
Papers Papers		GRAPHODERUS BILINEATUS HAPLOTYPES	16	
A DYTISCUS IN TROUBLE	38	GYRINID LIFE-CYCLE & NEW PARASITOID	2	
A NEW <i>HYDATICU</i> S IN PARIS MUSEUM!	39	HELSINKI – BLUE INFRASTRUCTURE	10	
AGABUS GUTTATUS IN POLAND	4	HYDROPHILIDAE PALEARCTIC CATALOGUE	6	
ALPINE RESERVOIRS	1	IBERIAN BARCODES	39	
BELARUS & UKRAINE: NEW RECORDS	9	KALININGRAD LIGHT TRAPPING	8	
CENTRAL EUROPEAN DIVERSITY DOWN	3	LABOULBENIALES ON OCHTHEBIUS	4	
CHIRP CHIRP FOR THE SQUEAK BEETLE	9	LAKE POSTREZHSKOYE, BELARUS	4	
CHOROLOGY EXPLAINED	10	<i>MEGAPORUS</i> LARVAE	9	
COLOMBIAN <i>LIODESSUS</i>	15	METHLES IN SARDINIA	4	
CZECH NATURE RESERVE	7	MONGOLIAN BEETLES	39	
DESMOPACHRIA	15	NEW SPECIES OF CERCYON	16	
DRAGONFLIES FAIL TO CATCH WHIRLIGIGS	2	NINO SANFILIPPO'S COLLECTION	3	
DYTISCUS DIMIDIATUS METAMORPHOSIS	-	PAPUAN LIMBODESSUS	2	
EASTERN MOROCCO CATALOGUE	38	PERUVIAN HYDATICUS	1	
EDINBURGH BOTANIC GARDEN	6	RIVER HELME IN THURINGIA	3	
EURASIAN HYDROPHILID NOTES	7	RUSSIAN BIOINDICATORS OVER 40 YEARS	6	
EXOCELINA UNDERGROUND FAMILY NAMES CHANGES	16 18	S'ALBUFERA, MALLORCA TAIWANESE COELOSTOMA	5	
FERN WEEVIL IN LOUGH DERG	18 38	ZANZIBAR HYDROPHILOIDEA	4 7	
	36		•	
Obituary		IGNACIO RIBERA GALÁN 1963 - 2020	19	
Meetings		There weren't any!	39	