### **OSC Bulletin**

September 23, 2011

Volume 34, Issue 38

(2011), 34 OSCB

The Ontario Securities Commission administers the Securities Act of Ontario (R.S.O. 1990, c. S.5) and the Commodity Futures Act of Ontario (R.S.O. 1990, c. C.20)

<b>The Ontario Securities Commission</b>	Published under the authority of the Commission by:
Cadillac Fairview Tower	<b>Carswell, a Thomson Reuters business</b>
Suite 1903, Box 55	One Corporate Plaza
20 Queen Street West	2075 Kennedy Road
Toronto, Ontario	Toronto, Ontario
M5H 3S8	M1T 3V4
416-593-8314 or Toll Free 1-877-785-1555	416-609-3800 or 1-800-387-5164
Contact Centre - Inquiries, Complaints: Market Regulation Branch: Compliance and Registrant Regulation Branch - Compliance: - Registrant Regulation: Corporate Finance Branch - Team 1: - Team 2: - Team 3: - Insider Reporting: - Mergers and Acquisitions: Enforcement Branch: Executive Offices:	Fax: 416-593-8122 Fax: 416-595-8940 Fax: 416-593-8240 Fax: 416-593-8283 Fax: 416-593-8244 Fax: 416-593-8252 Fax: 416-593-8252 Fax: 416-593-8266 Fax: 416-593-8321 Fax: 416-593-8321 Fax: 416-593-8241
Executive Offices:	Fax: 416-593-8241
General Counsel's Office:	Fax: 416-593-3681
Investment Funds Branch:	Fax: 416-593-3699
Office of the Secretary:	Fax: 416-593-2318



THOMSON REUTERS

The OSC Bulletin is published weekly by Carswell, a Thomson Reuters business, under the authority of the Ontario Securities Commission.

Subscriptions are available from Carswell at the price of \$649 per year.

Subscription prices include first class postage to Canadian addresses. Outside Canada, these airmail postage charges apply on a current subscription:

U.S.	\$175
Outside North America	\$400

Single issues of the printed Bulletin are available at \$20 per copy as long as supplies are available.

Carswell also offers every issue of the Bulletin, from 1994 onwards, fully searchable on SecuritiesSource<sup>™</sup>, Canada's pre-eminent web-based securities resource. SecuritiesSource<sup>™</sup> also features comprehensive securities legislation, expert analysis, precedents and a weekly Newsletter. For more information on SecuritiesSource<sup>™</sup>, as well as ordering information, please go to:

http://www.westlawecarswell.com/SecuritiesSource/News/default.htm

or call Carswell Customer Relations at 1-800-387-5164 (416-609-3800 Toronto & Outside of Canada).

Claims from bona fide subscribers for missing issues will be honoured by Carswell up to one month from publication date.

Space is available in the Ontario Securities Commission Bulletin for advertisements. The publisher will accept advertising aimed at the securities industry or financial community in Canada. Advertisements are limited to tombstone announcements and professional business card announcements by members of, and suppliers to, the financial services industry.

All rights reserved. No part of this publication may be reproduced, stored in a retrieval system, or transmitted in any form or by any means, electronic, mechanical, photocopying, recording, or otherwise without the prior written permission of the publisher.

The publisher is not engaged in rendering legal, accounting or other professional advice. If legal advice or other expert assistance is required, the services of a competent professional should be sought.

© Copyright 2011 Ontario Securities Commission ISSN 0226-9325 Except Chapter 7 ©CDS INC.



One Corporate Plaza 2075 Kennedy Road Toronto, Ontario M1T 3V4 Customer Relations Toronto 1-416-609-3800 Elsewhere in Canada/U.S. 1-800-387-5164 Fax 1-416-298-5082 www.carswell.com Email www.carswell.com/email

#### **Table of Contents**

Chapter	1 Notices / News Releases	9741
1.1	Notices	9741
1.1.1	Current Proceedings before the	
	Ontario Securities Commission	9741
1.1.2	OSC Staff Notice 33-736 – 2011 Annual	
	Summary Report for Dealers, Advisers	
	and Investment Fund Managers	.9750
1.1.3	Alexander Christ Doulis et al. –	
-	Notice of Correction	9751
1.2	Notices of Hearing	
1.2.1	Zungui Haixi Corporation	
1.2.1	– ss. 127(7), 127(8)	9751
1.3	News Releases	
1.3.1	Saverio Manzo Settles with the	
1.5.1	Ontario Securities Commission	0752
1.4	Notices from the Office	
1.4	of the Secretary	0752
1 1 1		
1.4.1	Bernard Boily	
1.4.2	Anthony lanno and Saverio Manzo	
1.4.3	Anthony Ianno and Saverio Manzo	
1.4.4	lan Overton	9754
1.4.5	Canadian Derivatives Clearing Corporation	
	and Sino-Forest Corporation et al.	
1.4.6	Richvale Resource Corporation et al	
1.4.7	Normand Gauthier et al.	
1.4.8	Zungui Haixi Corporation	.9759
1.4.9	Maitland Capital Ltd. et al.	. 9759
1.4.10	Peter Beck et al.	.9760
1.4.11	Sextant Capital Management Inc. et al	
1.4.12	Zungui Haixi Corporation	.9761
1.4.12	Zungui Haixi Corporation	
Chapter	2 Decisions, Orders and Rulings	9763
Chapter 2.1	2 Decisions, Orders and Rulings	9763
Chapter	2 Decisions, Orders and Rulings Decisions GrowthWorks Canadian Fund Ltd. and	9763 9763
Chapter 2.1	2 Decisions, Orders and Rulings Decisions GrowthWorks Canadian Fund Ltd. and GrowthWorks Ltd.	<b>9763</b> <b>9763</b> 9763
Chapter 2.1 2.1.1 2.1.2	2 Decisions, Orders and Rulings Decisions GrowthWorks Canadian Fund Ltd. and	<b>9763</b> <b>9763</b> 9763
<b>Chapter</b> <b>2.1</b> 2.1.1	2 Decisions, Orders and Rulings Decisions GrowthWorks Canadian Fund Ltd. and GrowthWorks Ltd. Royal Canadian Mint Fidelity Investments Canada ULC	<b>9763</b> <b>9763</b> 9763 9765 9769
Chapter 2.1 2.1.1 2.1.2	2 Decisions, Orders and Rulings Decisions GrowthWorks Canadian Fund Ltd. and GrowthWorks Ltd. Royal Canadian Mint Fidelity Investments Canada ULC	<b>9763</b> <b>9763</b> 9763 9765 9769
<b>Chapter</b> 2.1 2.1.1 2.1.2 2.1.3	2 Decisions, Orders and Rulings Decisions GrowthWorks Canadian Fund Ltd. and GrowthWorks Ltd. Royal Canadian Mint Fidelity Investments Canada ULC RBC Global Asset Management Inc.	<b>9763</b> <b>9763</b> 9763 9765 9769 9772
Chapter 2.1 2.1.1 2.1.2 2.1.2 2.1.3 2.1.4 2.1.5	2 Decisions, Orders and Rulings Decisions GrowthWorks Canadian Fund Ltd. and GrowthWorks Ltd. Royal Canadian Mint Fidelity Investments Canada ULC RBC Global Asset Management Inc. Bellair Ventures Inc.	<b>9763</b> <b>9763</b> 9765 9769 9772 9776
Chapter 2.1 2.1.1 2.1.2 2.1.3 2.1.4 2.1.5 2.1.6	2 Decisions, Orders and Rulings Decisions GrowthWorks Canadian Fund Ltd. and GrowthWorks Ltd. Royal Canadian Mint Fidelity Investments Canada ULC RBC Global Asset Management Inc. Bellair Ventures Inc. SQI Diagnostics Inc.	<b>9763</b> <b>9763</b> 9765 9769 9772 9776
Chapter 2.1 2.1.1 2.1.2 2.1.2 2.1.3 2.1.4 2.1.5	2 Decisions, Orders and Rulings Decisions GrowthWorks Canadian Fund Ltd. and GrowthWorks Ltd. Royal Canadian Mint Fidelity Investments Canada ULC RBC Global Asset Management Inc. Bellair Ventures Inc. SQI Diagnostics Inc. Bridgewater Systems Corporation	<b>9763</b> <b>9763</b> 9765 9769 9772 9776 9781
Chapter 2.1 2.1.1 2.1.2 2.1.3 2.1.4 2.1.5 2.1.6 2.1.7	2 Decisions, Orders and Rulings Decisions GrowthWorks Canadian Fund Ltd. and GrowthWorks Ltd. Royal Canadian Mint Fidelity Investments Canada ULC RBC Global Asset Management Inc. Bellair Ventures Inc. SQI Diagnostics Inc. Bridgewater Systems Corporation - s. 1(10)	9763 9763 9765 9769 9772 9776 9781
Chapter 2.1 2.1.1 2.1.2 2.1.3 2.1.4 2.1.5 2.1.6 2.1.7 2.1.8	2 Decisions, Orders and Rulings Decisions GrowthWorks Canadian Fund Ltd. and GrowthWorks Ltd. Royal Canadian Mint Fidelity Investments Canada ULC RBC Global Asset Management Inc. Bellair Ventures Inc. SQI Diagnostics Inc. Bridgewater Systems Corporation – s. 1(10) RBC Global Asset Management Inc.	9763 9763 9765 9769 9772 9776 9781 9784 9785
Chapter 2.1 2.1.1 2.1.2 2.1.3 2.1.4 2.1.5 2.1.6 2.1.7 2.1.8 2.1.9	2 Decisions, Orders and Rulings Decisions GrowthWorks Canadian Fund Ltd. and GrowthWorks Ltd. Royal Canadian Mint Fidelity Investments Canada ULC RBC Global Asset Management Inc. Bellair Ventures Inc. SQI Diagnostics Inc. Bridgewater Systems Corporation – s. 1(10) RBC Global Asset Management Inc. CIBC Asset Management Inc.	9763 9763 9765 9769 9776 9776 9781 9784 9785 9792
Chapter 2.1 2.1.1 2.1.2 2.1.3 2.1.4 2.1.5 2.1.6 2.1.7 2.1.8 2.1.9 2.1.10	2 Decisions, Orders and Rulings Decisions GrowthWorks Canadian Fund Ltd. and GrowthWorks Ltd. Royal Canadian Mint Fidelity Investments Canada ULC RBC Global Asset Management Inc. Bellair Ventures Inc. SQI Diagnostics Inc. Bridgewater Systems Corporation – s. 1(10) RBC Global Asset Management Inc. CIBC Asset Management Inc.	9763 9763 9765 9769 9776 9776 9781 9784 9785 9792 9795
Chapter 2.1 2.1.1 2.1.2 2.1.3 2.1.4 2.1.5 2.1.6 2.1.7 2.1.8 2.1.9 2.1.10 2.1.11	2 Decisions, Orders and Rulings Decisions GrowthWorks Canadian Fund Ltd. and GrowthWorks Ltd. Royal Canadian Mint Fidelity Investments Canada ULC RBC Global Asset Management Inc. Bellair Ventures Inc. SQI Diagnostics Inc. Bridgewater Systems Corporation – s. 1(10) RBC Global Asset Management Inc. CIBC Asset Management Inc. CIBC Asset Management Inc. Fortis Inc. et al.	9763 9763 9765 9769 9776 9776 9781 9784 9785 9792 9795
Chapter 2.1 2.1.1 2.1.2 2.1.3 2.1.4 2.1.5 2.1.6 2.1.7 2.1.8 2.1.9 2.1.10	2 Decisions, Orders and Rulings Decisions GrowthWorks Canadian Fund Ltd. and GrowthWorks Ltd. Royal Canadian Mint Fidelity Investments Canada ULC RBC Global Asset Management Inc. Bellair Ventures Inc. SQI Diagnostics Inc. Bridgewater Systems Corporation – s. 1(10) RBC Global Asset Management Inc. CIBC Asset Management Inc. CIBC Asset Management Inc. Fortis Inc. et al. Goodman & Company, Investment	9763 9763 9765 9769 9772 9776 9781 9784 9785 9792 9795 9799
Chapter 2.1 2.1.1 2.1.2 2.1.3 2.1.4 2.1.5 2.1.6 2.1.7 2.1.8 2.1.9 2.1.10 2.1.11 2.1.12	2 Decisions, Orders and Rulings Decisions GrowthWorks Canadian Fund Ltd. and GrowthWorks Ltd. Royal Canadian Mint Fidelity Investments Canada ULC RBC Global Asset Management Inc. Bellair Ventures Inc. SQI Diagnostics Inc. Bridgewater Systems Corporation – s. 1(10) RBC Global Asset Management Inc. CIBC Asset Management Inc. CIBC Asset Management Inc. Fortis Inc. et al. Goodman & Company, Investment Counsel Ltd. et al.	9763 9763 9765 9769 9776 9776 9781 9784 9785 9792 9795 9799 9801
Chapter 2.1 2.1.1 2.1.2 2.1.3 2.1.4 2.1.5 2.1.6 2.1.7 2.1.8 2.1.9 2.1.10 2.1.11 2.1.12 2.2	2 Decisions, Orders and Rulings Decisions GrowthWorks Canadian Fund Ltd. and GrowthWorks Ltd. Royal Canadian Mint Fidelity Investments Canada ULC RBC Global Asset Management Inc. Bellair Ventures Inc. SQI Diagnostics Inc. Bridgewater Systems Corporation – s. 1(10) RBC Global Asset Management Inc. CIBC Asset Management Inc. CIBC Asset Management Inc. Fortis Inc. et al. Goodman & Company, Investment Counsel Ltd. et al.	9763 9763 9765 9769 9776 9776 9781 9784 9785 9792 9795 9799 9801
Chapter 2.1 2.1.1 2.1.2 2.1.3 2.1.4 2.1.5 2.1.6 2.1.7 2.1.8 2.1.9 2.1.10 2.1.11 2.1.12	2 Decisions, Orders and Rulings Decisions GrowthWorks Canadian Fund Ltd. and GrowthWorks Ltd. Royal Canadian Mint Fidelity Investments Canada ULC RBC Global Asset Management Inc. Bellair Ventures Inc. SQI Diagnostics Inc. Bridgewater Systems Corporation – s. 1(10) RBC Global Asset Management Inc. CIBC Asset Management Inc. CIBC Asset Management Inc. CIBC Asset Management Inc. Fortis Inc. et al. Goodman & Company, Investment Counsel Ltd. et al. Orders. Bernard Boily – Pre-Hearing Conference	9763 9763 9765 9769 9776 9776 9781 9784 9785 9792 9795 9799 9801 9804
Chapter 2.1 2.1.1 2.1.2 2.1.3 2.1.4 2.1.5 2.1.6 2.1.7 2.1.8 2.1.9 2.1.10 2.1.11 2.1.12 2.2.1	2 Decisions, Orders and Rulings Decisions GrowthWorks Canadian Fund Ltd. and GrowthWorks Ltd. Royal Canadian Mint Fidelity Investments Canada ULC RBC Global Asset Management Inc. Bellair Ventures Inc. SQI Diagnostics Inc. Bridgewater Systems Corporation – s. 1(10) RBC Global Asset Management Inc. CIBC Asset Management Inc. CIBC Asset Management Inc. CIBC Asset Management Inc. Fortis Inc. et al. Goodman & Company, Investment Counsel Ltd. et al. Orders. Bernard Boily – Pre-Hearing Conference – Rule 6.7	9763 9763 9765 9769 9776 9776 9781 9784 9785 9792 9795 9799 9801 9804
Chapter 2.1 2.1.1 2.1.2 2.1.3 2.1.4 2.1.5 2.1.6 2.1.7 2.1.8 2.1.9 2.1.10 2.1.11 2.1.12 2.2.1 2.2.1 2.2.1	2 Decisions, Orders and Rulings Decisions GrowthWorks Canadian Fund Ltd. and GrowthWorks Ltd. Royal Canadian Mint Fidelity Investments Canada ULC RBC Global Asset Management Inc. Bellair Ventures Inc. SQI Diagnostics Inc. Bridgewater Systems Corporation – s. 1(10) RBC Global Asset Management Inc. CIBC Asset Management Inc. CIBC Asset Management Inc. CIBC Asset Management Inc. Fortis Inc. et al. Goodman & Company, Investment Counsel Ltd. et al. Orders. Bernard Boily – Pre-Hearing Conference – Rule 6.7 Anthony Ianno and Saverio Manzo	9763 9763 9765 9769 9776 9776 9781 9784 9785 9792 9795 9799 9801 9804 9804 9805
Chapter 2.1 2.1.1 2.1.2 2.1.3 2.1.4 2.1.5 2.1.6 2.1.7 2.1.8 2.1.9 2.1.10 2.1.11 2.1.12 2.2.1 2.2.1 2.2.1 2.2.2 2.2.3	2 Decisions, Orders and Rulings Decisions GrowthWorks Canadian Fund Ltd. and GrowthWorks Ltd. Royal Canadian Mint Fidelity Investments Canada ULC RBC Global Asset Management Inc. Bellair Ventures Inc. SQI Diagnostics Inc. Bridgewater Systems Corporation – s. 1(10) RBC Global Asset Management Inc. CIBC Asset Management Inc. CIBC Asset Management Inc. CIBC Asset Management Inc. Fortis Inc. et al. Goodman & Company, Investment Counsel Ltd. et al. Orders. Bernard Boily – Pre-Hearing Conference – Rule 6.7 Anthony Ianno and Saverio Manzo	9763 9763 9765 9769 9772 9776 9781 9784 9785 9792 9799 9799 9801 9804 9804 9805 9807
Chapter 2.1 2.1.1 2.1.2 2.1.3 2.1.4 2.1.5 2.1.6 2.1.7 2.1.8 2.1.9 2.1.10 2.1.11 2.1.12 2.2.1 2.2.1 2.2.1 2.2.2 2.2.3 2.2.4	2 Decisions, Orders and Rulings Decisions GrowthWorks Canadian Fund Ltd. and GrowthWorks Ltd. Royal Canadian Mint Fidelity Investments Canada ULC RBC Global Asset Management Inc. Bellair Ventures Inc. SQI Diagnostics Inc. Bridgewater Systems Corporation – s. 1(10) RBC Global Asset Management Inc. CIBC Asset Management Inc. CIBC Asset Management Inc. CIBC Asset Management Inc. Fortis Inc. et al. Goodman & Company, Investment Counsel Ltd. et al. Orders. Bernard Boily – Pre-Hearing Conference – Rule 6.7 Anthony Ianno and Saverio Manzo	9763 9763 9765 9769 9772 9776 9781 9784 9785 9792 9799 9799 9801 9804 9804 9805 9807
Chapter 2.1 2.1.1 2.1.2 2.1.3 2.1.4 2.1.5 2.1.6 2.1.7 2.1.8 2.1.9 2.1.10 2.1.11 2.1.12 2.2.1 2.2.1 2.2.1 2.2.2 2.2.3	2 Decisions, Orders and Rulings Decisions GrowthWorks Canadian Fund Ltd. and GrowthWorks Ltd. Royal Canadian Mint Fidelity Investments Canada ULC RBC Global Asset Management Inc. Bellair Ventures Inc. SQI Diagnostics Inc. Bridgewater Systems Corporation – s. 1(10) RBC Global Asset Management Inc. CIBC Asset Management Inc. CIBC Asset Management Inc. CIBC Asset Management Inc. Fortis Inc. et al. Goodman & Company, Investment Counsel Ltd. et al. Orders. Bernard Boily – Pre-Hearing Conference – Rule 6.7 Anthony Ianno and Saverio Manzo	9763 9763 9765 9769 9772 9776 9781 9784 9785 9792 9799 9799 9801 9804 9804 9805 9807
Chapter 2.1 2.1.1 2.1.2 2.1.3 2.1.4 2.1.5 2.1.6 2.1.7 2.1.8 2.1.9 2.1.10 2.1.11 2.1.12 2.2.1 2.2.1 2.2.1 2.2.2 2.2.3 2.2.4	2 Decisions, Orders and Rulings Decisions GrowthWorks Canadian Fund Ltd. and GrowthWorks Ltd. Royal Canadian Mint Fidelity Investments Canada ULC RBC Global Asset Management Inc. Bellair Ventures Inc. SQI Diagnostics Inc. Bridgewater Systems Corporation – s. 1(10) RBC Global Asset Management Inc. CIBC Asset Management Inc. CIBC Asset Management Inc. CIBC Asset Management Inc. Fortis Inc. et al. Goodman & Company, Investment Counsel Ltd. et al. Orders. Bernard Boily – Pre-Hearing Conference – Rule 6.7 Anthony Ianno and Saverio Manzo Anthony Ianno and Saverio Manzo Ian Overton – ss. 127(1), 127.1. Canadian Derivatives Clearing Corporation and Sino-Forest	9763 9763 9765 9769 9772 9776 9781 9781 9785 9792 9799 9801 9804 9804 9805 9807 9808
Chapter 2.1 2.1.1 2.1.2 2.1.3 2.1.4 2.1.5 2.1.6 2.1.7 2.1.8 2.1.9 2.1.10 2.1.11 2.1.12 2.2.1 2.2.1 2.2.1 2.2.2 2.2.3 2.2.4	2 Decisions, Orders and Rulings Decisions GrowthWorks Canadian Fund Ltd. and GrowthWorks Ltd. Royal Canadian Mint Fidelity Investments Canada ULC RBC Global Asset Management Inc. Bellair Ventures Inc. SQI Diagnostics Inc. Bridgewater Systems Corporation – s. 1(10) RBC Global Asset Management Inc. CIBC Asset Management Inc. CIBC Asset Management Inc. CIBC Asset Management Inc. Fortis Inc. et al. Goodman & Company, Investment Counsel Ltd. et al. Orders. Bernard Boily – Pre-Hearing Conference – Rule 6.7 Anthony Ianno and Saverio Manzo Anthony Ianno and Saverio Manzo Ian Overton – ss. 127(1), 127.1	9763 9763 9765 9769 9772 9776 9781 9781 9785 9792 9799 9801 9804 9804 9805 9807 9808

2.2.6		mand Gauthier et al.	
2.2.7	– s. Zun	. 127 Igui Haixi Corporation	9812
	– ss	s. 127(1), 127(5)	9815
2.2.8		look Resources Inc.	9817
2.2.9	Mai	tland Capital Ltd. et al.	0004
2.2.10	– S. Fun	127 dSERV Inc. – s. 144	9821 9823
2.2.11		er Beck et al.	
2.2.11	Dot	roflow Energy Ltd. – s. 144	0023
			9027
2.2.13		xander Christ Doulis et al. 127	9830
2.3		lings	
Chapter	r 3	Reasons: Decisions, Orders and	
•		Rulings	9833
3.1	OS	C Decisions, Orders and Rulings	
3.1.1		hony lanno and Saverio Manzo	
3.1.2		Overton	
3.1.2 3.2		urt Decisions, Order and Rulings	
3.2	00	art Decisions, Order and Rulings	(1111)
Chapter	r 4	Cease Trading Orders	9845
4.1.1		nporary, Permanent & Rescinding	
	leei	Jer Cease Trading Orders	9845
4.2.1		nporary, Permanent & Rescinding	5040
4.2.1			0045
		nagement Cease Trading Orders	9845
4.2.2		standing Management & Insider	
	Cea	ase Trading Orders	9845
Chapter	r 5	Rules and Policies	(nil)
-			. ,
Chapter	r 6	Request for Comments	(nil)
Chapter	r 7	Insider Reporting	9847
<b>.</b>	-		
Chapter	r 8	Notice of Exempt Financings	9927
		Reports of Trades Submitted on	
		Forms 45-106F1 and 45-501F1	9927
Chapter	r 9	Legislation	(nil)
•		-	()
Chapter	r 11	IPOs, New Issues and Secondary	
-		Financings	9933
		Registrations	
12.1.1	Reg	gistrants	9939
Chanto	. 12	SPOs Marketplasse and	
Chapter	13	SROs, Marketplaces and Clearing Agencies	9941
13.1	SR	Os	
13.1		rketplaces	
13.2.1		ha ATS LP – Notice of Proposed Chan	
13.2.1			yes
		Request for Feedback – New DAO	
		ler Designations, Elimination of All or	
		ne Order, and Changes to	
	Mix	ed Lot Order Handling	9941

13.3	Clearing Agencies	9944
13.3.1	FundSERV Inc. – Notice of Commission Ord Application for Variation and Restatement of FundSERV's	ler –
	Interim Order	9944
Chanter		
	25 Other Information	9015
	25 Other Information	
25.1	25 Other Information Approvals Leon Frazer & Associates Inc.	

Index 9947

#### Chapter 1

#### Notices / News Releases

1.1	Notices			SCHEDULED OS	C HEARINGS
1.1.1	Current Proceedings Before Securities Commission	The	Ontario	September 26, 2011	Global Energy Group, Ltd., New Gold Limited Partnerships,
	September 26, 2011			10:00 a.m.	Christina Harper, Howard Rash, Michael Schaumer, Elliot Feder,
	CURRENT PROCEEDING	s			Vadim Tsatskin, Oded Pasternak,
BEFORE				Alan Silverstein, Herbert Groberman, Allan Walker, Peter Robinson, Vyacheslav Brikman, Nikola Bajovski,	
	ONTARIO SECURITIES COMMI	331011			Bruce Cohen and Andrew Shiff
					s. 127
	otherwise indicated in the date coluptace at the following location:	umn, al	I hearings		H. Craig in attendance for Staff
	The Harry S. Bray Hearing Room				Panel: CP
	Ontario Securities Commission				
	Cadillac Fairview Tower Suite 1700, Box 55			September 26, 2011	Global Energy Group, Ltd., New Gold Limited Partnerships,
	20 Queen Street West				Christina Harper, Vadim Tsatskin,
	Toronto, Ontario M5H 3S8			10:00 a.m.	Michael Schaumer, Elliot Feder, Oded Pasternak, Alan Silverstein,
Telephone: 416-597-0681 Telecopier: 416-593-8348			Herbert Groberman, Allan Walker, Peter Robinson, Vyacheslav		
CDS		TDX	76		Brikman, Nikola Bajovski, Bruce Cohen and Andrew Shiff
Late Ma	il depository on the 19 <sup>th</sup> Floor until	6:00 p.	m.		s. 37, 127 and 127.1
	S				H. Craig in attendance for Staff
	THE COMMISSIONERS				Panel: CP
Howard	d I. Wetston, Chair		HIW		
	E. A. Turner, Vice Chair	_	JEAT	September 26,	Normand Gauthier, Gentree Asset
	nce E. Ritchie, Vice Chair	_	LER	2011	Management Inc., R.E.A.L. Group Fund III (Canada) LP, and CanPro
	6. Condon, Vice Chair		MGC	10:00 a.m.	Income Fund I, LP
•	O. Akdeniz	_	SOA		o 107
James	D. Carnwath	_	JDC		s. 127
	C. Howard	_	MCH		B. Shulman in attendance for Staff
-	B. Kavanagh		SBK		Panel: JEAT
Kevin .	J. Kelly		KJK		
Paulett	e L. Kennedy	_	PLK		
Edward	d P. Kerwin	_	EPK		
Vern K	rishna		VK		
Christo	pher Portner	_	CP		
Judith	N. Robertson	_	JNR		

CWMS

Charles Wesley Moore (Wes) Scott

September 28, 2011 10:00 a.m.	TBS New Media Ltd., TBS New Media PLC, CNF Food Corp., CNF Candy Corp., Ari Jonathan Firestone and Mark Green	September 30, 2011 10:00 a.m.	North American Financial Group Inc., North American Capital Inc., Alexander Flavio Arconti, and Luigino Arconti
	s. 127		s. 127
	H. Craig in attendance for Staff		M. Vaillancourt in attendance for Staff
	Panel: CP		Panel: JEAT
September 28,	Zungui Haixi Corporation	Ostabar 2	Finantes Consider Management
2011	s. 127	October 3, 2011	Firestar Capital Management Corp., Kamposse Financial Corp.,
11:00 a.m.	C. Rossi in attendance for Staff	9:30 a.m.	Firestar Investment Management Group, Michael Ciavarella and Michael Mitton
	Panel: JEAT		s. 127
September 28-	Juniper Fund Management		H. Craig in attendance for Staff
29, and October 4, 2011	Corporation, Juniper Income Fund, Juniper Equity Growth Fund and Roy Brown (a.k.a. Roy		Panel: JEAT
10:00 a.m.	Brown-Rodrigues)	October 3-7	FactorCorp Inc., FactorCorp
September 30, 2011	s. 127 and 127.1	and October 12-21, 2011	FactorCorp Inc., FactorCorp Financial Inc. and Mark Twerdun
9:30 a.m.	D. Ferris in attendance for Staff	10:00 a.m.	s. 127
October 3, 2	Panel: VK/MCH	10.00 u.m.	C. Price in attendance for Staff
011			Panel: CP
2:30 p.m.		October 3-6	Innovative Gifting Inc., Terence
September 29,	Ciccone Group, Medra	and October 12, 2011	Lushington, Z2A Corp., and Christine Hewitt
2011 10:00 a.m.	Corporation, 990509 Ontario Inc., Tadd Financial Inc., Cachet Wealth Management Inc., Vince	10:00 a.m.	s. 127
10.00 a.m.	Ciccone, Darryl Brubacher, Andrew J. Martin.,		M. Vaillancourt in attendance for Staff
	Steve Haney, Klaudiusz Malinowski and Ben Giangrosso		Panel: PLK
	s. 127		
	M. Vaillancourt in attendance for Staff		

Panel: JEAT

October 5, 2011 10:00 a.m.	Irwin Boock, Stanton Defreitas, Jason Wong, Saudia Allie, Alena Dubinsky, Alex Khodjiaints Select American Transfer Co., Leasesmart, Inc., Advanced Growing Systems, Inc., International Energy Ltd., Nutrione Corporation, Pocketop Corporation, Asia Telecom Ltd., Pharm Control Ltd., Cambridge Resources Corporation,	October 17-24 and October 26-31, 2011 10:00 a.m.	Richvale Resource Corp., Marvin Winick, Howard Blumenfeld, John Colonna, Pasquale Schiavone, and Shafi Khan s. 127(7) and 127(8) C. Johnson in attendance for Staff Panel: EPK
	Compushare Transfer Corporation, Federated Purchaser, Inc., TCC Industries, Inc., First National Entertainment Corporation, WGI Holdings, Inc. and Enerbrite Technologies Group	October 31, 2011 10:00 a.m.	Oversea Chinese Fund Limited Partnership, Weizhen Tang and Associates Inc., Weizhen Tang Corp., and Weizhen Tang s. 127 and 127.1
	s. 127 and 127.1		H. Craig in attendance for Staff
	H. Craig in attendance for Staff		Panel: MGC
October 11, 2011 2:30 p.m.	Panel: TBA Global Consulting and Financial Services, Crown Capital Management Corporation, Canadian Private Audit Service, Executive Asset Management, Michael Chomica, Peter Siklos (Also Known As Peter Kuti), Jan Chomica, and Lorne Banks s. 127 H. Craig/C. Rossi in attendance for Staff Panel: CP	October 31 – November 3, 2011 10:00 a.m. November 7, 2011 10:00 a.m.	QuantFX Asset Management Inc., Vadim Tsatskin, Lucien Shtromvaser and Rostislav Zemlinsky s. 127 C. Rossi in attendance for Staff Panel: JDC Application for Reactivation of Sanjiv Sawh and Vlad Trkulja s. 8(2)
October 13, 2011	Portus Alternative Asset Management Inc., Portus Asset		R. Goldstein/S. Horgan in attendance for Staff Panel: MGC/JNR
10:00 a.m.	Management Inc., Boaz Manor, Michael Mendelson, Michael Labanowich and John Ogg s. 127	November 7, November 9-21, November 23- December 2, 2011	Majestic Supply Co. Inc., Suncastle Developments Corporation, Herbert Adams, Steve Bishop, Mary Kricfalusi,
	H Craig in attendance for Staff Panel: JEAT	2011 10:00 a.m.	KevinLomanandCBKEnterprises Inc.s. 37, 127 and 127.1
			D. Ferris in attendance for Staff Panel: EPK/PLK

November 14-21 and November 23-28, 2011 10:00 a.m.	Shaun Gerard McErlean, Securus Capital Inc., and Acquiesce Investments s. 127 M. Britton in attendance for Staff Panel: VK	December 5 and December 7-16, 2011 10:00 a.m.	L. Jeffrey Pogachar, Paola Lombardi, Alan S. Price, New Life Capital Corp., New Life Capital Investments Inc., New Life Capital Advantage Inc., New Life Capital Strategies Inc., 1660690 Ontario Ltd., 2126375 Ontario Inc., 2108375 Ontario Inc., 2126533 Ontario Inc., 2152042 Ontario Inc., 2100228 Ontario Inc., and 2173817 Ontario Inc.
November 21, 2011 10:00 a.m.	Investment Industry Regulatory Organization Of Canada v. Mark Allen Dennis S. 21.7		s. 127 M. Britton in attendance for Staff Panel: EPK/PLK
	S. Horgan in attendance for Staff Panel: MGC	December 7,	Sextant Capital Management Inc.,
November 23, 2011 10:00 a.m.	American Heritage Stock Transfer Inc., American Heritage Stock Transfer, Inc., BFM Industries Inc., Denver Gardner Inc., Sandy Winick, Andrea Lee McCarthy, Kolt Curry and Laura Mateyak s. 127	2011 10:00 a.m.	Sextant Capital GP Inc., Otto Spork, Robert Levack and Natalie Spork s. 127 T. Center in attendance for Staff Panel: TBA
	J. Feasby in attendance for Staff Panel: CP	December 19, 2011 9:00 a.m.	New Hudson Television Corporation, New Hudson Television L.L.C. & James Dmitry Salganov
December 1, 2011 10:00 a.m.	MBS Group (Canada) Ltd., Balbir Ahluwalia and Mohinder Ahluwalia s. 37, 127 and 127.1 C. Rossi in attendance for staff Panel: JEAT	December 19, 2011	s. 127 C. Watson in attendance for Staff Panel: MGC York Rio Resources Inc., Brilliante Brasilcan Resources Corp., Victor York, Robert Runic,
December 1-5 and December 7-15, 2011 10:00 a.m.	Marlon Gary Hibbert, Ashanti Corporate Services Inc., Dominion International Resource Management Inc., Kabash Resource Management, Power to Create Wealth Inc. and Power to Create Wealth Inc. (Panama) s. 127 S. Chandra in attendance for Staff Panel: JDC	10:00 a.m.	George Schwartz, Peter Robinson, Adam Sherman, Ryan Demchuk, Matthew Oliver, Gordon Valde and Scott Bassingdale s. 127 H. Craig/C. Watson in attendance for Staff Panel: VK/EPK

January 3-10, 2012 10:00 a.m. January 18-23, 2012 10:00 a.m.	Simply Wealth Financial Group Inc., Naida Allarde, Bernardo Giangrosso, K&S Global Wealth Creative Strategies Inc., Kevin Persaud, Maxine Lobban and Wayne Lobban s. 127 and 127.1 C. Johnson in attendance for Staff Panel: JDC Peter Beck, Swift Trade Inc. (continued as 7722656 Canada Inc.), Biremis, Corp., Opal Stone Financial Services S.A., Barka Co. Limited, Trieme Corporation and a limited partnership referred to as "Anguilla LP" s. 127 B. Shulman in attendance for Staff	February 1-13, February 15-17 and February 21-23, 2012 10:00 a.m.	Irwin Boock, Stanton Defreitas, Jason Wong, Saudia Allie, Alena Dubinsky, Alex Khodjiaints Select American Transfer Co., Leasesmart, Inc., Advanced Growing Systems, Inc., International Energy Ltd., Nutrione Corporation, Pocketop Corporation, Asia Telecom Ltd., Pharm Control Ltd., Cambridge Resources Corporation, Compushare Transfer Corporation, Federated Purchaser, Inc., TCC Industries, Inc., First National Entertainment Corporation, WGI Holdings, Inc. and Enerbrite Technologies Group s. 127 and 127.1 H. Craig in attendance for Staff Panel: TBA
January 18-30 and February 1- 10, 2012 10:00 a.m.	Panel: TBA Global Energy Group, Ltd., New Gold Limited Partnerships, Christina Harper, Vadim Tsatskin, Michael Schaumer, Elliot Feder, Oded Pasternak, Alan Silverstein, Herbert Groberman, Allan Walker, Peter Robinson, Vyacheslav Brikman, Nikola Bajovski, Bruce Cohen and Andrew Shiff s. 37, 127 and 127.1	February 15-17, 2012 10:00 a.m.	Maitland Capital Ltd., Allen Grossman, Hanoch Ulfan, Leonard Waddingham, Ron Garner, Gord Valde, Marianne Hyacinthe, Dianna Cassidy, Ron Catone, Steven Lanys, Roger McKenzie, Tom Mezinski, William Rouse and Jason Snow s. 127 and 127.1 D. Ferris in attendance for Staff Panel: TBA
January 26-27, 2012 10:00 a.m.	<ul> <li>H. Craig in attendance for Staff</li> <li>Panel: TBA</li> <li>Empire Consulting Inc. and Desmond Chambers</li> <li>s. 127</li> <li>D. Ferris in attendance for Staff</li> <li>Panel: TBA</li> </ul>	February 29 – March 12 and March 14- March 21, 2012 10:00 a.m.	Ameron Oil and Gas Ltd., MX-IV Ltd., Gaye Knowles, Giorgio Knowles, Anthony Howorth, Vadim Tsatskin, Mark Grinshpun, Oded Pasternak, and Allan Walker s. 127 H. Craig/C. Rossi in attendance for Staff Panel: TBA

March 8, 2012 10:00 a.m.	Energy Syndications Inc., Green Syndications Inc., Syndications Canada Inc., Land Syndications Inc. and Douglas Chaddock	ТВА	Microsourceonline Inc., Michael Peter Anzelmo, Vito Curalli, Jaime S. Lobo, Sumit Majumdar and Jeffrey David Mandell
	s. 127		s. 127
	C. Johnson in attendance for Staff		J. Waechter in attendance for Staff
	Panel: TBA		Panel: TBA
March 12, March 14-26,	David M. O'Brien	ТВА	Frank Dunn, Douglas Beatty, Michael Gollogly
and March 28, 2012	s. 37, 127 and 127.1		s. 127
10:00 a.m.	B. Shulman in attendance for Staff		K. Daniels in attendance for Staff
10.00 a.m.	Panel: TBA		Panel: TBA
April 2-5, April 9, April 11-23	Bernard Boily	ТРА	MBS Sciences Inc. (formerly
and April 25-27,	s. 127 and 127.1	ТВА	MRS Sciences Inc. (formerly Morningside Capital Corp.), Americo DeRosa, Ronald Sherman, Edward Emmons and Ivan Cavric
2012 10:00 a.m.	M. Vaillancourt/U. Sheikh in attendance for Staff		
	Panel: TBA		s. 127 and 127(1)
April 30-May 7,	Rezwealth Financial Services Inc.,		D. Ferris in attendance for Staff
May 9-18 and May 23-25,	Pamela Ramoutar, Justin Ramoutar, Tiffin Financial		Panel: TBA
2012 10:00 a.m.	Corporation, Daniel Tiffin, 2150129 Ontario Inc., Sylvan Blackett, 1778445 Ontario Inc. and Willoughby Smith	ТВА	Gold-Quest International, 1725587 Ontario Inc. carrying on business as Health and Harmoney, Harmoney Club Inc.,
	s. 127(1) and (5)		Donald Iain Buchanan, Lisa Buchanan and Sandra Gale
	A. Heydon in attendance for Staff		s. 127
	Panel: TBA		H. Craig in attendance for Staff
ТВА	Yama Abdullah Yaqeen		Panel: TBA
	s. 8(2)		
	J. Superina in attendance for Staff	ТВА	Lyndz Pharmaceuticals Inc., James Marketing Ltd., Michael Eatch and Rickey McKenzie
	Panel: TBA		s. 127(1) and (5)
			J. Feasby/C. Rossi in attendance for Staff
			Panel: TBA

ТВА	M P Global Financial Ltd., and Joe Feng Deng	ТВА	Maple Leaf Investment Fund Corp., Joe Henry Chau (aka: Henry Joe
	s. 127 (1)		Chau, Shung Kai Chow and Henry
	M. Britton in attendance for Staff		Shung Kai Chow), Tulsiani Investments Inc., Sunil Tulsiani and Ravinder Tulsiani
	Panel: TBA		s. 127
ТВА	Shane Suman and Monie Rahman		
	s. 127 and 127(1)		A. Perschy/C. Rossi in attendance for Staff
	C. Price in attendance for Staff		Panel: TBA
	Panel: TBA	ТВА	Merax Resource Management Ltd.
			carrying on business as Crown Capital Partners, Richard Mellon
ТВА	Gold-Quest International, Health and Harmoney, Iain Buchanan		and Alex Elin
	and Lisa Buchanan		s. 127
	s. 127		T. Center in attendance for Staff
	H. Craig in attendance for Staff		Panel: TBA
	Panel: TBA	ТВА	Alexander Christ Doulis
ТВА	Brilliante Brasilcan Resources Corp., York Rio Resources Inc., Brian W. Aidelman, Jason		(aka Alexander Christos Doulis, aka Alexandros Christodoulidis) and Liberty Consulting Ltd.
	Georgiadis, Richard Taylor and Victor York		s. 127
	s. 127		S. Horgan in attendance for Staff
	H. Craig in attendance for Staff		Panel: TBA
	Panel: TBA	ТВА	Uranium308 Resources Inc., Michael Friedman, George
ТВА	Abel Da Silva		Schwartz, Peter Robinson, and Shafi Khan
	s. 127		s. 127
	C. Watson in attendance for Staff		H. Craig/C.Rossi in attendance for
	Panel: TBA		Staff
ТВА	Paul Azeff, Korin Bobrow,		Panel: TBA
	Mitchell Finkelstein, Howard Jeffrey Miller and Man Kin Cheng	ТВА	Paul Donald
	(a.k.a. Francis Cheng)		s. 127
	s. 127		C. Price in attendance for Staff
	T. Center/D. Campbell in attendance for Staff		Panel: TBA
	Panel: TBA		

TBA	Axcess Automation LLC, Axcess Fund Management, LLC, Axcess Fund, L.P., Gordon Alan Driver, David Rutledge, 6845941 Canada Inc. carrying on business as Anesis Investments, Steven M. Taylor, Berkshire Management Services Inc. carrying on business as International Communication Strategies, 1303066 Ontario Ltd. Carrying on business as ACG Graphic Communications, Montecassino Management Corporation, Reynold Mainse, World Class Communications Inc. and Ronald Mainse	ТВА	Peter Sbaraglia s. 127 S. Horgan/P. Foy in attendance for Staff Panel: TBA Crown Hill Capital Corporation and
			Wayne Lawrence Pushka s. 127 A. Perschy in attendance for Staff Panel: TBA
	Y. Chisholm in attendance for Staff Panel: TBA	ТВА	Ground Wealth Inc., Armadillo Energy Inc., Paul Schuett, Doug DeBoer, James Linde, Susan Lawson, Michelle Dunk,
ТВА	Nest Acquisitions and Mergers, IMG International Inc., Caroline Myriam Frayssignes, David Pelcowitz, Michael Smith, and Robert Patrick Zuk s. 37, 127 and 127.1 C. Price in attendance for Staff		Adrion Smith, Bianca Soto and Terry Reichert s. 127 S. Schumacher in attendance for Staff Panel: TBA
TBA	Panel: TBA Goldpoint Resources Corporation, Pasqualino Novielli also known as Lee or Lino Novielli, Brian Patrick Moloney also known as Brian Caldwell, and Zaida Pimentel also known as Zaida Novielli s. 127(1) and 127(5) C. Watson in attendance for Staff Panel: TBA	ТВА	Shallow Oil & Gas Inc., Eric O'Brien, Abel Da Silva, Gurdip Singh Gahunia aka Michael Gahunia and Abraham Herbert Grossman aka Allen Grossman s. 127(7) and 127(8) H. Craig in attendance for Staff Panel: TBA
ТВА	Lehman Brothers & Associates Corp., Greg Marks, Kent Emerson Lounds and Gregory William Higgins s. 127 C. Rossi in attendance for Staff Panel: TBA		

**Heir Home Equity Investment** TBA **Rewards Inc.; FFI First Fruit** Investments Inc.; Wealth Building Mortgages Inc.; Archibald Robertson; Eric Deschamps; Canyon Acquisitions, LLC; **Canyon Acquisitions** International, LLC; Brent Borland; Wayne D. Robbins; Marco Caruso: Placencia Estates **Development, Ltd.; Copal Resort Development Group, LLC;** Rendezvous Island, Ltd.; The Placencia Marina, Ltd.; and The **Placencia Hotel and Residences** Ltd.

s. 127

A. Perschy / B. Shulman in attendance for Staff

Panel: TBA

#### TBA Sino-Forest Corporation, Allen Chan, Albert Ip, Alfred C.T. Hung, George Ho and Simon Yeung

s. 127

A. Perschy/H. Craig in attendance for Staff

Panel: TBA

TBA

Carlton Ivanhoe Lewis, Mark Anthony Scott, Sedwick Hill, Leverage Pro Inc., Prosporex Investment Club Inc., Prosporex Investments Inc., Prosporex Ltd., Prosporex Inc., Prosporex Forex SPV Trust, Networth Financial Group Inc., and Networth Marketing Solutions

s. 127 and 127.1

H. Daley in attendance for Staff

Panel: TBA

#### ADJOURNED SINE DIE

Global Privacy Management Trust and Robert Cranston

Livent Inc., Garth H. Drabinsky, Myron I. Gottlieb, Gordon Eckstein, Robert Topol

LandBankers International MX, S.A. De C.V.; Sierra Madre Holdings MX, S.A. De C.V.; L&B LandBanking Trust S.A. De C.V.; Brian J. Wolf Zacarias; Roger Fernando Ayuso Loyo, Alan Hemingway, Kelly Friesen, Sonja A. McAdam, Ed Moore, Kim Moore, Jason Rogers and Dave Urrutia

Hollinger Inc., Conrad M. Black, F. David Radler, John A. Boultbee and Peter Y. Atkinson

#### 1.1.2 OSC Staff Notice 33-736 – 2011 Annual Summary Report for Dealers, Advisers and Investment Fund Managers

OSC Staff Notice 33-736 – 2011 Annual Summary Report for Dealers, Advisers and Investment Fund Managers is reproduced on the following internally numbered pages. Bulletin pagination resumes at the end of the Staff Notice.






Annual Summary Report for Dealers, Advisers and Investment Fund Managers

#### Contents

Introduction 4				
1.	New	regime for registrants	6	
	1.1	Implementation of new regime	6	
	1.2	Ongoing amendments to new regime for registrants	6	
	1.3	Cost disclosure and performance reporting	8	
	1.4	Registration of non-resident investment fund managers	10	
2.	Resp	onding to global financial developments	13	
	2.1	Over-the-counter derivatives regulation	13	
	2.2	Systemic risks potentially posed by hedge funds	13	
	2.3	Fiduciary duty standard for dealers and advisers	14	
3.	Focu	sing on registrant misconduct	17	
	3.1	Registrant conduct and risk analysis team	17	
	3.2	Publishing decisions on registration matters	17	
	3.3	Strong regulatory response to registrant misconduct	18	
4.	Infor	mation for firms and individuals applying for registration	21	
	4.1	Risk-based approach to registration for individuals	21	
	4.2	New trends in registration issues	21	
	4.3	Common deficiencies from registration applications	24	
5.	Infor	mation for advisers, investment fund managers and dealers	30	
	5.1	All registrants	30	
		A. Compliance review process and its outcomes	30	
		B. Updated risk assessment questionnaire	32	
		C. Ongoing registrant filings	33	
		D. New and proposed rules and initiatives impacting all registrants	33	
		E. Trends in deficiencies from compliance reviews and suggested practices	37	
	5.2	Portfolio managers	40	
		A. Trends in deficiencies from compliance reviews and suggested practices	40	
		B. Marketing practices	44	
		C. Portfolio manager client account statement practices	45	
		D. On-line advice	46	
		E. New and proposed rules impacting portfolio managers	47	
	5.3	Investment fund managers	48	
		A. Trends in deficiencies from compliance reviews and suggested practices	48	
		B. New and proposed rules impacting investment fund managers	50	
	5.4	Exempt market dealers	52	
		A. Trends in deficiencies from compliance reviews and suggested practices	52	
		B. Reviews of higher risk exempt market dealers	56	
		C. New and proposed rules impacting exempt market dealers	59	
6.	Addit	tional resources	61	
	Appe	ndix	62	





## Introduction



#### Introduction

This report provides information for dealers, advisers and investment fund managers that are regulated by the OSC, to help them comply with their regulatory obligations under Ontario securities law. It was prepared by the OSC's Compliance and Registrant Regulation (CRR) Branch, which registers and oversees approximately 1,250 firms and 65,000 individuals in Ontario that trade or advise in securities or commodity futures, or act as an investment fund manager (collectively, registrants). The OSC also registers firms and individuals in the category of mutual fund dealer and firms in the category of investment dealer that are directly overseen by their self-regulatory organization (SRO), the Mutual Fund Dealers Association of Canada (MFDA) or the Investment Industry Regulatory Organization of Canada (IIROC), respectively.

This report primarily covers the OSC's 2011 fiscal year (April 1, 2010 to March 31, 2011), with updates to make the information current. It includes trends in deficiencies from compliance reviews of registrants (and suggested practices to address them), new and proposed rules and initiatives impacting registrants, and information to assist firms and individuals applying for registration. We also provide an update on the new regime for registrants, the OSC's response to global financial developments, our focus on registrant misconduct, and how registrants can get more information on their obligations.

For the 2012 fiscal year, the OSC's key strategies for registrants include:

- continuing to implement the new registrant regime
- strengthening our registrant oversight and compliance presence
- continuing to build our approach to registrant misconduct
- creating new policy in high priority areas, and
- modernizing and coordinating our approach to securities regulation.

This report describes what we are doing to fulfill these strategies.

We encourage registrants to use this report to improve their understanding of:


- initial and ongoing registration and compliance requirements
- our expectations of registrants and our interpretation of regulatory requirements, and
- new and proposed rules and other regulatory initiatives.

We also suggest registrants use this report as a self-assessment tool to strengthen their compliance with Ontario securities law, and to improve their systems of internal controls and supervision.<sup>1</sup>

<sup>&</sup>lt;sup>1</sup> The content of this report is provided as guidance for information purposes and not as advice. We recommend that you seek advice from a qualified professional adviser before acting on any information in this report, or on any web site to which this report is linked.



4



## 1. New regime for registrants

- 1.1 Implementation of new regime
- 1.2 Ongoing amendments to new regime for registrants
- 1.3 Cost disclosure and performance reporting
- 1.4 Registration of non-resident investment fund managers



#### **1.** New regime for registrants

#### 1.1 Implementation of new regime

In the fall of 2009, National Instrument 31-103 *Registration Requirements, Exemptions and Ongoing Registrant Obligations* (NI 31-103) came into force and introduced a new national regime for registrants that is harmonized, streamlined and modernized. We have been focused on assessing compliance by registrants with their capital, proficiency, conduct and practices requirements, and other ongoing registrant obligations that came into force through NI 31-103 and related rules and amendments to the *Securities Act* (Ontario) (the Act). We introduced the new regime for registrants together with other members of the Canadian Securities Administrators (CSA), and we continue to work with them on implementing its requirements in a harmonized manner.

Our implementation work includes assessing whether investment fund managers and exempt market dealers are appropriately registered in their new categories, and that registered individuals meet their new proficiency requirements. We have also been active in reviewing exemptive relief applications, including many involving new issues, such as foreign broker-dealers applying for registration as exempt market dealers (see section 4.2 of this report). Further, we have continued to perform on-site compliance reviews to assess adherence with the new regime for registrants, as well as performing desk reviews to assess capital adequacy. Given the impact of the new regime and the changes to registrants' ongoing obligations, we continue to work with registrants so they understand their requirements and can develop appropriate procedures for compliance.

#### 1.2 Ongoing amendments to new regime for registrants

When we first implemented the new regime for registrants, we indicated that we would propose amendments if investor protection, market efficiency or other regulatory concerns arose. We anticipated that these amendments would be necessary as we gained operational experience with the new regime. Following our monitoring of the implementation of the new regime and based on continued discussions with stakeholders about questions and concerns regarding their practical experience working with the new regime, we published proposed amendments to NI 31-103 and related rules for comment in June 2010.

Working with the CSA, we have now implemented amendments to the new regime and have updated the regulatory framework for firms and individuals who deal in securities, provide investment advice or manage investment funds. On April 15, 2011, the CSA published amendments to NI 31-103, its



companion policy (31-103CP), as well as to National Instrument 33-109 *Registration Information* (NI 33-109) and its companion policy. In addition, we also published amendments to OSC Rule 33-506 (*Commodity Futures Act*) *Registration Information* that mirror the amendments made to NI 33-109.

The amendments came into force in all Canadian jurisdictions on July 11, 2011, and range from technical adjustments to more substantive matters. The revised rules codify current exemption orders and answers to frequently asked questions, provide new filing timelines, refine certain exemptions, and provide extended transition periods in respect of certain requirements. New guidance and clarifications have also been added to improve the framework and to reflect the changeover to International Financial Reporting Standards. We also added *Ongoing Registrant Obligations* to the title of NI 31-103 to better reflect the rule's breadth and scope, which includes initial registration and requirements for ongoing registrant conduct and compliance.

The following highlights some of the key changes for all registrants, and those specific to dealers, advisers, and investment fund managers.

#### All registrants

- added an explicit restriction on an individual registered with one firm from being registered with another registered firm
- revised the registration requirements for individuals, including time limits on examination requirements and initial and ongoing proficiency
- extended the notice of change filing requirements in NI 33-109 from 7 days to 10 days
- extended the transition period by one year for certain registered firms to make available to their clients independent dispute resolution or mediation services (except in Québec)

#### Dealers and advisers

- increased from 10% to 25% the beneficial ownership and control thresholds related to the know your client obligation to identify certain shareholders of corporate clients
- clarified the guidance on the incidental activities in respect of merger and acquisition specialists
- clarified the international dealer and international adviser registration exemptions

#### Investment fund managers

- added a requirement for certain investment fund managers to send trade confirmations to security holders when they execute redemption orders received directly from security holders
- added a limited exception from the restriction on lending to clients for investment fund managers in respect of certain loans to investment funds they manage



- extended the transition period to September 28, 2012 in respect of the temporary exemption from registration in additional local jurisdictions for Canadian investment fund managers registered in their principal jurisdiction, and for foreign investment fund managers (see section 1.4 of this report)
- added guidance for investment fund managers to address situations where the board of directors or the trustee of a fund are directing an investment fund's business, operations or affairs, and guidance in the context of fund complexes and groups with more than one investment fund manager (see section 4.2 of this report)

We think the amendments will enhance investor protection and improve the day-to-day operation of the new regime for both industry participants and regulators. In addition, we believe that the amendments will clarify our legislative intent. For more information, see <u>Amended NI 31-103, NI 33-109 and OSC Rule 33-506</u>.

#### 1.3 Cost disclosure and performance reporting

The CSA, along with IIROC and the MFDA, have been working to develop requirements in a number of areas related to a client's relationship with a registrant. This initiative was previously referred to as the Client Relationship Model (CRM) project, which, as part of the new regime for registrants, developed requirements on relationship disclosure information delivered to clients at account opening, and comprehensive conflicts of interest requirements.

On June 22, 2011, we published proposed amendments on cost disclosure and performance reporting. If adopted, the amendments would introduce performance reporting requirements and enhance existing cost disclosure requirements in NI 31-103.

The purpose of the proposed amendments is to provide clients of all dealers and advisers, whether or not the registrant is a member of an SRO, with clear and complete disclosure of all charges associated with the products and services they receive, and meaningful reporting on how their investments have performed. They are also intended to provide investors with key information about their account and product-related charges and the compensation received by registrants. This information is to be provided at relevant times, such as at account opening, at the time a charge is incurred, and on an annual basis.

We expect that providing investors with clear and meaningful account performance reporting will help them in evaluating their account performance and provide them with the opportunity to make more informed decisions. If the proposed amendments are adopted, they will result in investors receiving additional reporting from their registrant including:

- a new annual summary of all account-related and product charges, and other compensation received by the registered firm
- the original cost of each security added to account statements, and
- annual account performance reporting.

Furthermore, the proposed amendments are intended to improve investor protection and would:

- enhance the current disclosure of charges related to the operation of an account, and the making, holding and selling of investments
- enhance the current disclosure of the compensation received by a registered firm, particularly relating to charges such as trailing commissions and deferred sales charges, and
- provide guidance on inappropriate switch transactions and the resulting compensation received by registrants.

To help develop the proposals, the CSA requested feedback from investors to evaluate their understanding and expectations on account charges and performance reporting. This was done by surveying about 2,000 investors in July 2010. This investor research provided useful information on the type of information investors want to receive from their dealers and advisers, and also identified areas where investors need more guidance or disclosure. For more information, see <u>Report: Performance</u> <u>Reporting and Cost Disclosure</u>.

The CSA also consulted with dealers and advisers to gain insight into current industry performance reporting practices, and to identify issues and concerns with providing performance information. The consultations found that many registrants already provide some or all of the information required in the proposals to their clients or certain groups of their clients. However, some firms raised concerns about the potential cost, time and resources that would be required to prepare performance information, especially if systems need to be modified. The CSA is planning a phased introduction of the proposals to help address these concerns.

The CSA also developed a sample performance report that reflects the account performance reporting proposals. This document was tested on a one-on-one basis with investors, dealers and advisers to obtain reactions on its usefulness, clarity and overall appeal. For more information, see <u>Canadian</u> <u>Securities Administrators Performance Report Testing</u>.



The CSA continues to consider whether all securities held at issuers in "client name" should be included in account statements. The CSA has determined that more work needs to be done, so further research with investors is being conducted on their understanding and expectations about reporting on their security holdings. As well, further research with industry participants will be conducted to better understand the risks, benefits and constraints of reporting on clients' security holdings and how they should be disclosed.

For more information, see <u>Notice of and Request for Comment on Proposed Amendments to NI 31-103</u> and <u>31-103CP: Cost Disclosure and Performance Reporting</u>.

#### 1.4 Registration of non-resident investment fund managers

The new regime for registrants introduced a registration requirement for every firm that directs the business, operations or affairs of an investment fund. All investment fund managers operating in Canada prior to September 28, 2009 were required to apply for registration in the jurisdiction where their head office is located by September 28, 2010.

We continue to work with other CSA members to determine how the investment fund manager registration requirement applies to non-resident investment fund managers, which includes:

- international investment fund managers who carry out investment fund management activities outside of Canada, and
- domestic investment fund managers with a head office in one province or territory who carry out investment fund management activities in other provinces or territories.

On October 15, 2010, the CSA published for comment proposed amendments to NI 31-103 on the registration of non-resident investment fund managers. Under the proposed amendments, a non-resident investment fund manager of an investment fund would need to be registered in a province or territory if:

- the investment fund has security holders resident in that province or territory, and
- the investment fund manager has actively solicited residents in that province or territory to purchase securities of the fund.

We proposed certain exemptions for investment fund managers if the investment funds they manage are only distributed to permitted clients, provided certain other conditions are met. A grandfathering exemption was also proposed for those investment fund managers that have not actively solicited local residents after September 28, 2011.




O N T A R I O SECURITIES COMMISSION

10

The CSA continues to review the pending amendments and address issues raised through the public comment process. In the meantime, the temporary exemptions from the investment fund manager registration requirement for non-resident investment fund managers have been extended to September 28, 2012.

For more information, see <u>Notice of and Request for Comment on Proposed Amendments to NI 31-103:</u> <u>Registration of International and Certain Domestic Investment Fund Managers</u>.



# 2. Responding to global financial developments

- 2.1 Over-the-counter derivatives regulation
- 2.2 Systemic risks potentially posed by hedge funds
- 2.3 Fiduciary duty standard for dealers and advisers



#### 2. Responding to global financial developments

#### 2.1 Over-the-counter derivatives regulation

Over-the-counter (OTC) derivatives are financial contracts such as options, forwards and swaps that do not trade on an exchange. Proposals are being developed by the CSA to significantly enhance the regulation of OTC derivatives in Canada and to manage the risks they pose. This initiative is part of Canada's G20 commitments to develop more robust oversight of the financial markets, including OTC derivatives, as a result of the recent global financial crisis. To start, the CSA published in November 2010 <u>CSA Consultation Paper 91-401 Over-the-Counter Derivatives</u> <u>Regulation in Canada (</u>CP 91-401) for comments. This paper outlined a number of recommendations, including:

- mandatory reporting of all derivatives trades by Canadian counterparties to a trade repository
- provincial regulators obtaining authority to mandate electronic trading of OTC derivatives products where appropriate
- mandatory central clearing of OTC derivatives where appropriate
- using a risk-based approach by imposing capital and collateral requirements to appropriately reflect the risks that an entity assumes, and
- establishing exemptions from the regulatory proposals in CP 91-401 for defined categories of end-users.

The CSA has reviewed the comments it received from CP 91-401 and will be publishing a series of eight additional consultation papers on specific aspects of OTC derivatives regulation that build on the proposals, including one on registration requirements and exemptions for OTC derivatives dealers and advisers. The OSC, led by our Derivatives Branch, is an active participant in these proposals.

#### 2.2 Systemic risks potentially posed by hedge funds

Hedge funds continue to be a topic of interest among regulators around the world following the recent global financial crisis. The financial crisis illustrated that investment risk can spread across global economies, asset classes and capital structures. While hedge funds did not cause the financial crisis, the OSC and other regulators are taking a closer look at the role that they potentially play in spreading systemic risks through the markets.

Systemic risk is commonly viewed as the risk of a breakdown in the entire financial system caused by a chain reaction in which the failure of a firm or group of firms impacts other market





participants in the system. Systemic risk is not unique to hedge funds, but a large fund or group of funds can contribute to systemic risk to the extent they can transmit financial stress to other market participants. Hedge funds have the ability to take on leverage from borrowing and/or derivative transactions and have a wide array of interconnections, including prime broker arrangements and other counterparties.

In April 2009, G20 leaders committed to enhancing the oversight of hedge funds. Given the G20's particular interest in hedge funds, the International Organization of Securities Commissions established a task force (IOSCO Task Force) to focus on assessing systemic risks that hedge funds may pose globally. The OSC and other Canadian regulators are also considering the potential for systemic risks posed by the Canadian hedge fund industry.

The OSC has been engaged in this area of work both globally and in Canada. For example, in 2010, we undertook a data-gathering exercise by sending a survey to known hedge fund managers with a head office in Ontario. This exercise was part of a larger data-gathering initiative led by the IOSCO Task Force. The data collected from the survey provided us with information on the hedge funds in Ontario, and some insight into possible systemic risks in the hedge fund sector. The OSC continues to work with other Canadian regulators and agencies and IOSCO towards establishing principles for hedge fund regulation and on assessing systemic risks that hedge funds may pose both globally and in the Canadian context.

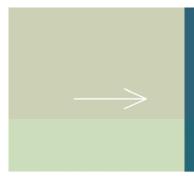
#### 2.3 Fiduciary duty standard for dealers and advisers

We are considering whether an explicit legislative fiduciary duty standard should apply to dealers and advisers in Ontario. A fiduciary duty is essentially a duty to act in a client's best interest. In Ontario, section 116 of the Act applies a fiduciary duty to investment fund managers in their dealings with the investment funds they manage. However, there is no equivalent duty under the Act that explicitly applies a fiduciary duty to dealers and advisers in their dealings with their clients (although there is legislation that requires them to deal fairly, honestly and in good faith with their clients). Although there is no fiduciary legislation in Ontario, Canadian courts can find that a given dealer or adviser owes a fiduciary duty to his or her client. This may be the case, for example, if: (a) the client places significant trust and reliance on the dealer or adviser and the dealer or adviser accepts this responsibility, and (b) where the dealer or adviser has explicit (as in the case of a managed account) or implicit (as in the case of a non-managed account where the client essentially always follows the advice provided) power over the client.

OSC SECURITIES

Recently, there have been important international developments on the issue of fiduciary duty. In the United States, the Securities and Exchange Commission is expected to introduce rules in 2012 that would create a common statutory fiduciary duty for investment advisers and brokerdealers when they are providing personalized advice to retail clients. In Australia, the government is expected to introduce legislation in 2012 that will make advisers subject to a fiduciary duty when dealing with retail clients. In the United Kingdom, authorized firms are currently required to act honestly, fairly and professionally in accordance with the best interests of their retail clients. The OSC continues to monitor the fiduciary duty debate in Canada and internationally, as well as rule developments on this topic in the US, Australia and the UK.





# 3. Focusing on registrant misconduct

- 3.1 Registrant conduct and risk analysis team
- 3.2 Publishing decisions on registration matters
- 3.3 Strong regulatory response to registrant misconduct



#### 3. Focusing on registrant misconduct

#### 3.1 Registrant conduct and risk analysis team

The CRR Branch's Registrant Conduct and Risk Analysis team was formed in early 2010 to develop timely responses to registrant misconduct. This team, which includes staff with prior experience working in the OSC's Enforcement Branch, supports the CRR Branch's other staff when they identify potential registrant misconduct, for example from an on-site compliance review of a registrant or when an individual with a history of misconduct applies for registration. Staff from this team will investigate the misconduct, assist in the formulation of our position when terms and conditions are applied or registration is suspended, and support the CRR Branch in matters resulting in opportunities to be heard (OTBH) before the Director. They also prepare registrant related cases that are referred to the OSC's Enforcement Branch.

This team also adopted negotiated settlements as a way of resolving matters with registrants or applicants for registration. Settlements reduce the number of contested OTBHs, allowing us to balance using our limited resources more efficiently while still meeting our investor protection mandate. Negotiated settlement agreements will be released on our web site and published in the OSC Bulletin (see section 3.2 below). Additionally, their adoption of "term suspensions" (i.e., suspensions for a predetermined period of time) was critical to developing a settlement process. Previously, the only remedies sought by us on an OTBH were indefinite suspensions or terms and conditions. Now, term suspensions provide a new flexibility when developing remedies.

#### 3.2 Publishing decisions on registration matters

Our Registrant Conduct and Risk Analysis team also developed guidelines for increasing the transparency when the CRR Branch makes certain decisions on a firm's or individual's registration. On May 20, 2011, we published OSC Staff Notice 34-701 *Publication of Decisions of the Director on Registration Matters under Part XI of the Securities Act (Ontario) ("Opportunities to be Heard")* (OSC Notice 34-701). This notice introduces a new approach to the publication of OTBH decisions in both the OSC Bulletin and on the OSC's web site. Previously, only Director decisions in contested OTBHs were published. We determined that we could achieve increased transparency and investor protection by publishing decisions in situations where an OTBH is resolved through a negotiated settlement, or where registrant misconduct was identified and a recommendation made to the Director but the registrant elected not to request an OTBH.

Under the new approach, the following types of decisions will now be published:

- decisions approving joint recommendations to settle OTBHs where the result is a suspension of registration or the imposition of terms and conditions requiring strict supervision
- decisions to suspend a registrant where no OTBH has been requested, and
- decisions to impose terms and conditions requiring strict supervision where no OTBH has been requested.

For more information, see OSC Notice 34-701.

#### 3.3 Strong regulatory response to registrant misconduct

We are vigilant when we find evidence of potential registrant misconduct or fraud. This is demonstrated by the fact that about 10% of our on-site compliance reviews of registered firms in each of the last two fiscal years resulted in referrals to the OSC's Enforcement Branch for investigation (see *Compliance review process and its outcomes* in section 5.1A of this report).

The CRR Branch has also pursued a number of cases of registrant misconduct which resulted in the suspension of firms' and individuals' registration or terms and conditions on their registration. Notable cases from the past year include:

- Re Carter Securities Inc. (September 22, 2010) and Re Waterview Capital Corp. (April 25, 2011): In both of these cases, which involved firms registered as exempt market dealers, staff recommended to the Director that the firm's registration be suspended based on allegations that included, among other things, misleading sales practices in the distribution of securities of related party issuers. The Director accepted staff's recommendations in both cases, following an OTBH. The Carter case was the first time a firm's registration was suspended using powers granted to the Director by the 2009 amendments to the Act.<sup>2</sup>
- Re Sawh and Trkulja (January 25, 2011): These individuals had previously run a small firm
  registered as both a mutual fund dealer and an exempt market dealer. The MFDA brought
  enforcement proceedings against these individuals and their firm for, among other things,
  selling certain prospectus-exempt securities to clients without assessing the suitability of
  those investments. Significant problems with the securities in issue later emerged, as it
  appeared that the issuers had not used investor funds as intended. The individuals settled
  the MFDA proceedings, and the terms of settlement included the closing of their firm. The
  individuals subsequently applied for registration as dealing representatives with another

<sup>&</sup>lt;sup>2</sup> Carter Securities Inc. has applied for a review of the Director's decision by the Commission.

mutual fund dealer, and staff recommended to the Director that the applications be refused. Following an OTBH, the Director accepted staff's recommendation.<sup>3</sup>

- Re Obasi (March 4, 2011) and Re DiPronio (June 3, 2011): Mr. Obasi was registered as a scholarship plan dealing representative, and Mr. DiPronio was registered as a mutual fund dealing representative. In both cases, staff alleged that the registrants had forged certain client documents. The DiPronio case was settled on the basis that the registrant admitted his misconduct and agreed to a nine-month suspension of his registration. The Obasi case proceeded to an OTBH, following which the Director also imposed a nine-month suspension.
- Re Mistry (April 14, 2011): Staff interviewed Mr. Mistry, who was registered as an exempt
  market dealing representative, concerning his involvement in the apparent failure of an issuer
  of which he was a principal. During the interview, Mr. Mistry generally disclaimed any
  knowledge about the issuer's failure or the reasons for it. Following a subsequent
  investigation, staff determined that Mr. Mistry's level of knowledge about the events in
  question was greater than he had represented in the interview. As a result, staff
  recommended to the Director that Mr. Mistry's registration be suspended, and following an
  OTBH, the Director accepted this recommendation.
- *Re Royal Securities Corp.* (July 15, 2011): This case involves the first suspension of a portfolio manager by the Director. Staff obtained evidence that Royal Securities Corp., a firm registered as both an exempt market dealer and a portfolio manager, had engaged unregistered individuals to sell units of a high-risk investment fund managed by the firm. These individuals cold-called investors in Ontario and other provinces and made extravagant and misleading claims in order to sell units of the investment fund. Staff recommended to the Director that the firm's registration be suspended, along with the firm's principal, Ningyuan Guo (also known as Mark Guo). Mr. Guo requested an OTBH, but refused to attend on the scheduled date. As a result, staff's recommendation was accepted and both the firm and Mr. Guo were suspended.


For more information, see Director's Decisions.



ONTARIO

SECURITIES

<sup>&</sup>lt;sup>3</sup> Sawh and Trkulja have applied for a review of the Director's decision by the Commission.



# 4. Information for firms and individuals applying for registration

- 4.1 Risk-based approach to registration for individuals
- 4.2 New trends in registration issues
- 4.3 Common deficiencies from registration applications



#### 4. Information for firms and individuals applying for registration

#### 4.1 Risk-based approach to registration for individuals

Over the past year, we developed a risk-based approach to assess registration applications for individuals who are to be registered with a currently registered firm. This approach is designed to create operational efficiencies by focusing on those deficiencies in an application that may have an effect on the registration decision. This allows us to allocate resources where they will be of greatest value.

Our risk model takes into account whether an application evidences the three fundamental criteria for determining suitability for registration, which are integrity, proficiency and solvency. It also includes the sponsoring firm's track record of submitting error-free submissions and sponsoring suitable candidates for registration. We plan to refine our approach further to take into account firms with rigorous hiring practices and effective supervisory structures.

#### 4.2 New trends in registration issues

#### Foreign broker-dealers applying as EMDs

We have recently learned that there may be a number of foreign broker-dealers registered as exempt market dealers (EMD) that are carrying out brokerage services for accredited investors on both foreign markets and Canadian markets. We understand that these are primarily broker-dealer firms registered in the United States that are members of the Financial Industry Regulatory Authority.

Additionally, over the last year, we have received a number of applications by firms seeking registration in the EMD category, and a large number of applications for exemptions from some of the provisions of NI 31-103, such as lending or providing margin, to facilitate a business model which includes brokerage activities, either conducted directly or indirectly.

We believe that the use of the EMD registration category for these activities raises serious policy issues to be considered by regulators and the industry. As a result, we published a CSA Staff Notice to outline our concerns and our interim response to these issues, and to advise that we will be examining these activities in a wider consultation and review process in order to assess whether market participants in Canadian securities markets are operating within a consistent regulatory framework and on a level playing field.



#### For more information, see <u>CSA Staff Notice 31-327 Broker-Dealer Registration in the Exempt</u> <u>Market Dealer Category</u>.

#### Trading or advising activities by a foreign bank representative office (FBRO)

An FBRO is the Canadian office of a foreign bank that is registered with and supervised by the Office of the Superintendent of Financial Institutions Canada (OSFI). FBROs are not permitted to carry on any banking activity in Canada other than promoting the services of the foreign bank and acting as a liaison between the foreign bank and its clients in Canada. However, FBROs may be permitted to be engaged in the business of trading or advising in securities in Ontario provided that they obtain OSFI approval and also comply with Ontario securities law, including registering with the OSC under an appropriate registration category or relying on a valid registration exemption.

Investments issued by Antigua-based Stanford International Bank (SIB) were sold to investors from SIB's former FBRO in Québec. This activity was part of an alleged international, multi-billion dollar investment fraud. In response, we completed a review of all 19 of the Ontario-based FBROs that were not registered with us to assess if they were in the business of trading or advising in securities in Ontario. At the same time, the Autorité des marchés financiers (AMF) reviewed the Québec-based FBROs.<sup>4</sup>

Our reviews of the Ontario-based FBROs did not find evidence of fraud. However, we identified concerns with some of the foreign banks' dealings with Ontario residents from their home country and/or their FBROs' activities, which may indicate that some of the foreign banks are in the business of trading or advising in securities in Ontario without registration with us or validly relying on a registration exemption. The AMF had similar findings for the Québec-based FBROs. We are following up with these FBROs in our respective jurisdictions to assess whether they have addressed our concerns.

#### Mortgage investment entities (MIE)

An MIE is a person or company whose purpose is to directly or indirectly invest substantially all of its assets in debts owing to it that are secured by mortgages, hypothecs or in any other manner on real property. An MIE's other assets are limited to bank deposits, cash, and certain debt securities, real property and hedging instruments.



22



<sup>&</sup>lt;sup>4</sup> Ontario and Québec were the only Canadian jurisdictions where FBROs were located at the time of our review.

To clarify the registration requirements that apply to MIEs in each CSA jurisdiction, on February 25, 2011, the CSA published CSA Staff Notice 31-323 *Guidance Relating to the Registration Obligations of Mortgage Investment Entities* (CSA Notice 31-323).

We intend to monitor the application of registration requirements to MIEs operating in Ontario under different business models and structures, and we may review our position outlined in the notice if investor protection concerns are identified.

For more information, see CSA Notice 31-323.

#### Proficiency relief granted to registered individuals

We receive numerous exemption requests from proficiency requirements for chief compliance officers, advising representatives and dealing representatives. We have historically only published Director Decisions relating to proficiency which result from a contested "opportunity to be heard" in connection with the denial of an application for registration. As a result, very little guidance exists for registrants on alternative education and experience which the Director has accepted as being equivalent to, or more appropriate in the circumstances than, the applicable proficiency requirements in NI 31-103.

As part of our commitment to dealing transparently with our stakeholders (including investors and securities professionals), we are working with the CSA to develop a strategy for regularly publishing relevant information on the types of education and experience for which proficiency relief has or has not been granted.

#### Investment fund complexes or groups with more than one investment fund manager

A person or company that directs the business, operations or affairs of an investment fund must obtain registration as an investment fund manager. Some investment fund complexes or groups have more than one entity within the fund complex that trigger the registration requirement because they direct the business, operations or affairs of an investment fund. In these cases, more than one entity is subject to investment fund manager registration unless an exemption is granted. For example, structures where investment funds are organized as limited partnerships may have multiple entities within the fund complex that could require investment fund manager registration.

We amended our guidance to NI 31-103 to address the issue of multiple investment fund manager registration within a fund complex. The registration requirement for investment fund managers is generally not intended to result in multiple investment fund manager registrations



O N T A R I O SECURITIES COMMISSION within a fund complex because often many of the fund management functions are centralized and performed by one entity within the group. We will consider granting exemptive relief on a case-by-case basis when we are satisfied that the regulatory risks and concerns are adequately addressed through the registration of at least one investment fund manager in the fund complex. For information about the factors that we typically consider in granting such relief, see <u>section 7.3</u> of 31-103CP.

## 4.3 Common deficiencies from registration applications

The processing of applications for registration may be delayed if a registration application form is incomplete or lacks sufficient detail. To address this, we have listed in the tables below the common deficiencies identified from firm and individual registration applications reviewed over the last year. The deficiencies have been separated out by the type of form used. In order to reduce delays in the processing of applications, applicants should avoid these common deficiencies and follow the identified actions to be taken before submitting their applications.

We also provide some guidance on filing notices of changes to registration information and exemption applications that are connected to a registration application.

The deficiencies and actions to be taken are listed in the same order as the information is requested on the applicable forms. References to item numbers, schedules and questions are to specific sections of the forms.

## Firm applications

#### Form 33-109F6 (F6) Firm Registration

Deficiency noted	Action to be taken		
Items 2.5 and 2.6 Contact names – the Ultimate	Include the UDP's and CCO's contact information		
Designated Person's (UDP) and Chief Compliance	such as telephone numbers and e-mail addresses.		
Officer's (CCO) telephone number and e-mail			
address are not provided.			
Item 3.1 Firm's business – insufficient detail is	Provide detailed description of the firm's intended		
provided regarding the firm's proposed business	activities as a registrant, such as its industry focus,		
activities.	target market and the products and services it will		
	provide to clients. Also, describe any unique		
	business activities, such as plans to provide on-line		
	advisory services to clients (see section 5.2D of this		
	report for a discussion of on-line advice).		



Deficiency noted	Action to be taken		
Item 3.9 Business registration number – the firm's	Provide the firm's business registration number(s)		
registration number(s) is not provided where	for each jurisdiction of Canada where the firm is		
applicable.	seeking registration, when a business registration		
	number is required under the local laws of the		
	jurisdiction. If registered federally, this does not		
	always preclude a firm from obtaining provincial		
	business registration.		
Item 3.12 Ownership chart – the ultimate ownership	Include a complete ownership chart that includes the		
percentage is not provided.	owner's name(s), and the class, type, amount and		
	voting percentage of ownership of the firm's		
	securities. If the ultimate indirect shareholder is an		
	entity, include the shareholder(s) of that entity.		
Item 5.5 Bonding or insurance details – incomplete	Include all insurance details including the name of		
details provided on bonding and insurance.	insurer, policy number, specific insuring agreements		
	and clauses, coverage details, amount of deductible		
	and renewal date.		
	The entire policy need not be sent to us; the binder		
	setting out these details is sufficient.		
	For firms providing the Form B Financial Institution		
	Bond, provide information setting out how the Form B is equivalent to the clauses outlined in Appendix A		
	to NI 31-103.		
Item 6.1 <i>Client assets</i> – inappropriate responses are	See section 12.4 of 31-103CP for guidance on what		
provided on whether the firm holds or has access to	constitutes holding or having access to client assets.		
client assets.			
Item 6.2 Conflicts of interest – inappropriate	Provide details about each significant conflict, and		
responses provided on relationships that could	respond if the firm has policies and procedures to		
reasonably result in any significant conflicts of	identify and respond to its conflicts of interest (and if		
interest. For example, firms that have related	no, explain why). For guidance on conflicts of		
registrants or issuers do not disclose the details of	interest, see section 13.4 of 31-103CP and CSA		
these conflicts of interest.	Staff Notice 31-326 Outside Business Activities.		
Schedule B - Submission to jurisdiction and	Print legible information or have the information in		
appointment of agent for service - the information on	the schedule typed.		
the form is handwritten and not legible.			
Schedule C - Form 31-103F1 Calculation of Excess	Ensure the current period on the Form 31-103F1		
Working Capital - the current period indicated on the	matches the period for the audited financial		
Form does not match the period for the audited	statements submitted.		
financial statements submitted.			

## Form 33-109F5 *Change of Registration Information* (for changes to registered firm information in section 3.1 of NI 33-109)

Deficiency noted	Action to be taken	
Changes to Form 33-109F6 - investment dealers	Investment dealers registered with us must file all	
(that are members of IIROC) do not file the Form 33-	changes in their Form 33-109F6 with the OSC by	
109F5 notifying us of changes.	submitting a completed Form 33-109F5.	
Item 2 Details of Change - the Form 33-109F5 is	Provide us with details of all changes to information	
filed without sufficient details of the change.	previously submitted on Form 33-109F6, including	
	the item number(s) and details of the change(s).	

## Individual applications

## Form 33-109F4 - Registration of Individuals and Review of Permitted Individuals

Deficiency noted	Action to be taken		
Item 1 Name - trade names used by dealing	Provide any trade names in both Question 3 of Iten		
representatives are not disclosed in Question 3 on	1 and in Schedule A Names.		
"Use of other names."			
Item 5 Registration jurisdictions - inappropriate	Understand which filings may be submitted under		
responses are provided to Question 1, which asks:	the passport system or the interface system. For		
Are you filing this form under the passport system /	more information about registering in more than one		
interface for registration? For example, the	jurisdiction, see National Policy 11-204 Process for		
questions is answered as "yes" when the application	Registration in Multiple Jurisdictions.		
cannot be filed under the passport system /interface.			
Item 8 Proficiency – the individual has not provided	Filers should familiarize themselves with the		
sufficient evidence of their relevant experience to	applicable proficiency requirements, and ensure the		
support their application for registration.	application reflects how the applicant qualifies for		
	the category of registration they have applied under.		
	See Part 3 of NI 31-103 (for proficiency		
	requirements).		
Item 10 and Schedule G Current employment, other	Item 10, Schedule G, Question 3 on Description of		
business activities, officer positions held and	duties: Provide detailed disclosure including the		
directorships – incomplete responses are provided	nature of the business, the duties of the applicant		
on Schedule G, Question 3, Description of duties	and the relationship with the business.		
and Question 5, Conflicts of interest.			
	When one is seeking registration that requires		
Disclosure of other business activities is often not	specific experience, the response to this question		
provided. We are often provided with notices to	should include details for each position at a firm		
update this question when the other business	such as level of responsibility, value of accounts		
activity started before the initial application was	under direct supervision, number of years of		
submitted.	experience, and percentage of time spent on each		



Deficiency noted	Action to be taken		
	activity. Often we are not provided with adequate		
	details to establish how their experience is relevant		
	or sufficient to qualify for registration.		
	Item 10, Schedule G, Question 5 on Conflicts of		
	interest: Respond to the question in its entirety by		
	completing parts A to E. For guidance on conflicts of		
	interest, see section 13.4 of 31-103CP and CSA		
	Staff Notice 31-326 Outside Business Activities.		
Item 11 and Schedule H Previous employment and	Include all details required by the questions in		
other activities – incomplete responses are provided.	Schedule H, including a clear reason for leaving the		
For example, applicants do not provide the reason	previous employment. It is not sufficient to only		
for leaving their previous employment or the reason	provide a job title to describe your previous firm's		
provided is not clear.	business and your duties.		
Items 12 to 16 inclusive. Resignations and	It is the firm's responsibility to conduct its own due		
terminations; Regulatory disclosure; Criminal	diligence on an individual it intends to sponsor. It is		
disclosure; Civil disclosure; and Financial disclosure	critical that information submitted to us is complete		
- incomplete information is provided for the	and accurate.		
applicable questions.			
Item 17 Ownership of securities and derivatives	Disclose all details on the ownership of any		
firms – insufficient detail is provided.	securities or derivatives firms, including the		
	percentage of ownership in the sponsoring firm.		

## Form 33-109F5 *Change of Registration Information* (for changes to an individual's information in section 4.1 of NI 33-109)

Deficiency noted	Action to be taken		
Item 17 Ownership of securities and derivatives	Provide details on any change in ownership in the		
firms – we are often not provided notice when an	firm, including the percentage of ownership by		
individual becomes a shareholder of their	submitting Form 33-109F5 within 10 days of the		
sponsoring firm.	change.		

## Exemption applications that are connected to a registration application

Deficiency noted	Action to be taken		
Insufficient detail is provided on an exemption	Provide complete and relevant details on the		
application from the proficiency requirements for an	applicant's education and experience so we are ab		
individual applicant that is connected to his or her	to determine whether exemptive relief from the		
registration application. Or, the exemption	proficiency requirements is appropriate. Also,		
application is not provided at the same time as the	explain how and why the individual's education and		




O N T A R I O SECURITIES COMMISSION

registration application.	experience is equivalent to, or more appropriate in		
	the circumstances than, that required in NI 31-103.		
	An exemption application should accompany the		
	application for registration to avoid having an		
	application for registration returned and therefore		
	delayed.		

We remind sponsoring firms that section 5.1(1) of NI 33-109 requires you to make reasonable efforts to ensure the truth and completeness of the registration information submitted to us for any individual, and that firms themselves are required to provide accurate and truthful disclosure in all applications and notices filed with us to comply with section 122 of the Act.





# Information for advisers, investment fund managers and dealers

- 5.1 All registrants
  - A. Compliance review process and its outcomes
  - B. Updated risk assessment questionnaire
  - C. Ongoing registrant filings
  - D. New and proposed rules and initiatives impacting all registrants
  - E. Trends in deficiencies from compliance reviews and suggested practices
- 5.2 Portfolio managers
  - A. Trends in deficiencies from compliance reviews and suggested practices
  - B. Marketing practices
  - C. Portfolio manager client account statement practices
  - D. On-line advice
  - E. New and proposed rules impacting portfolio managers
- 5.3 Investment fund managers
  - A. Trends in deficiencies from compliance reviews and suggested practices
  - B. New and proposed rules impacting investment fund managers
- 5.4 Exempt market dealers
  - A. Trends in deficiencies from compliance reviews and suggested practices
  - B. Reviews of higher risk exempt market dealers
  - C. New and proposed rules impacting exempt market dealers



# 5. Information for advisers, investment fund managers and dealers

The information in this section includes the key findings and outcomes from our ongoing reviews of all the registrants we regulate. Here we highlight deficiencies from our oversight reviews of registrants and provide suggested practices to address those deficiencies. The suggested practices are intended to give guidance to registrants to help them comply with their regulatory obligations, as they provide our interpretations of the legal requirements and our expectations of registrants. We also discuss new or proposed rules and initiatives impacting registrants.

This part of the report is divided into four main sections. The first section contains general information that is relevant for all registrants. The other three sections contain information specific to portfolio managers, investment fund managers and exempt market dealers, respectively. This report is organized to allow a registrant to focus on reading the section for all registrants and the sections that apply to their registration categories. However, we recommend that registrants review all sections in this part, as some of the information presented for one type of registrant may be relevant to other registrants.

## 5.1 All registrants

This section outlines our compliance review process and its outcomes, and details new and proposed rules and initiatives impacting all registrants.

### A. Compliance review process and its outcomes

We conduct compliance reviews of selected registered firms on a continuous basis. Generally, we use a risk-based approach to select registrants for review; however, we occasionally select firms for review on a random basis, for example, to help us evaluate the effectiveness of our risk-based approach. Compliance reviews of registered firms generally focus on their conduct, practices, operations and capital adequacy. The risk-based approach is intended to identify those registrants that are most likely to have material issues, including risk of harm to investors. We normally conduct compliance reviews on-site at a registrant's premises, but may also perform reviews from our offices, which are known as desk reviews. The majority of reviews are proactive in nature, but we also perform reviews on a for-cause basis where we are aware of a potential compliance issue, for example, from a complaint or a referral from another branch, an SRO or another regulator. We also conduct sweeps, which are compliance reviews of a sample of

OSC SECURITIES

registered firms on a specific topic or in an industry sector over a short period of time. Sweeps allow us to respond on a timely basis to industry-wide concerns or issues.

The purpose of compliance reviews is to assess compliance with Ontario securities law. In most cases, the deficiencies noted are raised with the firm reviewed so that appropriate corrective action can be taken. During our reviews, we also stay alert to any signs of potential fraud and will take appropriate steps if we identify these signs.

We monitor the outcomes from our reviews to assess overall compliance and to identify areas of focus for future reviews. Compliance reviews often lead to enhanced compliance at registrants, but may result in other regulatory actions such as terms and conditions being imposed on a registrant's registration, suspension of the firm's and its individuals' registrations, or a referral to the OSC's Enforcement Branch. The outcomes of our compliance reviews in fiscal 2011, with comparables for 2010, are presented in the following table and are listed in their increasing order of seriousness. The percentages in the table are based on the registered firms we reviewed during the year and not the population of all registered firms.

Outcomes of compliance reviews	Fiscal	Fiscal
(all registration categories)	2011	2010
Enhanced compliance	31%	37%
Significantly enhanced compliance	57%	50%
Terms and conditions on registration	3%	3%
Referral to the Enforcement Branch	9%	10%

Each outcome is explained below. In some cases, there may be more than one outcome from a review. In these cases, the review is counted only under its most serious outcome.

• Enhanced compliance: At the end of a review, we usually issue a report to the firm identifying areas of non-compliance that require corrective action. We work with the firm to facilitate the appropriate resolution of deficiencies. Compliance field reviews generally result in enhanced compliance at these firms following their actions to address the identified matters and to improve their compliance systems, internal controls, or policies and procedures. In 2010-11, 31% of field reviews resulted in enhanced compliance by the registrant.



- Significantly enhanced compliance: When the seriousness of the deficiencies identified during a review warrant it, in addition to the steps taken in the enhanced compliance outcome, we increase our monitoring of the registrant. For example, we may conduct a follow-up review of a registrant or require the registrant to provide additional evidence to assess if they have appropriately addressed the identified deficiencies. The increased monitoring and the registrant's actions generally result in significantly enhanced compliance by the firm. In 2010-11, 57% of field reviews resulted in significantly enhanced compliance by registrants.
- Terms and conditions on registration: We may impose terms and conditions on a firm's registration to more actively monitor how a registrant is complying with securities law. We may also impose terms and conditions requiring a registered firm to take a specific action or to restrict their business activities. For example, terms and conditions may require the firm to submit information (such as financial statements and capital calculations) to the OSC more frequently, retain a consultant to improve its compliance systems, or prohibit the registrant from opening new client accounts. In 2010-11, 3% of field reviews resulted in the imposition of terms and conditions on the registration of registrants.
- **Referral to the Enforcement Branch**: If we identify a serious breach of securities law, we may also discuss the findings with the Enforcement Branch, and together determine an appropriate course of action. In 2010-11, 9% of field reviews resulted in referrals to the Enforcement Branch.

In fiscal 2011, the CRR Branch also suspended the registration of a registered firm as a result of a compliance review. This was the first time a registered firm's registration was suspended under new powers granted to the Director that came into force at the same time as the new regime for registrants. For more information, see section 3.3 of this report.

## B. Updated risk assessment questionnaire

In prior years, a risk assessment questionnaire (RAQ) was developed for separate categories of registered firms. This year, we developed an updated and integrated RAQ which was sent out in June 2011 to all portfolio managers, investment fund managers and exempt market dealers registered in Ontario. The integrated RAQ contains a general section for all registrants, then specific sections on their applicable portfolio manager, investment fund manager and exempt

OSC SECURITIES

market dealer registration(s). Therefore, a registered firm was only required to complete one RAQ, even if it was registered in multiple registration categories. The updated RAQ includes questions relating to different areas of a firm's operations such as registration, business activities, financial condition, custody, fee arrangements, and compliance. The completed questionnaires will be risk-ranked, and each registrant will be assigned a risk ranking. We will use the risk ranking as a tool to allocate our resources effectively by focusing our compliance activities on higher risk registrants. Later this fiscal year, we will start conducting on-site compliance reviews of firms that are higher risk based on their responses to the RAQ.

## C. Ongoing registrant filings

Registrants have ongoing filing obligations. For example, NI 33-109 requires registrants to update information submitted in applications for firms and individuals, NI 31-103 requires firms to provide us with filings such as annual audited financial statements, and OSC Rule 13-502 *Fees* requires registered firms and unregistered exempt international firms to file Form 13-502F4 and pay capital market participation fees.

All of the above filings have a deadline. We no longer provide reminders with respect to the deadline for filings. It is the responsibility of the firm to have a compliance structure in place that enables it to comply with all regulatory requirements. If the deadline is not met, it may affect a firm's continued suitability for registration and may result in terms and conditions being imposed on the firm's registration or suspension of registration. In addition, firms will incur late filing fees of \$100 for each business day that the filing is late, to a maximum of \$5,000 annually.

Notices of changes to the registration information for individuals are often submitted to us late. Firms should ensure that the individuals they sponsor update them of changes in their registration information on a timely basis so that the firm can submit the notice of change on time and avoid late filing fees. If a firm requires an extension for a filing, it must file a relief application at least 30 days in advance of the deadline.

## D. New and proposed rules and initiatives impacting all registrants

In addition to the new regime for registrants, we actively participated in the development and implementation of new and proposed rules and other initiatives. The key rules and initiatives that generally impact all registrants are described below.

O N T A R I O SECURITIES COMMISSION

#### International Financial Reporting Standards (IFRS)

For financial years beginning on or after January 1, 2011, Ontario-based registrants are required to deliver to the OSC their annual audited financial statements that are prepared using IFRS. IFRS also applies to certain Ontario-based registrants that are required to prepare and deliver interim financial information to the OSC. For the purposes of this section, Ontario-based registrants include registered firms who are <u>not</u> members of IIROC or the MFDA <u>or</u> registered firms who are registered in any other category of registration (for example, exempt market dealer, investment fund manager) and are also members of IIROC or the MFDA.

Part 12, Division 4 of NI 31-103 sets out the financial reporting obligations for registered firms. It requires Ontario-based registrants to deliver their annual audited financial statements to the OSC within 90 days after their financial year end. It also requires certain Ontario-based registrants, such as investment fund managers and scholarship plan dealers, to deliver to the OSC their unaudited interim financial information within 30 days after the end of each quarter. NI 31-103 and National Instrument 52-107 *Accounting Principles and Auditing Standards* (NI 52-107) require that the financial statements and financial information be prepared in accordance with IFRS, except that the statements must be prepared on a non-consolidated basis. For more details on the requirements, including those for foreign registrants, see <u>NI 52-107</u>.

To assist firms in their conversion to IFRS, the following amendments were made to NI 31-103:

- Registered dealers and investment fund managers were provided a 15-day extension to the deadline to deliver their first interim financial information and completed Form 31-103F1 in the year of adopting IFRS. However, there is no extension for delivering the annual audited financial statements.
- An exemption is available to registrants from the requirement to provide comparative information in financial statements and interim financial information for the financial year beginning in 2011.

For more information, see <u>Information on IFRS for Dealers</u>, <u>Advisers and Investment Fund</u> <u>Managers</u>.

#### Use of accredited investor exemption

We have concerns that some issuers and dealers are selling exempt securities in reliance on the accredited investor (AI) exemption to individual investors who do not meet the definition of an AI. Securities that are exempt from the prospectus requirement are referred to as exempt securities. In response to our concerns, in May 2011 we published OSC Staff Notice 33-735 *Sale of Exempt Securities to Non-Accredited Investors* (OSC Notice 33-735). The notice provides guidance on the AI definition and the AI exemption contained in National Instrument 45-106 *Prospectus and* 



*Registration Exemptions* (NI 45-106) and our expectations of issuers and dealers who sell exempt securities to AIs.

In Ontario, issuers and dealers are permitted to sell securities without a prospectus if they sell to individual investors who meet minimum asset or income thresholds, referred to as Als. However, in practice, we have found that many dealers do not collect adequate know your client information to reasonably determine whether an investor is in fact an Al. One frequent misunderstanding of the Al definition relates to the respective meanings of "financial assets" and "net assets". We remind firms that the two concepts are different and should not be confused. Financial assets include (i) cash, (ii) securities, or (iii) a contract of insurance, deposit or an evidence of a deposit that is not a security for the purposes of securities legislation. The value of an investor's personal residence or other real estate is <u>not</u> included in the calculation of financial assets. By comparison, net assets includes all of the investor's assets, minus all of his or her liabilities, and so could include an investor's personal residence and other real estate.

Issuers and dealers should review their current practices for selling exempt securities to AIs as they are responsible for determining whether an investor meets the definition of an AI and is eligible to purchase exempt securities. Dealers should take any necessary steps to ensure they meet their obligations under securities law when selling exempt securities to an AI. We encourage issuers and registrants to use the notice to assist them in understanding the AI definition and to strengthen their systems of internal controls and supervision to ensure compliance with securities law. For more information, see <u>OSC Notice 33-735</u>.

#### Electronic delivery of documents

In April 2011, proposed amendments to National Policy 11-201 *Delivery of Documents by Electronic Means* (NP 11-201) were published for comment. The CSA recognizes that the use of electronic communications can enable market participants to provide information in a more costefficient, timely and widespread manner than by paper. Proposed NP 11-201 provides the CSA's views on how obligations under Canadian securities law to deliver documents can be satisfied by electronic means.

Since the initial implementation of NP 11-201, there have been changes to legislation affecting electronic commerce and transactions, including amendments to corporate legislation and the introduction of legislation governing electronic transactions and protection of personal information. Electronic communications have also become much more common. As such, the CSA reviewed and updated NP 11-201 to recognize the changes to other non-securities legislation and the increased familiarity of market participants and investors with the electronic delivery of documents.



O N T A R I O SECURITIES COMMISSION

The following are the key changes that would result from the proposed amendments:

- alerting stakeholders to other legislation that addresses the electronic delivery of documents
- simplifying guidance on the form and substance of security holder consent to electronic delivery of documents, and
- reducing technology-related language to avoid references to technologies that may become obsolete.

For more information, see <u>Notice and Request for Comment on Proposed Amendments to</u> <u>NP 11-201</u>.

## Proposed securitized products rules

The Canadian economy has not been immune to the effects of the global financial crisis. Canada experienced significant turmoil in the market for asset-backed commercial paper (ABCP), as seen in the freezing of \$32 billion of non-bank sponsored ABCP in August 2007. In October 2008, the CSA released a consultation paper<sup>5</sup> that investigated, among other things, securities regulatory proposals in relation to the sale of ABCP. Since that time, our focus has broadened to cover all securitized products and their distribution both publicly under a prospectus and in the exempt market. Securitization refers to the process by which a special purpose vehicle is used to create securities, which are referred to as securitized products, that entitle holders to payments that are supported by the cash flows from a pool of financial assets held by the vehicle.

In March 2011, the CSA published for comment proposed rules and rule amendments relating to securitized products (the Proposed Securitized Products Rules) that set out a new framework for the regulation of securitized products in Canada. Two main features of the proposed rules are:

- enhanced disclosure requirements for securitized products issued by reporting issuers, and
- new rules that narrow the class of investors who can buy securitized products on a
  prospectus-exempt basis, and require that issuers of securitized products provide disclosure
  at the time of distribution and on an ongoing basis.

For more information, see <u>Notice and Request for Comment on Proposed Securitized Products</u> <u>Rules</u>.

<sup>&</sup>lt;sup>5</sup> Consultation Paper 11-405 Securities Regulatory Proposals Stemming from the 2007-08 Credit Market Turmoil and its Effect on the ABCP Market in Canada



SECURITIES

## E. Trends in deficiencies from compliance reviews and suggested practices

This section discusses trends in deficiencies identified from our compliance reviews that impact all registered firms (including advisers, investment fund managers and exempt market dealers), and provides suggested practices (where appropriate) to address the deficiencies.

#### Excess working capital calculation

Some firms are not accurately calculating their excess working capital on Form 31-103F1 *Calculation of Excess Working Capital* (Form 31-103F1). When calculating their excess working capital, registered firms should exclude any current assets that are not readily convertible into cash, such as prepaid expenses and security deposits with service providers. We also have concerns with firms that include accounts receivables, especially from related parties, that are not readily convertible to cash. Any receivables that are not able to be converted to cash in a prompt and timely manner should be excluded from the excess working capital calculation.

Section 12.1 of NI 31-103 requires registered firms to maintain positive excess working capital, as calculated using Form 31-103F1. Registrants should review items that are included in current assets on Line 1 of Form 31-103F1 to identify those that are not readily convertible into cash, and deduct these items on Line 2 of the form.

#### Inadequate insurance coverage

NI 31-103 requires registered firms to maintain adequate bonding or insurance. Some registered portfolio managers or investment fund managers failed to maintain an adequate amount of insurance as their clients' assets under management increased during the year and the level of insurance was not increased to reflect this change in their business. Furthermore, some registered firms do not maintain bonding or insurance that provides for a "double aggregate limit" or "full reinstatement of coverage".

Registrants must maintain bonding or insurance in the highest of the amounts listed in sections 12.3, 12.4 and 12.5 of NI 31-103, as applicable to their categories of registration. The amount of insurance required is based on calculations which include the firm's total assets as well as clients' assets under management. Registered firms should account for the expected growth in their business in determining the amount of insurance coverage to ensure that their coverage is adequate.

Registered firms should also ensure that their bonding or insurance provides for a "double aggregate limit" or a "full reinstatement of coverage" as explained under Division 2 of Part 12 of 31-103CP.



## Suggested practices

To ensure adequate insurance coverage, registered firms should:

- factor in any expected increase in the firm's assets or their clients' assets under management for the next year when determining the amount of their insurance coverage, and
- regularly review the adequacy of their insurance coverage, especially when there is a material change in their business or circumstances.

#### Use of social media

During our reviews, we found that registered firms are not widely using social media web sites to market their firm's products and services. However, given the steady increase in the general use of social media, such as Facebook and Twitter, we anticipate that firms and their registered individuals will more frequently use social media to market their business activities and communicate with clients. Our expectation is that firms and their registered individuals must comply with applicable securities legislation when using social media.

When using social media as a means of communicating with clients and the general public for business purposes, registered firms need to consider compliance and supervisory challenges, such as the requirement to maintain records of their business activities, financial affairs and client transactions. There is a greater risk that registrants may not be retaining adequate records of their business activities and client communication when using social media since interactive social media includes both real time and static content. Registrants need to design their systems to allow for compliant record retention, as well as retrieval capability.

The use of social media web sites also creates challenges from a supervisory perspective. Firms need to determine the level or extent of supervision necessary to meet their regulatory obligations, including protecting investors from receiving false or misleading statements.

Section 11.5 of NI 31-103 requires registrants to maintain records of their business activities, financial affairs and client transactions. Also, section 2.1 of OSC Rule 31-505 *Conditions of Registration* (OSC Rule 31-505) requires firms and their representatives to deal fairly, honestly and in good faith with their clients, and section 44(2) of the Act prohibits making statements to an investor who is deciding to enter into or maintain a trading or advising relationship, if the statement is untrue or omits information necessary to prevent it from being misleading. These requirements apply to information on social media web sites used by firms and their representatives for business purposes.

## Suggested practices

Registered firms should consider the following when determining whether to use social media for business purposes:

- establishing policies and procedures for the review, supervision, retention and retrieval of materials on social media
- designating an appropriate individual to be responsible for the supervision or approval of communications, and
- reviewing the adequacy of systems and programs to ensure compliant record retention and retrieval capability.

### Annual compliance report from chief compliance officer

There is often no evidence that a registered firm's Chief Compliance Officer (CCO) has submitted an annual report to the firm's board of directors (or its equivalent) that assesses the firm's, and its registered individuals', compliance with securities law.

Section 5.2 of NI 31-103 outlines the responsibilities of a registered firm's CCO, including:

- establishing and maintaining policies and procedures for assessing compliance by the firm, and individuals acting on its behalf, with securities legislation
- monitoring and assessing compliance by the firm, and individuals acting on its behalf, with securities legislation
- timely reporting to the firm's ultimate designated person of any circumstances indicating that the firm, or any individual acting on its behalf, may be in non-compliance with securities legislation that reasonably creates a risk of harm to a client or the capital markets, or that is part of a pattern of non-compliance, and
- submitting an annual report to the firm's board of directors, or individuals acting in a similar capacity for the firm, for the purposes of assessing compliance by the firm, and individuals acting on its behalf, with securities legislation.

## Suggested practices

A CCO should:

 prepare and maintain a written, annual report that they provide and present to the firm's board of directors that outlines the CCO's assessment of the firm's and its registered individuals' compliance with securities law for the period of the report, and describe in the written report what steps were taken to perform their assessment, the results
of the assessment (including any significant instances of non-compliance such as those that
create a risk of harm to a client or the capital markets), and what has been done or will be
done to address the non-compliance.

Alternatively, in cases where the CCO has orally presented his or her annual compliance report to the firm's board of directors (and not also prepared a written report as suggested above), it may be appropriate for the minutes to the board meeting to document the discussion, and describe the same information as outlined in the suggested practices for a written report above. This may be appropriate, for example, in the case of a small firm with limited business lines that did not have any significant instances of non-compliance.

We think that these suggested practices apply to a CCO who is the sole member of a registered firm's board of directors.

Acting on the above suggested practices will help us to assess if a CCO has fulfilled his or her responsibilities under section 5.2 of NI 31-103.

## 5.2 Portfolio managers

This section contains information specific to the approximately 660 portfolio managers registered with us. It includes trends in deficiencies and suggested practices from our compliance reviews of portfolio managers. We also discuss our reviews of the marketing and client account statement practices of portfolio managers, the provision of on-line advice, and new or proposed rules impacting portfolio managers.

## A. Trends in deficiencies from compliance reviews and suggested practices

This section discusses trends in the deficiencies identified from our compliance reviews of portfolio managers, along with suggested practices.

#### Trades between client accounts

We have concerns with portfolio managers who effect trades between client accounts, as some of these trades are prohibited. For these trades, which are commonly referred to as cross trades, the portfolio manager causes (by instructing a dealer) one client account managed by the



portfolio manager to purchase or sell a security from or to the investment portfolio of another client account.

Portfolio managers are reminded that there are restrictions on certain managed account transactions. Section 13.5(2)(b) of NI 31-103 states that an adviser must not knowingly cause an investment portfolio managed by it, including an investment fund for which it acts as an adviser, to purchase or sell a security from or to the investment portfolio of any of the following:

- a responsible person
- an associate of a responsible person, or
- an investment fund for which a responsible person acts as an adviser.

As such, portfolio managers are prohibited from effecting cross trades between one client account and another account of a responsible person, an associate of a responsible person, or an investment fund for which it acts as an adviser. Responsible person is defined in section 13.5(1) of NI 31-103 and includes the portfolio manager, and associate is defined in section 1(1) of the Act.

Portfolio managers should also consider the prohibition that exists for inter-fund trades by public investment funds unless these trades are approved by the funds' independent review committee and they comply with other prescribed conditions under section 6.1 of National Instrument 81-107 *Independent Review Committee for Investment Funds.* Also, see <u>section 13.5 of 31-103CP</u>, under the heading "Restrictions on trades with certain investment portfolios", for further guidance.

For cross trades that are not specifically prohibited by securities law, portfolio managers must ensure that they meet their suitability obligations in section 13.3 of NI 31-103, and their duty to deal fairly, honestly and in good faith in section 2.1(1) of OSC Rule 31-505, to both the purchasing client and the selling client.

#### Suggested practices

If a portfolio manager crosses trades between client accounts (when not specifically prohibited by securities law and not subject to the requirements that apply to exempt inter-fund trades for public investment funds), they should:

- ensure that the executed price for cross trades is fair to both the purchasing and selling clients (e.g., the mid-point between the bid and ask price)
- ensure that the fees charged on cross trades are reasonable

- ensure that cross trades are executed through a dealer
- establish policies and procedures that contain guidelines on cross trades, including their review and approval, pricing, execution cost, execution through a dealer, and restrictions on certain managed account transactions, and
- ensure that the methodology for allocating cross trade opportunities amongst client accounts is fair and equitable to all clients.

#### Disclosure regarding use of client brokerage commissions

Some portfolio managers do not provide the required disclosure to their clients when they direct trades involving those clients' brokerage commissions to a dealer in return for goods and services (other than order execution) provided by the dealer or a third party. This practice was formerly referred to as soft dollar arrangements.

National Instrument 23-102 *Use of Client Brokerage Commissions* (NI 23-102) came into force on June 30, 2010. It states that portfolio managers may only direct trades involving clients' brokerage commissions to a dealer in return for order execution and research goods and services provided by the dealer or a third party. Further, portfolio managers must ensure that the goods or services are used to assist with investment or trading decisions, or with effecting securities transactions, on behalf of clients. It also requires portfolio managers to make a good faith determination that clients receive a reasonable benefit considering the use of the goods or services and the amount of commissions paid. Portfolio managers are also obligated to disclose specific information to a client on their practices if any trades involving client brokerage commissions of that client have been or might be directed to a dealer in return for goods or services (other than order execution) provided by the dealer or a third party. For clients that existed on June 30, 2010, the disclosure was required to be sent by December 31, 2010, and then must be provided at least annually. For new clients, the disclosure is required before the portfolio manager open the client's account or enters into a management contract with the client, and then at least annually.

The disclosure obligations are set out in section 4.1(1) of NI 23-102 and include:

- a description of the process for selecting dealers
- a description of the nature of the arrangements
- a list of each type of good or service (other than order execution) that is provided, and
- a description of how the firm has made a good faith determination that its clients receive a reasonable benefit, considering the use of the goods or services and the amount of commissions paid.

## Suggested practices

Portfolio managers that are required to provide disclosure to clients on their use of client brokerage commissions should:

- establish policies and procedures that contain guidelines on providing adequate disclosure to clients, including review and approval of written disclosure to clients
- ensure that the period of time chosen for the periodic (i.e., annual) disclosure is consistent from period to period
- determine the form of disclosure based on client needs, and
- provide the required disclosure in conjunction with other initial and periodic disclosure relating to the management and performance of the account.

For additional guidance, see Part 5 of the Companion Policy to NI 23-102.

#### Delegating know your client and suitability obligations

In last year's report, we highlighted our concern that some portfolio managers delegate their know your client (KYC) and suitability obligations to other parties. Since we continued to identify this practice during this year's reviews, we are re-emphasizing this deficiency again, in addition to taking appropriate regulatory action when identified.

Some portfolio managers enter into arrangements with mutual fund dealing representatives (and their firms) or financial planners, for the referral of clients to the portfolio manager for a managed account. We have concerns when the portfolio manager does not have a meaningful discussion with each referred client to fully understand their investment needs and objectives, financial circumstances and risk tolerance. We have noted that some portfolio managers are relying on the mutual fund dealing representative or financial planner to perform these duties, along with assisting the client in completing the portfolio manager's managed account agreement, and updating KYC information. We have also seen cases where an individual working for the portfolio manager firm is performing these duties but is not registered as an advising or associate advising representative. These practices are contrary to securities law, as registrants may not delegate their KYC and suitability obligations to other parties. Furthermore, portfolio managers cannot adequately perform their suitability obligations if they do not have complete and accurate KYC information for their clients.

Portfolio managers are required by sections 13.2 and 13.3 of NI 31-103 to establish the identity of each of their clients and to ensure they have sufficient and current KYC information for each client (including the client's investment needs and objectives, financial circumstances, and risk tolerance)

so that they can assess the suitability of each trade made for their clients. Furthermore, mutual fund dealing representatives, financial planners, and non-registered individuals at the portfolio manager firm do not have the proficiency or registration required to perform these activities for a managed account. Referral arrangements must not allow an individual or firm to perform registrable activities unless the individual or firm is appropriately registered.

#### Suggested practices

An advising representative of the portfolio management firm should:

- have a meaningful discussion with each client to understand their KYC information before managing their portfolio (preferably by meeting the client in-person, but in some cases telephone discussions may be appropriate, for example when the client does not reside near the portfolio manager's offices)
- explain the firm's investment process and strategy and other relationship information to the client
- assist the client in completing necessary forms and agreements, such as an investment policy statement and managed account agreement
- regularly communicate the investment holdings and performance of the managed account to the client, and
- keep each client's KYC information up-to-date by:
  - immediately contacting the client when they know that their circumstances have changed, and
  - periodically contacting the client (at least annually) to assess if their circumstances have changed.

Also, registered firms should review referral arrangements to ensure that all activity requiring registration is performed by appropriately registered firms and individuals.

## B. Marketing practices

The marketing practices of portfolio managers are an ongoing area of focus for us since the materials used by them to market their firm's services, skills and experience are intended to influence investors. In recent years, we continued to see a number of issues in the marketing practices of portfolio managers. As a result, together with the CSA, we conducted a focused compliance review of the marketing practices of over fifty firms registered as portfolio managers



COMMISSION

44

to better understand their marketing practices and to harmonize our compliance oversight across Canada.

On July 8, 2011, we published CSA Staff Notice 31-325 *Marketing Practices of Portfolio Managers* (CSA Notice 31-325). This notice discusses the findings from our compliance reviews and provides suggested practices to help portfolio managers ensure their marketing practices are in accordance with securities law, including that statements provided to investors are fair and not misleading. The notice updates certain issues and guidance previously provided in November 2007's OSC Staff Notice 33-729 *Marketing Practices of Investment Counsel/Portfolio Managers,* including an update on the use of hypothetical performance data as a result of further information gathered from ongoing compliance reviews and industry consultations.

The suggested practices in CSA Notice 31-325 address the following issues:

- preparation and use of hypothetical performance data
- exaggerated and unsubstantiated claims
- policies, procedures and internal controls
- use of benchmarks
- performance composites
- holding out and use of names
- other performance return issues, and
- disclosure related issues.

We encourage portfolio managers to use the guidance in the notice to assess their own marketing practices, and determine the areas where improvements can be made. We also recommend that registrants in other categories do the same, as some of the issues and guidance may be relevant to their marketing practices as well.

For more information, see CSA Notice 31-325.

## C. Portfolio manager client account statement practices

Some portfolio managers do not deliver account statements to their clients, or the statements that they deliver do not include information on each security transaction made for the client. Further, some portfolio managers deliver consolidated account statements, which combine information for more than one account managed for a client on one summary statement, instead of a statement for each account that they manage for the client. Because of these concerns, we performed a desk review of the client account statement practices of portfolio managers to



COMMISSION

obtain a better understanding of their practices. In June 2011, we sent a questionnaire to 50 Ontario-based firms registered as portfolio managers requesting information about their practices, including the frequency of delivery and content of statements, if they outsource the delivery of statements to a service provider, and if they provide consolidated statements. We also requested samples of statements and copies of any outsourcing agreements. The information we obtained will be used to assess if further guidance needs to be provided to portfolio managers on their client account statement obligations as described in section 14.14(3) of NI 31-103.

## D. On-line advice

Some portfolio managers are providing or propose to provide on-line advisory services, which may include the use of on-line portfolio management tools and the provision of on-line advice or the collection and documentation of KYC information on-line. Portfolio managers may be able to provide on-line advice services where applicable legal requirements can be met since the medium for delivery of advisory services is largely unrestricted under our regulatory regime. However, we remind portfolio managers of certain key areas of obligations under NI 31-103 when providing on-line advice services, including:

- KYC and suitability obligations portfolio managers should ensure that any KYC information collected is verified and accurately reflects the investment needs and objectives, financial circumstances and risk tolerance of clients, and that any investment advice, regardless of how it delivered, is suitable for clients
- Managing and responding to any conflicts of interest portfolio managers should ensure that any conflicts of interest are responded to appropriately
- *Client relationship disclosure requirements* portfolio managers need to ensure that clients are aware of and understand the nature and level of the advisory services provided, and
- Books and records portfolio managers should establish policies and procedures for the review, retention and retrieval of required books and records, including any client information collected on-line.

We also remind portfolio managers of their obligations to ascertain client identity under NI 31-103 and the *Proceeds of Crime (Money Laundering) and Terrorist Financing Act* when opening accounts for clients.

Since we anticipate that there will be an increasing number of firms seeking to provide on-line advice services in the future, this is currently an area of focus for us. As part of our work, we contacted other regulators to gain an understanding of their regulatory approaches on this topic.



We are also in the process of collecting information on the delivery of on-line advice services by registrants through our updated risk assessment questionnaire and plan to conduct compliance reviews of firms in this area.

## E. New and proposed rules impacting portfolio managers

#### Direct electronic access

Some portfolio managers make use of electronic trading, including complex trading strategies that involve high frequency trading. Portfolio managers obtain direct electronic access (DEA) to marketplaces by entering into DEA arrangements with participant dealers.<sup>6</sup> DEA has enabled clients of participant dealers, such as portfolio managers, to use their own systems or algorithms to directly send orders to the marketplaces of their choice.

As a result of increased risks to the Canadian market brought about by the greater and widespread use of electronic strategies, and DEA to marketplaces, the CSA published for comment Proposed National Instrument 23-103 *Electronic Trading and Direct Electronic Access to Marketplaces* (Proposed NI 23-103) in April 2011. Staff in the OSC's Market Regulation Branch have been actively participating in this proposal. The proposed rule covers electronic trading by marketplace participants and their clients, and introduces specific obligations for DEA. Currently, there are no specific rules that apply to electronic trading, and the only rules in place relating to client trading access are DEA-specific rules or policies at the marketplace level. The proposed rule would provide a regulatory regime for electronic trading and DEA, and includes requirements for marketplace participants, DEA clients, and marketplaces.

Under Proposed NI 23-103, portfolio managers would be permitted to use DEA when it is provided by a participant dealer.<sup>7</sup> These portfolio managers would be able to trade using DEA for their own account or the accounts of their clients. Some of the proposed requirements for participant dealers when they provide DEA to clients (such as portfolio managers) include:

- setting appropriate standards that DEA clients must meet, such as appropriate financial resources, knowledge and proficiency in the use of the system, knowledge and ability to comply with marketplace and regulatory requirements, and arrangements to monitor entry of orders
- entering into a written agreement with each DEA client that has specific terms, including that the DEA client will comply with marketplace, regulatory and technology security requirements

COMMISSION

<sup>&</sup>lt;sup>6</sup> A participant dealer is a marketplace participant that is a registered investment dealer and an IIROC member.

<sup>&</sup>lt;sup>7</sup> Under proposed NI 23-103, DEA can only be provided to a registrant that is a participant dealer or a portfolio manager. Exempt market dealers are precluded from using DEA. See section 5.4C on DEA in this report.

and trading limits specified by the dealer, that they will cooperate with regulatory authorities, and that the dealer can reject, vary or cancel orders or stop accepting orders

- assessing the knowledge level of the DEA client on marketplace and regulatory requirements and determining any required training, and
- assigning a unique identifier to each DEA client that must be associated with every order and be kept as part of the audit trail.

For more information, see Proposed NI 23-103.

### Institutional trade matching and settlement

In May 2011, the CSA published revisions to CSA Staff Notice 24-305 *Frequently Asked Questions About NI 24-101 - Institutional Trade Matching and Settlement and Related Companion Policy* (FAQ Notice). The FAQ Notice was originally published in December, 2007 and sets out questions and answers to assist market participants in complying with NI 24-101. The FAQ Notice was revised as a result of amendments to NI 24-101, which became effective July 1, 2010, and new inquiries received by staff since the original FAQ Notice (including challenges faced by advisers and dealers in calculating their trade-matching statistics).

For questions and answers on NI 24-101, see the FAQ Notice.

## 5.3 Investment fund managers

This section contains information specific to the over 300 investment fund managers registered with us, including trends in deficiencies and suggested practices from compliance reviews, and new and proposed rules impacting investment fund managers.

## A. Trends in deficiencies from compliance reviews and suggested practices

#### Inappropriate expenses charged to funds

Investment fund managers should only charge expenses to their funds that are related to the operation of the funds. Some investment fund managers are allocating expenses to their investment funds that are related to the operation of the investment fund managers' business and not the investment funds. These expenses include capital market participation fees, expenses relating to social events and holiday parties, premiums on their financial institution bonding or insurance, and expenses relating to the wholesaling activities of the investment fund manager.

Section 116 of the Act imposes a standard of care on investment fund managers for the investment funds they manage. In our view, to meet this standard of care, investment fund managers should ensure that the investment funds they manage are only paying for expenses that are related to the operation of the investment funds. The expenses listed above are related to the operation of the investment fund manager. We consider these expenses to be the cost of running a fund management business and should therefore be borne by the investment fund manager, and not their investment funds.

### Suggested practices

An investment fund manager should:

- establish policies and procedures and a system of controls to ensure that their investment funds are only paying for expenses that are related to the operation of the investment funds, and
- review expense allocations on a regular basis to ensure that only appropriate expenses are charged and paid for by their investment funds.

#### Independent review committee assessments

Investment funds that are reporting issuers must have an independent review committee (IRC). An IRC is a panel of at least three individuals who are independent of the investment funds and their investment fund manager. The role of the IRC is to oversee decisions made by the investment fund manager on issues of perceived or actual conflicts of interest. An IRC is required to review and assess, at least annually, the adequacy and effectiveness of the investment fund manager's written policies and procedures, standing instructions, and the manager's compliance with any conditions imposed by the IRC relating to an IRC recommendation or approval. An IRC is also required to review and assess, at least annually, the compensation and independence of its members.

Some IRCs do not document the results of their assessments and also do not provide their investment fund managers with a written report summarizing the results of the assessments.

Section 4.3 of National Instrument 81-107 *Independent Review Committee for Investment Funds* requires the IRC to provide the investment fund manager with a written report of the results of their assessments that includes any breaches of the manager's policies or procedures or of conditions imposed by the IRC, and recommendations for changes to the manager's policies and procedures.



49



## Suggested practices

An investment fund manager should ensure:

- it receives and maintains records of the regular assessments conducted by the IRC, and
- that any matters raised in written reports from the IRC are addressed in a timely and appropriate manner.

## B. New and proposed rules impacting investment fund managers

#### Investment funds modernization project

The CSA is undertaking a project to modernize the product regulation of publicly offered investment funds. The OSC, led by staff in its Investment Funds Branch, is actively participating in this project. The first phase focuses primarily on publicly offered "mutual funds", as defined under Canadian securities legislation, which include open-end mutual funds and exchange-traded mutual funds.

As part of the first phase, proposed amendments to National Instrument 81-102 *Mutual Funds* were published for comment on June 25, 2010 that would codify exemptive relief that has frequently been granted by the CSA to recognize market and product developments, particularly the proliferation of exchange-traded mutual funds. The proposals are also intended to keep pace with developing global standards in mutual fund product regulation. For example, one of the proposed amendments would permit a mutual fund to sell securities short, subject to certain requirements.

The proposals also include new requirements for money market funds. A new liquidity requirement is proposed for a money market fund to have at least 5% of its assets in cash or readily convertible to cash within one day, and 15% of its assets in cash or readily convertible to cash within one week. These requirements would better enable money market funds to meet redemption requests. A new average term-to-maturity limit is also proposed to limit the exposure of money market funds to long-term floating rate debt.

The CSA anticipates publishing the phase one amendments in final form by the end of 2011, with an effective date in early 2012. For more information, see <u>Notice of Proposed Amendments to NI</u> 81-102 Mutual Funds and NI 81-106 Investment Fund Continuous Disclosure, and Related <u>Consequential Amendments</u>.

In the next phase of the project, the CSA is proposing to implement certain key restrictions and operational requirements for non-redeemable investment funds (also referred to as "closed-end funds"), consistent with similar requirements for mutual funds. The CSA anticipates to publish for comment rule proposals on this phase in early 2012. For more information, on phases 1 and 2 of these proposals, see <u>CSA Staff Notice 81-322</u>.

#### Point of sale disclosure

Our Investment Funds Branch is also working with the CSA on point of sale disclosure for mutual funds. Point of sale disclosure is a multi-stage initiative to address concerns that most investors do not read or understand the information in a mutual fund's prospectus. In the first stage, effective January 1, 2011, mutual fund companies are required to prepare a Fund Facts document for each class or series of their mutual funds. As of July 8, 2011, a Fund Facts document must be filed with the regulator, made available upon request to investors and posted on the mutual fund's or its manager's web site.

The new Fund Facts document is intended to provide investors with more meaningful and effective disclosure. It is in plain language, no more than two pages double-sided and highlights key information about a mutual fund to investors. Investors will generally receive a Fund Facts when they buy a fund for the first time (at or before the "point of sale"). For more information, see <u>Notice of Amendments to NI 81-101 Mutual Fund Prospectus Disclosure and related</u> <u>amendments</u>.

For stage 2, the CSA published for comment on August 12, 2011 a proposal to allow delivery of the Fund Facts document to satisfy the current requirement to deliver a prospectus within two days of buying a mutual fund. For more information, see <u>Implementation of Stage 2 of Point of Sale Disclosure for Mutual Funds</u>.

For stage 3, the CSA plans to publish for further comment any proposed requirements that would implement point of sale delivery for mutual funds. They will also consider point of sale delivery for other types of publicly offered investment funds.

#### Registration of non-resident investment fund managers

For details on *Registration of non-resident investment fund managers,* see section 1.4 of this report.

O N T A R I O S E C U R I T I E S COMMISSION

## 5.4 Exempt market dealers

This section contains information specific to the approximately 650 exempt market dealers (EMDs) registered with us, including trends in deficiencies and suggested practices from compliance reviews. We also discuss specific outcomes and deficiencies from our focused reviews of higher risk EMDs, and new and proposed rules impacting them.

## A. Trends in deficiencies from compliance reviews and suggested practices

#### KYC, suitability, and know your product obligations

As part of our ongoing reviews of EMDs, we continue to identify issues in the areas of KYC information, assessment of suitability, and knowledge of products recommended to clients. These include:

- inadequate collection and documentation of KYC information for clients
- inadequate assessment of suitability of investments for clients, and
- insufficient due diligence and knowledge of an investment product prior to recommending it to investors (referred to as "know your product").

We remind EMDs of their obligations under section 13.2 of NI 31-103 to take reasonable steps to ensure they have sufficient and current KYC information for clients, including their investment needs and objectives, financial circumstances and risk tolerance. Also, EMDs are required under section 13.3 of NI 31-103 to take reasonable steps to ensure that all securities recommended to clients are suitable. To meet this suitability obligation, EMDs should also understand the structure and features of each investment product they recommend, including features such as costs, risks and investor eligibility requirements.

## Suggested practices

EMDs and their registered individuals should ensure that they:

- have a process in place to collect and document sufficient KYC information for each client (for example by using a standard KYC form) so they can properly assess the suitability of the investment products they recommend
- have clients sign-off on their completed KYC forms
- have an in-depth understanding of:
  - the general features and structure of the product
  - the product risks including the risk/return profile and liquidity risks

- the management and financial strength of the issuer
- costs, and
- any eligibility requirements for each product before recommending a product to clients
- perform an independent analysis of products before recommending them to clients, and
- perform ongoing due diligence of the issuer and products to assess changes to their structure or features and determine the impact on their clients' investments.

### Trades with clients that are not accredited investors

Many EMDs are selling prospectus-exempt securities in reliance on the accredited investor exemption to investors who do not meet the definition of an accredited investor as set out in section 1.1 of NI 45-106. Common findings include:

- KYC information that indicates that the client does not qualify as an accredited investor, and
- Insufficient collection of KYC information to determine whether an investor is an accredited investor.

As set out in section 7.1(2)(d) of NI 31-103, an EMD can trade a security only where the trade or distribution is exempt from the prospectus requirement. Section 1.9 of the Companion Policy to NI 45-106 states that it is the responsibility of the person distributing or trading securities to determine whether an exemption is available. EMDs must ensure the information collected from investors supports the selling of prospectus-exempt securities using the accredited investor exemption.

#### Suggested practices

When selling prospectus-exempt securities to an accredited investor, EMDs should:

- have a process in place to collect and document sufficient KYC information for each client to determine whether the investor meets the definition of an accredited investor
- explain the accredited investor definition to clients before they complete their KYC form, so that their financial assets or net assets information on the KYC form is properly completed, and
- refer to <u>OSC Notice 33-735</u> regarding the use of the accredited investor exemption, for additional guidance.

#### Supervision of dealing representatives

Some EMDs are not adequately supervising their dealing representatives, especially when representatives are working in different locations from their supervisor. For example, some dealing representatives did not adequately fulfill their KYC and suitability obligations, and did not have adequate knowledge of investment products recommended to investors. Since dealing representatives are the primary contact for investors, it is important that they are adequately trained in relevant securities law, their sponsoring firm's policies and procedures, and the investment products they recommend. EMDs have an ongoing obligation to monitor and supervise their registered individuals in an effective manner. Supervision of dealing representatives should be performed by an individual who has adequate training, knowledge and authority. EMDs should establish and maintain procedures for supervising their dealing representatives, and maintain evidence of their supervisory reviews.

Section 32(2) of the Act requires registrants to establish and maintain systems of control and supervision for controlling their activities and supervising their representatives. Also, section 11.1 of 31-103CP, under the heading "Day-to-day supervision", states that anyone who supervises registered individuals has a responsibility on behalf of the firm to take all reasonable measures to ensure that each of these individuals:

- deals fairly, honestly and in good faith with their clients
- complies with securities legislation
- complies with the firm's policies and procedures, and
- maintains an appropriate level of proficiency.

#### Suggested practices

EMDs should provide ongoing training for their dealing representatives so that they:

- are aware of the securities laws impacting their activities
- understand their sponsoring firm's policies and procedures
- have an in-depth understanding of the products they recommend to clients, and
- are informed of any changes to the above on a timely basis.

EMDs should develop written policies and procedures to supervise the activities of their dealing representatives, including:

- the activities to be supervised and by whom
- the frequency of supervision, and
- how the supervision will be evidenced.

#### Trading in securities without registration

Some individuals, acting on behalf of an EMD, are trading in securities without being registered as a dealing representative with the EMD.

Section 25(1)(b) of the Act requires a person that engages in the business of trading in securities, or holds himself or herself out as doing so, to register as a dealing representative of a registered dealer and to act on behalf of that dealer, unless an exemption applies.

We also remind firms in other categories of registration to assess whether their business activities require EMD registration, especially when there is a change in their activities.

#### Suggested practices

EMDs should:

- assess whether a change in an individual's role, responsibilities or activities within the firm requires them to be registered
- assess whether changes to the firm's business activity requires registration (for the firm and individuals acting on its behalf) in another category under securities law, and
- obtain qualified legal advice when it is unclear whether activities performed require registration.

#### Marketing and client disclosure

The marketing practices of EMDs continues to be an area of concern for us. Many EMDs are providing materials to investors with information that is outdated, misleading, or contains unsubstantiated claims. In addition, we identified a continued lack of disclosure to investors on conflicts of interest, particularly with EMDs who trade in securities of related and connected issuers.

Section 44(2) of the Act prohibits any person or company (including EMDs and anyone acting on their behalf) from making untrue or misleading statements about any matter relevant to a reasonable investor who is deciding to enter into or maintain a trading relationship with that person or company. Furthermore, section 2.1 of OSC Rule 31-505 requires registrants to deal fairly, honestly and in good faith with their clients. This provision is a broad principle that applies to registrants generally. We expect registrants to apply it to all areas of their activities, including marketing practices and marketing materials. For additional guidance, please see CSA Notice 31-325 which provides guidance to market participants to help them comply with applicable legislation and best practices in the preparation and use of marketing materials.

Also, section 13.4(3) of NI 31-103 requires EMDs to provide timely disclosure to their clients on the nature and extent of existing or potential material conflicts of interest between the EMD (including each individual acting on its behalf), and the client. In our view, this includes disclosing to clients any conflicts of interest that could impact a client's decision to purchase an investment product. The disclosure should be provided when a reasonable investor would expect to be informed of the conflict. In our view, this is before or at the time an EMD recommends a security transaction that gives rise to the conflict. For additional guidance on conflicts of interest, see <u>section 13.4 of 31-103CP</u>.

#### Suggested practices

EMDs should:

- provide clear and adequate disclosure in marketing materials to ensure that the information is complete, accurate and meaningful
- substantiate all claims made in marketing materials (information supporting the claim should be referenced to where the claim is made in the marketing material so that investors can easily assess the merits of the claim)
- update marketing materials regularly to ensure all information is complete, accurate and current, and
- provide prominent, specific and clear disclosure to its clients that explains any conflicts of interest and how it could affect the client.

## B. Reviews of higher risk exempt market dealers

In October 2009, we sent a risk assessment questionnaire (RAQ) to all EMDs registered in Ontario to help us determine which firms to select for a compliance review and what areas to focus on. Based on the responses, some firms were assessed as higher risk, and included as part of a desk review in May 2010. The objective of the desk review was to obtain additional information on the firm's business structure, products and services, KYC and accredited investor information, and marketing and disclosure practices. Based on the desk review, a number of these EMDs were selected to undergo an on-site compliance review. We also reviewed a random sample of EMDs who ranked in the other risk categories to test the effectiveness of our risk-based approach.

We consider the risk ranking of EMDs to be an effective tool and will continue to use a risk-based approach in selecting them for review. For more information on our updated RAQ and planned reviews of higher risk registrants, see section 5.1B of this report.



In December 2010, we began our on-site compliance reviews. The compliance reviews focused on key risk areas relating to:

- KYC and suitability
- Know your product
- Custody and handling of investor assets
- Disclosure to investors
- Client account reporting
- Marketing to investors
- Referral arrangements
- Compliance structure and supervision

Our reviews resulted in one or more of the following outcomes:

- a deficiency report was sent to senior management of the EMD that outlined non-compliance with Ontario securities law, and required appropriate corrective actions to be taken by the firm
- terms and conditions were imposed on the firm's (and its registered individuals') registration
- referral to the CRR Branch's Registrant Conduct and Risk Analysis Team
- referral to the OSC's Enforcement Branch
- suspension of the firm's (and its registered individuals') registration.

## Trends found at higher risk exempt market dealers

We identified a disproportionate rate of compliance deficiencies among EMDs that distribute the securities of related or connected issuers, where the same individuals form the management of both the EMD and the issuer.

In addition to the trends in deficiencies discussed in section 5.4A of this report, the following are specific deficiencies that were identified during the higher risk EMD reviews that we will continue to focus on in future EMD reviews.

#### Inappropriate use of investor monies

Some EMDs used proceeds raised from investors through their related or connected issuers for purposes that are inconsistent with the investment objectives that are disclosed and marketed to the investors. Specific examples include:

- investor monies being lent to related parties or related issuers on an unsecured basis, bearing no interest and without repayment terms. These related party transactions were not disclosed to investors, and
- investor monies being used to pay for the operational expenses of EMDs, including salaries, rent, legal fees and other administrative expenses.

Section 2.1 of OSC Rule 31-505 requires EMDs to deal fairly, honestly and in good faith with their clients. We expect EMDs to apply this principle to all areas of their activities, including handling of client money in accordance with the use of proceeds disclosed to investors.

#### Suggested practices

EMDs should:

- provide clear and adequate disclosure to investors regarding the use of investor proceeds
- have policies in place to ensure investor money is used in accordance with the stated investment objectives, and
- disclose related parties and existing or potential conflicts of interest, including fees and payments to related parties.

## Outside business activities

Registered individuals are required to disclose to investors and to the OSC potential conflicts of interest. This requirement includes disclosure of outside business activities. Many EMDs failed to disclose outside business activities, including:

- acting as an officer, director or in an equivalent position for a company other than their registered firm, and
- employment with a company other than their registered firm.

#### Suggested practices

EMDs should:

- provide clients with clear, adequate and timely disclosure of outside business activities
- have policies in place to ensure all registered individuals disclose new outside business activities to the OSC in accordance with NI 33-109, and
  - refer to <u>CSA Notice 31-326 Outside Business Activities</u> for additional guidance on a registrant's obligation to disclose all outside business activities.

## Working capital and insurance requirements

We continue to identify EMDs with inadequate working capital and insurance coverage. These deficiencies are discussed in section 5.1E of this report.



#### C. New and proposed rules impacting exempt market dealers

#### EMD client account statements

EMDs are required by section 14.14 of NI 31-103 to deliver client account statements at least quarterly. EMDs may also be required to deliver a monthly account statement if a transaction is made for the client during the month. Account statements have two main components:

- transactional information relating to transactions made for the client during the period, and
- account balance information relating to cash and securities "in the account" of a client at the end of the period.

The current regulatory requirements do not specify what securities are considered to be "in the account" of a client for EMDs. So it may be difficult for EMDs to provide clients with account balance information without specific guidance regarding which securities are considered to be "in the account". To address this, we are working on developing proposals for further requirements or guidance on the content of account statements. Until this is completed, we do not expect EMDs to deliver end of the month account statements or include account balance information in quarterly statements for securities of clients that are not held or controlled by the firm. However, we do expect EMDs to deliver quarterly account statements containing transactional information for any transactions effected for clients, and account balance information for all cash and securities of clients that the firm holds or controls.

For EMDs that are also registered in another dealer category or as an adviser, our expectation is that they will provide all of their clients with account statements that are consistent with their practices under their other category of registration. Similarly, an EMD that is also registered in a category that requires membership in an SRO must comply with the applicable SRO's rules.

For more information, see <u>CSA Staff Notice 31-324 Exempt market dealers and account</u> <u>statement requirements in NI 31-103</u>, which we published in June, 2011.


#### Accredited investor exemption

Some EMDs that sell prospectus-exempt securities are improperly using the accredited investor exemption. For details, see *Use of accredited investor exemption* in section 5.1D of this report.

#### Direct electronic access (DEA)

Under Proposed NI 23-103, EMDs are precluded from using DEA. The CSA's position is that a dealer that wants to use DEA should be an IIROC member and subject to the Universal Market Integrity Rules. For more information, see *Direct electronic access* in section 5.2E of this report.





# 6. Additional resources



# 6. Additional resources

This section discusses how registrants can get more information about their obligations.

The CRR Branch works to foster a culture of compliance through outreach and other initiatives. We try to assist registrants in meeting their regulatory requirements in a number of ways.

We encourage registrants to visit the OSC's web site at <u>www.osc.gov.on.ca</u> for more information regarding their obligations. The "Information for Dealers, Advisers and Investment Fund Managers" section provides firms and individuals with detailed information about the registration process and their ongoing obligations under the new regime. It also includes information about compliance reviews and suggested practices, and provides quick links to forms and rules.

Registrants may also contact us. Please see the Appendix to this report for the CRR Branch's contact information. The CRR Branch's portfolio manager, investment fund manager and dealer teams focus on registration, oversight, policy changes, and exemption applications for their respective registration categories. The Registrant Conduct and Risk Analysis team supports the other teams in cases of potential registrant misconduct, and reviews registrant submissions regarding financial reporting, such as audited annual financial statements and calculations of excess working capital. They also lead projects to improve the CRR Branch's operations.

The CRR Branch also plans to host a half-day information session for registrants later this fiscal year. At this session, we intend to provide updates on the new regime for registrants, along with hot topics, compliance guidance and practice tips, and a question and answer period.



# **Contact Information for Registrants**

# **Compliance and Registrant Regulation Branch**

### **Directors**

Name	Title	Email
Susan Silma	Director	ssilma@osc.gov.on.ca
Erez Blumberger	Deputy Director	eblumberger@osc.gov.on.ca
Marrianne Bridge	Deputy Director	mbridge@osc.gov.on.ca

### Portfolio Manager Team

Name	Title	Email
Elizabeth King	Manager	eking@osc.gov.on.ca
Chris Jepson	Senior Legal Counsel	cjepson@osc.gov.on.ca
Leigh-Ann Ronen	Legal Counsel	lronen@osc.gov.on.ca
Sam Aiello	Senior Accountant	saiello@osc.gov.on.ca
Trevor Walz	Senior Accountant	twalz@osc.gov.on.ca
Chris Caruso	Accountant	ccaruso@osc.gov.on.ca
Helen Kwan	Accountant	hkwan@osc.gov.on.ca
Susan Pawelek	Accountant	spawelek@osc.gov.on.ca
Dave Santiago	Accountant	dsantiago@osc.gov.on.ca
Allison McBain	Registration Supervisor	amcbain@osc.gov.on.ca
Kamaria Hoo-Alvarado	Corporate Registration Officer	khooalvarado@osc.gov.on.ca
Cynthia Huerto	Corporate Registration Officer	chuerto@osc.gov.on.ca
Pamela Woodall	Corporate Registration Officer	pwoodall@osc.gov.on.ca
Marsha Hylton	Individual Registration Officer	mhylton@osc.gov.on.ca
Rebecca Stefanec	Individual Registration Officer	rstefanec@osc.gov.on.ca

For general questions and complaints, please contact the OSC's Inquiries and Contact Centre at inquiries@osc.gov.on.ca



OSC

# **Investment Fund Manager Team**

Name	Title	Telephone Number
Felicia Tedesco	Manager	ftedesco@osc.gov.on.ca
Robert Kohl	Senior Legal Counsel	rkhol@osc.gov.on.ca
Maye Mouftah	Senior Legal Counsel	mmouftah@osc.gov.on.ca
Jeff Scanlon	Legal Counsel	jscanlon@osc.gov.on.ca
Noulla Antoniou	Senior Accountant	nantoniou@osc.gov.on.ca
Jessica Leung	Senior Accountant	jleung@osc.gov.on.ca
Estella Tong	Senior Accountant	etong@osc.gov.on.ca
Teresa D'Amata	Accountant	tdamata@osc.gov.on.ca
Dena Di Bacco	Accountant	ddibacco@osc.gov.on.ca
Merzana Martinakis	Accountant	mmartinakis@osc.gov.on.ca
Oriole Burton	Registration Supervisor	oburton@osc.gov.on.ca
Feryal Khorasanee	Corporate Registration Officer	fkhorasanee@osc.gov.on.ca
Kipson Noronha	Corporate Registration Officer	knoronha@osc.gov.on.ca
Rachel Palozzi	Corporate Registration Officer	rpalozzi@osc.gov.on.ca
Maria Aluning	Individual Registration Officer	maluning@osc.gov.on.ca
Dianna Cober	Individual Registration Officer	dcober@osc.gov.on.ca
Toni Sargent	Individual Registration Officer	tsargent@osc.gov.on.ca

For general questions and complaints, please contact the OSC's Inquiries and Contact Centre at inquiries@osc.gov.on.ca



O N T A R I O SECURITIES COMMISSION

# **Dealer Team**

Name	Title	Telephone Number
Pat Chaukos	Manager	pchaukos@osc.gov.on.ca
Sandra Blake	Senior Legal Counsel	sblake@osc.gov.on.ca
Mandi Epstein	Senior Legal Counsel	mepstein@osc.gov.on.ca
Yan Kiu Chan	Legal Counsel	ychan@osc.gov.on.ca
Karen Danielson	Legal Counsel	kdanielson@osc.gov.on.ca
Lina Creta	Senior Accountant	lcreta@osc.gov.on.ca
Carlin Fung	Senior Accountant	cfung@osc.gov.on.ca
Maria Carelli	Accountant	mcarelli@osc.gov.on.ca
Anita Chung	Accountant	achung@osc.gov.on.ca
Karin Hui	Accountant	khui@osc.gov.on.ca
Stratis Kourous	Accountant	skourous@osc.gov.on.ca
Andrew Rhee	Accountant	arhee@osc.gov.on.ca
Georgia Striftobola	Accountant	gstriftobola@osc.gov.on.ca
Donna Leitch	Senior Registration Supervisor	dleitch@osc.gov.on.ca
Dan Kelley	Corporate Registration Officer	dkelley@osc.gov.on.ca
Anne Lee	Corporate Registration Officer	alee@osc.gov.on.ca
Christy Yip	Corporate Registration Officer	cyip@osc.gov.on.ca
Edgar Serrano	Individual Registration Officer	eserrano@osc.gov.on.ca

For general questions and complaints, please contact the OSC's Inquiries and Contact Centre at inquiries@osc.gov.on.ca



OSC

Name	Title	Telephone Number
George Gunn	Manager	ggunn@osc.gov.on.ca
Michael Denyszyn	Senior Legal Counsel	mdenyszyn@osc.gov.on.ca
Kelly Everest	Senior Forensic Accountant	keverest@osc.gov.on.ca
Mark Skuce	Legal Counsel	mskuce@osc.gov.on.ca
Helen Walsh	Lead Risk Analyst	hwalsh@osc.gov.on.ca
Rita Lo	Registration Research Officer	rlo@osc.gov.on.ca
(vacant)	Senior Financial Analyst	n/a
Isabelita Chichioco	Financial Analyst	ichichioco@osc.gov.on.ca
Wayne Choi	Business Analyst	wchoi@osc.gov.on.ca
Clara Ming	Registration Data Analyst	cming@osc.gov.on.ca

# **Registrant Conduct and Risk Analysis Team**

For general questions and complaints, please contact the OSC Inquiries and Contact Centre at inquiries@osc.gov.on.ca







#### If you have questions or comments about this report, please contact:

Trevor Walz Senior Accountant Compliance and Registrant Regulation E-mail: twalz@osc.gov.on.ca Phone: (416) 593-3670 Dave Santiago Accountant Compliance and Registrant Regulation E-mail: dsantiago@osc.gov.on.ca Phone: (416) 593-8284

For general questions and complaints, please contact the OSC Inquiries and Contact Centre:Phone: (416) 593-8314 (Toronto area)/ 1-877-785-1555 (toll-free)/ 1-866-827-1295 (TTY)E-mail: inquiries@osc.gov.on.caFax: (416) 593-8122

September 23, 2011





O N T A R I O SECURITIES COMMISSION 1.1.3 Alexander Christ Doulis et al. – Notice of Correction

#### NOTICE OF CORRECTION

IN THE MATTER OF THE SECURITIES ACT, R.S.O. 1990, c. S.5, AS AMENDED

#### AND

#### IN THE MATTER OF ALEXANDER CHRIST DOULIS (aka ALEXANDER CHRISTOS DOULIS, aka ALEXANDROS CHRISTODOULIDIS) and LIBERTY CONSULTING LTD.

(2011), 34 O.S.C.B. 9594. On page 9594, the final recital of the Order reads:

**AND WHEREAS**, having considered the evidence given and the submissions made at the Hearing, for the reasons issued on September 6, 2011, it is the opinion of the Commission that it is in the public interest to issue the Temporary Order requested by Staff;

This should read instead:

AND WHEREAS, having considered the evidence given and the submissions made at the Hearing, for the reasons issued on September 9, 2011, it is the opinion of the Commission that it is in the public interest to issue the Temporary Order requested by Staff;

- 1.2 Notices of Hearing
- 1.2.1 Zungui Haixi Corporation ss. 127(7), 127(8)

IN THE MATTER OF THE SECURITIES ACT, R.S.O. 1990, c. S.5, AS AMENDED

#### AND

#### IN THE MATTER OF ZUNGUI HAIXI CORPORATION

#### NOTICE OF HEARING (Subsections 127(7) and 127(8))

**WHEREAS** on September 16, 2011, the Ontario Securities Commission (the "Commission") issued a temporary order pursuant to subsections 127(1) and 127(5) of the *Securities Act*, R.S.O. 1990, c. S.5, as amended (the "Act") that all trading in the securities of Zungui Haixi Corporation ("Zungui") cease (the "Temporary Order");

**TAKE NOTICE THAT** the Commission will hold a hearing (the "Hearing") pursuant to subsections 127(7) and (8) of the Act at the offices of the Commission at 20 Queen Street West, 17th Floor Hearing Room on September 28, 2011 at 11:00 a.m. or as soon thereafter as the Hearing can be held:

**TO CONSIDER**: whether, in the opinion of the Commission, it is in the public interest for the Commission:

- to extend the Temporary Order, pursuant to subsections 127(7) and (8) of the Act, until November 10, 2011, or until such further time as is ordered by the Commission; and
- (ii) to make such further orders as the Commission considers appropriate.

**BY REASON OF** the recitals set out in the Temporary Order and such allegations and evidence as counsel may advise and the Commission may permit;

**AND TAKE FURTHER NOTICE** that any party to the proceeding may be represented by counsel at the Hearing;

**AND TAKE FURTHER NOTICE** that upon failure of any party to attend at the time and place aforesaid, the Hearing may proceed in the absence of that party and such party is not entitled to further notice of the proceeding.

DATED at Toronto this 19th day of September, 2011

"Josée Turcotte"

per: John Stevenson Secretary to the Commission

#### 1.3 News Releases

1.3.1 Saverio Manzo Settles with the Ontario Securities Commission

FOR IMMEDIATE RELEASE September 14, 2011

#### SAVERIO MANZO SETTLES WITH THE ONTARIO SECURITIES COMMISSION

**TORONTO** – The Ontario Securities Commission today approved a settlement agreement reached between Staff and Saverio Manzo, who admitted to conduct contrary to the public interest relating to his trading in shares of Covalon Technologies Ltd. ("Covalon"). This was the second order made in the Covalon matter, following the order made September 2, 2011 in the matter of Anthony lanno.

Saverio Manzo admitted that, in the period between January 2007 and April 2008, he purchased approximately 935,000 Covalon shares. He admitted that, in the period between November 2007 and April 2008, he engaged in trading in which he intended to raise or maintain the price of Covalon shares. A significant portion of his trades during this period created an uptick in the price of Covalon shares, and a significant portion of his trades occurred within 15 minutes of the close of the trading day.

Under the settlement agreement, Saverio Manzo is banned from trading securities (subject to certain exceptions) for a period of four years. He is also banned from acting as an officer or director of a public company, as a registrant, or as a promoter for a period of four years. Saverio Manzo has agreed to make a payment of \$25,000 towards the Commission's costs of the investigation in this matter, and a further voluntary payment of \$25,000.

"This settlement marks the end of the proceedings related to trading by Mr. Ianno and Mr. Manzo in Covalon – trading in which they each acknowledged they raised or maintained the price of Covalon," said Tom Atkinson, Director of Enforcement at the Ontario Securities Commission. "The sanctions include lengthy bans for each of Mr. Ianno and Mr. Manzo from participation in Ontario capital markets and these sanctions are commensurate with our mandate to be forward looking in the protection of our markets".

A copy of the Settlement Agreement and Order of the Commission in this matter are available on the OSC website at www.osc.gov.on.ca.

The mandate of the OSC is to provide protection to investors from unfair, improper or fraudulent practices and to foster fair and efficient capital markets and confidence in capital markets. Investors are urged to check the registration of any person or company offering an investment opportunity and to review the OSC's investor materials available at www.osc.gov.on.ca.

### For media inquiries:

media\_inquiries@osc.gov.on.ca

Wendy Dey Director, Communications & Public Affairs 416-593-8120

Carolyn Shaw-Rimmington Manager, Public Affairs 416-593-2361

Dylan Rae Media Relations Specialist 416-595-8934

#### For investor inquiries:

#### 1.4 Notices from the Office of the Secretary

#### 1.4.1 Bernard Boily

FOR IMMEDIATE RELEASE September 14, 2011

#### IN THE MATTER OF THE SECURITIES ACT, R.S.O. 1990, c. S.5, AS AMENDED

#### AND

#### IN THE MATTER OF BERNARD BOILY

**TORONTO** – The Commission issued an Order in the above named matter which provides that this matter is adjourned to a confidential pre-hearing conference to be held on November 10, 2011 at 10:00 a.m.; and the hearing on the merits shall commence on April 2, 2012 at 10:00 a.m. at the offices of the Commission, 20 Queen Street West, 17th Floor, Toronto, Ontario and shall continue on the following dates: April 3, 4, 5, 9, 11, 12, 13, 16, 17, 18, 19, 20, 23, 25, 26 and 27, 2012.

A copy of the Order dated September 13, 2011 is available at **www.osc.gov.on.ca**.

OFFICE OF THE SECRETARY JOHN P. STEVENSON SECRETARY

For media inquiries: media\_inquiries@osc.gov.on.ca

Wendy Dey Director, Communications & Public Affairs 416-593-8120

Carolyn Shaw-Rimmington Manager, Public Affairs 416-593-2361

Dylan Rae Media Relations Specialist 416-595-8934

For investor inquiries:

OSC Contact Centre 416-593-8314 1-877-785-1555 (Toll Free) 1.4.2 Anthony lanno and Saverio Manzo

FOR IMMEDIATE RELEASE September 14, 2011

IN THE MATTER OF THE SECURITIES ACT, R.S.O. 1990, c. S.5, AS AMENDED

AND

#### IN THE MATTER OF ANTHONY IANNO AND SAVERIO MANZO

#### AND

#### IN THE MATTER OF SETTLEMENT AGREEMENT BETWEEN STAFF OF THE ONTARIO SECURITIES COMMISSION AND SAVERIO MANZO

**TORONTO** – Following a hearing held today, the Commission issued an Order in the above named matter approving the Settlement Agreement reached between Staff of the Commission and Saverio Manzo.

A copy of the Order dated September 14, 2011 and Settlement Agreement dated September 14, 2011 are available at **www.osc.gov.on.ca**.

OFFICE OF THE SECRETARY JOHN P. STEVENSON SECRETARY

For media inquiries: media\_inquiries@osc.gov.on.ca

Wendy Dey Director, Communications & Public Affairs 416-593-8120

Carolyn Shaw-Rimmington Manager, Public Affairs 416-593-2361

Dylan Rae Media Relations Specialist 416-595-8934

For investor inquiries:

#### 1.4.3 Anthony lanno and Saverio Manzo

FOR IMMEDIATE RELEASE September 14, 2011

IN THE MATTER OF THE SECURITIES ACT, R.S.O. 1990, c. S.5, AS AMENDED

#### AND

#### IN THE MATTER OF ANTHONY IANNO AND SAVERIO MANZO

**TORONTO** – The Commission issued an Order vacating the hearing dates in the above named matter.

A copy of the Order dated September 14, 2011 is available at www.osc.gov.on.ca.

OFFICE OF THE SECRETARY JOHN P. STEVENSON SECRETARY

For media inquiries: media\_inquiries@osc.gov.on.ca

Wendy Dey Director, Communications & Public Affairs 416-593-8120

Carolyn Shaw-Rimmington Manager, Public Affairs 416-593-2361

Dylan Rae Media Relations Specialist 416-595-8934

For investor inquiries:

OSC Contact Centre 416-593-8314 1-877-785-1555 (Toll Free) 1.4.4 Ian Overton

FOR IMMEDIATE RELEASE September 15, 2011

IN THE MATTER OF THE SECURITIES ACT, R.S.O. 1990, c. S.5, AS AMENDED

#### AND

#### IN THE MATTER OF IAN OVERTON

**TORONTO** – The Commission issued an Order in the above named matter approving the Settlement Agreement reached between Staff of the Commission and Ian Overton.

A copy of the Order dated September 14, 2011 and Settlement Agreement dated September 8, 2011 are available at **www.osc.gov.on.ca**.

OFFICE OF THE SECRETARY JOHN P. STEVENSON SECRETARY

For media inquiries: media\_inquiries@osc.gov.on.ca

Wendy Dey Director, Communications & Public Affairs 416-593-8120

Carolyn Shaw-Rimmington Manager, Public Affairs 416-593-2361

Dylan Rae Media Relations Specialist 416-595-8934

For investor inquiries:

1.4.5 Canadian Derivatives Clearing Corporation and Sino-Forest Corporation et al.

FOR IMMEDIATE RELEASE September 15, 2011

IN THE MATTER OF THE SECURITIES ACT, R.S.O. 1990, c. S.5, AS AMENDED

AND

#### IN THE MATTER OF CANADIAN DERIVATIVES CLEARING CORPORATION

#### AND

#### IN THE MATTER OF SINO-FOREST CORPORATION, ALLEN CHAN, ALBERT IP, ALFRED C.T. HUNG, GEORGE HO AND SIMON YEUNG

**TORONTO** – The Commission issued an Order in the above named matter.

A copy of the Order (Section 144) dated September 15, 2011 is available at **www.osc.gov.on.ca**.

OFFICE OF THE SECRETARY JOHN P. STEVENSON SECRETARY

For media inquiries: media\_inquiries@osc.gov.on.ca

Wendy Dey Director, Communications & Public Affairs 416-593-8120

Carolyn Shaw-Rimmington Manager, Public Affairs 416-593-2361

Dylan Rae Media Relations Specialist 416-595-8934

For investor inquiries:

OSC Contact Centre 416-593-8314 1-877-785-1555 (Toll Free) 1.4.6 Richvale Resource Corporation et al.

FOR IMMEDIATE RELEASE September 16, 2011

IN THE MATTER OF THE SECURITIES ACT, R.S.O. 1990, c. S.5, AS AMENDED

#### AND

#### IN THE MATTER OF RICHVALE RESOURCE CORPORATION, MARVIN WINICK, HOWARD BLUMENFELD, JOHN COLONNA, PASQUALE SCHIAVONE, AND SHAFI KHAN

**TORONTO** – Staff of the Ontario Securities Commission filed an Amended Statement of Allegations dated September 13, 2011 with the Office of the Secretary in the above noted matter.

A copy of the Amended Statement of Allegations dated September 13, 2011 is available at **www.osc.gov.on.ca**.

OFFICE OF THE SECRETARY JOHN P. STEVENSON SECRETARY

For media inquiries: media\_inquiries@osc.gov.on.ca

Wendy Dey Director, Communications & Public Affairs 416-593-8120

Carolyn Shaw-Rimmington Manager, Public Affairs 416-593-2361

Dylan Rae Media Relations Specialist 416-595-8934

For investor inquiries:

#### IN THE MATTER OF THE SECURITIES ACT, R.S.O. 1990, c. S.5, AS AMENDED

#### AND

#### IN THE MATTER OF RICHVALE RESOURCE CORPORATION, MARVIN WINICK, HOWARD BLUMENFELD, JOHN COLONNA, PASQUALE SCHIAVONE, AND SHAFI KHAN

#### AMENDED STATEMENT OF ALLEGATIONS OF STAFF OF THE ONTARIO SECURITIES COMMISSION

Staff of the Ontario Securities Commission ("Staff") make the following allegations:

#### THE RESPONDENTS

- 1. Tess Security Services (2002) Inc. ("Tess") was incorporated in Ontario in July, 2002.
- 2. On August 8, 2008, the corporate name of Tess was changed to Richvale Resource Corporation ("Richvale").
- 3. The registered office address for Richvale was care of Marvin Winick ("Winick") at 14 Pico Crescent, Thornhill, Ontario. This is Winick's residential address.
- 4. Winick is a registered Director of Richvale.
- 5. Howard Blumenfeld is a registered Director of Richvale and the registered Secretary and Treasurer of Richvale. Blumenfeld is a resident of Ontario.
- 6. John Colonna ("Colonna") is a resident of Ontario and was a directing mind of Richvale.
- 7. Pasquale Schiavone ("Schiavone") is listed on the Richvale website and in Richvale promotional material as a Director and the President of Richvale. Schiavone is a resident of the Province of Quebec.
- 8. Shafi Khan ("Khan") is a resident of Ontario and was a salesperson of the Richvale securities.

#### II. BACKGROUND

#### Trading in Securities of Richvale

- 9. Staff allege that Richvale, Blumenfeld, Winick, Colonna, Schiavone and Khan (collectively the "Respondents") traded in securities of Richvale between and including August 8, 2008 and December 31, 2009 (the "Material Time").
- 10. During the Material Time, the Respondents traded and engaged or held themselves out as engaging

in the business of trading securities of Richvale from the Toronto area. Richvale never filed a prospectus or a preliminary prospectus with the Ontario Securities Commission (the "Commission") and Richvale has never been registered with the Commission.

- 11. Winick, Blumenfeld, Colonna, Schiavone and Khan were not registered with the Commission in any capacity during the Material Time.
- 12. Winick, Blumenfeld, Colonna and Schiavone were the directing minds of Richvale during the Material Time (the "Directing Minds").
- 13. During the Material Time, residents of several Canadian provinces received unsolicited phone calls from salespersons, agents and representatives of Richvale and were solicited to purchase shares of Richvale.
- 14. Khan was the principal salesperson of the Richvale securities.
- 15. The salespersons, agents and representatives of Richvale told potential investors that Richvale would be going public in the future. Potential investors were also told that Richvale owned certain properties in the Province of Quebec.
- 16. During the Material Time, approximately \$753,000 (the "Investor Funds") was received from approximately 27 individuals and companies (collectively the "Investors") that purchased shares of Richvale as a result of being solicited to do so by the salespersons, agents and representatives of Richvale. The Investors were resident in several Canadian provinces.
- 17. The Investors' funds (the "Investor Funds") were sent to bank accounts held by Richvale at the Royal Bank of Canada and the Bank of Nova Scotia (the "Richvale Bank Accounts"). The Richvale Bank Accounts were both located in Ontario.
- 18. The Respondents participated in acts, solicitations, conduct, or negotiations directly or indirectly in furtherance of the sale or disposition of securities for valuable consideration, in circumstances where there were no exemptions available to the Respondents under the Securities Act, R.S.O. 1990, c. S.5, as amended (the "Act").

#### Fraudulent Conduct

 During the Material Time, the Respondents and other employees, representatives or agents of Richvale provided information to the Investors that was false, inaccurate and misleading, including, but not limited to, the following:

- (a) That salespersons of Richvale were paid in Richvale shares and were not paid commissions;
- (b) The names used by the sales representatives of Richvale were not their true names;
- (c) That Richvale would be going public on a stock exchange in a matter of weeks;
- (d) That the net proceeds of the sale of Richvale securities would be used primarily for costs associated with the exploration of the properties owned by Richvale, for ongoing operations and to acquire other properties or entities;
- (e) Richvale claimed that they "build value by advancing our operations, building new projects and pursuing exploration opportunities";
- (f) That Richvale claimed to hold certain land claims during the Material Time when these land claims had expired; and
- Content on the Richvale website was (g) false or misleading to investors, including statements with respect to the compensation of Directors and/or Officers of Richvale and the business experience of the Directors and/or Officers of Richvale.
- 20. The false, inaccurate and misleading representations were made with the intention of effecting trades in Richvale securities.
- 21. The Richvale website listed the Richvale "Greater Toronto Area Satellite Office" being located at 8171 Yonge Street, Suite 11, Thornhill, Ontario. This address was a UPS Store mailbox.
- 22. Khan used the aliases "Dave Isaac" and "Sam Binder" when selling Richvale securities to members of the public. The directing minds of Richvale were aware that aliases were being used when Richvale securities were being sold to the public.
- 23. Some of the Investor Funds were used to make personal interest-free loans to friends of certain of the Directing Minds of Richvale. This was never disclosed to the Investors.
- 24. Between 30% to 50% of the Investor Funds were paid out as commissions to Khan for the sale of Richvale securities. This was never disclosed to the Investors.

- 25. Approximately 74% of the Investor Funds were paid out to Khan, Blumenfeld, Winick or removed from Richvale bank accounts in the form of cash.
- 26. Only 6% of the Investor Funds were used to renew land claims on certain properties in Quebec.
- 27. Richvale did not engage in any exploration on the properties for which it held land claims.
- 28. The Respondents and other employees, representatives or agents of Richvale engaged in a course of conduct relating to securities that they knew or reasonably ought to have known would result in a fraud on persons purchasing securities of Richvale.

#### III. Conduct Contrary to Ontario Securities Law and Contrary to the Public Interest

- 29. The specific allegations advanced by Staff are:
  - (a) During the Material Time, the Respondents engaged or participated in acts, practices or courses of conduct relating to securities of Richvale that the Respondents knew or reasonably ought to have known perpetrated a fraud on persons or companies, contrary to section 126.1(b) of the Act and contrary to the public interest;
  - (b) During the Material Time, the Respondents traded and engaged or held themselves out as engaging in the business of trading securities without being registered to trade in securities, contrary to the present section 25(1), contrary to the former section 25(1)(a) of the Act<sup>1</sup> and contrary to the public interest;
  - (c) During the Material Time, Richvale, Khan and representatives of Richvale made representations without the written permission of the Director, with the intention of effecting a trade in securities of Richvale, that such security would be listed on a stock exchange or quoted on any quotation and trade reporting system, contrary to section 38(3) of the Act and contrary to the public interest;
  - (d) During the Material Time, the Respondents traded in securities of Richvale when a preliminary prospectus and a prospectus had not been filed and receipts had not been issued for them by the Director, contrary to section 53(1) of

The present section 25(1) of the Act came into force during the Material Time, on September 28, 2009, and the former section 25(1)(a) was repealed.

the Act and contrary to the public interest;

- (e) During the Material Time, Winick, Blumenfeld, Colonna and Schiavone, being directors and/or officers of Richvale, did authorize, permit or acquiesce in the commission of the violations of sections 25, 38, 53 and 126.1 of the Act, as set out above, by Richvale or by the employees, agents or representatives of Richvale, contrary to section 129.2 of the Act and contrary to the public interest;
- 30. Staff reserve the right to make such other allegations as Staff may advise and the Commission may permit.

DATED at Toronto, September 13, 2011.

1.4.7 Normand Gauthier et al.

FOR IMMEDIATE RELEASE September 16, 2011

IN THE MATTER OF THE SECURITIES ACT, R.S.O. 1990, c. S.5, AS AMENDED

AND

#### IN THE MATTER OF NORMAND GAUTHIER, GENTREE ASSET MANAGEMENT INC., R.E.A.L. GROUP FUND III (CANADA) LP, AND CANPRO INCOME FUND I, LP

**TORONTO** – The Commission issued an Order in the above named matter which provides that, pursuant to section 127 of the Act, 1) the Temporary Order shall remain in effect until such further order of the Commission; and 2) the hearing is adjourned to September 26, 2011 at 10:00 a.m. or to such other date or time as may be agreed to by the parties and arranged through the Office of the Secretary for a hearing or for such other purposes as may be requested.

A copy of the Order dated September 15, 2011 is available at **www.osc.gov.on.ca**.

OFFICE OF THE SECRETARY JOHN P. STEVENSON SECRETARY

For media inquiries: media\_inquiries@osc.gov.on.ca

Wendy Dey Director, Communications & Public Affairs 416-593-8120

Carolyn Shaw-Rimmington Manager, Public Affairs 416-593-2361

Dylan Rae Media Relations Specialist 416-595-8934

For investor inquiries:

1.4.8 Zungui Haixi Corporation

FOR IMMEDIATE RELEASE September 16, 2011

IN THE MATTER OF THE SECURITIES ACT, R.S.O. 1990, c. S.5, AS AMENDED

#### AND

#### IN THE MATTER OF ZUNGUI HAIXI CORPORATION

**TORONTO** – The Commission issued a Temporary Order in the above named matter.

A copy of the Temporary Order dated September 16, 2011 is available at **www.osc.gov.on.ca**.

OFFICE OF THE SECRETARY JOHN P. STEVENSON SECRETARY

For media inquiries: media\_inquiries@osc.gov.on.ca

Wendy Dey Director, Communications & Public Affairs 416-593-8120

Carolyn Shaw-Rimmington Manager, Public Affairs 416-593-2361

Dylan Rae Media Relations Specialist 416-595-8934

For investor inquiries:

OSC Contact Centre 416-593-8314 1-877-785-1555 (Toll Free) 1.4.9 Maitland Capital Ltd. et al.

FOR IMMEDIATE RELEASE September 19, 2011

IN THE MATTER OF THE SECURITIES ACT, R.S.O. 1990, c. S.5, AS AMENDED

AND

IN THE MATTER OF MAITLAND CAPITAL LTD., ALLEN GROSSMAN, HANOCH ULFAN, LEONARD WADDINGHAM, RON GARNER, GORD VALDE, MARIANNE HYACINTHE, DIANNA CASSIDY, RON CATONE, STEVEN LANYS, ROGER MCKENZIE, TOM MEZINSKI, WILLIAM ROUSE AND JASON SNOW

**TORONTO** – The Commission issued an order in the above named matter which provides that the hearing in respect of Steven Lanys, William Rouse and Tom Mezinski shall commence on February 15 and continue on February 16 and 17, 2012; and the title of proceeding be amended to change "Diana Cassidy" to "Dianna Cassidy".

A copy of the Order dated September 2, 2011 is available at **www.osc.gov.on.ca**.

OFFICE OF THE SECRETARY JOHN P. STEVENSON SECRETARY

For media inquiries: media\_inquiries@osc.gov.on.ca

Wendy Dey Director, Communications & Public Affairs 416-593-8120

Carolyn Shaw-Rimmington Manager, Public Affairs 416-593-2361

Dylan Rae Media Relations Specialist 416-595-8934

For investor inquiries:

1.4.10 Peter Beck et al.

FOR IMMEDIATE RELEASE September 20, 2011

IN THE MATTER OF THE SECURITIES ACT, R.S.O. 1990, c. S.5, AS AMENDED

#### AND

#### IN THE MATTER OF PETER BECK, SWIFT TRADE INC. (continued as 7722656 Canada Inc.), BIREMIS, CORP., OPAL STONE FINANCIAL SERVICES S.A., BARKA CO. LIMITED, TRIEME CORPORATION and a limited partnership referred to as "ANGUILLA LP"

**TORONTO** – Following the hearing held on September 1, 2011, the Commission issued an Order in the above noted matter.

A copy of the Order dated September 1, 2011 is available at www.osc.gov.on.ca.

OFFICE OF THE SECRETARY JOHN P. STEVENSON SECRETARY

For media inquiries: media\_inquiries@osc.gov.on.ca

Wendy Dey Director, Communications & Public Affairs 416-593-8120

Carolyn Shaw-Rimmington Manager, Public Affairs 416-593-2361

Dylan Rae Media Relations Specialist 416-595-8934

For investor inquiries:

OSC Contact Centre 416-593-8314 1-877-785-1555 (Toll Free) 1.4.11 Sextant Capital Management Inc. et al.

FOR IMMEDIATE RELEASE September 20, 2011

IN THE MATTER OF THE SECURITIES ACT, R.S.O. 1990, c. S.5, AS AMENDED

#### AND

#### IN THE MATTER OF SEXTANT CAPITAL MANAGEMENT INC., SEXTANT CAPITAL GP INC., OTTO SPORK, KONSTANTINOS EKONOMIDIS, ROBERT LEVACK AND NATALIE SPORK

**TORONTO** – Following the release of the Reasons and Decision dated May 17, 2011 on the hearing on the merits, a sanctions hearing was set down to be heard on September 22 and 23, 2011.

Take notice that the sanctions hearing is adjourned on consent to December 7, 2011 in the above named matter.

OFFICE OF THE SECRETARY JOHN P. STEVENSON SECRETARY

For media inquiries: media\_inquiries@osc.gov.on.ca

Wendy Dey Director, Communications & Public Affairs 416-593-8120

Carolyn Shaw-Rimmington Manager, Public Affairs 416-593-2361

Dylan Rae Media Relations Specialist 416-595-8934

For investor inquiries:

#### 1.4.12 Zungui Haixi Corporation

#### FOR IMMEDIATE RELEASE September 21, 2011

IN THE MATTER OF THE SECURITIES ACT, R.S.O. 1990, c. S.5, AS AMENDED

#### AND

#### IN THE MATTER OF ZUNGUI HAIXI CORPORATION

**TORONTO** – The Office of the Secretary issued a Notice of Hearing in the above named matter setting the matter down to be heard on September 28, 2011 at 11:00 a.m. to consider whether it is in the public interest for the Commission to extend the Temporary Order made as of September 16, 2011.

A copy of the Notice of Hearing dated September 19, 2011 is available at **www.osc.gov.on.ca**.

OFFICE OF THE SECRETARY JOHN P. STEVENSON SECRETARY

For media inquiries: media\_inquiries@osc.gov.on.ca

Wendy Dey Director, Communications & Public Affairs 416-593-8120

Carolyn Shaw-Rimmington Manager, Public Affairs 416-593-2361

Dylan Rae Media Relations Specialist 416-595-8934

For investor inquiries:

This page intentionally left blank

### Chapter 2

# **Decisions, Orders and Rulings**

#### 2.1 Decisions

# 2.1.1 GrowthWorks Canadian Fund Ltd. and GrowthWorks Ltd.

#### Headnote

National Policy 11-203 Process for Exemptive Relief Applications in Multiple Jurisdictions – relief to permit dissident investment fund to solicit proxies by broadcast, speech or publication provided that the dissident complies with the applicable requirements of National Instrument 51-102 Continuous Disclosure Obligations – relief required in context of a proxy contest related to a proposed reorganization of certain mutual funds – relief limited to soliciting proxies to oppose transaction put forward by management.

#### Applicable Legislative Provisions

National Instrument 81-106 Investment Fund Continuous Disclosure, ss. 12.2(2)(b), 17.1.

July 15, 2011

IN THE MATTER OF THE SECURITIES LEGISLATION OF ONTARIO (the "Jurisdiction")

#### AND

#### IN THE MATTER OF THE PROCESS FOR EXEMPTIVE RELIEF APPLICATIONS IN MULTIPLE JURISDICTIONS

#### AND

#### IN THE MATTER OF GROWTHWORKS CANADIAN FUND LTD. AND GROWTHWORKS LTD. (the "Filers")

#### DECISION

#### Background

The securities regulatory authority or regulator in the Jurisdiction (the "**Principal Regulator**") has received an application from the Filers for a decision under the securities legislation of the Jurisdiction (the "**Legislation**") of the Principal Regulator for a decision (the "**Exemption Sought**") that pursuant to Part 17 of National Instrument 81-106 *Investment Fund Continuous Disclosure* ("**NI 81-106**") the Filers be exempted from the requirements of section 12.2(2)(b) of NI 81-106 with respect to the solicitation of proxies by the Filers in connection with

shareholder meetings, including any adjournment(s) or postponement(s) thereof, of The VenGrowth Investment Fund Inc. ("**VG I**"), The VenGrowth II Investment Fund Inc. ("**VG II**"), The VenGrowth III Investment Fund Inc. ("**VG III**"), The VenGrowth Traditional Industries Fund Inc. ("**VG III**"), and The VenGrowth Advanced Life Sciences Fund Inc. ("**VG ALS**" and, collectively with VG I, VG II, VG III and VG TI, the "**VenGrowth Funds**") to consider the Covington Proposal (as defined below).

Under the Process for Exemptive Relief Applications in Multiple Jurisdictions (for a passport application):

- (a) the Ontario Securities Commission is the Principal Regulator for this application, and
- (b) the Filer has provided notice that section 4.7(1) of Multilateral Instrument 11-102 Passport System ("MI 11-102") is intended to be relied upon in each of the Non-Principal Jurisdictions.

#### Interpretation

Terms defined in National Instrument 14-101 *Definitions* and MI 11-102 have the same meaning if used in this decision, unless otherwise defined.

#### Representations

This decision is based on the following facts represented by the Filers:

- GrowthWorks Canadian Fund Ltd. ("Canadian Fund") is a reporting issuer in each of the provinces and territories of Canada and is an investment fund for the purposes of Canadian securities laws. GrowthWorks Ltd. is not a reporting issuer in any province or territory of Canada. The head office of each of GrowthWorks Ltd. and the manager of Canadian Fund is located in Vancouver, British Columbia. The Filers are not in default of the securities legislation in any of those jurisdictions.
- 2. The VenGrowth Funds are labour-sponsored venture capital corporations ("LSVCCs"). VG I and VG II are corporations governed by the Business Corporations Act (British Columbia) (the "BCBCA"). VG III, VG TI and VG ALS are corporations governed by the Canada Business Corporations Act (the "CBCA"). The VenGrowth Funds are reporting issuers in the Principal Jurisdiction and some or all of the other provinces and territories of Canada and are investment funds for the purposes of Canadian securities laws. The head office of each of the managers of

the VenGrowth Funds is located in Toronto, Ontario.

- 3. VG III, VG TI and VG ALS each have three classes of shares: Class A shares held by the public, Class B shares held by the manager of the fund and Class C shares held by the fund sponsor. VG I and VG II have two classes of shares: Class A shares held by the public and Class B shares held by the manager of the fund. There are in aggregate over 130,000 Class A shareholders of the VenGrowth Funds ("Class A Shareholders").
- 4. On July 7, 2011, the VenGrowth Funds announced that they had entered into a definitive agreement with Covington Capital Fund II Inc. regarding a merger proposal (the "Covington Proposal") and have called shareholder meetings to be held on August 25, 2011 (the "August Meetings") to consider that proposal.
- 5. The Filers wish to communicate with the Class A Shareholders in advance of the August Meetings, including any adjournment(s) or postponement(s) thereof, to solicit proxies from Class A Shareholders voting against the Covington Proposal (the "Solicitations").
- 6. The Filers wish to conduct the Solicitations by public broadcast, speech or publication, but without sending a physical copy of a dissident's proxy circular and form of proxy to each of the Class A Shareholders.
- 7. If any Solicitation refers to an alternative proposal to be made by the Filers to the Class A Shareholders (an "Alternative Proposal") the Filers will produce an information circular or other document "Alternative Proposal (an Disclosure") that will be posted to the Filers' website and filed on SEDAR and which will provide full disclosure of all material terms of the Alternative Proposal and prominently and clearly describe all known risks to such Alternative Proposal not being completed and any material all conditions to its completion.
- Any Solicitation which refers to an Alternative Proposal will indicate that the Alternative Proposal is subject to risks and conditions to its completion and will disclose that the Alternative Proposal Disclosure is available on the Filers' website and on SEDAR.
- 9. Section 12.2(2)(b) of NI 81-106 provides that no person shall solicit proxies from registered holders of an investment fund that is a reporting issuer unless a dissident's proxy circular and form of proxy are provided to each holder whose proxy is solicited (the "Circular Requirement"). Section 12.3 of NI 81-106 provides exemptions from the Circular Requirement for solicitations only in

respect of securities of which the person making the solicitation is the beneficial owner (the "**Beneficial Owner Exemption**") and solicitations where the total number of securityholders whose proxies are solicited is not more than 15 (the "15 Securityholder Exemption").

- 10. The BCBCA does not contain any restrictions on the solicitation of proxies in respect of reporting issuers. Section 150(1)(b) of the CBCA contains the Circular Requirement and Section 150(1.1) of the CBCA contains the 15 Securityholder Exemption. In 2001, the CBCA restrictions on proxy solicitation were further relaxed, pursuant to Section 150(1.2), to permit a person other than management of a corporation to solicit proxies without preparing and sending an information circular to shareholders if the solicitation is conveyed by public broadcast, speech or publication that includes certain prescribed information (the "CBCA Broadcast Exemption").
- 11. Prior to 2008, Sections 9.1 and 9.2 of National Instrument 51-102 Continuous Disclosure Obligations ("NI 51-102"), which applies to all reporting issuers other than investment funds, contained the same proxy solicitation regime as Sections 12.2 and 12.3 of NI 81-106, including the Circular Requirement, the Beneficial Owner Exemption and the 15 Securityholder Exemption. In July 2008, Section 9.2 of NI 51-102 was amended by adding subsections (4), (5) and (6), which provided for an exemption similar to the CBCA Broadcast Exemption, subject to certain additional disclosure requirements where the solicitation was in connection with a proposed significant acquisition or restructuring transaction or where the soliciting person is nominating or proposing to nominate a person for election as a director of the corporation (the "Enhanced Broadcast Exemption").
- 12. The Enhanced Broadcast Exemption was not added to NI 81-106; however, Part 17 of NI 81-106 provides that the Principal Regulator may make an order on any terms it considers appropriate exempting GrowthWorks from the application of any part of NI 81-106, including the Circular Requirement.
- 13. The Filers would be entitled to rely on the Enhanced Broadcast Exemption but for the fact that the VenGrowth Funds are investment funds.

#### Decision

The Principal Regulator is satisfied that the decision meets the test set out in the Legislation for the Principal Regulator to make the decision.

The decision of the principal regulator under the Legislation is that the Exemption Sought is granted provided that:

- (a) the Solicitations are made to the Class A Shareholders by broadcast, speech or publication and the Filers comply with the requirements of subsections 9.2(4), 9.2(5) and 9.2(6) of NI 51-102 as if those subsections applied to proxy solicitations in respect of the VenGrowth Funds; and
- (b) a copy of this order is provided to the VenGrowth Funds.

"Darren McKall" Manager, Investment Funds Branch Ontario Securities Commission

#### 2.1.2 Royal Canadian Mint

#### Headnote

NP 11-203 – Relief from Continuous disclosure and insider reporting requirements - Filer is a Canadian crown corporation - Filer issuing exchange traded receipts which constitute direct unconditional obligations of the Filer and Her Majesty in right of Canada - The receipts are listed for trading on the Toronto Stock Exchange - Filer will provide an Information Statement at time of distribution and maintain additional information on a website - The Securities Act, R.S.O. 1990, c. S.5 - National Instrument 51-102 Continuous Disclosure Obligations - Multilateral Instrument 52-109 - Certification of Disclosure in Issuers' Annual and Interim Filings - National Instrument 52-108 -Auditor Oversight - Multilateral Instrument 52-110 - Audit Committees - National Instrument 58-101 - Disclosure of Corporate Governance Practices - National Instrument 13-101 - System for Electronic Document Analysis and Retrieval - National Instrument 55-102 System for Electronic Disclosure by Insiders - OSC Rule 13-502 -Fees.

#### **Applicable Legislative Provisions**

Securities Act, R.S.O. 1990, c. S5, s. 74.

National Instrument 51-102 Continuous Disclosure Obligations, s. 13.1.

National Instrument 52-108 Auditor Oversight, Part 2.

Multilateral Instrument 52-109 Certification of Disclosure in Issuers' Annual and Interim Filings, s. 4.5.

Multilateral Instrument 52-110 Audit Committees, s. 8.

National Instrument 58-101 Disclosure of Corporate Governance Practices, Part 2.

National Instrument 13-101 System for Electronic Document Analysis and Retrieval, s. 7.1.

National Instrument 55-102 System for Electronic Disclosure by Insiders, s. 6.1.

OSC Rule 13-502 Fees, s. 2.2.

#### August 30, 2011

#### IN THE MATTER OF THE SECURITIES LEGISLATION OF ONTARIO (THE "PRINCIPAL JURISDICTION")

AND

#### IN THE MATTER OF THE PROCESS FOR EXEMPTIVE RELIEF APPLICATIONS IN MULTIPLE JURISDICTIONS

#### AND

IN THE MATTER OF THE ROYAL CANADIAN MINT (THE "FILER")

#### DECISION

#### Background

The securities regulatory authority or regulator in the Principal Jurisdiction (the "**Principal Regulator**") has received an application from the Filer for a decision under the securities legislation of the Principal Jurisdiction (the "**Principal Legislation**") of the Principal Regulator for the following relief (the "**Requested Relief**"):

- (a) pursuant to section 74(1) of the Securities Act (Ontario) (the "Act"), and the equivalent provisions of the securities legislation of each of British Columbia, Alberta, Saskatchewan, Manitoba, Ontario, Québec, New Brunswick, Nova Scotia, Prince Edward Island, Newfoundland and Labrador, the Yukon, Northwest Territories and (collectively, the "Non-Principal Nunavut Jurisdictions"), that the prospectus requirements in section 53(1) of the Act, and the equivalent provisions of the securities legislation of each of the Non-Principal Jurisdictions (collectively, the "Prospectus Requirements"), shall not apply to the Filer in respect of the distribution by the Filer of receipts as described below ("Receipts"), including Receipts issuable on the exercise of the right to purchase additional Receipts, to purchasers ("Purchasers");
- (b) pursuant to section 13.1 of National Instrument 51-102 – Continuous Disclosure Obligations ("NI 51-102"), that the requirements of NI 51-102 (the "Continuous Disclosure Requirements") shall not apply to the Filer;
- (c) pursuant to section 4.1 of National Instrument 52-108 – Auditor Oversight ("NI 52-108"), that the requirements of NI 52-108 (the "Auditor Oversight Requirements") shall not apply to the Filer;
- (d) pursuant to section 8.6 of National Instrument 52-109 – Certification of Disclosure in Issuers' Annual and Interim Filings ("NI 52-109"), that the requirements of NI 52-109 (the "Certification Requirements") shall not apply to the Filer;
- (e) pursuant to section 8.1 of National Instrument 52-110 – Audit Committees ("NI 52-110"), that the requirements of NI 52-110 (the "Audit Committee Requirements") shall not apply to the Filer;
- (f) pursuant to section 3.1 of National Instrument 58-101 – Disclosure of Corporate Governance Practices ("NI 58-101"), that the requirements of Part 2 of NI 58-101 (the "Corporate Governance Disclosure Requirements") shall not apply to the Filer;
- (g) pursuant to section 7.1 of National Instrument 13-101 – System for Electronic Document Analysis and Retrieval (SEDAR) ("NI 13-101"), that the requirements of NI 13-101 (the "SEDAR Requirements") shall not apply to the Filer; and

 (h) pursuant to section 6.1 of National Instrument 55-102 – System for Electronic Disclosure by Insiders (SEDI) ("NI 55-102"), that sections 2.3 and 2.4 of NI 55-102 (the "SEDI Requirements") shall not apply to the Filer.

Under the Process for Exemptive Relief Applications in Multiple Jurisdictions (for a passport application):

- (a) the Ontario Securities Commission is the Principal Regulator for this application; and
- (b) the Filer has provided notice that section 4.7(1) of Multilateral Instrument 11-102 Passport System ("MI 11-102") is intended to be relied upon in each of the Non-Principal Jurisdictions.

#### Interpretation

Terms defined in National Instrument 14-101 *Definitions* and MI 11-102 have the same meaning if used in this decision, unless otherwise defined.

#### Representations

This decision is based on the following facts represented by the Filer:

- 1. The Filer is a Canadian Crown corporation pursuant to the *Royal Canadian Mint Act* (Canada) (the "**Mint Act**").
- 2. The head office of the Filer is in Ottawa, Ontario.
- 3. The Filer produces circulation, numismatic (or collectable) and bullion coins for the domestic and international markets. In addition to being responsible for the minting and distribution of Canada's circulation coins, the Filer operates other businesses on a commercial basis, including secure-storage, full-service gold and silver refineries, and services such as assaying.
- 4. The Filer is not currently a reporting issuer in any of the provinces or territories of Canada.
- 5. Under the Mint Act, all of the equity and voting shares of the Filer are held by the Minister of Finance (the "**Minister**"), in trust for Her Majesty in right of Canada. The Mint Act does not permit the Filer to issue shares in its own capital to the public or to issue debt obligations that would result in the Filer having total outstanding borrowed money exceeding \$75 million.
- 6. The Filer's external auditor, the Auditor General of Canada, audits the consolidated financial statements of the Filer and reports thereon to the Minister.
- 7. The securities for which the Requested Relief is sought are Receipts to be issued by the Filer and

distributed to Purchasers, each Receipt representing an undivided beneficial interest in gold bullion to be held in the custody of the Filer (the **"Program"**).

- 8. Each Receipt will also entitle the holder thereof, on the date that is 12 months after the closing of the offering (the "**Purchase Date**"), to purchase one additional Receipt at a price based on the market price of the underlying gold bullion on the Purchase Date. If unexercised on the Purchase Date, the right to purchase an additional Receipt will expire immediately thereafter.
- 9. Pursuant to section 3(2) of the Mint Act, the objects of the Filer are "to mint coins in anticipation of profit and to carry out other related activities." In carrying out its objects, the Filer has the rights, powers and privileges and the capacity of a natural person.
- 10. The distribution of Receipts by the Filer is consistent with the powers and objects of the Filer. In compliance with its objects, the Filer will not engage in any activity, including any capital markets activity, unless it is related to its core business of minting coins.
- 11. The Filer will offer the Receipts to Purchasers in each of the provinces and territories of Canada through registered dealers and, possibly, in certain jurisdictions outside of Canada.
- 12. The Filer may, from time to time, issue additional Receipts under the Program.
- 13. Subject to obtaining the requisite listing approval, the Receipts will be listed and traded on the Toronto Stock Exchange (the **"TSX**").
- 14. The Receipts will be priced on the basis of the market price of gold bullion, therefore the value of a Receipt will be unrelated to changes in the business, operations or financial condition of the Filer or the Government of Canada.
- 15. The net proceeds of the offering of Receipts will be applied on behalf of the Purchasers to the purchase of gold bullion from third party suppliers for delivery to the Filer's storage facilities on the closing date of the offering.
- 16. The Filer will act as custodian of the gold bullion on behalf of the Purchasers and will hold the gold bullion on an unallocated basis in its facilities. Beneficial ownership of the gold bullion will at all times remain with the Purchasers.
- 17. The Receipts will be redeemable for gold bullion or cash at the election of the holder.
- 18. The Filer's obligations under the Receipts are to securely store the underlying gold bullion and, on

redemption or termination, to make available for physical delivery the applicable amount of gold bullion upon the request of a holder of a Receipt or to deliver the cash redemption amount. The Filer will at all times maintain in its storage facilities gold bullion in an amount that is equal to or exceeds the amount owned in aggregate by holders of the Receipts.

- 19. The Filer is for all purposes an agent of Her Majesty in right of Canada. The Receipts will constitute direct unconditional obligations of the Filer and as such will constitute direct unconditional obligations of Her Majesty in right of Canada. Accordingly, the Filer's obligations under the Receipts will be backed by the full faith and credit of the Government of Canada. If the Filer fails to deliver gold bullion or cash in connection with a redemption, or gold bullion at the termination of the Program, the holders of the Receipts would be able to enforce their rights against the Government of Canada.
- 20. The distribution of the Receipts by the Filer will be made pursuant to an information statement (the "Information Statement") that contains disclosure (the "Information Statement Disclosure") of:
  - (a) aspects of the Filer's business that relate to the Receipts, such as its gold bullion storage business;
  - (b) the use of the proceeds from the sale of Receipts;
  - (c) the terms of the Receipts (including the issue price);
  - (d) the plan of distribution of the Receipts;
  - the fact that the Receipts will be listed and traded on the TSX, subject to obtaining the requisite listing approval;
  - (f) the risks that relate to (i) the Program and the Receipts, (ii) the gold market, and (iii) the Filer;
  - (g) material contracts of the Filer insofar as they establish the terms of the Receipts or impose fees upon holders of Receipts;
  - (h) the nature of the gold market, including historical gold price performance;
  - (i) the manner in which notices will be given to holders of Receipts;
  - (j) information relating to the transfer agent and registrar;
  - (k) tax consequences to holders; and

- (I) all fees associated with the Receipts.
- 21. The Filer will maintain, by way of continuous disclosure (the "Program Website Disclosure"), a website for the Program on which it will post:
  - (a) the Information Statement;
  - (b) a daily calculation of the per Receipt entitlement to gold, calculated as approximately 1/100th of one fine troy ounce of gold on the date of issuance and reduced daily by a management, storage and custodial fee charged by the Filer;
  - (c) a daily calculation of the adjusted net asset value of the Receipts;
  - (d) the current trading price of the Receipts;
  - (e) the historical trading prices of the Receipts;
  - (f) the daily London pm fix gold price;
  - (g) the fees associated with the Receipts for the last three years (or period available) and any changes to such fees, for which there will be not less than 90 days' advance notice;
  - (h) material change reports, being reports of any change in the business, operations or capital of the Filer or, if known by the Filer, the Government of Canada, that would reasonably be expected to have a significant effect of the market price of value of the Receipts; and
  - (i) any document that it delivers to holders of Receipts.
- 22. Notice of any increase to the fees associated with the Receipts will also be delivered to the transfer agent and registrar for the Receipts on behalf of the holders of Receipts.

#### Decision

The Principal Regulator is satisfied that the decision meets the test set out in the Principal Legislation for the Principal Regulator to make the decision.

#### The Requested Relief

The decision of the Principal Regulator under the Principal Legislation is that the Requested Relief in respect of the Prospectus Requirements, the Continuous Disclosure Requirements, the Auditor Oversight Requirements, the Certification Requirements, the Audit Committee Requirements, the Corporate Governance Disclosure Requirements, the SEDAR Requirements and the SEDI

Requirements is granted, provided that the following conditions are satisfied:

- (a) the Filer continues to be a Crown corporation pursuant to the Mint Act;
- (b) the Filer provides each Purchaser with a copy of an Information Statement, prior to or at the time of an agreement of purchase and sale being entered into in respect of the Receipts, that includes the Information Statement Disclosure; and
- (c) the Filer maintains a website on which it posts the Program Website Disclosure.

"Kevin J. Kelly" Commissioner Ontario Securities Commission

"C. Wesley M. Scott" Commissioner Ontario Securities Commission

#### 2.1.3 Fidelity Investments Canada ULC

#### Headnote

National Policy 11-203 Process for Exemptive Relief Applications in Multiple Jurisdictions – Relief granted from multi-layering prohibition in paragraph 2.5(2)(b) of NI 81-102 to permit Fidelity managed mutual funds to invest in Fidelity managed underlying mutual funds which in turn obtain exposure to Fidelity managed reference funds through a forward agreement – Underlying fund and reference fund aim to provide exposure to a portfolio of fixed-income securities – Three-tier structure is transparent and intended to provide top mutual funds with exposure to fixed income on tax efficient basis – National Instrument 81-102 Mutual Funds.

#### Applicable Legislative Provisions

National Instrument 81-102 Mutual Funds, ss 2.5(2)(b), 19.1.

August 24, 2011

IN THE MATTER OF THE SECURITIES LEGISLATION OF ONTARIO (the Jurisdiction)

AND

#### IN THE MATTER OF THE PROCESS FOR EXEMPTIVE RELIEF APPLICATIONS IN MULTIPLE JURISDICTIONS

#### AND

IN THE MATTER OF FIDELITY INVESTMENTS CANADA ULC (the Filer)

#### AND

#### THE FUNDS (as defined below)

#### DECISION

#### Background

The principal regulator in the Jurisdiction has received an application from the Filer on behalf of the Funds for a decision under the securities legislation of the Jurisdiction of the principal regulator (the **Legislation**) exempting the Funds from the requirement of paragraph 2.5(2)(b) of National Instrument 81-102 *Mutual Funds* (**NI 81-102**) to permit each Fund to invest in securities of one or more **Underlying Funds** (defined below) (the **Exemption Sought**).

Under the Process for Exemptive Relief Applications in Multiple Jurisdictions:

- (a) the Ontario Securities Commission is the principal regulator for this application; and
- (b) the Filer has provided notice that Section 4.7 of Multilateral Instrument 11-102 – Passport System (MI 11-102) is intended to be relied upon in respect of the Exemption Sought in British Columbia, Alberta, Saskatchewan, Manitoba, Québec, New Brunswick, Prince Edward Island, Nova Scotia, Newfoundland and Labrador, Northwest Territories, Yukon and Nunavut (the Passport Jurisdictions).

#### Interpretation

Defined terms in the securities legislation of the Jurisdiction or the Passport Jurisdictions, National Instrument 14-101 – *Definitions* or NI 81-102 have the same meanings in this Decision, unless otherwise defined.

For purposes of this Decision:

**"Funds"** means Fidelity Monthly Income Class, Fidelity Balanced Income Private Pool, Fidelity Balanced Income Currency Neutral Private Pool, Fidelity Income Class Portfolio, Fidelity Balanced Class Portfolio, Fidelity Global Balanced Class Portfolio and any other mutual fund (other than the Underlying Funds and Reference Funds) that is, or in the future becomes, managed by Fidelity and which is permitted by its investment strategies to seek exposure to fixed income securities through investments in other mutual funds.

**"Underlying Funds"** means Fidelity Canadian Bond Capital Yield Fund, Fidelity American High Yield Capital Yield Fund and any other mutual fund that is, or in the future becomes, managed by Fidelity and which seeks to provide exposure to a portfolio of fixed income securities by investing primarily in a basket of equity securities issued by Canadian corporations and by entering into one or more specified derivatives (collectively, the **"Forward Agreement**") with one or more counterparties in order to obtain exposure to a Reference Fund.

**"Reference Fund"** means Fidelity Canadian Bond Fund, Fidelity American High Yield Fund and any other mutual fund that is, or in the future becomes, managed by Fidelity and that invests in a portfolio of fixed income securities.

#### Representations

This Decision is based on the following facts represented by the Filer:

<u>Filer</u>

1. The Filer, a corporation continued under the laws of Alberta and having its head office in Toronto, Ontario, acts as manager of each of the Funds, Underlying Funds and Reference Funds.

- 2. The Filer, or an affiliate, acts as portfolio manager to each of the Funds, Underlying Funds and Reference Funds.
- 3. The Filer is not in default of the Legislation or the securities legislation of any jurisdiction.

#### <u>Funds</u>

- 4. Each Fund is or will be:
  - (a) an open-end mutual fund established under the laws of Ontario or a class of shares of a corporation incorporated under the laws of the Province of Alberta;
  - (b) a reporting issuer under the securities laws of some or all of the provinces and territories of Canada;
  - (c) governed by the provisions of NI 81-102; and
  - (d) qualified for distribution in some or all provinces and territories of Canada under a simplified prospectus and annual information form prepared in accordance with National Instrument 81-101 *Mutual Fund Prospectus Disclosure* ("NI 81-101") and filed with and receipted by the securities regulators in the applicable jurisdictions.
- 5. Each Fund would like the ability to invest in securities of one or more Underlying Funds from time to time in order to obtain exposure to a portfolio of fixed income securities.
- 6. Each Fund will only invest in securities of an Underlying Fund if such investment is permitted by, and consistent with, the investment objectives of that Fund.
- 7. The Funds are not in default of the Legislation or the securities legislation of any jurisdiction.

#### Underlying Funds

- 8. Each Underlying Fund is or will be:
  - (a) an open-end mutual fund established under the laws of Ontario;
  - (b) a reporting issuer under the securities laws of some or all of the provinces and territories of Canada;
  - (c) governed by the provisions of NI 81-102; and
  - (d) qualified for distribution in some or all provinces and territories of Canada under a simplified prospectus and annual

information form prepared in accordance with NI 81-101.

- 9. The investment objective of each Underlying Fund is to provide exposure to a portfolio of fixed income securities.
- In seeking its investment objective, the Underlying Fund will obtain exposure to a Reference Fund by investing primarily in a basket of equity securities issued by Canadian corporations and by entering into one or more Forward Agreements with one or more counterparties.
- 11. The Filer expects that gains derived from the disposition of securities under the Forward Agreements will be treated as capital gains and will be distributed to securityholders, including the Funds, as capital gains for income tax purposes.
- 12. All aspects of the Forward Agreement will comply with the requirements of NI 81-102 relating to the use of specified derivatives by mutual funds.
- 13. The Underlying Funds are not in default of the Legislation or the securities legislation of any jurisdiction.

#### Reference Funds

- 14. Each Reference Fund is or will be:
  - (a) an open-end mutual fund established under the laws of Ontario;
  - (b) a reporting issuer under the securities laws of some or all of the provinces and territories of Canada;
  - (c) governed by the provisions of NI 81-102; and
  - (d) qualified for distribution in some or all provinces and territories of Canada under a simplified prospectus and annual information form prepared in accordance with NI 81-101.
- 15. Each Reference Fund invests in a portfolio of fixed income securities.
- 16. The Reference Funds are not in default of the Legislation or the securities legislation of any jurisdiction.

#### Three-Tier Fund Structure

17. Absent the Exemption Sought, each Fund will be prohibited from investing in securities of an Underlying Fund since, contrary to subsection 2.5(2)(b) of NI 81-102, more than 10% of the net assets of the Underlying Fund will be deemed by subsection 2.5(1)(b) of NI 81-102 to be invested in securities of another mutual fund.

- 18. It would be burdensome and expensive from an operational and portfolio management perspective for each Fund to obtain exposure to a Reference Fund through specified derivatives because it would require each Fund to negotiate its own set of specified derivative documentation with a counterparty and, on an on-going basis, administer the mechanics of each of its Forward Agreements (ie., buying separate baskets of equity securities, administering monthly rollovers, etc.).
- 19. It would be more efficient if exposure to a Reference Fund through specified derivatives occurs at the Underlying Fund level since only one set of documentation with a counterparty will be required. In this way, a Fund could alter its exposure to a Reference Fund by simply acquiring or redeeming securities of the Underlying Fund in the ordinary course rather than having to amend specified derivative documentation.
- 20. Investments by a Fund in securities of an Underlying Fund, and the exposure of that Underlying Fund to the performance of a Reference Fund, will only be made in accordance with the requirements of section 2.5 of NI 81-102 (except as otherwise permitted by the Exemption Sought). There will be no duplication of fees between each tier of the three-tier fund structure.

#### Decision

The principal regulator is satisfied that the Decision meets the test set out in the Legislation for the principal regulator to make the Decision.

The Decision of the principal regulator under the Legislation is that the Exemption Sought is granted provided that the proposed investments by the Funds in securities of the Underlying Funds are made in compliance with each provision of section 2.5 of NI 81-102, except for paragraph 2.5(2)(b).

"Vera Nunes" Manager, Investment Funds Branch Ontario Securities Commission

#### 2.1.4 RBC Global Asset Management Inc.

#### Headnote

National Policy 11-203 – Process for Exemptive Relief Applications in Multiple Jurisdictions – Relief granted from paragraph 4.2(1) of NI 81-102 to permit inter-fund trades between public mutual funds and pooled funds – inter-fund trades will comply with conditions in subsection 6.1(2) of NI 81-107 including IRC approval – relief contemplates both debt securities and mortgages – interfund trades in mortgages must comply with certain provisions of NP 29 and NI 81-102 – mortgages traded must be valued by an independent provider of mortgage valuation services – relief also subject to pricing and transparency conditions.

#### Applicable Legislative Provisions

National Instrument 31-103 Registration Requirements and Exemptions, ss. 4.2, 15.1. National Instrument 81-107 Independent Review Committee for Investment Funds, ss. 6.1(2), 6.1(4).

September 7, 2011

#### IN THE MATTER OF THE SECURITIES LEGISLATION OF ONTARIO (the Jurisdiction)

AND

#### IN THE MATTER OF THE PROCESS FOR EXEMPTIVE RELIEF APPLICATIONS IN MULTIPLE JURISDICTIONS

AND

#### IN THE MATTER OF RBC GLOBAL ASSET MANAGEMENT INC. (the Filer)

#### AND

# THE FUNDS (as defined below)

#### DECISION

#### Background

The principal regulator in the Jurisdiction has received an application from the Filer for a decision under the securities legislation of the Jurisdiction of the principal regulator (the **Legislation**) for relief from section 4.2 of National Instrument 81-102 *Mutual Funds* (the **NI 81-102 Self-Dealing Restrictions**) to permit the purchase or sale of debt securities and mortgages (each purchase or sale of securities, an **Inter-Fund Trade**) between Public Funds (as defined below) and Pooled Funds (as defined below) (the **Exemption Sought**).

Under the Process for Exemptive Relief Applications in Multiple Jurisdictions (for a passport application):

- (a) the Ontario Securities Commission is the principal regulator for this application; and
- (b) the Filer has provided notice that section 4.7(1) of Multilateral Instrument 11-102 Passport System (MI 11-102) is intended to be relied on in British Columbia, Alberta, Saskatchewan, Manitoba, Quebec, New Brunswick, Nova Scotia, Prince Edward Island, Newfoundland and Labrador, Northwest Territories, Nunavut and Yukon (the Non-Principal Jurisdictions).

#### Interpretation

Defined terms contained in National Instrument 14-101 *Definitions* and MI 11-102 have the same meaning in this decision unless they are defined in this decision.

#### Representations

This decision is based on the following facts represented by the Filer:

- 1. The Filer is registered under securities legislation in each of the Jurisdiction and the Non-Principal Jurisdictions in the categories of portfolio manager and exempt market dealer and under the *Securities Act* (Ontario) as an investment fund manager. The Filer is duly organized under the *Canada Business Corporations Act* and has its head office in Ontario.
- 2. The Filer or an affiliate of the Filer, is the manager and promoter of mutual funds that are either offered for sale pursuant to a simplified prospectus and annual information form filed in certain provinces and territories of Canada (**Public Funds**) or offered for sale on a private placement basis pursuant to prospectus exemptions under applicable securities legislation (**Pooled Funds** and together with the Public Funds, **Funds**), and the Filer or an affiliate of the Filer will be the manager and promoter of future Funds.
- 3. The Filer or an affiliate of the Filer is the portfolio manager of the existing Funds, and the Filer expects that the Filer or an affiliate of the Filer will be the portfolio manager of future Funds.
- 4. RBC Dexia Investor Services Trust is the trustee of certain of the existing Funds. The Filer is the trustee for all other existing Funds, and the Filer expects that either the Filer or RBC Dexia Investor Services Trust will be the trustee for all future Funds.
- 5. None of the Pooled Funds will be a reporting issuer. Securities of each of the Pooled Funds are or will be qualified for distribution pursuant to exemptions from the prospectus requirement. Each Pooled Fund may be an "associate" of the Filer or RBC Dexia Investor Services Trust as appropriate, in their capacity as trustee of a Fund.
- 6. The Filer or an affiliate of the Filer, as manager of a Public Fund, has established or will establish an independent review committee (IRC) for each of the Public Funds in accordance with the requirements of NI 81-107 Independent Review Committees for Investment Funds (NI 81-107). The mandate of each IRC includes or will include the review and approval of the transactions covered by the Exemption Sought.
- 7. An Inter-Fund Trade involving a Public Fund will be referred to the IRC of the Public Fund as contemplated by section 5.2(1) of NI 81-107. The IRC of the Public Fund will not approve such purchase or sale transaction unless it has made the determination set out in section 5.2(2) of NI 81-107.
- 8. The Filer or an affiliate of the Filer, as manager of a Pooled Fund, does not intend to establish a new IRC for the Pooled Funds. Instead, the mandate of the IRC of the Public Funds will be expanded to include the review and approval of Inter-Fund Trades on behalf of each Pooled Fund. In its review of Inter-Fund Trades on behalf of a Pooled Fund, the IRC will comply with the standard of care set out in section 3.9 of NI 81-107. The IRC will not approve an Inter-Fund Trade on behalf of a Pooled Fund unless the IRC has made the determination set out in section 5.2(2) of NI 81-107.
- 9. Inter-Fund Trades involving a Fund will be referred to the IRC under subsection 5.2(1) of NI 81-107 and the manager of such Fund will comply with section 5.4 of NI 81-107 in respect of any standing instructions the IRC provides in connection with the Inter-Fund Trade.
- 10. From time to time, the Filer may wish to transfer individual securities, including debt securities and mortgages (Mortgages), held on behalf of a Fund, to another Fund.
- 11. The Filer is of the view that where the portfolio securities of the selling Fund are compatible with the investment objectives and strategies of the purchasing Fund, it may be in the best interests of the applicable Funds engage in an Inter-Fund Trade involving the sale portfolio securities from the selling Fund to the purchasing Fund. The Filer will only engage in Inter-Fund Trades between Funds if, in its view, engaging in an Inter-Fund Trade as opposed to similar open-market trades is in the best interests of each of the parties to the trade.
- 12. Inter-Fund Trades of debt securities will be executed through a registered dealer or otherwise be subject to market integrity requirements as defined in s. 6.1(1) of NI 81-107.
- 13. Section 4.3(1) of NI 81-102 states that the NI 81-102 Self-Dealing Restrictions do not apply with respect to a purchase or sale of securities if, among other things, the price payable for the security is not more than the ask price as reported by any available public quotation in common use, in the case of a purchase, or not less than the bid price as reported by any available quotation in common use, in the case of a sale.

- 14. The Filer is not able to rely on section 4.3(1) of NI 81-102 with respect to transactions in Mortgages because bid and ask prices for mortgages are not reported through any available public quotation in common use.
- 15. National Policy Statement No. 29 (**NP 29**) sets out guidelines relating to investments in mortgages by a mutual fund that is subject to NP 29, including with respect to the determination of the net asset value of mortgages, and provides certain protections to investors in such funds.
- 16. Each mortgage held by Funds managed or advised by Phillips, Hager & North Investment Management, an operating division of the Filer, (the **PH&N Funds**) is valued and serviced by CMLS Financial Ltd. (**CMLS**). CMLS is an affiliate of Penmor Mortgage Capital Corporation (**Penmor**). Penmor is the originator for each of the mortgages held by the PH&N Funds. CMLS and Penmor are not related to the Filer; however, two officers of the Filer serve on Board of Directors of Penmor and CMLS on a voluntary basis. Other than the PH&N Funds, the Funds currently do not hold any mortgages valued by CMLS.
- 17. CMLS is a mortgage valuator which uses a risk-based system to independently value mortgages for its clients. CMLS's valuations of the mortgages held by the PH&N Funds have been used by Phillips, Hager & North Investment Management without alteration or adjustment. Accordingly, pursuant to the Exemption Sought, each Mortgage traded between the Funds or between a Fund and a managed account will be valued by CMLS or another independent provider of mortgage valuation services at the price determined in accordance with the provisions of Section III(2)(2.3) of NP 29 and such valuation will be used to interfund trade any such Mortgage without alteration by the Filer.
- 18. Section 4.3(2) of NI 81-102 states that the NI 81-102 Self-Dealing Restrictions do not apply with respect to a purchase or sale of a class of debt securities by a mutual fund from or to, another mutual fund managed by the same manager or an affiliate of the manager, if, at the time of the transaction, among other things, the mutual fund is purchasing from, or selling to, another mutual fund to which NI 81-107 applies and the transaction complies with section 6.1(2) of NI 81-107. The Filer is unable to rely on the exemption from section 4.2(1) of NI 81-102 for inter-fund trades in debt securities codified in subsection 4.3(2) of NI 81-102 because the Pooled Funds are not subject to NI 81-107.
- 19. At the time of an Inter-Fund Trade, the Filer (or its affiliate), as manager of a Public Fund, will have in place policies and procedures applicable to Inter-Fund Trades between Public Funds and Pooled Funds.
- 20. When a Filer, or an affiliate of a Filer, engages in an Inter-Fund Trade which involves the purchase and sale of securities between a Public Fund and a Pooled Fund it will generally follow the following procedures or other procedures approved by the applicable IRC:
  - a. the portfolio manager of the Filer or affiliate of the Filer will request the approval of the chief compliance officer of the Filer or affiliate of the Filer or his or her designated alternate, or of another designated individual, to execute a purchase or a sale of a security by a Fund or Managed Account as an Inter-Fund Trade;
  - b. upon receipt of the required approval, the portfolio manager of the Filer or affiliate of the Filer will either place the trade directly or deliver the trade instructions to a trader on a trading desk of the Filer or affiliate of the Filer;
  - c. upon receipt of the trade instructions and the required approval, the trader on the trading desk will have the discretion to execute the trade as an Inter-Fund Trade in accordance with the requirements of paragraphs (c) to (g) of subsection 6.1(2) of NI 81-107 provided that, for exchange-traded securities, the Inter-Fund Trade may be executed at the Last Sale Price of the security, determined at the time of the receipt of the required approval prior to the execution of the trade; and
  - d. the policies applicable to the trading desk of the Filer or affiliate of the Filer will require that all orders are to be executed on a timely basis.
- 21. Each Inter-Fund Trade will be consistent with the investment objective of the Public Fund.
- 22. The Filer has determined that it would be in the interests of the Public Funds to receive the Exemption Sought for the following reasons:
  - it will result in cost and timing efficiencies in respect of the execution of transactions for the Public Funds; and
  - it will result in less complicated and more reliable compliance procedures, as well as simplified and more
    efficient monitoring thereof, for the Filer, or an affiliate of the Filer, in connection with the execution of
    transactions on behalf of Public Funds.

- 23. A predecessor entity of the Filer, Phillips, Hager & North Investment Management Ltd., was granted an exemption from the NI 81-102 Self-Dealing Restrictions pursuant to a decision dated November 29, 2007 (the **Existing Relief**), which permits the purchase or sale of debt securities and mortgages between Public Funds and Pooled Funds or Managed Accounts.
- 24. A predecessor entity of the Filer, RBC Asset Management Inc., was granted an exemption from the application of section 6.1(4) of NI 81-107 to the extent that it requires a purchase or sale of an exchange traded security between one Public Fund and another Public Fund to comply with section 6.1(2)(e) of NI 81-107 to permit Inter-Fund Trades between one Public Fund and another Public Fund at the Last Sale Price pursuant to a decision dated January 18, 2008 (the Last Sale Price Relief).
- 25. The Filer was formed through the amalgamation of Phillips, Hager & North Investment Management Ltd., with its affiliate, RBC Asset Management Inc., effective November 1, 2010 (the **Amalgamation**). Following the Amalgamation, the head office of the Filer is located in Ontario. The Exemption Sought is requested to provide the Filer, as the existing amalgamated entity, with the Exemption Sought going forward in its own capacity.
- 26. Should the Exemption Sought be granted, neither the Filer, nor any affiliate of the Filer, will rely on the Existing Relief or the Last Sale Price Relief.
- 27. None of the Filer, or any affiliate of the Filer or the Funds, is in default of any requirements of securities legislation in the Jurisdiction or any Non-Principal Jurisdiction.

#### Decision

The principal regulator is satisfied that the decision meets the test set out in the Legislation for the principal regulator to make the decision.

The decision of the principal regulator under the Legislation is that the Exemption Sought is granted provided that:

- (a) the Inter-Fund Trade is consistent with the investment objective of the Fund or Managed Account;
- (b) the Filer, or an affiliate of the Filer, as manager of a Fund, refers the Inter-Fund Trade involving a Fund to the IRC in the manner contemplated by section 5.1 of NI 81-107 and the manager and the IRC comply with section 5.4 of NI 81-107 in respect of any standing instructions the IRC provides in connection with the Inter-Fund Trade;
- (c) the IRC of each Fund has approved the Inter-Fund Trade in respect of the Fund in accordance with subsection 5.2(2) of NI 81-107;
- (d) the Inter-Fund Trade of debt securities complies with paragraphs (c) to (g) of subsection 6.1(2) of NI 81-107;
- (e) with respect to each Inter-Fund trade of Mortgages:
  - (i) each Mortgage traded in reliance on the Exemption Sought will comply with Section III (2)(2.1) (b),
     (c), (e), (f) and (i) of NP 29;
  - (ii) each Mortgage traded between a Pooled Fund and a NI 81-102 Fund in reliance on the Exemption Sought will be a guaranteed mortgage as defined in NI 81-102;
  - (iii) each Mortgage traded between a Pooled Fund and a NI 81-102 Fund subject to NP 29 under s. 20.4 of NI 81-102, will comply with Section III(2)(2.1)(g) of NP 29;
  - (iv) each Mortgage traded between the Funds will be valued by CMLS or another independent provider of mortgage valuation services, at the price determined in accordance with the provisions of Section III (2)(2.3) Arm's Length Transactions Investor's Yield of NP 29;
  - (v) the applicable Fund(s) keeps the written records required by section 6.1(2)(g) of NI 81-107; and
  - (vi) the applicable Fund(s) receives no consideration and the only cost for the trade is the nominal cost incurred by the Fund(s) to print or otherwise display the trade.

"Darren McKall" Manager, Investment Funds Ontario Securities Commission

#### 2.1.5 Bellair Ventures Inc.

#### Headnote

National Policy 11-203 Process for Exemptive Relief Applications in Multiple Jurisdictions - An issuer (a capital pool company) proposes to enter into a reverse take-over transaction with a target company - The proposed transaction, if completed, will serve as the issuer's qualifying transaction under Policy 2.4 Capital Pool Companies of the TSX Venture Exchange (TSXV) - The issuer applied for relief from the requirements in section 4.10(2)(a)(ii) of National Instrument 51-102 Continuous Disclosure Obligations (NI 51-102) and Item 5.2 of Form 51-102F3 Material Change Report to file, in respect of the proposed transaction, historical audited annual financial statements of the target company for the years ended December 31, 2008 and December 31, 2009 - Target company is unable to provide the specified historical financial statements - Target company has made every reasonable effort to obtain copies of, or reconstruct, the historical accounting records necessary to prepare and audit the specified historical financial statements, but such efforts were unsuccessful - Issuer to provide alternative financial disclosure of target company in filing statement for qualifying transaction required under TSXV policies, including audited financial statements of target company for the year ended June 30, 2011 - Relief granted, subject to condition that filing statement contains the alternative financial disclosure and that the filing statement is filed on SEDAR following acceptance by TSXV.

#### **Applicable Legislative Provisions**

National Instrument 51-102 Continuous Disclosure Obligations, s. 4.10(2)(a)(ii). Form 51-102F3 Material Change Report, Item 5.2.

September 14, 2011

#### IN THE MATTER OF THE SECURITIES LEGISLATION OF ONTARIO (THE JURISDICTION)

#### AND

#### IN THE MATTER OF THE PROCESS FOR EXEMPTIVE RELIEF APPLICATIONS IN MULTIPLE JURISDICTIONS

#### AND

#### IN THE MATTER OF BELLAIR VENTURES INC. (THE FILER)

#### DECISION

#### Background

The principal regulator in the Jurisdiction has received an application from the Filer for a decision under the securities

legislation of the Jurisdiction of the principal regulator (the **Legislation**) for exemptive relief (**Exemption Sought**) from the requirements in section 4.10(2)(a)(ii) of National Instrument 51-102 *Continuous Disclosure Obligations* (**NI 51-102**) and item 5.2 of Form 51-102F3 *Material Change Report* (**51-102F3**) to file, in respect of the Acquisition (as defined below), historical audited annual financial statements for Waste Excellence Corporation (**WEC**) for the years ended December 31, 2008 and December 31, 2009.

Under the Process for Exemptive Relief Applications in Multiple Jurisdictions (for a passport application):

- (a) the Ontario Securities Commission is the principal regulator for this application; and
- (b) the Filer has provided notice that section 4.7(1) of Multilateral Instrument 11-102 Passport System is intended to be relied upon in British Columbia and Alberta (collectively with Ontario, the Jurisdictions).

#### Interpretation

Terms defined in National Instrument 14-101 *Definitions* have the same meaning if used in this decision, unless otherwise defined.

#### Representations

This decision is based on the following facts represented by the Filer:

#### Filer

- 1. The Filer is a capital pool company, as such term is defined in the policies of the TSX Venture Exchange Inc. (the **Exchange** or **TSXV**), and is incorporated under the *Canada Business Corporations Act.* The Filer's head office is 10 Bellair Street, Suite 509, Toronto, Ontario. The Filer's financial year end is August 31.
- 2. The Filer is a reporting issuer in the Jurisdictions and is not in default of securities legislation in any jurisdiction.
- 3. The common shares of the Filer are listed and posted for trading on the NEX branch of the Exchange under the trading symbol "BVI.H".

#### KNR

- KNR Management Inc. (KNR, and together with its wholly-owned subsidiaries, the KNR Group) is a corporation incorporated under the *Business Corporations Act* (Ontario). KNR's financial year end is June 30.
- 5. KNR is not a reporting issuer in any jurisdiction of Canada. KNR is not in default of securities legislation in any jurisdiction.

6. KNR's principal business is the operation of a waste transfer and recycling facility in Vaughan, Ontario.

#### WEC

- 7. WEC is a corporation incorporated under the *Business Corporations Act* (Ontario). WEC's financial year end is December 31.
- 8. WEC is not a reporting issuer in any jurisdiction of Canada. WEC is not in default of securities legislation in any jurisdiction.

#### Proposed Transaction

- 9. The Filer entered into a transaction agreement dated February 1, 2011 with R. DiBattista Investments Inc. (the **Vendor**) and KNR and will enter into agreements with certain employees and consultants of KNR pursuant to which the Filer will purchase, and the Vendor and such employees and consultants will sell, all of the issued and outstanding common shares of KNR (the **Acquisition**). A portion of the consideration payable by the Filer in respect of the Acquisition includes the retirement of certain loans outstanding by the Vendor and the assumption, in KNR, of certain debt obligations.
- The Acquisition will be a "reverse takeover" as 10. defined in NI 51-102 and will serve as the Filer's "qualifying transaction" under TSXV Policy 2.4 Capital Pool Companies. In connection with the qualifying transaction, the Filer will be filing its filing statement (the Filing Statement) in the form of Form 3B2 Information Required in a Filing Statement for a Qualifying Transaction (TSXV Form 3B2) pursuant to the policies of the Exchange. TSXV Form 3B2 requires disclosure of financial statements of the Filer and KNR prescribed by National Instrument 41-101 General Prospectus Requirements and Form 41-101F1 Information Required in a Prospectus (Form 41-101F1). In addition to applying to the principal regulator for the Exemption Sought, the Filer has also applied to the Exchange for a waiver from the equivalent financial statement requirements in TSXV Form 3B2.
- 11. Immediately prior to and in connection with the Acquisition, KNR (directly and indirectly through the KNR Group) will acquire certain assets of WEC (the WEC Assets), such assets being a Certificate of Approval issued by the Ministry of the Environment (Ontario) bearing No. A 230634 and certain working capital and other chattels from WEC's court-appointed receiver, SF Partners Inc. (the Receiver). Pursuant to the purchase agreement to be entered into by KNR, the Receiver and certain other parties, the WEC Assets to be purchased by KNR from the Receiver will be purchased free and clear of all liens and

encumbrances. In particular, the Receiver will apply to the Ontario Superior Court of Justice for a vesting order to convey the WEC Assets to KNR free and clear of all liens and encumbrances.

#### Financial Statements of WEC

- 12. By order of the Ontario Superior Court of Justice dated November 10, 2008, the Receiver was appointed to take control of the business and assets of WEC (the **Business**). A member of the KNR Group was subsequently appointed agent of the Receiver to assume control of and reinstate the operation of the Business. For the purposes of TSXV Form 3B2 and item 32.1 of Form 41-101F1 *Information Required in a Prospectus*, WEC is considered a predecessor to KNR with respect to the Business.
- 13. Prior to the appointment of the Receiver, there was an acrimonious dispute between the shareholders and management of WEC which included, among other things, allegations of misappropriation of funds and lack of adequate accounting in respect of the company's operations. The basis of the dispute among management and the shareholders led to the commencement of litigation between the parties and was one of the factors which precipitated the application for, and the appointment of, the Receiver.
- 14. At the time of the appointment of the Receiver, the operations of WEC had been dormant for a considerable period of time and there were no employees or officers of WEC attending at its premises at 10525 Keele Street, Vaughan, Ontario on a permanent basis.
- In an attempt to secure the financial information 15. and books and records of WEC upon its appointment as receiver, the Receiver made enquiries of representatives of WEC's secured creditors who had brought the application for the appointment of the Receiver, and of parties to the dispute between the shareholders and management of WEC. As a result, the Receiver was able to secure certain physical financial and accounting records of WEC, including hard copies of certain accounts receivable lists, accounts payable lists, various government filings, supplier invoices and some limited customer information.
- 16. In November and December 2008, the Receiver requested information from prior management of WEC in respect of the existence and location of WEC's computer systems which might hold its general ledgers, financial and accounting records, or any additional financial information. The Receiver did not receive any additional financial information or computer systems housing general ledgers or financial or accounting records from WEC's prior management.

- 17. In September 2010, the Receiver made further inquiries of WEC's external accountant who advised the Receiver that their involvement with WEC prior to its receivership was limited to preparing statutory filings and that the external accountant did not have any relevant financial or accounting records in respect of WEC.
- The Receiver was not able to locate any computer systems with which WEC maintained its accounting records or general ledgers on the company's premises.
- 19. Following its search of WEC's premises at 10525 Keele Street, Vaughan, Ontario, repeated requests for information from prior management and shareholders of WEC, external accountants of WEC and representatives of WEC's secured creditors, and its review of the limited accounting records it took possession of upon its appointment as Receiver, the Receiver concluded that:
  - (a) WEC's financial and accounting books and records were incomplete, inaccurate, unreliable and grossly deficient insofar as the Receiver was aware that not all transactions were recorded, various source documents were not available, and the records that the Receiver recovered did not appear to have correctly recorded all transactions;
  - (b) payments made to WEC in respect of accounts receivable were not reflected in the physical documents found on the premises;
  - (c) WEC's accounts payable list was inaccurate or incomplete;
  - (d) WEC engaged in numerous cash transactions which would make it difficult, in not impossible, to determine the completeness of revenues;
  - no additional financial or accounting records in respect of WEC existed or could be located;
  - (f) WEC maintained no computer system to maintain its general ledgers or financial or accounting records or that such computer systems had been removed from the premises prior to its appointment as Receiver; and
  - (g) WEC maintained no internal controls in respect of its accounting systems to ensure the production of accurate financial information.
- 20. The Receiver made one filing on November 10, 2010 in the public record on the Ontario Superior

Court of Justice in relation to its role as receiver for WEC. The Receiver did not provide any financial information or reports to the court.

- 21. The Business was recommenced under the control of a member of the KNR Group as agent for the Receiver in May 2009 and the audited consolidated financial statements of KNR reflect the financial results of the Business since such date.
- 22. KNR and the Receiver have made every reasonable effort to obtain copies of, or reconstruct, the historical accounting records necessary to prepare and audit the financial statements of WEC for the fiscal periods prior to May 2009, but such efforts have been unsuccessful. As such, to the extent they may exist, neither KNR nor the Receiver is able to access the underlying financial and accounting records and source documents to be able to prepare financial statements for WEC in accordance with GAAP.
- 23. The inability to prepare the prescribed financial statements for WEC for the period prior to May 2009 is outside the Filer's control.
- 24. A combination of the following factors render the preparation and delivery of the financial statements of WEC for the period prior to May 15, 2009 impossible:
  - KNR has been advised by the Receiver that historical financial statements for WEC are not available;
  - (b) the Receiver made every reasonable effort to obtain access to, or copies of, the historical financial and accounting records of WEC necessary to prepare applicable historical financial statements but such efforts were unsuccessful as the Receiver was unable to locate complete and accurate accounting records at WEC's premises; and
  - (c) the accounting records available consisted of financial and accounting records that were not properly maintained prior to the appointment of the Receiver, with evidence that not all revenues and expenses were properly recorded.
- 25. WEC's historical financial accounts are incomplete and inaccurate and, if full records existed, they would not be reliable to prepare meaningful or relevant financial statements which could provide current or future shareholders of the Filer with an accurate representation of the Business prior to May 15, 2009.

26. The Filing Statement will disclose the reasons why the historical audited financial statements of WEC for the years ended December 31, 2008 and December 31, 2009 are not available.

## Historical Financial Statements

- 27. With respect to reverse takeover transactions, section 4.10(2)(a)(ii) of NI 51-102 and item 5.2 of 51-102F3 require that a reporting issuer file, within specified periods, the financial statements as prescribed by the appropriate prospectus form for the reverse takeover acquirer. The reverse takeover acquirer in respect of the Filer is KNR.
- 28. The Filer was incorporated on August 22, 2008. The Filer will include in the Filing Statement the following financial statements (the **Filer Financial Statements**):
  - (a) audited annual financial statements of the Filer for (i) the period from incorporation on August 22, 2008 to September 30, 2008, (ii) the 12 months ended August 31, 2009 and (iii) the 12 months ended August 31, 2010;
  - (b) interim financial statements of the Filer for the 9 months ended May 31, 2011 (with comparatives);
  - (c) pro forma financial statements of the Filer required by item 48 of TSXV Form 3B2, including a pro forma balance sheet as at the date of the Filer's most recent balance sheet (May 31, 2011) included in the Filing Statement as if the Acquisition had taken place at that date; and
  - (d) if the Filing Statement is not filed by December 29, 2011 (the date that is 120 days after the Filer's financial year end), any additional or updated financial statements of the Filer required by items 44.1, 44.2 and 48.1 of TSXV Form 3B2 and items 32.2 and 32.3 of Form 41-101F1 in respect of any recently completed financial year or interim period, as applicable.
- 29. The entities in the KNR Group were incorporated on various dates throughout 2009 and 2010. KNR will include in the Filing Statement the following financial statements (the KNR Financial Statements):
  - (a) audited annual consolidated financial statements of KNR for (i) the period from incorporation of the first entity in the KNR Group on May 15, 2009 to June 30, 2009, (ii) the 12 months ended June 30, 2010, and (iii) the 12 months ended June 30, 2011; and

(b) if the Filing Statement is not filed by November 29, 2011 (the date that is 60 days after the end of the first interim period in KNR's current financial year), any additional financial statements of KNR required by items 46.1 and 46.2 of TSXV Form 3B2 and items 32.2 and 32.3 of Form 41-101F1 in respect of any recently completed interim period or financial year, as applicable.

The KNR Financial Statements will include the financial results of the operation of the Business.

- 30. The Filer will be relying on the exception contained in item 48.2 of TSXV Form 3B2 and will not be including a *pro forma* income statement of the Filer in the Filing Statement.
- 31. The Filer Financial Statements and the KNR Financial Statements (collectively, the **Proposed Financial Disclosure**) will contain sufficient information to permit investors to make a reasoned assessment of the Filer's business following completion of the Acquisition.
- 32. Following the closing of the Acquisition, the Filer will:
  - issue and file a news release and file a material change report that disclose the closing of the Acquisition and refer to the Filing Statement filed on SEDAR at www.sedar.com, and
  - (b) file the financial statements for KNR required by section 4.10(2)(a)(i) of NI 51-102 for all annual and interim periods ending before the date of the Acquisition and after the date of the financial statements included in the Filing Statement. These financial statements will include the financial results of the operation of the Business.

## Decision

The principal regulator is satisfied that the decision meets the test set out in the Legislation for the principal regulator to make the decision.

The decision of the principal regulator under the Legislation is that the Exemption Sought is granted provided that:

- 1. the Filing Statement includes the Proposed Financial Disclosure; and
- 2. the Filing Statement is filed on SEDAR following acceptance by the Exchange.

"Michael Brown" Assistant Manager, Corporate Finance Ontario Securities Commission

## 2.1.6 SQI Diagnostics Inc.

#### Headnote

Multilateral Instrument 11-102 Passport System and National Policy 11-203 Process for Exemptive Relief Applications in Multiple Jurisdictions – Exemption from requirements in subsection 4.11(4), 4.12(1) and 4.12(2)(a) of National Instrument 52-107 Acceptable Accounting Principles and Auditing Standards (NI 52-107) to reconcile acquisition statements to the issuer's GAAP and permit the use of ISAs without a reconciliation to Canadian GAAS – The issuer wants relief from the requirement to include a reconciliation to Canadian GAAP in annual financial statements of the acquired business and to have those statements audited in accordance with Canadian or US GAAS – The issuer will prepare pro forma financial statements in accordance with the guidance set out in section 8.7(9) of Companion Policy 51-102CP as it applies to financial years beginning on or after January 1, 2011 for all periods presented.

#### Applicable Legislative Provisions

National Instrument 52-107 Acceptable Accounting Principles and Auditing Standard, s. 5.1.

#### IN THE MATTER OF THE SECURITIES LEGISLATION OF ONTARIO (the Jurisdiction)

AND

## IN THE MATTER OF PROCESS FOR EXEMPTIVE RELIEF APPLICATIONS IN MULTIPLE JURISDICTIONS

AND

#### IN THE MATTER OF SQI DIAGNOSTICS INC. (the Filer)

## DECISION

## Background

The principal regulator in the Jurisdiction (the **Decision Maker**) has received an application from the Filer for a decision under the securities legislation of the Jurisdiction (the **Legislation**)

- that the Canadian GAAP reconciliation requirements under section 4.11(4) of National Instrument 52-107, Acceptable Accounting Principles and Auditing Standards (NI 52-107) do not apply to the final short form base PREP prospectus (Prospectus) and business acquisition report (BAR) financial statements (Acquisition Statements) of a company to be acquired required to be filed by the Filer;
- (ii) that the Acquisition Statements may be audited in accordance with International Standards on Auditing (ISA) notwithstanding section 4.12(1) of NI 52-107; and
- (iii) that the requirement under section 4.12 (2)(a) of NI 52-107 that the auditor's report for the Acquisition Statements, if prepared in accordance with ISA, be accompanied by a statement of the auditor describing any material differences in the form and content of the auditor's report as compared to an auditor's report prepared in accordance with Canadian GAAS and indicating that an auditor's report prepared in accordance with Canadian GAAS would express an unmodified opinion does not apply to the Acquisition Statements (the Exemptions Sought).

Under the Process for Exemptive Relief Applications in Multiple Jurisdictions (for a passport application):

- (a) the Ontario Securities Commission is the principal regulator for this application, and
- (b) the Filer has provided notice that subsection 4.7(1) of Multilateral Instrument 11-102 *Passport System* (MI 11-102) is intended to be relied upon in British Columbia and Alberta.

#### Interpretation

Terms defined in National Instrument 14-101 *Definitions* have the same meaning as is used in this decision, unless otherwise defined.

#### Representations

This decision is based on the following facts and representations made by the Filer:

- 1 The predecessor to the Filer was incorporated on September 11, 2003 under the *Canada Business Corporations Act* and filed articles of amendment to change its name to "SQI Diagnostics Inc." on April 20, 2007.
- 2 The Filer's principal and registered office is located at 36 Meteor Drive, Toronto, ON M9W 1A4.
- 3 The Filer is a life sciences company that develops and commercializes proprietary technologies and products for advanced microarray diagnostics.
- 4 The Filer is a reporting issuer in British Columbia, Alberta and Ontario, and is not in default of its reporting issuer obligations in any of those jurisdictions.
- 5 The Filer's common shares are listed on the TSX Venture Exchange under the symbol "SQD".
- 6 The Filer's annual financial statements for the years up to and including the financial year ended September 30, 2010 have been prepared in accordance with Canadian GAAP determined with reference to Part V of the Handbook applicable to public enterprises and audited in accordance with Canadian GAAS.
- 7 The Filer's annual financial statements for the years commencing on or after January 1, 2011 will be prepared in accordance with IFRS and will be audited in accordance with Canadian GAAS.
- 8 As disclosed in a press release dated July 4, 2011, and a material change report (as amended) dated July 14, 2011, on July 4, 2011 the Filer entered into an agreement to acquire (the **Acquisition**) all of the share capital of Scienion AG (**Scienion**), a German-based microarray manufacturing equipment and microarray print and development services company.
- 9 The completion of the Acquisition is subject to the satisfaction of certain closing conditions including the closing of a public offering, pursuant to the Prospectus, for gross proceeds of at least \$30,000,000.
- 10 Scienion is a company incorporated under the laws of Germany.
- 11 Scienion's auditor is an Ernst and Young member firm in Germany (the Auditor).
- 12 Scienion has or will have prepared their annual financial statements in accordance with IFRS and has or will have such financial statements audited in accordance with ISA.
- 13 Since the Acquisition, if completed, will constitute a "significant acquisition" for the Filer within the meaning of section 8.3 of NI 51-102 *Continuous Disclosure Obligations* (**NI 51-102**), the Filer is required to include in the Prospectus, pursuant to section 10.2 of Form 44-101F1, and in the BAR, pursuant to section 8.4 of National Instrument 51-102, among other things:
  - (a) the audited annual financial statements of Scienion for the financial year ended December 31, 2010, with comparative information for the financial year ended December 31, 2009, including an opening balance sheet as at January 1, 2009;
  - (b) the interim financial statements of Scienion for the interim period ended June 30, 2011 (which, for greater certainty, will not include the comparative financial information for the interim period ended June 30, 2010); and
  - (c) pro forma financial statements consisting of the following:
    - (i) a balance sheet as at June 30, 2011;

- pro forma income statements for (i) the year ended September 30, 2010 (the year ended December 31, 2010 for Scienion) and (ii) the nine month period ended June 30, 2011 (the six month period ended June 30, 2011 for Scienion);
- (iii) pro forma earnings per share based on the pro forma income statements; and
- (iv) notes setting out the underlying assumptions on which the pro forma financials are prepared, crossreferenced to each related pro forma adjustment,

which reflect the completion of the Acquisition as if it had occurred as of October 1, 2009 for the purpose of the pro forma income statements, and as of June 30, 2011 for the purposes of the pro forma balance sheet (the **Required Pro Forma Statements**).

- 14 The Required Pro Forma Statements will be prepared in accordance with the guidance in section 8.7(9) of Companion Policy 51-102CP as it applies to financial years beginning on or after January 1, 2011. As part of the preparation of the Required Pro Forma Statements, the Filer will identify accounting policy differences between Canadian GAAP and IFRS that would potentially have a material impact and which could be reasonably estimated and will describe such differences in the notes to the Required Pro Forma Statements in the course of describing the adjustments presented relating to the financial results of Scienion.
- 15 The Filer will include in the Prospectus and the BAR clear disclosure as to the basis of presentation of the Acquisition Statements and the fact that the Acquisition Statements have been audited in accordance with ISA.
- 16 The CSA have amended NI 52-107 to permit acquisition statements to be audited in accordance with ISA, regardless of whether or not the issuer is a "foreign issuer" for financial statements relating to financial years beginning on or after January 1, 2011, with no requirement to include with such acquisition statements a statement by the auditor that:
  - (a) describes any material differences in the form and content of the auditor's report prepared in accordance with ISA as compared to an auditor's report prepared in accordance with Canadian GAAS, and
  - (b) indicates that the auditor's report prepared in accordance with Canadian GAAS would express an unmodified opinion.
- 17 Paragraph 20 of Part 1 of the Assurance Handbook of the Canadian Institute of Chartered Accountants provides that the ISA have been adopted as Canadian Auditing Standards for audits of financial statements for periods ending on or after December 14, 2010.

## Decision

The Decision Maker is satisfied that the decision meets the test set out in the Legislation for the Decision Maker to make the decision.

The decision of the Decision Maker under the Legislation is that the Exemption Sought is granted provided that:

- the Filer includes in the Prospectus and the BAR Acquisition Statements for Scienion for the years ended December 31, 2010 and 2009 that are prepared in accordance with IFRS and are audited in accordance with ISA;
- (b) the Required Pro Forma Statements are prepared in accordance with the guidance in section 8.7(9) of Companion Policy 51-102CP as it applies to financial years beginning on or after January 1, 2011. As part of the preparation of the Required Pro Forma Statements, the Filer will identify accounting policy differences between Canadian GAAP and IFRS that would potentially have a material impact and which could be reasonably estimated and will describe such differences in the notes to the Required Pro Forma Statements in the course of describing the adjustments presented relating to the financial results of Scienion; and
- (c) the Prospectus otherwise complies with the requirements of Form 44-101F1 and the BAR otherwise complies with the requirements of Form 51-102F4.

DATED at Toronto, this 16 day of September 2011

"Cameron McInnis" Chief Accountant Ontario Securities Commission

## 2.1.7 Bridgewater Systems Corporation – s. 1(10)

#### Headnote

National Policy 11-203 Process for Exemptive Relief Applications in Multiple Jurisdictions – application for an order that the issuer is not a reporting issuer.

## **Ontario Statutes**

Securities Act, R.S.O. 1990, c. S.5, as am., s. 1(10).

September 19, 2011

Bridgewater Systems Corporation 303 Terry Fox Drive, Suite 500 Ottawa, Ontario K2K 3J1

Dear Sirs/Mesdames:

Re: Application for a decision that Bridgewater Systems Corporation (the "Applicant") is not a reporting issuer under the securities legislation of Ontario, Québec, Alberta, Saskatchewan, Manitoba, New Brunswick, Nova Scotia, Edward Prince Island, Newfoundland and Labrador, Nunavut, Northwest Territories and Yukon (the "Jurisdictions")

The Applicant has applied to the local securities regulatory authority or regulator (the "Decision Maker") in each of the Jurisdictions for a decision under the securities legislation (the "Legislation") of the Jurisdictions that the Applicant is not a reporting issuer.

As the Applicant has represented to the Decision Maker that:

- the outstanding securities of the Applicant, including debt securities, are beneficially owned, directly or indirectly, by fewer 15 security holders in each of the jurisdictions in Canada and fewer than 51 security holders in total in Canada;
- (b) no securities of the Applicant are traded on a marketplace as defined in National Instrument 21-101 Marketplace Operations;
- (c) the Applicant is applying for a decision that it is not a reporting issuer in all of the jurisdictions in Canada in which it is currently a reporting issuer; and
- (d) the Applicant is not in default of any of its obligations under the Legislation as a reporting issuer;

each of the Decision Makers is satisfied that the test contained in the Legislation that provides the Decision Maker with the jurisdiction to make the decision has been met and orders that the Applicant is not a reporting issuer. "Jo-Anne Matear" Assistant Manager, Corporate Finance Ontario Securities Commission

## 2.1.8 RBC Global Asset Management Inc.

## Headnote

National Policy 11-203 - Process for Exemptive Relief Applications in Multiple Jurisdictions - Relief granted from paragraph 13.5(2)(b) of NI 31-103 to permit inter-fund trades between public mutual funds, pooled funds and managed accounts - inter-fund trades will comply with conditions in subsection 6.1(2) of NI 81-107 including IRC approval or client consent - trades involving exchangetraded securities are permitted to occur at last sale price as defined in the Universal Market Integrity Rules - interfund trades in mortgages must comply with certain provisions of NP 29 and NI 81-102 - mortgages traded must be valued by an independent provider of mortgage valuation services - relief also subject to pricing and transparency conditions - exemption also granted from conflict of interest trading prohibition in paragraph 13.5(2)(b) of NI 31-103 to permit in-specie subscriptions and redemptions by separately managed accounts, public mutual funds and pooled funds.

## **Applicable Legislative Provisions**

- National Instrument 31-103 Registration Requirements and Exemptions, ss. 13.5(2)(b), 15.1.
- National Instrument 81-107 Independent Review Committee for Investment Funds, ss. 6.1(2), 6.1(4).

September 7, 2011

IN THE MATTER OF THE SECURITIES LEGISLATION OF ONTARIO (the Jurisdiction)

## AND

## IN THE MATTER OF THE PROCESS FOR EXEMPTIVE RELIEF APPLICATIONS IN MULTIPLE JURISDICTIONS

## AND

## IN THE MATTER OF RBC GLOBAL ASSET MANAGEMENT INC. (the Filer)

## AND

# THE FUNDS (as defined below)

# **DECISION**

## Background

The principal regulator in the Jurisdiction has received an application from the Filer for a decision under the securities legislation of the Jurisdiction of the principal regulator (the **Legislation**) for relief from the prohibition in section 13.5(2)(b) of National Instrument 31-103 *Registration* 

*Requirements and Exemptions* (the **31-103 Self-Dealing Restrictions**) against an a registered adviser knowingly causing an investment portfolio managed by it, including an investment fund for which it acts as adviser, to purchase or sell securities of any issuer from or to the investment portfolio of an associate of a responsible person or an investment fund for which a responsible person acts as an adviser,

- (a) to permit the following purchases and sales (each purchase or sale, an **Inter-Fund Trade**):
  - an existing mutual fund or future mutual (i) fund to which National Instrument 81-102 Mutual Funds (NI 81-102) applies of which the Filer, or an affiliate of the Filer, is the registered adviser (each, an NI 81-102 Fund and collectively, the NI 81-102 Funds), to enter into Inter-Fund Trades of securities with another NI 81-102 Fund, an existing mutual fund or future mutual fund to which NI 81-102 does not apply of which the Filer, or an affiliate of the Filer, is the registered adviser (each, a Pooled Fund and, collectively, the Pooled Funds) or a fully managed account managed by the Filer or an affiliate of the Filer for a client that is not a responsible person (each, a Managed Account and, collectively, the Managed Accounts);
  - a Pooled Fund to enter into Inter-Fund Trades of securities with another Pooled Fund, an NI 81-102 Fund or a Managed Account;
  - (iii) a Managed Account to enter into Inter-Fund Trades of securities with an NI 81-102 Fund or a Pooled Fund; and
  - (iv) where the transactions listed in (i) to (iii) involve exchange-traded securities (which term shall include Canadian and foreign exchange-traded securities), the transactions are permitted to be executed at the last sale price, as defined in the Universal Market Integrity Rules of the Investment Industry Regulatory Organization of Canada, prior to the execution of the trade (the Last Sale Price) in lieu of the closing sale price contemplated by the definition of "current market price of the security" in subparagraph 6.1(1)(a)(i) of National Instrument 81-107 Independent Review Committee for Investment Funds (NI 81-107) on that trading day (the Closing Sale Price); and
- (b) to permit the following purchases and redemptions (each purchase and redemption, an In-Specie Transaction):

- the purchase by a Managed Account of securities of an NI 81-102 Fund or Pooled Fund, and the redemption of securities held by a Managed Account in an NI 81-102 Fund or Pooled Fund, and as payment:
  - (A) for such purchase, in whole or in part, by the Managed Account making good delivery of portfolio securities to the NI 81-102 Fund or Pooled Fund; and
  - (B) for such redemption, in whole or in part, by the NI 81-102 Fund or Pooled Fund making good delivery of portfolio securities to the Managed Account; and
- (ii) the purchase by an NI 81-102 Fund or Pooled Fund of securities of another NI 81-102 Fund or Pooled Fund and the redemption of securities held by an NI 81-102 Fund or Pooled Fund in another NI 81-102 Fund or Pooled Fund, and as purchase payment for such or redemption, in whole or in part, by making good delivery of portfolio securities that meet the investment criteria of that NI 81-102 Fund or Pooled Fund.

## (collectively, the **Exemption Sought**).

Under the Process for Exemptive Relief Applications in Multiple Jurisdictions (for a passport application):

- (a) the Ontario Securities Commission is the principal regulator for this application; and
- (b) the Filer has provided notice that section 4.7(1) of Multilateral Instrument 11-102 Passport System (MI 11-102) is intended to be relied on in British Columbia, Alberta, Saskatchewan, Manitoba, Quebec, New Brunswick, Nova Scotia, Prince Edward Island, Newfoundland and Labrador, Northwest Territories, Nunavut and Yukon (the Non-Principal Jurisdictions).

## Interpretation

Defined terms contained in National Instrument 14-101 *Definitions* and MI 11-102 have the same meaning in this decision unless they are defined in this decision.

## Representations

This decision is based on the following facts represented by the Filer:

1. The Filer is registered under securities legislation in each of the Jurisdiction and the Non-Principal Jurisdictions in the categories of portfolio manager and exempt market dealer and under the *Securities Act* (Ontario) as an investment fund manager. The Filer is duly organized under the *Canada Business Corporations Act* and has its head office in Ontario.

- 2. The Filer or an affiliate of the Filer is the manager and promoter of mutual funds that are either offered for sale pursuant to a simplified prospectus and annual information form filed in certain provinces and territories of Canada (defined above as NI 81-102 Funds) or offered for sale on a private placement basis pursuant to exemptions under prospectus applicable securities legislation (defined above as Pooled Funds and together with the NI 81-102 Funds, the Funds), and the Filer or an affiliate of the Filer will be the manager and promoter of future Funds.
- None of the Pooled Funds will be a reporting issuer. Securities of each of the Pooled Funds are or will be qualified for distribution pursuant to exemptions from the prospectus requirement.
- 4. The Filer or an affiliate of the Filer is the portfolio manager of the existing Funds, and the Filer expects that the Filer or an affiliate of the Filer will be the portfolio manager of future Funds.
- RBC Dexia Investor Services Trust is the trustee 5. of certain of the existing Funds. The Filer is the trustee for all other existing Funds, and the Filer expects that either the Filer or RBC Dexia Investor Services Trust will be the trustee for all future Funds. RBC Dexia Investor Services Trust is a joint venture equally owned by Royal Bank of Canada, the parent entity of the Filer, and Dexia Luxembourg. Banque Internationale а Accordingly, a Fund may be an associate of the Filer or RBC Dexia Investor Services as appropriate, in their capacity as trustee of the Funds.
- 6. The Filer or an affiliate of the Filer may be the portfolio manager for Managed Accounts of the Filer or an affiliate of the Filer.
- 7. The Filer or an affiliate of a Filer that is registered as a portfolio manager offers discretionary portfolio management services to clients (**Clients**) seeking wealth management or related services under a written agreement (**Discretionary Management Agreement**) in connection with the Managed Account of the Client with the Filer or an affiliate of the Filer.

## Inter-Fund Trades

8. The Filer wishes to be able to enter into Inter-Fund Trades of portfolio securities, including mortgages (**Mortgages**), between:

- a. an NI 81-102 Fund and another NI 81 102 Fund, a Pooled Fund or a Managed Account;
- b. a Pooled Fund and another Pooled Fund, an NI 81-102 Fund or a Managed Account; and
- c. a Managed Account and a Pooled Fund or an NI 81-102 Fund.
- 9. The Filer or an affiliate of the Filer, as manager of an NI 81-102 Fund, has established or will establish an independent review committee (IRC) for each of the NI 81-102 Funds in accordance with the requirements of NI 81-107. The mandate of each IRC includes or will include the review and approval of the transactions covered by the Exemption Sought.
- An Inter-Fund Trade involving an NI 81-102 will be referred to the IRC of the NI 81-102 Fund as contemplated by section 5.2(1) of NI 81-107. The IRC of the NI 81-102 Fund will not approve such purchase or sale transaction unless it has made the determination set out in section 5.2(2) of NI 81-107.
- 11. The Filer or an affiliate of the Filer, as manager of a Pooled Fund, does not intend to establish a new IRC for the Pooled Funds. Instead, the mandate of the IRC of the NI 81-102 Funds will be expanded to include the review and approval of Inter-Fund Trades on behalf of each Pooled Fund. In its review of Inter-Fund Trades on behalf of a Pooled Fund, the IRC will comply with the standard of care set out in section 3.9 of NI 81-107. The IRC will not approve an Inter-Fund Trade on behalf of a Pooled Fund unless the IRC has made the determination set out in section 5.2(2) of NI 81-107.
- 12. Inter-Fund Trades involving a Fund will be referred to the IRC under subsection 5.2(1) of NI 81-107 and the manager of such Fund will comply with section 5.4 of NI 81-107 in respect of any standing instructions the IRC provides in connection with the Inter-Fund Trade.
- 13. The Discretionary Management Agreement or other documentation in respect of a Managed Account will contain the authorization of the Client for the Filer (or its affiliate) on behalf of the Managed Account to engage in Inter-Fund Trades with the Funds.
- 14. At the time of an Inter-Fund Trade, the Filer (or its affiliate) will have in place policies and procedures applicable to Inter-Fund Trades between Funds or between Funds and Managed Accounts.

- 15. When a Filer, or an affiliate of a Filer, engages in an Inter-Fund Trade which involves the purchase and sale of securities between Funds or between a Fund and a Managed Account, it will generally follow the following procedures or other procedures approved by the applicable IRC:
  - a. the portfolio manager of the Filer or affiliate of the Filer will request the approval of the chief compliance officer of the Filer or affiliate of the Filer or his or her designated alternate, or of another designated individual, to execute a purchase or a sale of a security by a Fund or Managed Account as an Inter-Fund Trade;
  - upon receipt of the required approval, the portfolio manager of the Filer or affiliate of the Filer will either place the trade directly or deliver the trade instructions to a trader on a trading desk of the Filer or affiliate of the Filer;
  - c. upon receipt of the trade instructions and the required approval, the trader on the trading desk will have the discretion to execute the trade as an Inter-Fund Trade in accordance with the requirements of paragraphs (c) to (g) of subsection 6.1(2) of NI 81-107 provided that, for exchangetraded securities, the Inter-Fund Trade may be executed at the Last Sale Price of the security, determined at the time of the receipt of the required approval prior to the execution of the trade; and
  - d. the policies applicable to the trading desk of the Filer or affiliate of the Filer will require that all orders are to be executed on a timely basis.
- 16. The Filer cannot rely on the exemption from the Trading Prohibition in subsection 6.1(4) of NI 81-107 unless the parties to the Inter-Fund Trade are both reporting issuers and the Inter-Fund Trade occurs at the current market price which, in the case of exchange-traded securities, includes the Closing Sale Price but not the Last Sale Price.
- 17. The Filer has determined that it would be in the interests of the Funds and the Managed Accounts to receive the Exemption Sought.
- 18. Inter-Fund Trades in securities other than Mortgages, will be executed through a registered dealer or otherwise be subject to market integrity requirements.
- National Policy Statement No. 29 (NP 29) sets out guidelines relating to investments in mortgages by a mutual fund that is subject to NP 29, including with respect to the determination of the net asset

value of mortgages, and provides certain protections to investors in such funds.

- 20. Each mortgage held by Funds managed or advised by Phillips, Hager & North Investment Management, an operating division of the Filer, (the PH&N Funds) is valued and serviced by CMLS Financial Ltd. (CMLS). CMLS is an affiliate of Penmor Mortgage Capital Corporation (Penmor). Penmor is the originator for each of the mortgages held by the PH&N Funds. CMLS and Penmor are not related to the Filer; however, two officers of the Filer serve on Board of Directors of Penmor and CMLS on a voluntary basis. Other than the PH&N Funds, the Funds currently do not hold any mortgages valued by CMLS.
- 21. CMLS is a mortgage valuator which uses a risk-based system to independently value mortgages for its clients. CMLS's valuations of the mortgages held by the PH&N Funds have been used by Phillips, Hager & North Investment Management without alteration or adjustment. Accordingly, pursuant to the Exemption Sought, each Mortgage traded between the Funds or between a Fund and a managed account will be valued by CMLS or another independent provider of mortgage valuation services at the price determined in accordance with the provisions of Section III(2)(2.3) of NP 29 and such valuation will be used to interfund trade any such Mortgage without alteration by the Filer.

## Prior Relief to permit Inter-Fund Trades

- 22. A predecessor entity of the Filer, Phillips, Hager & North Investment Management Ltd., was granted an exemption from the self-dealing restrictions contained in the legislation of the Jurisdiction and the Non-Principal Jurisdictions (the Securities Act Self-Dealing Restrictions), which restrictions are substantially equivalent to the 31-103 Self-Dealing Restrictions, pursuant to a decision dated November 23, 2007 (the Existing Relief), to permit the Filer to cause the Funds and Managed Accounts to engage in Inter-Fund Trades.
- 23. The Filer has been relying on the Existing Relief following the repeal of section 127(1)(b) of the Securities Act (British Columbia) and the implementation of NI 31-103 on the basis of section 16.12 of NI 31-103, which provides that a person or company that was entitled to rely on an exemption, waiver or approval granted to it by a regulator or securities regulatory authority relating to a requirement under securities legislation or securities directions existing immediately before NI 31-103 came into force is exempt from any substantially similar provision of NI 31-103 to the same extent and on the same conditions, if any, as contained in the exemption, waiver or approval.

- 24. A predecessor entity of the Filer, RBC Asset Management Inc., was granted an exemption from the application of section 6.1(4) of NI 81-107 to the extent that it requires a purchase or sale of an exchange traded security between one NI 81-102 Fund and another NI 81-102 Fund to comply with section 6.1(2)(e) of NI 81-107 to permit Inter-Fund Trades between one NI 81-102 Fund and another NI 81-102 Fund at the Last Sale Price pursuant to a decision of the Ontario Securities Commission and the securities regulators of Canada on January 18, 2008 (the Last Sale Price Relief).
- 25. The Filer now requests the Exemption Sought to specifically contemplate In-Specie Transactions and Inter-Fund Trades between a Fund and a discretionary account of the Filer or of an affiliate of the Filer, that is managed by the Filer or an affiliate of the Filer, for a client that is not a responsible person.
- 26. The Existing Relief was granted only in British Columbia and Alberta given the applicable facts and legislation at the time which made the relief not required in other provinces and territories of Canada.
- 27. The Filer was formed through the amalgamation of Phillips, Hager & North Investment Management Ltd., with its affiliate, RBC Asset Management Inc., effective November 1, 2010 (the Amalgamation). Following the Amalgamation, the head office of the Filer is located in Ontario. As a result of the change in office from British Columbia, the location of the head office of the predecessor entity, Phillips, Hager & North Investment Management Ltd., to Ontario, certain Inter-Fund Trades may be considered to occur in the Jurisdiction. In addition, the investment decision making structure for the Filer may involve certain Inter-Fund Trades occurring in each of the Non-Principal Jurisdictions.
- 28. Should the Exemption Sought be granted, neither the Filer, nor any affiliate of the Filer, will rely on the Existing Relief.
- None of the Filer, or any affiliate of the Filer or the Funds, is in default of any requirements of securities legislation in the Jurisdiction or any Non-Principal Jurisdiction.

## **In-Specie Transactions**

30. Investments in individual securities may at certain times not be appropriate in certain circumstances for Clients of the Filer or an affiliate of the Filer. Consequently, the Filer may, where authorized under the Discretionary Management Agreement, from time to time invest Client assets in securities of any one or more of the Funds in order to give its Clients the benefit of asset diversification and economies of scale regarding minimum

commission charges on portfolio trades, and generally to facilitate portfolio management.

- 31. The Filer also wishes to be able to enter into transactions that permit payment, in whole or in part, for units or shares of a Fund (Fund Securities) purchased by a Managed Account to be made by making good delivery of portfolio securities held by such Managed Account to a Fund, provided those portfolio securities meet the investment criteria of the Fund.
- 32. Similarly, following a redemption of Fund Securities by a Managed Account, the Filer wishes to be able to enter into transactions that permit payment, in whole or in part, of redemption proceeds to be satisfied by making good delivery of portfolio securities held in the investment portfolio of a Fund to such Managed Account, provided those portfolio securities meet the investment criteria of the Managed Account.
- 33. The Filer anticipates that such In-Specie Transactions will typically occur following a redemption of Fund Securities where a Managed Account invested in such Fund has experienced a change in circumstances which results in the Managed Account being an ideal candidate for direct holdings of individual portfolio securities rather than Fund Securities, or vice versa.
- 34. In addition, the Filer wishes to be able to enter into In-Specie Transactions for purchases and redemptions of Fund Securities between two Funds. This will occur where, as part of its portfolio management, a Fund wishes to obtain exposure to certain investments or category of asset classes invested in by a second Fund by investing in Fund Securities of that second Fund. The Filer wishes to be able to enter into transactions that permit payment, in whole or in part, for the Fund Securities to be made by making good delivery of portfolio securities held by the Fund to the second Fund in which it seeks to invest. Similarly, following a redemption of Fund Securities, the Filer wishes to be able to enter into transactions that permit payment, in whole or in part, of the redemption proceeds to be satisfied by making good delivery of portfolio securities held in the investment portfolio of the Fund being redeemed, provided those portfolio securities meet the investment criteria of the Fund accepting those portfolio securities.
- 35. Each Discretionary Management Agreement or other documentation will contain the authorization of the Client for the Filer (or its affiliate) to engage in In-Specie Transactions on behalf of the Managed Account.
- 36. The Filer (or its affiliate) will value portfolio securities under an In-Specie Transaction using the same values to be used on that day to

calculate the net asset value for the purpose of the issue price or redemption price of Fund Securities.

- 37. Since the Filer or its affiliate, is or will be the portfolio manager of the Managed Accounts and/or the Funds, the Filer or its affiliate would be considered a "responsible person" within the meaning of NI 31-103.
- 38. Prior to entering into an In-Specie Transaction involving a Fund and/or Managed Account, the proposed transaction will be reviewed to determine that the transaction represents the business judgment of the Filer (or its affiliate), uninfluenced by considerations other than the best interests of the Fund and/or Managed Account.

## Decision

The principal regulator is satisfied that the decision meets the test set out in the Legislation for the principal regulator to make the decision.

The decision of the principal regulator under the Legislation is that the Exemption Sought is granted provided that:

## Inter-Fund Trades:

- 1. the Inter-Fund Trade is consistent with the investment objective of the Fund or Managed Account;
- 2. the Filer, or an affiliate of the Filer, as manager of a Fund, refers the Inter-Fund Trade involving a Fund to the IRC in the manner contemplated by section 5.1 of NI 81-107 and the manager and the IRC comply with section 5.4 of NI 81-107 in respect of any standing instructions the IRC provides in connection with the Inter-Fund Trade;
- the IRC of each Fund has approved the Inter-Fund Trade in accordance with the terms of subsection 5.2(2) of NI 81-107;
- 4. in the case of an Inter-Fund Trade between Funds in securities other than Mortgages, the Inter-Fund Trade complies with paragraphs (c) to (g) of subsection 6.1(2) of NI 81-107, except that for purposes of paragraph (e) of subsection 6.1(2) in respect of exchange-traded securities, the current market price of the security may be the Last Sale Price;
- 5. in the case of an Inter-Fund Trade between a Fund and a Managed Account:
  - (a) the Discretionary Management Agreement or other documentation in respect of the Managed Account authorizes the Inter-Fund Trade; and

- (b) where the Inter-Fund Trade involves securities other than Mortgages, the Inter-Fund Trade complies with paragraphs (c) to (g) of subsection 6.1(2) of NI 81-107, except that for purposes of paragraph (e) of subsection 6.1(2) in respect of exchange-traded securities, the current market price of the security may be the Last Sale Price;
- 6. with respect to each Inter-Fund Trade of Mortgages:
  - (a) each Mortgage traded in reliance on the Exemption Sought will comply with Section III (2)(2.1) (b), (c), (e), (f) and (i) of NP 29;
  - (b) each Mortgage traded between a Pooled Fund or a Managed Account and a NI 81-102 Fund in reliance on the Exemption Sought will be a guaranteed mortgage as defined in NI 81-102;
  - (c) each Mortgage traded between a Pooled Fund or a Managed Account and a NI 81-102 Fund subject to NP 29 under s. 20.4 of NI 81-102, will comply with Section III(2)(2.1)(g) of NP 29; and
  - (d) each Mortgage traded between the Funds or between Fund and a Managed Account will be valued by CMLS or another independent provider of mortgage valuation services, at the price determined in accordance with the provisions of Section III (2)(2.3) Arm's Length Transactions Investor's Yield of NP 29;
- 7. the applicable Fund(s) keeps the written records required by section 6.1(2)(g) of NI 81-107; and
- the applicable Fund(s) receives no consideration and the only cost for the trade is the nominal cost incurred by the Fund(s) to print or otherwise display the trade;

## In-Specie Transactions:

- 9. in connection with an In-Specie Transaction where a Managed Account acquires Fund Securities:
  - (a) if the transaction involves the purchase of Fund Securities of an NI 81-102 Fund by the Managed Account, the IRC of the NI 81-102 Fund has approved the In Specie Transaction on behalf of the NI 81-102 Fund in accordance with the terms of section 5.2(2) of NI 81-107;
  - (b) the Filer (or affiliate of the Filer) and the applicable IRC comply with section 5.4 of

NI 81-107 for any standing instructions the applicable IRC provides in connection with the transaction;

- (c) the Filer (or its affiliate) obtains the prior written consent of the Client of the Managed Account before it engages in any In-Specie Transaction;
- (d) the Fund would, at the time of payment, be permitted to purchase the securities;
- the securities are acceptable to the Filer (or its affiliate) as portfolio manager of the Fund and consistent with the Fund's investment objective;
- (f) the value of the securities is at least equal to the issue price of the Fund Securities of the Fund for which they are used as payment, valued as if the securities were portfolio assets of that Fund;
- (g) the account statement next prepared for the Managed Account describes the securities delivered to the Fund and the value assigned to such securities; and
- (h) the Fund will keep written records of each In-Specie Transaction in a financial year of the Fund, reflecting details of the securities delivered to the Fund and the value assigned to such securities, for five years after the end of the financial year, the most recent two years in a reasonably accessible place;
- 10. in connection with an In-Specie Transaction where a Managed Account redeems Fund Securities:
  - (a) if the transaction involves the redemption of Fund Securities of an NI 81-102 Fund by a Managed Account, the applicable IRC of the NI 81-102 Fund has approved the In Specie Transaction on behalf of the NI 81-102 Fund in accordance with the terms of section 5.2(2) of NI 81-107;
  - (b) the Filer (or affiliate of the Filer) and the applicable IRC comply with section 5.4 of NI 81-107 for any standing instructions the applicable IRC provides in connection with the transaction;
  - the Filer (or its affiliate) obtains the prior written consent of the Client of the Managed Account before it engages in an In-Specie Transaction and such consent has not been revoked;
  - (d) the securities are acceptable to the Filer (or its affiliate) as portfolio manager of

the Managed Account and consistent with the Managed Account's investment objective;

- (e) the value of the securities is equal to the amount at which those securities were valued in calculating the net asset value per Fund Security used to establish the redemption price;
- (f) the account statement next prepared for the Managed Account describes the securities delivered to the Managed Account and the value assigned to such securities; and
- (g) the Fund will keep written records of each In-Specie Transaction in a financial year of the Fund, reflecting details of the securities delivered by the Fund and the value assigned to such securities, for five years after the end of the financial year, the most recent two years in a reasonably accessible place;
- 11. in connection with an In-Specie Transaction where a Fund purchases Fund Securities:
  - (a) if the transaction involves the redemption of Fund Securities of an NI 81-102 Fund, the applicable IRC of the NI 81-102 Fund has approved the In Specie Transaction on behalf of the NI 81-102 Fund in accordance with the terms of section 5.2(2) of NI 81-107;
  - (b) the Filer (or affiliate of the Filer) and the applicable IRC comply with section 5.4 of NI 81-107 for any standing instructions the applicable IRC provides in connection with the transaction;
  - (c) the Fund would, at the time of payment, be permitted to purchase the securities;
  - (d) the securities are acceptable to the Filer (or its affiliate) as portfolio manager of the Fund and consistent with such Fund's investment objective;
  - (e) the value of the securities is equal to the issue price of the Fund Securities of the Fund, valued as if the securities were portfolio assets of that Fund; and
  - (f) the Fund will keep written records of each In-Specie Transaction in a financial year of the Fund, reflecting details of the securities delivered to the Fund and the value assigned to such securities, for five years after the end of the financial year, the most recent two years in a reasonably accessible place;

- 12. in connection with an In-Specie Transaction where a Fund redeems Fund Securities:
  - (a) if the transaction involves the redemption of Fund Securities of an NI 81-102 Fund, the applicable IRC of the NI 81-102 Fund has approved the In-Specie Transaction on behalf of the NI 81-102 Fund in accordance with the terms of section 5.2(2) of NI 81-107;
  - (b) the Filer (or affiliate of the Filer) and the applicable IRC comply with section 5.4 of NI 81-107 for any standing instructions the applicable IRC provides in connection with the transaction;
  - (c) the securities are acceptable to the Filer (or its affiliate) as portfolio manager of the Fund and consistent with the Fund's investment objective;
  - (d) the value of the securities is equal to the amount at which those securities were valued in calculating the net asset value per security used to establish the redemption price; and
  - (e) the Fund will keep written records of each In-Specie Transaction in a financial year of the Fund, reflecting details of the securities delivered by the Fund and the value assigned to such securities, for five years after the end of the financial year, the most recent two years in a reasonably accessible place; and
- 13. the Filer does not receive any compensation in respect of any In-Specie Transaction and, in respect of any delivery of securities further to an In-Specie Transaction, the only charges paid by the Managed Account or the applicable Fund is the commission charged by the dealer executing the trade (if any) and/or any administrative charges levied by the custodian.

"Darren McKall" Manager, Investment Funds Ontario Securities Commission

## 2.1.9 CIBC Asset Management Inc.

## Headnote

National Policy 11-203 Process for Exemptive Relief Applications in Multiple Jurisdictions - Exemption from the self-dealing prohibition in section 4.2 of NI 81-102 to permit a fund to engage in forward contracts with a related counterparty on a limited basis - Fund achieves its objective of providing tax-efficient returns by investing in equity securities of Canadian public issuers and entering into forward contracts with one or more counterparties under which the fund forward-sells the Canadian equity securities for a price determined with reference to the performance of an underlying fund - Large size achieved by the fund requires diversification of counterparty risk -Current counterparty is quickly reaching current capacity for the fund and will cap the size of the forward contracts when the capacity is reached - Only two financial institutions, one of which is an affiliate of the manager of the fund, are currently available to act as counterparty under the monthly rolling forward structure of the fund -Terms offered by related counterparty are currently more favourable than those of arm's length counterparties -Relief granted to permit the Fund to enter into forward contracts with the related counterparty subject to certain conditions including, the requirement to obtain the approval of the fund's IRC, a limit on the mark-to-market value of the exposure of the fund under the forward contracts with the related counterparty of no more than 33 1/3% of the net asset value of the Fund, and a requirement that the pricing and terms offered by the related counterparty be at least as favourable as the pricing and terms offered by arm's length counterparties - National Instrument 81-102 Mutual Funds.

## Applicable Legislative Provisions

National Instrument 81-102 Mutual Funds, ss. 4.2, 19.1.

August 31, 2011

IN THE MATTER OF THE SECURITIES LEGISLATION OF ONTARIO (THE JURISDICTION)

#### AND

#### IN THE MATTER OF THE PROCESS FOR EXEMPTIVE RELIEF APPLICATIONS IN MULTIPLE JURISDICTIONS

## AND

#### IN THE MATTER OF CIBC ASSET MANAGEMENT INC. (THE FILER)

## DECISION

## BACKGROUND

The principal regulator in the Jurisdiction has received an application from the Filer for a decision under the securities legislation of the Jurisdiction of the principal regulator (the **Legislation**) for an exemption from section 4.2 of National Instrument 81-102 *Mutual Funds* (**NI 81-102**) pursuant to section 19.1 of NI 81-102 (the **Exemption Sought**), in order for the Renaissance Corporate Bond Capital Yield Fund (the Fund) managed by the Filer to enter into forward contracts (the **Forward Contracts**) with Canadian Imperial Bank of Commerce or an affiliate thereof (**CIBC**).

#### INTERPRETATION

Defined terms contained in National Instrument 14-101 *Definitions* and MI 11-102 have the same meaning in this decision unless otherwise defined.

#### REPRESENTATIONS

This decision is based on the following facts represented by the Filer:

## The Filer

- 1. The Filer is a corporation organized under the laws of Canada and is registered as a portfolio manager, investment fund manager and commodity trading manager in all provinces and territories of Canada.
- 2. The Filer is the investment fund manager, portfolio manager and trustee of the Fund and of the Underlying Fund (defined below).
- 3. The Filer is a wholly-owned subsidiary of CIBC.
- 4. CIBC is a Schedule I bank under the *Bank Act* (Canada).
- 5. The Filer is not in default of securities legislation in any of the jurisdictions.

## The Fund and the Underlying Fund

- 6. The Fund is an open-ended mutual fund trust established under the laws of the Province of Ontario on October 7, 2009.
- 7. The Fund is a reporting issuer in every jurisdiction in Canada. It offers its securities for sale to the general public under a simplified prospectus filed in every jurisdiction in Canada.
- 8. The Fund is not in default of securities legislation in any of the jurisdictions.
- The investment objective of the Fund is to seek to generate tax-efficient returns, primarily through exposure to a corporate bond fund that will invest primarily in bonds, debentures, notes, and other debt instruments of Canadian issuers (the

**Reference Securities**). The Fund may, however, also invest directly in the Reference Securities where the Fund considers it would be beneficial to unitholders to do so.

- 10. To achieve its investment objective, the Fund currently obtains exposure to Renaissance Corporate Bond Fund (the **Underlying Fund**) by investing in equity securities of Canadian public issuers and entering into Forward Contracts with one or more counterparties under which the Fund will forward-sell the Canadian equity securities for a price determined with reference to the total return of an investment in units of the Underlying Fund.
- 11. The Underlying Fund is a reporting issuer in every jurisdiction in Canada. It currently offers Class O units under a simplified prospectus. Such units are not offered for sale to the general public but rather are only available to certain eligible investors. The Underlying Fund invests primarily in bonds, debentures, notes, and other debt instruments of Canadian issuers.
- 12. The Underlying Fund is not in default of securities legislation in any of the jurisdictions.
- 13. In order to hedge its obligation under the Forward Contracts, the counterparty will likely, but is not required to, purchase securities of the Underlying Fund. As a result, other than any units continued to be held by the Filer due to the obligation to seed the Underlying Fund, all of the units of the Underlying Fund will be held by the counterparties.
- 14. The investment exposure of the Fund to the Underlying Fund does, and will continue to, comply with the requirements of section 2.5 of NI 81-102 relating to investments in other funds.

## The Forward Contracts

- 15. The Forward Contracts provide exposure to the performance of the Underlying Fund.
- 16. The Forward Contracts consist of monthly rolling forward contracts. The terms of the Forward Contracts provide that they may be partially settled prior to their maturity. If there is a partial pre-settlement, the Fund will sell Canadian equity securities of one or more issuers to the counterparty of an amount equal to the actual redemption proceeds (together with any cash distributions in respect of the redeemed securities) that an investor in the Underlying Fund would receive at the relevant time for a related number of securities of the Underlying Fund. If there is a partial pre-settlement prior to maturity, the Fund will realize a capital gain or a capital loss for tax purposes on the sale of Canadian equity securities, even if the Fund elects to use the

proceeds from the pre-settlement to invest in other Canadian equity securities.

- 17. The underlying interest of the Forward Contracts, being the units of the Underlying Fund, has objective and transparent pricing because the net asset value of the Underlying Fund is determined daily in accordance with the Filer's valuation policies and is calculated by a third party valuation agent, which policies are identical for all of the funds under its management.
- 18. The underlying interest of the Forward Contracts is selected by the Filer and is not influenced by a counterparty.
- 19. The Forward Contracts are entered into by the Fund in accordance with the requirements of NI 81-102, including in particular sections 2.7 and 2.8 thereof.

## The Counterparties

- 20. Since the Fund began offering its securities to the public in October 2009, the Fund has been using a single counterparty (**Counterparty 1**) under the Forward Contracts. Counterparty 1 is a major financial institution that is at arm's length with the Fund and the Filer.
- 21. The Filer wishes to cause the Fund to use another counterparty in addition to Counterparty 1 for the Fund's Forward Contracts for the following reasons:
  - (a) The Fund has grown dramatically since inception and, as at August 23, 2011, has a net asset value of approximately \$ 1.2 Billion. Given the large size of the Fund, the Filer now considers that there is significant risk to the Fund of continuing to deal with Counterparty 1 as the sole counterparty under the Forward Contracts and therefore wishes to diversify the Fund's counterparty risk by dealing with at least one other counterparty;
  - (b) Counterparty 1 has advised the Filer that it is quickly reaching current capacity for the Fund and will cap the size of the Forward Contracts when the capacity has been reached.
- 22. The Filer has considered causing the Fund to invest directly in the Reference Securities. However, in order not to compromise the investment objective of the Fund that is to generate tax efficient returns, the Filer has determined that it could not invest directly in the Reference Securities an amount of the net asset value of the Fund sufficient to achieve the Filer's goal of diversifying the Fund's counterparty risk.

As a result, the Fund would remain largely exposed to Counterparty 1 as the current counterparty.

- 23. The Filer has performed an assessment of the market availability of providers of forward-sale contracts which resulted in only two financial institutions currently being available to act as counterparty under the monthly rolling forward structure of the Fund.
- 24. Those two Canadian financial institutions that are, as of the date of this Decision, available to enter into the Forward Contracts with the Fund include CIBC and an arm's length financial institution (Counterparty 2).
- 25. Subject to the Fund being granted the Exemption Sought, CIBC is available to act as related counterparty under the Forward Contracts at a price that is currently more favourable than the price and terms offered by Counterparty 1 and Counterparty 2.

# **Conflict of Interest**

- 26. In the interest of maintaining a service that is fundamental for the Fund to achieve its investment objective of generating tax-efficient returns, without having to necessarily incur increased costs for the Fund and its securityholders, the Filer wishes to retain CIBC as additional counterparty under the Fund's Forward Contracts.
- But for the Exemption Sought, section 4.2 of NI 81-102 would prohibit the Fund from purchasing a security from, or selling a security to, an affiliate or associate of the Filer, unless the conditions of section 4.3 of NI 81-102 are met.
- 28. On settlement of the Forward Contracts, the Fund will sell to CIBC the Canadian equity securities for a price that is different from the price prescribed in the exception available under paragraph 4.3(1)(b).
- 29. The Filer will only enter into the Forward Contracts with CIBC if the pricing terms offered by CIBC under the Forward Contracts are at least as favourable as the pricing terms the Filer can get from third party counterparties for similar size exposure and at least as favourable as the pricing terms committed by CIBC to managers of third party funds of similar size to the Fund.
- 30. The benefit of the transaction to CIBC is the forward fee that CIBC will receive on the transaction.
- 31. The Filer has established policies relating to the use of a related party as a counterparty in derivative transactions with the Fund.

32. The entering into of the Forward Contracts with CIBC by the Fund will represent the business judgment of the Filer uninfluenced by considerations other than the best interests of the Fund.

# DECISION

The principal regulator is satisfied that the decision meets the test set out in the Legislation for the principal regulator to make the decision.

The decision of the principal regulator under the Legislation is that the Exemption Sought is granted provided that:

- the Filer , in accordance with subsection I. 5.2(1) of National Instrument 81-107 Independent Review Committee for Investment Funds (NI 81-107), obtain the approval of the Fund's Independent Review Committee (IRC) before it may use CIBC as counterparty under the Forward Contracts with the Fund, and the IRC provides such approval in accordance with subsection 5.2(2) of NI 81-107;
- II. the Filer complies with section 5.1 of NI 81-107, and the Filer and the IRC of the Fund comply with section 5.4 of NI 81-107 for any standing instructions the IRC provides in connection with the Fund's use of CIBC as counterparty under the Forward Contracts;
- III. the mark-to-market value of the exposure of the Fund under the Forward Contracts with CIBC does not exceed 33 1/3% of the net asset value of the Fund;
- IV. the pricing terms of the Forward Contracts offered by CIBC to the Fund are at least as favourable as the pricing terms the Filer can get from arm's length counterparties for similar size exposure and at least as favourable as the pricing terms committed by CIBC to managers of third party funds of similar size to the Fund;
- V. the Filer's policy in relation to the Forward Contracts with CIBC will be reviewed and assessed on a quarterly basis by the IRC in accordance with section 4.2 of NI 81-107; and
- VI. the simplified prospectus of the Fund discloses in the Investment Strategy section of the prospectus:

- the fact that subject to the Exemption Sought being granted, the Fund may enter into the Forward Contracts with CIBC;
  - (ii) the relationship that exists between the Fund, the Filer and CIBC; and
  - (iii) the extent to which the Fund may be exposed to CIBC, in accordance with condition III above.

"Raymond Chan" Manager, Investment Funds Ontario Securities Commission

## 2.1.10 CIBC Asset Management Inc.

## Headnote

National Policy 11-203 Process for Exemptive Relief Applications in Multiple Jurisdictions - Exemption from the self-dealing prohibition in section 4.2 of NI 81-102 to permit a fund to engage in forward contracts with a related counterparty on a limited basis and revocation of prior decision - Fund achieves its objective of providing taxefficient returns by investing in equity securities of Canadian public issuers and entering into forward contracts with one or more counterparties under which the fund forward-sells the Canadian equity securities for a price determined with reference to the performance of an underlying fund - Large size achieved by the fund requires diversification of counterparty risk - Current counterparty is quickly reaching current capacity for the fund and will cap the size of the forward contracts when the capacity is reached - Only two financial institutions, one of which is an affiliate of the manager of the fund, are currently available to act as counterparty under the monthly rolling forward structure of the fund - Terms offered by related counterparty are currently more favourable than those of arm's length counterparties - Relief granted to permit the Fund to enter into forward contracts with the related counterparty subject to certain conditions including, the requirement to obtain the approval of the fund's IRC, a limit on the underlying market exposure of the forward contracts with the related counterparty of no more than 33 1/3% of the net asset value of the Fund on a daily mark-to-market basis, and a requirement that the pricing and terms offered by the related counterparty be at least as favourable as the pricing and terms offered by arm's length counterparties -Prior decision revoked and replaced - National Instrument 81-102 Mutual Funds.

# Applicable Legislative Provisions

National Instrument 81-102 Mutual Funds, ss. 4.2, 19.1.

September 19, 2011

#### IN THE MATTER OF THE SECURITIES LEGISLATION OF ONTARIO (THE JURISDICTION)

AND

IN THE MATTER OF THE PROCESS FOR EXEMPTIVE RELIEF APPLICATIONS IN MULTIPLE JURISDICTIONS

AND

IN THE MATTER OF CIBC ASSET MANAGEMENT INC. (THE FILER)

## DECISION

## BACKGROUND

The principal regulator in the Jurisdiction has received an application from the Filer for a decision under the securities legislation of the Jurisdiction of the principal regulator (the **Legislation**) for:

- (a) an exemption from section 4.2 of National Instrument 81-102 *Mutual Funds* (NI 81-102) pursuant to section 19.1 of NI 81-102 (the Exemption Sought), in order for the Renaissance Corporate Bond Capital Yield Fund (the Fund) managed by the Filer to enter into forward contracts (the Forward Contracts) with Canadian Imperial Bank of Commerce or an affiliate thereof (CIBC); and
- (b) a revocation of the decision dated August 31, 2011 (the **Prior Decision**) granting the Fund relief from section 4.2 of NI 81-102 to enter into the Forward Contracts with CIBC.

# INTERPRETATION

Defined terms contained in National Instrument 14-101 *Definitions* and MI 11-102 have the same meaning in this decision unless otherwise defined.

#### REPRESENTATIONS

This decision is based on the following facts represented by the Filer:

#### The Filer

- 1. The Filer is a corporation organized under the laws of Canada and is registered as a portfolio manager, investment fund manager and commodity trading manager in all provinces and territories of Canada.
- 2. The Filer is the investment fund manager, portfolio manager and trustee of the Fund and of the Underlying Fund (defined below).
- 3. The Filer is a wholly-owned subsidiary of CIBC.
- 4. CIBC is a Schedule I bank under the *Bank Act* (Canada).
- 5. The Filer is not in default of securities legislation in any of the jurisdictions.

## The Fund and the Underlying Fund

- 6. The Fund is an open-ended mutual fund trust established under the laws of the Province of Ontario on October 7, 2009.
- 7. The Fund is a reporting issuer in every jurisdiction in Canada. It offers its securities for sale to the general public under a simplified prospectus filed in every jurisdiction in Canada.

- 8. The Fund is not in default of securities legislation in any of the jurisdictions.
- 9. The investment objective of the Fund is to seek to generate tax-efficient returns, primarily through exposure to a corporate bond fund that will invest primarily in bonds, debentures, notes, and other debt instruments of Canadian issuers (the **Reference Securities**). The Fund may, however, also invest directly in the Reference Securities where the Fund considers it would be beneficial to unitholders to do so.
- 10. To achieve its investment objective, the Fund currently obtains exposure to Renaissance Corporate Bond Fund (the **Underlying Fund**) by investing in equity securities of Canadian public issuers and entering into Forward Contracts with one or more counterparties under which the Fund will forward-sell the Canadian equity securities for a price determined with reference to the total return of an investment in units of the Underlying Fund.
- 11. The Underlying Fund is a reporting issuer in every jurisdiction in Canada. It currently offers Class O units under a simplified prospectus. Such units are not offered for sale to the general public but rather are only available to certain eligible investors. The Underlying Fund invests primarily in bonds, debentures, notes, and other debt instruments of Canadian issuers.
- 12. The Underlying Fund is not in default of securities legislation in any of the jurisdictions.
- 13. In order to hedge its obligation under the Forward Contracts, the counterparty will likely, but is not required to, purchase securities of the Underlying Fund. As a result, other than any units continued to be held by the Filer due to the obligation to seed the Underlying Fund, all of the units of the Underlying Fund will be held by the counterparties.
- 14. The investment exposure of the Fund to the Underlying Fund does, and will continue to, comply with the requirements of section 2.5 of NI 81-102 relating to investments in other funds.

## The Forward Contracts

- 15. The Forward Contracts provide exposure to the performance of the Underlying Fund.
- 16. The Forward Contracts consist of monthly rolling forward contracts. The terms of the Forward Contracts provide that they may be partially settled prior to their maturity. If there is a partial pre-settlement, the Fund will sell Canadian equity securities of one or more issuers to the counterparty of an amount equal to the actual

redemption proceeds (together with any cash distributions in respect of the redeemed securities) that an investor in the Underlying Fund would receive at the relevant time for a related number of securities of the Underlying Fund. If there is a partial pre-settlement prior to maturity, the Fund will realize a capital gain or a capital loss for tax purposes on the sale of Canadian equity securities, even if the Fund elects to use the proceeds from the pre-settlement to invest in other Canadian equity securities.

- 17. The underlying interest of the Forward Contracts, being the units of the Underlying Fund, has objective and transparent pricing because the net asset value of the Underlying Fund is determined daily in accordance with the Filer's valuation policies and is calculated by a third party valuation agent, which policies are identical for all of the funds under its management.
- 18. The underlying interest of the Forward Contracts is selected by the Filer and is not influenced by a counterparty.
- 19. The Forward Contracts are entered into by the Fund in accordance with the requirements of NI 81-102, including in particular sections 2.7 and 2.8 thereof.

## The Counterparties

- 20. Since the Fund began offering its securities to the public in October 2009, the Fund has been using a single counterparty (**Counterparty 1**) under the Forward Contracts. Counterparty 1 is a major financial institution that is at arm's length with the Fund and the Filer.
- 21. The Filer wishes to cause the Fund to use another counterparty in addition to Counterparty 1 for the Fund's Forward Contracts for the following reasons:
  - (a) The Fund has grown dramatically since inception and, as at August 23, 2011, has a net asset value of approximately \$ 1.2 Billion. Given the large size of the Fund, the Filer now considers that there is significant risk to the Fund of continuing to deal with Counterparty 1 as the sole counterparty under the Forward Contracts and therefore wishes to diversify the Fund's counterparty risk by dealing with at least one other counterparty;
  - (b) Counterparty 1 has advised the Filer that it is quickly reaching current capacity for the Fund and will cap the size of the Forward Contracts when the capacity has been reached.

- 22. The Filer has considered causing the Fund to invest directly in the Reference Securities. However, in order not to compromise the investment objective of the Fund that is to generate tax efficient returns, the Filer has determined that it could not invest directly in the Reference Securities an amount of the net asset value of the Fund sufficient to achieve the Filer's goal of diversifying the Fund's counterparty risk. As a result, the Fund would remain largely exposed to Counterparty 1 as the current counterparty.
- 23. The Filer has performed an assessment of the market availability of providers of forward-sale contracts which resulted in only two financial institutions currently being available to act as counterparty under the monthly rolling forward structure of the Fund.
- 24. Those two Canadian financial institutions that are, as of the date of this Decision, available to enter into the Forward Contracts with the Fund include CIBC and an arm's length financial institution (**Counterparty 2**).
- 25. Subject to the Fund being granted the Exemption Sought, CIBC is available to act as related counterparty under the Forward Contracts at a price that is currently more favourable than the price and terms offered by Counterparty 1 and Counterparty 2.

# **Conflict of Interest**

- 26. In the interest of maintaining a service that is fundamental for the Fund to achieve its investment objective of generating tax-efficient returns, without having to necessarily incur increased costs for the Fund and its securityholders, the Filer wishes to retain CIBC as additional counterparty under the Fund's Forward Contracts.
- But for the Exemption Sought, section 4.2 of NI 81-102 would prohibit the Fund from purchasing a security from, or selling a security to, an affiliate or associate of the Filer, unless the conditions of section 4.3 of NI 81-102 are met.
- 28. On settlement of the Forward Contracts, the Fund will sell to CIBC the Canadian equity securities for a price that is different from the price prescribed in the exception available under paragraph 4.3(1)(b).
- 29. The Filer will only enter into the Forward Contracts with CIBC if the pricing terms offered by CIBC under the Forward Contracts are at least as favourable as the pricing terms the Filer can get from third party counterparties for similar size exposure and at least as favourable as the pricing terms committed by CIBC to managers of third party funds of similar size to the Fund.

- 30. The benefit of the transaction to CIBC is the forward fee that CIBC will receive on the transaction.
- 31. The Filer has established policies relating to the use of a related party as a counterparty in derivative transactions with the Fund.
- 32. The entering into of the Forward Contracts with CIBC by the Fund will represent the business judgment of the Filer uninfluenced by considerations other than the best interests of the Fund.

# **Prior Decision**

33. The Prior Decision granted the Exemption Sought subject to a number of conditions, including that the mark-to-market value of the exposure of the Fund under the Forward Contracts with CIBC not exceed 33 1/3% of the net asset value of the Fund. That condition imprecisely stated how the Fund's exposure to CIBC as counterparty was to be calculated and must be clarified.

# DECISION

The principal regulator is satisfied that the decision meets the test set out in the Legislation for the principal regulator to make the decision.

The decision of the principal regulator under the Legislation is that:

- (a) the Exemption Sought is granted provided that:
  - I. the Filer, in accordance with subsection 5.2(1) of National Instrument 81-107 Independent Review Committee for Investment Funds (NI 81-107), obtain the approval of the Fund's Independent Review Committee (IRC) before it may use CIBC as counterparty under the Forward Contracts with the Fund, and the IRC provides such approval in accordance with subsection 5.2(2) of NI 81-107;
  - II. the Filer complies with section 5.1 of NI 81-107, and the Filer and the IRC of the Fund comply with section 5.4 of NI 81-107 for any standing instructions the IRC provides in connection with the Fund's use of CIBC as counterparty under the Forward Contracts;
  - III. the underlying market exposure of the Forward Contracts with CIBC does not exceed 33?% of the net asset value of the Fund on a daily mark-to-market basis;

- IV. the pricing terms of the Forward Contracts offered by CIBC to the Fund are at least as favourable as the pricing terms the Filer can get from arm's length counterparties for similar size exposure and at least as favourable as the pricing terms committed by CIBC to managers of third party funds of similar size to the Fund;
- V. the Filer's policy in relation to the Forward Contracts with CIBC will be reviewed and assessed on a quarterly basis by the IRC in accordance with section 4.2 of NI 81-107; and
- VI. the simplified prospectus of the Fund discloses in the Investment Strategy section of the prospectus:
  - the fact that subject to the Exemption Sought being granted, the Fund may enter into the Forward Contracts with CIBC;
  - (ii) the relationship that exists between the Fund, the Filer and CIBC; and
  - (ii) the extent to which the Fund may be exposed to CIBC, in accordance with condition III above; and
- (b) the Prior Decision is revoked and replaced by this decision.

"Raymond Chan" Manager, Investment Funds Ontario Securities Commission

## 2.1.11 Fortis Inc. et al.

## Headnote

Multilateral Instrument 11-102 Passport System and National Policy 11-203 Process for Exemptive Relief applications in Multiple Jurisdictions – National Instrument 52-107, s. 9.1 Acceptable Accounting Principles, Auditing Standards and Reporting Currency – the Filers request relief from the requirements under paragraph 2.1(2)(e) and subsection 4.2(1) of National Instrument 52-107 Acceptable Accounting Principles and Auditing Standards (NI 52-107) that "any other financial statements" be prepared in accordance with Canadian GAAP – Part V (the Exemption Sought) to permit the Filers to prepare "any other financial statements" in accordance with U.S. GAAP for the year ended December 31, 2011.

## Applicable Legislative Provisions

National Instrument 52-107 Acceptable Accounting Principles and Auditing Standard, s. 5.1.

September 20, 2011

IN THE MATTER OF THE SECURITIES LEGISLATION OF ONTARIO (the "Jurisdiction")

AND

## IN THE MATTER OF THE PROCESS FOR EXEMPTIVE RELIEF APPLICATIONS IN MULTIPLE JURISDICTIONS

## AND

#### IN THE MATTER OF FORTIS INC. ("Fortis"), ON BEHALF OF ITSELF AND FORTISBC HOLDINGS INC., FORTISBC ENERGY INC., FORTISBC INC., FORTISALBERTA INC., NEWFOUNDLAND POWER INC. AND CARIBBEAN UTILITIES COMPANY, LTD.

# DECISION

## Background

The principal regulator in the Jurisdiction (the **"Principal Regulator**") has received an application from Fortis for a decision under the securities legislation of the Jurisdiction (the **"Legislation**") of the Principal Regulator exempting Fortis and its reporting issuer subsidiaries, FortisBC Holdings Inc., FortisBC Energy Inc., FortisBC Inc., FortisAlberta Inc., Newfoundland Power Inc. and Caribbean Utilities Company, Ltd. (collectively, the **"Subsidiaries"** and, together with Fortis, the **"Filers"**), from the requirements under sections 2.1(2)(e) and 4.2(1) of National Instrument 52-107 – *Acceptable Accounting Principles and Auditing Standards* (**"NI 52-107**") that "any other financial statements" be prepared in accordance with

the financial reporting standards applicable to such publicly accountable enterprise (the **"Exemption Sought**") to permit each of the Filers to prepare and file on the System for Electronic Document Analysis and Retrieval (**"SEDAR**"), subsequent to filing its audited annual financial statements for the fiscal year ended December 31, 2011 (**"Fiscal 2011**") as required by sections 4.1 and 4.2 of National Instrument 51-102 – *Continuous Disclosure Obligations*, prepared in accordance with Canadian GAAP – Part V (as such term is defined in Part 4 of NI 52-107), as permitted for a "qualifying entity" pursuant to section 5.4 of NI 52-107, comparative audited annual financial statements for Fiscal 2011, prepared in accordance with United States generally accepted accounting principles (**"U.S. GAAP"**).

Under the Process for Exemptive Relief Applications in Multiple Jurisdictions (for a passport application):

- (a) the Ontario Securities Commission is the Principal Regulator for this application; and
- (b) the Filers have provided notice that section 4.7(1) of Multilateral Instrument 11-102 – Passport System ("MI 11-102") is intended to be relied upon in each of British Columbia, Alberta, Saskatchewan, Manitoba, Quebec, New Brunswick, Nova Scotia, Prince Edward Island, Newfoundland and Labrador, the Yukon Territory, the Northwest Territories and Nunavut.

## Interpretation

Terms defined in National Instrument 14-101 – *Definitions*, MI 11-102 and NI 52-107 have the same meaning if used in this decision, unless otherwise defined.

## Representations

This decision is based on the following facts represented by the Filers:

## Fortis Inc.

- 1. Fortis is principally a diversified utility holding company and was continued under the *Corporations Act* (Newfoundland and Labrador) on August 28, 1987. The head office of Fortis is in St. John's, Newfoundland and Labrador.
- 2. Fortis is a reporting issuer or equivalent in the Jurisdiction and each of the Passport Jurisdictions other than the Yukon Territory, the Northwest Territories and Nunavut and, to its knowledge, is not in default of securities legislation in any jurisdiction in Canada.

## FortisBC Holdings Inc.

3. FortisBC Holdings Inc. (**"FHI**") is a utility holding company incorporated under the laws of British

Columbia. Its articles were amended on March 1, 2011 to change its name to FortisBC Holdings Inc. The head office of FHI is in Vancouver, British Columbia.

4. FHI is a reporting issuer or equivalent in the Jurisdiction and each of the Passport Jurisdictions and, to its knowledge, is not in default of securities legislation in any jurisdiction in Canada.

# FortisBC Energy Inc.

- FortisBC Energy Inc. ("FEI") is a gas distribution company incorporated under the laws of British Columbia. Its articles were amended on March 1, 2011 to change its name to FortisBC Energy Inc. The head office of FEI is in Vancouver, British Columbia.
- 6. FEI is a reporting issuer or equivalent in the Jurisdiction and each of the Passport Jurisdictions and, to its knowledge, is not in default of securities legislation in any jurisdiction in Canada.

# FortisBC Inc.

- 7. FortisBC Inc. (**"FBC"**) is an integrated electric utility incorporated under the laws of British Columbia. The head office of FBC is in Kelowna, British Columbia.
- 8. FBC is a reporting issuer or equivalent in the Jurisdiction and each of the Passport Jurisdictions other than the Yukon Territory, the Northwest Territories and Nunavut and, to its knowledge, is not in default of securities legislation in any jurisdiction in Canada.

# FortisAlberta Inc.

- 9. FortisAlberta Inc. ("**FAB**") is an electricity distribution company incorporated under the laws of Alberta. The head office of FAB is in Calgary, Alberta.
- 10. FAB is a reporting issuer or equivalent in the Jurisdiction and each of the Passport Jurisdictions other than the Yukon Territory, the Northwest Territories and Nunavut and, to its knowledge, is not in default of securities legislation in any jurisdiction in Canada.

# Newfoundland Power Inc.

- 11. Newfoundland Power Inc. ("**NPI**") is an integrated electric utility incorporated under the laws of Newfoundland and Labrador. The head office of NPI is located in St. John's, Newfoundland and Labrador.
- 12. NPI is a reporting issuer or equivalent in the Jurisdiction and each of the Passport Jurisdictions other than the Yukon Territory, the Northwest

Territories and Nunavut and, to its knowledge, is not in default of securities legislation in any jurisdiction in Canada.

Caribbean Utilities Company, Ltd.

- 13. Caribbean Utilities Company, Ltd. (**"CUC"**) is an integrated electric utility incorporated under the laws of the Cayman Islands. The head office of CUC is located in Grand Cayman, Cayman Islands.
- 14. CUC is a reporting issuer or equivalent in the Jurisdiction and each of the Passport Jurisdictions other than the Yukon Territory, the Northwest Territories and Nunavut and, to its knowledge, is not in default of securities legislation in any jurisdiction in Canada.

General

- 15. As 'qualifying entities' for the purposes of section 5.4 of NI 52-107, each of the Filers is permitted by that provision to prepare their financial statements for Fiscal 2011 in accordance with Canadian GAAP - Part V of the Handbook.
- 16. Each of the Filers has been granted exemptive relief pursuant to the legislation in Re Fortis Inc., on Behalf of Itself and FortisBC Holdings Inc., FortisBC Energy Inc., FortisBC Inc., FortisAlberta Inc., Newfoundland Power Inc. and Caribbean Utilities Company, Ltd., (2011) 34 OSCB 6705 (the "U.S. GAAP Relief"), which exempts the Filers from the requirement of section 3.2 of NI 52-107 that they prepare their financial statements in accordance with Canadian GAAP applicable to publicly accountable enterprises and allows the Filers to prepare their financial statements in accordance with U.S. GAAP for the financial years that begin on or after January 1, 2012 but before January 1, 2015. None of the Filers is, will become or will be deemed to be an "SEC issuer", as defined in NI 52-107, as a result of the U.S. GAAP Relief.
- 17. Part 3 of NI 52-107 (which will apply to the Filers commencing on January 1, 2012, as modified by the U.S. GAAP Relief) does not require any U.S. GAAP financial statements to contain a reconciliation that would describe the differences between Canadian GAAP and U.S. GAAP (such as the disclosure required under section 4.7 of NI 52-107 for financial years beginning before January 1, 2011, or in the case of a "qualifying entity" pursuant to section 5.4 of NI 52-107, January 1, 2012).

# Decision

The Principal Regulator is satisfied that the decision meets the test set out in the Legislation for the Principal Regulator to make the decision.

- 18. The decision of the Principal Regulator under the Legislation is that the Exemption Sought is granted provided that:
  - (a) the U.S. GAAP comparative annual audited financial statements of each Filer for Fiscal 2011 are filed subsequent to the filing of the Canadian GAAP annual audited financial statements for Fiscal 2011 of such Filer and prior to the filing by such Filer of its unaudited interim financial statements as at and for the three months ended March 31, 2012, which will be prepared in accordance with U.S. GAAP;
  - (b) the U.S. GAAP comparative annual audited financial statements of each Filer for Fiscal 2011 contain all of the information which would have been required by subsections (a) and (b) of section 4.7(1) of NI 52-107, if such sections are read as requiring only one set of reconciled annual financial statements; and
  - (c) the U.S. GAAP audited financial statements of each Filer are filed on SEDAR under the "Other" documents category with an explanatory cover note.

DATED at Toronto, this 20th day of September 2011

"Cameron McInnis" Chief Accountant Ontario Securities Commission

## 2.1.12 Goodman & Company, Investment Counsel Ltd. et al.

## Headnote

National Policy 11-203 Process for Exemptive Relief Applications in Multiple Jurisdictions – variation of previously granted relief that permitted a mutual fund that invests primarily in the energy sector to invest in standardized futures with underlying interests in oil and natural gas for hedging and non-hedging purposes – relief to permit standardized futures to be purchased on the NYMEX or ICE Futures Europe – the standardized future is traded only for cash or an offsetting standardized future contract and the standardized future is sold at least one day prior to the date on which delivery of the underlying commodity is due under the standardized future – relief is subject to limits on investments in the standardized futures for both hedging and non-hedging purposes – National Instrument 81-102 Mutual Funds.

#### Applicable Legislative Provisions

National Instrument 81-102 Mutual Funds, ss. 2.3(h), 19.1.

September 19, 2011

IN THE MATTER OF THE SECURITIES LEGISLATION OF ONTARIO (the "Jurisdiction")

AND

IN THE MATTER OF THE PROCESS FOR EXEMPTIVE RELIEF APPLICATIONS IN MULTIPLE JURISDICTIONS

AND

IN THE MATTER OF GOODMAN & COMPANY, INVESTMENT COUNSEL LTD. (the "Filer")

AND

#### IN THE MATTER OF DYNAMIC STRATEGIC ENERGY CLASS (PREVIOUSLY DYNAMIC GLOBAL ENERGY CLASS) (the "Fund")

#### DECISION

#### Background

The principal regulator in the Jurisdiction has received an application from the Filer on behalf of the Fund of which the Filer is the manager and adviser and to which National Instrument 81-102 *Mutual Funds* ("**NI 81-102**") applies for a decision under the securities legislation of the Jurisdiction of the principal regulator ("**Legislation**"):

- exempting the Fund from section 2.3(h) of NI 81-102 to enable the Fund to invest in standardized futures (as such term is defined in section 1.1 of NI 81-102) with underlying interests in sweet crude oil or natural gas, for hedging and nonhedging purposes, to reduce volatility in the Fund's portfolio, when and to the extent the Filer is concerned about the volatility of securities in the oil and gas sector; and
- (ii) revoking the Original Decision (as defined below);

## (together, the "Exemption Sought").

Under the Process for Exemptive Relief Applications in Multiple Jurisdictions (for a passport application):

- (a) the Ontario Securities Commission (the "**OSC**") is the principal regulator for this application, and
- (b) the Filer has provided notice that section 4.7(1) of Multilateral Instrument 11-102 Passport System is intended to be relied upon in each of the other provinces and territories of Canada (together with Ontario, the "Jurisdictions").

## Interpretation

Terms defined in National Instrument 14-101 *Definitions*, NI 81-102 and National Instrument 81-107 *Independent Review Committee for Investment Funds* ("**NI 81-107**") have the same meaning if used in this decision, unless otherwise defined. References to "oil" and "gas" in this application are to sweet crude oil and natural gas, respectively.

## Representations

- 1. The Filer is a corporation existing under the laws of the Province of Ontario, is registered with the OSC as an adviser in the category of portfolio manager, is further registered in that category in each of British Columbia, Alberta, Manitoba, Saskatchewan, Quebec, New Brunswick, Nova Scotia and Prince Edward Island and is registered as a commodity trading manager and investment fund manager with the OSC.
- 2. The Fund is an open-end mutual fund. The Fund is a class of the Dynamic Global Fund Corporation, a mutual fund corporation existing under the laws of the Province of Ontario, and is one of the group of Dynamic Funds managed by the Filer.
- 3. The securities of the Fund are qualified for distribution in each of the Jurisdictions pursuant to a simplified prospectus (the "**Prospectus**") and annual information form (the "**Annual Information Form**") that have been prepared and filed in accordance with the securities legislation of the respective Jurisdictions. The Fund is, accordingly, a reporting issuer in all of the Jurisdictions.

- 4. Neither the Filer nor the Fund is in default of securities legislation in any of the Jurisdictions.
- 5. Pursuant to a decision of the principal regulator In the Matter of Goodman & Company, Investment Counsel Ltd. and Dynamic Global Energy Class dated March 22, 2011 (the "Original Decision"), the Fund received exemptive relief from the prohibition in section 2.3(h) of NI 81-102 to enable the Fund to invest in standardized futures with underlying interests in sweet crude oil or natural gas, for hedging and non-hedging purposes, subject to certain conditions, including that such purchases be made on the New York Mercantile Exchange (the "NYMEX").
- 6. The investment objectives and investment strategies of the Fund permit portfolio investments in oil and gas securities, and the use of derivatives to hedge against losses from changes in the prices of the Fund's investments and to gain exposure to individual securities and markets and/or to generate income.
- 7. The prices of oil and gas can be volatile, and the Filer has determined that it would be in the best interests of the Fund and its securityholders for the Filer to have the ability to implement appropriate risk management and diversification strategies for the Fund in connection with price fluctuations and volatility in securities of issuers in the oil and gas sector.
- 8. The Filer considered a number of alternative strategies for risk management and portfolio diversification with respect to the prices of oil and gas, and has determined that the use of standardized futures contracts where the underlying interests are oil and gas, for hedging and non-hedging purposes, primarily as a means of reducing the volatility that can result from the changing prices of securities of issuers in the oil and gas sector is optimal from a number of perspectives including in respect of liquidity, cost, complexity and diversification.
- 9. Pursuant to the Original Decision, the Fund was permitted to trade in standardized futures contracts on the NYMEX. The Filer has determined that the Brent and West Texas Intermediate crude futures contracts traded on the ICE Futures Europe ("ICE Europe") represent the world's leading sweet crude oil pricing benchmarks because ICE Europe's trading volume in such contracts represents a significant amount of the global supply of such commodities. Accordingly, the Filer now wishes to be able to trade standardized futures on the NYMEX and ICE Europe.
- 10. ICE Europe is a London-based futures exchange which hosts approximately half of the world's daily

trade in crude and refined oil futures contracts. ICE Europe is subject to the supervision of the United Kingdom's Financial Services Authority.

11. The standardized futures traded by the Fund on the NYMEX and ICE Europe will be traded for cash or an offsetting contract to satisfy the Fund's obligations in a standardized future.

## Decision

The principal regulator is satisfied that the decision meets the test set out in the Legislation for the principal regulator to make the decision.

The decision of the principal regulator under the Legislation is that the Exemption Sought is granted provided that:

- (a) the purchases, uses and sales of standardized futures which have underlying interests in oil or gas are made in accordance with the provisions otherwise relating to the use of specified derivatives for hedging and non-hedging purposes in NI 81-102, National Mutual Instrument 81-101 Fund Prospectus Disclosure and National Instrument 81-106 Investment Fund Continuous Disclosure:
- (b) a standardized futures contract will be traded only for cash or an offsetting standardized future contract to satisfy the obligations under the standardized future and will be sold at least one day prior to the date on which delivery of the underlying commodity is due under the standardized future;

- the purchase of a standardized future will be effected through the NYMEX or ICE Europe;
- (d) the Fund will not purchase a standardized futures contract for hedging purposes if, immediately following the purchase, the Fund would hold standardized futures contracts for hedging purposes relating to barrels of oil and/or British Thermal Units of gas representing an aggregate value that exceeds 80% of the total net assets of the Fund at that time;
- (e) the Fund will not purchase a standardized futures contract for nonhedging purposes if, immediately following the purchase, the Fund would hold standardized futures contracts for non-hedging purposes relating to barrels of oil and/or British Thermal Units of gas representing an aggregate value that exceeds 10% of the total net assets of the Fund at that time;
- (f) the Fund will keep proper books and records of all such purchases and sales; and
- (g) prior to commencing trades of standardized future contracts on ICE Europe, the Filer will prepare and file an amendment to the Prospectus and Annual Information Form to disclose that trades in standardized futures may be made through ICE Europe.

"Raymond Chan" Manager, Investment Funds Branch Ontario Securities Commission 2.2 Orders

2.2.1 Bernard Boily – Pre-Hearing Conference – Rule 6.7

## IN THE MATTER OF THE SECURITIES ACT., R.S.O. 1990, c. S.5, AS AMENDED

## AND

#### IN THE MATTER OF BERNARD BOILY

## ORDER (Pre-Hearing Conference – Rule 6.7)

**WHEREAS** the Ontario Securities Commission (the "Commission") issued a Notice of Hearing and Staff of the Commission ("Staff") filed a Statement of Allegations in this matter on March 29, 2011 against Bernard Boily (the "Respondent");

AND WHEREAS on April 28, 2011, the Commission ordered that the matter be adjourned to June 29, 2011;

**AND WHEREAS** on July 5, 2011, the Commission ordered that the matter be adjourned to a confidential pre-hearing conference to be held on September 13, 2011 and that the following dates be reserved for the hearing on the merits in this matter: April 2, 3, 4, 5, 9, 11, 12, 13, 16, 17, 18, 19, 20, 23, 25, 26 and 27, 2012;

**AND WHEREAS** on September 13, 2011, counsel for Staff and the Respondent appeared before the Commission for a pre-hearing conference;

AND WHEREAS the Commission is of the opinion that it is in the public interest to make this order;

**IT IS ORDERED** that this matter is adjourned to a confidential pre-hearing conference to be held on November 10, 2011 at 10:00 a.m.;

**IT IS FURTHER ORDERED** that the hearing on the merits shall commence on April 2, 2012 at 10:00 a.m. at the offices of the Commission, 20 Queen Street West, 17th Floor, Toronto, Ontario and shall continue on the following dates: April 3, 4, 5, 9, 11, 12, 13, 16, 17, 18, 19, 20, 23, 25, 26 and 27, 2012.

**DATED** at Toronto this 13th day of September, 2011.

"Vern Krishna"

## 2.2.2 Anthony lanno and Saverio Manzo

#### IN THE MATTER OF THE SECURITIES ACT, R.S.O. 1990, c. S.5, AS AMENDED

AND

## IN THE MATTER OF ANTHONY IANNO AND SAVERIO MANZO

AND

#### IN THE MATTER OF SETTLEMENT AGREEMENT BETWEEN STAFF OF THE ONTARIO SECURITIES COMMISSION AND SAVERIO MANZO

#### ORDER

WHEREAS on March 8, 2010 the Ontario Securities Commission (the "Commission") issued a Notice of Hearing and Statement of Allegations in this matter pursuant to sections 127 and 127.1 of the *Securities Act*, R.S.O. 1990, c S.5, as amended;

**AND WHEREAS** the Respondent Saverio Manzo ("Manzo") entered into a Settlement Agreement with Staff of the Commission dated September 13, 2011 in relation to the matters set out in the Statement of Allegations (the "Settlement Agreement");

**AND WHEREAS** the Commission issued a Notice of Hearing on September 13, 2011 announcing that it proposed to consider the Settlement Agreement ;

**UPON** reviewing the Settlement Agreement, the Notice of Hearing and the Statement of Allegations, and upon hearing submissions from counsel for Staff of the Commission and counsel for Manzo;

AND WHEREAS the Commission is of the opinion that it is in the public interest to make this Order;

## IT IS ORDERED THAT:

- 1. The Settlement Agreement is approved.
- 2. Trading in any securities by Manzo shall cease for a period of 4 years commencing on the date of this Order.
- 3. Acquisition of any securities by Manzo is prohibited for a period of 4 years commencing on the date of this Order.
- 4. Any exemptions contained in Ontario securities law do not apply to Manzo for a period of 4 years commencing on the date of this Order.
- 5. Paragraphs 2, 3 and 4 are subject to the exception that Manzo is permitted to transfer within 60 days of the date of this Order to, and trade through, any registered retirement savings account and/or a registered retirement income fund (as defined in the *Income Tax Act* (Canada)) in which Manzo has sole legal and beneficial ownership provided that:
  - (a) the securities traded are listed and posted for trading on the Toronto Stock Exchange or the New York Stock Exchange (or their successor exchanges) or are issued by a mutual fund which is a reporting issuer;
  - (b) Manzo does not own legally or beneficially (in the aggregate, together or with others) more than one percent of the outstanding securities of the class or series of the class in question; and
  - (c) Manzo carries out any trading through a registered dealer (which dealer must be given a copy of this Order) and through accounts opened in Manzo's name only.
- 6. Manzo is reprimanded.

- 7. Manzo is prohibited from becoming or acting as a director or officer of a reporting issuer for a period of 4 years from the date of this Order.
- 8. Manzo is prohibited from becoming or acting as a registrant for a period of 4 years from the date of this Order.
- 9. Manzo is prohibited from becoming or acting as a promoter for a period of 4 years from the date of this Order.
- 10. Subject to the terms of the Settlement Agreement, Manzo agrees to make a voluntary payment of \$25,000 to the Commission for the benefit of third parties, and a payment of \$25,000 to the Commission representing a partial repayment of the costs of the investigation of this matter.
- 11. In the event that the payments set out in paragraph 10 are not made in full, the provisions of paragraphs 2 through 9 shall continue in force until such payments are made in full without any limitation as to the time period.

**DATED** at Toronto this 14th day of September, 2011.

"James Turner"

## 2.2.3 Anthony lanno and Saverio Manzo

#### IN THE MATTER OF THE SECURITIES ACT, R.S.O. 1990, c. S-5, AS AMENDED

AND

#### IN THE MATTER OF ANTHONY IANNO AND SAVERIO MANZO

#### ORDER

WHEREAS on March 8, 2010, the Ontario Securities Commission (the "Commission") issued a Notice of Hearing and Statement of Allegations in this matter pursuant to sections 127 and 127.1 of the *Securities Act*, R.S.O. 1990, c. S.5, as amended;

**AND WHEREAS** on September 2, 2011, the Commission approved a Settlement Agreement reached with the Respondent Anthony lanno;

AND WHEREAS on September 14, 2011, the Commission approved a Settlement Agreement reached with the Respondent Saverio Manzo;

# IT IS ORDERED THAT:

1. The hearing dates in this matter currently set for September 12, 14, 15, 16, 19, 20, 21, 22, 23, 26 and 28, 2011 are vacated.

**DATED** at Toronto this 14th day of September, 2011.

"James E. A. Turner"

## 2.2.4 lan Overton – ss. 127(1), 127.1

#### IN THE MATTER OF THE SECURITIES ACT, R.S.O. 1990, c. S.5, AS AMENDED

AND

## IN THE MATTER OF IAN OVERTON

## ORDER (Sections 127(1) and 127.1)

**WHEREAS** the Ontario Securities Commission (the "Commission") issued a Notice of Hearing pursuant to sections 127 and 127.1 of the *Securities Act*, R.S.O. 1990, c. S.5, as amended (the "Act") in respect of Ian Overton (the "Respondent");

**AND WHEREAS** the Respondent and Staff of the Commission ("Staff") entered into a Settlement Agreement (the "Settlement Agreement") in which they agreed to a settlement of the proceeding commenced by a Notice of Hearing subject to the approval of the Commission;

AND UPON reviewing the Settlement Agreement and upon hearing submissions from counsel for Staff and counsel for the Respondent;

AND WHEREAS the Commission is of the opinion that it is in the public interest to make this Order;

## IT IS ORDERED THAT:

- 1. the Settlement Agreement is approved;
- pursuant to paragraph 127(1)1 of the Act, the Respondent is prohibited from being registered under the Act in any capacity for one year and until the Respondent completes all proficiency requirements and the Conduct and Practices Handbook Course (the "CPH") and upon such registration, the Respondent will be subject to close supervision for 6 months;
- 3. pursuant to section 127(1)2 of the Act, the Respondent will cease trading in securities for one year except for trading on his own behalf in his own account or in the account of his holding company, Loudon Hill Inc.;
- 4. pursuant to section 127(1)2.1 of the Act, the Respondent is prohibited from acquiring securities for one year except on his own behalf in his own account or in the account of his holding company, Loudon Hill Inc;
- 5. pursuant to section 127(1)3 of the Act, any exemptions contained in Ontario securities law do not apply to the Respondent for one year except as permitted under this order respecting the trading of securities on his own behalf in his own account or in the account of his holding company, Loudon hill Inc.;
- 6. pursuant to section 127(1)6 of the Act, the Respondent is reprimanded;
- pursuant to section 127(1)7 of the Act, with the exception of any position he holds as a director or officer in his holding company, Loudon Hill Inc., the Respondent resign any positions he holds as a director or as a chief executive officer, a chief operating officer or a president of any issuer;
- 8. pursuant to section 127(1)8 of the Act, with the exception of any position he holds as a director or officer in his holding company, Loudon Hill Inc., the Respondent is prohibited from becoming or acting as a director or as a chief executive officer, a chief operating officer or a president of any issuer for three years;
- 9. pursuant to section 127(1)8.1 of the Act, the Respondent resign any position he holds as a director or as an ultimate designated person or as a chief compliance officer of a registrant;
- pursuant to section 127(1)8.2 of the Act, the Respondent is prohibited from becoming or acting as a director or as an ultimate designated person or a chief compliance officer of a registrant for three years and until he completes the PDO exam as defined in Part 3.1 of National Instrument 31-103 the ("PDO exam");

- 11. pursuant to section 127(1)8.3 of the Act, the Respondent resign any position he holds as a director or as an ultimate designated person or a chief compliance officer of an investment fund manager;
- 12. pursuant to section 127(1)8.4 of the Act, the Respondent is prohibited from becoming or acting as a director or as an ultimate designated person or a chief compliance officer of an investment fund manager for three years and until he completes the PDO exam;
- 13. pursuant to section 127)(1)8.5 of the Act, the Respondent is prohibited from becoming or acting as an investment fund manager for three years or a promoter for one year;
- 14. pursuant to section 127(1)9 of the Act, the Respondent pay an administrative penalty of \$10,000 to be allocated under section 3.4(2)(b) of the Act to or for the benefit of third parties; and
- 15. pursuant to section 127.1 of the Act, the Respondent pay a portion of the costs of the Commission's investigation in the amount of \$15,000.

**DATED** at Toronto this 14th day of September, 2011.

"James E. A. Turner"

## 2.2.5 Canadian Derivatives Clearing Corporation and Sino-Forest Corporation et al. – s. 144

## IN THE MATTER OF THE SECURITIES ACT, R.S.O. 1990, c. S.5, AS AMENDED

AND

## IN THE MATTER OF CANADIAN DERIVATIVES CLEARING CORPORATION

AND

#### IN THE MATTER OF SINO-FOREST CORPORATION, ALLEN CHAN, ALBERT IP, ALFRED C.T. HUNG, GEORGE HO AND SIMON YEUNG

#### ORDER (Section 144)

WHEREAS the securities of Sino-Forest Corporation (the "Issuer") currently are subject to a temporary cease trade order made by the Chair exercising the powers of the Commission, pursuant to paragraph 2 of subsection 127(1) of the *Securities Act*, R.S.O. 1990, c. S.5, as amended (the "Act"), on August 26, 2011, and extended until January 25, 2012 pursuant to subsections 127(7) and (8) of the Act (the "Cease Trade Order"), that trading in securities of the Issuer cease;

**AND WHEREAS** the Cease Trade Order was made based on allegations that, among other things, the Issuer and certain of its officers and directors provided information to the public in documents required to be filed or furnished under Ontario securities laws that may have been false or misleading in a material respect, contrary to the Act;

AND WHEREAS Canadian Derivatives Clearing Corporation ("CDCC") has made an application pursuant to section 144 of the Act for an order varying the Cease Trade Order in order to allow the holders of outstanding put contracts, issued and cleared by CDCC, and providing for the sale of common shares of the Issuer (the "Put Contracts"), to exercise their rights to sell common shares of the Issuer pursuant to the terms of the Put Contracts, to permit the sellers of the Put Contracts to perform their obligations to purchase common shares of the Issuer pursuant to the terms of the terms of the Put Contracts, and to permit CDCC and each of its member firms to perform their obligations under the Rules of CDCC in connection with the exercise and performance of such Put Contracts, including all requisite acts in furtherance thereof;

AND UPON CDCC having represented to the Commission as follows:

- 1. The Issuer is a federally incorporated corporation having its head office in the Province of Ontario and, up until August 26, 2011, the Issuer had its shares listed for trading on the Toronto Stock Exchange. The Issuer is a reporting issuer under the Act.
- 2. The applicant, CDCC, is a federally incorporated corporation which acts as the central clearing counterparty for exchange-traded derivative products (options and futures) in Canada. CDCC is the issuer of and clearinghouse for the Put Contracts which were traded on the Montreal Exchange prior to the imposition of the Cease Trade Order.
- 3. There are approximately 8,993 outstanding Put Contracts which collectively provide for the sale and purchase of approximately 899,300 common shares of the Issuer.
- 4. As long as the Cease Trade Order remains in place, holders of the outstanding Put Contracts are unable to exercise their rights to sell common shares of the Issuer, the sellers of such Put Contracts are unable to perform their obligations under the Put Contracts and CDCC and its member firms may be precluded from performing their obligations under the Rules of CDCC in respect of the exercise of the Put Contracts as they may be required to take acts in furtherance of the trades by holders and sellers of the Put Contracts upon their exercise.
- 5. On or about September 9, 2011, CDCC notified its members and asked its members to notify affected clients that CDCC was making application to the Commission to allow the exercise of the Put Contracts and that interested parties, and in particular, writers and holders of the Put Contracts, were invited to make written submissions to CDCC, with a copy to the Commission, with respect to whether CDCC's application should be granted. The notice also advised members that the order sought may include a condition that limits the relief to holders of outstanding Put Contracts who are not current or former members of management or other insiders of the Issuer.

- 6. CDCC will promptly, following the making of this order, notify its members and ask its members to notify affected clients of the fact that this order will permit the exercise of outstanding Put Contracts but (i) will not permit holders of Put Contracts who do not own common shares of the Issuer to purchase such shares in order to make good delivery upon exercise, and (ii) will not permit holders of Put Contracts who are (a) current or former directors or officers of the Issuer or its subsidiaries, or (b) the beneficial owner of, or person who exercises control or direction over, more than 10% of the outstanding common shares of the Issuer and who has nominated or designated any member of the board of directors of the Issuer or who serves (or whose officers or directors serve) as a director or officer of the Issuer, to sell common shares of the Issuer under Put Contracts.
- 7. Any CDCC member that owns or acts as agent for a person entitled to exercise a Put Option will be required to furnish an affidavit to CDCC and the Commission setting out the terms of the particular contract and confirming the facts in paragraph 6(ii) above.

**AND WHEREAS** CDCC has broad discretion under the CDCC Rules, subject to the terms of the Cease Trade Order, to address the position of holders of Put Contracts who do not currently own common shares of the Issuer;

**AND WHEREAS** we have considered the submissions of CDCC and Staff of the Commission and the rationale for the Cease Trade Order, and have concluded that the issue of this order, to the extent reasonably possible, balances a number of competing interests in all the circumstances, and achieves the objective of preserving the integrity of the capital markets;

AND WHEREAS we are satisfied that it would not be prejudicial to the public interest to make this order;

IT IS ORDERED, pursuant to section 144 of the Act, that the Cease Trade Order is hereby varied solely to permit (a) the holders of outstanding Put Contracts issued and cleared by CDCC to exercise their Put Contracts, whether or not such holder is a person described in paragraph 6(i) or 6(ii); (b) the holders of the Put Contracts to sell common shares of the Issuer under the terms of the Put Contracts; (c) the sellers of such Put Contracts to perform their obligations to purchase common shares of the Issuer under the terms of the Put Contracts; and (d) CDCC and its members to carry out their respective obligations under the Rules of CDCC, including all requisite acts in furtherance of the trades described in (a), (b) and (c), provided that this order shall not apply to permit the sale of Issuer common shares by a person described in paragraph 6(i) who does not currently own common shares, or who is an insider or other person described in paragraph 6(ii), and provided further that the Cease Trade Order shall otherwise remain in effect, unamended except as expressly provided in this order.

Dated at Toronto, Ontario this 15th day of September, 2011.

"Mary G. Condon"

"James E. A. Turner"

"Sinan O. Akdeniz"

2.2.6 Normand Gauthier et al. – s. 127

#### IN THE MATTER OF THE SECURITIES ACT, R.S.O. 1990, c. S.5, AS AMENDED

#### AND

## IN THE MATTER OF NORMAND GAUTHIER, GENTREE ASSET MANAGEMENT INC., R.E.A.L. GROUP FUND III (CANADA) LP, AND CANPRO INCOME FUND I, LP

# ORDER

#### (Section 127)

WHEREAS on August 15, 2011, the Ontario Securities Commission (the "Commission") issued a Notice of Hearing for the Commission to consider whether, in the opinion of the Commission, it was in the public interest, pursuant to subsections 127(1), (4), (5), (6), (7) and (8) of the Ontario *Securities Act*, R.S.O. 1990, c. S.5, as amended (the "Act"), for the Commission to issue a temporary order against the Respondents;

**AND WHEREAS** on August 17, 2011, on consent of Staff and the Respondents, the Commission ordered, pursuant to section 127 of the Act (the "Temporary Order") that:

- 1) pursuant to subsection 127(1)1 of the Act, the registration of Gentree as a dealer in the category of exempt market dealer be suspended;
- 2) pursuant to subsection 127(1)2 of the Act, all trading in securities of Gentree, R.E.A.L. and CanPro cease;
- pursuant to subsection 127(1)3 of the Act, all exemptions contained in Ontario securities law do not apply to the Respondents;
- 4) pursuant to subsection 127(2) of the Act, the following terms and conditions apply to the Respondents and any other related or connected issuers:
  - i. Gauthier may not solicit, raise, or accept any funds or capital from investors;
  - ii. no issuer or registrant related to or connected to Gauthier, including but not limited to Gentree, R.E.A.L. Group Fund III (Canada) LP or CanPro Income Fund I, LP may solicit, raise, or accept any funds or capital from investors;
  - iii. Gauthier and Gentree may not perform any trades involving any related and/or connected issuer;
  - iv. Gentree may not assume any new clients of any kind; and
  - v. no issuer related to or connected to Gauthier may transfer any funds to Gauthier or any person or entity related to or connected to Gauthier;

AND WHEREAS on August 17, 2011, the Commission further ordered that:

- 1) the Temporary Order shall remain in effect until such further order of the Commission; and
- 2) the hearing be adjourned to a date no later than August 29, 2011, such date to be agreed to by the parties and fixed by the Office of the Secretary for a hearing or for such other purposes as may be requested;

**AND WHEREAS** on August 29, 2011, on consent of Staff and the Respondents, the Commission ordered, pursuant to section 127 of the Act that:

1) the Temporary Order shall remain in effect until such further order of the Commission; and

2) the hearing is adjourned to September 8, 2011 at 1:00 p.m. or to such other date or time to be agreed to by the parties and arranged through the Office of the Secretary for a hearing or for such other purposes as may be requested;

**AND WHEREAS** on September 8, 2011, Staff and the Respondents agreed in writing to adjourn this matter to September 15, 2011 at 10:00 a.m, and on consent of Staff and the Respondents, the Commission ordered, pursuant to section 127 of the Act that:

- 1) the Temporary Order shall remain in effect until such further order of the Commission; and
- 2) the hearing is adjourned to September 15, 2011 at 10:00 a.m. or to such other date or time as may be agreed to by the parties and arranged through the Office of the Secretary for a hearing or for such other purposes as may be requested;

**AND WHEREAS** on September 15, 2011, Staff and counsel for the Respondents appeared before the Commission and advised that they consented to the making of this order;

AND WHEREAS the panel of the Commission is of the opinion that it is in the public interest to make this order;

**IT IS HEREBY ORDERED**, pursuant to section 127 of the Act that:

- 1) the Temporary Order shall remain in effect until such further order of the Commission; and
- 2) the hearing is adjourned to September 26, 2011 at 10:00 a.m. or to such other date or time as may be agreed to by the parties and arranged through the Office of the Secretary for a hearing or for such other purposes as may be requested.

**DATED** at Toronto this 15h day of September, 2011.

"James E. A. Turner"

#### 2.2.7 Zungui Haixi Corporation – ss. 127(1), 127(5)

#### IN THE MATTER OF THE SECURITIES ACT, R.S.O. 1990, c. S.5, AS AMENDED

AND

#### IN THE MATTER OF ZUNGUI HAIXI CORPORATION

#### TEMPORARY ORDER (Subsections 127(1) & (5))

WHEREAS it appears to the Ontario Securities Commission (the "Commission") that:

- 1. Zungui Haixi Corporation ("Zungui") is a publicly traded company incorporated pursuant to the laws of Ontario and a "reporting issuer" in Ontario, as that term is defined in section 1(1) of the *Securities Act*, R.S.O. 1990, c. S.5, as amended (the "Act");
- 2. Zungui completed its initial public offering by way of a prospectus dated December 11, 2009 on December 21, 2009 raising gross proceeds of \$39.8 million;
- 3. Substantially all of Zungui's assets and the books and records relevant to these assets, the controlling shareholder (who is also the Chairman), the Chief Executive Officer and the Chief Operating Officer are located in China;
- 4. Zungui is a holding company and conducts substantially all of its business through its subsidiaries, including Mengshida Shoes Co., Ltd. ("Mengshida") which generates substantially all of Zungui's revenues;
- 5. Zungui owns 100% of the operating entity Mengshida, through its wholly-owned holding companies;
- 6. Mengshida's business involves the manufacture and sale of athletic and casual footwear, apparel and accessories, to the Chinese market. Mengshida's head office and all its operations are located in China;
- 7. Zungui maintains an administrative office in Toronto for its Chief Financial Officer and a Financial Controller. Zungui has four independent directors, all of whom reside in Ontario;
- 8. On August 22, 2011, Zungui issued a press release announcing that Zungui's auditor, Ernst & Young LLP (Ernst & Young), has suspended procedures with respect to the audit of Zungui's financial statements for the year ended June 30, 2011 pending further action from Zungui. The press release notes that Ernst & Young's suspension of audit procedures will remain in place until Zungui clarifies and substantiates its position with respect to issues pertaining to the current and prior year which Ernst & Young identified in the course of Ernst & Young's audit work, and that Ernst & Young recommended that the issues identified be addressed by an independent investigation;
- 9. On August 24, 2011, Zungui filed a material change report in respect of the events described in the August 22, 2011 press release;
- 10. On September 16, 2011, Zungui issued a further press release which provided that "[t]he concerns raised by Ernst & Young relate in part to inconsistencies in bank documents and the inability to obtain bank confirmations in a manner acceptable to the auditors. The bank balances are one of the largest items on the balance sheet. In addition, Ernst & Young identified issues as to incorrect VAT invoices supporting purchases from certain of the Company's suppliers.";
- 11. In the September 16, 2011 press release, Zungui also announced the creation of a Special Committee of the Board of Directors (the "Special Committee") and that the Special Committee has sought the cooperation and assistance of Yanda Cai, the CEO and a director of Zungui, but that "[i]t is not clear whether such cooperation or the funding necessary for the Special Committee to undertake its investigation will be forthcoming and the Special Committee is considering alternative courses of action.";
- 12. Cash consistently represents a substantial portion of Zungui's assets. Based on the most recently filed financial statements for the interim period ended March 31, 2011, Zungui had \$65.3 million of cash representing approximately 52% of Zungui's assets;

**AND WHEREAS** the Commission is of the opinion that the time required to conclude a hearing could be prejudicial to the public interest as set out in section 127(5) of the Act;

AND WHEREAS the Commission is of the opinion that it is in the public interest to make this order;

**AND WHEREAS** by Authorization Order made July 14, 2011, pursuant to subsection 3.5(3) of the Act, each of Howard I. Wetston, James E. A. Turner, Kevin J. Kelly, James D. Carnwath, Mary G. Condon, Paulette L. Kennedy, Vern Krishna, Christopher Portner and Edward P. Kerwin, acting alone, is authorized to exercise the powers of the Commission under the Act, subject to subsection 3.5(4) of the Act, to make orders under section 127 of the Act;

**IT IS HEREBY ORDERED** that, pursuant to paragraph 2 of section 127(1) of the Act, all trading in the securities of Zungui, whether direct or indirect, shall cease;

**IT IS FURTHER ORDERED** that, pursuant to section 127(6) of the Act, this order shall take effect immediately and shall expire on the fifteenth day after its making unless extended by order of the Commission.

**DATED** at Toronto this 16th day of September, 2011.

"James Turner" Vice-Chair

#### 2.2.8 Outlook Resources Inc. – s. 144

#### Headnote

Section 144 – application for variation of cease trade order – issuer cease traded due to failure to file with the Commission annual financial statements – issuer has applied for a variation of the cease trade order to permit the issuer to proceed with a Plan of Arrangement under the Companies' Creditors Arrangement Act – partial revocation granted subject to conditions.

#### Applicable Legislative Provisions

Securities Act, R.S.O., c. S.5, as am., ss. 127, 144.

#### IN THE MATTER OF THE SECURITIES ACT, R.S.O. 1990, c. S.5 AS AMENDED (the "Act")

AND

#### IN THE MATTER OF OUTLOOK RESOURCES INC.

#### ORDER (Section 144)

WHEREAS the securities of Outlook Resources Inc. (the "Applicant") are subject to a temporary cease trade order made by the Director dated April 4, 2011 under paragraph 2 of subsection 127(1) and subsection 127(5) of the Act and a further cease trade order issued by the Director dated April 15, 2011 pursuant to subsection 127(1) of the Act (together, the "Cease Trade Order") directing that all trading in securities of the Applicant, whether direct or indirect, cease until the Cease Trade Order is revoked;

**AND WHEREAS** the Applicant has applied to the Ontario Securities Commission (the "**Commission**") pursuant to section 144 of the Act (the "Application") for a partial revocation of the Cease Trade Order;

**AND WHEREAS** the Applicant has represented to the Commission that:

- 1. The Applicant was incorporated pursuant to the *Business Corporations Act* (Ontario) on December 18, 1984 under the name Hyball Explorations Inc. Articles of Amendment, changing the name to Findore Minerals Inc., were filed on April 22, 1986. Articles of Amendment, changing the name to Cantex Energy Inc. and the minimum and maximum number of directors, were filed on December 17, 1997. Articles of Amendment, changing the name to Outlook Resources Inc. and the authorized capital, were filed on December 6, 2000.
- 2. The Applicant's registered and head office is located at 40 King Street West, Suite 3100, Toronto, Ontario, M5H 3Y2.
- 3. The Applicant is a reporting issuer in Ontario, Alberta and British Columbia.
- 4. As of the date hereof, the authorized capital of the Applicant consists of an unlimited number of common shares (the "Common Shares") of which 207,481,977 are issued and outstanding. There are also 57,915,000 outstanding warrants, broker warrants and compensation options, 17,290,000 of which entitle the holder to purchase a Common Share at \$0.10 until October 30, 2011, 4,625,000 of which entitle the holder to purchase a Common Share at \$0.10 until November 2, 2011, and 36,000,000 of which entitle the holder to purchase a Common Share at \$0.10 until December 15, 2012.
- 5. The Applicant does not have any securities listed or quoted on any exchange or market in Canada or elsewhere, other than the Common Shares which are suspended from trading on the NEX board of the TSX Venture Exchange ("**TSXV**") under the symbol "OLR.H".
- 6. The Cease Trade Order was issued by the Commission as a result of the Applicant's failure to file its audited annual financial statements, management's discussion and analysis, and certification of annual filings for the fiscal year ended November 30, 2010 within the time prescribed by securities legislation (collectively, the **"2010 Annual Filings**").
- 7. The failure to file the 2010 Annual Filings arose as a consequence of financial hardship following which the Applicant was unable to pay the fees of various service providers, including its auditors.

- 8. In addition to the 2010 Annual Filings, the Applicant has subsequently failed to file its interim unaudited financial statements, interim management's discussion and analysis, and certification of interim filings, for the interim period ended February 28, 2011 and the interim period ended May 31, 2011 (together with the 2010 Annual Filings, the "Financial Disclosures").
- 9. The Applicant is also subject to a cease trade order issued by the British Columbia Securities Commission ("BCSC") dated April 7, 2011 and a cease trade order by the Alberta Securities Commission ("ASC") dated July 14, 2011. The Applicant is concurrently applying to the BCSC for a partial revocation of the cease trade order issued in that jurisdiction.
- 10. The Applicant is seeking to effect a private placement of convertible securities (the "Financing") to raise up to \$1 million to enable the Applicant to bring itself into compliance with its continuous disclosure obligations and to fund expenses as more particularly outlined below. The Financing will be conducted on a prospectus exempt basis with subscribers who are accredited investors (as such term is defined in National Instrument 45-106 *Prospectus and Registration Exemptions*) resident in Canada (each a "Potential Investor"). The Financing will entail a private placement of convertible debentures (the "Securities") for aggregate proceeds of up to \$1 million on terms that will be negotiated with the subscribers who are interested in participating in the Financing.
- 11. If a related party participates in the Financing, the Financing would constitute a related party transaction within the meaning of Multilateral Instrument 61-101 *Protection of Minority Security Holders in Special Transactions* ("**MI 61-101**") and the Applicant intends to rely on the financial hardship exemption under MI 61-101.
- 12. The Applicant has been in negotiations with Climate Change Infrastructure Corporation ("CCIC"), a private holding company and a financial solution provider focused on the low-carbon, water constrained, alternative energy and efficiency marketplace, for over six (6) months to work out a deal involving the merger of the Applicant with CCIC on some business terms. It is anticipated that through a merger on some basis, CCIC will effect a reverse takeover of the Applicant (the "CCIC Transaction"). The CCIC Transaction will be dependent upon the Applicant raising the Financing and the companies developing their businesses and preparing the appropriate disclosure documentation for delivery to the shareholders of the Applicant for approval of the CCIC Transaction.
- 13. The following is a breakdown of the use of proceeds of the Financing based upon raising up to \$500,000 and up to \$1,000,000 as follows:

Explanation	\$500,000	\$1,000,000
Fees and penalties for late filing of financial disclosures and costs associated with finalizing the Financial Disclosures and the lifting of the Cease Trade Order	\$50,000	\$50,000
Fees and expenses associated with the Financing and the CCIC Transaction	\$140,000	\$200,000
Corporate expenses relating to the Applicant for completion of CCIC Transaction	\$50,000	\$100,000
Corporate expenses of CCIC pending completion of CCIC Transaction	\$50,000	\$100,000
Advancement of Fertilizer Business, Fish Farm Business and CCIC projects and working capital	\$210,000	\$550,000

- 14. The Applicant reasonably believes that the proceeds of the Financing will be sufficient to bring its continuous disclosure obligations up to date and pay all related outstanding fees and provide it with sufficient funds to complete the CCIC Transaction.
- 15. As the Financing would involve a trade of securities and acts in furtherance of trades, the Financing could not be completed without a partial revocation of the Cease Trade Order. As the CCIC Transaction would involve a trade of securities and acts in furtherance of trades, the CCIC Transaction could not be completed without a partial revocation of the Cease Trade Order.
- 16. The Financing will be completed in accordance with all applicable laws.
- 17. Prior to the completion of the Financing and the CCIC Transaction, each Potential Investor resident in Canada and CCIC and its security holders will:
  - (a) receive:

- i. a copy of the Cease Trade Order; and
- ii. a copy of the partial revocation order for which this application has been made; and
- (b) provide signed and dated acknowledgements which clearly state that all of the Applicant's securities, including the Securities issued in connection with the Financing and the CCIC Transaction, will remain subject to the Cease Trader Order, and that the issuance of a partial revocation order does not guarantee the issuance of a full revocation order in the future.
- 18. The Applicant is not in default of any requirements of the Cease Trade Order or the Act or the rules and regulations made pursuant thereto, subject to the deficiencies outlined above.
- 19. Upon issuance of the partial revocation order, the Applicant will issue a press release announcing the partial revocation order, the intention to complete the Financing and the intention to sign a letter of intent or memorandum of understanding with in respect to the CCIC Transaction. Upon negotiation of the terms of the Financing and completion of the first closing of the Financing, the Applicant will issue a press release and file a material change report. If the terms of the CCIC Transaction can be negotiated, upon execution of a letter of intent or memorandum of understanding, the Applicant will issue a press release and file a material change report.
- 20. The Applicant intends to file the Financial Disclosures on SEDAR within a reasonable time following the closing of the first tranche of the Financing to bring its continuous disclosure record up to date.
- 21. Following the filing of the Financial Disclosures, the Applicant intends to apply to the Commission and to the BCSC and the ASC for a full revocation of, respectively, the Cease Trade Order and the cease trade orders detailed above.
- 22. The Applicant undertakes that it will hold its annual general meeting of shareholders within three (3) months of the date that the Cease Trade Order is revoked in full.
- 23. The Applicant has undertaken to the Commission that, in the event it convenes a meeting of shareholders within twelve (12) months of the date of this partial revocation order to consider and approve the CCIC Transaction or any transaction involving a reverse takeover, merger, amalgamation or other form of combination of transaction similar to any of the foregoing, the Applicant will deliver to the Commission a copy of the information circular relating to such meeting not less than twenty (20) days prior to the date such information circular is delivered to the shareholders.

**AND UPON** considering the Application and the recommendation of staff of the Commission;

AND UPON the Director being satisfied that to do so would not be prejudicial to the public interest;

**IT IS ORDERED** pursuant to section 144 of the Act that the Cease Trade Order be and is hereby partially revoked solely to permit trades and acts in furtherance of trades in securities of the Applicant that are necessary for and in connection with the Financing and the CCIC Transaction, provided that:

- (a) prior to the completion of the Financing and the CCIC Transaction, each Potential Investor resident in Canada and CCIC and its security holders will:
  - i. receive a copy of the Cease Trade Order;
  - ii. receive a copy of this partial revocation order; and
  - iii. provide signed and dated acknowledgements which clearly state that all of the Applicant's securities, including the Securities issued in connection with the Financing and the CCIC Transaction, will remain subject to the Cease Trader Order, and that the issuance of a partial revocation order does not guarantee the issuance of a full revocation order in the future.
- (b) The Applicant undertakes to make available copies of the written acknowledgements referred to in paragraph (a)iii. to staff of the Commission on request; and
- (c) this Order will terminate on the earlier of the closing of the Financing and the CCIC Transaction and 120 days from the date hereof.

**DATED** at Toronto, Ontario on this 15th day of September, 2011.

"Michael Brown" Assistant Manager, Corporate Finance Ontario Securities Commission

#### 2.2.9 Maitland Capital Ltd. et al. – s. 127

#### IN THE MATTER OF THE SECURITIES ACT, R.S.O. 1990, c. S.5, AS AMENDED

AND

#### IN THE MATTER OF MAITLAND CAPITAL LTD., ALLEN GROSSMAN, HANOCH ULFAN, LEONARD WADDINGHAM, RON GARNER, GORD VALDE, MARIANNE HYACINTHE, DIANNA CASSIDY, RON CATONE, STEVEN LANYS, ROGER MCKENZIE, TOM MEZINSKI, WILLIAM ROUSE AND JASON SNOW

#### ORDER

#### (Section 127)

WHEREAS on January 24, 2006, the Ontario Securities Commission (the "Commission") ordered pursuant to subsection 127(5) of the Securities Act, R.S.O. 1990, c. S.5, as amended (the "Act") that forthwith for a period of 15 days from the date thereof: (a) all trading by Maitland Capital Ltd. ("Maitland") and its officers, directors, employees and/or agents in securities of Maitland shall cease; (b) the Respondents cease trading in all securities; and (c) any exemptions in Ontario securities law do not apply to the Respondents (the "Temporary Order");

**AND WHEREAS** pursuant to subsections 127(1) and 127(5) of the *Act*, a hearing was scheduled for February 8, 2006 at 2:00 p.m. (the "Hearing");

**AND WHEREAS** on February 8, 2006, Staff filed the affidavit of Sabine Dobell sworn February 2, 2006 and the affidavit of Bryan Gourlie sworn November 7, 2005 in support of Staff's request to extend the Temporary Order;

**AND WHEREAS** on February 28, 2006, the Commission ordered pursuant to subsection 127(7) of the *Act* that: (a) the Hearing be adjourned to April 19, 2006 at 9:30 a.m.; and (b) the Temporary Order be extended until April 19, 2006;

**AND WHEREAS** on April 19, 2006, the Commission ordered pursuant to subsection 127(7) of the *Act* that: (a) the Hearing be adjourned to May 29, 2006; (b) the Temporary Order is extended until May 29, 2006; and (c) Staff provide disclosure to the Respondents by April 28, 2006;

**AND WHEREAS** on May 29, 2006, the Commission ordered pursuant to subsection 127(7) of the *Act* that: (a) the Hearing be adjourned to June 28, 2006; and (b) the Temporary Order be extended until June 28, 2006;

**AND WHEREAS** counsel for Maitland and Allen Grossman ("Grossman"), counsel for Hanoch Ulfan ("Ulfan") and counsel for Steven Lanys did not oppose an extension of the Temporary Order;

**AND WHEREAS** Tom Mezinski and William Rouse have not appeared although duly served with the Temporary Order, the Notice of Hearing and Statement of Allegations as evidenced by the affidavits of service filed as exhibits in this proceeding;

**AND WHEREAS** Marianne Hyacinthe appeared before the Commission on February 8, 2006 and received a copy of the Order dated February 8, 2006 but did not appear before the Commission on February 28, 2006, April 19, 2006, May 29, 2006, June 28, 2006 or September 12, 2006 although served with notice of this proceeding;

**AND WHEREAS** Staff has advised that two Respondents, namely Ron Catone and Jason Snow, have never been located and have never been served in this matter notwithstanding attempts at service as evidenced by the affidavits of attempted service filed as exhibits in this proceeding;

**AND WHEREAS** on May 19, 2006, the Commission authorized the commencement of a section 122 proceeding in the Ontario Court of Justice against Grossman, Ulfan and Maitland;

**AND WHEREAS** Maitland, Grossman and Ulfan brought applications returnable September 12, 2006 to adjourn the section 127 proceeding against Grossman, Ulfan and Maitland pending completion of the section 122 proceeding;

**AND WHEREAS** on September 12, 2006, Ulfan and Grossman undertook not to act as an officer or director of either a reporting issuer or a registrant until the conclusion of the section 127 proceedings and the Commission ordered: (i) the hearing be adjourned until judgment is rendered in the section 122 proceeding; (ii) the Temporary Order be extended until the conclusion of the hearing; and (iii) a hearing be scheduled within four to eight weeks of judgment being rendered in the section 122 proceeding;

**AND WHEREAS** on March 23, 2011, Justice Sparrow of the Ontario Court of Justice found Grossman, Ulan and Maitland guilty on 10 counts of breaching Ontario securities laws;

**AND WHEREAS** on May 4, 2011, Justice Sparrow of the Ontario Court of Justice sentenced Grossman and Ulfan each to 21 months in jail and two years of probation for breaches of Ontario securities laws and fined Maitland \$1 million;

**AND WHEREAS** on May 27, 2011, Staff amended the Notice of Hearing and Statement of Allegations to rely upon previous decisions of the Alberta Securities Commission, the Saskatchewan Financial Services Commission and the Ontario Court of Justice involving Maitland and some of the Respondents;

**AND WHEREAS** all the Respondents except Ulfan, Jason Snow, Ron Catone, William Rouse, Tom Mezinski and Marianne Hyacinthe have been duly served with the Amended Notice of Hearing and Amended Statement of Allegations dated May 27, 2011 as evidenced by the affidavits of service filed in this proceeding;

**AND WHEREAS** on June 28, 2011, Dianna Cassidy, Ron Garner, counsel for Leonard Waddingham, counsel for Steven Lanys and Staff all appeared before the Commission and Staff provided each of these Respondents with further disclosure (the "Disclosure");

**AND WHEREAS** on June 28, 2011, the Commission ordered the title of proceeding be amended to change "Hanouch Ulfan" to "Hanoch Ulfan";

**AND WHEREAS** on June 28, 2011, the Commission ordered the Hearing in respect of Grossman, Ulfan and Maitland to proceed in writing;

**AND WHEREAS** on June 28, 2011, the Commission ordered the Hearing in respect Leonard Waddingham, Dianna Cassidy and Ron Garner be adjourned to September 2, 2011 at 10:00 a.m. to consider a possible agreed statement of facts and appropriate sanctions;

**AND WHEREAS** on July 28, 2011, Staff filed written submissions setting out the final Order under subsection 127(10) sought against Grossman, Ulfan and Maitland;

**AND WHEREAS** on September 2, 2011, Staff filed a Notice of Withdrawal as against Jason Snow, Ron Catone, Roger McKenzie and Marianne Hyacinthe;

AND WHEREAS Staff and counsel for Steve Lanys consented to hearing dates commencing on February 15 and continuing on February 16 and 17, 2012;

**AND WHEREAS** on September 2, 2011, Staff filed four separate agreed statements of fact and Staff, counsel for Gord Valde and counsel for Leonard Waddingham, Ron Garner and Dianna Cassidy made submissions as to the appropriate sanctions against each of these respondents;

**AND WHEREAS** the Commission reserved its decision as to the appropriate sanctions to be ordered against each of Gord Valde, Leonard Waddingham, Ron Garner and Dianna Cassidy;

AND WHEREAS the Commission considers it to be in the public interest to make this Order;

**IT IS ORDERED** that the hearing in respect of Steven Lanys, William Rouse and Tom Mezinski shall commence on February 15 and continue on February 16 and 17, 2012; and

IT IS FURTHER ORDERED that the title of proceeding be amended to change "Diana Cassidy" to "Dianna Cassidy".

**DATED** at Toronto this 2nd day of September, 2011.

"James E. A. Turner"

#### 2.2.10 FundSERV Inc. – s. 144

#### Headnote

Application under section 144 of the Securities Act (Ontario) (OSA) to vary and restate the interim order of FundSERV Inc. (FundSERV) to extend its interim exemption, which exempts OCC under section 147 of the OSA on an interim basis from recognition as a clearing agency under subsection 21.2(0.1) of the OSA.

#### Applicable Legislative Provisions

Securities Act, R.S.O. 1990, c. S.5, as am., ss. 21.2(0.1), 147, 144

#### IN THE MATTER OF THE SECURITIES ACT, R.S.O. 1990, CHAPTER S.5, AS AMENDED (the Act)

AND

#### IN THE MATTER OF FUNDSERV INC.

#### ORDER (Section 144 of the Act)

WHEREAS the Ontario Securities Commission (Commission) issued an interim order dated March 1, 2011, pursuant to section 147 of the Act, exempting FundSERV Inc. (FundSERV) from the requirement to be recognized as a clearing agency under subsection 21.2(0.1) of the Act ("Interim Order");

AND WHEREAS the Interim Order will terminate on September 1, 2011 unless extended by order of the Commission;

**AND WHEREAS** FundSERV has filed an application dated August 22, 2011 with the Commission pursuant to section 144 of the Act requesting that the Commission vary and restate the Interim Order;

**AND WHEREAS** the Commission has determined that it is not prejudicial to the public interest to issue this order that varies and restates the Interim Order;

IT IS ORDERED, pursuant to section 144 of the Act, that the Interim Order be varied and restated as follows:

#### IN THE MATTER OF THE SECURITIES ACT R.S.O. 1990, CHAPTER S.5, AS AMENDED (the Act)

AND

#### IN THE MATTER OF FUNDSERV INC.

#### ORDER (Section 147 of the Act)

WHEREAS FundSERV Inc. (FundSERV) had filed an application dated February 18, 2011 (February Application) with the Ontario Securities Commission (Commission) pursuant to section 147 of the Act requesting an interim order exempting FundSERV from the requirement to be recognized as a clearing agency under section 21.2 of the Act.

AND WHEREAS the Commission had granted such order dated March 1, 2011(Order);

AND WHEREAS the Order will terminate on September 1, 2011 unless extended by order of the Commission;

**AND WHEREAS** FundSERV has filed an application dated August 22, 2011 (August Application) with the Commission pursuant to section 144 of the Act requesting that the Commission vary and restate the Order to extend the termination date;

AND WHEREAS FundSERV has represented to the Commission that:

- 1. FundSERV is a Canadian corporation with its head office located in Toronto, Ontario;
- 2. FundSERV is a leading provider of electronic business services to the Canadian investment fund industry;
- 3. FundSERV's core service is to provide the network infrastructure for its customers to place and reconcile orders through efficient, secure data exchange, and, for those who so elect, to enable them to settle orders through a payment exchange handled by the Royal Bank of Canada through the Large-Value Transfer System operated by the Canadian Payments Association;
- 4. FundSERV operates on a cost-recovery basis, serving more than 700 organizations and their business units and providing online access to over 10,000 investment fund instruments;
- 5. FundSERV's business model does not involve credit enhancement, the assumption of counter-party risk, novation or custody;
- 6. While FundSERV has developed robust and reliable business continuity systems, market participants can and do transact without FundSERV's assistance;
- 7. FundSERV also supports the customer staffed committees and working groups that address issues and develop electronic data and security standards for the industry; and
- 8. FundSERV is transparent to the industry participants and responsive to any information request from the Commission.

**AND WHEREAS** subsection 21.2(0.1) of the Act prohibits a clearing agency (as defined in the Act) from carrying on business in Ontario unless it is recognized by the Commission as a clearing agency or exempted by the Commission;

**AND WHEREAS** FundSERV is in the process of filing a full application to the Commission for a subsequent order (Subsequent Order) exempting FundSERV from the requirement to be recognized as clearing agency under section 147 of the Act or seeking recognition under subsection 21.2(0.1) of the Act;

AND WHEREAS FundSERV has committed to working with Commission staff to complete the final application process in a timely manner;

**AND WHEREAS** based on the February Application, the August Application and the representations FundSERV has made to the Commission, the Commission has determined that varying the Order would not be prejudicial to the public interest;

**IT IS HEREBY ORDERED** by the Commission that, pursuant to section 147 of the Act, FundSERV is exempt on an interim basis from recognition as a clearing agency under section 21.2 of the Act;

**PROVIDED THAT** the Order shall terminate on the earlier of (i) May 1, 2012 or (ii) the effective date of the Subsequent Order.

DATED March 1, 2011, as varied on August 30, 2011

"Paulette L. Kennedy"

"Margot C. Howard"

#### 2.2.11 Peter Beck et al.

#### IN THE MATTER OF THE SECURITIES ACT, R.S.O. 1990, c. S.5, AS AMENDED

AND

#### IN THE MATTER OF PETER BECK, SWIFT TRADE INC. (continued as 7722656 Canada Inc.), BIREMIS, CORP., OPAL STONE FINANCIAL SERVICES S.A., BARKA CO. LIMITED, TRIEME CORPORATION and a limited partnership referred to as "ANGUILLA LP"

#### ORDER

WHEREAS on March 23, 2011, the Ontario Securities Commission (the "Commission") issued a Notice of Hearing and a Statement of Allegations in this matter pursuant to sections 127 and 127.1 of the *Securities Act*, R.S.O. 1990, c. S.5, as amended;

**AND WHEREAS** on April 13, 2011, Staff and counsel for the Respondents attended before the Commission for a first appearance on this matter, and the Commission ordered that a confidential pre-hearing conference be scheduled through the Office of the Secretary on a date to be agreed to by Staff and counsel for the Respondents, and that the hearing be adjourned to Wednesday, July 20, 2011 at 10:00 a.m., or to such other date as may be agreed to by the parties and fixed by the Office of the Secretary, for the purpose of addressing scheduling and any other procedural matters or for such other purposes as the Panel hearing the matter may determine;

**AND WHEREAS** on July 19, 2011, the Commission issued a Notice of Hearing setting the matter down to be heard on September 20 and 21, 2011 at 10:00 a.m. to consider whether, in the opinion of the Commission, it is in the public interest for the Commission to issue a Temporary Order pursuant to subsections 127(1), (4), (5), (6), (7) and (8) of the Act;

**AND WHEREAS** on July 20, 2011, Staff requested that a schedule be set for the hearing for a Temporary Order, and counsel for the Respondents requested that the matter be adjourned in order to allow for the delivery of Staff's materials and for the Respondents to review them and obtain instructions in relation to the relief being sought by Staff;

**AND WHEREAS** at the request of the Commission, Staff and counsel for the Respondents consulted with respect to dates for the hearing of the application for a Temporary Order and the hearing on the merits, and the Commission ordered that the hearing of the application for the Temporary Order be held on January 18, 19, 20, and 23, 2012, at the Offices of the Commission;

**AND WHEREAS** the Commission ordered that a confidential pre-hearing conference be held on September 1, 2011 at 11:00 a.m. to address scheduling for the hearing on the merits, and any other matters that Staff and counsel for the Respondents wish to raise;

**AND WHEREAS** on September 1, 2011, Staff and counsel for the Respondents appeared before the Commission for a pre-hearing conference, and made submissions with respect to a timetable for the hearing for the Temporary Order;

AND WHEREAS the Commission is of the opinion that it is in the public interest to make this order;

#### IT IS HEREBY ORDERED THAT:

- 1. The parties are to comply with the following timetable for the delivery of material and other interim steps in respect of the hearing for the Temporary Order, which timetable may be varied on consent of the parties or by further Order of the Commission:
  - a. October 11, 2011: The Respondents are to advise of their intent to call expert evidence, the number of experts and the issue(s) to be addressed by the expert(s);
  - b. October 17, 2011: The Respondents to deliver responding fact evidence;
  - c. October 31, 2011: Staff to deliver reply fact evidence, if any;

- d. November 10, 2011: The Respondents to deliver expert evidence, if any;
- e. December 12, 2011: Staff to deliver responding expert evidence, if any;
- f. December 19, 2011: Staff to deliver its factum;
- g. January 9, 2012: Respondents to deliver their factum;
- h. January 13, 2012: Staff to deliver its reply factum, if any;
- i. January 18-20 and January 23, 2012: Hearing of the application for the Temporary Order;

**IT IS FURTHER ORDERED** that a confidential pre-hearing conference will take place on September 19, 2011 at 4:00 p.m. to address scheduling for the hearing on the merits, and any other matters that Staff and counsel for the Respondents wish to raise.

**DATED** at Toronto this 1st day of September, 2011. "James E. A. Turner"

#### 2.2.12 Petroflow Energy Ltd. – s. 144

#### Headnote

Section 144 – application for variation of cease trade order – issuer cease traded due to failure to file with the Commission annual financial statements – issuer has applied for a variation of the cease trade order to permit the issuer to proceed with a Plan under Chapter 11 of the United States Bankruptcy Code - partial revocation granted subject to conditions.

#### Applicable Legislative Provisions

Securities Act, R.S.O. 1990, c. S. 5, as am., ss. 127, 144.

#### IN THE MATTER OF THE SECURITIES ACT, R.S.O. 1990, CHAPTER S. 5, AS AMENDED (the Act)

#### AND

#### IN THE MATTER OF PETROFLOW ENERGY LTD.

#### ORDER (Section 144)

WHEREAS the securities of Petroflow Energy Ltd. (the Filer) are subject to a temporary cease trade order issued by the Director on April 21, 2010 pursuant to subsections 127(1) and 127(5) of the Act and a further cease trade order issued by the Director on May 3, 2010 pursuant to subsection 127(1) of the Act (together the Ontario CTO), directing that all trading in the securities of the Filer cease until further order by the Director;

**AND WHEREAS** the Filer has applied to the Ontario Securities Commission (the **Commission**) for an order pursuant to section 144 of the Act (the **Application**) for a partial revocation of the Ontario CTO;

**AND WHEREAS** the Filer has represented to the Commission that:

#### The Filer

- The Filer was continued under the Canada Business Corporations Act as Atlantic Gold Mines Limited on July 26, 1994 (and changed its name to Petroflow Energy Ltd. on September 22, 1997).
- 2. The head office of the Filer is in Tulsa, Oklahoma. Its registered office is in Calgary, Alberta.
- The Filer is a reporting issuer under the securities legislation of Alberta, British Columbia and Ontario (the **Reporting Jurisdictions**). It is not a reporting issuer in any other jurisdiction in Canada.

- 4. The Filer is authorized to issue an unlimited number of common shares (Petroflow Common Shares) and preferred shares of which 29,549,894 Petroflow Common Shares and no preferred shares are currently issued and outstanding. There are also approximately 11,450,500 stock options to acquire Petroflow Common Shares outstanding. The Filer has no other outstanding securities (including debt securities).
- 5. The Petroflow Common Shares are held by shareholders in all of the jurisdictions of Canada, the United States and elsewhere.

# Business and Operations of The Filer and Its Subsidiaries

- The assets of the Filer consist almost exclusively of equity interest in its wholly-owned subsidiary, North American Petroleum Corporation USA (NAPCUS). NAPCUS has one wholly-owned subsidiary, Prize Petroleum LLC (Prize).
- 7. NAPCUS was incorporated in the state of Delaware in April, 2005. Prize is a limited liability company that was incorporated in Oklahoma in September, 2006.
- 8. The Filer, NAPCUS and Prize (jointly, the **Debtors**) operate an independent exploration and production company that is predominantly engaged in unconventional well drilling operations for natural gas extraction in Oklahoma. Virtually all operations of the Debtors were pursuant to a farmout agreement with an arms' length third party (**Third Party**).
- 9. As a result of disputes with the Third Party, the Debtors' revenues were withheld. This, together with a series of unforeseen events strained the Debtors' ability to comply with financial covenants under credit agreements with its secured bank lenders.
- 10. During the summer of 2008 through 2009, the United States oil and natural gas industry experienced a decline, with natural gas prices declining, which negatively affected the Debtors' profit margins.
- 11. In April 2011, NAPCUS reached a settlement with the Third Party and, effective June 1, 2011, transferred certain of its property to that party in exchange for cash, which was used to fully satisfy claims of secured creditors arising from its bank indebtedness.
- 12. NAPCUS retains certain oil and gas assets consisting primarily of shallow rights and net operating losses. The Debtors propose to conduct operations on these oil and gas assets going forward.

#### The Cease Trade Order

- 13. The Cease Trade Order was issued in response to the failure of the Filer to file with the Ontario Securities Commission annual audited financial statements, annual management discussion and analysis and certification of annual filings for the year ended December 31, 2009 (collectively, the **Filings**).
- 14. The Filer is also currently subject to cease trade orders issued by the Alberta Securities Commission on April 12, 2010 and the British Columbia Securities Commission on April 21, 2010.
- 15. As a result of the failure to file Filings, the Filer is not up to date in its continuous disclosure obligations and remains in default of the requirements of the Act and the regulations under the Act.

#### Delisting

16. The Petroflow Common Shares have been delisted from trading on the TSX and NYSE Amex. The securities of the Filer are not listed or quoted on any other exchange or marketplace in Canada or elsewhere.

#### The Plan Under The United States Bankruptcy Act and Recognition Under the Companies' Creditors Arrangement Act

- 17. In light of certain actions taken by the Third Party and the Debtors' then existing financial position, NAPCUS and Prize filed a voluntary petition for relief under Chapter 11 of Title 11 of the *United States Bankruptcy Code* (**Bankruptcy Code**) on May 25, 2010.
- 18. In order to fully restructure the Debtors' debt obligations and strengthen their going forward operations, the Filer filed a voluntary petition with the United States Bankruptcy Court for the District of Delaware (U.S. Court) under Chapter 11 of the Bankruptcy Code on August 20, 2010.
- 19. On September 14, 2010 the Filer applied to the Court of Queen's Bench of Alberta, Judicial District of Calgary, and obtained a recognition order of the Chapter 11 case of the Filer and certain other relief under section 47 of the *Companies' Creditors Arrangement Act*, Canada (CCAA).
- 20. On June 24, 2011, a joint Chapter 11 Plan of the Debtors was submitted for approval with the U.S. Court, together with a Disclosure Statement. The Debtors filed an amended Disclosure Statement and Plan on July 22, 2011.

- 21. On July 29, 2011, the Debtors obtained an order from the U.S. Court that, among other things, the Disclosure Statement (as amended) and other materials related to solicitation of acceptance of the Plan, including related solicitation materials, contain adequate information within the meaning of Section 1125 of the Bankruptcy Code.
- 22. The interests of holders of the Petroflow Common Shares are represented by the Official Committee of Equity Security Holders of the Debtors. This Committee has taken steps to ensure that shareholders of the Filer have access to the Chapter 11 Plan, the Disclosure Statement and solicitation documents in respect of the Plan.
- 23. The Chapter 11 Plan was approved by 100% of the creditors of the Filer and NAPCUS who voted on the Plan, with the deadline for voting being September 2, 2011.
- 24. The Chapter 11 Plan was approved by the Board of Directors of the Filer on June 22, 2011.
- 25. The Chapter 11 Plan was approved at a confirmation hearing held before the U.S. Court on September 14, 2011.
- 26. An application will be made on September 19, 2011 under the CCAA for recognition of the order obtained in the U.S. Court at the confirmation hearing.
- 27. On the Chapter 11 Plan becoming effective, NAPCUS, as reorganized in accordance with the Plan (**reorganized NAPCUS**) will be the surviving entity post-bankruptcy.
- 28. All of the securities of the Filer will be cancelled.
- 29. As part of the reorganization of the Debtors under the Chapter 11 Plan, the following securities of reorganized NAPCUS will be issued pursuant to the prospectus exemption in s. 2.11 of National Instrument 45-106 *Prospectus and Registration Exemptions*:
  - series A convertible preferred shares will be issued to certain investors in reorganized NAPCUS;
  - (b) series B convertible preferred shares of NAPCUS or cash will be issued or paid, as applicable, to unsecured creditors of reorganized NAPCUS, although there is an aggregate limit of \$500,000 of cash available for these claims;
  - (c) series C convertible preferred shares will be issued to unsecured creditors of the Filer;

- (d) common shares of reorganized NAPCUS will be issued under a management equity plan;
- (e) common shares of reorganized NAPCUS will be issued to holders of 250,000 or more Petroflow Common Shares; and
- (f) all other shareholders of the Filer will be entitled to receive either common shares of reorganized NAPCUS or cash.
- 30. Immediately following the implementation of the Chapter 11 Plan, there will be fewer than 15 securityholders of reorganized NAPCUS in each jurisdiction in Canada and fewer than 50 securityholders of reorganized NAPCUS in total in Canada.
- 31. The shares of NAPCUS issued in accordance with the Plan will be subject to transfer restrictions.
- 32. On the Chapter 11 Plan becoming effective, no securities of reorganized NAPCUS will be traded on a marketplace in Canada or elsewhere.
- 33. All shareholders of the Filer will ultimately be entitled to receive the same value for their shares of the Filer, although value may be delivered at different times.
- 34. In accordance with the Plan, holders of 250,000 or more Petroflow Common Shares will receive one share of reorganized NAPCUS for each share of the Filer held, immediately upon the effectiveness of the Plan. The threshold number of shares may be adjusted to ensure that NAPCUS remains a private, non-reporting company, for purposes of United States' securities laws.
- 35. Pursuant to the Plan, holders of fewer than 250,000 Petroflow Common Shares (**Petroflow Other Interests**) will be entitled to receive, at the option of reorganized NAPCUS, no later than the second anniversary of the effective date of the Plan, either their share of reorganized NAPCUS common shares or cash.
- 36. The board of reorganized NAPCUS will be required to meet formally every six months to determine whether to continue to defer the distribution to holders of Petroflow Other Interests. Notice of the determinations of the board shall be communicated through the website of reorganized NAPCUS or by similar means.
- 37. If common shares of reorganized NAPCUS are issued to holders of Petroflow Other Interests in accordance with the Plan, reorganized NAPCUS will qualify the distribution of such shares under a prospectus filed in the Reporting Jurisdictions and in accordance with applicable securities law.

No significant objection has been raised with respect to the Chapter 11 Plan.

#### Investment Commitment

- 39. The Debtors have obtained commitments from certain investors to provide \$3 million to reorganized NAPCUS, in accordance with the Plan, in exchange for the issuance by reorganized NAPCUS of series A convertible preferred shares.
- 40. The Filer believes it is in the best interest of shareholders and creditors of the Debtors to have the Chapter 11 Plan implemented and for reorganized NAPCUS to emerge promptly from Chapter 11, as emergence will preserve the going-concern value of the Debtors' remaining assets.
- 41. The Chapter 11 Plan cannot be implemented without a partial revocation of the Cease Trade Order, to allow for the cancellation of all securities of the Filer.
- 42. The Filer is concurrently seeking an order from the Reporting Jurisdictions that the Cease Trade Order applicable in the Reporting Jurisdictions be partially revoked to permit:
  - (a) The cancellation of the Filer's outstanding securities in connection with the implementation of the Chapter 11 Plan; and
  - (b) All other acts in furtherance of the Chapter 11 Plan that may be considered to fall within the definition of "trade" within the meaning of the Act.
- 43. Upon implementation of the Chapter 11 Plan, NAPCUS will become a reporting issuer in Ontario, British Columbia and Alberta on the exchange of its securities with holders of Petroflow Common Shares. NAPCUS intends to subsequently make an application to cease to be a reporting issuer in each jurisdiction in which it is a reporting issuer.

**AND UPON** considering the Application and the recommendation of the staff of the Commission;

**AND UPON** the Director being satisfied to do so would not be prejudicial to the public interest;

**IT IS ORDERED**, pursuant to section 144 of the Act, that the Ontario CTO is partially revoked solely to permit trades in securities of the Filer (including for greater certainty, acts in furtherance of trades in securities of the Filer), being the cancellation of all securities of the Filer in connection with the Chapter 11 Plan, provided that a recognition order under the CCAA is issued in respect of the order of the U.S. Court approving the Chapter 11 Plan.

**DATED** at Toronto this 20th day of September, 2011.

"Jo-Anne Matear" Assistant Manager, Corporate Finance IN THE MATTER OF THE SECURITIES ACT, R.S.O. 1990, c. S.5, AS AMENDED

#### AND

#### IN THE MATTER OF ALEXANDER CHRIST DOULIS (aka ALEXANDER CHRISTOS DOULIS, aka ALEXANDROS CHRISTODOULIDIS) and LIBERTY CONSULTING LTD.

#### ORDER (Section 127 of the Act)

WHEREAS on January 14, 2011, the Ontario Securities Commission (the "Commission") issued a Notice of Hearing, returnable on March 10, 2011, in relation to a Statement of Allegations brought by Staff of the Commission ("Staff") with respect to Alexander Christ Doulis (also known as Alexander Christos Doulis, also known as Alexandros Christodoulidis) ("Doulis") and Liberty Consulting Ltd. ("Liberty");

AND WHEREAS Staff alleges, in the Statement of Allegations, that: (i) between January 1, 2004 and September 2010, Doulis and Liberty (together, the "Respondents") engaged in the business of advising with respect to investing in, buying or selling securities without being registered in accordance with Ontario securities law in any category of adviser, contrary to subsection 25(3) of the Securities Act, R.S.O. 1990, c. S.5, as amended (the "Act") (previously subsection 25(1)(c) of the Act); and (ii) between July 2009 and September 2010, Doulis made statements to Staff that, in a material respect and at the time and in light of the circumstances under which they were made, were misleading or untrue or did not state facts that were required to be stated or that were necessary to make the statements not misleading, contrary to subsection 122(1)(a) of the Act;

**AND WHEREAS** at the hearing on March 10, 2011 (the "**Hearing**"), the Commission considered an application brought by Staff (the "Application") for a temporary order ("**Temporary Order**") pursuant to section 127 of the Act, that, until the completion of the hearing on the merits in this matter (the "**Merits Hearing**"): (i) Doulis and Liberty cease trading and acquiring any securities except for the benefit of Doulis personally or that of his spouse, Sally Doulis; (ii) any exemptions available in the Act do not apply to Doulis and Liberty; and (iii) such other terms as the Commission may find appropriate;

**AND WHEREAS** at the Hearing on March 10, 2011, Staff and Doulis appeared before the Commission and gave evidence and made submissions with respect to the Application;

**AND WHEREAS**, having considered the evidence given and the submissions made at the Hearing, for the reasons issued on September 9, 2011, it is the opinion of

the Commission that it is in the public interest to issue the Temporary Order requested by Staff;

#### IT IS ORDERED THAT:

- Pursuant to paragraph 2 of subsection 127(1) of the Act and subsection 127(2) of the Act, Doulis and Liberty shall cease trading in any securities, except for the benefit of Doulis personally or that of his spouse, Sally Doulis;
- 2. Pursuant to paragraph 3 of subsection 127(1) of the Act, any exemptions

contained in Ontario securities law do not apply to Doulis and Liberty; and

3. This Order shall take effect immediately and remain in effect until the completion of the Merits Hearing or until further order of the Commission.

**DATED** at Toronto this 9th day of September, 2011.

"Christopher Portner"

"Paulette L. Kennedy"

This page is intentionally left blank

### Chapter 3

## **Reasons: Decisions, Orders and Rulings**

#### 3.1 OSC Decisions, Orders and Rulings

#### 3.1.1 Anthony lanno and Saverio Manzo

#### IN THE MATTER OF THE SECURITIES ACT, R.S.O. 1990, c. S.5, AS AMENDED

AND

#### IN THE MATTER OF ANTHONY IANNO AND SAVERIO MANZO

#### SETTLEMENT AGREEMENT OF SAVERIO MANZO

#### PART I – INTRODUCTION

1. The Ontario Securities Commission (the "Commission") will issue a Notice of Hearing to announce that it will hold a hearing to consider whether, pursuant to section 127 of the *Securities Act*, R.S.O. 1990, c. S.5, as amended (the "Act"), it is in the public interest for the Commission to make certain orders in respect of Saverio Manzo (the "Respondent").

#### PART II – JOINT SETTLEMENT RECOMMENDATION

2. Staff of the Commission ("Staff") agree to recommend settlement of the proceeding commenced by Notice of Hearing dated March 8, 2010 (the "Proceeding") against the Respondent according to the terms and conditions set out in Part VI of this Settlement Agreement. The Respondent agrees to the making of an order in the form attached as Schedule "A", based on the facts set out below.

#### PART III – AGREED FACTS

- 3. For this proceeding, and any other regulatory proceeding commenced by a securities regulatory authority, the Respondent agrees with the facts as set out in Part III of this Settlement Agreement.
- 4. The Respondent is an individual resident in Ontario. Between October 1992 and April 2003, the Respondent was registered with the Commission as a mutual funds salesperson.
- 5. Covalon Techonologies Ltd. ("Covalon") is a reporting issuer in Ontario that trades on the Toronto Stock Exchange Venture Exchange ("TSXV") under the trading symbol "COV". Covalon is a medical biosystems company.
- 6. Between January 2007 and April 2008, the Respondent purchased approximately 935,000 shares of Covalon. The purchases were made in 10 different accounts held at 5 different brokerage firms. Some of the accounts were held in the Respondent's name, and some were in the name of Financial Concepts, a sole proprietorship owned by the Respondent.
- 7. In the period between November 2007 and April 2008, the Respondent engaged in trading in which he intended to or did raise or maintain the price of Covalon shares.
- 8. During this period, the majority of the Respondent's purchases of Covalon shares were active trades. A significant portion of these active trades caused an uptick in the price of Covalon shares. A significant portion of these active trades also occurred within 15 minutes of the close of the trading day.
- 9. Of these late-day trades, the majority occurred after 15:59:00 (daily trading on the TSXV closes at 16:00 Toronto time) and a significant proportion constituted the closing trade of the day in Covalon shares. The Respondent frequently made late day trades of only 100 Covalon shares, which is the minimum Standard Trading Unit (meaning the minimum

quantity of shares that can be included in the stock exchange's price data) for purchases on the TSXV. These closing trades frequently had the effect of setting the closing price in Covalon shares, often on an uptick.

- 10. In addition, the Respondent frequently entered improving bids (meaning bids which increased the price of the prevailing bid) at or near the close of trading. These improving bids were nearly all for volumes of only 100 shares, which is the minimum Standard Trading Unit for bids on the TSXV.
- 11. Finally, in the period between November 2007 and April 2008, the Respondent was in contact with Anthony Ianno ("Ianno") and coordinated certain of his own purchases of Covalon shares with those of Ianno.

#### PART IV – RESPONDENT'S POSITION

- 12. The Respondent requests that the settlement hearing panel consider the following mitigating circumstances:
  - (a) The Respondent states that lanno promoted and encouraged his purchases of Covalon shares;
  - (b) all of the trades at issue were placed by the Respondent through various registered market intermediaries, all of whom agreed to execute the trade at the time and price requested by the Respondent; at no time did any market intermediary either decline to execute the trade or subsequently cancel the trade
  - (c) all of the trades at issue were open market arm's length purchases made by the Respondent further to his intention to accumulate a significant position in Covalon for the purposes of long term investment in a company ranked during this period as a "TSX Venture 50" company and as one of the top 10 technology and life sciences issuers on the TSXV;
  - (d) as a result of the Respondent's investment in shares of Covalon, the Respondent sustained a net loss of approximately \$2 million;
  - (e) the Respondent acknowledges and accepts responsibility for his conduct and now understands how the trading at issue could be regarded by the Commission as contrary to the public interest;
  - (f) The Respondent was at no time an officer, director or insider of Covalon nor did he base any trading activity on the receipt of any insider information;
  - (g) the Respondent cooperated with the investigation of this matter; and
  - (h) The Respondent has not been the subject of any prior Commission proceedings or orders.

#### PART V - CONDUCT CONTRARY TO THE PUBLIC INTEREST

13. By engaging in the conduct described above the Respondent acted contrary to the public interest.

#### PART VI – TERMS OF SETTLEMENT

- 14. The Respondent agrees to the terms of settlement listed below.
- 15. The Commission will make an order pursuant to section 127(1) and section 127.1 of the Act that:
  - (a) The settlement agreement is approved.
  - (b) Trading in any securities by or of the Respondent cease for a period of 4 years commencing on the date of the Commission's order
  - (c) Acquisition of any securities by the Respondent is prohibited for a period of 4 years commencing on the date of the Commission's order.
  - (d) Any exemptions contained in Ontario securities law do not apply to the Respondent for a period of 4 years commencing on the date of the Commission's order.
  - (e) Clauses (b), (c) and (d) above are subject to the exception that the Respondent is permitted to transfer within 60 days to, and trade through, any registered retirement savings account and/or a registered retirement income fund (as defined in the *Income Tax Act* (Canada)) ("RRSP") in which the Respondent has sole legal and beneficial ownership provided that:

- 1. the securities traded are listed and posted for trading on the Toronto Stock Exchange or the New York Stock Exchange (or their successor exchanges) or are issued by a mutual fund which is a reporting issuer;
- 2. the Respondent does not own legally or beneficially (in the aggregate, together or with others) more than one percent of the outstanding securities of the class or series of the class in question; and
- 3. the Respondent carries out any trading through a registered dealer (which dealer must be given a copy of this Order) and through accounts opened in the Respondent's name only.
- (f) The Respondent is reprimanded.
- (g) The Respondent is prohibited from becoming or acting as a director or officer of a reporting issuer for a period of 4 years from the date of the Commission's order.
- (h) The Respondent is prohibited from becoming or acting as a registrant for a period of 4 years from the date of the Commission's order.
- (i) The Respondent is prohibited from becoming or acting as a promoter for a period of 4 years from the Commission's order.
- (j) The Respondent agrees to make a payment of \$25,000 to the Commission for the benefit of third parties, and a payment of \$25,000 to the Commission representing a partial repayment of the costs of the investigation of this matter.
- (k) In the event that the payments set out in paragraph (j) above, are not made in full, the provisions of paragraphs (b) through (i) shall continue in force until such payments are made in full without any limitation as to time period.
- 16. The Respondent agrees to personally make any payments ordered above within 4 years of the date of the Commission's order. The Respondent will not be reimbursed for, or receive a contribution toward, this payment from any other person or company.
- 17. The Respondent undertakes to consent to a regulatory Order made by any provincial or territorial securities regulatory authority in Canada containing any or all of the prohibitions set out in sub-paragraphs (b) through (i) above. These prohibitions may be modified to reflect the provisions of the relevant provincial or territorial securities law.

#### PART VII – STAFF COMMITMENT

- 18. If the Commission approves this Settlement Agreement, Staff will not commence any proceeding under Ontario securities law in relation to the facts set out in Part III of this Settlement Agreement, subject to the provisions of paragraph 19 below.
- 19. If the Commission approves this Settlement Agreement and the Respondent fails to comply with any of the terms of the Settlement Agreement, Staff may bring proceedings under Ontario securities law against the Respondent. These proceedings may be based on, but are not limited to, the facts set out in Part III of this Settlement Agreement as well as the breach of the Settlement Agreement.

#### PART VIII – PROCEDURE FOR APPROVAL OF SETTLEMENT

- 20. The parties will seek approval of this Settlement Agreement at a public hearing before the Commission scheduled for a date to be agreed by Staff and the Respondent, according to the procedures set out in this Settlement Agreement and the Commission's Rules of Practice.
- 21. Staff and the Respondent agree that this Settlement Agreement will form all of the agreed facts that will be submitted at the settlement hearing on the Respondent's conduct, unless the parties agree that additional facts should be submitted at the settlement hearing.
- 22. If the Commission approves this Settlement Agreement, the Respondent agrees to waive all rights to a full hearing, judicial review or appeal of this matter under the Act.

- 23. If the Commission approves this Settlement Agreement, neither party will make any public statement that is inconsistent with this Settlement Agreement or with any additional agreed facts submitted at the settlement hearing.
- 24. Whether or not the Commission approves this Settlement Agreement, the Respondent will not use, in any proceeding, this Settlement Agreement or the negotiation or process of approval of this agreement as the basis for any attack on the Commission's jurisdiction, alleged bias, alleged unfairness, or any other remedies or challenges that may otherwise be available.

#### PART IX – DISCLOSURE OF SETTLEMENT AGREEMENT

- 25. If the Commission does not approve this Settlement Agreement or does not make the order attached as Schedule "A" to this Settlement Agreement:
  - (i) this Settlement Agreement and all discussions and negotiations between Staff and the Respondent before the settlement hearing takes place will be without prejudice to Staff and the Respondent; and
  - (ii) Staff and the Respondent will each be entitled to all available proceedings, remedies and challenges, including proceeding to a hearing of the allegations contained in the Statement of Allegations. Any proceedings, remedies and challenges will not be affected by this Settlement Agreement, or by any discussions or negotiations relating to this agreement.
- 26. Both parties will keep the terms of the Settlement Agreement confidential until the Commission approves the Settlement Agreement. At that time, the parties will no longer have to maintain confidentiality. If the Commission does not approve the Settlement Agreement, both parties must continue to keep the terms of the Settlement Agreement confidential, unless they agree in writing not to do so or if required by law.

#### PART X – EXECUTION OF SETTLEMENT AGREEMENT

- 27. The parties may sign separate copies of this agreement. Together, these signed copies will form a binding agreement.
- 28. A fax copy of any signature will be treated as an original signature.

Dated this 14th day of September, 2011

<u>"Saverio Manzo"</u> Saverio Manzo <u>"Stephen Edell"</u> Witness

Dated this 14th day of September, 2011

<u>"Tom Atkinson"</u> Tom Atkinson Director, Enforcement Branch

#### Schedule "A"

#### IN THE MATTER OF THE SECURITIES ACT, R.S.O. 1990, c. S.5, AS AMENDED

#### AND

#### IN THE MATTER OF ANTHONY IANNO AND SAVERIO MANZO

#### AND

#### IN THE MATTER OF SETTLEMENT AGREEMENT BETWEEN STAFF OF THE ONTARIO SECURITIES COMMISSION AND SAVERIO MANZO

#### ORDER

WHEREAS on March 8, 2010 the Ontario Securities Commission (the "Commission") issued a Notice of Hearing and Statement of Allegations in this matter pursuant to sections 127 and 127.1 of the Securities Act, R.S.O. 1990, c S.5, as amended;

**AND WHEREAS** the Respondent Saverio Manzo ("Manzo") entered into a Settlement Agreement with Staff of the Commission dated September 13, 2011 in relation to the matters set out in the Statement of Allegations (the "Settlement Agreement");

**AND WHEREAS** the Commission issued a Notice of Hearing on September 13, 2011 announcing that it proposed to consider the Settlement Agreement ;

**UPON** reviewing the Settlement Agreement, the Notice of Hearing and the Statement of Allegations, and upon hearing submissions from counsel for Staff of the Commission and counsel for Manzo;

**AND WHEREAS** the Commission is of the opinion that it is in the public interest to make this Order;

#### IT IS ORDERED THAT:

- 1. The Settlement Agreement is approved.
- 2. Trading in any securities by Manzo shall cease for a period of 4 years commencing on the date of this Order.
- 3. Acquisition of any securities by Manzo is prohibited for a period of 4 years commencing on the date of this Order.
- 4. Any exemptions contained in Ontario securities law do not apply to Manzo for a period of 4 years commencing on the date of this Order.
- 5. Paragraphs 2, 3 and 4 are subject to the exception that Manzo is permitted to transfer within 60 days of the date of this Order to, and trade through, any registered retirement savings account and/or a registered retirement income fund (as defined in the *Income Tax Act* (Canada)) in which Manzo has sole legal and beneficial ownership provided that:
  - (a) the securities traded are listed and posted for trading on the Toronto Stock Exchange or the New York Stock Exchange (or their successor exchanges) or are issued by a mutual fund which is a reporting issuer;
  - (b) Manzo does not own legally or beneficially (in the aggregate, together or with others) more than one percent of the outstanding securities of the class or series of the class in question; and
  - (c) Manzo carries out any trading through a registered dealer (which dealer must be given a copy of this Order) and through accounts opened in Manzo's name only.
- 6. Manzo is reprimanded.

- 7. Manzo is prohibited from becoming or acting as a director or officer of a reporting issuer for a period of 4 years from the date of this Order.
- 8. Manzo is prohibited from becoming or acting as a registrant for a period of 4 years from the date of this Order.
- 9. Manzo is prohibited from becoming or acting as a promoter for a period of 4 years from the date of this Order.
- 10. Subject to the terms of the Settlement Agreement, Manzo agrees to make a voluntary payment of \$25,000 to the Commission for the benefit of third parties, and a payment of \$25,000 to the Commission representing a partial repayment of the costs of the investigation of this matter.
- 11. In the event that the payments set out in paragraph 10 are not made in full, the provisions of paragraphs 2 through 9 shall continue in force until such payments are made in full without any limitation as to the time period.

DATED at Toronto this \_\_\_\_\_ day of September, 2011.

3.1.2 Ian Overton

#### IN THE MATTER OF THE SECURITIES ACT, R.S.O. 1990, c. S.5, AS AMENDED

AND

#### IN THE MATTER OF IAN OVERTON

#### SETTLEMENT AGREEMENT BETWEEN STAFF OF THE ONTARIO SECURITIES COMMISSION AND IAN OVERTON

#### PART I – INTRODUCTION

1. The Ontario Securities Commission (the "Commission") will issue a Notice of Hearing to announce that it will hold a hearing to consider whether, pursuant to sections 127 and 127.1 of the *Securities Act*, R.S.O. 1990, c. S.5, as amended (the "Act"), it is in the public interest for the Commission to make certain orders in respect of Ian Overton ("Overton" or "the Respondent").

#### PART II – JOINT SETTLEMENT RECOMMENDATION

 Staff of the Commission ("Staff") agree to recommend settlement of the proceeding commenced by Notice of Hearing (the "Proceeding") against Overton according to the terms and conditions set out in Part VI of this Settlement Agreement. Overton agrees to the making of an order in the form attached as Schedule "A" based on the facts set out below.

#### PART III – AGREED FACTS

- 3. For this proceeding, and any other regulatory proceeding commenced by a securities regulatory authority, Overton agrees with the facts set out in this Part of this Settlement Agreement.
- 4. Between 2007 and 2010 (the "Material Time"), Overton was an officer of MAK Allen & Day Capital Partners Inc. ("MAK") and, as of June 2007, Overton was registered with the Commission as the Designated Compliance Officer ("DCO") of MAK.
- 5. MAK was registered as a limited market dealer or as an exempt market dealer during the Material Time. MAK was part of the frontierAlt ("FALT") financial organization by virtue of it being a wholly owned subsidiary of the FALT parent company frontierAlt Capital Corporation.
- 6. The FALT financial organization consisted of, among other things, a public mutual fund, frontierAlt Resource Capital Class Fund ("FALT Resource"), and two limited partnerships organized as public non-redeemable investment funds namely frontierAlt 2007 Energy & Precious Metals Flow-Through Limited Partnership ("FALT 2007 LP") and frontierAlt 2008 Precious Metals & Energy Flow-Through Limited Partnership ("FALT 2008 LP" and together with FALT 2007 LP, the "FALT LPs").
- FALT Resource and the FALT LPs (collectively the "FALT Investment Funds") retained a third-party investment counsel and portfolio manager ("ICPM") to provide ICPM services to the FALT Investment Funds pursuant to portfolio management contracts.
- 8. The FALT LPs prepared and filed prospectuses and raised approximately \$24 million from the public in December 2007 and April 2008. The FALT LPs and FALT Resource were active purchasers and sellers of securities of resource issuers including private placement purchases which in the case of the FALT LPs were principally flow through securities which generated income tax benefits for the FALT LPs limited partners. MAK's market intermediation consisted predominantly of facilitating the private placement purchases of securities of resource issuers by the FALT Investment Funds.
- 9. In practice, investment recommendations to the ICPM were routinely made by representatives of MAK, principally Overton, and the approval of the investments by the ICPM was routinely received by MAK verbally. No written trade instructions were received by MAK from the ICPM and MAK did not record the trade instructions from the ICPM.

- 10. During the Material Time, Overton failed to ensure that MAK kept proper books and records respecting its dealer activities. Overton failed to ensure that MAK maintained an adequate trading blotter, a record of trade instructions received from the ICPM of the FALT Investment Funds and a complete record of client documentation including subscription agreements for all its clients.
- 11. In 2009, MAK earned fees through a fee splitting referral arrangement with a third-party dealer. Such dealer had arranged for a flow-through investment in an issuer by a party unrelated to FALT. On the authority of a principal of MAK, a portion of the MAK-earned fee (warrants) was paid directly to Overton. Overton failed to ensure that all the fees earned by MAK under the fee splitting referral arrangement with the dealer were properly reflected in MAK's books and records.
- 12. In September 2009, Overton, on the authority of a principal of MAK, received shares directly from a third-party issuer pursuant to an engagement with MAK. Overton failed to ensure that all of the fees received by MAK pursuant to the engagement were properly reflected in MAK's books and records.
- 13. Also in 2009, an issuer engaged MAK to provide consulting services. On the authority of a principal of MAK, Overton received directly a portion of the fee (shares) earned by MAK. Overton failed to ensure that all the fees earned by MAK were properly reflected in MAK's books and records.
- 14. During the Material Time as described in this Part, Overton failed in his duty as the DCO at MAK to provide adequate compliance oversight and supervision over the activities of MAK and to ensure adequate books and records were kept.

#### PART IV – CONDUCT CONTRARY TO ONTARIO SECURITIES LAW AND CONTRARY TO THE PUBLIC INTEREST

15. Overton, being a market participant, failed to ensure books, records and other documents as were necessary for the proper recording of the business transactions and financial affairs of MAK were kept by MAK contrary to section 19(1) of the Act. Overton, as a registrant, failed in his duty to act fairly with his clients by receiving compensation directly from a third party and failing to ensure that such compensation earned by MAK under a fee splitting and other consulting engagements were properly reflected in MAK's books and records contrary to section 2.1 of OSC Rule 31-505 *Conditions of Registration*. Overton as the DCO at MAK failed to provide adequate compliance oversight and supervision over the activities of MAK contrary to sections 1.3 and 3.1 of OSC Rule 31-505 *Conditions of Registration*. By engaging in this conduct as described in Part III, Overton acted contrary to Ontario securities law and contrary to the public interest.

#### PART V – TERMS OF SETTLEMENT

- 16. The Respondent agrees to the terms of settlement listed below.
- 17. The Commission will make an order pursuant to section 127(1) and section 127.1 of the Act that:
  - (a) the settlement agreement is approved;
  - (b) the Respondent is prohibited from being registered under the Act in any capacity for one year and until the Respondent completes all proficiency requirements and the Conduct and Practices Handbook Course (the "CPH") and upon such registration, the Respondent will be subject to close supervision for 6 months;
  - (c) the Respondent cease trading in securities for one year except for trading on his own behalf in his own account or in the account of his holding company, Loudon Hill Inc.;
  - (d) the Respondent is prohibited from acquiring securities for one year except for acquisitions on his own behalf in his own account or in the account of his holding company, Loudon Hill Inc.;
  - (e) any exemptions contained in Ontario securities law do not apply to the Respondent for one year except as permitted under this order respecting the trading of securities on his own behalf in his own account or in the account of his holding company, Loudon Hill Inc.;
  - (f) the Respondent is reprimanded;
  - (g) with the exception of any position as a director or officer that he holds in his holding company, Loudon Hill Inc., the Respondent resign any position he holds as a director or as a chief executive officer, a chief operating officer or a president of any issuer;

- (h) with the exception of any position as a director or officer that he holds in his holding company, Loudon Hill Inc., the Respondent is prohibited from becoming or acting as a director or as a chief executive officer, a chief operating officer or a president of any issuer for three years;
- the Respondent resign any position he holds as a director or as an ultimate designated person or a chief compliance officer of a registrant;
- (j) the Respondent is prohibited from becoming or acting as a director or as an ultimate designated person or a chief compliance officer of a registrant for three years and until he completes the PDO exam as defined in Part 3.1 of National Instrument 31-103 (the "PDO exam");
- (k) the Respondent resign any position he holds as a director or an ultimate designated person or a chief compliance officer of an investment fund manager;
- (1) the Respondent is prohibited from becoming or acting as a director or an ultimate designated person or a chief compliance officer of an investment fund manager for three years and until he completes the PDO exam;
- (m) the Respondent is prohibited from becoming or acting as an investment fund manager for three years or as a promoter for one year;
- (n) the Respondent pay an administrative penalty of \$10,000 to be allocated under section 3.4(2)(b) of the Act to or for the benefit of third parties; and
- (o) the Respondent will pay the costs of the Commission's investigation in the amount of \$15,000.
- 18. The Respondent agrees to personally make any payments ordered above by certified cheque within 15 days from when the Commission approves this Settlement Agreement. The Respondent will not be reimbursed for, or receive a contribution toward, this payment from any other person or company.
- 19. The Respondent undertakes to consent to a regulatory Order made by any provincial or territorial securities regulatory authority in Canada containing any or all of the prohibitions set out in sub-paragraphs 17(b) to (d) above. These prohibitions may be modified to reflect the provisions of the relevant provincial or territorial securities law.

#### PART VI – STAFF COMMITMENT

- 20. If the Commission approves this Settlement Agreement, Staff will not commence any proceeding under Ontario securities law in relation to the facts set out in Part III of this Settlement Agreement, subject to the provisions of paragraph 21 below.
- 21. If the Commission approves this Settlement Agreement and the Respondent fails to comply with any of the terms of the Settlement Agreement, Staff may bring proceedings under Ontario securities law against the Respondent. These proceedings may be based on, but are not limited to, the facts set out in Part III of this Settlement Agreement as well as the breach of the Settlement Agreement.

#### PART VII – PROCEDURE FOR APPROVAL OF SETTLEMENT

- 22. The parties will seek approval of this Settlement Agreement at a public hearing before the Commission scheduled for September 14, 2011 p.m. or on another date agreed to by Staff and the Respondent, according to the procedures set out in this Settlement Agreement and the Commission's Rules of Practice.
- 23. Staff and the Respondent agree that this Settlement Agreement will form all of the agreed facts that will be submitted at the settlement hearing.
- 24. If the Commission approves this Settlement Agreement, the Respondent agrees to waive all rights to a full hearing, judicial review or appeal of this matter under the Act.
- 25. If the Commission approves this Settlement Agreement, neither party will make any public statement that is inconsistent with this Settlement Agreement or with any additional agreed facts submitted at the settlement hearing.
- 26. Whether or not the Commission approves this Settlement Agreement, the Respondent will not use, in any proceeding, this Settlement Agreement or the negotiation or process of approval of this agreement as the basis for any attack on the Commission's jurisdiction, alleged bias, alleged unfairness, or any other remedies or challenges that may otherwise be available.

#### PART VIII – DISCLOSURE OF SETTLEMENT AGREEMENT

- 27. If the Commission does not approve this Settlement Agreement or does not make the order attached as Schedule "A" to this Settlement Agreement:
  - (a) this Settlement Agreement and all discussions and negotiations between Staff and the Respondent before the settlement hearing takes place will be without prejudice to Staff and the Respondent; and
  - (b) Staff and the Respondent will each be entitled to all available proceedings, remedies and challenges, including proceeding to a hearing of the allegations contained in the Statement of Allegations. Any proceedings, remedies and challenges will not be affected by this Settlement Agreement, or by any discussions or negotiations relating to this agreement.
- 28. Both parties will keep the terms of the Settlement Agreement confidential until the Commission approves the Settlement Agreement. At that time, the parties will no longer have to maintain confidentiality. If the Commission does not approve the Settlement Agreement, both parties must continue to keep the terms of the Settlement Agreement confidential, unless they agree in writing not to do so or are required by law to disclose the terms.

#### PART IX – EXECUTION OF SETTLEMENT AGREEMENT

- 29. The parties may sign separate copies of this agreement. Together, these signed copies will form a binding agreement.
- 30. A fax copy of any signature will be treated as an original signature.

Dated this day of Sep 8, 2011.

<u>"lan Overton"</u> lan Overton <u>"Tracy Pratt"</u> Witness

<u>"Tom Atkinson"</u> Tom Atkinson Director, Enforcement

#### Schedule "A"

#### IN THE MATTER OF THE SECURITIES ACT, R.S.O. 1990, c. S.5, AS AMENDED

AND

#### IN THE MATTER OF IAN OVERTON

#### ORDER (Sections 127(1) and 127.1)

**WHEREAS** the Ontario Securities Commission (the "Commission") issued a Notice of Hearing pursuant to sections 127 and 127.1 of the *Securities Act*, R.S.O. 1990, c. S.5, as amended (the "Act") in respect of Ian Overton (the "Respondent");

**AND WHEREAS** the Respondent and Staff of the Commission ("Staff") entered into a Settlement Agreement (the "Settlement Agreement") in which they agreed to a settlement of the proceeding commenced by a Statement of Allegations subject to the approval of the Commission;

AND UPON reviewing the Settlement Agreement and upon hearing submissions from counsel for Staff and counsel for the Respondent;

AND WHEREAS the Commission is of the opinion that it is in the public interest to make this Order;

#### IT IS ORDERED THAT:

- 1. the Settlement Agreement is approved;
- pursuant to paragraph 127(1)1 of the Act, the Respondent is prohibited from being registered under the Act in any capacity for one year and until the Respondent completes all proficiency requirements and the Conduct and Practices Handbook Course (the "CPH") and upon such registration, the Respondent will be subject to close supervision for 6 months;
- 3. pursuant to section 127(1)2 of the Act, the Respondent will cease trading in securities for one year except for trading on his own behalf in his own account or in the account of his holding company, Loudon Hill Inc.;
- 4. pursuant to section 127(1)2.1 of the Act, the Respondent is prohibited from acquiring securities for one year except on his own behalf in his own account or in the account of his holding company, Loudon Hill Inc;
- 5. pursuant to section 127(1)3 of the Act, any exemptions contained in Ontario securities law do not apply to the Respondent for one year except as permitted under this order respecting the trading of securities on his own behalf in his own account or in the account of his holding company, Loudon hill Inc.;
- 6. pursuant to section 127(1)6 of the Act, the Respondent is reprimanded;
- pursuant to section 127(1)7 of the Act, with the exception of any position he holds as a director or officer in his holding company, Loudon Hill Inc., the Respondent resign any positions he holds as a director or as a chief executive officer, a chief operating officer or a president of any issuer;
- 8. pursuant to section 127(1)8 of the Act, with the exception of any position he holds as a director or officer in his holding company, Loudon Hill Inc., the Respondent is prohibited from becoming or acting as a director or as a chief executive officer, a chief operating officer or a president of any issuer for three years;
- 9. pursuant to section 127(1)8.1 of the Act, the Respondent resign any position he holds as a director or as an ultimate designated person or as a chief compliance officer of a registrant;
- pursuant to section 127(1)8.2 of the Act, the Respondent is prohibited from becoming or acting as a director or as an ultimate designated person or a chief compliance officer of a registrant for three years and until he completes the PDO exam as defined in Part 3.1 of National Instrument 31-103 the ("PDO exam");

- 11. pursuant to section 127(1)8.3 of the Act, the Respondent resign any position he holds as a director or as an ultimate designated person or a chief compliance officer of an investment fund manager;
- 12. pursuant to section 127(1)8.4 of the Act, the Respondent is prohibited from becoming or acting as a director or as an ultimate designated person or a chief compliance officer of an investment fund manager for three years and until he completes the PDO exam;
- 13. pursuant to section 127)(1)8.5 of the Act, the Respondent is prohibited from becoming or acting as an investment fund manager for three years or a promoter for one year;
- 14. pursuant to section 127(1)9 of the Act, the Respondent pay an administrative penalty of \$10,000 to be allocated under section 3.4(2)(b) of the Act to or for the benefit of third parties; and
- 15. pursuant to section 127.1 of the Act, the Respondent pay a portion of the costs of the Commission's investigation in the amount of \$15,000.

**DATED** at Toronto this day of September, 2011.

James E. A. Turner Vice-Chair

### Chapter 4

## **Cease Trading Orders**

#### 4.1.1 Temporary, Permanent & Rescinding Issuer Cease Trading Orders

Company Name	Date of Temporary Order	Date of Hearing	Date of Permanent Order	Date of Lapse/Revoke

#### THERE ARE NO ITEMS FOR THIS WEEK.

#### 4.2.1 Temporary, Permanent & Rescinding Management Cease Trading Orders

Company Name	Date of Order or Temporary Order	Date of Hearing	Date of Permanent Order	Date of Lapse/ Expire	Date of Issuer Temporary Order

#### THERE ARE NO ITEMS FOR THIS WEEK.

#### 4.2.2 Outstanding Management & Insider Cease Trading Orders

Company Name	Date of Order or Temporary Order	Date of Hearing	Date of Permanent Order	Date of Lapse/ Expire	Date of Issuer Temporary Order

THERE ARE NO ITEMS FOR THIS WEEK.

This page intentionally left blank

### Chapter 7

## **Insider Reporting**

The following is a weekly summary of insider transactions by insiders of *Ontario reporting issuers* in SEDI ® (the System for Electronic Disclosure by Insiders).<sup>1</sup> The weekly summary contains insider transactions reported during the 7-day period ending Sunday at 11:59 p.m. (i.e. the Sunday prior to the Bulletin Issue date).<sup>2</sup>

#### Guide to Codes

#### Relationship of Insider to Issuer (Rel=n)

Issuer

1

- 2 Subsidiary of Issuer
- 3 10% Security Holder of Issuer
- 4 Director of Issuer
- 5 Senior Officer of Issuer
- 6 Director or Senior Officer of 10% Security Holder
- 7 Director or Senior Officer of Insider or Subsidiary of Issuer (other than in 4,5,6)
- 8 Deemed Insider 6 Months before becoming Insider

#### Nature of Transaction (T/O)

- 00 Opening Balance-Initial SEDI Report
- 10 Acquisition or disposition in the public market
- 11 Acquisition or disposition carried out privately
- 15 Acquisition or disposition under a prospectus
- 16 Acquisition or disposition under a prospectus exemption
- 22 Acquisition or disposition pursuant to a take-over bid, merger or acquisition
- 30 Acquisition or disposition under a purchase/ ownership plan
- 35 Stock dividend
- 36 Conversion or exchange
- 37 Stock split or consolidation
- 38 Redemption, retraction, cancellation, repurchase
- 40 Short sale
- 45 Compensation for property
- 46 Compensation for services
- 47 Acquisition or disposition by gift
- 48 Acquisition by inheritance or disposition by bequest
- 50 Grant of options
- 51 Exercise of options
- 52 Expiration of options
- 53 Grant of warrants
- 54 Exercise of warrants
- 55 Expiration of warrants
- 56 Grant of rights
- 57 Exercise of rights
- 59 Exercise for cash
- 70 Acquisition or disposition (writing) of third party derivative
- 71 Exercise of third party derivative
- 72 Other settlement of third party
- 73 Expiration of third party derivative
- 90 Change in nature of ownership
- 97 Other
- 99 Correction of Information
- Note: The asterisk in the "Date/Month End Holding" column indicates the insider disagreed with the system calculated balance when the transaction was reported.
- 1 SEDI® is a registered trademark owned by CDS INC.
- 2 ©CDS INC.

#### Insider Reporting

Issuer Name	Security	Insider Name	Rel'n	Transaction Date	T/O	Unit Price	Date/Month End Holdings	Acquired/ Disposed
01 Communique Laboratory Inc.	Options	Stringer, Brian	5	08/09/2011	50	0.5	730,000	80,000
20-20 Technologies Inc.	Deferred share unit / actions différées	Archambault, Yves	4	12/09/2011	46		29,998	3,896
20-20 Technologies Inc.	Deferred share unit / actions différées	Lord, Richard	4	12/09/2011	46		55,703	6,370
3P International Energy Corp.	Common Shares	Libra Advisors, LLC	3	13/09/2011	10	0.45	7,462,000	-253,000
3P International Energy Corp.	Common Shares	Libra Advisors, LLC	3	14/09/2011	10	0.4695	6,962,000	-500,000
3P International Energy Corp.	Options	MacMicken, Ronald Arthur	4, 5	13/09/2011	50		600,000	300,000
3P International Energy Corp.	Options	Rudensky, Wally	5	09/09/2011	50	0.5	440,000	150,000
Aastra Technologies Limited	Common Shares	Laliberte, Yves	5	14/09/2011	10	15.34	0	-11,183
Aastra Technologies Limited	Common Shares	Laliberte, Yves	5	14/09/2011	10	15.223	0	-3,333
Abitex Resources Inc.	Common Shares	Consolidated International Investment Holdings Inc.	3	09/09/2011	10	0.06	7,325,000	-75,000
Abitibi Royalties Inc.	Common Shares	Zinke, Jens	4, 6	19/07/2011	00			
Abitibi Royalties Inc. Absolute Software	Common Shares Common Shares	Zinke, Jens Libin, Terry	4, 6 4	12/09/2011 05/09/2011	10 51	2.4 1.25	1,100	1,100
Corporation		, ,						25,000
Absolute Software Corporation	Common Shares	Libin, Terry	4	05/09/2011	51	1.15	708,350	25,000
ACTIVEnergy Income Fund	Trust Units	Activenergy Income Fund	1	09/09/2011	38	8.01	21,064,804	2,700
ACTIVEnergy Income Fund	Trust Units	Activenergy Income Fund	1	12/09/2011	38	7.96	21,067,704	2,900
ACTIVEnergy Income Fund	Trust Units	Activenergy Income Fund	1	14/09/2011	38	7.95	21,068,304	600
Adanac Molybdenum Corporation	Common Shares	Redleaf, Andrew	3	12/09/2011	10	0.62	2,599,311	-3,000
Adherex Technologies Inc.	Options	Porter, Arthur T., MD	4	01/03/2004	50		93,108	93,108
Adherex Technologies Inc.	Options	Porter, Arthur T., MD	4	21/05/2004	50		110 100	20,000
Adherex Technologies Inc.	Options	Porter, Arthur T., MD	4	21/05/2004	50		113,108	20,000 10,000
Adherex Technologies Inc.	Options	Porter, Arthur T., MD	4 4	17/12/2004 17/12/2004	50 50		102 100	,
Adherex Technologies Inc. Adherex Technologies Inc.	Options Options	Porter, Arthur T., MD Porter, Arthur T., MD	4	18/05/2005	50		123,108	10,000 93,108
Adherex Technologies Inc.	Options	Porter, Arthur T., MD	4	18/05/2005	50		216,216	93,108
Adherex Technologies Inc.	Options	Porter, Arthur T., MD	4	29/07/2005	37		210,210	-172,974
Adherex Technologies Inc.	Options	Porter, Arthur T., MD	4	29/07/2005	37		43,242	-172,974
Adherex Technologies Inc.	Options	Porter, Arthur T., MD	4	21/09/2005	50		70,272	30,000
Adherex Technologies Inc.	Options	Porter, Arthur T., MD	4	21/09/2005	50		73,242	30,000
Adherex Technologies Inc.	Options	Porter, Arthur T., MD	4	14/12/2005	50		10,242	2,500
Adherex Technologies Inc.	Options	Porter, Arthur T., MD	4	14/12/2005	50		75,742	2,500
Adherex Technologies Inc.	Options	Porter, Arthur T., MD	4	28/02/2007	50		10,112	50,000
Adherex Technologies Inc.	Options	Porter, Arthur T., MD	4	28/02/2007	50		125,742	50,000
Adherex Technologies Inc.	Options	Porter, Arthur T., MD	4	30/04/2007	50		,	170,000
Adherex Technologies Inc.	Options	Porter, Arthur T., MD	4	30/04/2007	50		295,742	170,000
Adherex Technologies Inc.	Options	Porter, Arthur T., MD	4	03/12/2007	50			75,000
Adherex Technologies Inc.	Options	Porter, Arthur T., MD	4	03/12/2007	50		370,742	75,000
Adherex Technologies Inc.	Options	Porter, Arthur T., MD	4	18/08/2010	50			4,603,668
Adherex Technologies Inc.	Options	Porter, Arthur T., MD	4	18/08/2010	50		4,974,410	4,603,668
Adherex Technologies Inc.	Options	Porter, Arthur T., MD	4	19/08/2011	50			294,635
Adherex Technologies Inc.	Options	Porter, Arthur T., MD	4	19/08/2011	50			294,635
Adherex Technologies Inc.	Options	Porter, Arthur T., MD	4	19/08/2011	50		5,269,045	294,635
Advanced Explorations Inc.	Common Shares	Gingerich, John Cater	4	08/09/2011	10		2,803,500	20,000
African Gold Group, Inc.	Common Shares	Inwentash, Sheldon	6	14/09/2011	10	0.5	14,073,500	20,000
African Gold Group, Inc.	Common Shares	Pinetree Capital Ltd.	3	14/09/2011	10	0.5	14,073,500	20,000
African Gold Group, Inc.	Warrants	Pinetree Capital Ltd.	3	16/06/2011	55		650,000	-282,500
Agnico-Eagle Mines Limited	Common Shares	Girard, Paul-Henri	5	09/09/2011	10	71.9	2,563	-300
Agnico-Eagle Mines Limited	Common Shares	Racine, Daniel	5	09/09/2011	51	48.09	12,368	300
Agnico-Eagle Mines Limited	Common Shares	Racine, Daniel	5	09/09/2011	10	72.09	12,068	-300
Agnico-Eagle Mines Limited	Options	Racine, Daniel	5	09/09/2011	51	48.09	279,700	-300
Agrium Inc. Agrium Inc.	Options Options	Wilkinson, Ronald A. Wilkinson, Ronald A.	5 5	08/09/2011 08/09/2011	51 51	24.56 24.56	81,278	-10,000 -10,000

September 23, 2011

#### Insider Reporting

Issuer Name	Security	Insider Name	Rel'n	Transaction Date	T/O	Unit Price	Date/Month End Holdings	Acquired/ Disposed
Agrium Inc.	Options	Wilkinson, Ronald A.	5	08/09/2011	51	39.73	76,878	-4,400
Agrium Inc.	Options	Wilkinson, Ronald A.	5	08/09/2011	51	40.3	71,878	-5,000
Agrium Inc.	Rights SARs	Wilkinson, Ronald A.	5	08/09/2011	56	24.56	10,000	10,000
Agrium Inc.	Rights SARs	Wilkinson, Ronald A.	5	08/09/2011	56	39.73	14,400	4,400
Agrium Inc.	Rights SARs	Wilkinson, Ronald A.	5	08/09/2011	56	40.3	19,400	5,000
Agrium Inc.	Rights SARs	Wilkinson, Ronald A.	5	08/09/2011	59	90.17	0	-19,400
AIRBOSS OF AMERICA CORP.	Common Shares	AirBoss of America Corp.	1	15/09/2011	38	6	7,300	7,300
AIRBOSS OF AMERICA CORP.	Common Shares	AirBoss of America Corp.	1	15/09/2011	38		0	-7,300
Akela Pharma Inc.	Common Shares	Emmelot, Rudy	5	29/08/2011	10	0.1585		500
Akela Pharma Inc.	Common Shares	Emmelot, Rudy	5	29/08/2011	10	0.1585	176,647	500
Akela Pharma Inc.	Common Shares	Emmelot, Rudy	5	30/08/2011	10	0.1746		4,000
Akela Pharma Inc.	Common Shares	Emmelot, Rudy	5	30/08/2011	10	0.1746	180,647	4,000
Akela Pharma Inc.	Common Shares	Emmelot, Rudy	5	02/09/2011	10	0.1729	181,147	500
Akela Pharma Inc.	Common Shares	Emmelot, Rudy	5	08/09/2011	10	0.1722	181,647	500
Akela Pharma Inc.	Common Shares	Emmelot, Rudy	5	08/09/2011	10	0.1721	182,147	500
Akela Pharma Inc.	Common Shares	Emmelot, Rudy	5	09/09/2011	10	0.1707	182,647	500
Akela Pharma Inc.	Common Shares	Emmelot, Rudy	5	12/09/2011	10	0.1405	183,147	500
Akela Pharma Inc.	Common Shares	Emmelot, Rudy	5	13/09/2011	10	0.1366	184,147	1,000
Akela Pharma Inc.	Common Shares	Emmelot, Rudy	5	13/09/2011	10	0.1369		4,000
Akela Pharma Inc.	Common Shares	Emmelot, Rudy	5	13/09/2011	10	0.1369	188,147	4,000
Akita Drilling Ltd.	Non-Voting Shares	AKITA DRILLING	1	13/09/2011	38	10.1	300	300
Akita Drilling Ltd.	Non-Voting Shares	AKITA DRILLING	1	13/09/2011	38		0	-300
Alacer Gold Corp.	Common Shares	Alizade, Firuz	7	09/09/2011	10	11.55	100	-8,005
Alacer Gold Corp.	Common Shares	Alizade, Firuz	7	09/09/2011	10	11.552	0	-100
Alaris Royalty Corp.	Common Shares	Colabella, Manijeh Rachel	5	15/09/2011	97		7,351	56
Alaris Royalty Corp.	Common Shares	Driscoll, Darren John	5	15/09/2011	97		181,493	242
Alaris Royalty Corp.	Common Shares	King, Stephen Walter	4, 5	15/09/2011	97		360,175	322
Alaris Royalty Corp.	Common Shares	Neldner, Sherri	5	15/09/2011	97		1,788	37
Alaris Royalty Corp.	Common Shares	Reid, Stephen	5	15/09/2011	97		235,807	97
AlarmForce Industries Inc.	Common Shares	Christopoulos, George	3	09/09/2011	10	10.63	1,481,105	-500
AlarmForce Industries Inc.	Common Shares	Christopoulos, George	3	14/09/2011	10	10.65	1,480,305	-800
AlarmForce Industries Inc.	Common Shares	Christopoulos, George	3	15/09/2011	10	10.45	1,479,505	-800
AlarmForce Industries Inc.	Common Shares	Christopoulos, George	3	15/09/2011	10	10.46	1,479,305	-200
AlarmForce Industries Inc.	Common Shares	Christopoulos, George	3	15/09/2011	10	10.59	1,478,605	-700
AlarmForce Industries Inc.	Common Shares	Christopoulos, George	3	15/09/2011	10	10.65	1,478,305	-300
AlarmForce Industries Inc.	Common Shares	Christopoulos, George	3	15/09/2011	10	10.61	1,478,205	-100
Alaska Hydro Corporation	Common Shares	Grandison, Clifford Allan	4, 5	12/09/2011	10	0.16	1,325,500	12,000
Algonquin Power & Utilities	Common Shares	Pasieka, David James	5	12/09/2011	00		980	,
Corp. Algonquin Power & Utilities	Common Shares	Pasieka, David James	5	30/11/2010	10	4.8		1,500
Corp. Algonquin Power & Utilities	Common Shares	Pasieka, David James	5	30/11/2010	10	4.8		1,500
Corp. Algonguin Power & Utilities	Common Shares	Pasieka. David James	5	12/09/2011	00		2,000	.,
Corp.							,	
Algonquin Power & Utilities Corp.	Common Shares	Pasieka, David James	5	12/09/2011	00		8,000	
Algonquin Power & Utilities Corp.	Options	Pasieka, David James	5	12/09/2011	00			
Algonquin Power & Utilities Corp.	Options	Pasieka, David James	5	13/09/2011	50	5.65	172,242	172,242
Alimentation Couche-Tard Inc.	Unité d'action différée	Desrosiers, Roger	4	12/09/2011	46	28.56	8,354	218
Alimentation Couche-Tard Inc.	Subordinate Voting Shares Catégorie B	Élie, Jean André	4	13/09/2011	10	28	18,000	-2,000
Alimentation Couche-Tard Inc.	Unité d'action différée	Élie, Jean André	4	12/09/2011	46	28.56	7,941	232
Alimentation Couche-Tard Inc.	Unité d'action différée	Fortin, Richard	4, 6, 7, 5	30/04/2002	00			
Alimentation Couche-Tard Inc.	Unité d'action différée	Fortin, Richard	4, 6, 7, 5	12/09/2011	46	28.56		464
Alimentation Couche-Tard Inc.	Unité d'action différée	Fortin, Richard	4, 6, 7, 5	12/09/2011	46	28.56		464
Alimentation Couche-Tard	Unité d'action différée	Fortin, Richard	4, 6, 7, 5	12/09/2011	46	28.56	464	464
Inc. Alimentation Couche-Tard Inc.	Unité d'action différée	Kau, Mélanie	4	12/09/2011	46	28.56	14,014	544
Alimentation Couche-Tard	Options	Landini, Bruce	7	12/09/2011	51	23.39	1,180	-160
Inc.							980	-200

#### Insider Reporting

Issuer Name	Security	Insider Name	Rel'n	Transaction Date	T/O	Unit Price	Date/Month End Holdings	Acquired/ Disposed
Alimentation Couche-Tard Inc.	Options	Landini, Bruce	7	12/09/2011	51	16.57	720	-260
Alimentation Couche-Tard Inc.	Subordinate Voting Shares Catégorie B	Landini, Bruce	7	12/09/2011	51	23.39	160	160
Alimentation Couche-Tard Inc.	Subordinate Voting Shares Catégorie B	Landini, Bruce	7	12/09/2011	51	14.92	360	200
Alimentation Couche-Tard Inc.	Subordinate Voting Shares Catégorie B	Landini, Bruce	7	12/09/2011	51	16.57	620	260
Alimentation Couche-Tard Inc.	Subordinate Voting Shares Catégorie B	Landini, Bruce	7	12/09/2011	10	27.86	0	-620
Alimentation Couche-Tard Inc.	Unité d'action différée	Sauriol, Jean-Pierre	4	12/09/2011	46	28.56	19,592	518
Alimentation Couche-Tard Inc.	Options	Tourek, Timothy	7, 5	13/09/2011	51	17.3	42,720	-4,000
Alimentation Couche-Tard Inc.	Subordinate Voting Shares Catégorie B	Tourek, Timothy	7, 5	13/09/2011	51	17.3	4,000	4,000
Alimentation Couche-Tard Inc.	Subordinate Voting Shares Catégorie B	Tourek, Timothy	7, 5	13/09/2011	10	27.75	0	-4,000
Alimentation Couche-Tard Inc.	Unité d'action différée	Turmel, Jean	4	12/09/2011	46	28.56	23,356	780
Alix Resources Corp.	Common Shares	England, Michael Bruno John Franz	4, 5	13/09/2011	10	0.16	608,667	25,000
Allegiance Equity Corporation	Common Shares	Bloovol, Marilyn	4, 5	12/09/2011	10	0.8	301,500	-500
Allegiance Equity Corporation	Common Shares	Bloovol, Marilyn	4, 5	12/09/2011	10	0.75	1,676,331	-5,000
Allegiance Equity Corporation	Common Shares	Bloovol, Marilyn	4, 5	12/09/2011	10	0.8	1,666,331	-10,000
Allegiance Equity Corporation	Common Shares	Bloovol, Marilyn	4, 5	15/09/2011	10	0.6	1,566,331	-100,000
Allegiance Equity Corporation	Common Shares	Solomon, David Samuel	4, 5	12/09/2011	10	0.8	301,500	-500
Allegiance Equity Corporation	Common Shares	Solomon, David Samuel	4, 5	12/09/2011	10	0.75	1,676,331	-5,000
Allegiance Equity Corporation	Common Shares	Solomon, David Samuel	4, 5	12/09/2011	10	0.8	1,666,331	-10,000
Allegiance Equity Corporation	Common Shares	Solomon, David Samuel	4, 5	15/09/2011	10	0.6	1,566,331	-100,000
AltaGas Ltd.	Options at \$27.03 expiring September 13, 2021	Dawson, Dennis Alan	5	01/07/2010	00			
AltaGas Ltd.	Options at \$27.03 expiring September 13, 2021	Dawson, Dennis Alan	5	13/09/2011	50		3,500	3,500
AltaGas Ltd.	Common Shares	Stout, Kent Eugene	5	13/09/2011	10	27.1	26,116	-1,200
AltaGas Ltd.	Common Shares	Stout, Kent Eugene	5	13/09/2011	10	27	20,116	-6,000
AltaGas Ltd. AltaGas Ltd.	Common Shares Common Shares	Stout, Kent Eugene Stout, Kent Eugene	5 5	14/09/2011 14/09/2011	10 10	27.05 27.1	19,116 17,116	-1,000 -2,000
AltaGas Ltd.	Common Shares	Stout, Kent Eugene	5	14/09/2011	10	27.3	14,816	-2,300
Altai Resources Inc.	Common Shares	LLOYD, GERAINT RICHARD	5	09/09/2011	10	0.14	300,000	10,000
Alter NRG Corp.	Options	Conway, Brent John	5	16/09/2011	38		188,700	-15,000
Alter NRG Corp.	Options	Heier, Michael Erskine	4	14/09/2011	38		242,800	-30,000
Alter NRG Corp.	Options	Montemurro, Mark Anthony	5	13/09/2011	38		661,900	-65,000
Alturas Minerals Corp.	Options	Henry, Walter	5	20/05/2010	50	0.14	300,000	300,000
Alturas Minerals Corp.	Options	Henry, Walter	5	23/03/2011	50	0.21	800,000	500,000
Alturas Minerals Corp. (formerly Iron Lake Minerals Inc.)	Options	Henry, Walter	5	01/03/2007	50			150,000
Alturas Minerals Corp. (formerly Iron Lake Minerals Inc.)	Options	Henry, Walter	5	01/03/2007	50			150,000
Alturas Minerals Corp. (formerly Iron Lake Minerals Inc.)	Options	Henry, Walter	5	01/03/2007	50			150,000
American Creek Resources Ltd.	Common Shares	Blaney, Darren	3, 4, 5	07/09/2011	10	0.08	324,088	-400,000
Amica Mature Lifestyles Inc.	Common Shares	Manji, Salim	4	14/09/2011	10	7.25	1,531,847	1,020
Amica Mature Lifestyles Inc.	Common Shares	Manji, Samir Aziz	3, 4, 5	14/09/2011	10	7.25	510,616	340

Issuer Name	Security	Insider Name	Rel'n	Transaction	T/O	Unit	Date/Month End	Acquired/
Amica Mature Lifestyles Inc.	-	van der Lee, Charles	4	Date 16/09/2011	10	<b>Price</b> 7.5	<b>Holdings</b> 44,623	Disposed 558
	0		0	00/00/0011	10	0.000	4 700 000	00.000
Amorfix Life Sciences Ltd.	Common Shares	Interinvest Corporation	3	08/09/2011	10	0.222	4,708,293	20,000
Anaconda Mining Inc.	Common Shares	Lawrick, Victor Lewis	5	14/09/2011	11		8,767,593	-2,000,000
Anaconda Mining Inc.	Common Shares	Lawrick, Victor Lewis	5	14/09/2011	11		10,767,593	2,000,000
Anterra Energy Inc.	Options	Lei, Hong	4	31/10/2009	00			
Anterra Energy Inc.	Options	Lei, Hong	4	13/07/2010	50	0.1	1,000,000	1,000,000
Anterra Energy Inc.	Options	Lei, Hong	4	30/03/2011	50	0.255	1,400,000	400,000
APIC Petroleum Corporation (formerly, Marketvision Direct, Inc.)	Common Shares	Clark, John	4	01/12/2004	00			
APIC Petroleum Corporation (formerly, Marketvision Direct, Inc.)	Common Shares	Clark, John	4	08/09/2011	51	0.1	600,000	600,000
APIC Petroleum Corporation (formerly, Marketvision Direct, Inc.)	Options	Clark, John	4	08/09/2011	51		467,135	-600,000
APIC Petroleum Corporation (formerly, Marketvision Direct, Inc.)	Common Shares	Vukovich, Thomas	4	08/09/2011	51	0.1	1,284,999	600,000
APIC Petroleum Corporation (formerly, Marketvision Direct, Inc.)	Options	Vukovich, Thomas	4	08/09/2011	51		667,135	-600,000
Arbor Memorial Services Inc.	Common Shares Class A - Voting	JC CLARK LTD.	3	09/09/2011	10	23.3	526,599	-5,200
Arbor Memorial Services Inc.	U U	JC CLARK LTD.	3	09/09/2011	10	23.3	531,799	5,200
ARC Resources Ltd.	Deferred Share Units (DSU) (Cash based only)	Kanovsky, Michael Manuel	4	31/03/2011	57			984
ARC Resources Ltd.	Deferred Share Units (DSU) (Cash based only)	Kanovsky, Michael Manuel	4	31/03/2011	56		984	984
Arcan Resources Ltd.	Common Shares	Dales, Robert John	4, 5	09/09/2011	10	5.55	509,492	5,000
Arctic Hunter Uranium Inc.	Common Shares	Hall, Robert	4, 5	16/09/2011	10	0.135	378,500	3,000
Armtec Infrastructure Inc.	Common Shares	Permann, Russell Robert	5	07/09/2011	00			
Armtec Infrastructure Inc.	Common Shares	Wright, Robert James	4	12/09/2011	10	2.04		4,300
Armtec Infrastructure Inc.	Common Shares	Wright, Robert James	4	12/09/2011	10	2.04		4,300
Armtec Infrastructure Inc.	Common Shares	Wright, Robert James	4	12/09/2011	10	2.05		9,000
Armtec Infrastructure Inc.	Common Shares	Wright, Robert James	4	12/09/2011	10	2.05		9,000
Armtec Infrastructure Inc.	Common Shares	Wright, Robert James	4	12/09/2011	10	2.06		53
Armtec Infrastructure Inc.	Common Shares	Wright, Robert James	4	12/09/2011	10	2.06		53
Armtec Infrastructure Inc.	Common Shares	Wright, Robert James	4	12/09/2011	10	2.04	50,947	4,300
Armtec Infrastructure Inc.	Common Shares	Wright, Robert James	4	12/09/2011	10	2.05	59,947	9,000
Armtec Infrastructure Inc.	Common Shares	Wright, Robert James	4	12/09/2011	10	2.06	, -	53
Armtec Infrastructure Inc.	Common Shares	Wright, Robert James	4	12/09/2011	10	2.06		53
Armtec Infrastructure Inc.	Common Shares	Wright, Robert James	4	12/09/2011	10	2.06	60,000	53
Aston Hill Financial Inc.	Common Shares	TREMBLAY, Eric J.L.M.	4	12/09/2011	10	1.59	3.279.325	-39.000
ATCO LTD.	Non-Voting Shares Class		4, 6, 7, 5	08/09/2011	11	63.13	38,057	-70,000
ATCO LTD.	I Non-Voting Shares Class		3, 4, 7, 5	08/09/2011	11	63.13	12,765,818	70,000
Ateba Resources Inc.	I Common Shares	Inwentash, Sheldon	6	13/09/2011	11	0.12	3,900,000	1,500,000
(formerly, Ateba Technology & Environmental Inc.)			-				-,,	.,,
Ateba Resources Inc. (formerly, Ateba Technology & Environmental Inc.)	Warrants	Inwentash, Sheldon	6	05/01/2009	00			
Ateba Resources Inc. (formerly, Ateba Technology & Environmental Inc.)	Warrants	Inwentash, Sheldon	6	13/09/2011	11			750,000
Ateba Resources Inc. (formerly, Ateba Technology & Environmental Inc.)	Warrants	Inwentash, Sheldon	6	13/09/2011	11		750,000	750,000
Athabasca Minerals Inc. Aurcana Corporation	Common Shares Options	Nolan, Dale Collison, Kenneth W.	4, 5 4	13/09/2011 29/06/2011	10 00	0.46	1,731,500	-1,000
Aurcana Corporation	Options	Collison, Kenneth W.	4	29/06/2011	00		400,000	
Aurcana Corporation	Options	Collison, Kenneth W.	4	12/09/2011	50	0.79	400,000 550,000	150,000
AurCrest Gold Inc.	Common Shares	Brodie-Brown, Ian Alexander	4 4, 5	07/09/2011	50 10	0.79	732,272	5,000

Auf-Clear Gold Inc.         Common Shares         brodie box, patter         0         1000000000000000000000000000000000000	Issuer Name	Security	Insider Name	Rel'n	Transaction Date	T/O	Unit Price	Date/Month End Holdings	Acquired/ Disposed
Autzon Mires Lid.         Common Shares         Bourder, Christian         6         00002011         61         3.74         7.000         6.000           Autzon Mires Lid.         Common Shares         Bourder, Christian         5         080492011         10         13         3.74         2.000         4.500           Autzon Mires Lid.         Common Shares         HALL DAND POLSON         4.6         10002011         10         6.81         6.000.342         -5.000           Autzon Mires Lid.         Common Shares         HALL DAND POLSON         4.5         14002011         10         6.84         690.342         -5.000           Autzon Mires Lid.         Common Shares         HALL DAND POLSON         4.5         14002011         10         6.84         060.342         -5.000           Autzon Mires Lid.         Common Shares         HALL DAND POLSON         4.5         14002011         10         6.84         00.0002011         30         4.1         130.852         2.0000           Autzon Mires Lid.         Common Shares         Waton Iss String         4.5         100020211         50         1.2         2.0000         2.0000           Autzon Mires Lid.         Common Shares         Badavi, Abdol Fattah         4         100020211	AurCrest Gold Inc.	Common Shares		5	16/09/2011	10		882,930	5,000
Anizen Mines Lid.         Common Shares         Bouries, Christian         5         00002011         10         6.7         2.000         -5.000           Aurizen Mines Lid.         Common Shares         HALL, DAVD (POLSON         4.5         00002011         10         6.7         1015.422         -7,100           Aurizen Mines Lid.         Common Shares         HALL, DAVD POLSON         4.5         10002011         10         6.81         1000.342         -5000           Aurizen Mines Lid.         Common Shares         HALL, DAVD POLSON         4.5         14002011         10         6.84         980.342         -5000           Aurizen Mines Lid.         Common Shares         HALL, DAVD POLSON         4.5         14002011         10         6.84         980.342         -5000           Aurizen Mines Lid.         Common Shares         Woto, las Shring         4.5         00002011         10         4.8         10002011         35         4.30         7.35200         -7.0000           Aurizen Mines Lid.         Common Shares         Bavk, Abdel Fathh         4         00002011         10         4.4         3.582         7.7           Aurizen Mines Lid.         Common Shares         Bavk, Abdel Fathh         4         00002011         10	AurCrest Gold Inc.	Warrants	Pinetree Capital Ltd.	3	24/06/2011	55		1,250,000	-200,000
Autzan Mines Ld.         Options Incentive         Bourder, Christian         0         00092011         61         3.7.4         208.750         4.5.00           Autzon Mines LG.         Common Shares         HALL, DAVID POLSON         4, 5         08092011         10         6.7         1015.342         -110.000           Autzon Mines LG.         Common Shares         HALL, DAVID POLSON         4, 5         08092011         10         6.8         100.55.22         -110.000           Autzon Mines LG.         Common Shares         HALL, DAVID POLSON         4, 5         14092011         10         6.8         100.500         2.0000           Autzon Mines LG.         Common Shares         Walton, lan Stiffing         4, 5         08092011         10         6.8         10.850         -20.0000           Autzon Mines LG.         Options Christien         Raw, Rober hand Markon In Stiffing         4, 5         08092011         10         6.8         10.860.01         -20.0000           Autzon Mines LG.         Options Contine in Staffing         4, 5         08092011         11         4         5.000           Barkers Pertoleun LG.         Options Contine in Staffing         4, 5         100002011         11         4, 43.22         0.000         10.000         0 <td>Aurizon Mines Ltd.</td> <td>Common Shares</td> <td>Bourcier, Christian</td> <td>5</td> <td>09/09/2011</td> <td>51</td> <td>3.74</td> <td>7,000</td> <td>5,000</td>	Aurizon Mines Ltd.	Common Shares	Bourcier, Christian	5	09/09/2011	51	3.74	7,000	5,000
Aurizon Mines Lid.         Common Shares         HALL DAVID POLSON         4, 5         0.8098/2011         10         6.7         10.15.342         -7.700           Aurizon Mines Lid.         Common Shares         HALL DAVID POLSON         4, 5         1308/2011         10         6.8         1005.342         -6.0000           Aurizon Mines Lid.         Common Shares         HALL DAVID POLSON         4, 5         1308/2011         10         6.8         1005.342         -6.0000           Aurizon Mines Lid.         Common Shares         Walton, lan String         4, 5         0909/2011         6         8         10.00.342         -6.0000           Aurizon Mines Lid.         Common Shares         Walton, lan String         4, 5         0909/2011         6         8         10.00.200         20.0000           Aurizon Mines Lid.         Options Incentive         Walton, lan String         4, 5         0909/2011         10         4.4         35.000         3.000         70.0000           Bankes Petroleum Lid.         Common Shares         Badw. Abdel Fattah         4         0909/2011         10         4.43         4.5000         3.000         10.000         3.000         10.000         10.000         10.000         10.000         10.000         10.000	Aurizon Mines Ltd.	Common Shares	Bourcier, Christian	5	09/09/2011	10	6.7	2,000	-5,000
Aurizon Mines Ltd.         Common Shares         HALL, DAVD POLSON         4,5         0909/2011         10         6.8         1,005,342         -10,000           Aurizon Mines Ltd.         Common Shares         HALL, DAVD POLSON         4,5         1409/2011         10         6.8         1,005,342         -5,000           Aurizon Mines Ltd.         Common Shares         HALL, DAVD POLSON         4,5         1409/2011         10         6.84         100,000         -5,000           Aurizon Mines Ltd.         Common Shares         Walton, lan Shiring         4,5         0909/2011         10         6.84         100,000         -20,000           Aurizon Mines Ltd.         Common Shares         Bavien, Jonathan Carter         4         0909/2011         10         4,4         80,000         -20,000         -35,000           Aurizon Mines Ltd.         Common Shares         Bavien, Abel Fatah         4         0909/2011         10         4,4         35,000         -70,000           Bankes Pertoleun Ltd.         Common Shares         Bavien, Abel Fatah         4         0909/2011         10         4,3         1,500,01         10,000           Bankes Pertoleun Ltd.         Common Shares         Bavien, Abel Fatah         4         1209/2011         10         <	Aurizon Mines Ltd.	Options Incentive	Bourcier, Christian		09/09/2011	51	3.74	208,750	-5,000
Aurizon Mines Lid.         Common Shares         HALL, DAVID POLSON         4, 5         1308/2011         10         6.8.5         995.342         -5,000           Aurizon Mines Lid.         Common Shares         HALL, DAVID POLSON         4, 5         1408/2011         10         6.8.5         995.342         -5,000           Aurizon Mines Lid.         Common Shares         HALL, DAVID POLSON         4, 5         06/04/2011         51         13.05,001         20,000           Aurizon Mines Lid.         Common Shares         Walko, lan Shiring         4, 5         09/04/2011         51         44.30         183           Aurizon Mines Lid.         Restricted share units         Coodman, Jonathan Carter         4         08/04/2011         51         1.2         250,000         25,000           Bankers Pertoisum Lid.         Common Shares         Barker, Madel Fattah         4         09/04/2011         10         4.3         1.06,000         7.0000           Bankers Pertoisum Lid.         Common Shares         Barker, Adel Fattah         4         1.03/02/2011         51         1.5.3         3.464,44         25,000           Bankers Pertoisum Lid.         Common Shares         Barker, Adel Fattah         4         1.30/02/2011         10         4.5         1.500.00 <td>Aurizon Mines Ltd.</td> <td>Common Shares</td> <td>HALL, DAVID POLSON</td> <td></td> <td>08/09/2011</td> <td>10</td> <td>6.7</td> <td>1,015,342</td> <td>-7,700</td>	Aurizon Mines Ltd.	Common Shares	HALL, DAVID POLSON		08/09/2011	10	6.7	1,015,342	-7,700
Aurizon Mires Lid.         Common Shares         HALL DAVID POLSON         4,5         14/08/2011         10         6.8.4         965.342         -5.000           Aurizon Mires Lid.         Common Shares         Walton, lan Stirling         4,5         00/00/2011         61         100.854         960.3422         -5.000           Aurizon Mires Lid.         Common Shares         Walton, lan Stirling         4,5         00/00/2011         35         4.43         100.854         960.3422         -5.000           AudcCanada Inc.         Restricted share units         Oxysiuk, Thomas Losis         6,7         150/02/011         35         4.43         100.00         70.000           Bankers Pertoleum Lid.         Common Shares         Banker Merbans         4         09/09/2011         10         4.4         50.00         70.000           Bankers Pertoleum Lid.         Common Shares         Banker, Madel Fatah         4         09/09/2011         10         4.35         10.050.001         100.000           Bankers Pertoleum Lid.         Common Shares         Banker, Madel Fatah         4         10/09/2011         10         4.33         4.50.001         10.0000           Bankers Pertoleum Lid.         Common Shares         Bankor, Abdel Fatah         4         10/09/2011 <td>Aurizon Mines Ltd.</td> <td>Common Shares</td> <td>HALL, DAVID POLSON</td> <td>4, 5</td> <td>09/09/2011</td> <td>10</td> <td>6.8</td> <td>1,005,342</td> <td>-10,000</td>	Aurizon Mines Ltd.	Common Shares	HALL, DAVID POLSON	4, 5	09/09/2011	10	6.8	1,005,342	-10,000
Autizon Mines Lid.         Common Shares         HALL, DAVID POLSON         4, 5         14092011         10         6, 44         903,442         5,000           Autzon Mines Lid.         Common Shares         Waton, ian Stirling         4, 5         0909/2011         15         4, 18, 350         2,0000           Autzon Mines Lid.         Options Incentive         Waton, ian Stirling         4, 5         0909/2011         15         4, 18, 350         2,0000           Autzon Mines Lid.         Options Incentive         Restricted share units         6         1509/2011         55         4, 2         20,000         25,000           Bankers Petroleur Lid.         Common Shares         Badvi, Adolf Fatah         4         0909/2011         10         4, 4         35,000         -70,000           Bankers Petroleur Lid.         Common Shares         Badvi, Adolf Fatah         4         1309/2011         15         1, 53         1, 403,000         25,000           Bankers Petroleur Lid.         Common Shares         Badvi, Adolf Fatah         4         1309/2011         10         4, 75         4, 322,22         10,000           Bankers Petroleur Lid.         Common Shares         Common Shares         Cobus Loendha         7, 5         60002,211         10         4, 75 <td>Aurizon Mines Ltd.</td> <td>Common Shares</td> <td>HALL, DAVID POLSON</td> <td></td> <td>13/09/2011</td> <td>10</td> <td>6.8</td> <td>1,000,342</td> <td>-5,000</td>	Aurizon Mines Ltd.	Common Shares	HALL, DAVID POLSON		13/09/2011	10	6.8	1,000,342	-5,000
Aurizon Mines Lui.         Common Shares         Walton, lan Stirling         4, 5         0909/2011         51         130,850         20,000           Aurizon Mines Lui.         Common Shares         Walton, lan Stirling         4, 5         0909/2011         51         4,1         805,000         -20,000           Aurizon Mines Lui.         Cprints Incentive         Walton, lan Stirling         4,5         0909/2011         35         3,52         77           Aurizon Mines Lui.         Common Shares         Goodman, Jonethan Carter         4         0809/2011         10         4,4         3,500         -77,000           Bankes Petroleum Ld.         Common Shares         Badvi, Adole Fatah         4         0909/2011         10         4,4         3,500         -77,000           Bankes Petroleum Ld.         Common Shares         Badvi, Adole Fatah         4         0909/2011         10         4,4         33         10,80,01         10,0000           Bankes Petroleum Ld.         Common Shares         Badvi, Adole Fatah         4         1309/2011         10         4,5         3,69,00         -70,000           Bankes Petroleum Ld.         Common Shares         Badvi, Adole Fatah         4         1309/2011         10         4,5         4,68,00         <	Aurizon Mines Ltd.	Common Shares	HALL, DAVID POLSON		14/09/2011	10	6.85	995,342	-5,000
Aurizon Mines Ld.         Common Shares         Walton, lan Stitling         4, 5         090902011         10         6.8         110,850         -20,000           AutoCandia Inc.         Restricted share units         Restricted share units         Social Status         5,7         150902011         35         8,430         183           AutoCandia Inc.         Restricted share units         Social Status         France         5,7         150902011         50         1.2         250,000         25,000           Bankers Pertoleum Ld.         Common Shares         Badvi, Adoel Fatah         4         090902011         10         4.4         35,000         25,000           Bankers Pertoleum Ld.         Common Shares         Badvi, Adoel Fatah         4         090902011         10         4.5         3         4,050,000           Bankers Pertoleum Ld.         Common Shares         Badvi, Adoel Fatah         4         130992011         10         4.5         3         4,95,000           Bankers Pertoleum Ld.         Common Shares         Codo, Leonida         7         020032011         10         4.5         15000         5,000           Bankers Pertoleum Ld.         Common Shares         Codo, Leonida         7         080902011         10         4.5 </td <td>Aurizon Mines Ltd.</td> <td>Common Shares</td> <td>HALL, DAVID POLSON</td> <td></td> <td>14/09/2011</td> <td>10</td> <td>6.84</td> <td>990,342</td> <td>-5,000</td>	Aurizon Mines Ltd.	Common Shares	HALL, DAVID POLSON		14/09/2011	10	6.84	990,342	-5,000
Aurizan Mines Liu.         Options Incentive Restricted share units AutoCanada Inc.         Options Incentive Restricted share units Restricted share units Restricted share units Restricted share units Rose. Reptrink Table Exercision Bankers Petroleum Lid.         Options Common Shares Badvi, Addel Fatah Badvi, Badvi, Badvi, Fatah Badvi, Badvi,	Aurizon Mines Ltd.	Common Shares	Walton, Ian Stirling		09/09/2011	51		130,850	20,000
AutoCanada Inc.         Restricted share units Barktocanada Inc.         Restricted share units Eaward         Corpus List Eaward         Corpus List Eaward         Corpus List Eaward         Status Eaward         Status Eaw	Aurizon Mines Ltd.	Common Shares	Walton, Ian Stirling	4, 5	09/09/2011	10	6.8	110,850	-20,000
AutoCanada Inc.         Restricted share units Edward         Rois, Stephen Richard Edward         5         15090201         35         3.582         77           Avaia Resources Lid.         Options         Goodman, Jonathan Carter         4         080902011         50         1.2         250.000         25.000           Bankers Petroleum Lid.         Common Shares         Badwi, Abdel Fatah         4         08092011         10         4.3         35.000         .70.000           Bankers Petroleum Lid.         Common Shares         Badwi, Abdel Fatah         4         09092011         10         4.3         34.894.44         .250.000           Bankers Petroleum Lid.         Common Shares         Cobo, Loonidha         7         68092011         10         4.5         4.322.2         10.000           Bankers Petroleum Lid.         Common Shares         Cobo, Loonidha         7         68092011         10         4.3         15.000         5.0000           Bankers Petroleum Lid.         Common Shares         URCK, Dougles Charles         5         13092011         51         5.53.20         0         -260           Bankers Petroleum Lid.         Common Shares         Buchkana, Paul Andrew         7         86092011         51         5.58.2         0	Aurizon Mines Ltd.	Options Incentive	Walton, Ian Stirling	4, 5	09/09/2011	51	4.1	805,000	-20,000
Edward         Edward         Edward         Edward         Edward         Edward           Bankers Petroleum Lid. Denkers Petroleum Li	AutoCanada Inc.	Restricted share units	Orysiuk, Thomas Louis	6, 7	15/09/2011	35		8,430	
Bankers Petroleum Ltd. Bankers Petroleum Ltd. Bankers Petroleum Ltd. Bankers Petroleum Ltd. Common Shares Bardw, Abdel Fattah Bardw, Bardw Bardwer, Betroleum Ltd. Common Shares Bardw, Abdel Fattah Bardwer, Betroleum Ltd. Common Shares Bardw, Abdel Fattah Bardwer, Betroleum Ltd. Common Shares Bardw, Bardwer, Bard	AutoCanada Inc.	Restricted share units		5	15/09/2011	35		3,582	77
Bankers Petroleum Lid.         Common Shares         Badwi, Abdel Fatah         4         08/03/2011         10         0         35.000           Bankers Petroleum Lid.         Common Shares         Badwi, Abdel Fatah         4         13/03/2011         51         1.53         1.083.001         25.000           Bankers Petroleum Lid.         Common Shares         Badwi, Abdel Fatah         4         13/03/2011         51         1.53         1.68, 20.00           Bankers Petroleum Lid.         Common Shares         Cross, Robert Melvin         1         20/03/2011         10         4.5         43,222         11.000           Bankers Petroleum Lid.         Common Shares         Gupta, Suneel Krishan         7,5         08/09/2011         10         4.3         15,000         5,000           Bankers Petroleum Lid.         Common Shares         URCH, Douglas Charles         5         13/03/2011         51         1.53         589,722         10.000           Bankers Petroleum Lid.         Common Shares         Burchana, Paul Antrew         7         08/09/2011         51         2.5,8         1.2,800         2.5,00           Barrick Gold Corporation         Common Shares         Burchana, Paul Antrew         7         08/03/2011         51         2.5,8         2.5,00 <td>Avala Resources Ltd.</td> <td>Options</td> <td>Goodman, Jonathan Carter</td> <td>4</td> <td>08/09/2011</td> <td>50</td> <td>1.2</td> <td>250,000</td> <td>25,000</td>	Avala Resources Ltd.	Options	Goodman, Jonathan Carter	4	08/09/2011	50	1.2	250,000	25,000
Bankers Petroleum Lid.         Common Shares         Badwi, Abdel Fatah         4         08/03/2011         10         0         35.000           Bankers Petroleum Lid.         Common Shares         Badwi, Abdel Fatah         4         13/03/2011         51         1.53         1.083.001         25.000           Bankers Petroleum Lid.         Common Shares         Badwi, Abdel Fatah         4         13/03/2011         51         1.53         1.68, 20.00           Bankers Petroleum Lid.         Common Shares         Cross, Robert Melvin         1         20/03/2011         10         4.5         43,222         11.000           Bankers Petroleum Lid.         Common Shares         Gupta, Suneel Krishan         7,5         08/09/2011         10         4.3         15,000         5,000           Bankers Petroleum Lid.         Common Shares         URCH, Douglas Charles         5         13/03/2011         51         1.53         589,722         10.000           Bankers Petroleum Lid.         Common Shares         Burchana, Paul Antrew         7         08/09/2011         51         2.5,8         1.2,800         2.5,00           Barrick Gold Corporation         Common Shares         Burchana, Paul Antrew         7         08/03/2011         51         2.5,8         2.5,00 <td>Bankers Petroleum Ltd.</td> <td>Common Shares</td> <td>Badwi, Abdel Fattah</td> <td>4</td> <td>09/09/2011</td> <td>10</td> <td>4.4</td> <td>35.000</td> <td>-70.000</td>	Bankers Petroleum Ltd.	Common Shares	Badwi, Abdel Fattah	4	09/09/2011	10	4.4	35.000	-70.000
Bankers Petroleum Lid.         Common Shares         Badw, Abdel Fattah         4         03/03/2011         51         4.33         10.68,001         100.000           Bankers Petroleum Lid.         Options         Badw, Abdel Fattah         4         13/03/2011         51         1.53         3.486,444         -25,000           Bankers Petroleum Lid.         Common Shares         Cobo, Loonidha         7         08/03/2011         10         4.5         43.322         11,000           Bankers Petroleum Lid.         Common Shares         Gupta, Sunsel Krishan         7,5         08/03/2011         10         4.3         15,000         5,000           Bankers Petroleum Lid.         Common Shares         URCH, Douglas Charles         5         13/03/2011         10         4.3         15,000         5,243,33         12,000           Barker Minerals Lid.         Common Shares         Kristan, Jerry         4         14/02/2011         10         0.05         8,241,333         12,000           Barrick Gold Corporation         Common Shares         Buchanan, Paul Andrew         7         08/03/2011         51         25,84         0         -260           Barrick Cold Corporation         Common Shares         Buchanan, Paul Andrew         7         08/03/2011 <td< td=""><td></td><td></td><td></td><td></td><td></td><td></td><td></td><td></td><td>,</td></td<>									,
Barkers Petroleum Lid.         Common Shares         Badwi, Abdel Fatah         4         13/03/2011         51         1.53         1.093,001         25,000           Bankers Petroleum Lid.         Common Shares         Cobo, Leonidha         7         08/03/2011         10         4.5         43,3222         11,000           Bankers Petroleum Lid.         Common Shares         Cupta, Suneel Krishan         7,5         08/03/2011         10         4.1713         2.003,600         50,000           Bankers Petroleum Lid.         Common Shares         URCH, Douglas Charles         5         13/03/2011         10         4.3         15,000         5,000           Bankers Petroleum Lid.         Common Shares         URCH, Douglas Charles         5         13/03/2011         10         0.075         8,248,333         18,7000           Barler Minerals Lid.         Common Shares         Kristian, Jerry         4         13/03/2011         10         0.075         8,248,333         18,7000           Barler Minerals Lid.         Common Shares         Barler Minerals Lid.         Common Shares         Barler Minerals Lid.         6         08/03/2011         10         0.55         0         2,500         2,500         2,500         2,500         2,500         2,500         2,500							4.39	1.068.001	
Bankers Petroleum Lid.         Options         Badwi, Abdel Fattahn         4         1309/2011         10         4.5         4.3222         11.000           Bankers Petroleum Lid.         Common Shares         Cook, Loconida         7         0.809/2011         10         4.1713         2.003.600         50.000           Bankers Petroleum Lid.         Common Shares         URCH. Douglas Charles         5         1309/2011         51         1.53         589.722         10.000           Bankers Petroleum Lid.         Common Shares         URCH. Douglas Charles         5         1309/2011         51         1.53         589.722         10.000           Barker Minerials Lid.         Common Shares         Kristlan, Jerry         4         1409/2011         51         0.52         0         260           Barrick Gold Corporation         Common Shares         Buchanan, Paul Andrew         7         0809/2011         51         42.58         2.500         2.500           Barrick Gold Corporation         Common Shares         Galarath, Stephen Robin         7         0809/2011         51         42.58         1.250         -2.500           Barrick Gold Corporation         Common Shares         Galarath, Stephen Robin         7         0809/2011         51         42.56								, ,	,
Bankers Petroleum Ltd.         Common Shares         Cobo, Leonidha         7         0.00/09/2011         10         4.5         4.3222         11.000           Bankers Petroleum Ltd.         Common Shares         Gunda, Suneel Kirshan         7,5         0.00/09/2011         10         4.713         2.003.600         50.000           Bankers Petroleum Ltd.         Common Shares         URCH. Douglas Charles         5         130/09/2011         51         1.53         1.580.556         1.0000           Barker Minerals Ltd.         Common Shares         Kristian, Jerry         4         130/09/2011         10         0.076         8,249.333         187.000           Barrick Gold Corporation         Common Shares         Buchanan, Paul Andrew         7         08/09/2011         51         28.84         0         -260           Barrick Gold Corporation         Common Shares         Buchanan, Paul Andrew         7         08/09/2011         51         25.84         0         -260           Barrick Gold Corporation         Common Shares         Galbraith, Stephen Robin         7         08/09/2011         51         25.84         0         -25.00           Barrick Gold Corporation         Common Shares         Galbraith, Stephen Robin         7         08/09/2011         51									,
Bankers Petroleum Ltd.         Common Shares         Drougles         f.         1209/2011         10         4.1713         2.003.600         50.000           Bankers Petroleum Ltd.         Common Shares         Gupta, Suneel Krishan         7, 5         09/09/2011         50         33.09         50.000           Bankers Petroleum Ltd.         Options         URCH, Douglas Charles         5         13/09/2011         50         57.22         10.000           Bankers Petroleum Ltd.         Common Shares         Kristian, Jerry         4         13/09/2011         51         0.58.42         28.00         28.00         28.00           Barker Minerals Ltd.         Common Shares         Buchanan, Paul Andrew         7         08/09/2011         51         25.84         20         28.0           Barrick Gold Corporation         Common Shares         Galbraith, Stephen Robin         7         08/09/2011         51         42.58         2.500         -2.500           Barrick Gold Corporation         Common Shares         Galbraith, Stephen Robin         7         08/09/2011         51         42.58         12.500         -2.500           Barrick Gold Corporation         Common Shares         Galbraith, Stephen Robin         7         08/09/2011         51         30.41									,
Barkers Perroleum Ltd.         Common Shares         Gupia, Suneel Krishan         7,5         0990/2011         61         1.53         1580/22           Barkers Petroleum Ltd.         Options         URCH, Douglas Charles         5         1300/2011         61         1.53         1580/72         10000           Barker Minerals Ltd.         Common Shares         Kristian, Jerry         4         1400/2011         10         0.075         8.249.333         112.000           Barker Minerals Ltd.         Common Shares         Burkins, Jerry         4         1400/2011         15         2.64         0         -260           Barrick Gold Corporation         Common Shares         Burchan, Paul Andrew         7         0800/2011         51         2.65.0         2.500           Barrick Gold Corporation         Common Shares         Galbraith, Stephen Robin         7         0800/2011         51         42.58         12.500         -2.500           Barrick Gold Corporation         Common Shares         Galbraith, Stephen Robin         7         0800/2011         51         30.41         60.000         60.000           Barrick Gold Corporation         Common Shares         Kinver, Peter James Vivan         5         090/09/2011         51         30.41         60.000			Cross, Robert Melvin						
Bankes Petroleum Ltd.         Common Shares         URCH, Douglas Charles         5         13092011         51         1.53         589.722         10,000           Barker Minerals Ltd.         Common Shares         Kristian, Jerry         4         13092011         51         1.53         1.580.556         10.000           Barker Minerals Ltd.         Common Shares         Kristian, Jerry         4         13092011         51         2.68.4         260         260           Barrick Gold Corporation         Common Shares         Buchanan, Paul Andrew         7         080902011         51         2.6.4         0         -2600           Barrick Gold Corporation         Common Shares         Galbraith, Stephen Robin         7         080902011         51         2.6.4         0         -2.500           Barrick Gold Corporation         Common Shares         Galbraith, Stephen Robin         7         080902011         51         42.58         12.500         -2.500           Barrick Gold Corporation         Common Shares         Kinver, Peter James Vivian         5         09/09/2011         51         3.0.41         60.000         60.000           Barrick Gold Corp.         Common Shares         Roberts, George Wesley         4         12092011         00         50	Bankers Petroleum I td	Common Shares	5	75	09/09/2011	10	43	15 000	5 000
Barkers Petroleum Ltd.         Options         URCH. Douglas Charles         5         13092011         51         1.50         556         1-00.00           Barker Minerals Ltd.         Common Shares         Kristian, Jerry         4         13092011         10         0.075         8.249.333         112 000           Barker Kindle Corporation         Common Shares         Buchanan, Paul Andrew         7         08092011         51         2.64         0         -260           Barrick Gold Corporation         Common Shares         Buchanan, Paul Andrew         7         08092011         51         42.58         2.500         2.500           Barrick Gold Corporation         Common Shares         Galbraith, Stephen Robin         7         08092011         51         42.58         12.500         -2.500           Barrick Gold Corporation         Common Shares         Galbraith, Stephen Robin         7         08092011         51         42.58         12.000         -2.500           Barrick Gold Corporation         Common Shares         Kinver, Peter James Vivian         5         09/09/2011         51         40.4         -60.000           Barrick Gold Corporation         Options Stock Option         Kinver, Peter James Vivian         5         09/09/2011         50			•					,	,
Barker Minerals Ltd.         Common Shares         Kristian, Jerry         4         13000(2011)         10         0.075         8,249.333         187.000           Barrick Gold Corporation         Common Shares         Buchanan, Paul Andrew         7         08/09/2011         51         26.84         26.0         26.00           Barrick Gold Corporation         Common Shares         Buchanan, Paul Andrew         7         08/09/2011         51         26.84         0         -260           Barrick Gold Corporation         Common Shares         Galbraith, Stephen Robin         7         08/09/2011         51         42.58         2,500         2,500           Barrick Gold Corporation         Common Shares         Galbraith, Stephen Robin         7         08/09/2011         51         42.58         2,500         2,500           Barrick Gold Corporation         Common Shares         Kinver, Peter James Vivian         5         09/09/2011         51         30.41         60.000         60.000           Barrick Gold Corporation         Common Shares         Rinver, Peter James Vivian         5         09/09/2011         51         30.41         50.2444         60.000           Barrick Gold Corporation         Common Shares         Roberts, George Wesley         4         12/09/2011									
Barker Minerals Ltd.         Common Shares         Kristian, Jerrý         4         14/09/2011         10         0.09         8,261:333         12,000           Barrick Gold Corporation         Common Shares         Buchanan, Paul Andrew         7         08/09/2011         51         26.8         260         -260           Barrick Gold Corporation         Common Shares         Buchanan, Paul Andrew         7         08/09/2011         51         26.8         0         -260           Barrick Gold Corporation         Common Shares         Galbrath, Stephen Robin         7         08/09/2011         51         42.58         2.500         -2.500           Barrick Gold Corporation         Common Shares         Galbrath, Stephen Robin         7         08/09/2011         51         42.58         12.500         -2.500           Barrick Gold Corporation         Common Shares         Kinver, Peter James Vivian         5         09/09/2011         51         30.41         60.000         60.000           Barrick Gold Corporation         Options Stock Option         Kinver, Peter James Vivian         5         09/09/2011         51         30.41         50.2.444         -60.000           Barrick Gold Corporation         Options Stock Option         River, Peter James Vivian         5         <									
Barrick Gold Corporation Barrick Gold Corporation Barrick Gold Corporation Plan (2004)         Common Shares Buchanan, Paul Andrew Buchanan, Paul Andrew Plan (2004)         7         08/09/2011         51         26.84         260         -260           Barrick Gold Corporation Barrick Gold Corporation Barrick Gold Corporation Barrick Gold Corporation Barrick Gold Corporation Barrick Gold Corporation Common Shares         Galbraith, Stephen Robin Galbraith, Stephen Robin Plan (2004)         7         08/09/2011         51         42.58         2,500         2,500           Barrick Gold Corporation Barrick Gold Corporation Plan (2004)         Common Shares         Galbraith, Stephen Robin Plan (2004)         7         08/09/2011         51         42.58         12,500         -2,500           Barrick Gold Corporation Common Shares         Common Shares         Kinver, Peter James Vivian         5         09/09/2011         51         30.41         60,000         60,000           Barrick Gold Corporation Dissign Technologies Inc. Options         Options Stock Option Plan (2004)         Kinver, Peter James Vivian         5         09/09/2011         51         30.41         502,250         -60,000           Biosign Technologies Inc. Options         Options         Roberts, George Wesley         4         12/09/2011         00         262,700         -266,71         20,000               BIOX Corporation         Common Shares									
Barrick Gold Corporation Barrick Gold Corporation Plan (2004)         Common Shares Buchanan, Paul Andrew Buchanan, Paul Andrew Plan (2004)         7         08/09/2011         51         26.8         0         -260           Barrick Gold Corporation Barrick Gold Corporation Barrick Gold Corporation         Common Shares Galbraith, Stephen Robin Pian (2004)         7         08/09/2011         51         42.58         2,500         2,500           Barrick Gold Corporation Barrick Gold Corporation         Common Shares         Galbraith, Stephen Robin Galbraith, Stephen Robin Pian (2004)         7         08/09/2011         51         42.58         12,500         -2.500           Barrick Gold Corporation         Common Shares         Kinver, Peter James Vivian         5         09/09/2011         51         30.41         60,000         60,000           Barrick Gold Corporation         Options Stock Option Plan (2004)         Kinver, Peter James Vivian         5         09/09/2011         01         55.24         0         -60,000           Barrick Gold Corporation         Options Stock Option Plan (2004)         Kinver, Peter James Vivian         5         09/09/2011         00         287,000         287,000         287,000         287,000         287,000         287,000         287,000         287,000         287,000         20,000         300,000         300,000									
Barrick Gold Corporation Plan (2004)         Options Stock Option Plan (2004)         Buchanan, Paul Andrew (Galbraith, Stephen Robin Plan (2004)         7         08/09/2011         51         26.84         0         -260           Barrick Gold Corporation Barrick Gold Corporation Plan (2004)         Common Shares Galbraith, Stephen Robin Plan (2004)         7         08/09/2011         51         42.58         12,500         -2,500           Barrick Gold Corporation Defines Stock Option Plan (2004)         Galbraith, Stephen Robin Plan (2004)         7         08/09/2011         51         42.58         12,500         -2,500           Barrick Gold Corporation Common Shares         Common Shares         Kinver, Peter James Vivian         5         09/09/2011         51         30.41         60,000         60,000           Barrick Gold Corp.         Common Shares         Roberts, George Wesley         4         12/09/2011         00         287,000           BCGold Corp.         Common Shares         Boberts, George Wesley         4         12/09/2011         00         287,000           Blosign Technologies Inc.         Options         Bloom, Steven Allen         4         12/09/2011         00         26,68,571         4,000           BIOX Corporation         Common Shares         Beamish, Thomas Robert         4         13/09/2011	•								
Barrick Gold Corporation Barrick Gold Corporation Plan (2004)         Common Shares Galbraith, Stephen Robin Galbraith, Stephen Robin Galbraith, Stephen Robin Plan (2004)         7         08/09/2011         51         42.58         2.500         2.500           Barrick Gold Corporation Plan (2004)         Common Shares Galbraith, Stephen Robin Plan (2004)         7         08/09/2011         51         45.58         0         -2,500           Barrick Gold Corporation Common Shares         Kinver, Peter James Vivian Fila (2004)         5         09/09/2011         51         30.41         60,000         60,000           Barrick Gold Corporation Common Shares         Kinver, Peter James Vivian Roberts, George Wesley         5         09/09/2011         51         30.41         502,444         -60,000           Barrick Gold Corp.         Warants         Roberts, George Wesley         4         12/09/2011         00         502,250           Biosign Technologies Inc.         Options         Bioon, Steven Allen         4         12/09/2011         00         503,000         300,000         300,000           BIOX Corporation         Common Shares         Beamish, Thomas Robert         4         12/09/2011         10         0.853         2,664,571         20.000           BIOX Corporation         Common Shares         Beamish, Thomas Robert <t< td=""><td>•</td><td>Options Stock Option</td><td>·</td><td></td><td></td><td></td><td></td><td></td><td></td></t<>	•	Options Stock Option	·						
Barrick Gold Corporation         Options Stock Option Plan (2004)         Galbraith, Stephen Robin         7         08/09/2011         51         42.58         12,500         -2,500           Barrick Gold Corporation         Common Shares         Kinver, Peter James Vivian         5         09/09/2011         51         30.41         60.000         60.000           Barrick Gold Corporation         Common Shares         Kinver, Peter James Vivian         5         09/09/2011         51         30.41         502,444         -60.000           Barrick Gold Corp.         Common Shares         Roberts, George Wesley         4         12/09/2011         00         287,000           BCGold Corp.         Common Shares         Bloom, Steven Allen         4         12/09/2011         00         502,250           Blosign Technologies Inc.         Options         Bloom, Steven Allen         4         12/09/2011         10         0.9         2,664,571         20,000           BIOX Corporation         Common Shares         Bearnish, Thomas Robert         4         12/09/2011         10         0.9         2,664,571         20,000           BIOX Corporation         Common Shares         Bearnish, Thomas Robert         4         12/09/2011         10         0.86         299,600         23,500 </td <td>Barrick Gold Corporation</td> <td>Common Shares</td> <td>Galbraith, Stephen Robin</td> <td>7</td> <td>08/09/2011</td> <td>51</td> <td>42.58</td> <td>2,500</td> <td>2,500</td>	Barrick Gold Corporation	Common Shares	Galbraith, Stephen Robin	7	08/09/2011	51	42.58	2,500	2,500
Piar         (2004)         Event for the second sec	Barrick Gold Corporation	Common Shares	Galbraith, Stephen Robin	7	08/09/2011	10	55.5	0	-2,500
Barrick Gold Corporation         Common Shares         Kinver, Peter James Vivian         5         09/09/2011         10         55.04         0         -60,000           Barrick Gold Corporation         Options Stock Option Plan (2004)         Kinver, Peter James Vivian         5         09/09/2011         51         30.41         502,444         -60,000           BCGold Corp.         Common Shares         Roberts, George Wesley         4         12/09/2011         00         287,000           Biosign Technologies Inc.         Options         Bloom, Steven Allen         4         12/09/2011         00         .92,664,571         20,000           BIOX Corporation         Common Shares         Beamish, Thomas Robert         4         12/09/2011         10         0.9838         2,668,571         4,000           BIOX Corporation         Common Shares         Beamish, Thomas Robert         4         13/09/2011         10         0.98         2,700,571         32,000           BIOX Corporation         Common Shares         Beamish, Thomas Robert         4         13/09/2011         10         0.98         2,700,571         32,000           BIOX Corporation         Common Shares         Lewis, Scott Bland Lewis         5         12/09/2011         10         0.93         221,021	Barrick Gold Corporation		Galbraith, Stephen Robin	7	08/09/2011	51	42.58	12,500	-2,500
Barrick Gold Corporation Plan (2004)         Options Stock Option Plan (2004)         Kinver, Peter James Vivian Socket Gorge Wesley         5         09/09/2011         51         30.41         502,444         -60,000           BCGold Corp. Bologin Technologies Inc. Blosign Technologies Inc. Blox Corporation         Common Shares Doptions         Roberts, George Wesley Bloom, Steven Allen Bloom, Steven Allen Bloom, Steven Allen Common Shares Beamish, Thomas Robert Blox Corporation BIOX Corporation BIOX Corporation Common Shares Beamish, Thomas Robert BIOX Corporation BIOX Corporation BIOX Corporation Common Shares Beamish, Thomas Robert Common Shares Beamish, Thomas Robert Anthony         4         12/09/2011         10         0.9         2,664,571         20,000           BIOX Corporation BIOX Corporation BIOX Corporation         Common Shares Common Shares Beamish, Thomas Robert Common Shares Beamish, Thomas Robert Anthony         4         12/09/2011         10         0.95         306,100         6,500           BIOX Corporation BIOX Corporation BIOX Corporation BIOX Corporation Common Shares Beak, Nakyun G.         5         14/09/2011         10         0.95         306,100         6,500           BIOX Corporation BIOX Corporation BIOX Corporation BIOX Corporation BIOX Corporation BIOX Corporation BIOX Corporation Common Shares Common Shares Paik, Nakyun G.         5         14/09/2011         10         0.95         15,000         1,000           BIOR Corporation BIOX Corporation BIOX Corporation BIOR Corporation BIOR Corporation BIOR Corporat	Barrick Gold Corporation	Common Shares	Kinver, Peter James Vivian	5	09/09/2011	51	30.41	60,000	60,000
Plan (2004)           BCGold Corp.         Common Shares         Roberts, George Wesley         4         12/09/2011         00         287,000           BCGold Corp.         Warrants         Roberts, George Wesley         4         12/09/2011         00         502,250           Biosign Technologies Inc.         Options         Bloom, Steven Allen         4         12/09/2011         00         300,000         300,000           BIOX Corporation         Common Shares         Beamish, Thomas Robert         4         09/09/2011         10         0.9         2,664,571         20,000           BIOX Corporation         Common Shares         Beamish, Thomas Robert         4         13/09/2011         10         0.8538         2,668,571         4,000           BIOX Corporation         Common Shares         Beamish, Thomas Robert         4         13/09/2011         10         0.85         2,670,571         32,000           BIOX Corporation         Common Shares         Beamish, Thomas Robert         5         12/09/2011         10         0.85         29,600         23,500           BIOX Corporation         Common Shares         Clinning, Christopher         5         14/09/2011         10         0.93         221,021         15,000           B	Barrick Gold Corporation	Common Shares	Kinver, Peter James Vivian	5	09/09/2011	10	55.04	0	-60,000
BCGold Corp.         Common Shares         Roberts, George Wesley         4         12/09/2011         00         287,000           BCGold Corp.         Warrants         Roberts, George Wesley         4         12/09/2011         00         502,250           Biosign Technologies Inc.         Options         Bloom, Steven Allen         4         12/09/2011         00         300,000         300,000           BIOX Corporation         Common Shares         Beamish, Thomas Robert         4         12/09/2011         10         0.93         2,664,571         20,000           BIOX Corporation         Common Shares         Beamish, Thomas Robert         4         13/09/2011         10         0.95         2,664,571         32,000           BIOX Corporation         Common Shares         Beamish, Thomas Robert         4         13/09/2011         10         0.95         306,100         6,500           BIOX Corporation         Common Shares         Clinning, Christopher Anthony         5         14/09/2011         10         0.93         221,021         15,000           BIOX Corporation         Common Shares         Lewis, Scott Bland Lewis         5         13/09/2011         10         0.94         14,000         3,000           BIOX Corporation         Common Sh	Barrick Gold Corporation		Kinver, Peter James Vivian	5	09/09/2011	51	30.41	502,444	-60,000
BCGold Cop.         Warrants         Roberts, George Wesley         4         12/09/2011         00         502,250           Biosign Technologies Inc.         Options         Bloom, Steven Allen         4         12/09/2011         00         300,000         300,000           BIOX Corporation         Common Shares         Beamish, Thomas Robert         4         09/09/2011         10         0.9         2,664,571         20,000           BIOX Corporation         Common Shares         Beamish, Thomas Robert         4         12/09/2011         10         0.9         2,664,571         4,000           BIOX Corporation         Common Shares         Beamish, Thomas Robert         4         13/09/2011         10         0.9         2,700,571         32,000           BIOX Corporation         Common Shares         Clinning, Christopher         5         12/09/2011         10         0.95         306,100         6,500           BIOX Corporation         Common Shares         Lewis, Scott Bland Lewis         5         12/09/2011         10         0.93         221,021         15,000           BIOX Corporation         Common Shares         Paik, Nakyun G.         5         14/09/2011         10         0.94         14,000         3,000           BIOX Corpor	BCGold Corp.		Roberts, George Wesley	4	12/09/2011	00		287.000	
Biosign Technologies Inc.         Options         Bloom, Steven Allen         4         12/09/2011         00           Biosign Technologies Inc.         Options         Bloom, Steven Allen         4         12/09/2011         50         300,000         300,000           BIOX Corporation         Common Shares         Beamish, Thomas Robert         4         01/09/2011         10         0.9         2,664,571         4,000           BIOX Corporation         Common Shares         Beamish, Thomas Robert         4         13/09/2011         10         0.9         2,664,571         32,000           BIOX Corporation         Common Shares         Beamish, Thomas Robert         4         13/09/2011         10         0.9         2,700,571         32,000           BIOX Corporation         Common Shares         Clinning, Christopher Anthony         5         12/09/2011         10         0.95         306,100         6,500           BIOX Corporation         Common Shares         Lewis, Scott Bland Lewis         5         12/09/2011         10         0.94         241,021         20,000           BIOX Corporation         Common Shares         Lewis, Scott Bland Lewis         5         13/09/2011         10         0.94         44,000         3,000         3,000 <tr< td=""><td></td><td></td><td></td><td></td><td></td><td></td><td></td><td></td><td></td></tr<>									
Biosign Technologies Inc.         Options         Bloom, Steven Allen         4         12/09/2011         50         300,000         300,000           BIOX Corporation         Common Shares         Beamish, Thomas Robert         4         09/09/2011         10         0.9         2,664,571         20,000           BIOX Corporation         Common Shares         Beamish, Thomas Robert         4         13/09/2011         10         0.8538         2,664,571         20,000           BIOX Corporation         Common Shares         Beamish, Thomas Robert         4         13/09/2011         10         0.9         2,700,571         32,000           BIOX Corporation         Common Shares         Clinning, Christopher Anthony         5         12/09/2011         10         0.95         306,100         6,500           BIOX Corporation         Common Shares         Lewis, Scott Bland Lewis         5         12/09/2011         10         0.93         221,021         15,000           BIOX Corporation         Common Shares         Lewis, Scott Bland Lewis         5         14/09/2011         10         0.94         241,021         20,000           BIOX Corporation         Common Shares         Paik, Nakyun G.         5         14/09/2011         10         0.1517         1,470								001,200	
BIOX Corporation         Common Shares         Beamish, Thomas Robert         4         09/09/2011         10         0.9         2,664,571         20,000           BIOX Corporation         Common Shares         Beamish, Thomas Robert         4         12/09/2011         10         0.8538         2,668,571         4,000           BIOX Corporation         Common Shares         Beamish, Thomas Robert         4         13/09/2011         10         0.9         2,700,571         32,000           BIOX Corporation         Common Shares         Clinning, Christopher Anthony         5         14/09/2011         10         0.95         306,100         6,500           BIOX Corporation         Common Shares         Lewis, Scott Bland Lewis         5         12/09/2011         10         0.93         221,021         15,000           BIOX Corporation         Common Shares         Lewis, Scott Bland Lewis         5         13/09/2011         10         0.94         241,021         20,000           BIOX Corporation         Common Shares         Paik, Nakyun G.         5         14/09/2011         10         0.94         14,000         3,000           BIOX Corporation         Common Shares         Paik, Nakyun G.         5         14/09/2011         10         0.1517		-						300 000	300 000
BIOX Corporation         Common Shares         Beamish, Thomas Robert         4         12/09/2011         10         0.8538         2,668,571         4,000           BIOX Corporation         Common Shares         Beamish, Thomas Robert         4         13/09/2011         10         0.9         2,700,571         32,000           BIOX Corporation         Common Shares         Clinning, Christopher         5         12/09/2011         10         0.86         299,600         23,500           BIOX Corporation         Common Shares         Clinning, Christopher         5         14/09/2011         10         0.95         306,100         6,500           BIOX Corporation         Common Shares         Lewis, Scott Bland Lewis         5         12/09/2011         10         0.93         221,021         15,000           BIOX Corporation         Common Shares         Lewis, Scott Bland Lewis         5         13/09/2011         10         0.94         241,021         20,000           BIOX Corporation         Common Shares         Lewis, Scott Bland Lewis         5         14/09/2011         10         0.94         241,021         20,000           BIOX Corporation         Common Shares         Kushniruk, David         3         16/09/2011         10         0.1517	5 5						0.9	,	,
BIOX Corporation BIOX CorporationCommon Shares Common SharesBeamish, Thomas Robert Clinning, Christopher Anthony413/09/2011 10100.92,700,571 23,50032,000 23,500BIOX CorporationCommon SharesClinning, Christopher Anthony514/09/2011 10100.95306,1006,500BIOX CorporationCommon SharesClinning, Christopher Anthony514/09/2011 10100.93221,02115,000BIOX CorporationCommon SharesLewis, Scott Bland Lewis513/09/2011100.94241,02120,000BIOX CorporationCommon SharesLewis, Scott Bland Lewis514/09/2011100.94241,02120,000BIOX CorporationCommon SharesPaik, Nakyun G.514/09/2011100.9515,0001,000BIOX CorporationCommon SharesPaik, Nakyun G.514/09/2011100.1517-87,000Bior Resources Inc.Common SharesKushniruk, David316/09/2011100.1517-87,000Bison Gold Resources Inc.OptionsChabursky, Borys406/09/2011500.22550,000150,000Bison Gold Resources Inc.OptionsEwart, Lucas506/09/2011500.2250,000150,000Bison Gold Resources Inc.OptionsEwart, Lucas506/09/2011500.222,197,000300,000Bison Gold Resources Inc.OptionsEwart, Luca	•		,						
BIOX CorporationCommon SharesClinning, Christopher Anthony512/09/2011100.86299,60023,500BIOX CorporationCommon SharesClinning, Christopher Anthony514/09/2011100.95306,1006,500BIOX CorporationCommon SharesLewis, Scott Bland Lewis512/09/2011100.93221,02115,000BIOX CorporationCommon SharesLewis, Scott Bland Lewis513/09/2011100.94241,02120,000BIOX CorporationCommon SharesPaik, Nakyun G.514/09/2011100.9414,0003,000BIOX CorporationCommon SharesPaik, Nakyun G.514/09/2011100.9515,0001,000BIOX CorporationCommon SharesPaik, Nakyun G.514/09/2011100.15171,472,00040,000BIOX CorporationCommon SharesKushniruk, David316/09/2011100.15171,472,000-81,000Bid River Resources Inc.OptionsChabursky, Borys406/09/2011500.225150,000Bison Gold Resources Inc.OptionsEwart, Lucas506/09/2011500.222,197,000300,000Bison Gold Resources Inc.OptionsEwart, Lucas506/09/2011500.2240,500Bison Gold Resources Inc.OptionsEwart, Lucas506/09/2011500.222,197,000300,000Bison Gold Resources Inc		Common Shares	,						
BIOX Corporation         Common Shares         Clinning, Christopher Anthony         5         14/09/2011         10         0.95         306,100         6,500           BIOX Corporation         Common Shares         Lewis, Scott Bland Lewis         5         12/09/2011         10         0.93         221,021         15,000           BIOX Corporation         Common Shares         Lewis, Scott Bland Lewis         5         13/09/2011         10         0.94         241,021         20,000           BIOX Corporation         Common Shares         Paik, Nakyun G.         5         14/09/2011         10         0.94         14,000         3,000           BIOX Corporation         Common Shares         Paik, Nakyun G.         5         14/09/2011         10         0.95         15,000         1,000           BIOX Corporation         Common Shares         Kushniruk, David         3         16/09/2011         10         0.1517         -87,000           Bird River Resources Inc.         Options         Chabursky, Borys         4         06/09/2011         50         0.225         150,000           Bison Gold Resources Inc.         Options         Ewart, Lucas         5         06/09/2011         50         0.22         2,197,000         300,000			Clinning, Christopher						
BIOX Corporation         Common Shares         Lewis, Scott Bland Lewis         5         13/09/2011         10         0.94         241,021         20,000           BIOX Corporation         Common Shares         Paik, Nakyun G.         5         14/09/2011         10         0.94         14,000         3,000           BIOX Corporation         Common Shares         Paik, Nakyun G.         5         14/09/2011         10         0.95         15,000         1,000           Bid River Resources Inc.         Common Shares         Kushniruk, David         3         16/09/2011         10         0.1517         -87,000           Bison Gold Resources Inc.         Options         Chabursky, Borys         4         06/09/2011         50         0.225         150,000           Bison Gold Resources Inc.         Options         Chabursky, Borys         4         06/09/2011         50         0.22         550,000         150,000           Bison Gold Resources Inc.         Options         Ewart, Lucas         5         06/09/2011         50         0.22         550,000         150,000           Bison Gold Resources Inc.         Options         Ewart, Lucas         5         06/09/2011         50         0.22         2,197,000         300,000           B	BIOX Corporation	Common Shares	Clinning, Christopher	5	14/09/2011	10	0.95	306,100	6,500
BIOX Corporation         Common Shares         Lewis, Scott Bland Lewis         5         13/09/2011         10         0.94         241,021         20,000           BIOX Corporation         Common Shares         Paik, Nakyun G.         5         14/09/2011         10         0.94         14,000         3,000           BIOX Corporation         Common Shares         Paik, Nakyun G.         5         14/09/2011         10         0.95         15,000         1,000           Bid River Resources Inc.         Common Shares         Kushniruk, David         3         16/09/2011         10         0.1517         -87,000           Bison Gold Resources Inc.         Options         Chabursky, Borys         4         06/09/2011         50         0.225         150,000           Bison Gold Resources Inc.         Options         Chabursky, Borys         4         06/09/2011         50         0.22         550,000         150,000           Bison Gold Resources Inc.         Options         Ewart, Lucas         5         06/09/2011         50         0.22         550,000         150,000           Bison Gold Resources Inc.         Options         Ewart, Lucas         5         06/09/2011         50         0.22         2,197,000         300,000           B	BIOX Corporation	Common Shares	,	5	12/09/2011	10	0.93	221.021	15,000
BIOX Corporation         Common Shares         Paik, Nakyun G.         5         14/09/2011         10         0.94         14,000         3,000           BIOX Corporation         Common Shares         Paik, Nakyun G.         5         14/09/2011         10         0.95         15,000         1,000           Bird River Resources Inc.         Common Shares         Kushniruk, David         3         16/09/2011         10         0.1517         -87,000           Bird River Resources Inc.         Common Shares         Kushniruk, David         3         16/09/2011         10         0.1517         1,472,000         -81,000           Bison Gold Resources Inc.         Options         Chabursky, Borys         4         06/09/2011         50         0.225         150,000           Bison Gold Resources Inc.         Options         Ewart, Lucas         5         06/09/2011         50         0.22         550,000         150,000           Bison Gold Resources Inc.         Options         Ewart, Lucas         5         06/09/2011         50         0.22         2,197,000         300,000           Bison Gold Resources Inc.         Options         Ewart, Lucas         5         06/09/2011         50         0.2         2,197,000         300,000           <	•								
BIOX Corporation         Common Shares         Paik, Nakyun G.         5         14/09/2011         10         0.95         15,000         1,000           Bird River Resources Inc.         Common Shares         Kushniruk, David         3         16/09/2011         10         0.1517         -87,000           Bird River Resources Inc.         Common Shares         Kushniruk, David         3         16/09/2011         10         0.1517         1,472,000         -81,000           Bison Gold Resources Inc.         Options         Chabursky, Borys         4         06/09/2011         50         0.22         550,000         150,000           Bison Gold Resources Inc.         Options         Chabursky, Borys         4         06/09/2011         50         0.22         550,000         150,000           Bison Gold Resources Inc.         Options         Ewart, Lucas         5         06/09/2011         50         0.22         2,197,000         300,000           Bison Gold Resources Inc.         Options         Ewart, Lucas         5         06/09/2011         50         0.2         2,197,000         300,000           Bison Gold Resources Inc.         Common Shares         GC-Global Capital Corp.         3         14/09/2009         10         0.2         2,992,000	•		,						
Bird River Resources Inc.         Common Shares         Kushniruk, David         3         16/09/2011         10         0.1517         -87,000           Bird River Resources Inc.         Common Shares         Kushniruk, David         3         16/09/2011         10         0.1517         1,472,000         -81,000           Bison Gold Resources Inc.         Options         Chabursky, Borys         4         06/09/2011         50         0.225         150,000           Bison Gold Resources Inc.         Options         Chabursky, Borys         4         06/09/2011         50         0.22         550,000         150,000           Bison Gold Resources Inc.         Options         Ewart, Lucas         5         06/09/2011         50         0.22         2,197,000         300,000           Bison Gold Resources Inc.         Options         Ewart, Lucas         5         06/09/2011         50         0.2         2,197,000         300,000           Bison Gold Resources Inc.         Common Shares         GC-Global Capital Corp.         3         14/09/2009         10         0.2         2,992,000         -40,500           Bison Gold Resources Inc.         Common Shares         GC-Global Capital Corp.         3         14/09/2011         10         0.2         2,992,000	•							,	
Bird River Resources Inc.         Common Shares         Kushniruk, David         3         16/09/2011         10         0.1517         1,472,000         -81,000           Bison Gold Resources Inc.         Options         Chabursky, Borys         4         06/09/2011         50         0.225         150,000           Bison Gold Resources Inc.         Options         Chabursky, Borys         4         06/09/2011         50         0.22         550,000         150,000           Bison Gold Resources Inc.         Options         Ewart, Lucas         5         06/09/2011         50         0.22         2,197,000         300,000           Bison Gold Resources Inc.         Options         Ewart, Lucas         5         06/09/2011         50         0.2         2,197,000         300,000           Bison Gold Resources Inc.         Options         Ewart, Lucas         5         06/09/2011         50         0.2         2,197,000         300,000           Bison Gold Resources Inc.         Common Shares         GC-Global Capital Corp.         3         14/09/2009         10         0.2         2,992,000         -40,500           Bison Gold Resources Inc.         Options         Mousavi, Amir         5         06/09/2011         50         0.22         1,000,000								,	
Bison Gold Resources Inc.         Options         Chabursky, Borys         4         06/09/2011         50         0.225         150,000           Bison Gold Resources Inc.         Options         Chabursky, Borys         4         06/09/2011         50         0.2         550,000         150,000           Bison Gold Resources Inc.         Options         Ewart, Lucas         5         06/09/2011         50         0.2         2,197,000         300,000           Bison Gold Resources Inc.         Options         Ewart, Lucas         5         06/09/2011         50         0.2         2,197,000         300,000           Bison Gold Resources Inc.         Options         Ewart, Lucas         5         06/09/2011         50         0.2         2,197,000         300,000           Bison Gold Resources Inc.         Common Shares         GC-Global Capital Corp.         3         14/09/2009         10         0.2         2,992,000         -40,500           Bison Gold Resources Inc.         Options         Mousavi, Amir         5         06/09/2011         50         0.22         2,992,000         -40,500           Bison Gold Resources Inc.         Options         Mousavi, Amir         5         06/09/2011         50         0.2         1,000,000         200,000 <td></td> <td></td> <td></td> <td></td> <td></td> <td></td> <td></td> <td>1.472.000</td> <td></td>								1.472.000	
Bison Gold Resources Inc.         Options         Chabursky, Borys         4         06/09/2011         50         0.2         550,000         150,000           Bison Gold Resources Inc.         Options         Ewart, Lucas         5         06/09/2011         50         0.2         50,000         300,000           Bison Gold Resources Inc.         Options         Ewart, Lucas         5         06/09/2011         50         0.2         2,197,000         300,000           Bison Gold Resources Inc.         Common Shares         GC-Global Capital Corp.         3         14/09/2009         10         0.2         2,992,000         -40,500           Bison Gold Resources Inc.         Common Shares         GC-Global Capital Corp.         3         14/09/2011         10         0.2         2,992,000         -40,500           Bison Gold Resources Inc.         Options         Mousavi, Amir         5         06/09/2011         50         0.22         2,992,000         -40,500           Bison Gold Resources Inc.         Options         Mousavi, Amir         5         06/09/2011         50         0.22         1,000,000         200,000           Blacksteel Energy Inc.         Common Shares         Treitz, Leslie Walter         4         02/09/2011         00         0								, _,	
Bison Gold Resources Inc.         Options         Ewart, Lucas         5         06/09/2011         50         0.225         300,000           Bison Gold Resources Inc.         Options         Ewart, Lucas         5         06/09/2011         50         0.225         300,000           Bison Gold Resources Inc.         Common Shares         GC-Global Capital Corp.         3         14/09/2009         10         0.2         2,197,000         300,000           Bison Gold Resources Inc.         Common Shares         GC-Global Capital Corp.         3         14/09/2011         10         0.2         2,992,000         -40,500           Bison Gold Resources Inc.         Options         Mousavi, Amir         5         06/09/2011         50         0.225         200,000           Bison Gold Resources Inc.         Options         Mousavi, Amir         5         06/09/2011         50         0.2         1,000,000         200,000           Blacksteel Energy Inc.         Common Shares         Treitz, Leslie Walter         4         02/09/2011         00         -         40,000         200,000         200,000         200,000         200,000         -         -         40,000         200,000         -         -         40,000         200,000         -         -		•						550.000	
Bison Gold Resources Inc.         Options         Ewart, Lucas         5         06/09/2011         50         0.2         2,197,000         300,000           Bison Gold Resources Inc.         Common Shares         GC-Global Capital Corp.         3         14/09/2009         10         0.2         2,197,000         300,000           Bison Gold Resources Inc.         Common Shares         GC-Global Capital Corp.         3         14/09/2009         10         0.2         2,992,000         -40,500           Bison Gold Resources Inc.         Options         Mousavi, Amir         5         06/09/2011         50         0.22         2,992,000         -40,500           Bison Gold Resources Inc.         Options         Mousavi, Amir         5         06/09/2011         50         0.22         200,000           Biacksteel Energy Inc.         Common Shares         Treitz, Leslie Walter         4         02/09/2011         00         -40,500           Blacksteel Energy Inc.         Common Shares         Treitz, Leslie Walter         4         02/09/2011         00         -40,500		•							
Bison Gold Resources Inc.         Common Shares         GC-Global Capital Corp.         3         14/09/2009         10         0.2         -40,500           Bison Gold Resources Inc.         Common Shares         GC-Global Capital Corp.         3         14/09/2011         10         0.2         2,992,000         -40,500           Bison Gold Resources Inc.         Options         Mousavi, Amir         5         06/09/2011         50         0.225         200,000           Bison Gold Resources Inc.         Options         Mousavi, Amir         5         06/09/2011         50         0.2         1,000,000         200,000           Blacksteel Energy Inc.         Common Shares         Treitz, Leslie Walter         4         02/09/2011         00         -40,500           Blacksteel Energy Inc.         Common Shares         Treitz, Leslie Walter         4         02/09/2011         00         -40,500		•						2,197.000	
Bison Gold Resources Inc.         Common Shares         GC-Global Capital Corp.         3         14/09/2011         10         0.2         2,992,000         -40,500           Bison Gold Resources Inc.         Options         Mousavi, Amir         5         06/09/2011         50         0.225         200,000           Bison Gold Resources Inc.         Options         Mousavi, Amir         5         06/09/2011         50         0.2         1,000,000         200,000           Blacksteel Energy Inc.         Common Shares         Treitz, Leslie Walter         4         02/09/2011         00		•						_,,	
Bison Gold Resources Inc.OptionsMousavi, Amir506/09/2011500.225200,000Bison Gold Resources Inc.OptionsMousavi, Amir506/09/2011500.21,000,000200,000Blacksteel Energy Inc.Common SharesTreitz, Leslie Walter402/09/2011000000Blacksteel Energy Inc.Common SharesTreitz, Leslie Walter402/09/20110000			· · ·					2,992,000	
Bison Gold Resources Inc.OptionsMousavi, Amir506/09/2011500.21,000,000200,000Blacksteel Energy Inc.Common SharesTreitz, Leslie Walter402/09/201100000000Blacksteel Energy Inc.Common SharesTreitz, Leslie Walter402/09/201100000000								2,002,000	
Blacksteel Energy Inc.Common SharesTreitz, Leslie Walter402/09/201100Blacksteel Energy Inc.Common SharesTreitz, Leslie Walter402/09/201100		•						1 000 000	
Blacksteel Energy Inc. Common Shares Treitz, Leslie Walter 4 02/09/2011 00							0.2	1,000,000	200,000
Blacksteel Energy Inc. Common Shares Treitz, Leslie Walter 4 02/09/2011 00									

Issuer Name	Security	Insider Name	Rel'n	Transaction Date	T/O	Unit Price	Date/Month End Holdings	Acquired/ Disposed
Blacksteel Energy Inc.	Common Shares	Treitz, Leslie Walter	4	02/09/2011	00			
Blacksteel Energy Inc.	Common Shares	Treitz, Leslie Walter	4	02/09/2011	00			
	Options	,	4	02/09/2011				
Blacksteel Energy Inc.		Treitz, Leslie Walter			00			
Blacksteel Energy Inc.	Options	Treitz, Leslie Walter	4	02/09/2011	00			
Blacksteel Energy Inc.	Options	Treitz, Leslie Walter	4	02/09/2011	00			
Blacksteel Energy Inc.	Options	Treitz, Leslie Walter	4	02/09/2011	00			
Blacksteel Energy Inc.	Options	Treitz, Leslie Walter	4	02/09/2011	00			
Blue Note Mining Inc.	Common Shares	Consolidated International	3	08/09/2011	10	0.08	2,182,000	-150,000
Bide Note Mining Inc.	Common Shales	Investment Holdings Inc.	3	08/09/2011	10	0.00	2,182,000	-150,000
Blue River Resources Ltd.	Common Shares	Sing, Nadwynn	4, 5	13/09/2011	10	0.21	160,000	10,000
BNS Split Corp. II	Capital Shares	Periscope Capital Inc.	3	30/04/2011	00			
BNS Split Corp. II	Capital Shares	Periscope Capital Inc.	3	30/04/2011	00			
BNS Split Corp. II	Capital Shares	Periscope Capital Inc.	3	08/09/2011	00		618,600	
BNS Split Corp. II	Preferred Shares Class B, Series 1	Periscope Capital Inc.	3	08/09/2011	00		170,000	
BNS Split Corp. II	Preferred Shares Class B, Series 1	Periscope Capital Inc.	3	09/09/2011	10	18.94	170,300	300
Boardwalk Real Estate Investment Trust	Trust Units	Brimmell, Jonathan David	5	14/09/2011	10	50.25	987	-900
Boardwalk Real Estate Investment Trust	Trust Units	Brimmell, Jonathan David	5	14/09/2011	10	50.26	957	-30
Boardwalk Real Estate Investment Trust	Trust Units	DEWALD, James Richard	4	09/09/2011	10	49	10,741	-2,000
Bonavista Energy Corporation	Common Shares	Robinson, Lynda Julie	5	14/09/2011	10	23.68	15,745	50
Bonavista Energy Corporation	Common Shares	Robinson, Lynda Julie	5	14/09/2011	10	23.69	15,888	143
Bonavista Energy Corporation	Common Shares	Robinson, Lynda Julie	5	14/09/2011	10	23.69	16,020	132
Bonnett's Energy Corp.	Common Shares	Clarke Inc.	3	09/09/2011	10	2.75	2,904,930	2,000
Bonnett's Energy Corp.	Common Shares	Clarke Inc.	3	12/09/2011	10	2.75	2,906,030	1,100
Bonnett's Energy Corp.	Common Shares	Clarke Inc.	3	13/09/2011	10	2.9	2,907,830	1,800
Boston Pizza Royalties Income Fund	Units	Bews, Wes	5	16/09/2011	10	13.07	8,500	200
Boston Pizza Royalties Income Fund	Units	Pacinda, Mark George	6	13/09/2011	10	12.99	13,800	1,700
BRAMPTON BRICK LIMITED	Subordinate Voting Shares - Class A	Brazos Brick Holdings Limited	3	13/09/2011	10	3	1,342,820	265,400
BRAMPTON BRICK LIMITED	Subordinate Voting Shares - Class A	Buhler, John	3	13/09/2011	10	3	1,504,200	425,000
BRAMPTON BRICK LIMITED	Subordinate Voting Shares - Class A	Buhler, John	3	13/09/2011	10	3	423,900	277,300
Bravura Ventures Corp.	Common Shares	Bellian, Brook	4	31/08/2011	10	0.165	588,000	-5,000
Brixton Metals Corporation	Common Shares	Kayll, Glen	4	05/09/2011	10	0.1	000,000	40,000
Brixton Metals Corporation	Common Shares	Kayll, Glen	4	06/09/2011	10	0.1	1,539,998	40,000
Brixton Metals Corporation	Options	Kayll, Glen	4	06/09/2011	50	0.11	370,000	220,000
Brixton Metals Corporation	Options	Moodie, Cale	4, 5	07/09/2011	50	0.11	600,000	300,000
Brixton Metals Corporation	Common Shares	Thompson, Gary Robert	6	13/09/2011	10	0.1	4,114,867	90,500
Brompton Corp. (formerly Duntroon Energy Ltd.)	Class A Common Shares	Braaten, Peter A.	4, 6, 7	09/09/2011	11	27.145	1,173,083	384,750
Brompton Corp. (formerly Duntroon Energy Ltd.)	Class A Common Shares	Caranci, Mark A.	4, 6, 5	09/09/2011	11	27.145	185,599	170,000
Brompton Corp. (formerly Duntroon Energy Ltd.)	Class A Common Shares	Eakin, Joan	6	09/09/2011	00		169,914	
Brompton Corp. (formerly Duntroon Energy Ltd.)	Common Shares	Eakin, Joan	6	09/09/2011	00		320,000	
Brompton Corp. (formerly Duntroon Energy Ltd.)	Class A Common Shares	Hoffmann, Christopher	4, 6, 7	09/09/2011	11	27.145	169,914	85,250
Brookfield Asset Management Inc.	Common Shares Class A Limited Voting	Brookfield Asset Management Inc.	1	09/09/2011	38	27.773	74,400	74,400
Brookfield Asset	Common Shares Class A	Brookfield Asset	1	12/09/2011	38	27.469		200,000
Management Inc. Brookfield Asset	Limited Voting Common Shares Class A		1	12/09/2011	38	27.469	274,400	200,000
Management Inc.	Limited Voting	Management Inc.						
Brookfield Asset Management Inc.	Common Shares Class A Limited Voting	Brookfield Asset Management Inc.	1	13/09/2011	38	27.787	367,400	93,000

Issuer Name	Security	Insider Name	Rel'n	Transaction Date	T/O	Unit Price	Date/Month End Holdings	Acquired/ Disposed
Brookfield Asset Management Inc.	Common Shares Class A Limited Voting	Brookfield Asset Management Inc.	1	16/09/2011	38		0	-367,400
Brookfield Office Properties Inc.	Common Shares	Brookfield Office Properties Inc.	1	09/09/2011	38	15.891	100,000	100,000
Brookfield Office Properties Inc.	Common Shares	Brookfield Office Properties Inc.	1	09/09/2011	38		0	-100,000
Brookfield Residential Properties Inc.	Common Shares	Brookfield Asset Management Inc.	3	09/09/2011	10	7.4229	67,144,278	216,037
Brookfield Residential Properties Inc.	Common Shares	Brookfield Asset Management Inc.	3	12/09/2011	10	7.4536	67,150,078	5,800
Brookfield Residential Properties Inc.	Common Shares	Brookfield Asset Management Inc.	3	13/09/2011	10	7.1	67,305,153	155,075
Brookfield Residential Properties Inc.	Common Shares	Brookfield Asset Management Inc.	3	15/09/2011	10	6.9929	67,323,853	18,700
BTB Real Estate Investment Trust		Léonard, Michel	4, 5	14/09/2011	10	0.82	1,130,142	6,000
BTB Real Estate Investment Trust		Léonard, Michel	4, 5	16/09/2011	10	0.82	1,135,642	5,500
Buhler Industries Inc.	Common Shares	Buhler, John	3, 4	12/09/2011	10	5.25	112,340	13,800
Buhler Industries Inc. BURCON NUTRASCIENCE	Common Shares	Buhler, John Gilpin, John Douglas	3, 4 4	13/09/2011 01/09/2011	10 00	5.3	112,540	200
CORPORATION	Options	Cilpin, John Douglas	7	01/00/2011	00			
Burnstone Ventures Inc.	Common Shares	McGrath, Emmet	4	03/08/2011	10	0.225		-4,500
Burnstone Ventures Inc.	Common Shares	McGrath, Emmet	4	30/08/2011	10	0.225	43,928	-4,500
Buzz Telecommunications Services Inc (formerly Knowlton Capital Inc.)	Options	Bensoussan, Michel	3, 6, 5	12/07/2011	52	0.25	0	-200,000
Buzz Telecommunications Services Inc (formerly Knowlton Capital Inc.)	Options	Hazan, Elie	3, 6, 5	12/07/2011	52	0.25	0	-200,000
Buzz Telecommunications Services Inc (formerly Knowlton Capital Inc.)	Options	Hazan, Rafi	3, 4, 6, 5	12/07/2011	52	0.25	0	-200,000
Buzz Telecommunications Services Inc (formerly	Options	Houle, Raymond	5	12/07/2011	52	0.25	0	-75,000
Knowlton Capital Inc.) Cadillac Mining Corporation	Common Shares	Audet, Andre Joseph	3, 4, 5	15/09/2011	10	0.165	3,091,285	1,000
Calian Technologies Ltd.	Common Shares	Calian Technologies Ltd	1	07/09/2011	38	18	1,000	1,000
Calian Technologies Ltd.	Common Shares	Calian Technologies Ltd	1	07/09/2011	38		0	-1,000
Calian Technologies Ltd.	Common Shares	Calian Technologies Ltd	1	08/09/2011	38	17.7	1,000	1,000
Calian Technologies Ltd.	Common Shares	Calian Technologies Ltd	1	08/09/2011	38		0	-1,000
Calian Technologies Ltd.	Common Shares	Calian Technologies Ltd	1	09/09/2011	38	17.93	1,000	1,000
Calian Technologies Ltd.	Common Shares	Calian Technologies Ltd	1	09/09/2011	38	17 40	0	-1,000
Calian Technologies Ltd. Calian Technologies Ltd.	Common Shares Common Shares	Calian Technologies Ltd Calian Technologies Ltd	1 1	12/09/2011 12/09/2011	38 38	17.49	1,000 0	1,000 -1,000
Calian Technologies Ltd.	Common Shares	Calian Technologies Ltd	1	13/09/2011	38	17.68	800	-1,000 800
Calian Technologies Ltd.	Common Shares	Calian Technologies Ltd	1	13/09/2011	38	17.00	0	-800
Calian Technologies Ltd.	Common Shares	Calian Technologies Ltd	1	14/09/2011	38	17.5	1,000	1,000
Calian Technologies Ltd.	Common Shares	Calian Technologies Ltd	1	14/09/2011	38		0	-1,000
Calian Technologies Ltd.	Deferred Share Units (Cash Value of Common Shares)	Tkachuk, David George	4	07/09/2011	57		551	4
Calmena Energy Services Inc. (formerly BlackWatch Energy Services Corp.)	Common Shares	Beattie, Bill James	5	15/09/2011	10	0.365	1,870,867	50,000
Canaccord Financial Inc.	Common Shares	Saunders, Graham Edward	7	13/09/2011	10	9.3722	239,291	-14,000
Canadian Apartment Properties Real Estate Investment Trust	Options	Kenney, Mark	5	13/09/2011	51	14.1	0	-10,000
Canadian Apartment Properties Real Estate Investment Trust	Trust Units	Kenney, Mark	5	13/09/2011	51	14.1	49,132	10,000
Canadian Apartment Properties Real Estate Investment Trust	Trust Units	Kenney, Mark	5	13/09/2011	10	20.72	39,132	-10,000
Canadian Helicopters Group Inc.	Common Shares	Blakely, Robert George	5	16/09/2011	10	24.12	13,270	-400
Canadian Helicopters Group Inc.	Common Shares	Blakely, Robert George	5	16/09/2011	10	24.2	12,270	-1,000
Canadian Helicopters Group Inc.	Common Shares	Seguin, Sylvain	5	31/12/2010	00			

Issuer Name	Security	Insider Name	Rel'n	Transaction Date	T/O	Unit Price	Date/Month End Holdings	Acquired/ Disposed
Canadian Helicopters Group Inc.	Common Shares	Seguin, Sylvain	5	15/09/2011	30	24.19	977	977
Canadian Imperial Bank of Commerce	Common Shares	Venn, Richard	7, 5	06/09/2011	51	55.1	89,988	27,000
Canadian Imperial Bank of Commerce	Common Shares	Venn, Richard	7, 5	06/09/2011	10	75.29	62,988	-27,000
Canadian Imperial Bank of Commerce	Options	Venn, Richard	7, 5	06/09/2011	51	75.29		-27,000
Canadian Imperial Bank of Commerce	Options	Venn, Richard	7, 5	06/09/2011	51	55.1	110,430	-27,000
Canadian National Railway Company	Common Shares	Creel, Keith E.	5	15/09/2011	51	29.185	50,246	36,000
Canadian National Railway Company	Common Shares	Creel, Keith E.	5	15/09/2011	10	71.1	14,246	-36,000
Canadian National Railway Company	Options	Creel, Keith E.	5	15/09/2011	51	29.185	312,940	-36,000
Canadian National Railway Company	Common Shares	Danielwicz, James B.	5	13/09/2011	51	44.925		7,200
Canadian National Railway Company	Common Shares	Danielwicz, James B.	5	13/09/2011	51	44.925		7,200
Canadian National Railway Company	Common Shares	Danielwicz, James B.	5	13/09/2011	52	44.67		6,000
Canadian National Railway Company	Common Shares	Danielwicz, James B.	5	13/09/2011	52	44.67		6,000
Canadian National Railway Company	Common Shares	Danielwicz, James B.	5	13/09/2011	10	69.8		-13,200
Canadian National Railway Company	Common Shares	Danielwicz, James B.	5	13/09/2011	10	69.8		-13,200
Canadian National Railway Company	Options	Danielwicz, James B.	5	13/09/2011	51	44.925		-7,200
Canadian National Railway Company	Options	Danielwicz, James B.	5	13/09/2011	51	44.925		-7,200
Canadian National Railway Company	Options	Danielwicz, James B.	5	13/09/2011	51	44.67		-6,000
Canadian National Railway Company	Options	Danielwicz, James B.	5	13/09/2011	51	44.67		-6,000
Canadian Natural Resources	Common Shares	Langille, John Graham	4, 5	08/09/2011	47	35.72	1,761,340	-6,000
Canadian Oil Recovery & Remediation Enterprises Ltd.	Common Shares	Gress, Alexander Edward	4	15/09/2011	10	0.385	907,416	6,000
Canadian Oil Recovery & Remediation Enterprises Ltd.	Common Shares	Lorenzo, John Michael	4	09/09/2011	10	0.39	42,500	12,500
Canadian Oil Recovery & Remediation Enterprises Ltd.	Common Shares	Lorenzo, John Michael	4	09/09/2011	10	0.393	46,000	3,500
Canadian Oil Recovery & Remediation Enterprises Ltd.	Common Shares	Lorenzo, John Michael	4	09/09/2011	10	0.395	54,000	8,000
Canadian Oil Recovery & Remediation Enterprises Ltd.	Common Shares	Lorenzo, John Michael	4	12/09/2011	10	0.4	65,000	11,000
Canadian Oil Recovery & Remediation Enterprises Ltd.	Common Shares	Lorenzo, John Michael	4	13/09/2011	10	0.4	66,000	1,000
Canadian Oil Recovery & Remediation Enterprises Ltd.	Common Shares	Lorenzo, John Michael	4	14/09/2011	10	0.4	2,946,929	1,500
Canadian Oil Recovery & Remediation Enterprises Ltd.	Common Shares	Lorenzo, John Michael	4	15/09/2011	10	0.387	2,948,929	2,000
Canadian Oil Recovery & Remediation Enterprises Ltd.	Common Shares	Lorenzo, John Michael	4	15/09/2011	10	0.385	2,957,929	9,000
Canadian Oil Sands Limited	Common Shares	Bourne, Ian Alexander	4	15/09/2011	10	21.71	14,283	921
Canadian Oil Sands Limited	Deferred Share Units	Grandey, Gerald Wayne	4	15/09/2011	56		1,741	961
Canadian Oil Sands Limited	Deferred Share Units	LOWRY, Donald James	4	15/09/2011	30			2,335
Canadian Oil Sands Limited	Deferred Share Units	LOWRY, Donald James	4	15/09/2011	30			2,335

Issuer Name	Security	Insider Name	Rel'n	Transaction Date	T/O	Unit Price	Date/Month End Holdings	Acquired/ Disposed
Canadian Oil Sands Limited	Deferred Share Units	LOWRY, Donald James	4	15/09/2011	56		5,969	2,335
Canadian Oil Sands Limited	Deferred Share Units	Read, John K.	4	15/09/2011	30			1,442
Canadian Oil Sands Limited	Deferred Share Units	Read, John K.	4	15/09/2011	30			1,442
Canadian Oil Sands Limited	Deferred Share Units	Read, John K.	4	15/09/2011	56		3,687	1,442
Canadian Oil Sands Limited	Common Shares	Sangster, Brant G.	4	15/09/2011	10	21.71	19,193	921
Canadian Oil Sands Limited	Common Shares	Shultz, C.E. (Chuck)	4	15/09/2011	10	21.71	107,583	921
Canadian Oil Sands Limited	Common Shares	Twiss, Wesley R.	4	15/09/2011	10	21.71	46,900	1,047
Canadian Oil Sands Limited	Deferred Share Units	Zaozirny, John Brian	4	15/09/2011	56		3,687	1,442
Canadian Pacific Railway Limited	Options	Phillips, Roger	4	15/09/2011	51	27.62	15,900	-100
Canadian Pacific Railway Limited	Options	Phillips, Roger	4	15/09/2011	51	27.62	15,600	-300
Canadian Pacific Railway Limited	Options	Phillips, Roger	4	15/09/2011	51	27.62	12,000	-3,600
Canadian Pacific Railway Limited	Options	Phillips, Roger	4	15/09/2011	51	27.62	11,900	-100
Canadian Pacific Railway Limited	Options	Phillips, Roger	4	15/09/2011	51	27.62	11,800	-100
Canadian Pacific Railway Limited	Options	Phillips, Roger	4	15/09/2011	51	27.62	11,000	-800
Canadian Pacific Railway Limited	Options	Phillips, Roger	4	15/09/2011	51	27.62	8,000	-3,000
Canadian Satellite Radio Holdings Inc.	Options Class A	Canadian Broadcasting Corporation	3	21/06/2011	00			
Canadian Satellite Radio Holdings Inc.	Options Class A	Canadian Broadcasting Corporation	3	23/08/2011	11	3	25,000	25,000
Canadian Satellite Radio Holdings Inc.	Options Class A	Tremblay, Michel	4	21/06/2011	00			
Canadian Satellite Radio Holdings Inc.	Options Class A	Tremblay, Michel	4	23/08/2011	50	3	25,000	25,000
Canadian Satellite Radio Holdings Inc.	Options Class A	Tremblay, Michel	4	23/08/2011	11	3	0	-25,000
Canadian Tire Corporation, Limited	Non-Voting Shares Class	Canadian Tire Corporation, Limited	1	13/09/2011	38	55.76	21,040	21,040
Canadian Tire Corporation, Limited	Non-Voting Shares Class	Canadian Tire Corporation, Limited	1	13/09/2011	38	55.76	0	-21,040
Canadian Tire Corporation, Limited	Non-Voting Shares Class		3, 7, 5	13/09/2011	10	56.01	763,483	-100
Canadian Tire Corporation, Limited	Non-Voting Shares Class	Collver, Robyn Anne	3, 7, 5	13/09/2011	10	56.01	763,383	-100
Canadian Tire Corporation, Limited	Non-Voting Shares Class	Collver, Robyn Anne	3, 7, 5	13/09/2011	10	56.01	763,283	-100
Canadian Tire Corporation, Limited	Non-Voting Shares Class	Collver, Robyn Anne	3, 7, 5	13/09/2011	10	56.01	763,183	-100
Canadian Tire Corporation, Limited	Non-Voting Shares Class	Collver, Robyn Anne	3, 7, 5	13/09/2011	10	56.01	762,983	-200
Canadian Tire Corporation, Limited	Non-Voting Shares Class	Collver, Robyn Anne	3, 7, 5	13/09/2011	10	56.01	762,483	-500
Canadian Tire Corporation, Limited	Non-Voting Shares Class	Collver, Robyn Anne	3, 7, 5	13/09/2011	10	56.01	761,583	-900
Canadian Tire Corporation, Limited	Non-Voting Shares Class	Collver, Robyn Anne	3, 7, 5	13/09/2011	10	55.75	759,083	-2,500
Canadian Tire Corporation, Limited	Non-Voting Shares Class	Collver, Robyn Anne	3, 7, 5	13/09/2011	10	55.82	758,083	-1,000
Canadian Tire Corporation, Limited	Non-Voting Shares Class	Collver, Robyn Anne	3, 7, 5	13/09/2011	10	55.91	757,983	-100
Canadian Tire Corporation, Limited	Non-Voting Shares Class	Collver, Robyn Anne	3, 7, 5	13/09/2011	10	55.91	757,083	-900
Canadian Tire Corporation, Limited	Non-Voting Shares Class	Collver, Robyn Anne	3, 7, 5	13/09/2011	10	56.14	756,083	-1,000
Canadian Tire Corporation, Limited	Non-Voting Shares Class	Collver, Robyn Anne	3, 7, 5	13/09/2011	10	56.25	755,583	-500
Canadian Tire Corporation, Limited	Non-Voting Shares Class	Collver, Robyn Anne	3, 7, 5	13/09/2011	10	56.3	755,483	-100
	<b>n</b>							

Issuer Name	Security	Insider Name	Rel'n	Transaction Date	T/O	Unit Price	Date/Month End Holdings	Acquired/ Disposed
Canadian Tire Corporation, Limited	Non-Voting Shares Class	Collver, Robyn Anne	3, 7, 5	13/09/2011	10	56.01	755,383	-100
Canadian Tire Corporation, Limited	Non-Voting Shares Class	Collver, Robyn Anne	3, 7, 5	13/09/2011	10	56	755,183	-200
Canadian Tire Corporation, Limited	Non-Voting Shares Class	Collver, Robyn Anne	3, 7, 5	13/09/2011	10	56.02	754,683	-500
Canadian Tire Corporation, Limited	Non-Voting Shares Class	Collver, Robyn Anne	3, 7, 5	15/09/2011	10	57.97	754,583	-100
Canadian Tire Corporation, Limited	Non-Voting Shares Class	Collver, Robyn Anne	3, 7, 5	15/09/2011	10	57.97	754,183	-400
Canadian Tire Corporation, Limited	Non-Voting Shares Class	Collver, Robyn Anne	3, 7, 5	15/09/2011	10	57.24	754,083	-100
Canadian Tire Corporation, Limited	Non-Voting Shares Class	Collver, Robyn Anne	3, 7, 5	15/09/2011	10	57.24	753,683	-400
Canadian Tire Corporation, Limited	Non-Voting Shares Class	Collver, Robyn Anne	3, 7, 5	15/09/2011	10	57.06	753,583	-100
Canadian Tire Corporation, Limited	Non-Voting Shares Class	Collver, Robyn Anne	3, 7, 5	15/09/2011	10	57.07	753,483	-100
Canadian Tire Corporation, Limited	Non-Voting Shares Class	Collver, Robyn Anne	3, 7, 5	15/09/2011	10	57.06	752,883	-600
Canadian Tire Corporation, Limited	Non-Voting Shares Class	Collver, Robyn Anne	3, 7, 5	15/09/2011	10	56.88	752,683	-200
Canadian Tire Corporation, Limited	Non-Voting Shares Class	Collver, Robyn Anne	3, 7, 5	15/09/2011	10	56.88	752,283	-400
Canadian Tire Corporation, Limited	Non-Voting Shares Class	Collver, Robyn Anne	3, 7, 5	15/09/2011	10	57	752,083	-200
Canadian Tire Corporation, Limited	Non-Voting Shares Class	Goodfellow, James Lorne	4	07/10/2010	00			
Canadian Tire Corporation, Limited	Non-Voting Shares Class	Goodfellow, James Lorne	4	29/08/2011	10	53.53	6,000	6,000
Canadian Tire Corporation, Limited	Non-Voting Shares Class	Lynar, Hugh	3	13/09/2011	10	56.01	763,483	-100
Canadian Tire Corporation, Limited	Non-Voting Shares Class	Lynar, Hugh	3	13/09/2011	10	56.01	763,383	-100
Canadian Tire Corporation, Limited	Non-Voting Shares Class	Lynar, Hugh	3	13/09/2011	10	56.01	763,283	-100
Canadian Tire Corporation, Limited	Non-Voting Shares Class	Lynar, Hugh	3	13/09/2011	10	56.01	763,183	-100
Canadian Tire Corporation, Limited	Non-Voting Shares Class	Lynar, Hugh	3	13/09/2011	10	56.01	762,983	-200
Canadian Tire Corporation, Limited	Non-Voting Shares Class	Lynar, Hugh	3	13/09/2011	10	56.01	762,483	-500
Canadian Tire Corporation, Limited	Non-Voting Shares Class	Lynar, Hugh	3	13/09/2011	10	56.01	761,583	-900
Canadian Tire Corporation, Limited	Non-Voting Shares Class	Lynar, Hugh	3	13/09/2011	10	55.75	759,083	-2,500
Canadian Tire Corporation, Limited	Non-Voting Shares Class	Lynar, Hugh	3	13/09/2011	10	55.82	758,083	-1,000
Canadian Tire Corporation, Limited	Non-Voting Shares Class	Lynar, Hugh	3	13/09/2011	10	55.91	757,983	-100
Canadian Tire Corporation, Limited	Non-Voting Shares Class	Lynar, Hugh	3	13/09/2011	10	55.91	757,083	-900
Canadian Tire Corporation, Limited	Non-Voting Shares Class	Lynar, Hugh	3	13/09/2011	10	56.14	756,083	-1,000
Canadian Tire Corporation, Limited	Non-Voting Shares Class	Lynar, Hugh	3	13/09/2011	10	56.25	755,583	-500
Canadian Tire Corporation, Limited	Non-Voting Shares Class	Lynar, Hugh	3	13/09/2011	10	56.3	755,483	-100
Canadian Tire Corporation, Limited	A Non-Voting Shares Class	Lynar, Hugh	3	13/09/2011	10	56.01	755,383	-100
Canadian Tire Corporation, Limited	A Non-Voting Shares Class	Lynar, Hugh	3	13/09/2011	10	56	755,183	-200
Canadian Tire Corporation, Limited	A Non-Voting Shares Class Δ	Lynar, Hugh	3	13/09/2011	10	56.02	754,683	-500
Canadian Tire Corporation, Limited	A Non-Voting Shares Class	Lynar, Hugh	3	15/09/2011	10	57.97	754,583	-100
Canadian Tire Corporation, Limited	A Non-Voting Shares Class Δ	Lynar, Hugh	3	15/09/2011	11	57.97	754,183	-400
Canadian Tire Corporation, Limited	A Non-Voting Shares Class	Lynar, Hugh	3	15/09/2011	10	57.24	754,083	-100
Canadian Tire Corporation,	A Non-Voting Shares Class	Lynar, Hugh	3	15/09/2011	10	57.24	753,683	-400
Limited	A							

Issuer Name	Security	Insider Name	Rel'n	Transaction Date	T/O	Unit Price	Date/Month End Holdings	Acquired/ Disposed
Canadian Tire Corporation, Limited	Non-Voting Shares Class	Lynar, Hugh	3	15/09/2011	10	57.06	753,583	-100
Canadian Tire Corporation, Limited	Non-Voting Shares Class	Lynar, Hugh	3	15/09/2011	10	57.07	753,483	-100
Canadian Tire Corporation, Limited	Non-Voting Shares Class	Lynar, Hugh	3	15/09/2011	10	57.06	752,883	-600
Canadian Tire Corporation, Limited	Non-Voting Shares Class	Lynar, Hugh	3	15/09/2011	10	56.88	752,683	-200
Canadian Tire Corporation, Limited	Non-Voting Shares Class	Lynar, Hugh	3	15/09/2011	10	56.88	752,283	-400
Canadian Tire Corporation, Limited	Non-Voting Shares Class	Lynar, Hugh	3	15/09/2011	10	57	752,083	-200
Canadian Tire Corporation, Limited	Non-Voting Shares Class	McCann, Dean Charles	7, 5	13/09/2011	10	56.01	763,483	-100
Canadian Tire Corporation, Limited	Non-Voting Shares Class	McCann, Dean Charles	7, 5	13/09/2011	10	56.01	763,383	-100
Canadian Tire Corporation, Limited	Non-Voting Shares Class	McCann, Dean Charles	7, 5	13/09/2011	10	56.01	763,283	-100
Canadian Tire Corporation, Limited	Non-Voting Shares Class	McCann, Dean Charles	7, 5	13/09/2011	10	56.01	763,183	-100
Canadian Tire Corporation, Limited	Non-Voting Shares Class	McCann, Dean Charles	7, 5	13/09/2011	10	56.01	762,983	-200
Canadian Tire Corporation, Limited	Non-Voting Shares Class	McCann, Dean Charles	7, 5	13/09/2011	10	56.01	762,483	-500
Canadian Tire Corporation, Limited	Non-Voting Shares Class	McCann, Dean Charles	7, 5	13/09/2011	10	56.01	761,583	-900
Canadian Tire Corporation, Limited	Non-Voting Shares Class	McCann, Dean Charles	7, 5	13/09/2011	10	55.75	759,083	-2,500
Canadian Tire Corporation, Limited	Non-Voting Shares Class	McCann, Dean Charles	7, 5	13/09/2011	10	55.82	758,083	-1,000
Canadian Tire Corporation, Limited	Non-Voting Shares Class	McCann, Dean Charles	7, 5	13/09/2011	10	55.91	757,983	-100
Canadian Tire Corporation, Limited	Non-Voting Shares Class	McCann, Dean Charles	7, 5	13/09/2011	10	55.91	757,083	-900
Canadian Tire Corporation, Limited	Non-Voting Shares Class	McCann, Dean Charles	7, 5	13/09/2011	10	56.14	756,083	-1,000
Canadian Tire Corporation, Limited	Non-Voting Shares Class	McCann, Dean Charles	7, 5	13/09/2011	10	56.25	755,583	-500
Canadian Tire Corporation, Limited	Non-Voting Shares Class	McCann, Dean Charles	7, 5	13/09/2011	10	56.3	755,483	-100
Canadian Tire Corporation, Limited	Non-Voting Shares Class	McCann, Dean Charles	7, 5	13/09/2011	10	56.01	755,383	-100
Canadian Tire Corporation, Limited	Non-Voting Shares Class	McCann, Dean Charles	7, 5	13/09/2011	10	56	755,183	-200
Canadian Tire Corporation, Limited	Non-Voting Shares Class	McCann, Dean Charles	7, 5	13/09/2011	10	56.02	754,683	-500
Canadian Tire Corporation, Limited	Non-Voting Shares Class	McCann, Dean Charles	7, 5	15/09/2011	10	57.97	754,583	-100
Canadian Tire Corporation, Limited	Non-Voting Shares Class	McCann, Dean Charles	7, 5	15/09/2011	10	57.97	754,183	-400
Canadian Tire Corporation, Limited	Non-Voting Shares Class	McCann, Dean Charles	7, 5	15/09/2011	10	57.24	754,083	-100
Canadian Tire Corporation, Limited	Non-Voting Shares Class	McCann, Dean Charles	7, 5	15/09/2011	10	57.24	753,683	-400
Canadian Tire Corporation, Limited	Non-Voting Shares Class	McCann, Dean Charles	7, 5	15/09/2011	10	57.06	753,583	-100
Canadian Tire Corporation, Limited	Non-Voting Shares Class	McCann, Dean Charles	7, 5	15/09/2011	10	57.07	753,483	-100
Canadian Tire Corporation, Limited	Non-Voting Shares Class	McCann, Dean Charles	7, 5	15/09/2011	10	57.06	752,883	-600
Canadian Tire Corporation, Limited	Non-Voting Shares Class	McCann, Dean Charles	7, 5	15/09/2011	10	56.88	752,683	-200
Canadian Tire Corporation,	Non-Voting Shares Class	McCann, Dean Charles	7, 5	15/09/2011	10	56.88	752,283	-400
Limited Canadian Tire Corporation,	A Non-Voting Shares Class	McCann, Dean Charles	7, 5	15/09/2011	10	57	752,083	-200
Limited Canadian Utilities Limited	A Non-Voting Shares Class	Myles, Robert J.	7	13/09/2011	51	43.56	4,050	4,000
Canadian Utilities Limited	A Non-Voting Shares Class	Myles, Robert J.	7	13/09/2011	10	60.28	3,450	-600
Canadian Utilities Limited	A Non-Voting Shares Class	Myles, Robert J.	7	13/09/2011	10	60.25	2,450	-1,000
	A					00.20	_,100	1,000

ssuer Name	Security	Insider Name	Rel'n	Transaction Date	T/O	Unit Price	Date/Month End Holdings	Acquiree Dispose
anadian Utilities Limited	Non-Voting Shares Class A	Myles, Robert J.	7	13/09/2011	10	60.22	2,350	-100
Canadian Utilities Limited	Non-Voting Shares Class	Myles, Robert J.	7	13/09/2011	10	60.21	250	-2,100
Canadian Utilities Limited	Non-Voting Shares Class A	Myles, Robert J.	7	13/09/2011	10	60.17	150	-100
Canadian Utilities Limited	Non-Voting Shares Class	Myles, Robert J.	7	13/09/2011	10	60.16	50	-100
Canadian Utilities Limited	Non-Voting Shares Class	Myles, Robert J.	7	14/09/2011	51	47.84	4,050	4,000
Canadian Utilities Limited	A Non-Voting Shares Class A	Myles, Robert J.	7	14/09/2011	10	60.26	50	-4,000
anadian Utilities Limited	A Options	Myles, Robert J.	7	13/09/2011	51		0	-4,000
Canadian Utilities Limited	Options 47.84	Myles, Robert J.	7	14/09/2011	51		1,000	-4,000
Canadian Western Bank	Common Shares	Garvey, Randell William	5	12/09/2011	10	26.77	10,408	1,000
andente Copper Corp.	Common Shares	Marticorena, Marco Alejandro	5	15/08/2011	00	20.77	10,400	150
Candente Copper Corp.	Options	Marticorena, Marco	5	15/08/2011	00			
Candente Copper Corp.	Warrants	Alejandro Marticorena, Marco	5	15/08/2011	00			
andente Gold Corp.	Common Shares	Alejandro Marticorena, Marco	5	15/08/2011	00			
andente Gold Corp.	Options	Alejandro Marticorena, Marco	5	15/08/2011	00			
Candente Gold Corp.	Warrants	Alejandro Marticorena, Marco	5	15/08/2011	00			
anElson Drilling Inc.	Common Shares	Alejandro Kolasa, Lawrence	5	14/09/2011	10	3.95	157,406	-45,400
anexus Corporation	Common Shares	Felesky, Stephanie L.	4	12/09/2011	10	6.22	85,900	6,900
anexus Corporation	Common Shares	Felesky, Stephanie L.	4	12/09/2011	10	6.24	86,000	100
anexus Corporation	Common Shares	McLellan, Richard Thomas	5	13/09/2011	51	3.12	38,794	1,700
Canexus Corporation	Common Shares	McLellan, Richard Thomas	5	13/09/2011	10	6.23	36,461	-2,333
Canexus Corporation	Common Shares	McLellan, Richard Thomas	5	13/09/2011	57		37,094	633
Canexus Corporation	Options	McLellan, Richard Thomas	5	13/09/2011	51	3.12	221,300	-1,700
anexus Corporation	Rights Options Bonus Rights	McLellan, Richard Thomas	5	13/09/2011	57		264,319	-633
Canexus Corporation	Rights Options Bonus	McLellan, Richard Thomas	5	13/09/2011	57			633
Canexus Corporation	Rights Options Bonus	McLellan, Richard Thomas	5	13/09/2011	57			633
	Rights		<b>0</b> 4	10/00/0011	10	0.005	07 004 050	100.10
anfor Corporation	Common Shares	Pattison, James A.	3, 4	12/09/2011	10	9.935	27,681,050	120,10
anfor Corporation	Common Shares	Pattison, James A.	3, 4	13/09/2011	10	10.039	27,756,750	75,700
anfor Corporation	Common Shares	Pattison, James A.	3, 4	13/09/2011	10	10.03	27,777,250	20,500
anfor Corporation	Common Shares	Pattison, James A.	3, 4	14/09/2011	10	10.029	27,898,350	121,10
angene Corporation	Common Shares	McClarty, Grant Alan	5	30/06/2011	30	2.47	9,725	2,939
angene Corporation	Options	Sedor, John Anthony	4,5	12/09/2011	50	1.37	750,000	750,00
anoe 'GO CANADA'	Combined Units	Roorda, Jacob	4, 5	09/09/2011	10	9.1	14,700	4,100
ncome Fund Canso Credit Income Fund	Units Class A Units	Canso Investment Counsel	7	13/09/2011	10	9.717	25,700	2,300
canso Credit Income Fund	Exposure to Issuer through Canso Partners Fund	Ltd. Carswell, John Paul	7	12/09/2011	70	9.8148	35,051	5,094
Carbon Friendly Solutions	Common Shares	Lis, Stanislaw	5	06/09/2011	10	0.23	1,618,500	2,000
arbon Friendly Solutions	Common Shares	Lis, Stanislaw	5	06/09/2011	10	0.23	1,621,500	3,000
nc. Carbon Friendly Solutions	Common Shares	Lis, Stanislaw	5	08/09/2011	10	0.225	1,646,500	25,000
nc. Carbon Friendly Solutions	Common Shares	Lis, Stanislaw	5	08/09/2011	10	0.24	1,644,500	-2,000
nc. Carbon Friendly Solutions	Common Shares	Lis, Stanislaw	5	08/09/2011	10	0.23	1,646,500	2,000
nc. Carbon Friendly Solutions	Common Shares	Lis, Stanislaw	5	08/09/2011	10	0.24	1,647,500	1,000
nc. Carbon Friendly Solutions	Common Shares	Lis, Stanislaw	5	09/09/2011	10	0.24	1,639,000	-8,500
1C.			5	09/09/2011		0.225	1,640,000	1,000

Issuer Name	Security	Insider Name	Rel'n	Transaction Date	T/O	Unit Price	Date/Month End Holdings	Acquired/ Disposed
Carbon Friendly Solutions Inc.	Common Shares	Lis, Stanislaw	5	12/09/2011	10	0.235	1,641,500	1,500
Carbon Friendly Solutions Inc.	Common Shares	Lis, Stanislaw	5	12/09/2011	10	0.23	1,643,000	1,500
Cardiome Pharma Corp.	Options	Clegg, Jackie Marie	4	13/09/2011	50	3.65	90,000	15,000
Cardiome Pharma Corp.	Options	Glickman, Richard	4	13/09/2011	50	3.65	125,000	15,000
Cardiome Pharma Corp.	Options	Hunter, William L.	4	13/09/2011	50	3.65	110,000	15,000
Cardiome Pharma Corp.	Common Shares	RIEDER, ROBERT	4, 7, 5	09/09/2011	10	3.54	232,096	-12,000
Cardiome Pharma Corp.	Common Shares	RIEDER, ROBERT	4, 7, 5	12/09/2011	10	3.65	229,996	-2,100
Cardiome Pharma Corp.	Common Shares	RIEDER, ROBERT	4, 7, 5	13/09/2011	10	3.68	228,096	-1,900
Cardiome Pharma Corp.	Options	RIEDER, ROBERT	4, 7, 5	13/09/2011	50	3.65	389,898	15,000
Cardiome Pharma Corp.	Options	Roberts, Peter W	4	13/09/2011	50	3.65	140,000	15,000
Cardiome Pharma Corp.	Options	Shlevin, Harold	4	13/09/2011	50	3.65	90,000	15,000
Caribou Copper Resources Ltd. (formerly, YOW CAPITAL CORP.)	Common Shares	England, Michael Bruno John Franz	4	16/09/2011	10	0.135	788,000	25,000
Caribou Copper Resources Ltd. (formerly, YOW CAPITAL CORP.)	Common Shares	England, Michael Bruno John Franz	4	16/09/2011	10	0.14	808,000	20,000
Carlisle Goldfields Limited	Common Shares	Libra Advisors, LLC	3	09/09/2011	10	0.29	16,775,000	-75,000
Carmanah Technologies Corporation	Common Shares	Green, David	4	23/03/2003	00	0.20	10,110,000	10,000
Carmanah Technologies Corporation	Common Shares	Green, David	4	20/05/2011	00			
Carmanah Technologies Corporation	Common Shares	Green, David	4	20/05/2011	00			
Carmanah Technologies Corporation	Common Shares	Green, David	4	23/03/2003	00			
Carmanah Technologies Corporation	Common Shares	Green, David	4	20/05/2011	00			
Carmanah Technologies Corporation	Common Shares	Green, David	4	20/05/2011	00		700,616	
Carmanah Technologies Corporation	Options	Green, David	4	23/03/2003	00			
Carmanah Technologies Corporation	Options	Green, David	4	20/05/2011	00			
Carmanah Technologies Corporation	Options	Green, David	4	20/05/2011	00			
Carpathian Gold Inc.	Common Shares	CHARETTE, GUY	5	07/09/2011	10	0.6	260,912	-10,000
Cell-Loc Location Technologies Inc.	Options	Aprikian, Ariovaldo Scardigno	3	20/10/2010	00			
Cell-Loc Location Technologies Inc.	Options	Aprikian, Ariovaldo Scardigno	3	17/03/2011	11	0.13	60,000	60,000
Celtic Exploration Ltd.	Common Shares	Franks, Alan G.	5	31/08/2011	30	23.16	12,076	60
Celtic Exploration Ltd.	Common Shares	Shea, Michael	5	31/08/2011	30	23.165	12,331	60
Celtic Exploration Ltd.	Common Shares	Wilson, David John	3, 4, 5	31/08/2011	30	23.16	14,210	75
Centerra Gold Inc.	Common Shares	Atkinson, Ian	5	13/09/2011	51	4.81	18.000	5,000
Centerra Gold Inc.	Common Shares	Atkinson, Ian	5	13/09/2011	10	21.96	13,000	-5,000
Centerra Gold Inc.	Options	Atkinson, Ian	5	13/09/2011	51		102,739	-5,000
Centerra Gold Inc.	Common Shares	Lang, Stephen A.	5	12/09/2011	51	11.43	77,000	20,000
Centerra Gold Inc.	Common Shares	Lang, Stephen A.	5	12/09/2011	10	22	57,000	-20,000
Centerra Gold Inc.	Common Shares	Lang, Stephen A.	5	13/09/2011	51	11.43	79,100	22,100
Centerra Gold Inc.	Common Shares	Lang, Stephen A.	5	13/09/2011	10	22.1	57,000	-22,100
Centerra Gold Inc.	Common Shares	Lang, Stephen A.	5	14/09/2011	51	11.43	57,821	821
Centerra Gold Inc.	Common Shares	Lang, Stephen A.	5	14/09/2011	51	4.81	67,821	10,000
Centerra Gold Inc.	Common Shares	Lang, Stephen A.	5	14/09/2011	10	22.041	57,000	-10,821
Centerra Gold Inc.	Common Shares	Lang, Stephen A.	5	15/09/2011	51	4.81	57,300	300
Centerra Gold Inc.	Common Shares	Lang, Stephen A.	5	15/09/2011	10	22	57,000	-300
Centerra Gold Inc.	Options	Lang, Stephen A.	5	12/09/2011	51		264,817	-20,000
Centerra Gold Inc.	Options	Lang, Stephen A.	5	13/09/2011	51		242,717	-22,100
Centerra Gold Inc.	Options	Lang, Stephen A.	5	14/09/2011	51		241,896	-821
Centerra Gold Inc.	Options	Lang, Stephen A.	5	14/09/2011	51		231,896	-10,000
Centerra Gold Inc.	Options	Lang, Stephen A.	5	15/09/2011	51		231,596	-300
Centerra Gold Inc.	Common Shares	Ross, John A	5	12/09/2011	10	21.97	1,280	-200
Centerra Gold Inc.	Common Shares	Ross, John A	5	12/09/2011	10	21.96	880	-400
Centerra Gold Inc.	Common Shares	Ross, John A	5	12/09/2011	10	21.91	780	-100
Centerra Gold Inc.	Common Shares	Ross, John A	5	12/09/2011	10	21.9	680	-100
Centerra Gold Inc.	Common Shares	Ross, John A	5	12/09/2011	10	21.93	380	-300
Centerra Gold Inc.	Common Shares	Ross, John A	5	12/09/2011	10	21.92	0	-380
Centric Health Corporation (formerly Alegro Health	Options	Nighswander, Jan	5	08/09/2011	00	202	~	

Issuer Name	Security	Insider Name	Rel'n	Transaction Date	T/O	Unit Price	Date/Month End Holdings	Acquired/ Disposed
Centric Health Corporation (formerly Alegro Health Corp.)	Options	Nighswander, Jan	5	08/09/2011	50	1.87	250,000	250,000
Century Iron Mines Corporation	Common Shares	Leshchyshen, Bob	5	18/04/2011	00			
Century Iron Mines Corporation	Common Shares	Leshchyshen, Bob	5	16/09/2011	10	2	1,300	1,300
Century Iron Mines Corporation	Common Shares	Skutezky, Ernest Michael Rhodes	5	18/05/2011	00			
Century Iron Mines Corporation	Common Shares	Skutezky, Ernest Michael Rhodes	5	12/09/2011	10	2.25	1,000	1,000
Cequence Energy Ltd.	Common Shares	Colborne, Paul	4	09/09/2011	10	3.67		-95,238
Cequence Energy Ltd.	Common Shares	Colborne, Paul	4	09/09/2011	10	3.67	20,000	-95,237
Cequence Energy Ltd.	Common Shares	Colborne, Paul	4	12/09/2011	10	3.6	0	-20,000
Cequence Energy Ltd.	Common Shares	Gillis, David A.	5	07/09/2011	30	3.36	283,657	6,477
Cequence Energy Ltd.	Common Shares	Gillis, David A.	5	07/09/2011	10	3.83	276,657	-7,000
CGX Energy Inc.	Options	Maraj, Tralisa	5	12/09/2011	00	0.00	300,000	1,000
CGX Energy Inc.	Options	Stockinger, Michael	5	12/09/2011	00		500,000	
		-				1 5		200.000
Champion Minerals Inc.	Options	Depatie, Jean	4	09/09/2011	50	1.5	500,000	300,000
Chartwell Seniors Housing Real Estate Investment Trust	Trust Units	Sullivan, Karen Leslie	5	15/09/2011	10	6.82	2,100	600
Chartwell Seniors Housing Real Estate Investment Trust	Trust Units	Sullivan, Karen Leslie	5	15/09/2011	10	6.83	2,200	100
Chemtrade Logistics Income Fund	Trust Units	Aarts, Leon	5	14/09/2011	10	12.97	31,000	1,000
Chemtrade Logistics Income Fund	Trust Units	McCullough, Tab	5	14/09/2011	10	12.98	9,933	1,000
Chemtrade Logistics Income Fund	Trust Units	Romano, Maryann	7	12/09/2011	10	12.86	14,863	100
Chemtrade Logistics Income Fund	Trust Units	Romano, Maryann	7	12/09/2011	10	12.87	14,963	100
Chesswood Group Limited	Common Shares	Stevenson, Lisa Ann	7	08/09/2011	51		33,170	1,000
Chesswood Group Limited	Common Shares	Stevenson, Lisa Ann	7	08/09/2011	47	6.91	32,670	-500
Chesswood Group Limited	Common Shares	Stevenson, Lisa Ann	7	09/09/2011	47	6.91	32,170	-500
Chesswood Group Limited	Options	Stevenson, Lisa Ann	7	08/09/2011	51	0.01	145,000	-1,000
Choice Gold Corp	Common Shares Class A	Kovacevic, John Gianni	4	13/09/2011	10	0.239	2,138,000	30,000
CI Financial Corp.	Debentures 3.30% Debentures due 2012	Bank of Nova Scotia, The	3	08/09/2011	10	101.6	\$2,412,000	\$25,000
CI Financial Corp.	Debentures 3.30% Debentures due 2012	Bank of Nova Scotia, The	3	15/09/2011	10	101.52	\$2,452,000	\$40,000
CI Financial Corp.	Debentures 4.19% Debentures due 2014	Bank of Nova Scotia, The	3	13/09/2011	10	103.7	\$14,915,000	\$10,000
CI Financial Corp.	Common Shares	Blair, Lorraine P.	7	12/09/2011	10	20.1	48,815	-1,200
CI Financial Corp.	Common Shares	Blair, Lorraine P.	7	12/09/2011	10	20.1	48,415	-400
CI Financial Corp.	Common Shares	Blair, Lorraine P.	7	13/09/2011	10	20.1	47.815	-600
CI Financial Corp.	Common Shares	Chang, G. Raymond	7	13/09/2011	10	20.267	12,328,340	-15,000
CI Financial Corp.	Common Shares	Chang, G. Raymond	7	14/09/2011	10	20.45	12,318,340	-10,000
CI Financial Corp.	Common Shares	Chang, G. Raymond	7	15/09/2011	10	21.05	12,308,340	-10,000
CI Financial Corp.	Common Shares	Donald, Steven J.	7	15/09/2011	51	20.86	1,705	1,705
CI Financial Corp.	Options	Donald, Steven J.	7	15/09/2011	51	11.6	108,200	-5,000
Citation Resources Inc.	Common Shares	Harris, James Lindsay	4,5	14/09/2010	00	11.0	100,200	0,000
Citation Resources Inc.	Common Shares					0.07	41 666	11 666
Claim Post Resources Inc.	Common Shares	Harris, James Lindsay Consolidated International Investment Holdings Inc.	4, 5 3	16/09/2011 08/09/2011	11 10	0.07 0.05	41,666 900,000	41,666 -50,000
Claim Post Resources Inc.	Common Shares	Consolidated International Investment Holdings Inc.	3	13/09/2011	10	0.05	850,000	-50,000
Claim Post Resources Inc.	Common Shares	Consolidated International Investment Holdings Inc.	3	14/09/2011	10	0.05	808,000	-42,000
Clearford Industrias Inc.	Common Sharaa	Pridon Rodovick M	٨	15/00/2014	E 4	0.45	7 556 667	666 667
Clearford Industries Inc.	Common Shares	Bryden, Roderick M.	4	15/09/2011	54	0.15	7,556,667	666,667
Clearford Industries Inc.	Warrants	Bryden, Roderick M.	4	15/09/2011	54	0.15	5,683,333	-666,667
Clearford Industries Inc.	Common Shares	Linton, Bruce	4, 5	22/08/2006	00		10 555	10
Clearford Industries Inc.	Common Shares	Linton, Bruce	4, 5	01/09/2011	10	0.2	49,500	49,500
Clearford Industries Inc.	Common Shares	Linton, Bruce	4, 5	01/09/2011	10	0.2	91,000	41,500
Clearford Industries Inc.	Common Shares	Linton, Bruce	4, 5	02/09/2011	10	0.21	121,000	30,000
Clearwater Seafoods Income Fund	Convertible Debentures 10.5% Unsecured Subordinated Debentures due 12/31/13	Cotie, Daniel Tyrone	5	09/09/2011	10	1.0575	\$25,000	\$25,000

Issuer Name	Security	Insider Name	Rel'n	Transaction Date	T/O	Unit Price	Date/Month End Holdings	Acquired/ Disposed
Clearwater Seafoods Income Fund	Convertible Debentures 10.5% Unsecured Subordinated Debentures due 12/31/13	Cotie, Daniel Tyrone	5	14/09/2011	10	1.048	\$55,000	\$30,000
Clearwater Seafoods Income Fund		Cotie, Daniel Tyrone	5	15/09/2011	10	1.0445	\$66,000	\$11,000
Clearwater Seafoods Income Fund		Cotie, Daniel Tyrone	5	31/05/2006	00			
Clearwater Seafoods Income Fund	Convertible Debentures 7%Converbile Unsecured Subordinated Debentures due 12/31/10	Cotie, Daniel Tyrone	5	09/09/2011	10	105.75		\$25,000
Clearwater Seafoods Income Fund	Convertible Debentures 7.25% Convertible Unsecured Subordinated Debt. due 03/31/14	Spavold, Stanley William Leo	6, 5	08/09/2011	10	106	\$100,000	\$21,000
ClubLink Enterprises Limited	Common Shares	ClubLink Enterprises Limited	1	12/09/2011	38	6.49	1,000	1,000
ClubLink Enterprises Limited	Common Shares	ClubLink Enterprises	1	12/09/2011	38	6.49	0	-1,000
ClubLink Enterprises Limited	Common Shares	Sahi, Kuldip (Rai)	3, 4, 6, 5	08/09/2011	51	6.05	283,800	11,000
ClubLink Enterprises Limited	Options	Sahi, Kuldip (Rai)	3, 4, 6, 5	08/09/2011	51	6.05	81,500	-11,000
CO2 Solution Inc. Coast Wholesale Appliances Inc.	Options Common Shares	Pelletier, Martin P. Soda, Anthony L.	4 4	15/09/2011 13/09/2011	52 10	2.7	60,000 23,500	-4,000 3,500
Cogitore Resources Inc.	Options	Brisson, Tony	5	12/09/2011	52		0	-350,000
Colabor Group Inc.	Common Shares	Groupe Colabor Inc.	1	14/09/2011	38	8.75	19,800	200
Colabor Group Inc. Columbus Gold Corp.	Common Shares Common Shares	Groupe Colabor Inc. Carrelton Asset Management	1 3	14/09/2011 30/04/2009	38 99	0.18	19,600	-200 62,400
Columbus Gold Corp.	Common Shares	Carrelton Asset Management	3	30/04/2009	90	0.18	2,500,000	62,400
Columbus Gold Corp.	Common Shares	Carrelton Asset Management	3	04/05/2009	90	0.18	2,550,000	50,000
Columbus Gold Corp.	Common Shares	Carrelton Asset Management	3	05/05/2009	90	0.18	2,650,000	100,000
Columbus Gold Corp.	Common Shares	Carrelton Asset Management	3	07/12/2010	10	0.5136		125,000
Columbus Gold Corp.	Common Shares	Carrelton Asset Management	3	07/12/2010	90	0.5136	2,775,000	125,000
Columbus Gold Corp.	Common Shares	Carrelton Asset Management	3	10/12/2010	90	0.58	2,975,000	200,000
Columbus Gold Corp.	Common Shares	Carrelton Asset Management	3	24/06/2011	10	0.7412		25,000
Columbus Gold Corp.	Common Shares	Carrelton Asset Management	3	24/06/2011	10	0.7412		25,000
Columbus Gold Corp.	Common Shares	Carrelton Asset Management	3	24/06/2011	99	0.7412	3,000,000	25,000
Columbus Gold Corp.	Common Shares	Carrelton Asset Management	3	27/06/2011	10	0.77		36,000
Columbus Gold Corp.	Common Shares	Carrelton Asset Management	3	27/06/2011	10	0.77		36,000
Columbus Gold Corp.	Common Shares	Carrelton Asset Management	3	27/06/2011	99	0.77	3,036,000	36,000
Columbus Gold Corp.	Common Shares	Carrelton Asset Management	3	27/06/2011	10	0.77		14,000
Columbus Gold Corp.	Common Shares	Carrelton Asset Management	3	21/05/2010	99	0.2	550,000	550,000
Columbus Gold Corp.	Common Shares	Carrelton Asset Management	3	21/12/2010	99	0.6098	700,000	150,000
Columbus Gold Corp.	Common Shares	Carrelton Asset Management	3	28/02/2011	99	0.3	1,250,000	550,000
Columbus Gold Corp.	Common Shares	Carrelton Asset	3	27/06/2011	10	0.77		14,000

Calumbus Gold Carp.         Cammon Shares         Caraction Asset         3         2708/2011         90         0.77         1,264,000           Columbus Gold Carp.         Common Shares         Caraction Asset         3         2802/2009         00            Columbus Gold Carp.         Common Shares         Caraction Asset         3         2802/2009         00         2,437,600           Calumbus Gold Carp.         Common Shares         Caraction Asset         3         304/04/2009         10         0.18           Columbus Gold Carp.         Common Shares         Caraction Asset         3         04/05/2009         10         0.18           Columbus Gold Carp.         Common Shares         Caraction Asset         3         04/05/2009         10         0.58           Columbus Gold Carp.         Common Shares         Caraction Asset         3         24/02/2009         00            Columbus Gold Carp.         Common Shares         Caraction Asset         3         24/02/2009         00             Columbus Gold Carp.         Common Shares         Caraction Asset         3         24/02/2001         10         0.5098           Columbus Gold Carp.         Common Shares         Caraction Asset         3 </th <th>T/O Unit Date/Month End Price Holdings</th> <th>Transaction Date</th> <th>Rel'n</th> <th>Insider Name</th> <th>Security</th> <th>Issuer Name</th>	T/O Unit Date/Month End Price Holdings	Transaction Date	Rel'n	Insider Name	Security	Issuer Name
Calumbus Gold Corp.         Common Shares         Caretion Asset Calumbus Gold Corp.         Common Shares         Caretion Asset Caretion Asset         3         28/02/2009         00           Calumbus Gold Corp.         Common Shares         Caretion Asset         3         26/02/2009         00         2.437,600           Calumbus Gold Corp.         Common Shares         Caretion Asset         3         26/02/2009         10         0.18           Calumbus Gold Corp.         Common Shares         Caretion Asset         3         04/05/2001         10         0.18           Calumbus Gold Corp.         Common Shares         Caretion Asset         3         07/12/2010         10         0.5136           Calumbus Gold Corp.         Common Shares         Caretion Asset         3         26/02/2009         00            Calumbus Gold Corp.         Common Shares         Caretion Asset         3         26/02/2009         00            Calumbus Gold Corp.         Common Shares         Caretion Asset         3         26/02/2009         00            Calumbus Gold Corp.         Common Shares         Caretion Asset         3         26/02/2009         00            Calumbus Gold Corp.         Common Shares         Caretion Asset </td <td>•</td> <td></td> <td>3</td> <td></td> <td>Common Shares</td> <td>Columbus Gold Corp.</td>	•		3		Common Shares	Columbus Gold Corp.
Calumbus Gold Corp.         Common Shares         Carrelon Asset         3         28/02/2009         00         2,437,600           Columbus Gold Corp.         Common Shares         Carrelon Asset         3         30/04/2009         10         0.18           Columbus Gold Corp.         Common Shares         Carrelon Asset         3         0.0405/2009         10         0.18           Columbus Gold Corp.         Common Shares         Carrelon Asset         3         0.05/02/2009         10         0.18           Columbus Gold Corp.         Common Shares         Carrelon Asset         3         0.07/12/2010         10         0.55           Columbus Gold Corp.         Common Shares         Carrelon Asset         3         2.07/12/2010         10         0.58           Columbus Gold Corp.         Common Shares         Carrelon Asset         3         2.002/2010         0         -           Columbus Gold Corp.         Common Shares         Carrelon Asset         3         2.002/2010         0         0         0.50           Columbus Gold Corp.         Common Shares         Carrelon Asset         3         2.002/2010         0         1.775.000           Columbus Gold Corp.         Common Shares         Carrelon Asset         3         2.	00	26/02/2009	3	Carrelton Asset	Common Shares	Columbus Gold Corp.
Calumbus Gold Corp.         Common Shares         Carrelon Asset Management         3         26/07/2009         00         2.437,800           Columbus Gold Corp.         Common Shares         Carrelon Asset         3         00/07/2009         10         0.18           Columbus Gold Corp.         Common Shares         Carrelon Asset         3         00/07/2009         10         0.18           Columbus Gold Corp.         Common Shares         Carrelon Asset         3         01/12/2010         10         0.5136           Columbus Gold Corp.         Common Shares         Carrelon Asset         3         01/12/2010         10         0.5136           Columbus Gold Corp.         Common Shares         Carrelon Asset         3         28/02/2009         00	00	26/02/2009	3	Carrelton Asset	Common Shares	Columbus Gold Corp.
Calumbus Gold Corp.         Common Shares         Carrelon Asset         3         3004/32009         10         0.18           Calumbus Gold Corp.         Common Shares         Carrelon Asset         3         04/05/2009         10         0.18           Calumbus Gold Corp.         Common Shares         Carrelon Asset         3         21/05/2010         11         0.2           Calumbus Gold Corp.         Common Shares         Carrelon Asset         3         20/07/2010         10         0.5136           Calumbus Gold Corp.         Common Shares         Carrelon Asset         3         20/07/2010         10         0.509           Calumbus Gold Corp.         Common Shares         Carrelon Asset         3         20/07/2010         10         0.509           Calumbus Gold Corp.         Common Shares         Carrelon Asset         3         28/07/2010         10         0.6098           Calumbus Gold Corp.         Common Shares         Carrelon Asset         3         28/07/2010         10         0.5098           Calumbus Gold Corp.         Common Shares         Carrelon Asset         3         28/07/2010         10         550.000           Calumbus Gold Corp.         Warrants         Carrelon Asset         3         28/07/2010 <td< td=""><td>00 2,437,600</td><td>26/02/2009</td><td>3</td><td>Carrelton Asset</td><td>Common Shares</td><td>Columbus Gold Corp.</td></td<>	00 2,437,600	26/02/2009	3	Carrelton Asset	Common Shares	Columbus Gold Corp.
Calumbus Gold Corp.         Common Shares         Carrelion Asset         3         04/05/2009         10         0.18           Columbus Gold Corp.         Common Shares         Carrelion Asset         3         05/05/2019         10         0.18           Columbus Gold Corp.         Common Shares         Carrelion Asset         3         21/05/2010         10         0.5136           Columbus Gold Corp.         Common Shares         Carrelion Asset         3         20/07/12/2010         10         0.58           Columbus Gold Corp.         Common Shares         Carrelion Asset         3         28/02/2019         00	10 0.18	30/04/2009	3	Carrelton Asset	Common Shares	Columbus Gold Corp.
Management         Sevent of Common Shares         Carrelton Asset         3         2105210         11         0.2538           Columbus Gold Corp.         Common Shares         Carrelton Asset         3         07122010         10         0.538           Columbus Gold Corp.         Common Shares         Carrelton Asset         3         26/02/2009         00           Columbus Gold Corp.         Common Shares         Carrelton Asset         3         28/02/2009         00           Columbus Gold Corp.         Common Shares         Carrelton Asset         3         28/02/2009         00           Columbus Gold Corp.         Common Shares         Carrelton Asset         3         28/02/2019         65         1,775.000           Columbus Gold Corp.         Warrants         Carrelton Asset         3         28/07/2010         55         25,000           Columbus Gold Corp.         Warrants         Carrelton Asset         3         28/07/2010         50         25,000           Columbus Gold Corp.         Warrants         Carrelton Asset         3         28/02/2011         54         26/00           Columbus Gold Corp.         Warrants         Carrelton Asset         3         28/02/2011         51         24/37,600           Colum	10 0.18	04/05/2009	3	Carrelton Asset	Common Shares	Columbus Gold Corp.
Maragement         3         07/12/2010         10         0.5136           Columbus Gold Corp.         Common Shares         Garrellon Asset         3         10/12/2010         10         0.58           Columbus Gold Corp.         Common Shares         Garrellon Asset         3         24/02/2009         00           Columbus Gold Corp.         Common Shares         Carrellon Asset         3         24/02/2009         00           Columbus Gold Corp.         Common Shares         Carrellon Asset         3         28/02/2011         54         0.3           Columbus Gold Corp.         Common Shares         Carrellon Asset         3         28/02/2011         54         0.3           Columbus Gold Corp.         Warrants         Carrellon Asset         3         28/02/2010         55         25,000           Columbus Gold Corp.         Warrants         Carrellon Asset         3         28/02/2011         99         0           Columbus Gold Corp.         Warrants         Carrellon Asset         3         28/02/2011         99         0           Columbus Gold Corp.         Warrants         Carrellon Asset         3         24/05/2010         91         2,437,600           Columbus Gold Corp.         Warrants         Carrel	10 0.18	05/05/2009	3		Common Shares	Columbus Gold Corp.
Maragement         Selection         <	11 0.2	21/05/2010	3		Common Shares	Columbus Gold Corp.
Maragement         Self02/2009         00           Columbus Gold Corp.         Common Shares         Carretton Asset         3         26/02/2009         00           Columbus Gold Corp.         Common Shares         Carretton Asset         3         21/12/2010         10         0.6098           Columbus Gold Corp.         Common Shares         Carretton Asset         3         28/02/2011         54         0.3           Columbus Gold Corp.         Warants         Carretton Asset         3         19/09/2009         55         1,775,000           Columbus Gold Corp.         Warants         Carretton Asset         3         28/07/2010         55         25,000           Columbus Gold Corp.         Warants         Carretton Asset         3         21/05/2010         9         550,000           Columbus Gold Corp.         Warants         Carretton Asset         3         21/05/2010         9         0           Columbus Gold Corp.         Warants         Carretton Asset         3         28/02/2011         54         .           Columbus Gold Corp.         Warants         Carretton Asset         3         28/02/2009         00         .           Columbus Gold Corp.         Warants         Carretton Asset         3	10 0.5136	07/12/2010	3		Common Shares	Columbus Gold Corp.
Management         Self02/2009         00           Columbus Gold Corp.         Common Shares         Carretton Asset         3         24/02/2019         10         0.6998           Columbus Gold Corp.         Common Shares         Carretton Asset         3         28/02/2011         54         0.3           Columbus Gold Corp.         Warants         Carretton Asset         3         19/09/2009         65         1,775,000           Columbus Gold Corp.         Warants         Carretton Asset         3         28/07/2010         65         25,000           Columbus Gold Corp.         Warants         Carretton Asset         3         28/07/2010         99         550,000           Columbus Gold Corp.         Warants         Carretton Asset         3         28/02/2011         99         0           Columbus Gold Corp.         Warants         Carretton Asset         3         28/02/2011         11         -           Columbus Gold Corp.         Warants         Carretton Asset         3         28/02/2010         00         2,437,600           Columbus Gold Corp.         Warants         Garantis, Peter Lawrence         4         26/02/2009         00         2,437,600           Columbus Gold Corp.         Common Shares	10 0.58	10/12/2010	3		Common Shares	Columbus Gold Corp.
Management21/12/2010100.6098Columbus Gold Corp.Common SharesCarrelton Asset328/02/2011540.3Columbus Gold Corp.WarrantsCarrelton Asset319/09/2009551.775.000Columbus Gold Corp.WarrantsCarrelton Asset328/07/20105525.000Columbus Gold Corp.WarrantsCarrelton Asset328/07/2010995550.000Columbus Gold Corp.WarrantsCarrelton Asset328/02/201199550.000Columbus Gold Corp.WarrantsCarrelton Asset328/02/201199550.000Columbus Gold Corp.WarrantsCarrelton Asset328/02/201199550.000Columbus Gold Corp.WarrantsCarrelton Asset328/02/2011990Columbus Gold Corp.WarrantsCarrelton Asset328/02/20115454Columbus Gold Corp.Common SharesGianulis, Peter Lawrence428/02/2010111014Columbus Gold Corp.Common SharesGianulis, Peter Lawrence428/02/2010100.18Columbus Gold Corp.Common SharesGianulis, Peter Lawrence428/02/2010100.18Columbus Gold Corp.Common SharesGianulis, Peter Lawrence428/02/2010100.18Columbus Gold Corp.Common SharesGianulis, Peter Lawrence428/02/2011100.77Columbus Gold Co	00	26/02/2009	3		Common Shares	Columbus Gold Corp.
KanagementSevent of Asset328/02/2011540.3Columbus Gold Corp.WarrantsCarrelton Asset319/09/2009551,775,000Columbus Gold Corp.WarrantsCarrelton Asset328/07/20105525,000Columbus Gold Corp.WarrantsCarrelton Asset326/02/200900Columbus Gold Corp.WarrantsCarrelton Asset321/05/201099550,000Columbus Gold Corp.WarrantsCarrelton Asset321/05/201099550,000Columbus Gold Corp.WarrantsCarrelton Asset321/05/20101111Columbus Gold Corp.WarrantsCarrelton Asset328/02/20115454Columbus Gold Corp.WarrantsCarrelton Asset328/02/20115454Columbus Gold Corp.WarrantsCarrelton Asset328/02/20115454Columbus Gold Corp.Common SharesGianulis, Peter Lawrence428/02/2009002,437,600Columbus Gold Corp.Common SharesGianulis, Peter Lawrence428/02/2009100.18Columbus Gold Corp.Common SharesGianulis, Peter Lawrence426/02/2009100.18Columbus Gold Corp.Common SharesGianulis, Peter Lawrence426/02/2009100.18Columbus Gold Corp.Common SharesGianulis, Peter Lawrence426/02/2009100.18Columbus Gold Corp.<	00	26/02/2009	3		Common Shares	Columbus Gold Corp.
WarantsCarrelton Asset319/09/2009551,775,000Columbus Gold Corp.WarantsCarrelton Asset328/07/20105525,000Columbus Gold Corp.WarantsCarrelton Asset326/02/201099550,000Columbus Gold Corp.WarantsCarrelton Asset321/05/201099550,000Columbus Gold Corp.WarantsCarrelton Asset328/02/2011990Columbus Gold Corp.WarantsCarrelton Asset328/02/20111154Columbus Gold Corp.WarantsCarrelton Asset328/02/2010111	10 0.6098	21/12/2010	3		Common Shares	Columbus Gold Corp.
Management328/07/20105525,000Columbus Gold Corp.WarrantsCarrelton Asset326/02/200900Columbus Gold Corp.WarrantsCarrelton Asset321/05/201099550,000Columbus Gold Corp.WarrantsCarrelton Asset321/05/201099550,000Columbus Gold Corp.WarrantsCarrelton Asset321/05/2010990Columbus Gold Corp.WarrantsCarrelton Asset321/05/201011Columbus Gold Corp.WarrantsCarrelton Asset321/05/201011Columbus Gold Corp.WarrantsCarrelton Asset328/02/201154Columbus Gold Corp.Common SharesGianulis, Peter Lawrence426/02/2009002.437,600Columbus Gold Corp.Common SharesGianulis, Peter Lawrence426/02/2009100.18Columbus Gold Corp.Common SharesGianulis, Peter Lawrence426/02/2009100.18Columbus Gold Corp.Common SharesGianulis, Peter Lawrence424/06/2011100.77Columbus Gold Corp.Common SharesGianulis,	54 0.3	28/02/2011	3		Common Shares	Columbus Gold Corp.
ManagementScarrelton Asset326/02/200900Columbus Gold Corp.WarrantsCarrelton Asset321/05/201099550,000Columbus Gold Corp.WarrantsCarrelton Asset321/05/201099550,000Columbus Gold Corp.WarrantsCarrelton Asset321/05/20101111Columbus Gold Corp.WarrantsCarrelton Asset321/05/201011Columbus Gold Corp.WarrantsCarrelton Asset328/02/201154Columbus Gold Corp.Common SharesGianulis, Peter Lawrence426/02/2009002,437,600Columbus Gold Corp.Common SharesGianulis, Peter Lawrence423/03/2009002,437,600Columbus Gold Corp.Common SharesGianulis, Peter Lawrence423/03/2009002,437,600Columbus Gold Corp.Common SharesGianulis, Peter Lawrence420/05/2009100.18Columbus Gold Corp.Common SharesGianulis, Peter Lawrence420/05/2009100.18Columbus Gold Corp.Common SharesGianulis, Peter Lawrence420/02/2011100.77Columbus Gold Corp.Common SharesGianulis, Peter Lawrence420/02/2011100.77Columbus Gold Corp.Common SharesGianulis, Peter Lawrence420/02/2019990.182,437,600Columbus Gold Corp.Common SharesGianulis, Peter Lawrence420/02/2011 <td< td=""><td>55 1,775,000</td><td>19/09/2009</td><td>3</td><td></td><td>Warrants</td><td>Columbus Gold Corp.</td></td<>	55 1,775,000	19/09/2009	3		Warrants	Columbus Gold Corp.
KanagementColumbus Gold Corp.WarantsCarrelton Asset Management321/05/201099550,000Columbus Gold Corp.WarantsCarrelton Asset Management321/05/201011Columbus Gold Corp.WarantsCarrelton Asset Management321/05/201011Columbus Gold Corp.WarantsCarrelton Asset Management328/02/201154Columbus Gold Corp.Common SharesGianulis, Peter Lawrence426/02/2009002,437,600Columbus Gold Corp.Common SharesGianulis, Peter Lawrence423/03/2009002,437,600Columbus Gold Corp.Common SharesGianulis, Peter Lawrence423/03/2009100.18Columbus Gold Corp.Common SharesGianulis, Peter Lawrence424/06/2009100.18Columbus Gold Corp.Common SharesGianulis, Peter Lawrence424/06/2011100.77Columbus Gold Corp.Common SharesGianulis, Peter Lawrence426/02/2009002,437,600Columbus Gold Corp.Common SharesGianulis, Peter Lawrence426/02/2009 <td< td=""><td>55 25,000</td><td>28/07/2010</td><td>3</td><td></td><td>Warrants</td><td>Columbus Gold Corp.</td></td<>	55 25,000	28/07/2010	3		Warrants	Columbus Gold Corp.
Columbus Gold Corp.WarrantsCarrelton Asset Management328/02/2011990Columbus Gold Corp.WarrantsCarrelton Asset Management321/05/20101111Columbus Gold Corp.WarrantsCarrelton Asset Management328/02/20115454Columbus Gold Corp.Common SharesGianulis, Peter Lawrence426/02/2009002,437,600Columbus Gold Corp.Common SharesGianulis, Peter Lawrence423/03/2009002,437,600Columbus Gold Corp.Common SharesGianulis, Peter Lawrence423/03/200900100.18Columbus Gold Corp.Common SharesGianulis, Peter Lawrence405/05/2009100.18Columbus Gold Corp.Common SharesGianulis, Peter Lawrence424/06/2011100.77Columbus Gold Corp.Common SharesGianulis, Peter Lawrence427/06/2011100.77Columbus Gold Corp.Common SharesGianulis, Peter Lawrence427/06/2011100.77Columbus Gold Corp.Common SharesGianulis, Peter Lawrence420/06/2011100.77Columbus Gold Corp.Common SharesGianulis, Peter Lawrence420/06/2011100.77Columbus Gold Corp.Common SharesGianulis, Peter Lawrence420/06/2019990.182,550,000Columbus Gold Corp.Common SharesGianulis, Peter Lawrence420/06/2019 <t< td=""><td>00</td><td>26/02/2009</td><td>3</td><td></td><td>Warrants</td><td>Columbus Gold Corp.</td></t<>	00	26/02/2009	3		Warrants	Columbus Gold Corp.
Columbus Gold Corp.WarrantsManagement321/05/201011Columbus Gold Corp.WarrantsCarrelton Asset Management328/02/201154Columbus Gold Corp.Common SharesGianulis, Peter Lawrence426/02/200900Columbus Gold Corp.Common SharesGianulis, Peter Lawrence426/02/200900Columbus Gold Corp.Common SharesGianulis, Peter Lawrence423/03/200900Columbus Gold Corp.Common SharesGianulis, Peter Lawrence403/04/2009100.18Columbus Gold Corp.Common SharesGianulis, Peter Lawrence404/05/2009100.18Columbus Gold Corp.Common SharesGianulis, Peter Lawrence424/06/2011100.771Columbus Gold Corp.Common SharesGianulis, Peter Lawrence424/06/2011100.777Columbus Gold Corp.Common SharesGianulis, Peter Lawrence426/02/2009990.182.500,000Columbus Gold Corp.Common SharesGianulis, Peter Lawrence426/02/2009990.182.500,000Columbus Gold Corp.Common SharesGianulis, Peter Lawrence404/05/2009990.182.500,000Columbus Gold Corp.Common SharesGianulis, Peter Lawrence407/05/2010990.182.500,000Columbus Gold Corp.Common SharesGianulis, Peter Lawrence404/05/2009990.182.500,000 <td>99 550,000</td> <td>21/05/2010</td> <td>3</td> <td></td> <td>Warrants</td> <td>Columbus Gold Corp.</td>	99 550,000	21/05/2010	3		Warrants	Columbus Gold Corp.
Columbus Gold Corp.WarrantsCarretion Asset Management328/02/20195Columbus Gold Corp.Common SharesGianulis, Peter Lawrence426/02/2009002,437,600Columbus Gold Corp.Common SharesGianulis, Peter Lawrence423/03/20090000Columbus Gold Corp.Common SharesGianulis, Peter Lawrence430/04/2009100.18Columbus Gold Corp.Common SharesGianulis, Peter Lawrence405/05/2009100.18Columbus Gold Corp.Common SharesGianulis, Peter Lawrence427/06/2011100.7412Columbus Gold Corp.Common SharesGianulis, Peter Lawrence427/06/2011100.77Columbus Gold Corp.Common SharesGianulis, Peter Lawrence427/06/2011100.77Columbus Gold Corp.Common SharesGianulis, Peter Lawrence426/02/2009902,437,600Columbus Gold Corp.Common SharesGianulis, Peter Lawrence426/02/2009902,437,600Columbus Gold Corp.Common SharesGianulis, Peter Lawrence407/04/201990182,560,000Columbus Gold Corp.Common SharesGianulis, Peter Lawrence407/12/2010100.582,975,000Columbus Gold Corp.Common SharesGianulis, Peter Lawrence407/12/2010100.582,975,000Columbus Gold Corp.	99 0	28/02/2011	3		Warrants	Columbus Gold Corp.
ManagementColumbus Gold Corp.Common SharesGianulis, Peter Lawrence426/02/2009002,437,600Columbus Gold Corp.Common SharesGianulis, Peter Lawrence423/03/20090000Columbus Gold Corp.Common SharesGianulis, Peter Lawrence430/04/2009100.18Columbus Gold Corp.Common SharesGianulis, Peter Lawrence404/05/2009100.18Columbus Gold Corp.Common SharesGianulis, Peter Lawrence424/06/2011100.7412Columbus Gold Corp.Common SharesGianulis, Peter Lawrence426/02/2009002,437,600Columbus Gold Corp.Common SharesGianulis, Peter Lawrence426/02/2009002,437,600Columbus Gold Corp.Common SharesGianulis, Peter Lawrence426/02/2009002,437,600Columbus Gold Corp.Common SharesGianulis, Peter Lawrence430/04/2009990.182,550,000Columbus Gold Corp.Common SharesGianulis, Peter Lawrence430/04/2009990.182,650,000Columbus Gold Corp.Common SharesGianulis, Peter Lawrence40/12/2010100.5182,975,000Columbus Gold Corp.Common SharesGianulis, Peter Lawrence40/12/2010100.5182,975,000Columbus Gold Corp.Common SharesGianulis, Peter Lawrence410/12/2010100.582,975,000Columbu	11	21/05/2010	3		Warrants	Columbus Gold Corp.
Columbus Gold Corp.Common SharesGianulis, Peter Lawrence426/02/2009002,437,600Columbus Gold Corp.Common SharesGianulis, Peter Lawrence430/04/2009100.18Columbus Gold Corp.Common SharesGianulis, Peter Lawrence404/05/2009100.18Columbus Gold Corp.Common SharesGianulis, Peter Lawrence404/06/2011100.7412Columbus Gold Corp.Common SharesGianulis, Peter Lawrence427/06/2011100.77Columbus Gold Corp.Common SharesGianulis, Peter Lawrence426/02/2009902,437,600Columbus Gold Corp.Common SharesGianulis, Peter Lawrence426/02/2019002,437,600Columbus Gold Corp.Common SharesGianulis, Peter Lawrence426/02/2009990.182,500,000Columbus Gold Corp.Common SharesGianulis, Peter Lawrence405/05/2009990.182,550,000Columbus Gold Corp.Common SharesGianulis, Peter Lawrence401/12/2010100.51362,775,000Columbus Gold Corp.Common SharesGianulis, Peter Lawrence401/02/2019990.182,550,000Columbus Gold Corp.Common SharesGianulis, Peter Lawrence401/12/2010100.5362,775,000Columbus Gold Corp.Common SharesGianulis, Peter Lawrence421/05/2011990.74123,000,000Columbus Gold C				Management		
Columbus Gold Corp.         Common Shares         Gianulis, Peter Lawrence         4         23/03/2009         00           Columbus Gold Corp.         Common Shares         Gianulis, Peter Lawrence         4         30/04/2009         10         0.18           Columbus Gold Corp.         Common Shares         Gianulis, Peter Lawrence         4         04/05/2009         10         0.18           Columbus Gold Corp.         Common Shares         Gianulis, Peter Lawrence         4         24/06/2011         10         0.771           Columbus Gold Corp.         Common Shares         Gianulis, Peter Lawrence         4         27/06/2011         10         0.777           Columbus Gold Corp.         Common Shares         Gianulis, Peter Lawrence         4         26/02/2009         9         0.18         2,550,000           Columbus Gold Corp.         Common Shares         Gianulis, Peter Lawrence         4         04/05/2009         99         0.18         2,550,000           Columbus Gold Corp.         Common Shares         Gianulis, Peter Lawrence         4         07/07/2010         10         0.513 & 2,775,000           Columbus Gold Corp.         Common Shares         Gianulis, Peter Lawrence         4         20/06/2011         90         0.741 & 3,000,000           Co				,		
Columbus Gold Corp.Common SharesGianulis, Peter Lawrence430/04/2009100.18Columbus Gold Corp.Common SharesGianulis, Peter Lawrence404/05/2009100.18Columbus Gold Corp.Common SharesGianulis, Peter Lawrence405/05/2009100.18Columbus Gold Corp.Common SharesGianulis, Peter Lawrence427/06/2011100.7412Columbus Gold Corp.Common SharesGianulis, Peter Lawrence427/06/2011100.77Columbus Gold Corp.Common SharesGianulis, Peter Lawrence426/02/2009990.182,550,000Columbus Gold Corp.Common SharesGianulis, Peter Lawrence404/05/2009990.182,550,000Columbus Gold Corp.Common SharesGianulis, Peter Lawrence407/12/2010100.51362,775,000Columbus Gold Corp.Common SharesGianulis, Peter Lawrence401/02/2019990.182,550,000Columbus Gold Corp.Common SharesGianulis, Peter Lawrence401/12/2010100.51362,775,000Columbus Gold Corp.Common SharesGianulis, Peter Lawrence421/06/2011990.7123,036,000Columbus Gold Corp.Common SharesGianulis, Peter Lawrence421/06/2011990.72550,000Columbus Gold Corp.Common SharesGianulis, Peter Lawrence421/06/2011990.72550,000 <t< td=""><td></td><td></td><td></td><td></td><td></td><td></td></t<>						
Columbus Gold Corp.Common SharesGianulis, Peter Lawrence405/05/2009100.18Columbus Gold Corp.Common SharesGianulis, Peter Lawrence424/06/2011100.7412Columbus Gold Corp.Common SharesGianulis, Peter Lawrence427/06/2011100.77Columbus Gold Corp.Common SharesGianulis, Peter Lawrence426/02/2009002,437,600Columbus Gold Corp.Common SharesGianulis, Peter Lawrence430/04/2009990.182,550,000Columbus Gold Corp.Common SharesGianulis, Peter Lawrence405/05/2009990.182,650,000Columbus Gold Corp.Common SharesGianulis, Peter Lawrence405/05/2009990.182,650,000Columbus Gold Corp.Common SharesGianulis, Peter Lawrence407/12/2010100.5132,775,000Columbus Gold Corp.Common SharesGianulis, Peter Lawrence424/06/2011990.743,036,000Columbus Gold Corp.Common SharesGianulis, Peter Lawrence424/06/2011990.743,036,000Columbus Gold Corp.Common SharesGianulis, Peter Lawrence424/06/2011990.743,036,000Columbus Gold Corp.Common SharesGianulis, Peter Lawrence424/06/2011990.773,036,000Columbus Gold Corp.Common SharesGianulis, Peter Lawrence424/06/2011990.2550						
Columbus Gold Corp.Common SharesGianulis, Peter Lawrence424/06/2011100.7412Columbus Gold Corp.Common SharesGianulis, Peter Lawrence427/06/2011100.77Columbus Gold Corp.Common SharesGianulis, Peter Lawrence426/02/2009002,437,600Columbus Gold Corp.Common SharesGianulis, Peter Lawrence430/04/2009990.182,500,000Columbus Gold Corp.Common SharesGianulis, Peter Lawrence405/05/2009990.182,650,000Columbus Gold Corp.Common SharesGianulis, Peter Lawrence405/05/2009990.182,650,000Columbus Gold Corp.Common SharesGianulis, Peter Lawrence407/12/2010100.51362,775,000Columbus Gold Corp.Common SharesGianulis, Peter Lawrence424/06/2011990.74123,000,000Columbus Gold Corp.Common SharesGianulis, Peter Lawrence426/02/200900Columbus Gold Corp.Common SharesGianulis, Peter Lawrence421/05/2010990.2550,000Columbus Gold Corp.Common SharesGianulis, Peter Lawrence426/02/200900Columbus Gold Corp.Common SharesGianulis, Peter Lawrence421/05/2010990.2550,000Columbus Gold Corp.Common SharesGianulis, Peter Lawrence421/05/20109002.430,000 </td <td>10 0.18</td> <td>04/05/2009</td> <td>4</td> <td>Gianulis, Peter Lawrence</td> <td>Common Shares</td> <td>Columbus Gold Corp.</td>	10 0.18	04/05/2009	4	Gianulis, Peter Lawrence	Common Shares	Columbus Gold Corp.
Columbus Gold Corp.Common SharesGianulis, Peter Lawrence424/06/2011100.7412Columbus Gold Corp.Common SharesGianulis, Peter Lawrence427/06/2011100.77Columbus Gold Corp.Common SharesGianulis, Peter Lawrence426/02/2009002,437,600Columbus Gold Corp.Common SharesGianulis, Peter Lawrence430/04/2009990.182,500,000Columbus Gold Corp.Common SharesGianulis, Peter Lawrence405/05/2009990.182,650,000Columbus Gold Corp.Common SharesGianulis, Peter Lawrence405/05/2009990.182,650,000Columbus Gold Corp.Common SharesGianulis, Peter Lawrence407/12/2010100.5382,975,000Columbus Gold Corp.Common SharesGianulis, Peter Lawrence424/06/2011990.74123,000,000Columbus Gold Corp.Common SharesGianulis, Peter Lawrence426/02/200900Columbus Gold Corp.Common SharesGianulis, Peter Lawrence426/02/200900Columbus Gold Corp.Common SharesGianulis, Peter Lawrence426/02/200900Columbus Gold Corp.Common SharesGianulis, Peter Lawrence426/02/200900 </td <td></td> <td></td> <td>4</td> <td>,</td> <td></td> <td></td>			4	,		
Columbus Gold Corp.Common SharesGianulis, Peter Lawrence427/06/2011100.77Columbus Gold Corp.Common SharesGianulis, Peter Lawrence426/02/2009002,437,600Columbus Gold Corp.Common SharesGianulis, Peter Lawrence426/02/2009990.182,500,000Columbus Gold Corp.Common SharesGianulis, Peter Lawrence404/05/2009990.182,550,000Columbus Gold Corp.Common SharesGianulis, Peter Lawrence407/12/2010100.5132,757,000Columbus Gold Corp.Common SharesGianulis, Peter Lawrence407/12/2010100.5682,975,000Columbus Gold Corp.Common SharesGianulis, Peter Lawrence427/06/2011990.74123,000,000Columbus Gold Corp.Common SharesGianulis, Peter Lawrence427/06/2011990.74123,000,000Columbus Gold Corp.Common SharesGianulis, Peter Lawrence421/05/2010990.2550,000Columbus Gold Corp.Common SharesGianulis, Peter Lawrence421/05/2010990.74123,000,000Columbus Gold Corp.Common SharesGianulis, Peter Lawrence421/05/2010990.2550,000Columbus Gold Corp.Common SharesGianulis, Peter Lawrence421/05/2010990.773,036,000Columbus Gold Corp.Common SharesGianulis, Peter Lawrence421/05/2010			4			
Columbus Gold Corp.Common SharesGianulis, Peter Lawrence427/06/2011100.77Columbus Gold Corp.Common SharesGianulis, Peter Lawrence426/02/2009002,437,600Columbus Gold Corp.Common SharesGianulis, Peter Lawrence430/04/2009990.182,550,000Columbus Gold Corp.Common SharesGianulis, Peter Lawrence404/05/2009990.182,650,000Columbus Gold Corp.Common SharesGianulis, Peter Lawrence407/12/2010100.51362,775,000Columbus Gold Corp.Common SharesGianulis, Peter Lawrence410/12/2010100.582,975,000Columbus Gold Corp.Common SharesGianulis, Peter Lawrence424/06/2011990.74123,000,000Columbus Gold Corp.Common SharesGianulis, Peter Lawrence424/02/2009001012.550,000Columbus Gold Corp.Common SharesGianulis, Peter Lawrence424/02/2011990.74123,000,000Columbus Gold Corp.Common SharesGianulis, Peter Lawrence424/02/201090.2.550,000Columbus Gold Corp.Common SharesGianulis, Peter Lawrence424/02/2010990.2550,000Columbus Gold Corp.Common SharesGianulis, Peter Lawrence424/02/2010990.2550,000Columbus Gold Corp.Common SharesGianulis, Peter Lawrence424/02/2010<						
Columbus Gold Corp.Common SharesGianulis, Peter Lawrence426/02/2009002,437,600Columbus Gold Corp.Common SharesGianulis, Peter Lawrence430/04/2009990.182,500,000Columbus Gold Corp.Common SharesGianulis, Peter Lawrence404/05/2009990.182,650,000Columbus Gold Corp.Common SharesGianulis, Peter Lawrence405/05/2009990.182,650,000Columbus Gold Corp.Common SharesGianulis, Peter Lawrence401/12/2010100.51362,775,000Columbus Gold Corp.Common SharesGianulis, Peter Lawrence424/06/2011990.74123,000,000Columbus Gold Corp.Common SharesGianulis, Peter Lawrence424/06/2011990.773,036,000Columbus Gold Corp.Common SharesGianulis, Peter Lawrence426/02/200900ColumbusColumbus Gold Corp.Common SharesGianulis, Peter Lawrence421/05/2010990.2550,000Columbus Gold Corp.Common SharesGianulis, Peter Lawrence421/05/2010990.31,250,000Columbus Gold Corp.Common SharesGianulis, Peter Lawrence421/05/2010990.31,250,000Columbus Gold Corp.Common SharesGianulis, Peter Lawrence421/05/2011990.771,264,000Columbus Gold Corp.Common SharesGianulis, Peter Lawrence421/05/201						
Columbus Gold Corp.Common SharesGianulis, Peter Lawrence430/04/2009990.182,500,000Columbus Gold Corp.Common SharesGianulis, Peter Lawrence404/05/2009990.182,650,000Columbus Gold Corp.Common SharesGianulis, Peter Lawrence405/05/2009990.182,650,000Columbus Gold Corp.Common SharesGianulis, Peter Lawrence407/12/2010100.51362,775,000Columbus Gold Corp.Common SharesGianulis, Peter Lawrence424/06/2011990.74123,000,000Columbus Gold Corp.Common SharesGianulis, Peter Lawrence427/06/2011990.773,036,000Columbus Gold Corp.Common SharesGianulis, Peter Lawrence426/02/200900000.000Columbus Gold Corp.Common SharesGianulis, Peter Lawrence421/05/2010990.2550,000Columbus Gold Corp.Common SharesGianulis, Peter Lawrence421/05/2010100.6098700,000Columbus Gold Corp.Common SharesGianulis, Peter Lawrence4 <td></td> <td></td> <td></td> <td>,</td> <td></td> <td></td>				,		
Columbus Gold Corp.Common SharesGianulis, Peter Lawrence404/05/2009990.182,550,000Columbus Gold Corp.Common SharesGianulis, Peter Lawrence405/05/2009990.182,650,000Columbus Gold Corp.Common SharesGianulis, Peter Lawrence407/12/2010100.51362,775,000Columbus Gold Corp.Common SharesGianulis, Peter Lawrence410/12/2010100.582,975,000Columbus Gold Corp.Common SharesGianulis, Peter Lawrence424/06/2011990.74123,000,000Columbus Gold Corp.Common SharesGianulis, Peter Lawrence426/02/2009000.773,036,000Columbus Gold Corp.Common SharesGianulis, Peter Lawrence421/05/2010990.2550,000Columbus Gold Corp.Common SharesGianulis, Peter Lawrence421/05/2010990.2550,000Columbus Gold Corp.Common SharesGianulis, Peter Lawrence421/05/2010990.2550,000Columbus Gold Corp.Common SharesGianulis, Peter Lawrence421/05/2010100.6098700,000Columbus Gold Corp.Common SharesGianulis, Peter Lawrence421/05/2010110.2Columbus Gold Corp.Common SharesGianulis, Peter Lawrence421/05/2010110.2Columbus Gold Corp.Common SharesGianulis, Peter Lawrence421/05/201011 <td></td> <td></td> <td></td> <td>,</td> <td></td> <td></td>				,		
Columbus Gold Corp.Common SharesGianulis, Peter Lawrence405/05/2009990.182,650,000Columbus Gold Corp.Common SharesGianulis, Peter Lawrence407/12/2010100.51362,775,000Columbus Gold Corp.Common SharesGianulis, Peter Lawrence410/12/2010100.582,975,000Columbus Gold Corp.Common SharesGianulis, Peter Lawrence424/06/2011990.74123,000,000Columbus Gold Corp.Common SharesGianulis, Peter Lawrence426/02/20090000Columbus Gold Corp.Common SharesGianulis, Peter Lawrence421/05/2010990.2550,000Columbus Gold Corp.Common SharesGianulis, Peter Lawrence421/05/2010100.6098700,000Columbus Gold Corp.Common SharesGianulis, Peter Lawrence421/05/2010110.2Columbus Gold Corp.Common SharesGianulis, Peter Lawrence421/05/2010110.2Columbus Gold Corp.Common SharesGianulis, Peter Lawrence428/02/2011540.3 <tr<< td=""><td></td><td></td><td></td><td></td><td></td><td></td></tr<<>						
Columbus Gold Corp.Common SharesGianulis, Peter Lawrence407/12/2010100.51362,775,000Columbus Gold Corp.Common SharesGianulis, Peter Lawrence410/12/2010100.582,975,000Columbus Gold Corp.Common SharesGianulis, Peter Lawrence424/06/2011990.74123,000,000Columbus Gold Corp.Common SharesGianulis, Peter Lawrence427/06/2011990.773,036,000Columbus Gold Corp.Common SharesGianulis, Peter Lawrence421/05/2010990.2550,000Columbus Gold Corp.Common SharesGianulis, Peter Lawrence421/05/2010990.2550,000Columbus Gold Corp.Common SharesGianulis, Peter Lawrence421/05/2010100.6098700,000Columbus Gold Corp.Common SharesGianulis, Peter Lawrence421/05/2010100.6098700,000Columbus Gold Corp.Common SharesGianulis, Peter Lawrence421/05/2011990.771,264,000Columbus Gold Corp.Common SharesGianulis, Peter Lawrence421/05/2010110.2Columbus Gold Corp.Common SharesGianulis, Peter Lawrence428/02/2011540.3Columbus Gold Corp.Common SharesGianulis, Peter Lawrence428/02/2011540.3Columbus Gold Corp.Common SharesGianulis, Peter Lawrence428/02/200900200,000 <td></td> <td></td> <td></td> <td></td> <td></td> <td></td>						
Columbus Gold Corp.Common SharesGianulis, Peter Lawrence410/12/2010100.582,975,000Columbus Gold Corp.Common SharesGianulis, Peter Lawrence424/06/2011990.74123,000,000Columbus Gold Corp.Common SharesGianulis, Peter Lawrence427/06/2011990.773,036,000Columbus Gold Corp.Common SharesGianulis, Peter Lawrence426/02/20090000Columbus Gold Corp.Common SharesGianulis, Peter Lawrence421/05/2010990.2550,000Columbus Gold Corp.Common SharesGianulis, Peter Lawrence421/02/2011990.31,250,000Columbus Gold Corp.Common SharesGianulis, Peter Lawrence428/02/2011990.771,264,000Columbus Gold Corp.Common SharesGianulis, Peter Lawrence421/05/2010110.2Columbus Gold Corp.Common SharesGianulis, Peter Lawrence428/02/2011540.3Columbus Gold Corp.Common SharesGianulis, Peter Lawrence428/02/2011540.3Columbus Gold Corp.Common SharesGianulis, Peter Lawrence428/02/2011540.3Columbus Gold Corp.Common SharesGianulis, Peter Lawrence428/02/201900200,000Columbus Gold Corp.OptionsGianulis, Peter Lawrence428/02/200900200,000Columbus Gold Corp.OptionsG				,		
Columbus Gold Corp.Common SharesGianulis, Peter Lawrence424/06/2011990.74123,000,000Columbus Gold Corp.Common SharesGianulis, Peter Lawrence427/06/2011990.773,036,000Columbus Gold Corp.Common SharesGianulis, Peter Lawrence426/02/20090000Columbus Gold Corp.Common SharesGianulis, Peter Lawrence421/05/2010990.2550,000Columbus Gold Corp.Common SharesGianulis, Peter Lawrence421/12/2010100.6098700,000Columbus Gold Corp.Common SharesGianulis, Peter Lawrence428/02/2011990.31,250,000Columbus Gold Corp.Common SharesGianulis, Peter Lawrence421/05/2010110.2Columbus Gold Corp.Common SharesGianulis, Peter Lawrence428/02/2011540.3Columbus Gold Corp.OptionsGianulis, Peter Lawrence428/02/201900200,000Columbus Gold Corp.OptionsGianulis, Peter Lawrence426/02/200900200,000Columbus Gold Corp.WarrantsGianulis, Peter Lawrence<		07/12/2010				
Columbus Gold Corp.Common SharesGianulis, Peter Lawrence427/06/2011990.773,036,000Columbus Gold Corp.Common SharesGianulis, Peter Lawrence426/02/20090000Columbus Gold Corp.Common SharesGianulis, Peter Lawrence421/05/2010990.2550,000Columbus Gold Corp.Common SharesGianulis, Peter Lawrence421/12/2010100.6098700,000Columbus Gold Corp.Common SharesGianulis, Peter Lawrence428/02/2011990.31,250,000Columbus Gold Corp.Common SharesGianulis, Peter Lawrence421/05/2010110.2Columbus Gold Corp.Common SharesGianulis, Peter Lawrence428/02/2011540.3Columbus Gold Corp.Common SharesGianulis, Peter Lawrence428/02/2011540.3Columbus Gold Corp.Common SharesGianulis, Peter Lawrence428/02/2011540.3Columbus Gold Corp.Common SharesGianulis, Peter Lawrence426/02/200900200,000Columbus Gold Corp.OptionsGianulis, Peter Lawrence426/02/200900200,000Columbus Gold Corp.OptionsGianulis, Peter Lawrence426/02/200900200,000Columbus Gold Corp.WarrantsGianulis, Peter Lawrence426/02/2009002,125,000Columbus Gold Corp.WarrantsGianulis, Peter Lawrence4 <t< td=""><td></td><td></td><td></td><td>,</td><td>Common Shares</td><td></td></t<>				,	Common Shares	
Columbus Gold Corp.Common SharesGianulis, Peter Lawrence426/02/200900Columbus Gold Corp.Common SharesGianulis, Peter Lawrence421/05/2010990.2550,000Columbus Gold Corp.Common SharesGianulis, Peter Lawrence421/12/2010100.6098700,000Columbus Gold Corp.Common SharesGianulis, Peter Lawrence427/06/2011990.31,250,000Columbus Gold Corp.Common SharesGianulis, Peter Lawrence427/06/2011990.771,264,000Columbus Gold Corp.Common SharesGianulis, Peter Lawrence428/02/2011110.2Columbus Gold Corp.Common SharesGianulis, Peter Lawrence428/02/2011540.3Columbus Gold Corp.Common SharesGianulis, Peter Lawrence428/02/200900200,000Columbus Gold Corp.OptionsGianulis, Peter Lawrence428/02/200900200,000Columbus Gold Corp.OptionsGianulis, Peter Lawrence426/02/200900200,000Columbus Gold Corp.WarrantsGianulis, Peter Lawrence426/02/2009002,125,000Columbus Gold Corp.WarrantsGianulis, Peter Lawrence426/02/2009002,125,000Columbus Gold Corp.WarrantsGianulis, Peter Lawrence423/03/2009002,125,000Columbus Gold Corp.WarrantsGianulis, Peter Lawrence426/02/2	99 0.7412 3,000,000	24/06/2011	4	Gianulis, Peter Lawrence	Common Shares	Columbus Gold Corp.
Columbus Gold Corp.Common SharesGianulis, Peter Lawrence421/05/2010990.2550,000Columbus Gold Corp.Common SharesGianulis, Peter Lawrence421/12/2010100.6098700,000Columbus Gold Corp.Common SharesGianulis, Peter Lawrence428/02/2011990.31,250,000Columbus Gold Corp.Common SharesGianulis, Peter Lawrence427/06/2011990.771,264,000Columbus Gold Corp.Common SharesGianulis, Peter Lawrence421/05/2010110.2Columbus Gold Corp.Common SharesGianulis, Peter Lawrence426/02/200900200,000Columbus Gold Corp.OptionsGianulis, Peter Lawrence426/02/200900200,000Columbus Gold Corp.OptionsGianulis, Peter Lawrence426/02/200900200,000Columbus Gold Corp.OptionsGianulis, Peter Lawrence426/02/200900200,000Columbus Gold Corp.WarrantsGianulis, Peter Lawrence426/02/2009002,125,000Columbus Gold Corp.WarrantsGianulis, Peter Lawrence426/02/2009002,125,000Columbus Gold Corp.WarrantsGianulis, Peter Lawrence426/02/2009002,125,000Columbus Gold Corp.WarrantsGianulis, Peter Lawrence426/02/2009002,125,000Columbus Gold Corp.WarrantsGianulis, Peter Lawrence4	99 0.77 3,036,000	27/06/2011	4	Gianulis, Peter Lawrence	Common Shares	Columbus Gold Corp.
Columbus Gold Corp.Common SharesGianulis, Peter Lawrence421/12/2010100.6098700,000Columbus Gold Corp.Common SharesGianulis, Peter Lawrence428/02/2011990.31,250,000Columbus Gold Corp.Common SharesGianulis, Peter Lawrence427/06/2011990.771,264,000Columbus Gold Corp.Common SharesGianulis, Peter Lawrence421/05/2010110.2Columbus Gold Corp.Common SharesGianulis, Peter Lawrence426/02/200900200,000Columbus Gold Corp.OptionsGianulis, Peter Lawrence426/02/200900200,000Columbus Gold Corp.OptionsGianulis, Peter Lawrence426/02/200900200,000Columbus Gold Corp.OptionsGianulis, Peter Lawrence426/02/200900200,000Columbus Gold Corp.WarrantsGianulis, Peter Lawrence426/02/2009002,125,000Columbus Gold Corp.WarrantsGianulis, Peter Lawrence426/02/2009002,125,000Columbus Gold Corp.WarrantsGianulis, Peter Lawrence423/03/2009002,125,000Columbus Gold Corp.WarrantsGianulis, Peter Lawrence426/02/2009002,125,000Columbus Gold Corp.WarrantsGianulis, Peter Lawrence426/02/2009002,125,000Columbus Gold Corp.WarrantsGianulis, Peter Lawrence426/02/2009<	00	26/02/2009	4	Gianulis, Peter Lawrence	Common Shares	Columbus Gold Corp.
Columbus Gold Corp.Common SharesGianulis, Peter Lawrence421/12/2010100.6098700,000Columbus Gold Corp.Common SharesGianulis, Peter Lawrence428/02/2011990.31,250,000Columbus Gold Corp.Common SharesGianulis, Peter Lawrence427/06/2011990.771,264,000Columbus Gold Corp.Common SharesGianulis, Peter Lawrence421/05/2010110.2Columbus Gold Corp.Common SharesGianulis, Peter Lawrence428/02/2011540.3Columbus Gold Corp.OptionsGianulis, Peter Lawrence426/02/200900200,000Columbus Gold Corp.OptionsGianulis, Peter Lawrence426/02/200900200,000Columbus Gold Corp.OptionsGianulis, Peter Lawrence426/02/200900200,000Columbus Gold Corp.WarrantsGianulis, Peter Lawrence426/02/2009002,125,000Columbus Gold Corp.WarrantsGianulis, Peter Lawrence426/02/2009002,125,000Columbus Gold Corp.WarrantsGianulis, Peter Lawrence423/03/2009002,125,000Columbus Gold Corp.WarrantsGianulis, Peter Lawrence426/02/2009002,125,000Columbus Gold Corp.WarrantsGianulis, Peter Lawrence426/02/2009002,125,000Columbus Gold Corp.WarrantsGianulis, Peter Lawrence426/02/2009	99 0.2 550.000	21/05/2010	4	Gianulis. Peter Lawrence	Common Shares	Columbus Gold Corp.
Columbus Gold Corp.Common SharesGianulis, Peter Lawrence428/02/2011990.31,250,000Columbus Gold Corp.Common SharesGianulis, Peter Lawrence427/06/2011990.771,264,000Columbus Gold Corp.Common SharesGianulis, Peter Lawrence421/05/2010110.2Columbus Gold Corp.Common SharesGianulis, Peter Lawrence428/02/2011540.3Columbus Gold Corp.OptionsGianulis, Peter Lawrence426/02/200900200,000Columbus Gold Corp.OptionsGianulis, Peter Lawrence426/02/200900200,000Columbus Gold Corp.OptionsGianulis, Peter Lawrence426/02/200900200,000Columbus Gold Corp.WarrantsGianulis, Peter Lawrence426/02/2009002,125,000Columbus Gold Corp.WarrantsGianulis, Peter Lawrence426/02/2009002,125,000Columbus Gold Corp.WarrantsGianulis, Peter Lawrence423/03/2009002,125,000Columbus Gold Corp.WarrantsGianulis, Peter Lawrence426/02/2009002,125,000Columbus Gold Corp.WarrantsGianulis, Peter Lawrence426/02/2009002,125,000Columbus Gold Corp.WarrantsGianulis, Peter Lawrence426/02/2009002,125,000Columbus Gold Corp.WarrantsGianulis, Peter Lawrence426/02/2009002,1	10 0.6098 700.000	21/12/2010	4	Gianulis. Peter Lawrence	Common Shares	Columbus Gold Corp.
Columbus Gold Corp.Common SharesGianulis, Peter Lawrence427/06/2011990.771,264,000Columbus Gold Corp.Common SharesGianulis, Peter Lawrence421/05/2010110.2Columbus Gold Corp.Common SharesGianulis, Peter Lawrence428/02/2011540.3Columbus Gold Corp.OptionsGianulis, Peter Lawrence426/02/200900200,000Columbus Gold Corp.OptionsGianulis, Peter Lawrence426/02/200900200,000Columbus Gold Corp.WarrantsGianulis, Peter Lawrence426/02/2009002,125,000Columbus Gold Corp.WarrantsGianulis, Peter Lawrence426/02/2009002,125,000Columbus Gold Corp.WarrantsGianulis, Peter Lawrence423/03/2009002,125,000Columbus Gold Corp.WarrantsGianulis, Peter Lawrence426/02/2009002,125,000Columbus Gold Corp.WarrantsGianulis, Peter Lawrence426/02/2009002,125,000 <td></td> <td></td> <td></td> <td></td> <td></td> <td></td>						
Columbus Gold Corp.Common SharesGianulis, Peter Lawrence421/05/2010110.2Columbus Gold Corp.Common SharesGianulis, Peter Lawrence428/02/2011540.3Columbus Gold Corp.OptionsGianulis, Peter Lawrence426/02/200900200,000Columbus Gold Corp.OptionsGianulis, Peter Lawrence426/02/200900200,000Columbus Gold Corp.OptionsGianulis, Peter Lawrence426/02/200900200,000Columbus Gold Corp.WarrantsGianulis, Peter Lawrence426/02/2009002,125,000Columbus Gold Corp.WarrantsGianulis, Peter Lawrence423/03/2009002,125,000Columbus Gold Corp.WarrantsGianulis, Peter Lawrence423/02/2009002,125,000Columbus Gold Corp.WarrantsGianulis, Peter Lawrence426/02/2009002,125,000Columbus Gold Corp.WarrantsGianulis, Peter Lawrence426/02/2009002,125,000Columbus Gold Corp.WarrantsGianulis, Peter Lawrence426/02/2009002,125,000				,		
Columbus Gold Corp.Common SharesGianulis, Peter Lawrence428/02/2011540.3Columbus Gold Corp.OptionsGianulis, Peter Lawrence426/02/200900200,000Columbus Gold Corp.OptionsGianulis, Peter Lawrence423/03/200900200,000Columbus Gold Corp.WarrantsGianulis, Peter Lawrence426/02/2009002,125,000Columbus Gold Corp.WarrantsGianulis, Peter Lawrence426/02/2009002,125,000Columbus Gold Corp.WarrantsGianulis, Peter Lawrence423/03/2009002,125,000Columbus Gold Corp.WarrantsGianulis, Peter Lawrence426/02/2009002,125,000Columbus Gold Corp.WarrantsGianulis, Peter Lawrence426/02/2009002,125,000Columbus Gold Corp.WarrantsGianulis, Peter Lawrence426/02/2009002,125,000						
Columbus Gold Corp.OptionsGianulis, Peter Lawrence426/02/200900200,000Columbus Gold Corp.OptionsGianulis, Peter Lawrence423/03/20090000Columbus Gold Corp.WarrantsGianulis, Peter Lawrence426/02/20090000Columbus Gold Corp.WarrantsGianulis, Peter Lawrence426/02/2009002,125,000Columbus Gold Corp.WarrantsGianulis, Peter Lawrence423/03/2009002,125,000Columbus Gold Corp.WarrantsGianulis, Peter Lawrence426/02/2009002,125,000Columbus Gold Corp.WarrantsGianulis, Peter Lawrence426/02/2009002,125,000						
Columbus Gold Corp.OptionsGianulis, Peter Lawrence423/03/200900Columbus Gold Corp.WarrantsGianulis, Peter Lawrence426/02/200900Columbus Gold Corp.WarrantsGianulis, Peter Lawrence426/02/200900Columbus Gold Corp.WarrantsGianulis, Peter Lawrence426/02/200900Columbus Gold Corp.WarrantsGianulis, Peter Lawrence423/03/200900Columbus Gold Corp.WarrantsGianulis, Peter Lawrence426/02/200900Columbus Gold Corp.WarrantsGianulis, Peter Lawrence426/02/200900						
Columbus Gold Corp.WarrantsGianulis, Peter Lawrence426/02/200900Columbus Gold Corp.WarrantsGianulis, Peter Lawrence426/02/2009002,125,000Columbus Gold Corp.WarrantsGianulis, Peter Lawrence423/03/2009002,125,000Columbus Gold Corp.WarrantsGianulis, Peter Lawrence423/03/2009002,125,000Columbus Gold Corp.WarrantsGianulis, Peter Lawrence426/02/2009002,125,000					•	
Columbus Gold Corp.WarrantsGianulis, Peter Lawrence426/02/2009002,125,000Columbus Gold Corp.WarrantsGianulis, Peter Lawrence423/03/20090000Columbus Gold Corp.WarrantsGianulis, Peter Lawrence426/02/2009002,125,000					•	
Columbus Gold Corp.WarrantsGianulis, Peter Lawrence423/03/200900Columbus Gold Corp.WarrantsGianulis, Peter Lawrence426/02/2009002,125,000	00	26/02/2009		Gianulis, Peter Lawrence	Warrants	Columbus Gold Corp.
Columbus Gold Corp. Warrants Gianulis, Peter Lawrence 4 26/02/2009 00 2,125,000	00 2,125,000	26/02/2009	4	Gianulis, Peter Lawrence	Warrants	Columbus Gold Corp.
Columbus Gold Corp. Warrants Gianulis, Peter Lawrence 4 26/02/2009 00 2,125,000	00	23/03/2009	4	Gianulis, Peter Lawrence	Warrants	Columbus Gold Corp.
	55 1,775,000	19/09/2009	4	Gianulis, Peter Lawrence	Warrants	Columbus Gold Corp.
Columbus Gold Corp. Warrants Gianulis, Peter Lawrence 4 28/07/2010 55 25,000						

Issuer Name	Security	Insider Name	Rel'n	Transaction Date	T/O	Unit Price	Date/Month End Holdings	Acquired/ Disposed
Columbus Gold Corp.	Warrants	Gianulis, Peter Lawrence	4	26/02/2009	00			
Columbus Gold Corp.	Warrants	Gianulis, Peter Lawrence	4	21/05/2010	99		550,000	550,000
Columbus Gold Corp.	Warrants	Gianulis, Peter Lawrence	4	28/02/2011	99		0	-550,000
Columbus Gold Corp.	Warrants	Gianulis, Peter Lawrence	4	21/05/2010	11			550,000
Columbus Gold Corp.	Warrants	Gianulis, Peter Lawrence	4	28/02/2011	54	0.3		-550,000
Columbus Gold Corp. Columbus Silver Corporation	Warrants	Gianulis, Peter Lawrence Carrelton Asset	4 7	28/02/2011 28/08/2009	54 99	0.1	650 500	-550,000
Columbus Silver Corporation	Common Shares	Management	/	20/00/2009	99	0.1	659,500	659,500
Columbus Silver Corporation	Common Shares	Carrelton Asset Management	7	03/05/2010	99	0.1417	709,500	50,000
Columbus Silver Corporation	Common Shares	Carrelton Asset Management	7	27/09/2010	10			379,100
Columbus Silver Corporation	Common Shares	Carrelton Asset Management	7	27/09/2010	99		1,088,600	379,100
Columbus Silver Corporation	Common Shares	Carrelton Asset Management	7	30/09/2010	99		1,448,600	360,000
Columbus Silver Corporation	Common Shares	Carrelton Asset Management	7	04/10/2010	99		1,538,600	90,000
Columbus Silver Corporation	Common Shares	Carrelton Asset Management	7	15/11/2010	11	0.1		750,000
Columbus Silver Corporation	Common Shares	Carrelton Asset Management	7	15/11/2010	99	0.1	2,288,600	750,000
Columbus Silver Corporation	Common Shares	Carrelton Asset Management	7	04/10/2010	99			10,000
Columbus Silver Corporation	Common Shares	Carrelton Asset Management	7	26/02/2009	00			
Columbus Silver Corporation	Common Shares	Carrelton Asset Management	7	27/09/2010	99		120,900	120,900
Columbus Silver Corporation	Common Shares	Carrelton Asset Management	7	30/09/2010	99		160,900	40,000
Columbus Silver Corporation	Common Shares	Carrelton Asset Management	7	04/10/2010	99		170,900	10,000
Columbus Silver Corporation	Common Shares	Carrelton Asset Management	7	04/10/2010	99			90,000
Columbus Silver Corporation		Carrelton Asset Management	7	15/11/2010	11	0.1		150,000
Columbus Silver Corporation		Carrelton Asset Management	7	15/11/2010	99	0.1	320,900	150,000
Columbus Silver Corporation		Carrelton Asset Management	7	26/02/2009	00			
Columbus Silver Corporation		Carrelton Asset Management	7	26/02/2009	00			050 500
Columbus Silver Corporation		Carrelton Asset Management	7	28/08/2009	11	0.1		659,500
Columbus Silver Corporation		Carrelton Asset Management	7	30/04/2010	10	0.1417		50,000
Columbus Silver Corporation		Carrelton Asset Management	7	27/09/2010	10			500,000
Columbus Silver Corporation		Carrelton Asset Management	7	29/09/2010	10			300,000
Columbus Silver Corporation		Carrelton Asset Management	7	30/09/2010	10	0.4		100,000
Columbus Silver Corporation		Carrelton Asset Management Carrelton Asset	7 7	15/11/2010 26/02/2009	11 00	0.1		750,000
Columbus Silver Corporation		Management Carrelton Asset	7	26/02/2009	00			
		Management Carrelton Asset	7		10			100,000
Columbus Silver Corporation		Management Carrelton Asset	7	04/10/2010	10	0.1		150,000
		Management Carrelton Asset				0.1	650 500	
Columbus Silver Corporation		Management Carrelton Asset	7 7	28/08/2009 22/08/2011	99 55		659,500 0	659,500 -659,500
Columbus Silver Corporation		Management Carrelton Asset	7	26/02/2009	00		U	-009,000
Columbus Silver Corporation		Management Carrelton Asset	7	26/02/2009	00			
Columbus Silver Corporation		Management Carrelton Asset	7	28/02/2009	11			659,000
	wandito	Management	ľ	20/00/2009	( )			000,000

Issuer Name	Security	Insider Name	Rel'n	Transaction Date	T/O	Unit Price	Date/Month End Holdings	Acquired/ Disposed
COM DEV International Ltd.	Common Shares	Dyck, Paul Michael	4	13/09/2011	10	1.64	2,900	300
COM DEV International Ltd.	Common Shares	Dyck, Paul Michael	4	13/09/2011	10	1.67	3,900	1,000
COMPASS Income Fund COMPASS Income Fund COMPASS Income Fund Compass Petroleum Ltd. Compass Petroleum Ltd. Compass Petroleum Ltd. Compass Petroleum Ltd. Compass Petroleum Ltd. Compass Petroleum Ltd.	Trust Units Trust Units Options Options Options Options Options Options Options Options	COMPASS Income Fund COMPASS Income Fund COMPASS Income Fund Barnes, Graham Case, Gordon Kenneth Fader, Nicholas Paul Fiell, Bruce Mah, Yook L. Raeburn, Donald Thurston, Donald G	1 1 5 4 5 4 5 5 4	12/09/2011 13/09/2011 13/09/2011 13/09/2011 12/09/2011 13/09/2011 13/09/2011 13/09/2011 13/09/2011	38 38 50 50 50 50 50 50 50	11.55 11.48 11.7 1.45 1.45 1.45 1.45 1.45 1.45 1.45	29,798,063 29,799,263 29,799,663 545,000 300,000 120,000 195,000 850,000 625,000 195,000	$ \begin{array}{r} 1,900\\ 1,200\\ 400\\ 105,000\\ 60,000\\ 30,000\\ 45,000\\ 150,000\\ 125,000\\ 45,000\\ 125,000\\ 45,000\\ 125,000\\ 45,000\\ 125,000\\ 45,000\\ 125,000\\ 45,000\\ 12$
Compass Petroleum Ltd.	Options Common Shares	Whyte, Christopher Joseph Kosek, Theresa	4 5	13/09/2011 08/09/2011	50 57	1.45 7.82	225,000 2,958	45,000 230
Corporation Compton Petroleum	Rights	Kosek, Theresa	5	08/09/2011	57	1.02	2,250	-478
Corporation Compton Petroleum	Rights Automatic	Kosek, Theresa	5	28/02/2011	00			
Corporation Compton Petroleum	Rights Automatic	Kosek, Theresa	5	28/02/2011	00		2,728	
Corporation Compton Petroleum	Warrants Automatic	Kosek, Theresa	5	28/02/2011	00			
Corporation Compton Petroleum	Warrants Automatic	Kosek, Theresa	5	28/02/2011	00		5,456	
Corporation Computer Modelling Group Ltd.	Common Shares	Computer Modelling Group Ltd.	1	12/09/2011	10	13.45	33,400	1,000
Computer Modelling Group Ltd.	Common Shares	Kutney, Ronald David	5	13/09/2011	10	13.52	311,900	-500
Computer Modelling Group Ltd.	Common Shares	Kutney, Ronald David	5	13/09/2011	10	13.52	292,800	-19,100
Computer Modelling Group Ltd.	Common Shares	Kutney, Ronald David	5	13/09/2011	10	13.59	287,900	-4,900
Computer Modelling Group Ltd.	Common Shares	Kutney, Ronald David	5	13/09/2011	10	13.6	287,500	-400
Computer Modelling Group Ltd.	Common Shares	Kutney, Ronald David	5	13/09/2011	10	13.5	212,400	-75,100
Computer Modelling Group Ltd.	Common Shares	Kutney, Ronald David	5	13/09/2011	10	13.52	147,000	-25,000
Computer Modelling Group Ltd.	Common Shares	Kutney, Ronald David	5	13/09/2011	10	13.53	137,000	-10,000
Computer Modelling Group Ltd.	Common Shares	Kutney, Ronald David	5	13/09/2011	10	13.55	135,000	-2,000
Computer Modelling Group Ltd.	Common Shares	Kutney, Ronald David	5	13/09/2011	10	13.58	134,700	-300
Computer Modelling Group Ltd.	Common Shares	Kutney, Ronald David	5	13/09/2011	10	13.59	134,400	-300
Computer Modelling Group Ltd.	Common Shares	Kutney, Ronald David	5	13/09/2011	10	13.6	133,500	-900
Computer Modelling Group Ltd.	Common Shares	Kutney, Ronald David	5	13/09/2011	10	13.6	133,300	-200
Computer Modelling Group Ltd. Computer Modelling Group	Common Shares Common Shares	Kutney, Ronald David Kutney, Ronald David	5 5	13/09/2011 13/09/2011	10 10	13.61 13.61	133,100 132,400	-200 -700
Ltd. Computer Modelling Group	Common Shares	Kutney, Ronald David	5	13/09/2011	10	13.62	132,400	-200
Ltd. Computer Modelling Group	Common Shares	Kutney, Ronald David	5	13/09/2011	10	13.5	72,000	-60,200
Ltd. CONDOR RESOURCES	Common Shares	De Undurraga F., Francisco	4	09/09/2011	10	0.215	2,653,500	23,500
INC. CONDOR RESOURCES	Common Shares	De Undurraga F., Francisco	4	15/09/2011	10	0.255	2,743,500	90,000
INC. CONDOR RESOURCES	Common Shares	De Undurraga F., Francisco	4	15/09/2011	10	0.255	2,745,500	2,000
INC. Copper Mountain Mining	Common Shares	Cloke, Allan Thomas	4	14/09/2011	10	6	250,635	-100,800
Corporation Copper Reef Mining	Common Shares	Masson, Stephen Leo	3	12/09/2011	10	0.12	4,977,500	4,000
Corporation								

la succe Name	Co couritor	la sidan Nama	Della	Trene estiem	τ/0	l lucit	Dete/Manth Frid	A constitue of (
Issuer Name	Security	Insider Name	Rel'n	Transaction Date	T/O	Unit Price	Date/Month End Holdings	Acquired/ Disposed
Copper Reef Mining Corporation	Common Shares	Masson, Stephen Leo	3	13/09/2011	10	0.12	4,988,500	11,000
Copper Reef Mining Corporation	Common Shares	Masson, Stephen Leo	3	14/09/2011	10	0.13	4,998,500	10,000
CORAL GOLD RESOURCES LTD.	Common Shares	Wolfin, Louis	4, 5	09/09/2011	10	0.59	844,301	7,500
CORAL GOLD RESOURCES LTD.	Common Shares	Wolfin, Louis	4, 5	09/09/2011	10	0.6	846,801	2,500
Cott Corporation	Common Shares	Fowden, Jeremy Stephen Gary	5	08/09/2011	10	7.86	624,084	-30,499
Cott Corporation	Common Shares	Fowden, Jeremy Stephen Gary	5	14/09/2011	10	7.7	604,084	-20,000
Cott Corporation	Common Shares	Monahan, Gregory Rush	4	08/09/2011	10	7.86	42,750	-4,000
Cott Corporation	Common Shares	Rosenfeld, Eric Stuart	4	08/09/2011	10	7.83	779,801	-10,000
Cott Corporation	Common Shares	Rosenfeld, Eric Stuart	4	14/09/2011	10	7.67	729,801	-50,000
Cott Corporation	Common Shares	Rosenfeld, Eric Stuart	4	08/09/2011	10	7.83	197,419	-20,000
Cott Corporation	Common Shares	Rosenfeld, Eric Stuart	4	14/09/2011	10	7.67	97,419	-100,000
Covalon Technologies Ltd.	Options	Cordiano, Joseph	4	27/01/2010	50		260,000	210,000
Covalon Technologies Ltd.	Options	Cordiano, Joseph	4	13/06/2011	50		490,000	230,000
Creso Exploration Inc.	Common Shares	Lambert, Jean Guy	4	13/09/2011	16	0.15	250,000	170,000
Creso Exploration Inc.	Warrants	Lambert, Jean Guy	4	22/09/2010	00			
Creso Exploration Inc.	Warrants	Lambert, Jean Guy	4	13/09/2011	16	0.2	85,000	85,000
Creso Exploration Inc.	Common Shares	Tchakmakian, Vatché	5	01/06/2010	00			
Creso Exploration Inc.	Common Shares	Tchakmakian, Vatché	5	13/09/2011	16	0.15	170,000	170,000
Creso Exploration Inc.	Warrants	Tchakmakian, Vatché	5	01/06/2010	00			
Creso Exploration Inc.	Warrants	Tchakmakian, Vatché	5	13/09/2011	16	0.2	85,000	85,000
Curis Resources Ltd.	Common Shares	McPhie, Michael	4	13/09/2011	10	1.88	170,000	10,000
Cynapsus Therapeutics Inc.	Common Shares	Bryson, Nathan John	5	13/09/2011	10	0.035	150,000	50,000
Cynapsus Therapeutics Inc.	Common Shares	Giovinazzo, Anthony	5	13/09/2011	10	0.025	149,000	149,000
Cynapsus Therapeutics Inc.	Common Shares	Giovinazzo, Anthony	5	13/09/2011	10	0.03	708,000	559,000
Cynapsus Therapeutics Inc.	Common Shares	Giovinazzo, Anthony	5	14/09/2011	10	0.03	958,000	250,000
Cypress Development Corp.	Common Shares	Trimble, William	5	08/09/2011	10	0.04	510,000	-500,000
Dacha Strategic Metals Inc.	Common Shares	Faught, George D.	4	16/09/2011	10	0.78	250,000	50,000
DANIER LEATHER INC.	Subordinate Voting Shares	Hawken, Edwin F.	4	08/09/2011	10	10.75	14,300	-4,400
DANIER LEATHER INC.	Subordinate Voting Shares	Hawken, Edwin F.	4	09/09/2011	10	10.61	14,200	-100
DANIER LEATHER INC.	Subordinate Voting Shares	Hawken, Edwin F.	4	09/09/2011	10	10.6	13,700	-500
Debut Diamonds Inc	Common Shares	Ressources KWG inc.	3	12/01/2009	37			-19,262,400
Debut Diamonds Inc	Common Shares	Ressources KWG inc.	3	12/01/2009	37		28,895,400	-19,260,600
Dejour Energy Inc.	Common Shares	Brownstone Energy Inc.	3	11/05/2011	10	0.37		-184,931
Dejour Energy Inc.	Common Shares	Brownstone Energy Inc.	3	11/05/2011	10	0.37	10,000,000	-485,877
Dejour Energy Inc.	Common Shares	Inwentash, Sheldon	6	11/05/2011	10	0.37		-184,931
Dejour Energy Inc.	Common Shares	Inwentash, Sheldon	6	11/05/2011	10	0.37	10,000,000	-485,877
Dejour Enterprises Ltd.	Warrants	Inwentash, Sheldon	6	08/02/2011	36			500,000
Dejour Enterprises Ltd.	Warrants	Inwentash, Sheldon	6	08/02/2011	36		500,000	500,000
DELPHI ENERGY CORP.	Common Shares	Angelidis, Tony	4, 5	16/09/2011	30	2.42	674,661	2,280
DELPHI ENERGY CORP.	Common Shares	Batteke, Hugo	5	16/09/2011	30	2.42	117,529	1,995
DELPHI ENERGY CORP.	Common Shares	Galvin, Michael	5	16/09/2011	30	2.42	58,123	1,842
DELPHI ENERGY CORP.	Common Shares	Hume, Rod Allan	5	16/09/2011	30	2.42	90,596	2,035
DELPHI ENERGY CORP.	Common Shares	Kohlhammer, Brian	5	16/09/2011	30	2.42	149,822	2,412
DELPHI ENERGY CORP.	Common Shares	Reid, David James	4, 5	16/09/2011	30	2.42	164,987	2,851
Detour Gold Corporation	Options	Robertson, James Donald	5	01/09/2011	00		122,500	2,001
Diadem Resources Ltd.	Common Shares	Consolidated International Investment Holdings Inc.	3	12/09/2011	10	0.04	3,111,500	-200,000
Diagnos Inc	Common Charas	Angle Desifie Oracia Dia	n	00/00/0044	10	0 2747	7 940 000	150.000
Diagnos Inc. Dominion Citrus Income Fund	Common Shares Trust Units	Anglo Pacific Group Plc Scarafile, Paul Santo	3 3	08/09/2011 09/09/2011	10 10	0.3717 0.27	7,249,000 2,670,000	-150,000 25,000
Fund Dominion Citrus Income Fund	Trust Units	Scarafile, Paul Santo	3	15/09/2011	10	0.27	2,707,000	37,000
Dominion Citrus Income	Trust Units	Scarafile, Paul Santo	3	16/09/2011	10	0.27	2,711,000	4,000

lssuer Name	Security	Insider Name	Rel'n	Transaction Date	T/O	Unit Price	Date/Month End Holdings	Acquired/ Disposed
DPF India Opportunities Fund	Trust Units	Goodman, David Jason	7	30/04/2010	00			
DPF India Opportunities <sup>-</sup> und	Trust Units	Goodman, David Jason	7	16/09/2011	10	3.98	50,000	50,000
Dunav Resources Ltd.	Options	Hasson, Sean Maxwell	4, 5	08/06/2011	50		500,000	500,000
Dunav Resources Ltd.	Common Shares	Wilson, William George	6	06/06/2011	10	0.72	000,000	499
			6			0.72		499
Dunav Resources Ltd.	Common Shares	Wilson, William George		06/06/2011	10			
Dunav Resources Ltd.	Common Shares	Wilson, William George	6	06/06/2011	10	0.72		499
Dunav Resources Ltd.	Common Shares	Wilson, William George	6	01/09/2011	00			
Dunav Resources Ltd.	Common Shares	Wilson, William George	6	01/09/2011	00			
Dunav Resources Ltd.	Common Shares	Wilson, William George	6	01/09/2011	00		108,333	
Dunav Resources Ltd.	Common Shares	Wilson, William George	6	01/09/2011	10	0.7		24,500
Dunav Resources Ltd.	Common Shares	Wilson, William George	6	01/09/2011	10	0.7		24,500
Dunav Resources Ltd.	Common Shares	Wilson, William George	6	01/09/2011	10	0.7		24,500
Dundee Capital Markets Inc.		Dundee Capital Markets	1	15/07/2011	00	0.1		21,000
Dundee Capital Markets Inc.	Common Shares	Dundee Capital Markets	1	16/08/2011	00			
Dundee Capital Markets Inc.	Common Shares	Dundee Capital Markets	1	31/08/2011	38	0.95	471,500	471,500
Dundee Capital Markets Inc.	Common Shares	Dundee Capital Markets	1	31/08/2011	38	0.95	0	-471,500
Dundee Capital Markets Inc.	Common Shares	Dundee Capital Markets	1	15/07/2011	00			
Dundee Capital Markets Inc.	Common Shares	Inc. Dundee Capital Markets	1	31/07/2011	30	1.1	31,866	31,866
Dundee Capital Markets Inc.	Common Shares	Inc. Dundee Capital Markets	1	31/08/2011	30	1.02	96,943	65,077
Dundee Corporation	Rights Deferred Share	Inc. Goodman, Jonathan Carter	4	30/06/2011	56	25.44		815
Dundee Corporation	Units Rights Deferred Share	Goodman, Jonathan Carter	4	30/06/2011	56	25.44	37,705	756
Dundee Precious Metals Inc.	Units Common Shares	Dombalova-Sechenska,	7	27/04/2009	00		26,666	
Dundee Precious Metals Inc.	Common Shares	Petya Ivanova Dombalova-Sechenska,	7	08/09/2011	10	8.79	26,466	-200
Dundee Precious Metals Inc.	Common Shares	Petya Ivanova Dombalova-Sechenska,	7	08/09/2011	10	8.78	25,666	-800
Dundee Precious Metals Inc.	Common Shares	Petya Ivanova Dombalova-Sechenska,	7	08/09/2011	10	8.87	25,566	-100
Dundee Precious Metals Inc.	Common Shares	Petya Ivanova Dombalova-Sechenska,	7	08/09/2011	10	8.86	15,666	-9,900
Dundee Precious Metals Inc.	Common Shares	Petya Ivanova Dombalova-Sechenska,	7	08/09/2011	10	8.98	300	-15,366
Dundee Precious Metals Inc.	Common Shares	Petya Ivanova Dombalova-Sechenska, Patya kanava	7	08/09/2011	10	8.99	0	-300
Dundee Precious Metals Inc.	Options	Petya Ivanova Dombalova-Sechenska, Potya hyanova	7	08/09/2011	51		76,334	-13,333
Dundee Precious Metals Inc.	Common Shares	Petya Ivanova Hristov, Nikolay	7	14/09/2011	51	4	13,000	13,000
Dundee Precious Metals Inc.	Common Shares	Hristov, Nikolay	7	14/09/2011	10	9	0	-13,000
Dundee Precious Metals Inc.	Options	Hristov, Nikolay	7	14/09/2011	51		76,000	-13,000
Dundee Precious Metals Inc.	Common Shares	Petkov, Konstantin	7	02/09/2011	10	8.6	0	-3,000
DundeeWealth Inc. (formerly Dundee Wealth Management Inc.)	Preferred Shares 4.75% Cum. Redeemable First Preference Shares, Series 1	Bank of Nova Scotia, The	3	08/09/2011	38	26.5	0	-97,460
Eco Oro Minerals Corp.	Common Shares	Atherton, James Henry	5	06/09/2011	00		300	
Eco Oro Minerals Corp.	Options	Atherton, James Henry	5	06/09/2011	00			
Eco Oro Minerals Corp. Economic Investment Trust	Options Common Shares	Atherton, James Henry E-L Financial Corporation	5 3	06/09/2011 12/09/2011	50 10	3.27 60	180,000 1,292,863	180,000 2,300
Limited		Limited						
EcoSynthetix Inc.	Common Shares	Bloembergen, Steven	5	04/08/2011	10	9		749,112
EcoSynthetix Inc.	Common Shares	Bloembergen, Steven	5	04/08/2011	10	9		107,016
EcoSynthetix Inc.	Common Shares	Bloembergen, Steven	5	04/08/2011	10	9		107,016
EcoSynthetix Inc.	Common Shares	Bloembergen, Steven	5	04/08/2011	99	9	107,016	107,016
EcoSynthetix Inc.	Common Shares	Bloembergen, Steven	5	04/08/2011	10	9	101,010	107,016
2	Common Shares	Bloembergen, Steven	5 5	04/08/2011		9		107,016
	COMMON SUBJES		5	04/00/2011	10	Э		010.101
EcoSynthetix Inc.				04/00/0044	10	^		
EcoSynthetix Inc. EcoSynthetix Inc. EcoSynthetix Inc.	Common Shares Common Shares	Bloembergen, Steven Bloembergen, Steven	5 5	04/08/2011 12/09/2011	10 10	9 8.46		107,016 1,722

Issuer Name	Security	Insider Name	Rel'n	Transaction Date	T/O	Unit Price	Date/Month End Holdings	Acquired/ Disposed
EcoSynthetix Inc.	Common Shares	Bloembergen, Steven	5	12/09/2011	10	8.46		1,722
EcoSynthetix Inc.	Common Shares	Bloembergen, Steven	5	12/09/2011	10	8.46		1,722
EcoSynthetix Inc.	Common Shares	Bloembergen, Steven	5	12/09/2011	10	8.46	105 00 1	-1,722
EcoSynthetix Inc.	Common Shares	Bloembergen, Steven	5	12/09/2011	10	8.46	105,294	-1,722
EcoSynthetix Inc. EcoSynthetix Inc.	Common Shares Common Shares	De Jong, Ralph Lewis De Jong, Ralph Lewis	5 5	06/07/2011 12/09/2011	00 51	15750		15,750
EcoSynthetix Inc.	Common Shares	De Jong, Ralph Lewis	5	12/09/2011	51	1.1901	15,750	15,750
EcoSynthetix Inc.	Common Shares	De Jong, Ralph Lewis	5	12/09/2011	10	1.1901	15,750	15,750
EcoSynthetix Inc.	Common Shares	De Jong, Ralph Lewis	5	12/09/2011	10	1.1901		-15,750
EcoSynthetix Inc.	Common Shares	De Jong, Ralph Lewis	5	12/09/2011	10	1.1901		-15,750
EcoSynthetix Inc.	Common Shares	De Jong, Ralph Lewis	5	12/09/2011	10	1.1901		-15,750
EcoSynthetix Inc.	Options	De Jong, Ralph Lewis	5	12/09/2011	51			-15,750
EcoSynthetix Inc.	Options	De Jong, Ralph Lewis	5	12/09/2011	51			-15,750
EcoSynthetix Inc.	Options	De Jong, Ralph Lewis	5	12/09/2011	51	1.1901		-15,750
EcoSynthetix Inc.	Options	De Jong, Ralph Lewis	5	12/09/2011	51	1.1901		-15,750
EcoSynthetix Inc.	Options	De Jong, Ralph Lewis	5	12/09/2011	51	1.1901	47,250	-15,750
EcoSynthetix Inc.	Options	De Jong, Ralph Lewis	5	12/09/2011	51			15,750
EcoSynthetix Inc.	Options	De Jong, Ralph Lewis	5	12/09/2011	51	4 4004		15,750
EcoSynthetix Inc.	Options	De Jong, Ralph Lewis	5 5	12/09/2011	51 51	1.1901		15,750
EcoSynthetix Inc. EcoSynthetix Inc.	Options Options	De Jong, Ralph Lewis De Jong, Ralph Lewis	5	12/09/2011 12/09/2011	51 51	1.1901 1.1901		15,750 15,750
EcoSynthetix Inc.	Options	De Jong, Ralph Lewis	5	12/09/2011	10	1.1901		15,750
EcoSynthetix Inc.	Options	De Jong, Ralph Lewis	5	12/09/2011	10			-15.750
EcoSynthetix Inc.	Options	De Jong, Ralph Lewis	5	12/09/2011	10	1.1901		-15,750
EcoSynthetix Inc.	Options	De Jong, Ralph Lewis	5	12/09/2011	10	1.1901		-15.750
EcoSynthetix Inc.	Common Shares	Lions Investment Ltd	3	04/08/2011	11	1.1001		13,415,829
EcoSynthetix Inc.	Common Shares	Lions Investment Ltd	3	12/09/2011	11		13,309,372	13,309,372
EcoSynthetix Inc.	Common Shares	van Leeuwen. John	4, 5	12/09/2011	10	9	,	17,852
EcoSynthetix Inc.	Common Shares	van Leeuwen, John	4, 5	12/09/2011	10	9	168,345	-17,852
ECU Silver Mining Inc.	Common Shares	Golden Minerals Company	3	02/09/2011	00		320,081,333	,
EGI Financial Holdings Inc.	Common Shares	Dobronyi, Steve	5	06/09/2011	10	7.85	17,500	5,500
EGI Financial Holdings Inc.	Common Shares	Dobronyi, Steve	5	08/09/2011	10	7.75	18,500	1,000
EGI Financial Holdings Inc.	Common Shares	Dobronyi, Steve	5	09/09/2011	10	7.85		5,500
Eldorado Gold Corporation	Common Shares	Eldorado Gold Corporation	1	31/08/2011	38		266,938	-9,245
Eldorado Gold Corporation	Common Shares	Jones, Douglas Matthew	5	31/08/2011	38	19.51	9,245	9,245
Eldorado Gold Corporation	Common Shares	Jones, Douglas Matthew	5	08/09/2011	10	21.39	5,345	-3,900
Eldorado Gold Corporation	Common Shares	Jones, Douglas Matthew	5	08/09/2011	10	21.38	2,400	-2,945
Eldorado Gold Corporation	Common Shares	Jones, Douglas Matthew	5	08/09/2011	10	21.36	0	-2,400
Eldorado Gold Corporation	Restricted Share Units	Jones, Douglas Matthew	5	31/08/2011	38		18,488	-9,245
Eldorado Gold Corporation	Common Shares	Skayman, Paul James	5	09/09/2011	51	4.88	20,000	20,000
Eldorado Gold Corporation	Common Shares	Skayman, Paul James	5	09/09/2011	10	21.75	0	-20,000
Eldorado Gold Corporation	Options	Skayman, Paul James	5	09/09/2011	51	4.88	270,310	-20,000
Empire Company Limited	Common Shares Class B	Sobey, Paul David	4, 5	15/08/2002	00			
Empire Company Limited	Common Shares Class B	Sobey, Paul David	4, 5	15/09/2011	47		6,818	6,818
Empire Company Limited	Non-Voting Shares Class A	Sobey, Paul David	4, 5	15/08/2002	00			
Empire Company Limited	Non-Voting Shares Class A	Sobey, Paul David	4, 5	15/09/2011	47		102,200	102,200
Enbridge Inc.	Rights - 2011 Performance Units (PUs) - December 31, 2013 Expiry	Cruess II, Leigh Saunders	5	01/03/2011	30			20
Enbridge Inc.	Rights - 2011 Performance Units (PUs) - December 31, 2013 Expiry	Cruess II, Leigh Saunders	5	01/03/2011	30		2,420	20
Enbridge Inc.	Common Shares	Neyland, Stephen James	7	18/05/2011	30	62.03	3,111	70
Enbridge Inc.	Common Shares	Neyland, Stephen James	7	25/05/2011	37		6,222	3,111
Enbridge Inc.	Common Shares	Neyland, Stephen James	7	22/06/2011	30	31.79	6,301	79
Enbridge Inc.	Options USD \$20.165 (USD\$40.33) - February 19, 2018 Expiry	Neyland, Stephen James	7	25/05/2011	37		7,750	3,875

Issuer Name	Security	Insider Name	Rel'n	Transaction Date	T/O	Unit Price	Date/Month End Holdings	Acquired/ Disposed
Enbridge Inc.	Options USD\$15.795 (USD\$31.59) - February 25, 2019 Expiry	Neyland, Stephen James	7	25/05/2011	37		15,500	7,750
Enbridge Inc.	Options USD\$21.965 (USD\$43.93) - February 16, 2020 Expiry	Neyland, Stephen James	7	25/05/2011	37		15,400	7,700
Enbridge Inc.	Options USD\$28.99 (USD\$57.98) - February 14, 2021 Expiry	Neyland, Stephen James	7	25/05/2011	37		44,600	22,300
Enbridge Inc.	Rights - 2009 Restricted Stock Units (RSUs) 35 mos maturity period	Neyland, Stephen James	7	01/03/2011	30		1,298	11
Enbridge Inc.	Rights - 2009 Restricted Stock Units (RSUs) 35 mos maturity period	Neyland, Stephen James	7	25/05/2011	37		2,596	1,298
Enbridge Inc.	Rights - 2009 Restricted Stock Units (RSUs) 35 mos maturity period	Neyland, Stephen James	7	01/06/2011	30		2,616	20
Enbridge Inc.	Rights - 2010 Restricted Stock Units (RSUs) 35 mos maturity period	Neyland, Stephen James	7	01/03/2011	30		939	8
Enbridge Inc.	Rights - 2010 Restricted Stock Units (RSUs) 35 mos maturity period	Neyland, Stephen James	7	25/05/2011	37		1,878	939
Enbridge Inc.	Rights - 2010 Restricted Stock Units (RSUs) 35 mos maturity period	Neyland, Stephen James	7	01/06/2011	30		1,893	15
Enbridge Inc.	Rights - 2011 Performance Units (PUs) - December 31, 2013 Expiry	Neyland, Stephen James	7	01/03/2011	30		1,614	14
Enbridge Inc.	Rights - 2011 Performance Units (PUs) - December 31, 2013 Expiry	Neyland, Stephen James	7	25/05/2011	37		3,228	1,614
Enbridge Inc.	Rights - 2011 Performance Units (PUs) - December 31, 2013 Expiry	Neyland, Stephen James	7	01/06/2011	30		3,252	24
Enbridge Inc.	Common Shares	Ross, William George	7	18/05/2011	30	59.47	3,981	71
Enbridge Inc.	Common Shares	Ross, William George	7	25/05/2011	37		7,962	3,981
Enbridge Inc.	Common Shares	Ross, William George	7	17/08/2011	30	31.38	8,083	121
Enbridge Inc.	Common Shares	Ross, William George	7	25/05/2011	37		1,000	500
Enbridge Inc.	Options \$12.86 (\$25.72) (\$51.44) - February 4, 2014 Expiry	Ross, William George	7	25/05/2011	37		8,000	4,000
Enbridge Inc.	Options \$15.84 (\$31.68) (\$63.36) - February 3, 2015 Expiry	Ross, William George	7	25/05/2011	37		15,600	7,800
Enbridge Inc.	Options \$18.235 (\$36.47) - February 13, 2016 Expiry	Ross, William George	7	25/05/2011	37		14,200	7,100
Enbridge Inc.	Options \$19.13 (\$38.26) - February 9, 2017 Expiry	, C	7	25/05/2011	37		13,400	6,700
Enbridge Inc.	Options \$19.805 (\$39.61) - February 25, 2019	Ross, William George	7	25/05/2011	37		25,400	12,700
Enbridge Inc.	Options \$20.21 (\$40.42) - February 19, 2018 Expiry	Ross, William George	7	25/05/2011	37		25,400	12,700
Enbridge Inc.	Options \$23.295 (\$46.59) - February 16, 2020 Expiry	Ross, William George	7	25/05/2011	37		14,800	7,400
Enbridge Inc.	Options \$28.775 (\$57.55) - February 14, 2021 Expiry	Ross, William George	7	25/05/2011	37		44,200	22,100
Enbridge Inc.	Rights - 2009 Performance Units (PUs) - December 31, 2011 Expiry	Ross, William George	7	01/03/2011	30		31	8
Enbridge Inc.	Rights - 2009 Performance Units (PUs) - December 31, 2011 Expiry	Ross, William George	7	25/05/2011	37		1,946	973

Issuer Name	Security	Insider Name	Rel'n	Transaction Date	T/O	Unit Price	Date/Month End Holdings	Acquired/ Disposed
Enbridge Inc.	Rights - 2009 Performance Units (PUs) - December 31, 2011 Expiry	Ross, William George	7	01/06/2011	30		1,961	15
Enbridge Inc.	Rights - 2010 Performance Units (PUs) - December 31, 2012 Expiry	Ross, William George	7	01/03/2011	30		34	9
Enbridge Inc.	Rights - 2010 Performance Units (PUs) - December 31, 2012 Expiry	Ross, William George	7	25/05/2011	37		2,086	1,043
Enbridge Inc.	Rights - 2010 Performance Units (PUs) - December 31, 2012 Expiry	Ross, William George	7	01/06/2011	30		2,102	16
Enbridge Inc.	Rights - 2011 Performance Units (PUs) - December 31, 2013 Expiry	Ross, William George	7	01/03/2011	30		1,311	11
Enbridge Inc.	Rights - 2011 Performance Units (PUs) - December 31, 2013 Expiry	Ross, William George	7	25/05/2011	37		2,622	1,311
Enbridge Inc.	Rights - 2011 Performance Units (PUs) - December 31, 2013 Expiry	Ross, William George	7	01/06/2011	30		2,642	20
Enbridge Inc.	Common Shares	Tutcher, Dan Curtis	4	01/03/2011	30	59.79	92,977	659
Enbridge Inc.	Common Shares	Tutcher, Dan Curtis	4	25/05/2011	37		185,954	92,977
Enbridge Inc.	Common Shares	Tutcher, Dan Curtis	4	01/06/2011	30	32.09	187,192	1,238
Enbridge Inc.	Common Shares	Tutcher, Dan Curtis	4	01/03/2011	30	59.79	208,416	1,305
Enbridge Inc.	Common Shares	Tutcher, Dan Curtis	4	25/05/2011	37		416,832	208,416
Enbridge Inc.	Common Shares	Tutcher, Dan Curtis	4	01/06/2011	30	32.09	419,281	2,449
Enbridge Inc.	Rights - Deferred Share Units (DSUs)	Tutcher, Dan Curtis	4	01/03/2011	30		20,027	173
Enbridge Inc.	Rights - Deferred Share Units (DSUs)	Tutcher, Dan Curtis	4	17/03/2011	56		20,253	226
Enbridge Inc.	Rights - Deferred Share Units (DSUs)	Tutcher, Dan Curtis	4	25/05/2011	37		40,506	20,253
Enbridge Inc.	Rights - Deferred Share Units (DSUs)	Tutcher, Dan Curtis	4	01/06/2011	30		40,821	315
Enbridge Inc.	Rights - Deferred Share Units (DSUs) Common Shares	Tutcher, Dan Curtis	4 7	16/06/2011 01/03/2011	56 30	56.31	41,244 27,365	423 84
Enbridge Inc. Enbridge Inc.	Common Shares	Zupan, Leon Anthony Zupan, Leon Anthony	7	18/05/2011	30	59.47	27,469	104
Enbridge Inc.	Common Shares	Zupan, Leon Anthony	7	25/05/2011	37	39.47	54,938	27,469
Enbridge Inc.	Common Shares	Zupan, Leon Anthony	7	01/06/2011	30	13.47	54,950	12
Enbridge Inc.	Common Shares	Zupan, Leon Anthony	7	01/06/2011	30	31.47	55,090	140
Enbridge Inc.	Common Shares	Zupan, Leon Anthony	7	17/08/2011	30	31.38	55,294	204
Enbridge Inc.	Common Shares	Zupan, Leon Anthony	7	01/03/2011	30	56.31	788	7
Enbridge Inc.	Common Shares	Zupan, Leon Anthony	7	25/05/2011	37		1,576	788
Enbridge Inc.	Common Shares	Zupan, Leon Anthony	7	01/06/2011	30	31.47	1,588	12
Enbridge Inc.	Options \$10.4125 (\$20.825) (\$41.65) - February 6, 2013 Expiry	Zupan, Leon Anthony	7	25/05/2011	37	• …	42,800	21,400
Enbridge Inc.	Options \$10.925 (\$21.85) (\$43.70) - February 5, 2012 Expiry	Zupan, Leon Anthony	7	25/05/2011	37		40,000	20,000
Enbridge Inc.	Options \$12.86 (\$25.72) (\$51.44) - February 4, 2014 Expiry	Zupan, Leon Anthony	7	25/05/2011	37		40,000	20,000
Enbridge Inc.	Options \$15.84 (\$31.68) (\$63.36) - February 3, 2015 Expiry	Zupan, Leon Anthony	7	25/05/2011	37		18,400	9,200
Enbridge Inc.	Options \$18.235 (\$36.47) - February 13, 2016 Expiry	Zupan, Leon Anthony	7	25/05/2011	37		16,200	8,100
Enbridge Inc.	Options \$19.13 (\$38.26) - February 9, 2017 Expiry	Zupan, Leon Anthony	7	25/05/2011	37		17,000	8,500
Enbridge Inc.	Options \$19.805 (\$39.61) - February 25, 2019	Zupan, Leon Anthony	7	25/05/2011	37		46,400	23,200

Issuer Name	Security	Insider Name	Rel'n	Transaction Date	T/O	Unit Price	Date/Month End Holdings	Acquired/ Disposed
Enbridge Inc.	Options \$20.21 (\$40.42) - February 19, 2018 Expiry	Zupan, Leon Anthony	7	25/05/2011	37		46,400	23,200
Enbridge Inc.	Options \$23.295 (\$46.59) - February 16, 2020 Expiry	Zupan, Leon Anthony	7	25/05/2011	37		33,400	16,700
Enbridge Inc.	Options \$28.775 (\$57.55) - February 14, 2021 Expiry	Zupan, Leon Anthony	7	25/05/2011	37		108,600	54,300
Enbridge Inc.	Rights - 2009 Performance Units (PUs) - December 31, 2011 Expiry	Zupan, Leon Anthony	7	01/03/2011	30		57	15
Enbridge Inc.	Rights - 2009 Performance Units (PUs) - December 31, 2011 Expiry	Zupan, Leon Anthony	7	25/05/2011	37		3,464	1,732
Enbridge Inc.	Rights - 2009 Performance Units (PUs) - December 31, 2011 Expiry	Zupan, Leon Anthony	7	01/06/2011	30		3,489	25
Enbridge Inc.	Rights - 2010 Performance Units (PUs) - December 31, 2012 Expiry	Zupan, Leon Anthony	7	01/03/2011	30		78	20
Enbridge Inc.	Rights - 2010 Performance Units (PUs) - December 31, 2012 Expiry	Zupan, Leon Anthony	7	25/05/2011	37		4,798	2,399
Enbridge Inc.	Rights - 2010 Performance Units (PUs) - December 31, 2012 Expiry	Zupan, Leon Anthony	7	01/06/2011	30		4,834	36
Enbridge Inc.	Rights - 2011 Performance Units (PUs) - December 31, 2013 Expiry	Zupan, Leon Anthony	7	01/03/2011	30		3,227	27
Enbridge Inc.	Rights - 2011 Performance Units (PUs) - December 31, 2013 Expiry	Zupan, Leon Anthony	7	25/05/2011	37		6,454	3,227
Enbridge Inc.	Rights - 2011 Performance Units (PUs) - December 31, 2013 Expiry	Zupan, Leon Anthony	7	01/06/2011	30		6,503	49
Endeavour Mining Corporation	Common Shares	Milau, christian	5	13/09/2011	10	2.39	92,500	5,000
Endeavour Silver Corp. Endeavour Silver Corp. Endeavour Silver Corp. Endeavour Silver Corp. Endeavour Silver Corp. ENERGY INDEXPLUS	Common Shares Common Shares Warrants Warrants Warrants Trust Units	Dickson, Daniel Dickson, Daniel Dickson, Daniel Dickson, Daniel Dickson, Daniel Brasseur, Murray	5 5 5 5 5 3	12/09/2011 12/09/2011 26/10/2009 26/10/2009 12/09/2011 08/09/2011	54 10 11 11 54 10	3.6 12.5 11	2,500 0 2,500 0 7,800	2,500 -2,500 5,000 2,500 -2,500 400
Dividend Fund ENERGY INDEXPLUS	Trust Units	Brasseur, Murray	3	09/09/2011	10	11	8,000	200
Dividend Fund ENERGY INDEXPLUS	Trust Units	Energy Indexplus Dividend Fund	1	09/09/2011	38	10.94	58,600	4,100
Dividend Fund ENERGY INDEXPLUS Dividend Fund	Trust Units	Energy Indexplus Dividend	1	12/09/2011	38	10.5	62,900	4,300
ENERGY INDEXPLUS Dividend Fund	Trust Units	Energy Indexplus Dividend	1	13/09/2011	38	10.42	64,000	1,100
ENERGY INDEXPLUS Dividend Fund	Trust Units	Energy Indexplus Dividend	1	14/09/2011	38	10.38	66,100	2,100
Energy Split Corp. Inc.	Common Shares Capital Yield	Dawson, Thomas C.	4	16/09/2011	38	15.19	0	-4,000
Energy Split Corp. Inc.	Common Shares Capital Yield	McChesney, Brian David	4, 5	16/09/2011	38		0	-3,700
Enertopia Corp. EnerVest Diversified Income Trust	Common Shares	McAllister, Robert Chernoff, M. Bruce	4, 5 7	12/09/2011 12/09/2011	10 38	0.1 14.461	2,580,000 10,552	10,000 -5,866
EnerVest Diversified Income Trust	Trust Units	Rain, David James	4	12/09/2011	38	14.461	115,031	-63,951

Issuer Name	Security	Insider Name	Rel'n	Transaction Date	T/O	Unit Price	Date/Month End Holdings	Acquired/ Disposed
EnerVest Diversified Income Trust	Trust Units	Roorda, Jacob	5	15/09/2011	10	13.99	0	-10,000
EnerVest Diversified Income Trust	Trust Units	Roorda, Jacob	5	12/09/2011	38	14.461	12,231	-10,673
EnerVest Diversified Income Trust	Trust Units	Roorda, Jacob	5	14/09/2011	10	13.99	10,931	-1,300
EnerVest Diversified Income Trust	Trust Units	Roorda, Jacob	5	15/09/2011	10	13.99	0	-10,931
EnerVest Diversified Income Trust	Trust Units	Roorda, Jacob	5	12/09/2011	38	14.462	2,258	-3,573
EnerVest Diversified Income Trust	Trust Units	Roorda, Jacob	5	15/09/2011	10	13.99	0	-2,258
EnerVest Diversified Income Trust	Trust Units	Roorda, Jacob	5	15/09/2011	10	13.99	0	-1,138
Enhanced Oil Resources, Inc.	Common Shares	Currie, Donald James	4	13/09/2011	10	0.15	237,769	30,000
Enterprise Oilfield Group, Inc.	Common Shares	JAROSZUK, LEONARD	4, 5	14/09/2011	10	0.13	3,341,332	25,000
Enterprise Oilfield Group, Inc.	Common Shares	JAROSZUK, LEONARD	4, 5	15/09/2011	10	0.135	3,354,332	13,000
Equitable Group Inc.	Common Shares	McDonald, Lynn Marie	4	15/09/2011	10	23.25	500	100
Equitable Group Inc.	Common Shares	Moor, Andrew	5	01/03/2007	00			
Equitable Group Inc.	Common Shares	Moor, Andrew	5	16/09/2011	10	23.56	2,000	2,000
Erdene Resource Development Corporation	Common Shares	Akerley, Peter	4, 5	09/09/2011	10	0.65	354,350	9,000
Erdene Resource Development Corporation	Common Shares	Webster, Philip L.	4	12/09/2011	90		0	-600,000
Erdene Resource Development Corporation	Common Shares	Webster, Philip L.	4	14/06/2006	00			
Erdene Resource Development Corporation	Common Shares	Webster, Philip L.	4	09/09/2011	10	0.6896	50,000	50,000
Erdene Resource Development Corporation	Common Shares	Webster, Philip L.	4	12/09/2011	90		650,000	600,000
Erdene Resource Development Corporation	Common Shares	Webster, Philip L.	4	09/09/2011	10	0.67	14,000	4,000
Essex Angel Capital Inc.	Common Shares	Hawkins, Julian James Edward	5	06/07/2011	00			
Essex Angel Capital Inc.	Common Shares	Labiak, Michael Leonard	5	09/09/2011	10	0.05	1,100,000	100,000
Essex Angel Capital Inc.	Common Shares	Labiak, Michael Leonard	5	09/09/2011	10	0.05	1,170,000	70,000
Exeter Resource	Common Shares	Scheving, Douglas Wayne	3, 4	09/09/2011	51	1.99	15,000	15,000
Exeter Resource Corporation	Common Shares	Scheving, Douglas Wayne	3, 4	09/09/2011	10	5.35	0	-15,000
Exeter Resource Corporation	Options	Scheving, Douglas Wayne	3, 4	02/05/2011	50	5	385,000	60,000
Exeter Resource Corporation	Options	Scheving, Douglas Wayne	3, 4	09/09/2011	51	1.99	345,000	-15,000
Exploration Aurtois Inc.	Options	Bisson, Mario	4, 5	07/09/2011	50	0.085	450,000	150,000
Exploration Aurtois Inc.	Options	Caplette, Christian	4, 5	07/09/2011	50	0.085	354,000	75,000
Exploration Aurtois Inc.	Options	Dumont, André	4	07/09/2011	50	0.085	174,500	50,000
Exploration Aurtois Inc.	Options	Frédéric, Dubois	4	07/09/2011	50	0.085	95,000	50,000
Exploration Aurtois Inc.	Options	Martel, Serge	4	07/09/2011	50	0.085	80,000	50,000
Exploration Aurtois Inc.	Options	Tourigny, Ghislain	4	07/09/2011	50	0.085	125,000	75,000
Faircourt Gold Income Corp.	Common Shares	Faircourt Asset Management Inc.	8	08/09/2011	10	10.4	6,800	-2,000
Fiber Optic Systems Technology, Inc.	Common Shares	Inwentash, Sheldon	6	12/09/2011	10	0.05	14,330,223	77,000
Fiber Optic Systems Technology, Inc.	Common Shares	Inwentash, Sheldon	6	13/09/2011	10	0.05	14,343,223	13,000
Fiber Optic Systems Technology, Inc.	Common Shares	LONE, ALLEN	3, 4, 6, 5	12/09/2011	10	0.06	333,000	30,000
Fiber Optic Systems Technology, Inc.	Common Shares	Pinetree Capital Ltd.	3	12/09/2011	10	0.05	11,207,000	77,000
Fiber Optic Systems Technology, Inc.	Common Shares	Pinetree Capital Ltd.	3	13/09/2011	10	0.05	11,220,000	13,000
Finning International Inc.	Units Deferred Share Units	Bacarreza, Ricardo	4	09/09/2011	56	24.37	38,807	206
Finning International Inc.	Units Deferred Share Units	Bone, Andrew William	5	09/09/2011	56	24.37	4,237	22
Finning International Inc.	Units Deferred Share Units	Carter, James Edward Clark	4	09/09/2011	56	24.37	24,710	131

Issuer Name	Security	Insider Name	Rel'n	Transaction Date	T/O	Unit Price	Date/Month End Holdings	Acquired/ Disposed
Finning International Inc.	Units Deferred Share Units	Emerson, David Lee	4	09/09/2011	56	24.37	14,754	78
Finning International Inc.	Units Deferred Share Units	Fraser, Andrew Stewart	5	09/09/2011	56	24.37	50,939	270
Finning International Inc.	Units Deferred Share Units	Harrod, Darcy Joel	5	09/09/2011	56	24.37	4,237	22
Finning International Inc.	Units Deferred Share Units	Marks, Anna Pia	5	09/09/2011	56	24.37	20,676	110
Finning International Inc.	Units Deferred Share Units	Merinsky, Thomas Michael	5	09/09/2011	56	24.37	4,237	22
Finning International Inc.	Units Deferred Share Units	O'Neill, Kathleen M.	4	09/09/2011	56	24.37	17,252	92
Finning International Inc.	Units Deferred Share Units	Parker, David Edward	5	09/09/2011	56	24.37	50,939	270
Finning International Inc.	Units Deferred Share Units	Patterson, Christopher William	4	09/09/2011	56	24.37	1,705	9
Finning International Inc.	Units Deferred Share Units	Primrose, David Francis Neil	5	09/09/2011	56	24.37	4,237	22
Finning International Inc.	Units Deferred Share Units	Reid, John McDonald	4	09/09/2011	56	24.37	18,030	96
Finning International Inc.	Units Deferred Share Units	Simon, Andrew Henry	4	09/09/2011	56	24.37	40,812	217
Finning International Inc.	Units Deferred Share Units	Thomas, Christopher	5	09/09/2011	56	24.37	48,707	258
Finning International Inc.	Units Deferred Share Units	Turner, Bruce Lyndon	4	09/09/2011	56	24.37	11,684	62
Finning International Inc.	Units Deferred Share Units	Villegas, Juan Carlos	5	09/09/2011	56	24.37	46,700	248
Finning International Inc.	Units Deferred Share Units	Waites, Michael T.	4, 5	09/09/2011	56	24.37	11,393	60
Finning International Inc.	Units Deferred Share Units	Whitehead, Douglas William Geoffrey	4, 5	09/09/2011	56	24.37	36,176	192
First Choice Products Inc.	Common Shares	sims, brian edward	4, 5	12/09/2011	10	0.05	1,529,900	20,000
First Mexican Gold Corp. First Mexican Gold Corp.	Options Options	Roy, Michel Voisin, James Arthur Robert	1 4	09/09/2011 09/09/2011	50 50	0.25	250,000 850,000	50,000 150,000
First Mexican Gold Corp. First National AlarmCap Income Fund	Options Trust Units Class A	Wood, Nicole Anne CAMPBELL, JOHN BELL	5 5	09/09/2011 09/09/2011	50 10	5.17	200,000 55,650	50,000 3,500
First Nickel Inc.	Common Shares	Boehlert, Thomas Michael	4, 5	12/09/2011	00			
First Nickel Inc.	Common Shares	Boehlert, Thomas Michael	4, 5	13/09/2011	11	0.14	3,571,429	3,571,429
First Nickel Inc.	Options	Boehlert, Thomas Michael	4, 5	12/09/2011	00			
First Nickel Inc.	Options	Boehlert, Thomas Michael	4, 5	12/09/2011	50		10,000,000	10,000,000
FIRSTSERVICE CORPORATION	Subordinate Voting Shares	Rogers, Steve	4, 2	14/09/2011	10	28.1	72,504	-14,000
FIRSTSERVICE	Subordinate Voting Shares	Rogers, Steve	4, 2	14/09/2011	10	28.15	71,904	-600
FIRSTSERVICE	Subordinate Voting Shares	Rogers, Steve	4, 2	14/09/2011	10	28.2	71,804	-100
FIRSTSERVICE	Subordinate Voting Shares	Rogers, Steve	4, 2	14/09/2011	10	28.23	71,504	-300
FIRSTSERVICE	Subordinate Voting Shares	Rogers, Steve	4, 2	14/09/2011	10	28.24	71,404	-100
FIRSTSERVICE CORPORATION	Subordinate Voting Shares	Rogers, Steve	4, 2	14/09/2011	10	28.26	71,104	-300
FIRSTSERVICE CORPORATION	Subordinate Voting Shares	Rogers, Steve	4, 2	14/09/2011	10	28.27	71,004	-100
FIRSTSERVICE	Subordinate Voting Shares	Rogers, Steve	4, 2	14/09/2011	10	28.31	70,904	-100
FIRSTSERVICE	Subordinate Voting Shares	Rogers, Steve	4, 2	14/09/2011	10	28.36	67,604	-3,300
FIRSTSERVICE	Subordinate Voting Shares	Rogers, Steve	4, 2	14/09/2011	10	28.37	66,804	-800
FIRSTSERVICE	Subordinate Voting Shares	Rogers, Steve	4, 2	14/09/2011	10	28.38	66,604	-200
FIRSTSERVICE	Subordinate Voting Shares	Rogers, Steve	4, 2	14/09/2011	10	28.41	66,504	-100
Foraco International SA Foraco International SA	Common Shares Common Shares	Foraco International SA Foraco International SA	1 1	02/08/2011 03/08/2011	38 38	2.9 2.926	1,391,400 1,401,400	7,500 10,000
. e.aco mematona oA	Common Onaroo	. shade memational on		00,00/2011	50	2.520	1, 101, 100	10,000

Issuer Name	Security	Insider Name	Rel'n	Transaction Date	T/O	Unit Price	Date/Month End Holdings	Acquired/ Disposed
Foraco International SA	Common Shares	Foraco International SA	1	04/08/2011	38	2.9316	1,417,200	15,800
Foraco International SA	Common Shares	Foraco International SA	1	05/08/2011	38	3	1,427,200	10,000
Foraco International SA	Common Shares	Foraco International SA	1	08/08/2011	38	2.9816	1,444,600	17,400
						2.9010		
Foraco International SA	Common Shares	Foraco International SA	1	08/08/2011	30		1,095,600	-349,000
Foraco International SA	Common Shares	Foraco International SA	1	09/08/2011	38	2.9556	1,100,600	5,000
Foraco International SA	Common Shares	Foraco International SA	1	10/08/2011	38	3.0287	1,118,000	17,400
Foraco International SA	Common Shares	Foraco International SA	1	11/08/2011	38	3	1,118,800	800
Foraco International SA	Common Shares	Foraco International SA	1	12/08/2011	38	3.1	1,128,800	10,000
Foraco International SA	Common Shares	Foraco International SA	1	15/08/2011	38	3.4617	1,146,200	17,400
Foraco International SA	Common Shares	Foraco International SA	1	16/08/2011	38	3.17	1,146,900	700
Foraco International SA	Common Shares	Foraco International SA	1	17/08/2011	38	3.3684	1,158,700	11,800
Foraco International SA	Common Shares	Foraco International SA	1	18/08/2011	38	3.3885	1,171,700	13,000
Foraco International SA	Common Shares	Foraco International SA	1	19/08/2011	38	3.3452	1,173,800	2,100
Foraco International SA	Common Shares	Foraco International SA	1	22/08/2011	38	3.35	1,178,800	5,000
Foraco International SA	Common Shares	Foraco International SA	1	29/08/2011	38	3.35	1,185,800	7,000
Foraco International SA	Common Shares	Foraco International SA	1	30/08/2011	38	3.36	1,195,800	10,000
Foraco International SA	Common Shares	Foraco International SA	1	31/08/2011	38	3.4517	1,205,800	10,000
Forbes Energy Services Ltd.		Crisp, John Edward	3, 4, 5	13/09/2011	10	8.48	2,430,175	1,000
Torbes Energy Services Etc.	Common Shares	Chisp, John Luwaru	5, 4, 5	13/09/2011	10	0.40	2,430,175	1,000
Forbes Energy Services Ltd.	Common Shares	Crisp, John Edward	3, 4, 5	15/09/2011	10	8.49	2,431,175	1,000
Fortune Minerals Limited	Options	Naik, Mahendra	4	05/09/2011	50		660,000	300,000
Foundation Resources Inc.	Common Shares	Chung, Paul	4	09/09/2011	10	0.165	343,375	6,500
Freehold Royalties Ltd.	Common Shares	Canadian National Railway Company, Administrator of the CN Trust Funds	3	15/09/2011	30	16.87	12,863,956	105,876
Freehold Royalties Ltd.	Common Shares	Canadian National Railway Company, Administrator of the CN Trust Funds	3	15/09/2011	30	16.87	3,138,101	25,828
Galleon Energy Inc.	Common Shares Class A	Brussa, John Albert	4	15/09/2011	11	2.81	580,891	200,000
Galleon Energy Inc.	Warrants	Brussa, John Albert	4	16/05/2003	00			
Galleon Energy Inc.	Warrants	Brussa, John Albert	4	15/09/2011	11	2.81	200,000	200,000
Galleon Energy Inc.	Common Shares Class A	,	5	15/09/2011	11	2.81	718,080	15,000
Galleon Energy Inc.	Warrants	Crabtree, Shivon Maureen	5	27/03/2003	00			
Galleon Energy Inc.	Warrants	Crabtree, Shivon Maureen	5	15/09/2011	11		15,000	15,000
Galleon Energy Inc.	Common Shares Class A	Tang Kong, William	5	12/08/2011	00			
Galleon Energy Inc.	Common Shares Class A	Tang Kong, William	5	15/09/2011	11	2.81	200,000	200,000
			_					
Galleon Energy Inc.	Warrants	Tang Kong, William	5	12/08/2011	00			
Galleon Energy Inc.	Warrants	Tang Kong, William	5	15/09/2011	11		200,000	200,000
Gamehost Inc.	Common Shares	Gamehost Inc.	1	10/03/2011	00			
Gamehost Inc.	Common Shares	Gamehost Inc.	1	22/03/2011	10	10.95	18,600	18,600
			1	28/03/2011				800
Gamehost Inc.	Common Shares	Gamehost Inc.			10	10.95	19,400	
Gamehost Inc.	Common Shares	Gamehost Inc.	1	29/08/2011	10	11.16	21,380	1,980
Gamehost Inc.	Common Shares	Gamehost Inc.	1	30/08/2011	10	11.16	23,360	1,980
Gamehost Inc.	Common Shares	Gamehost Inc.	1	31/08/2011	10	11.15	33,360	10,000
Gamehost Inc.	Common Shares	Gamehost Inc.	1	02/09/2011	10	11.12	35,340	1,980
Gamehost Inc.	Common Shares	Gamehost Inc.	1	06/09/2011	10	11.12	37,320	1,980
Gamehost Inc. GASFRAC Energy Services	Common Shares Common Shares	Gamehost Inc. Schnitzler, Leo	1 4	07/09/2011 12/09/2011	10 10	11.15 7.75	47,320 227,600	10,000 7,200
Inc. GC-Global Capital Corp.	Subordinate Voting	GC-Global Capital Corp.	4	08/09/2011	38	0.31	2,035,300	68,000
Gemoscan Canada, Inc.	Shares Common Shares Class A		5	09/09/2011	51	100000	100,000	100,000
	Common Shares						100,000	,
Gemoscan Canada, Inc.	Common Shares Class A Common Shares		5	09/09/2011	10	0.4		100,000
Gemoscan Canada, Inc.	Common Shares Class A Common Shares		5	09/09/2011	10	0.4	0	100,000
Gemoscan Canada, Inc.	Common Shares Class A Common Shares		5	09/09/2011	10	0.4	0	-100,000
Gemoscan Canada, Inc.	Options	Gledhill, Stephen Mark	5	09/09/2011	51	0.25	100,000	-100,000
Gemoscan Canada, Inc.	Options	Gledhill, Stephen Mark	5	09/09/2011	51	0.25		-100,000
Gemoscan Canada, Inc.	Options	Gledhill, Stephen Mark	5	09/09/2011	51	0.25		-100,000
GeneNews Limited	Options	Liew, Gailina Jia-Hsin	4, 5	12/09/2011	50	0.2	2,112,080	250,000
	options		ч, б	12/00/2011	50	0.2	2,112,000	200,000

Issuer Name	Security	Insider Name	Rel'n	Transaction Date	т/о	Unit Price	Date/Month End Holdings	Acquired/ Disposed
General Donlee Canada Inc.	Common Shares	Luborsky, Brian Alan	4	12/09/2011	10	2.9	120,700	1,100
Geomark Exploration Ltd.	Common Shares	Disbrow, Robert	3	09/09/2011	10	0.85	2,747,500	500
Geomark Exploration Ltd.	Common Shares	Disbrow, Robert	3	13/09/2011	10	0.85	2,748,500	1,000
Geomark Exploration Ltd.	Common Shares	Disbrow, Robert	3	14/09/2011	10	0.85	2,758,500	10,000
Giyani Gold Corp.	Common Shares	Parnham, Duane	4, 5	14/09/2011	10	1.15	4,353,723	50,000
Giyani Gold Corp.	Common Shares	Parnham, Duane	4, 5	14/09/2011	10	1.12	4,363,723	10,000
Giyani Gold Corp.	Common Shares	Parnham, Duane	4, 5	16/09/2011	10	1.2	4,366,423	2,700
GLENTEL Inc. GLENTEL Inc.	Common Shares Common Shares	Skidmore, A. Allan Skidmore, A. Allan	4, 6, 5 4, 6, 5	31/05/2003 15/09/2011	00 97		575,198	575,198
GLENTEL Inc.	Common Shares	Skidmore, A. Allan	4, 6, 5	15/09/2011	10	17.101	558,998	-16,200
GLENTEL Inc.	Common Shares	Skidmore, A. Allan	4, 6, 5	13/09/2011	10	17.46	322,828	-3,600
GLENTEL Inc.	Common Shares	Skidmore, A. Allan	4, 6, 5	14/09/2011	10	17.357	311,428	-11,400
GLENTEL Inc.	Common Shares	Skidmore, Thomas	4, 6, 5	31/05/2003	00			
GLENTEL Inc.	Common Shares	Skidmore, Thomas	4, 6, 5	15/09/2011	97		575,198	575,198
GLENTEL Inc.	Common Shares	Skidmore, Thomas	4, 6, 5	15/09/2011	10	17.101	558,998	-16,200
Global Advantaged Telecom & Utilities Income Fund	I rust Units	Global Advantaged Telecom & Utiltiies Income Fund	1	14/09/2011	10		1,000	1,000
Global Advantaged Telecom & Utilities Income Fund	Trust Units	Global Advantaged Telecom & Utiltiies Income Fund	1	14/09/2011	38		0	-1,000
Global Key Investment Limited	Common Shares	Fong, Vincent	4, 5	16/09/2011	11	0.11	3,464,200	720,900
Globex Mining Enterprises Inc.	Common Shares	STOCH, JACK	3, 4, 5	13/09/2011	10	2.05	1,881,362	1,000
Gluskin Sheff + Associates Inc.	Deferred Share Units	Beeston, Paul	5	14/09/2011	56		2,821	44
Gluskin Sheff + Associates Inc.	Deferred Share Units	Beeston, Paul	5	15/09/2011	56		2,862	41
Gluskin Sheff + Associates Inc.	Deferred Share Units	CARTY, DONALD	4	15/09/2011	56		4,976	84
Gluskin Sheff + Associates Inc.	Deferred Share Units	Gobert, Wilfred Arthur	4	15/09/2011	56		7,066	44
Gluskin Sheff + Associates Inc. Gluskin Sheff + Associates	Deferred Share Units Deferred Share Units	Gobert, Wilfred Arthur Solway, Herbert	4	15/09/2011 15/09/2011	56 56		7,108 9,152	42 83
Inc. Gluskin Sheff + Associates	Deferred Share Units	Themens, Pierre-Andre	4	15/09/2011	56		9,152 7,253	44
Inc. Gluskin Sheff + Associates	Deferred Share Units	Themens, Pierre-Andre	4	15/09/2011	56		7,295	42
Inc. Gluskin Sheff + Associates	Deferred Share Units	Wallin, Pamela	4	15/09/2011	56		7,036	84
Inc. Gluskin Sheff + Associates	Deferred Share Units	Weiss, Robert Samson	4	15/09/2011	56		10,211	14
Inc. Gluskin Sheff + Associates	Deferred Share Units	Weiss, Robert Samson	4	15/09/2011	56		10,253	42
Inc. GMP Capital Inc.	Common Shares	James Richardson & Sons,	3	13/09/2011	10	8.201	11,961,982	9,700
GMP Capital Inc.	Common Shares	Limited James Richardson & Sons,	3	14/09/2011	10	8.2966	11,983,182	21,200
GMP Capital Inc.	Common Shares	Limited James Richardson & Sons,	3	15/09/2011	10	8.3108	12,002,782	19,600
Gold Participation and Income Fund	Trust Units	Limited Bertram, Robert	4, 5	15/09/2011	54	13.02	34,000	2,000
Gold Participation and Income Fund	Trust Units	Bertram, Robert	4, 5	15/09/2011	54	13.02	10,000	2,000
Gold Participation and Income Fund	Warrants on Trust Units	Bertram, Robert	4, 5	22/04/2011	53		32,000	32,000
Gold Participation and Income Fund	Warrants on Trust Units	Bertram, Robert	4, 5	12/09/2011	10	0.305	22,000	-10,000
Gold Participation and Income Fund	Warrants on Trust Units	Bertram, Robert	4, 5	13/09/2011	10	0.15	12,000	-10,000
Gold Participation and Income Fund	Warrants on Trust Units	Bertram, Robert	4, 5	13/09/2011	10	0.2	7,000	-5,000
Gold Participation and Income Fund	Warrants on Trust Units	Bertram, Robert	4, 5	14/09/2011	10	0.14	2,000	-5,000
Gold Participation and Income Fund	Warrants on Trust Units	Bertram, Robert	4, 5	15/09/2011	54	13.02	0	-2,000
Gold Participation and Income Fund	Warrants on Trust Units	Bertram, Robert	4, 5	22/04/2011	53		8,000	8,000

Issuer Name	Security	Insider Name	Rel'n	Transaction Date	T/O	Unit Price	Date/Month End Holdings	Acquired/ Disposed
Gold Participation and Income Fund	Warrants on Trust Units	Bertram, Robert	4, 5	12/09/2011	10	0.305	2,000	-6,000
Gold Participation and Income Fund	Warrants on Trust Units	Bertram, Robert	4, 5	15/09/2011	54	13.02	0	-2,000
Gold Reserve Inc.	Common Shares Class A Common Shares	Smith, Mary	5	09/09/2011	10	3	151,278	-610
Gold Reserve Inc.	Common Shares Class A Common Shares	Smith, Mary	5	13/09/2011	10	2.95	150,378	-900
Gold Reserve Inc.	Common Shares Class A Common Shares	Smith, Mary	5	14/09/2011	10	2.9	141,888	-8,490
Goldbrook Ventures Inc.	Common Shares	Gorman, Alan Peter Francis	5	13/09/2011	10	0.275	679,000	29,000
Goldbrook Ventures Inc.	Common Shares	Gorman, Alan Peter Francis	5	13/09/2011	10	0.28	700,000	21,000
Goldbrook Ventures Inc. Golden Queen Mining Co. Ltd.	Common Shares Common Shares	Lupien, William A. Klingmann, Hans Lutz	3 4, 5	30/08/2011 12/09/2011	10 10	0.295 3.5	22,700,000 379,000	100,000 -5,000
Golden Reign Resources Ltd.	Common Shares	Dennis, Leonard Charles	4	13/09/2011	10	1.2	365,400	-4,600
Gowest Gold Ltd.	Common Shares	Elliott, C. Fraser	4	12/08/2011	16	0.285	3,130,376	350,800
Gowest Gold Ltd.	Common Shares	Elliott, C. Fraser	4	12/08/2011	16	0.25	3,330,376	200,000
Gowest Gold Ltd.	Warrants	Elliott, C. Fraser	4	12/08/2011	16		687,121	100,000
Gowest Gold Ltd.	Common Shares	Phillips, Larry	4	06/06/2011	00		350,000	
Gran Colombia Gold Corp.	Options	Arata, Jose Francisco	4	12/09/2011	50	0.73	2,104,667	628,000
Gran Colombia Gold Corp.	Options	Araujo, Maria Consuelo	4, 5	12/09/2011	50	0.73	2,500,000	1,875,000
Gran Colombia Gold Corp.	Options	Davies, Michael Monier	5	12/09/2011	50	0.73	750,002	375,002
Gran Colombia Gold Corp.	Options	De La Campa, Miguel Angel	4	12/09/2011	50	0.73	3,754,667	1,278,000
Gran Colombia Gold Corp.	Options	Doyle, Robert Emmet	4	12/09/2011	50	0.73	496,668	230,002
Gran Colombia Gold Corp.	Options	East, Donald	5	12/09/2011	50	0.73	880,000	280,000
Gran Colombia Gold Corp.	Options	Hines, Robert Laurie	4	12/09/2011	50	0.73	400,000	250,000
Gran Colombia Gold Corp.	Options	lacono, Serafino	4	12/09/2011	50	0.73	3,754,667	1,278,000
Gran Colombia Gold Corp.	Options	Lopez, Augusto	4	12/09/2011	50	0.73	523,334	140,001
Gran Colombia Gold Corp.	Options	Lozano, Ricardo	4	12/09/2011	50	0.73	400,000	250,000
Gran Colombia Gold Corp.	Options	Martin, James Randall	4	12/09/2011	50	0.73	373,334	240,001
Gran Colombia Gold Corp.	Options	Martinez, Hernan	4	12/09/2011	50	0.73	390,000	290,000
Gran Colombia Gold Corp.	Options	Mendoza, Vicente	5	12/09/2011	50	0.73	490,000	90,000
Gran Colombia Gold Corp.	Options	Metcalfe, Robert	4	12/09/2011	50	0.73	373,334	240,001
Gran Colombia Gold Corp.	Options	Neeb Brewer, Courtney	4	12/09/2011	50	0.73	359,068	154,402
Gran Colombia Gold Corp.	Options	Neher, Jorge	4	12/09/2011	50	0.73	400,000	150,000
Gran Colombia Gold Corp.	Options	Oro, Jose	5	12/09/2011	50	0.73	950,000	450,000
Gran Colombia Gold Corp.	Options	Pantin, Ronald	4	12/09/2011	50	0.73	550,000	300,000
Gran Colombia Gold Corp.	Options	Perez, Jaime	4	12/09/2011	50	0.73	538,334	105,001
Gran Colombia Gold Corp.	Options	Volk, Peter Joseph	5	12/09/2011	50	0.73	923,334	415,001
Gran Colombia Gold Corp.	Options	Wilkinson, Stephen James	4	12/09/2011	50	0.73	400,000	250,000
Great Panther Silver Limited	Common Shares	Archer, Robert Alexander	4, 5	08/09/2011	10	3.49	1,375,100	-5,000
Great Panther Silver Limited	Common Shares	Archer, Robert Alexander	4, 5	08/09/2011	10	3.5	1,364,500	-10,600
Great Panther Silver Limited	Common Shares	Archer, Robert Alexander	4, 5	09/09/2011	10	3.4	1,351,000	-13,500
Great Panther Silver Limited	Common Shares	Archer, Robert Alexander	4, 5	09/09/2011	10	3.41	1,331,000	-20,000
Great Panther Silver Limited	Common Shares	Archer, Robert Alexander	4, 5	09/09/2011	10	3.42	1,321,000	-10,000
Great Panther Silver Limited	Common Shares	Archer, Robert Alexander	4, 5	09/09/2011	10	3.43	1,311,000	-10,000
Great Panther Silver Limited	Common Shares	Archer, Robert Alexander	4, 5	09/09/2011	10	3.45	1,293,900	-17,100
Great Panther Silver Limited	Common Shares	Archer, Robert Alexander	4, 5	09/09/2011	10	3.46		-37,900
Great Panther Silver Limited	Common Shares	Archer, Robert Alexander	4, 5	09/09/2011	10	3.46	1,266,000	-27,900
Great Panther Silver Limited	Common Shares	Archer, Robert Alexander	4, 5	09/09/2011	10	3.48	1,259,500	-6,500
Great Panther Silver Limited	Common Shares	Archer, Robert Alexander	4, 5	09/09/2011	10	3.5	1,212,400	-47,100
Great Panther Silver Limited	Common Shares	Archer, Robert Alexander	4, 5	09/09/2011	10	3.51	1,202,600	-9,800
Great Panther Silver Limited	Common Shares	Archer, Robert Alexander	4, 5	09/09/2011	10	3.52	1,202,500	-100

Issuer Name	Security	Insider Name	Rel'n	Transaction Date	T/O	Unit Price	Date/Month End Holdings	Acquired/ Disposed
Great Panther Silver Limited	Common Shares	Archer, Robert Alexander	4, 5	09/09/2011	10	3.47	1,192,500	-10,000
Great Panther Silver Limited	Common Shares	Archer, Robert Alexander	4, 5	12/09/2011	10	3.24	1,177,500	-15,000
Great Panther Silver Limited	Common Shares	Archer, Robert Alexander	4, 5	12/09/2011	10	3.26	1,171,500	-6,000
Great Panther Silver Limited	Common Shares	Archer, Robert Alexander	4, 5	12/09/2011	10	3.27	1,167,500	-4,000
Great Panther Silver Limited	Common Shares	Archer, Robert Alexander	4, 5	12/09/2011	10	3.28	1,152,600	-14,900
Great Panther Silver Limited	Common Shares	Archer, Robert Alexander	4, 5	12/09/2011	10	3.285	1,152,500	-100
Great Panther Silver Limited	Common Shares	Archer, Robert Alexander	4, 5	12/09/2011	10	3.33	1,142,500	-10,000
Great Panther Silver Limited	Common Shares	Archer, Robert Alexander	4, 5	13/09/2011	10	3.3	1,122,500	-20,000
Great Panther Silver Limited	Common Shares	Archer, Robert Alexander	4, 5	13/09/2011	10	3.31	1,115,500	-7,000
Great Panther Silver Limited	Common Shares	Archer, Robert Alexander	4, 5	13/09/2011	10	3.32	1,106,300	-9,200
Great Panther Silver Limited	Common Shares	Archer, Robert Alexander	4, 5	13/09/2011	10	3.33	1,091,300	-15,000
Great Panther Silver Limited	Common Shares	Archer, Robert Alexander	4, 5	14/09/2011	10	3.3	1,081,300	-10,000
Greenfield Financial Group Inc.	Common Shares	Ward, G. Kingsley	4	13/09/2011	11		201,954	201,954
Greenfield Financial Group	Common Shares	Ward, G. Kingsley	4	14/09/2011	10	1.6	90,554	-111,400
Greenfield Financial Group	Common Shares	Ward, G. Kingsley	4	14/09/2011	10	1.6	0	-90,554
Greenfield Financial Group	Common Shares	Ward, G. Kingsley	4	09/09/2011	10	1.6	0	-121,565
Greenfield Financial Group	Common Shares	Ward, J. R. Kingsley	4, 6, 5	13/09/2011	11		0	-201,954
Greenfield Financial Group	Common Shares	Ward, J. R. Kingsley	4, 6, 5	09/09/2011	10	1.6	749,868	121,565
Greenfield Financial Group	Common Shares	Ward, J. R. Kingsley	4, 6, 5	14/09/2011	10	1.6	861,268	111,400
Greenfield Financial Group	Common Shares	Ward, J. R. Kingsley	4, 6, 5	14/09/2011	10	1.6	951,822	90,554
Greenfields Petroleum Corporation	Common Shares - New	Curzadd, Allen Wayne	5	12/09/2011	10	8	88,568	-3,700
Greenfields Petroleum Corporation	Common Shares - New	Harkins, John Wilfrid Hugh	4, 5	14/09/2011	10	8.062	948,417	-10,000
Greenfields Petroleum Corporation	Common Shares - New	Harkins, John Wilfrid Hugh	4, 5	14/09/2011	10	8	938,417	-10,000
Greenock Resources Inc. (formerly Simberi Mining Corporation)	Warrants	Inwentash, Sheldon	3, 6	30/04/2010	00			
Greenock Resources Inc. (formerly Simberi Mining Corporation)	Warrants	Inwentash, Sheldon	3, 6	30/04/2010	00			
Greenock Resources Inc. (formerly Simberi Mining Corporation)	Warrants	Inwentash, Sheldon	3, 6	30/04/2010	00		283,333	
Greenock Resources Inc. (formerly Simberi Mining Corporation)	Warrants	Pinetree Capital Ltd.	3	30/04/2010	00			
Greenock Resources Inc. (formerly Simberi Mining Corporation)	Warrants	Pinetree Capital Ltd.	3	30/04/2010	00			
Greenock Resources Inc. (formerly Simberi Mining Corporation)	Warrants	Pinetree Capital Ltd.	3	30/04/2010	00		283,333	
Greenscape Capital Group	Common Shares	Scharfe, Bradley Nixon	3	13/09/2011	10	0.165	1,653,276	1,000
Greenscape Capital Group Inc.	Common Shares	Scharfe, Bradley Nixon	3	13/09/2011	10	0.18	1,658,276	5,000
Greenscape Capital Group	Common Shares	Scharfe, Bradley Nixon	3	13/09/2011	10	0.165	1,659,276	1,000
Greenscape Capital Group Inc.	Common Shares	Scharfe, Bradley Nixon	3	13/09/2011	10	0.165	1,690,276	31,000

Heatherdale Resources Ltd.Common SharesCopeland, David James4, 525/06/201011-319,397Heatherdale Resources Ltd.Common SharesCopeland, David James4, 525/06/201011-319,399Heatherdale Resources Ltd.Common SharesCopeland, David James4, 525/06/201011-319,399High Desert Gold CorporationCommon SharesFitch, Ralph Gordon4, 514/09/2011100.281,995,00040,000High Liner Foods IncorporatedNon-Voting SharesHigh Liner Foods Incorporated109/09/20113813.38800800High Liner Foods IncorporatedNon-Voting SharesHigh Liner Foods Incorporated109/09/20113812.911,0001,000High Liner Foods IncorporatedNon-Voting SharesHigh Liner Foods Incorporated112/09/20113812.911,0001,000High Liner Foods IncorporatedNon-Voting SharesHigh Liner Foods Incorporated112/09/2011382.910 <t< th=""><th>Issuer Name</th><th>Security</th><th>Insider Name</th><th>Rel'n</th><th>Transaction Date</th><th>T/O</th><th>Unit Price</th><th>Date/Month End Holdings</th><th>Acquired/ Disposed</th></t<>	Issuer Name	Security	Insider Name	Rel'n	Transaction Date	T/O	Unit Price	Date/Month End Holdings	Acquired/ Disposed
Inc.         Common Shares         Scharfe, Bradley Nixon         3         13/09/2011         10         0.18         5.644.458         4.500           Censcape Capital Group         Common Shares         Scharfe, Bradley Nixon         3         15/09/2011         10         0.175         5.643.958         4.500           Censcape Capital Group         Common Shares         Scharfe, Bradley Nixon         3         15/09/2011         10         0.175         5.653.958         10.000           Censcape Capital Group         Common Shares         Scharfe, Bradley Nixon         3         15/09/2011         10         0.175         5.673.958         10.000           Generscape Capital Group         Common Shares         Scharfe, Bradley Nixon         3         15/09/2011         10         0.175         5.674.958         1.000           Generscape Capital Group         Common Shares         Scharfe, Bradley Nixon         3         16/09/2011         10         0.19         5.673.958         1.000           Generscape Capital Group         Common Shares         Skaarchuk, Ryan James         4         0/09/2011         10         0.187         5.197.958         1.000           Generscape Capital Group         Common Shares         Skaarchuk, Ryan James         4         0/09/2011		Common Shares	Scharfe, Bradley Nixon	3	14/09/2011	10	0.175	1,691,776	1,500
Inc.         Common Shares         Scharfe, Bradley Nixon         3         1309/2011         10         0.19         5,848,958         4,500           Gemessage Capital Group         Common Shares         Scharfe, Bradley Nixon         3         1509/2011         10         0.175         6,663,058         5,000           Greenscage Capital Group         Common Shares         Scharfe, Bradley Nixon         3         1509/2011         10         0.175         6,673,058         10,000           Greenscage Capital Group         Common Shares         Scharfe, Bradley Nixon         3         1509/2011         10         0.176         6,673,058         10,000           Greenscage Capital Group         Common Shares         Scharfe, Bradley Nixon         3         1509/2011         10         0.116         6,878,068         4,000           Greenscage Capital Group         Common Shares         Scharfe, Bradley Nixon         3         16/09/2011         10         0.116         6,878,068         10,000           Greenscage Capital Group         Common Shares         Scharfe, Bradley Nixon         3         16/09/2011         10         0.187         1,907,492         2,000           Greenscage Capital Group         Common Shares         Scharfe, Bradley Nixon         3,4,5         13/09/2		Common Shares	Scharfe, Bradley Nixon	3	15/09/2011	10	0.2	1,698,776	7,000
Inc.         Common Shares         Scharfe, Bradley Nixon         3         1509/2011         10         0.75         5.683,958         5.000           Greenscape Capital Group         Common Shares         Scharfe, Bradley Nixon         3         1509/2011         10         0.75         5.683,958         10.000           Greenscape Capital Group         Common Shares         Scharfe, Bradley Nixon         3         1509/2011         10         0.75         5.673,958         10.000           Greenscape Capital Group         Common Shares         Scharfe, Bradley Nixon         3         1509/2011         10         0.215         5.671,958         13.000           Greenscape Capital Group         Common Shares         Scharfe, Bradley Nixon         3         1609/2011         10         0.215         5.671,958         13.000           Greenscape Capital Group         Common Shares         Stuarchuk, Bryan James         4         09/09/2011         10         0.1877         1,914,492         2.000           Greenscape Capital Group         Common Shares         Stuarchuk, Bryan James         4         09/09/2011         10         0.1877         1,914,492         7.000           Res         Greenscape Capital Group         Common Shares         Stuarchuk, Bryan James         4		Common Shares	Scharfe, Bradley Nixon	3	13/09/2011	10	0.18	5,644,458	500
Inc.         Common Shares         Scharfe, Bradley Nixon         1         15/09/2011         10         0.2         5683/358         10.000           Greenscape Capital Group         Common Shares         Scharfe, Bradley Nixon         3         15/09/2011         10         0.175         5/73,958         10.000           Greenscape Capital Group         Common Shares         Scharfe, Bradley Nixon         3         15/09/2011         10         0.175         5/73,958         10.000           Greenscape Capital Group         Common Shares         Scharfe, Bradley Nixon         3         16/09/2011         10         0.215         5/69.958         10.000           Greenscape Capital Group         Common Shares         Scharfe, Bradley Nixon         3         16/09/2011         10         0.215         5/69.958         10.000           Greenscape Capital Group         Common Shares         Scharfe, Bradley Nixon         3         16/09/2011         10         0.1875         1.07/492         2.000           Greenscape Capital Group         Common Shares         Scharfe, Bradley Nixon         3         15/09/2011         10         0.1877         1.97/492         2.000           Greenscape Capital Group         Common Shares         Schaefe, Brand Lintome         1         3/09/09/2		Common Shares	Scharfe, Bradley Nixon	3	13/09/2011	10	0.19	5,648,958	4,500
Inc.         Common Shares         Schafe, Bradley Nixon         1         15/09/2011         10         0.175         5.873,988         10.00           Greenscage Capital Group         Common Shares         Schafe, Bradley Nixon         3         15/09/2011         10         0.175         5.873,988         1.000           Greenscage Capital Group         Common Shares         Schafe, Bradley Nixon         3         16/09/2011         10         0.195         5.873,988         1.000           Greenscage Capital Group         Common Shares         Schafe, Bradley Nixon         3         16/09/2011         10         0.195         1.570,1988         10.000           Greenscage Capital Group         Common Shares         Subsarchuk, Bryan James         4         09/09/2011         10         0.185         1.907,492         2.000           Greenscage Capital Group         Common Shares         Subsarchuk, Bryan James         4         09/09/2011         10         0.187         1.977,492         2.000           Greenscage Capital Group         Common Shares         Subsarchuk, Bryan James         4         09/09/2011         10         0.187         1.977,492         2.000           Greenscage Capital Group         Common Shares         Subsarchuk, Bryan James         4         09/09		Common Shares	Scharfe, Bradley Nixon	3	15/09/2011	10	0.175	5,653,958	5,000
Inc.         Cammon Shares         Schafe, Bradley Nixon         3         15/09/2011         10         0.165         5,674,988         1,000           Greenscape Capital Group         Cammon Shares         Schafe, Bradley Nixon         3         15/09/2011         10         0.195         5,674,988         4,000           Greenscape Capital Group         Cammon Shares         Schafe, Bradley Nixon         3         16/09/2011         10         0.195         5,674,988         4,000           Greenscape Capital Group         Cammon Shares         Schafe, Bradley Nixon         3         16/09/2011         10         0.185         1,905,492         1,000           Greenscape Capital Group         Cammon Shares         Susarchuk, Bryan James         4         09/09/2011         10         0.1875         1,907,492         2,000           Greenscape Capital Group         Cammon Shares         Susarchuk, Bryan James         4         09/09/2011         10         0.1875         1,907,492         2,000           Greenscape Capital Group         Cammon Shares         Susarchuk, Bryan James         4         09/09/2011         10         0.1875         1,947,492         7,000           Greenscape Capital Group         Cammon Shares         Susarchuk, Bryan James         3,4,5         13/0		Common Shares	Scharfe, Bradley Nixon	3	15/09/2011	10	0.2	5,663,958	10,000
Inc.         Common Shares         Scharfe, Bradley Nixon         3         15/09/2011         10         0.19         5.678.98         4.000           Inc.         Common Shares         Scharfe, Bradley Nixon         3         16/09/2011         10         0.215         5.691.98         10.000           Inc.         Common Shares         Scharfe, Bradley Nixon         3         16/09/2011         10         0.215         5.701.958         10.000           Inc.         Common Shares         Shuarchuk, Bryan James         4         09/09/2011         10         0.185         1,905.492         1,000           Greenscape Capital Group         Common Shares         Shuarchuk, Bryan James         4         09/09/2011         10         0.1857         1,914.492         7,000           Greenscape Capital Group         Common Shares         Shuarchuk, Bryan James         4         09/09/2011         10         0.1857         1,914.492         7,000           Greenscape Capital Group         Common Shares         Shuarchuk, Bryan James         4         09/09/2011         10         0.28         4,022.777         16.500           Grouphor Gold Common Shares         Shuarchuk, Bryan James         4         09/09/2011         00         2.00         0.00         2.		Common Shares	Scharfe, Bradley Nixon	3	15/09/2011	10	0.175	5,673,958	10,000
Inc.         Common Shares         Scharfe, Bradley Nixon         3         16/09/2011         10         0.215         5,591.958         13.000           Greenscape Capital Group         Common Shares         Scharfe, Bradley Nixon         3         16/09/2011         10         0.215         5,701.958         10.000           Greenscape Capital Group         Common Shares         Silusarchuk, Bryan James         4         09/09/2011         10         0.185         1,907.492         2,000           Greenscape Capital Group         Common Shares         Silusarchuk, Bryan James         4         09/09/2011         10         0.1857         1,914.492         7,000           Greenscape Capital Group         Common Shares         Silusarchuk, Bryan James         4         09/09/2011         10         0.1857         1,914.492         10,000           Greenscape Capital Group         Common Shares         Silusarchuk, Bryan James         4         09/09/2011         10         0.1857         1,914.492         10,000           Greenscape Capital Group         Common Shares         Jones, Steven K         5         0.809/2011         10         0.20.000         1,700.000         200.000         1,700.000         200.000         1,700.000         200.000         1,700.000         200.000		Common Shares	Scharfe, Bradley Nixon	3	15/09/2011	10	0.185	5,674,958	1,000
Inc.         Common Shares         Scharfe, Bradiey Nixon         3         16/09/2011         10         0.215         5,701,958         10.000           Greenscape Capital Group         Common Shares         Slusarchuk, Bryan James         4         09/09/2011         10         0.187         1,905,492         1,000           Greenscape Capital Group         Common Shares         Slusarchuk, Bryan James         4         09/09/2011         10         0.1857         1,907,492         2,000           Greenscape Capital Group         Common Shares         Slusarchuk, Bryan James         4         09/09/2011         10         0.1857         1,914,492         7,000           Inc.         Common Shares         Slusarchuk, Bryan James         4         09/09/2011         10         0.1857         1,914,492         10,000           Inc.         Common Shares         Slusarchuk, Bryan James         4         09/09/2011         10         0.28         4,022,747         16,500           Groupworks Financial Corp.         Common Shares         Jones, Steven K         5         08/09/2011         00         28         4,002,747         16,500           Growth Fund         Tust Units         Harvest Canadian Income         1         13/09/2011         10         0.3700		Common Shares	Scharfe, Bradley Nixon	3	15/09/2011	10	0.19	5,678,958	4,000
Inc.         Common Shares         Situsartoki, Bryan James         4         09/09/2011         10         0.185         1,905,492         1,000           Greenscape Capital Group Inc.         Common Shares         Situsartoki, Bryan James         4         09/09/2011         10         0.1857         1,907,492         2,000           Greenscape Capital Group Inc.         Common Shares         Situsartoki, Bryan James         4         09/09/2011         10         0.1857         1,914,492         7,000           Groupworks Financial Corp.         Common Shares         Situsartoki, Bryan James         4         09/09/2011         10         0.1857         1,914,492         10,000           Groupworks Financial Corp.         Common Shares         Situsartoki, Bryan James         4         09/09/2011         10         0.28         4,022,747         16,500           Grupworks Financial Corp.         Common Shares         Sitver K         5         0.809/2011         10         0.28         4,022,747         16,500           Gruphon Gold Corporation         Options         Yores Chandian Income         1         13/09/2011         10         0.28         4,022,747         16,500           Gruphon Fund         Harvest Canadian Income & Trust Uhits         Harvest Canadian Income & Trust Uhits		Common Shares	Scharfe, Bradley Nixon	3	16/09/2011	10	0.215	5,691,958	13,000
Inc.         Res         Res         Res         Res           Greenscape Capital Group         Common Shares         Slusarchuk, Bryan James         4         09/09/2011         10         0.1875         1.907,492         2.000           Greenscape Capital Group         Common Shares         Slusarchuk, Bryan James         4         09/09/2011         10         0.1857         1.914,492         7.000           Groupworks Financial Corp.         Common Shares         Slusarchuk, Bryan James         4         09/09/2011         10         0.28         4.027,477         16.500           Groupworks Financial Corp.         Common Shares         Goldberg, Laurie Marc         3.4,5         13/09/2011         10         0.28         4.027,477         16.500           Groupworks Financial Corp.         Common Shares         Slusarchuk, Bryan James         4         13/09/2011         10         0.28         4.027,477         16.500           Harvest Canadian Income         Trust Units         Growth Fund         1         13/09/2011         10         0.300         300         300         300         300         300         300         300         300         300         300         300         300         300         300         300         300 <t< td=""><td></td><td>Common Shares</td><td>Scharfe, Bradley Nixon</td><td>3</td><td>16/09/2011</td><td>10</td><td>0.215</td><td>5,701,958</td><td>10,000</td></t<>		Common Shares	Scharfe, Bradley Nixon	3	16/09/2011	10	0.215	5,701,958	10,000
Inc.         Res           Greenscape Capital Group         Common Shares         Silusarchuk, Bryan James         4         09/09/2011         10         0.1857         1.914.492         7,000           Greenscape Capital Group         Common Shares         Silusarchuk, Bryan James         4         09/09/2011         10         0.1857         1.914.492         7,000           Greenscape Capital Group         Common Shares         Goldberg, Laurie Marc         3.4,5         13/09/2011         10         0.28         4.022,747         16,500           Groupworks Financial Corp.         Common Shares         Goldberg, Laurie Marc         3,4,5         13/09/2011         55         1.700,000         -200,000           Harvest Canadian Income &         Trust Units         Farcet Canadian Income         1         13/09/2011         10         3,700         3,700           Growth Fund         Harvest Canadian Income &         Trust Units         K Growth Fund         1         14/09/2011         10         0.08         110.000         12.000           Harvest Canadian Income &         Trust Units         K Growth Fund         4         5         23/03/2010         11         -         7,800           Harvest Canadian Income &         Trust Units         K Growth Fund		Common Shares		4	09/09/2011	10	0.185	1,905,492	1,000
Inc.         Rees         Number of the second secon		Common Shares		4	09/09/2011	10	0.1875	1,907,492	2,000
Inc.         Rees         Rees <th< td=""><td></td><td>Common Shares</td><td></td><td>4</td><td>09/09/2011</td><td>10</td><td>0.1857</td><td>1,914,492</td><td>7,000</td></th<>		Common Shares		4	09/09/2011	10	0.1857	1,914,492	7,000
Gryphon Gold Corporation Halo Resources Ltd.         Options Warrants         Jones, Steven K         5         08/09/2011         00         200,000           Havest Canadian Income & Growth Fund         Trust Units         Harvest Canadian Income & & Growth Fund         1         13/09/2011         10         300         200,000           Harvest Canadian Income & Growth Fund         Trust Units         Harvest Canadian Income & & Growth Fund         1         13/09/2011         10         3,700		Common Shares		4	09/09/2011	10	0.19	1,924,492	10,000
Haio         Resources Lid.         Warrants         Pinetree Capital Lid.         3         2006/2011         55         1,700,000         -200,000           Harvest Canadian Income & Growth Fund         Trust Units         Harvest Canadian Income         1         13/09/2011         10         300         300           Harvest Canadian Income & Growth Fund         Trust Units         Harvest Canadian Income         1         13/09/2011         38         0         -300           Harvest Canadian Income & Growth Fund         Trust Units         Harvest Canadian Income         1         14/09/2011         38         0         -3,700           Growth Fund         Trust Units         Harvest Canadian Income         1         14/09/2011         38         0         -3,700           Growth Fund         Corwth Fund         4,5         0         14/09/2011         30         0.065         120,000         120,000         120,000         10,000         120,000         10,000         120,000         10,000         120,000         10,000         120,000         10,000         120,000         10,000         120,000         10,000         120,000         10,000         120,000         10,000         120,000         10,000         120,900         10,000         120,900	Groupworks Financial Corp.	Common Shares	Goldberg, Laurie Marc	3, 4, 5	13/09/2011	10	0.28	4,022,747	16,500
Growth Fund& Growth FundHarvest Canadian Income & Growth FundTrust UnitsHarvest Canadian Income & Growth Fund113/09/2011380-300Harvest Canadian Income & Growth FundTrust UnitsHarvest Canadian Income114/09/2011103,7003,700Harvest Canadian Income & Growth FundTrust UnitsHarvest Canadian Income114/09/2011100.08110,00012,000Harvest Canadian Income & Growth FundCommon SharesEdgar, Garth William4,513/09/2011100.085120,00012,000Hawkstone Energy Corp. Common SharesCommon SharesEdgar, Garth William4,523/03/201011-789,622Heatherdale Resources Ltd.Common SharesCopeland, David James4,525/06/201011-789,622Heatherdale Resources Ltd.Common SharesCopeland, David James4,525/06/201011-749,622Heatherdale Resources Ltd.Common SharesCopeland, David James4,525/06/201011-749,622Heatherdale Resources Ltd.Common SharesCopeland, David James4,525/06/201011-319,399Heatherdale Resources Ltd.Common SharesCopeland, David James4,525/06/201011-319,399Heatherdale Resources Ltd.Common SharesCopeland, David James4,525/06/201011-319,399High Liner FoodsNon-Voting SharesHigh Liner Foods109/09/20113813			,					,	-200,000
Growth Fund& Growth FundNumber of the second		Trust Units		1	13/09/2011	10		300	300
Growth Fund& Growth FundHarvest Canadian Income & Growth FundTrust UnitsHarvest Canadian Income & Growth Fund114/09/2011380-3,700Harvest Canadian Income Hawkstone Energy Corp. Common SharesEdgar, Garth William4,508/09/2011100.085110,00012,000Heatherdale Resources Ltd.Common SharesEdgar, Garth William4,523/03/201011-789,622Heatherdale Resources Ltd.Common SharesCopeland, David James4,523/03/201011-789,622Heatherdale Resources Ltd.Common SharesCopeland, David James4,525/06/201011-789,622Heatherdale Resources Ltd.Common SharesCopeland, David James4,525/06/201011-789,622Heatherdale Resources Ltd.Common SharesCopeland, David James4,525/06/201011-749,622Heatherdale Resources Ltd.Common SharesCopeland, David James4,525/06/201011-319,397Heatherdale Resources Ltd.Common SharesCopeland, David James4,525/06/201011-319,399High Desert GoldCommon SharesFitch, Ralph Gordon4,514/09/2011100.281,995,00040,000CorporatedNon-Voting SharesHigh Liner Foods109/09/20113813.38800800IncorporatedNon-Voting SharesHigh Liner Foods10.18721,0001,000IncorporatedNon-Voting Shar		Trust Units		1	13/09/2011	38		0	-300
Growth Fund         & Growth Fund           Hawkstone Energy Corp.         Common Shares         Edgar, Garth William         4, 5         08/09/2011         10         0.08         110,000         12,000           Heatherdale Resources Ltd.         Common Shares         Edgar, Garth William         4, 5         23/03/2010         11         0.085         120,000         12,000         12,000           Heatherdale Resources Ltd.         Common Shares         Copeland, David James         4, 5         23/03/2010         11         -789,622           Heatherdale Resources Ltd.         Common Shares         Copeland, David James         4, 5         25/06/2010         11         -789,622           Heatherdale Resources Ltd.         Common Shares         Copeland, David James         4, 5         25/06/2010         11         -7319,397           Heatherdale Resources Ltd.         Common Shares         Copeland, David James         4, 5         25/06/2010         11         -319,393           Heatherdale Resources Ltd.         Common Shares         Copeland, David James         4, 5         25/06/2010         11         -319,393           Heatherdale Resources Ltd.         Common Shares         Fitch, Ralph Gordon         4, 5         14/09/2011         10         0.28         1,995,000		Trust Units		1	14/09/2011	10		3,700	3,700
Hawkstone Energy Corp. Heatherdale Resources Ltd.Common Shares Common SharesEdgar, Garth William Copeland, David James4, 5 4, 513/09/2011 23/03/2010100.065 120,000120,000 -789,622Heatherdale Resources Ltd.Common SharesCopeland, David James4, 523/03/201011-769,622Heatherdale Resources Ltd.Common SharesCopeland, David James4, 525/06/201011-14,428,416Heatherdale Resources Ltd.Common SharesCopeland, David James4, 525/06/201011-319,397Heatherdale Resources Ltd.Common SharesCopeland, David James4, 525/06/201011-319,399Heatherdale Resources Ltd.Common SharesCopeland, David James4, 525/06/201011-319,399Heatherdale Resources Ltd.Common SharesCopeland, David James4, 525/06/201011-319,399High Desert Gold CorporationCommon SharesFitch, Ralph Gordon4, 514/09/2011100.281,995,00040,000Non-Voting SharesHigh Liner Foods Incorporated109/09/20113813.38800800800High Liner Foods IncorporatedNon-Voting SharesHigh Liner Foods Incorporated112/09/20113812.911,0001,000High Liner Foods Incorporated112/09/2011380-1,0001,0001,0001,000High Liner Foods Incorporated112/09/2011380		Trust Units		1	14/09/2011	38		0	-3,700
Heatherdale Resources Ltd.Common SharesCopeland, David James4, 523/03/201011-789,622Heatherdale Resources Ltd.Common SharesCopeland, David James4, 523/03/201011-789,622Heatherdale Resources Ltd.Common SharesCopeland, David James4, 525/06/201011-1,428,418Heatherdale Resources Ltd.Common SharesCopeland, David James4, 525/06/201011-319,397Heatherdale Resources Ltd.Common SharesCopeland, David James4, 525/06/201011-319,399Heatherdale Resources Ltd.Common SharesCopeland, David James4, 525/06/201011-319,399Heatherdale Resources Ltd.Common SharesCopeland, David James4, 525/06/201011-319,399Heatherdale Resources Ltd.Common SharesFitch, Ralph Gordon4, 514/09/2011100.281,995,00040,000CorporationNon-Voting SharesHigh Liner Foods109/09/20113813.38800800noorporatedHigh Liner FoodsNon-Voting SharesHigh Liner Foods112/09/20113812.911,0001,000IncorporatedNon-Voting SharesHigh Liner Foods112/09/20113812.911,0001,000IncorporatedNon-Voting SharesHigh Liner Foods112/09/20113812.911,0001,000IncorporatedNon-Voting SharesCurrie, Donald James4, 5 </td <td></td> <td></td> <td>0</td> <td></td> <td></td> <td></td> <td></td> <td>,</td> <td>,</td>			0					,	,
Heatherdale Resources Ltd.Common SharesCopeland, David James4, 525/06/201011-1,428,418Heatherdale Resources Ltd.Common SharesCopeland, David James4, 525/06/201011-319,397Heatherdale Resources Ltd.Common SharesCopeland, David James4, 525/06/201011-319,399Heatherdale Resources Ltd.Common SharesCopeland, David James4, 525/06/201011-319,399High Desert Gold CorporationCommon SharesFitch, Ralph Gordon4, 514/09/2011100.281,995,00040,000High Liner Foods IncorporatedNon-Voting SharesHigh Liner Foods109/09/20113813.38800800High Liner Foods IncorporatedNon-Voting SharesHigh Liner Foods109/09/20113812.911,0001,000High Liner Foods IncorporatedNon-Voting SharesHigh Liner Foods112/09/2011380-1,000High Liner Foods IncorporatedNon-Voting SharesHigh Liner Foods112/09/2011380-1,000High Liner Foods IncorporatedNon-Voting SharesHigh Liner Foods10.0.185721,0001,000High Liner Foods IncorporatedCommon SharesCurrie, Donald James4, 507/09/2011100.185721,0005,000Hillcrest Resources Ltd.Common Shares Urrie, Donald James4, 507/09/2011100.185726,0005,000 <tr< td=""><td>0, 1</td><td></td><td><b>U</b></td><td>,</td><td></td><td></td><td>0.065</td><td>120,000</td><td>,</td></tr<>	0, 1		<b>U</b>	,			0.065	120,000	,
Heatherdale Resources Ltd.Common SharesCopeland, David James4, 525/06/201011-319,397Heatherdale Resources Ltd.Common SharesCopeland, David James4, 525/06/201011-319,399Heatherdale Resources Ltd.Common SharesCopeland, David James4, 525/06/201011-319,399High Desert Gold CorporationCommon SharesFitch, Ralph Gordon4, 514/09/2011100.281,995,00040,000High Liner Foods IncorporatedNon-Voting SharesHigh Liner Foods Incorporated109/09/20113813.38800800High Liner Foods IncorporatedNon-Voting SharesHigh Liner Foods Incorporated109/09/20113812.911,0001,000High Liner Foods IncorporatedNon-Voting SharesHigh Liner Foods Incorporated112/09/20113812.911,0001,000High Liner Foods IncorporatedNon-Voting SharesHigh Liner Foods Incorporated112/09/20113812.911,0001,000High Liner Foods IncorporatedNon-Voting SharesHigh Liner Foods Incorporated112/09/20113812.911,0001,000Hillcrest Resources Ltd.Common Shares Currie, Donald James4, 507/09/2011100.18721,00010,000Hillcrest Resources Ltd.Common Shares Currie, Donald James4, 507/09/2011100.185726,0005,000Homburg Canada Real<	Heatherdale Resources Ltd.	Common Shares	Copeland, David James	4, 5	23/03/2010	11			-789,622
Heatherdale Resources Ltd.Common SharesCopeland, David James4, 525/06/201011-319,399Heatherdale Resources Ltd.Common SharesCopeland, David James4, 525/06/201011-319,399High Desert Gold CorporationCommon SharesFitch, Ralph Gordon4, 514/09/2011100.281,995,00040,000High Liner Foods IncorporatedNon-Voting SharesHigh Liner Foods109/09/20113813.38800800IncorporatedNon-Voting SharesHigh Liner Foods109/09/20113813.38800800IncorporatedNon-Voting SharesHigh Liner Foods109/09/20113812.911,0001,000IncorporatedNon-Voting SharesHigh Liner Foods112/09/20113812.911,0001,000IncorporatedNon-Voting SharesHi	Heatherdale Resources Ltd.	Common Shares	Copeland, David James	4, 5	25/06/2010	11			-1,428,418
Heatherdale Resources Ltd.Common SharesCopeland, David James4, 525/06/201011-319,399High Desert Gold CorporationCommon SharesFitch, Ralph Gordon4, 514/09/2011100.281,995,00040,000High Liner Foods IncorporatedNon-Voting SharesHigh Liner Foods Incorporated109/09/20113813.38800800High Liner Foods IncorporatedNon-Voting SharesHigh Liner Foods Incorporated109/09/20113813.38800800High Liner Foods IncorporatedNon-Voting SharesHigh Liner Foods Incorporated109/09/20113812.911,0001,000High Liner Foods IncorporatedNon-Voting SharesHigh Liner Foods Incorporated112/09/20113812.911,0001,000High Liner Foods IncorporatedNon-Voting SharesHigh Liner Foods Incorporated112/09/2011380-1,000High Liner Foods IncorporatedNon-Voting SharesHigh Liner Foods Incorporated112/09/2011380-1,000High Liner Foods IncorporatedNon-Voting SharesCurrie, Donald James4, 507/09/2011100.18721,00010,000Hillcrest Resources Ltd. Homburg Canada Real Estate Investment TrustCommon Shares Trust UnitsCurrie, Canada Real Homburg, Richard309/09/2011100-11,813,86Homburg Canada Real Estate Investment TrustTrust UnitsPr	Heatherdale Resources Ltd.	Common Shares	Copeland, David James	4, 5	25/06/2010	11			-319,397
High Desert Gold CorporationCommon SharesFitch, Ralph Gordon4, 514/09/2011100.281,995,00040,000High Liner Foods IncorporatedNon-Voting SharesHigh Liner Foods Incorporated109/09/20113813.38800800High Liner Foods IncorporatedNon-Voting SharesHigh Liner Foods Incorporated109/09/20113813.38800800High Liner Foods IncorporatedNon-Voting SharesHigh Liner Foods Incorporated109/09/2011380-800High Liner Foods IncorporatedNon-Voting SharesHigh Liner Foods Incorporated112/09/20113812.911,0001,000High Liner Foods IncorporatedNon-Voting SharesHigh Liner Foods Incorporated112/09/2011380-1,000High Liner Foods IncorporatedNon-Voting SharesHigh Liner Foods Incorporated112/09/2011380-1,000High Liner Foods IncorporatedNon-Voting SharesHigh Liner Foods Incorporated112/09/2011380-1,000High Liner Foods IncorporatedNon-Voting SharesCurrie, Donald James4, 507/09/2011100.18721,00010,000Hillcrest Resources Ltd. Homburg Canada Real Estate Investment TrustTrust UnitsHomburg, Richard309/09/2011900-11,813,86Homburg Canada Real Estate Investment TrustTrust UnitsPrentice, Karen A.4 <t< td=""><td>Heatherdale Resources Ltd.</td><td>Common Shares</td><td>Copeland, David James</td><td>4, 5</td><td>25/06/2010</td><td>11</td><td></td><td></td><td>-319,399</td></t<>	Heatherdale Resources Ltd.	Common Shares	Copeland, David James	4, 5	25/06/2010	11			-319,399
CorporationHigh Liner Foods IncorporatedNon-Voting SharesHigh Liner Foods Incorporated109/09/20113813.38800800High Liner Foods IncorporatedNon-Voting SharesHigh Liner Foods Incorporated109/09/20113813.38800800High Liner Foods IncorporatedNon-Voting SharesHigh Liner Foods Incorporated109/09/20113812.911,000-800High Liner Foods IncorporatedNon-Voting SharesHigh Liner Foods Incorporated112/09/20113812.911,0001,000High Liner Foods IncorporatedNon-Voting SharesHigh Liner Foods Incorporated112/09/20113812.911,0001,000High Liner Foods IncorporatedNon-Voting SharesHigh Liner Foods Incorporated112/09/2011380-1,000High Liner Foods IncorporatedNon-Voting SharesCurrie, Donald James4, 507/09/2011100.185726,0005,000Hillcrest Resources Ltd. Homburg Canada Real Estate Investment TrustTrust UnitsHomburg, Richard309/09/2011900-11,813,86Homburg Canada Real Estate Investment TrustTrust UnitsPrentice, Karen A.413/09/20111511.55,1002,600	Heatherdale Resources Ltd.	Common Shares	Copeland, David James	4, 5	25/06/2010	11			-319,399
High Liner Foods IncorporatedNon-Voting SharesHigh Liner Foods Incorporated109/09/20113813.38800800High Liner Foods IncorporatedNon-Voting SharesHigh Liner Foods Incorporated109/09/20113813.38800800High Liner Foods IncorporatedNon-Voting SharesHigh Liner Foods Incorporated109/09/20113812.911,000-800High Liner Foods IncorporatedNon-Voting SharesHigh Liner Foods Incorporated112/09/20113812.911,0001,000High Liner Foods IncorporatedNon-Voting SharesHigh Liner Foods Incorporated112/09/20113812.911,0001,000High Liner Foods IncorporatedNon-Voting SharesHigh Liner Foods Incorporated112/09/2011380-1,000High Liner Foods IncorporatedNon-Voting SharesCurrie, Donald James4, 507/09/2011100.185726,0005,000Hillcrest Resources Ltd. Homburg Canada Real Estate Investment TrustTrust UnitsPrentice, Karen A.413/09/20111511.55,1002,600		Common Shares	Fitch, Ralph Gordon	4, 5	14/09/2011	10	0.28	1,995,000	40,000
High Liner Foods IncorporatedNon-Voting SharesHigh Liner Foods Incorporated109/09/2011380-800High Liner Foods IncorporatedNon-Voting SharesHigh Liner Foods Incorporated112/09/20113812.911,0001,000High Liner Foods IncorporatedNon-Voting SharesHigh Liner Foods Incorporated112/09/20113812.911,0001,000High Liner Foods IncorporatedNon-Voting SharesHigh Liner Foods Incorporated112/09/2011380-1,000Hildrest Resources Ltd.Common SharesCurrie, Donald James4, 507/09/2011100.18721,00010,000Homburg Canada Real Estate Investment TrustTrust UnitsHomburg, Richard309/09/2011900-11,813,86Homburg Canada Real Estate Investment TrustTrust UnitsPrentice, Karen A.413/09/20111511.55,1002,600	High Liner Foods	Non-Voting Shares	0	1	09/09/2011	38	13.38	800	800
High Liner Foods IncorporatedNon-Voting SharesHigh Liner Foods Incorporated112/09/20113812.911,0001,000High Liner Foods IncorporatedNon-Voting SharesHigh Liner Foods Incorporated112/09/2011380-1,000High Liner Foods IncorporatedNon-Voting SharesHigh Liner Foods Incorporated112/09/2011380-1,000Hillcrest Resources Ltd.Common SharesCurrie, Donald James4, 507/09/2011100.18721,00010,000Homburg Canada Real Estate Investment TrustTrust UnitsHomburg, Richard309/09/2011900-11,813,86Homburg Canada Real Estate Investment TrustTrust UnitsPrentice, Karen A.413/09/20111511.55,1002,600	High Liner Foods	Non-Voting Shares	High Liner Foods	1	09/09/2011	38		0	-800
High Liner Foods IncorporatedNon-Voting SharesHigh Liner Foods Incorporated112/09/2011380-1,000Hildrest Resources Ltd.Common SharesCurrie, Donald James4,507/09/2011100.18721,00010,000Hillcrest Resources Ltd.Common SharesCurrie, Donald James4,507/09/2011100.185726,0005,000Homburg Canada Real Estate Investment TrustTrust UnitsHomburg, Richard309/09/2011900-11,813,861Homburg Canada Real Estate Investment TrustTrust UnitsPrentice, Karen A.413/09/20111511.55,1002,600	High Liner Foods	Non-Voting Shares	High Liner Foods	1	12/09/2011	38	12.91	1,000	1,000
Hillcrest Resources Ltd.Common SharesCurrie, Donald James4, 507/09/2011100.18721,00010,000Hillcrest Resources Ltd.Common SharesCurrie, Donald James4, 507/09/2011100.185726,0005,000Homburg Canada RealTrust UnitsHomburg, Richard309/09/2011900-11,813,86Homburg Canada RealTrust UnitsPrentice, Karen A.413/09/20111511.55,1002,600	High Liner Foods	Non-Voting Shares	High Liner Foods	1	12/09/2011	38		0	-1,000
Hillcrest Resources Ltd. Homburg Canada Real Estate Investment TrustCommon Shares Trust UnitsCurrie, Donald James Homburg, Richard4, 5 307/09/201110 00.185 0726,000 05,000 -11,813,86Homburg Canada Real Estate Investment TrustTrust UnitsHomburg, Richard3 009/09/2011900-11,813,86Homburg Canada Real Estate Investment TrustTrust UnitsPrentice, Karen A.413/09/20111511.55,1002,600	•	Common Shares		4, 5	07/09/2011	10	0.18	721,000	10,000
Estate Investment Trust Homburg Canada Real Trust Units Prentice, Karen A. 4 13/09/2011 15 11.5 5,100 2,600 Estate Investment Trust	Hillcrest Resources Ltd.	Common Shares	Currie, Donald James	4, 5	07/09/2011	10		726,000	5,000
Estate Investment Trust	Estate Investment Trust								-11,813,866
Home Capital Group Inc.Common SharesAhlvik, Christer502/09/20113548.374,18517	Estate Investment Trust	i rust Units	Prentice, Karen A.		13/09/2011	15	11.5	5,100	
	Home Capital Group Inc.	Common Shares	Ahlvik, Christer	5	02/09/2011	35	48.37	4,185	17

Issuer Name	Security	Insider Name	Rel'n	Transaction Date	T/O	Unit Price	Date/Month End Holdings	Acquired/ Disposed
Home Capital Group Inc.	Common Shares	Copperthwaite, Stephen	5	02/09/2011	30	48.417	5,957	20
Home Capital Group Inc.	Common Shares	Copperthwaite, Stephen	5	02/09/2011	35	48.37	5,969	12
Home Capital Group Inc.	Common Shares	Copperthwaite, Stephen	5	02/09/2011	30	48.417	84	5
Home Capital Group Inc.	Common Shares	Decina, Pino	5	02/09/2011	30	48.417	483	2
Home Capital Group Inc.	Common Shares	Decina, Pino	5	02/09/2011	35	48.37	486	3
Home Capital Group Inc.	Common Shares	Decina, Pino	5	02/09/2011	30	48.417	213	1
			5					49
Home Capital Group Inc.	Common Shares	Mosko, Brian Robert		02/09/2011	30	48.417	1,993	
Home Capital Group Inc.	Common Shares	Mosko, Brian Robert	5	02/09/2011	35	48.37	2,001	8
Home Capital Group Inc.	Common Shares	Reid, Martin	5	02/09/2011	30	48.417	4,132	51
Home Capital Group Inc.	Common Shares	Reid, Martin	5	02/09/2011	35	48.37	4,149	17
Home Capital Group Inc.	Common Shares	Soloway, Gerald M.	4, 5	02/09/2011	30	48.417	294,281	66
Home Capital Group Inc.	Common Shares	Soloway, Gerald M.	4, 5	02/09/2011	35	48.37	294,396	115
Huntingdon Real Estate Investment Trust	Units	Fried, Albert	3	02/09/2011	37			-22,000
Huntingdon Real Estate Investment Trust	Units	Fried, Albert	3	02/09/2011	37		1,399,026	-19,535
Huntingdon Real Estate Investment Trust	Units	Fried, Albert	3	13/09/2011	11	6.85	1,338,126	-60,900
Hy Lake Gold Inc.	Common Shares	Consolidated International Investment Holdings Inc.	3	09/09/2011	10	0.25	480,000	-75,000
Hy Lake Gold Inc.	Common Shares	Consolidated International Investment Holdings Inc.	3	12/09/2011	10	0.24	452,000	-28,000
Hy Lake Gold Inc.	Common Shares	Consolidated International Investment Holdings Inc.	3	13/09/2011	10	0.24	402,000	-50,000
IAMGOLD Corporation	Options	Donnelly, Michael	5	08/09/2011	51	6.4	271.316	10,000
•	•						,	,
IAMGOLD Corporation	Options	Donnelly, Michael	5	08/09/2011	51	6.4	261,316	-10,000
IGM Financial Inc.	Common Shares	Merchand, Edward	7	12/09/2011	51	19.834	18,755	1,000
IGM Financial Inc.	Common Shares	Merchand, Edward	7	12/09/2011	51	43.07	17,755	-1,000
IGM Financial Inc.	Common Shares	Merchand, Edward	7	12/09/2011	51	19.834	17,855	100
IGM Financial Inc.	Common Shares	Merchand, Edward	7	12/09/2011	51	43.06	17,755	-100
IGM Financial Inc.	Common Shares	Merchand, Edward	7	12/09/2011	51	19.834	17,855	100
IGM Financial Inc.	Common Shares	Merchand, Edward	7	12/09/2011	51	43.04	17,755	-100
IGM Financial Inc.	Common Shares	Merchand, Edward	7	12/09/2011	51	19.834	17,908	153
IGM Financial Inc.	Common Shares	Merchand, Edward	7	12/09/2011	51	43.03	17,755	-153
IGM Financial Inc.	Common Shares	Merchand, Edward	7	12/09/2011	51	19.834	18,355	600
IGM Financial Inc.	Common Shares	Merchand, Edward	7	12/09/2011	51	43.02	17,755	-600
IGM Financial Inc.	Common Shares	Merchand, Edward	7	12/09/2011	51	19.834	18,555	800
		· ·						
IGM Financial Inc.	Common Shares	Merchand, Edward	7	12/09/2011	51	43	17,755	-800
IGM Financial Inc.	Common Shares	Merchand, Edward	7	12/09/2011	51	19.834	17,855	100
IGM Financial Inc.	Common Shares	Merchand, Edward	7	12/09/2011	51	42.98	17,755	-100
IGM Financial Inc.	Common Shares	Merchand, Edward	7	12/09/2011	51	19.834	18,455	700
IGM Financial Inc.	Common Shares	Merchand, Edward	7	12/09/2011	51	42.916	17,755	-700
IGM Financial Inc.	Common Shares	Merchand, Edward	7	12/09/2011	51	19.834	17,847	92
IGM Financial Inc.	Common Shares	Merchand, Edward	7	12/09/2011	51	42.91	17,755	-92
IGM Financial Inc.	Options	Merchand, Edward	7	12/09/2011	51	19.834	92,620	-1,000
IGM Financial Inc.	Options	Merchand, Edward	7	12/09/2011	51	19.834	92,520	-100
IGM Financial Inc.	Options	Merchand, Edward	7	12/09/2011	51	19.834	92,420	-100
	•						,	
IGM Financial Inc.	Options	Merchand, Edward	7	12/09/2011	51	19.834	92,267	-153
IGM Financial Inc.	Options	Merchand, Edward	7	12/09/2011	51	19.834	91,667	-600
IGM Financial Inc.	Options	Merchand, Edward	7	12/09/2011	51	19.834	90,867	-800
IGM Financial Inc.	Options	Merchand, Edward	7	12/09/2011	51	19.834	90,767	-100
IGM Financial Inc.	Options	Merchand, Edward	7	12/09/2011	51	19.834	90,067	-700
IGM Financial Inc.	Options	Merchand, Edward	7	12/09/2011	51	19.834	89,975	-92
IGM Financial Inc.	Options	Merchand, Edward	7	15/09/2011	51	19.834	84,975	-5,000
IGM Financial Inc.	Common Shares	Murdoch, Robert Charles	5	15/09/2011	30	43.68	95	-420
Immunotec Inc. (formerly	Options Régime d'options		4	08/09/2011	50	0.24	00	500,000
Magistral Biotech Inc.) Immunotec Inc. (formerly Magistral Biotech Inc.)	Options Régime d'options	Henry, Robert	4	08/09/2011	50	0.24	775,000	500,000
Immunotec Inc. (formerly Magistral Biotech Inc.)	Options Régime d'options	Orr, Charles Lee	4	08/09/2011	50	0.24		25,000
Immunotec Inc. (formerly Magistral Biotech Inc.)	Options Régime d'options		4	08/09/2011	50	0.24	100,000	25,000
Imperial Oil Limited	Common Shares	Olsen, Robert Courtney	4	14/09/2011	10	37.8	20,000	2,000
Inca One Metals Corp.	Common Shares	Kelly, Edward John	4	14/09/2011	10	0.34	1,371,511	10,500
Inca One Metals Corp.	Common Shares	Kelly, Edward John	4	14/09/2011	10	0.35	1,372,011	500
INDEXPLUS Dividend Fund	Trust Units	Indexplus Dividend Fund	1	09/09/2011	38	10.87	374,900	9,600
INDEXPLUS Dividend Fund	Trust Units	Indexplus Dividend Fund	1	12/09/2011	38	10.78	379,400	4,500

Issuer Name	Security	Insider Name	Rel'n	Transaction Date	T/O	Unit Price	Date/Month End Holdings	Acquired/ Disposed
INDEXPLUS Dividend Fund	Trust Units	Indexplus Dividend Fund	1	13/09/2011	38	10.94	391,300	11,900
INDEXPLUS Dividend Fund	Trust Units	Indexplus Dividend Fund	1	14/09/2011	38	10.43	399,200	7,900
INDEXPLUS Dividend Fund	Trust Units	Indexplus Dividend Fund	1	15/09/2011	38	10.4	401,300	2,100
Indexplus Income Fund Indexplus Income Fund Indexplus Income Fund Industrial Alliance Insurance and Financial Services inc.	Trust Units Trust Units Trust Units Common Shares	IndexPlus Income Fund IndexPlus Income Fund IndexPlus Income Fund Brodeur, Pierre	1 1 1 4	09/09/2011 12/09/2011 14/09/2011 13/09/2011	38 38 38 10	12.2 12.01 11.93 32.327	29,643,853 29,646,953 29,648,153 30,500	600 3,100 1,200 2,000
Industrial Alliance Insurance and Financial Services inc.	Common Shares	Parent, Jacques	5	12/09/2011	51	22.81	8,700	5,000
Industrial Alliance Insurance and Financial Services inc.	Common Shares	Parent, Jacques	5	12/09/2011	10	32.5	3,700	-5,000
Industrial Alliance Insurance and Financial Services inc.	Common Shares	Parent, Jacques	5	13/09/2011	51	22.81	6,000	2,300
Industrial Alliance Insurance and Financial Services inc.	Common Shares	Parent, Jacques	5	13/09/2011	10	32.25	3,700	-2,300
Industrial Alliance Insurance and Financial Services inc.	Common Shares	Parent, Jacques	5	13/09/2011	51	22.81	4,200	500
Industrial Alliance Insurance and Financial Services inc.	Common Shares	Parent, Jacques	5	13/09/2011	10	31.97	3,700	-500
Industrial Alliance Insurance and Financial Services inc.	Common Shares	Parent, Jacques	5	13/09/2011	51	22.81	3,900	200
Industrial Alliance Insurance and Financial Services inc.	Common Shares	Parent, Jacques	5	13/09/2011	10	31.91	3,700	-200
Industrial Alliance Insurance and Financial Services inc.	Options	Parent, Jacques	5	12/09/2011	51	22.81	122,000	-5,000
Industrial Alliance Insurance and Financial Services inc.	Options	Parent, Jacques	5	13/09/2011	51	22.81	119,700	-2,300
Industrial Alliance Insurance and Financial Services inc.	Options	Parent, Jacques	5	13/09/2011	51	22.81	119,200	-500
Industrial Alliance Insurance and Financial Services inc.	Options	Parent, Jacques	5	13/09/2011	51	22.81	119,000	-200
Industrial Alliance Insurance and Financial Services inc.		Stickney, Michael Lee	5	12/09/2011	51	22.81	9,250	4,000
Industrial Alliance Insurance and Financial Services inc.		Stickney, Michael Lee	5	12/09/2011	10	31.98	5,250	-4,000
Industrial Alliance Insurance and Financial Services inc.		Stickney, Michael Lee	5	12/09/2011	51	22.81	9,250	4,000
Industrial Alliance Insurance and Financial Services inc.		Stickney, Michael Lee	5	12/09/2011	10	31.952	5,250	-4,000
Industrial Alliance Insurance and Financial Services inc.		Stickney, Michael Lee	5	13/09/2011	51	22.81	7,250	2,000
Industrial Alliance Insurance and Financial Services inc.	Common Shares	Stickney, Michael Lee	5	13/09/2011	10	31.962	5,250	-2,000
Industrial Alliance Insurance and Financial Services inc.	Common Shares	Stickney, Michael Lee	5	13/09/2011	51	22.81	7,250	2,000
Industrial Alliance Insurance and Financial Services inc.	Common Shares	Stickney, Michael Lee	5	13/09/2011	10	32.381	5,250	-2,000

Issuer Name	Security	Insider Name	Rel'n	Transaction Date	T/O	Unit Price	Date/Month End Holdings	Acquired/ Disposed
Industrial Alliance Insurance and Financial Services inc.	Common Shares	Stickney, Michael Lee	5	14/09/2011	51	22.81	7,250	2,000
Industrial Alliance Insurance and Financial Services inc.	Common Shares	Stickney, Michael Lee	5	14/09/2011	10	31.5	5,250	-2,000
Industrial Alliance Insurance and Financial Services inc.	Common Shares	Stickney, Michael Lee	5	15/09/2011	51	22.81	7,250	2,000
Industrial Alliance Insurance and Financial Services inc.	Common Shares	Stickney, Michael Lee	5	15/09/2011	10	31.756	5,250	-2,000
Industrial Alliance Insurance and Financial Services inc.	Options	Stickney, Michael Lee	5	12/09/2011	51	22.81	239,000	-4,000
Industrial Alliance Insurance and Financial Services inc.	Options	Stickney, Michael Lee	5	12/09/2011	51	22.81	235,000	-4,000
Industrial Alliance Insurance and Financial Services inc.	Options	Stickney, Michael Lee	5	13/09/2011	51	22.81	233,000	-2,000
Industrial Alliance Insurance and Financial Services inc.	Options	Stickney, Michael Lee	5	13/09/2011	51	22.81	231,000	-2,000
Industrial Alliance Insurance and Financial Services inc.	Options	Stickney, Michael Lee	5	14/09/2011	51	22.81	229,000	-2,000
Industrial Alliance Insurance and Financial Services inc.	Options	Stickney, Michael Lee	5	15/09/2011	51	22.81	227,000	-2,000
Inmet Mining Corporation InnVest Operations Trust	Common Shares Trust Units Non-Voting (Traded as Stapled Units)	Mast, Ernie Mangalji, Fereed Sadrudin	5 7	13/09/2011 15/09/2011	10 10	60.29 4.3	1,400 1,107,138	400 10,548
InnVest Operations Trust	Trust Units Non-Voting (Traded as Stapled Units)	Mangalji, Majid	7	15/09/2011	10	4.3	1,107,138	10,548
InnVest Real Estate Investment Trust	Trust Units (Traded as Stapled Units)	Mangalji, Fereed Sadrudin	4	15/09/2011	10	4.3	1,107,138	10,548
InnVestment Trust Investment Trust	Trust Units (Traded as Stapled Units)	Mangalji, Majid	5	15/09/2011	10	4.3	1,107,138	10,548
INTEGRATED ASSET	Common Shares	Atkins, David Hedley	4	17/01/2006	00			
MANAGEMENT CORP. INTEGRATED ASSET MANAGEMENT CORP.	Common Shares	Atkins, David Hedley	4	13/09/2011	90	0.81	64,000	64,000
INTEGRATED ASSET MANAGEMENT CORP.	Common Shares	Atkins, David Hedley	4	13/09/2011	90	0.81		64,000
INTEGRATED ASSET MANAGEMENT CORP.	Common Shares	Atkins, David Hedley	4	13/09/2011	90	0.81		64,000
INTEGRATED ASSET MANAGEMENT CORP.	Common Shares	Atkins, David Hedley	4	13/09/2011	90	0.81	23,000	-64,000
INTELLIPHARMACEUTICS INTERNATIONAL INC.	Common Shares	Madhani, Bahadur	4	10/08/2010	10			707
INTELLIPHARMACEUTICS INTERNATIONAL INC.	Common Shares	Madhani, Bahadur	4	10/08/2010	10	2.45	707	707
INTELLIPHARMACEUTICS INTERNATIONAL INC.	Common Shares	Madhani, Bahadur	4	02/02/2011	10			1,000
INTELLIPHARMACEUTICS INTERNATIONAL INC.	Common Shares	Madhani, Bahadur	4	02/02/2011	10	4.2	1,707	1,000
INTELLIPHARMACEUTICS INTERNATIONAL INC.	Common Shares	Madhani, Bahadur	4	19/04/2011	10			200
INTERINATIONAL INC. INTELLIPHARMACEUTICS INTERNATIONAL INC.	Common Shares	Madhani, Bahadur	4	19/04/2011	10	2.85	1,907	200
INTELLIPHARMACEUTICS	Common Shares	Madhani, Bahadur	4	21/04/2011	10			600
INTERNATIONAL INC. INTELLIPHARMACEUTICS	Common Shares	Madhani, Bahadur	4	21/04/2011	10	3	2,507	600
INTERNATIONAL INC. INTELLIPHARMACEUTICS	Common Shares	Madhani, Bahadur	4	10/05/2011	10			500
INTERNATIONAL INC. INTELLIPHARMACEUTICS	Common Shares	Madhani, Bahadur	4	10/05/2011	10	3.966	3,007	500
INTERNATIONAL INC. Intermap Technologies Corporation	Options	Burditt, Benjamin	4	03/08/2011	00			

Issuer Name	Security	Insider Name	Rel'n	Transaction Date	T/O	Unit Price	Date/Month End Holdings	Acquired/ Disposed
Intermap Technologies Corporation	Options	Burditt, Benjamin	4	17/08/2011	50	0.33	100,000	100,000
Intermap Technologies Corporation	Options	Curlander, John Charles	4	09/08/2011	00			
Intermap Technologies Corporation	Options	Curlander, John Charles	4	17/08/2011	50	0.33	100,000	100,000
International Datacasting Corporation	Common Shares	Little, David Presgrave	4	13/09/2011	10	0.33	67,845	5,045
International Forest Products Limited	Subordinate Voting Shares Class A	Whitehead, Douglas William Geoffrey	4	12/09/2011	10	4.15	17,000	4,000
International Tower Hill Mines Ltd.	Common Shares	VAN ALPHEN, HENDRIK	8, 4, 6, 5	07/09/2011	10	7.95	573,250	-5,000
International Tower Hill Mines Ltd.	Common Shares	VAN ALPHEN, HENDRIK	8, 4, 6, 5	07/09/2011	10	8.08	573,030	-220
International Tower Hill Mines Ltd.	Common Shares	VAN ALPHEN, HENDRIK	8, 4, 6, 5	08/09/2011	10	8	568,250	-4,780
International Tower Hill Mines Ltd.	Common Shares	VAN ALPHEN, HENDRIK	8, 4, 6, 5	08/09/2011	10	8.16	565,250	-3,000
International Tower Hill Mines Ltd.	Common Shares	VAN ALPHEN, HENDRIK	8, 4, 6, 5	08/09/2011	10	8	563,227	-2,023
International Tower Hill Mines Ltd.	Common Shares	VAN ALPHEN, HENDRIK	8, 4, 6, 5	08/09/2011	10	7.98	559,227	-4,000
International Tower Hill Mines Ltd.	Common Shares	Yip, Tom	5	07/09/2011	00			
International Tower Hill Mines Ltd.	Options	Yip, Tom	5	07/09/2011	00		600,000	
International Tower Hill Mines Ltd.	Warrants	Yip, Tom	5	07/09/2011	00			
Intrepid Mines Limited	Ordinary Shares	Curtis, Laurence Wilson	4	14/09/2011	97	1.4068	127,602	1,933
Intrepid Mines Limited	Ordinary Shares	Jackson, Colin George	4	14/09/2011	97		146,412	3,651
Intrepid Mines Limited	Ordinary Shares	McDonald, Robert John	4	14/09/2011	97		78,718	1,582
Intrepid Mines Limited	Ordinary Shares	McMaster, Ian Melville	4	14/09/2011	97		534,850	2,372
Intrepid Mines Limited	Ordinary Shares	Roberts, Alan Norman	4	14/09/2011	97		62,707	2,665
Intrepid Mines Limited	Options	Skerrett, Kathleen Elizabeth	7, 5	09/09/2011	51		80,000	-45,000
Intrepid Mines Limited	Ordinary Shares	Skerrett, Kathleen Elizabeth	7, 5	09/09/2011	51	1.05	75,000	45,000
Intrepid Mines Limited	Ordinary Shares	Skerrett, Kathleen Elizabeth	7, 5	09/09/2011	10	1.37	45,000	-30,000
Intrepid Mines Limited	Ordinary Shares	Skerrett, Kathleen Elizabeth	7, 5	09/09/2011	10	1.38	30,000	-15,000
Intrinsyc Software International, Inc.	Common Shares	REES, Tracy Adrian	5	13/09/2011	10	0.0912	840,000	30,000
IROC Energy Services Corp.		IROC Energy Services Corp.	1	06/09/2011	38	1.7	105,000	40,000
IROC Energy Services Corp.		Troob Capital Management	3	12/09/2011	10	1.7797	3,224,068	18,580
IROC Energy Services Corp.		Troob Capital Management LLC	3	13/09/2011	10	1.78	3,228,473	4,405
IROC Energy Services Corp.		Troob Capital Management LLC	3	14/09/2011	10	1.8072	3,310,463	81,990
IROC Energy Services Corp.		Troob Capital Management LLC	3	14/09/2011	10	1.8	3,185,528	-124,935
IROC Energy Services Corp.		Troob Capital Management LLC	3	15/09/2011	10	1.9351	3,205,728	20,200
IROC Energy Services Corp.		Troob Capital Management	3	16/09/2011	10	1.9	3,161,728	-44,000
IROC Energy Services Corp.		Troob Capital Management	3	16/09/2011	10	1.9165	3,176,658	14,930
IROC Energy Services Corp.		Troob Capital Management	3	12/09/2011	10	1.7797	1,134,090	6,400
IROC Energy Services Corp.		Troob Capital Management	3	13/09/2011	10	1.78	1,135,600	1,510
IROC Energy Services Corp.		Troob Capital Management	3	14/09/2011	10	1.8072	1,163,840	28,240
IROC Energy Services Corp.		Troob Capital Management	3	14/09/2011	10	1.8	1,120,990	-42,850
IROC Energy Services Corp.		Troob Capital Management	3	15/09/2011	10	1.9351	1,127,890	6,900
IROC Energy Services Corp.		Troob Capital Management	3	16/09/2011	10	1.9	1,112,780	-15,110
IROC Energy Services Corp.	Common Shares	Troob Capital Management LLC	3	16/09/2011	10	1.9165	1,117,920	5,140

Issuer Name	Security	Insider Name	Rel'n	Transaction Date	T/O	Unit Price	Date/Month End Holdings	Acquired/ Disposed
IROC Energy Services Corp.	Common Shares	Troob Capital Management LLC	3	12/09/2011	10	1.7797	3,013,895	17,320
IROC Energy Services Corp.	Common Shares	Troob Capital Management LLC	3	13/09/2011	10	1.78	3,017,980	4,085
IROC Energy Services Corp.	Common Shares	Troob Capital Management	3	14/09/2011	10	1.8072	3,094,650	76,670
IROC Energy Services Corp.	Common Shares	Troob Capital Management LLC	3	14/09/2011	10	1.8	2,978,835	-115,815
IROC Energy Services Corp.	Common Shares	Troob Capital Management LLC	3	15/09/2011	10	1.9351	2,997,235	18,400
IROC Energy Services Corp.	Common Shares	Troob Capital Management	3	16/09/2011	10	1.9	2,956,345	-40,890
IROC Energy Services Corp.	Common Shares	Troob Capital Management LLC	3	16/09/2011	10	1.9165	2,970,275	13,930
Iron Creek Capital Corp.	Common Shares	Beale, Timothy J.	5	14/09/2011	10	0.48		180,000
Iron Creek Capital Corp.	Common Shares	Beale, Timothy J.	5	14/09/2011	16	0.48	333,000	180,000
Ivanhoe Mines Ltd.	Common Shares	Korbin, David	4	09/09/2011	51	13.35	30,000	15,000
Ivanhoe Mines Ltd.	Common Shares	Korbin, David	4	09/09/2011	10	21.48	28,200	-1,800
Ivanhoe Mines Ltd.	Common Shares	Korbin, David	4	09/09/2011	10	21.484	27,800	-400
Ivanhoe Mines Ltd.	Common Shares	Korbin, David	4	09/09/2011	10	21.486	23,300	-4,500
Ivanhoe Mines Ltd.	Common Shares	Korbin, David	4	09/09/2011	10	21.49	23,000	-300
Ivanhoe Mines Ltd.	Common Shares	Korbin, David	4	09/09/2011	10	21.49	21,900	-1,100
Ivanhoe Mines Ltd.	Common Shares	Korbin, David	4	09/09/2011	10	21.494	15,200	-6,700
Ivanhoe Mines Ltd.	Common Shares		4	09/09/2011	10	21.494		-200
		Korbin, David	4				15,000	
Ivanhoe Mines Ltd.	Options	Korbin, David		09/09/2011	51	13.35	100,401	-15,000
Jadela Oil Corp.	Common Shares	Aldridge, Randolph	4	13/09/2011	16		100,000	50,000
Jadela Oil Corp.	Warrants	Aldridge, Randolph	4	13/09/2011	16		100,000	50,000
Jadela Oil Corp.	Common Shares	Leia, Gregory	4, 5	09/08/2011	10		480,000	6,000
Jadela Oil Corp.	Common Shares	Leia, Gregory	4, 5	12/09/2011	10		469,000	2,000
Jadela Oil Corp.	Common Shares	Leia, Gregory	4, 5	12/09/2011	10		470,000	1,000
Jadela Oil Corp.	Common Shares	Leia, Gregory	4, 5	13/09/2011	10		473,000	3,000
Jadela Oil Corp.	Common Shares	Leia, Gregory	4, 5	13/09/2011	16		573,000	100,000
Jadela Oil Corp.	Common Shares	Leia, Gregory	4, 5	14/09/2011	10		576,000	3,000
Jadela Oil Corp.	Warrants	Leia, Gregory	4, 5	13/09/2011	16		500,000	100,000
Jadela Oil Corp.	Common Shares	Ross, James Henry	4	15/09/2011	10	1.067	408,043	-20,000
Jadela Oil Corp.	Common Shares	Vinck, Dwayne Albert	4, 5	13/09/2011	11	1	120,110	10,000
Jadela Oil Corp.	Warrants	Vinck, Dwayne Albert	4, 5	13/09/2011	11	1.5	50,000	10,000
Jaguar Financial Corporation	Common Shares	Jaguar Financial Corporation	1	09/09/2011	38		0	-34,500
Jovian Capital Corporation	Common Shares	Armstrong, Philip	4, 7, 5	15/09/2011	10	11	277,474	3,700
Jovian Capital Corporation	Common Shares	Armstrong, Philip	4, 7, 5	15/09/2011	10	10.99	277,574	100
Jovian Capital Corporation	Common Shares	Employee Share Purchase Plan	1	09/09/2011	30	11.11	36,516	85
Just Energy Group Inc.	Rights 2010 Restricted Share Grant Plan	SILVER, MARK	5	15/09/2011	56		191,233	12,819
Karmin Exploration Inc.	Common Shares	BRACE, DAVID WALLACE	4, 5	09/09/2011	11	0.4	250,000	250,000
Karmin Exploration Inc.	Options	BRACE, DAVID WALLACE	4, 5	02/09/2011	00			
Karmin Exploration Inc.	Options	BRACE, DAVID WALLACE	4, 5	09/09/2011	50	0.4	1,000,000	1,000,000
Karmin Exploration Inc.	Options	Ciccarelli, Larry	6	27/06/1998	00			
Karmin Exploration Inc.	Options	Ciccarelli, Larry	6	09/09/2011	50	0.4	500,000	500,000
Karmin Exploration Inc.	Common Shares	Faucher, Richard Regis	4	09/09/2011	00		,	,
Karmin Exploration Inc.	Common Shares	Faucher, Richard Regis	4	09/09/2011	11	0.4	50,000	50,000
Karmin Exploration Inc.	Options	Faucher, Richard Regis	4	09/09/2011	00		,	,
Karmin Exploration Inc.	Options	Faucher, Richard Regis	4	09/09/2011	50	0.4	200,000	200,000
Keyera Corp.	Common Shares	Balzun, Graham Charles	5	12/09/2011	10	45.16	15,265	-100
Keyera Corp.	Common Shares	Balzun, Graham Charles	5	12/09/2011	10	45.10	15,165	-100
Keyera Corp.	Common Shares	Balzun, Graham Charles	5	12/09/2011	10	45.11	15,065	-100
Keyera Corp.	Common Shares	Balzun, Graham Charles	5 5	12/09/2011	10	45.16	14,965	-100
Keyera Corp.			5 5	12/09/2011	10	45.15 45.15	14,965	-100
	Common Shares	Balzun, Graham Charles						
Keyera Corp.	Common Shares	Balzun, Graham Charles	5 5	12/09/2011	10	45.15	14,765	-100
Keyera Corp.	Common Shares	Balzun, Graham Charles	5 F	12/09/2011	10	45.15	14,365	-400
Keyera Corp.	Common Shares	Balzun, Graham Charles	5	12/09/2011	10	45.11	13,665	-700
Keyera Corp.	Common Shares	Balzun, Graham Charles	5	12/09/2011	10	45.15	13,565	-100
Keyera Corp.	Common Shares	Balzun, Graham Charles	5	12/09/2011	10	45.16	13,365	-200
Keyera Corp.	Common Shares	Freeman, Michael Andrew	5	06/09/2011	10	46.61	23,739	-100
Keyera Corp.	Common Shares	Freeman, Michael Andrew	5	06/09/2011	10	45.628	21,739	-2,000
Killam Properties Inc.	Common Shares	Foster, Keith Edward	5	09/09/2011	51	5.32	6,000	6,000
Killam Properties Inc.	Common Shares	Foster, Keith Edward	5	09/09/2011	10	10.68	2,400	-3,600
Killam Properties Inc.	Common Shares	Foster, Keith Edward	5	09/09/2011	10	10.65	0	-2,400

Issuer Name	Security	Insider Name	Rel'n	Transaction Date	T/O	Unit Price	Date/Month End Holdings	Acquired/ Disposed
Killam Properties Inc.	Options	Foster, Keith Edward	5	09/09/2011	51	5.32	34,500	-6,000
Killam Properties Inc.	Common Shares	Fraser, Philip	4, 5	07/09/2011	10	10.6	8,000	-500
Killam Properties Inc.	Common Shares	Fraser, Philip	4, 5	15/09/2011	10	10.6	6,000	-2,000
Killam Properties Inc.	Common Shares	Richardson, Robert	4, 5	01/05/2003	00			
Killam Properties Inc.	Common Shares	Richardson, Robert	4, 5	14/09/2011	51	9.4	1,500	1,500
Killam Properties Inc.	Common Shares	Richardson, Robert	4, 5	14/09/2011	10	10.53	0	-1,500
Killam Properties Inc.	Common Shares	Richardson, Robert	4, 5	15/09/2011	51	13800	13,800	13,800
Killam Properties Inc.	Common Shares	Richardson, Robert	4, 5	15/09/2011	10	10.5	9,900	-3,900
Killam Properties Inc.	Common Shares	Richardson, Robert	4, 5	15/09/2011	10	10.56	6,900	-3,000
Killam Properties Inc.	Common Shares	Richardson, Robert	4, 5	15/09/2011	10	10.57	5,800	-1,100
Killam Properties Inc.	Common Shares	Richardson, Robert	4, 5	15/09/2011	10	10.6	5,700	-100
Killam Properties Inc.	Common Shares	Richardson, Robert	4, 5	15/09/2011	10	10.63	2,500	-3,200
Killam Properties Inc.	Common Shares	Richardson, Robert	4, 5	15/09/2011	10	10.64	200	-2,300
Killam Properties Inc.	Common Shares	Richardson, Robert	4, 5	15/09/2011	10	10.65	0	-200
Killam Properties Inc.	Options	Richardson, Robert	4, 5	14/09/2011	51	9.4	350,000	-1,500
Killam Properties Inc.	Options	Richardson, Robert	4, 5	15/09/2011	51	9.4	336,200	-13,800
Kinross Gold Corporation	Common Shares	Crossland, James	5	09/09/2011	51	13.36	57,191	13,334
Kinross Gold Corporation	Common Shares	Crossland, James	5	09/09/2011	10	18.05	43,857	-13,334
Kinross Gold Corporation	Options	Crossland, James	5	09/09/2011	51	13.36	250,083	-13,334
Kinross Gold Corporation	Restricted Shares	Flores Zelaya, Jose Eduardo	7	13/09/2011	59		28,906	-4,314
Kinross Gold Corporation	Common Shares	Masterman, Glen	5	14/09/2011	51	14.42	30,721	15,000
Kinross Gold Corporation	Common Shares	Masterman, Glen	5	14/09/2011	10	16.83	15,721	-15,000
Kinross Gold Corporation	Options	Masterman, Glen	5	14/09/2011	51	14.42	50,849	-15,000
Knick Exploration Inc.	Common Shares	Henriksen, Gordon Neil	4, 5	12/09/2011	10	0.15	1,142,315	3,000
Knick Exploration Inc.	Common Shares	Henriksen, Gordon Neil	4, 5	14/09/2011	10	0.15	1,146,315	4,000
Knick Exploration Inc.	Common Shares	Henriksen, Gordon Neil	4, 5	16/09/2011	10	0.15	1,154,315	8,000
Knick Exploration Inc.	Common Shares	Thivierge, Alain	4	12/09/2011	10	0.175	222,115	13,500
KWG Resources Inc.	Common Shares	Smeenk, Frank Cornelius	4	15/09/2011	11	0.170	7,472,500	-200.000
KWG Resources Inc.	Warrants	Smeenk, Frank Cornelius	4	15/09/2011	11		11,600,000	4,000,000
La Quinta Resources	Common Shares	Pinetree Capital Ltd.	3	22/03/2011	11	0.08	9,999,500	2,000,000
Corporation	Common Shares	Finetiee Capital Ltd.	5	22/03/2011		0.00	9,999,000	2,000,000
La Quinta Resources Corporation	Warrants	Pinetree Capital Ltd.	3	22/03/2011	11	0.15	3,000,000	1,000,000
Labopharm Inc.	Options	D'Souza, Mark	4, 5	13/09/2011	52	0.38	631,700	-110,000
Labrador Iron Mines Holdings Limited	Common Shares	Cunningham, Eric Wallace	4, 3 1	12/09/2011	10	7.85	5,000	5,000
Lake Shore Gold Corp.	Options	Gagnon, Daniel Arvin	5	12/09/2011	50	2.3	420,000	120,000
Lakeside Steel Inc. (formerly		Hunter, Kenneth	5	15/09/2011	46	2.0	129,088	40,000
Added Capital Corp.)	Common Charces	Hunter, Remietr	0	10/00/2011	40		120,000	40,000
Lakeside Steel Inc. (formerly Added Capital Corp.)	Common Shares	Roik, Christopher Meredith	7	15/09/2011	46	0.33	120,000	40,000
Lanesborough Real Estate Investment Trust	Convertible Debentures Series G	Lanesborough Real Estate Investment Trust	1	12/09/2011	38	69.5	\$4,000	\$4,000
Lanesborough Real Estate Investment Trust	Convertible Debentures Series G	Lanesborough Real Estate Investment Trust	1	14/09/2011	38	69.5	\$8,000	\$4,000
Lanesborough Real Estate Investment Trust	Convertible Debentures Series G	Lanesborough Real Estate Investment Trust	1	15/09/2011	38		\$4,000	-\$4,000
Largo Resources Ltd.	Common Shares	brennan, mark peter	4, 5	07/09/2011	10	0.313	7,599,911	-225,000
Largo Resources Ltd.	Common Shares	brennan, mark peter	4, 5	08/09/2011	10	0.317	7,499,911	-100,000
Largo Resources Ltd.	Common Shares	brennan, mark peter	4, 5	09/09/2011	10	0.312	7,389,911	-110,000
Largo Resources Ltd.	Common Shares	brennan, mark peter	4, 5	13/09/2011	54	0.25	7,919,323	529,412
Largo Resources Ltd.	Warrants	brennan, mark peter	4, 5	13/09/2011	54	0.25	1,044,999	-529,412
Largo Resources Ltd.	Common Shares	Mann, Timothy	5	13/09/2011	10	0.29	308,000	-30,000
Largo Resources Ltd.	Common Shares	Mann, Timothy	5	14/09/2011	10	0.295	293,000	-15,000
Largo Resources Ltd.	Common Shares	Mann, Timothy	5	15/09/2011	54	0.25	613,234	294,117
Largo Resources Ltd.	Warrants	Mann, Timothy	5	15/09/2011	54	0.25	0	-294,117
Leader Energy Services Ltd.	Common Shares	Krueger, Jason Ralph Daniel	4, 5	16/09/2011	10	0.63	106,000	5,000
Leader Energy Services Ltd.	Common Shares	Krueger, Jason Ralph Daniel	4, 5	16/09/2011	10	0.61	111,000	5,000
Legend Gold Corp.	Common Shares	Hand, Scott McKee	4	08/09/2011	10	0.3	180,000	2,500
Legend Gold Corp.	Common Shares	Kovacevic, John Gianni	4	12/09/2011	10	0.35	2,574,000	44,000
Legend Gold Corp.	Common Shares	Kovacevic, John Gianni	4	13/09/2011	10	0.37	2,642,000	68,000
Leisureworld Senior Care Corporation	Common Shares	McLaughlin, John Gordon	4	13/09/2011	10	10.575	10,000	5,000
LEVON RESOURCES LTD.	Common Shares	Chevillon, Victor	4	16/09/2011	10	1.257	1,150,950	15,200
LEVON RESOURCES LTD.	Common Shares	Chevillon, Victor	4	16/09/2011	10	1.247	1,155,950	5,000
LEVON RESOURCES LTD.	Common Shares	Chevillon, Victor	4	16/09/2011	10	1.267	1,160,750	4,800

Issuer Name	Security	Insider Name	Rel'n	Transaction Date	T/O	Unit Price	Date/Month End Holdings	Acquired/ Disposed
LEVON RESOURCES LTD.	Common Shares	Robertson, Gary Ralph	4	13/09/2011	10	1.16	339,294	20,000
Linear Metals Corporation	Common Shares	MacEachen, Brian	5	08/09/2011	10	0.35	25,400	20,000
Lithium Americas Corp.	Common Shares	Inwentash, Sheldon	3	07/07/2011	10	1.63		-50,000
Lithium Americas Corp.	Common Shares	Inwentash, Sheldon	3	07/07/2011	10	1.63	4,925,000	50,000
Lithium One Inc.	Common Shares	Rowley, Martin	4	10/11/2009	00	1.00	1,020,000	00,000
Lithium One Inc.	Common Shares	Rowley, Martin	4	09/09/2011	10	0.95	15,000	15,000
			4					
Lithium One Inc.	Common Shares	Rowley, Martin		15/09/2011	10	0.95	82,000	67,000
LMS Medical Systems Inc.	Options Stock	Porter, Arthur T., MD	4	16/01/2006	00			
LMS Medical Systems Inc.	Options Stock	Porter, Arthur T., MD	4	16/01/2006	00			
LMS Medical Systems Inc.	Options Stock	Porter, Arthur T., MD	4	28/05/2008	51	2.06		25,000
LMS Medical Systems Inc.	Options Stock	Porter, Arthur T., MD	4	28/05/2008	50	2.06	25,000	25,000
LMS Medical Systems Inc.	Units (Deferred Share Units)	Porter, Arthur T., MD	4	16/01/2006	00			
LMS Medical Systems Inc.	Units (Deferred Share Units)	Porter, Arthur T., MD	4	16/01/2006	00			
LMS Medical Systems Inc.	Units (Deferred Share Units)	Porter, Arthur T., MD	4	28/06/2006	99			2,731
LMS Medical Systems Inc.	Units (Deferred Share Units)	Porter, Arthur T., MD	4	28/06/2006	99		2,731	2,731
LMS Medical Systems Inc.	Units (Deferred Share Units)	Porter, Arthur T., MD	4	28/02/2007	30	1.69		10,753
LMS Medical Systems Inc.	Units (Deferred Share Units)	Porter, Arthur T., MD	4	28/02/2007	30	1.69	13,484	10,753
LMS Medical Systems Inc.	Units (Deferred Share Units)	Porter, Arthur T., MD	4	01/04/2007	30	1.19		4,727
LMS Medical Systems Inc.	Units (Deferred Share Units)	Porter, Arthur T., MD	4	01/04/2007	30	1.19	18,211	4,727
LMS Medical Systems Inc.	Units (Deferred Share Units)	Porter, Arthur T., MD	4	09/08/2007	30			-18,211
LMS Medical Systems Inc.	Units (Deferred Share Units)	Porter, Arthur T., MD	4	09/08/2007	30		0	-18,211
LNG Energy Ltd.	Options	Green, Richard	4	19/05/2009	50	0.19	650,000	150,000
Logan International Inc. (formerly Destiny Resource Services Corp.)	Common Shares	Barr, David	4	24/03/2011	50 50	7.13	030,000	800,000
Logan International Inc. (formerly Destiny Resource Services Corp.)	Common Shares	Barr, David	4	24/03/2011	50	7.13		800,000
Logan International Inc. (formerly Destiny Resource	Common Shares	Barr, David	4	13/09/2011	10	5.75	179,597	100,000
Services Corp.) Logan International Inc. (formerly Destiny Resource	Options	Barr, David	4	04/03/2010	00			
Services Corp.) Logan International Inc. (formerly Destiny Resource	Options	Barr, David	4	24/03/2011	50	7.13	800,000	800,000
Services Corp.)			_					
Logan International Inc. (formerly Destiny Resource Services Corp.)	Common Shares	Keister, Lawrence	5	13/09/2011	10	5.75	14,855	8,500
Logistec Corporation	Common Shares Class A	LOGISTEC CORPORATION	1	08/09/2011	38	21.26	100	100
Logistec Corporation	Subordinate Voting Shares Class B	LOGISTEC CORPORATION	1	08/09/2011	38	18.59	1,000	400
Long Harbour Exploration Corp. (formerly Long	Common Shares	Austin, Charles, Briggs	4	09/09/2011	10	0.14	2,015,220	500
Harbour Capital Corp.) Long Harbour Exploration Corp. (formerly Long Harbour Capital Corp.)	Common Shares	Lee, Geoffrey Michael	4	06/09/2011	10	0.14	1,739,000	6,000
Long Harbour Exploration Corp. (formerly Long Harbour Capital Corp.)	Common Shares	Lee, Geoffrey Michael	4	08/09/2011	10	0.14	1,743,000	4,000
Lorus Therapeutics Inc.	Common Shares	Wright, Jim	4	14/09/2011	10	0.295	157,159	500
•	Common Shares		4	14/09/2011				
Lorus Therapeutics Inc.		Wright, Jim			10	0.3	158,259	1,100
Loyalist Group Limited	Common Shares	Newman, G. Michael	4	13/09/2011	10	0.09	100,000	25,000
Lucara Diamond Corp.	Options	Edgar, Brian Douglas	4	03/12/2010	52	1.22	400,000	-100,000
Luna Gold Corp.	Common Shares	MAH, GEORGE PETER	5	22/06/2011	00		11,000	
Luna Gold Corp.	Common Shares	MAH, GEORGE PETER	5	22/06/2011	00			
Luna Gold Corp.	Common Shares	MAH, GEORGE PETER	5	12/07/2011	10	0.59	74,000	74,000
Macusani Yellowcake Inc.	Common Shares	Inwentash, Sheldon	6	17/01/2011	10	1.05	6,240,000	200,000
Mad Catz Interactive Inc.	Common Shares	Andersen, Brian Johnny	5	14/09/2011	10	0.7191	25,000	10,000

Issuer Name	Security	Insider Name	Rel'n	Transaction Date	T/O	Unit Price	Date/Month End Holdings	Acquired/ Disposed
Madison Capital Corporation	Common Shares	Lloyd, Thomas Edward	4	06/09/2011	00		666,660	
Mag Copper Limited (formerly, Fort Chimo Minerals Inc.)	Common Shares	Gibson, Gregory	4, 6, 5	13/09/2011	00		80,000	
Mag Copper Limited (formerly, Fort Chimo Minerals Inc.)	Warrants	Gibson, Gregory	4, 6, 5	13/09/2011	00		40,000	
Mag Copper Limited (formerly, Fort Chimo Minerals Inc.)	Common Shares	Irwin, Christopher	4	13/09/2011	00		1,100,000	
Mag Copper Limited (formerly, Fort Chimo Minerals Inc.)	Common Shares	Irwin, Christopher	4	13/09/2011	00		24,000	
Mag Copper Limited (formerly, Fort Chimo Minerals Inc.)	Common Shares	McQuire, Andrew	4, 5	14/06/2011	10		48,000	-192,000
Mag Copper Limited (formerly, Fort Chimo Minerals Inc.)	Options Stock Option Plan	McQuire, Andrew	4, 5	28/10/2007	52		0	-350,000
Mag Copper Limited (formerly, Fort Chimo Minerals Inc.)	Options Stock Option Plan	McQuire, Andrew	4, 5	24/09/2008	50	0.1	250,000	250,000
MAG Silver Corp.	Common Shares	Jones, R. Michael	4	08/09/2011	10	5.36	21,000	25,000
MAG Silver Corp.	Common Shares	Jones, R. Michael	4	09/09/2011	10	11.31	~~ ~~~	-7,000
MAG Silver Corp. MAG Silver Corp.	Common Shares	Jones, R. Michael	4 4	09/09/2011 09/09/2011	10	11.31	20,300 19.300	-700
MAG Silver Corp.	Common Shares Common Shares	Jones, R. Michael Jones, R. Michael	4	09/09/2011	10 10	11.3 11.28	19,300	-1,000 -700
MAG Silver Corp.	Common Shares	Jones, R. Michael	4	09/09/2011	10	11.20	18,500	-100
MAG Silver Corp.	Common Shares	Jones, R. Michael	4	09/09/2011	10	11.25	11,000	-7,500
MAG Silver Corp.	Options	Jones, R. Michael	4	08/09/2011	51	5.36	184,434	-25,000
Magellan Aerospace Corporation	Convertible Preferred Shares Series A	Moeller, Larry G.	4	14/09/2011	99	0.00	0	-60,714
Magellan Aerospace Corporation	Convertible Preferred Shares Series A	Palmer, James Simpson	4	16/09/2011	99		0	-10,000
Magellan Aerospace Corporation	Convertible Preferred Shares Series A	Palmer, James Simpson	4	16/09/2011	99		0	-10,000
MagIndustries Corp.	Options 18149739	Linnell, Richard John	7	22/07/2011	51	0.24	300,000	-150,000
MagIndustries Corp.	Options 18149739	Linnell, Richard John	7	22/07/2011	11	0.24	450,000	150,000
MagIndustries Corp.	Options 18149739	Linnell, Richard John	7	22/07/2011	22	0.25	300,000	-150,000
MagIndustries Corp.	Options 18149739	Linnell, Richard John	7	22/07/2011	52	~~ ~~	0	-300,000
Magna International Inc.	Rights Restricted Stock Units	Demel, Herbert Hubert	5	15/09/2011	56	36.02	80,533	551
Magna International Inc. Magna International Inc.	Units Deferred Share Units Units Deferred Share	Eyton, J. Trevor Harris, Michael Deane	4	15/09/2011 15/09/2011	56 56	36.82 36.82	3,514 107,248	24 723
0	Units Deferred Share	Judge, Barbara Thomas	4	15/09/2011	56	36.82	28,861	195
Magna International Inc. Magna International Inc.	Units Units Units Deferred Share	Lataif, Louis Edward	4	15/09/2011	56	36.82	13,378	91
Magna International Inc.	Units Units Deferred Share	Lauk, Kurt	4	15/09/2011	56	36.82	716	5
Magna International Inc.	Units Rights Restricted Stock	Ossip, Alon Samuel	5	15/09/2011	56	36.48	13,110	27
Magna International Inc.	Units Units Deferred Share	Resnick, Donald	4	15/09/2011	56	36.82	16,849	114
Magna International Inc.	Units Units Deferred Share	Worrall, Lawrence	4	15/09/2011	56	36.82	15,523	105
Magna International Inc.	Units Units Deferred Share	Young, William	4	15/09/2011	56	36.82	1,661	12
Majescor Resources Inc.	Units Options	Abounaim, Khadija	5	09/09/2011	50	0.25	347,500	100.000
Majescor Resources Inc.	Options	Bernier, Marc-André	5 4	09/09/2011	50 50	0.25	365,000	200,000
Majescor Resources Inc.	Options	Giovinazzo, Anthony	4	25/08/2011	00	0.20	555,000	200,000
Majescor Resources Inc.	Options	Giovinazzo, Anthony	4	09/09/2011	50	0.25	200,000	200,000
Majescor Resources Inc.	Options	Hachey, Daniel Fontaine	5	09/09/2011	50	0.25	200,000	250,000
Majescor Resources Inc.	Options	Hachey, Daniel Fontaine	5	09/09/2011	50	0.25	2,000,000	250,000
Majescor Resources Inc.	Options	Trottier, Jacques	4	09/09/2011	50	0.25	300,000	100,000
Major Drilling Group International Inc.	Common Shares	Tennant, David Buchanan	4	13/09/2011	10	11.25	129,400	5,000
Mandalay Resources Corporation	Common Shares	Mills, Bradford	4, 5	12/09/2011	10	0.714	8,880,302	19,000
Mandalay Resources Corporation	Common Shares	Mills, Bradford	4, 5	13/09/2011	10	0.7146	8,881,302	1,000

Corporation Manitoba Telecom Services Inc.Common Shares Common SharesRiley, Sanford404/05/201100Manitoba Telecom Services Inc.Common SharesRiley, Sanford415/09/20111032.44200200Inc.Manitoba Telecom Services Inc.Common SharesRiley, Sanford415/09/20111032.49700500Manitoba Telecom Services Inc.Common SharesRiley, Sanford415/09/20111032.48900200Manitoba Telecom Services Inc.Common SharesRiley, Sanford415/09/20111032.52,0001,100Manitoba Telecom Services Inc.Common SharesRiley, Sanford415/09/20111032.52,0001,100Manitou Gold Inc.Common SharesArnold, Ronald, Francis405/05/20100041,50041,500Manitou Gold Inc.Common SharesArnold, Ronald, Francis409/09/2011100.450441,50041,500Manitou Gold Inc.Common SharesArnold, Ronald, Francis409/09/2011100.498450,0008,500Manor Global Inc.OptionsLiu, Shan3, 4, 518/08/2010520-162,563Manor Global Inc.OptionsMcKenzie, Harvey4, 518/08/2010520-162,563Manor Global Inc.OptionsMcKenzie, Harvey4, 518/08/2010520-162,563Manor Global Inc. <td< th=""><th>andalay Resources</th><th></th><th></th><th></th><th>Date</th><th></th><th>Unit Price</th><th>Date/Month End Holdings</th><th>Acquired/ Disposed</th></td<>	andalay Resources				Date		Unit Price	Date/Month End Holdings	Acquired/ Disposed
Corporation Manitoba Telecom Services Inc.Common Shares Common SharesRiley, Sanford416/09/201100Manitoba Telecom Services Inc.Common SharesRiley, Sanford415/09/20111032.44200200Manitoba Telecom Services Inc.Common SharesRiley, Sanford415/09/20111032.48900200Manitoba Telecom Services Inc.Common SharesRiley, Sanford415/09/20111032.48900200Manitou Cold Inc.Common SharesAnold, Ronald, Francis406/09/2011100.450441.50041.500Manitou Cold Inc.Common SharesAnold, Ronald, Francis406/09/2011100.450441.5008.5000<	orporation	Common Shares	Mills, Bradford	4, 5	14/09/2011	10	0.711	8,886,302	5,000
Inc. Maritoba Telecom Services Inc.Common Shares Amaritoba Telecom Services Common SharesRiley, Sanford415(09/20111032.44200200Maritoba Telecom Services Inc.Common SharesRiley, Sanford415(09/20111032.49700500Maritoba Telecom Services Inc.Common SharesRiley, Sanford415(09/20111032.52,0001,100Maritou Gold Inc. Maritou Gold Inc. Maritou Gold Inc. Common SharesAmold, Ronald, Francis A mold, Ronald, Francis B Schafer, Robert0.04804 A to 0019/20110.04804 S co.00050,000 A schout A to 001/20207380.03-142,050Martinrea International Inc.112/09/2011386.971,200142,00Martinrea International Inc.112/09/2011380-1,200Martinrea International Inc. <t< td=""><td></td><td>Options</td><td>Mills, Bradford</td><td>4, 5</td><td>11/03/2011</td><td>50</td><td>0.56</td><td>4,579,086</td><td>1,750,000</td></t<>		Options	Mills, Bradford	4, 5	11/03/2011	50	0.56	4,579,086	1,750,000
Inc. Manitoba Telescom ServicesCommon SharesRiley, Sanford41509/20111032.49700500Manitoba Telescom ServicesCommon SharesRiley, Sanford41509/20111032.452.0001.100Manitoba Telescom ServicesCommon SharesAmold, Ronad, Francis40.6056/2010000041.50041.500Manitou Gold Inc.Common SharesAmold, Ronad, Francis40.906/2011100.489451.0008.500Manitou Gold Inc.Common SharesAmold, Ronad, Francis40.906/2011500.489450.0008.500Manitou Gold Inc.Common SharesAmold, Ronad, Francis40.906/2011500.489450.0008.500Manor Global Inc.OptionsMarker, Harvey4,51.808/2010520.000-70.208Manor Global Inc.OptionsSchafer, Robert41209/2011386.934.10041.000Martinrea International Inc.Common SharesSchafer, Robert41209/2011386.971.2001.200Martinrea International Inc.Common SharesMartinrea International Inc.11209/2011386.971.2001.200Martinrea International Inc.Common SharesMartinrea International Inc.1130/9/2011380-1.200Martinrea International Inc.Common SharesMartinrea International Inc.1130/9/2011380-1.200 <tr< td=""><td></td><td>Common Shares</td><td>Riley, Sanford</td><td>4</td><td>04/05/2011</td><td>00</td><td></td><td></td><td></td></tr<>		Common Shares	Riley, Sanford	4	04/05/2011	00			
Inc.         Mantoba Tolecom Services         Common Shares         Riley, Sanford         4         15/09/2011         10         32.48         900         200           Mantoba Tolecom Services         Common Shares         Riley, Sanford         4         15/09/2011         10         32.5         2,000         1,100           Mantobu Gold Inc.         Common Shares         Arnold, Ronald, Francis         4         05/05/2010         00         45/04         41,500         41,500         41,500         41,500         41,500         41,500         45,00         41,00		Common Shares	Riley, Sanford	4	15/09/2011	10	32.44	200	200
Inc. Manitoba Telecom ServicesCommon Shares Common SharesRiley, Sanford415/09/20111032.52,0001,100Manitou Gold Inc. Manitou Gold Inc. Manitou Gold Inc. Manitou Gold Inc. Common SharesCommon Shares Amold, Ronald, Francis Amold, Ronald, Francis Amold		Common Shares	Riley, Sanford	4	15/09/2011	10	32.49	700	500
Inc.Common SharesArnold, Ronald, Francis4OS065/2011000Manitou Gold Inc.Common SharesArnold, Ronald, Francis4O909/2011100.450441,50041,500Manitou Gold Inc.Common SharesArnold, Ronald, Francis4O909/2011100.450450,0008,500Manor Global Inc.Common SharesArnold, Ronald, Francis4O909/2011100.498450,0008,500Manor Global Inc.Common SharesMcKerzie, Harvey4,5071/220073850,000-162,265Manor Global Inc.Common SharesSchafer, Robert4112/020073850,000-162,265Manor Global Inc.Common SharesSchafer, Robert4112/02007386.934,1004,100Martinrea International Inc.Common SharesMartinrea International Inc.112/09/2011386.971,2001,200Martinrea International Inc.Common SharesMartinrea International Inc.112/09/2011386.851,2001,200Martinrea International Inc.Common SharesMartinrea International Inc.113/09/2011380-1,200Martinrea International Inc.Common SharesMartinrea International Inc.113/09/2011380-1,200Martinrea International Inc.Common SharesMartinrea International Inc.113/09/2011380-1,00Martinrea International Inc.<		Common Shares	Riley, Sanford	4		10	32.48	900	200
Manitou Gold Inc. Manitou Gold Inc. Common SharesArnold, Ronald, Francis490/90/2011100.450441,5008,500Manitou Gold Inc. Manor Global Inc. Manor Global Inc. Manor Global Inc. OptionsCommon Shares DiverseMcKenzie, Harvey 4,54,500.498450,000-50,000Manor Global Inc. Manor Global Inc. Manor Global Inc. OptionsCommon Shares McKenzie, Harvey McKenzie, Harvey A,54,518/08/2010520-162,56: 0Manor Global Inc. Manor Global Inc. OptionsCommon Shares Schafer, Robert418/08/2010520-162,66: 0Martinrea International Inc. Common SharesCommon SharesSchafer, Robert418/08/2010520-162,56: 0Martinrea International Inc. Common SharesCommon SharesMartinrea International Inc.112/09/2011386.934,100Martinrea International Inc. Common SharesCommon SharesMartinrea International Inc.112/09/2011386.971,200Martinrea International Inc.Common SharesMartinrea International Inc.113/09/2011386.851,2001,200Martinrea International Inc.Common SharesMartinrea International Inc.113/09/2011380-1,200Martinrea International Inc.Common SharesMartinrea International Inc.113/09/2011380-1,000Martinrea International Inc.Common SharesMartinrea Internation	C.		•	4			32.5	2,000	1,100
Manor Global Inc. Martinrea International Inc.Options Common SharesSchafer, Robert Martinrea International Inc.118/08/2010520-162.65Martinrea International Inc.Common SharesMartinrea International Inc.112/09/2011386.934,1004,100Martinrea International Inc.Common SharesMartinrea International Inc.112/09/2011386.971,2001,200Martinrea International Inc.Common SharesMartinrea International Inc.112/09/2011386.851,2001,200Martinrea International Inc.Common SharesMartinrea International Inc.113/09/2011386.851,2001,200Martinrea International Inc.Common SharesMartinrea International Inc.113/09/2011380-1,200Martinrea International Inc.Common SharesMartinrea International Inc.113/09/2011380-1,200Martinrea International Inc.Common SharesMartinrea International Inc.113/09/2011387,01100100Martinrea International Inc.Common SharesMartinrea International Inc.113/09/2011387,151,1001,100Martinrea International Inc.Common SharesMartinrea International Inc.113/09/2011387,151,1001,100Martinrea International Inc.Common SharesMartinrea International Inc.113/09/2011387,171003,500<	anitou Gold Inc. anitou Gold Inc. anor Global Inc. anor Global Inc. anor Global Inc.	Common Shares Common Shares Options Common Shares Options	Arnold, Ronald, Francis Arnold, Ronald, Francis Liu, Shan McKenzie, Harvey McKenzie, Harvey	4 4 3, 4, 5 4, 5 4, 5	09/09/2011 09/09/2011 18/08/2010 07/12/2007 18/08/2010	10 10 52 38 52		50,000 0 50,000 0	41,500 8,500 -162,562 -50,000 -162,562 -50,000
MartineaInternational Inc.Common SharesMartinea International Inc.112/09/2011380-4,100MartineaInternational Inc.Common SharesMartinea International Inc.112/09/2011386.971,2001,200MartineaInternational Inc.Common SharesMartinea International Inc.112/09/2011386.971,2001,200MartineaInternational Inc.Common SharesMartinea International Inc.113/09/2011386.851,2001,200MartineaInternational Inc.Common SharesMartinea International Inc.113/09/2011386.851,2001,200MartineaInternational Inc.Common SharesMartinea International Inc.113/09/2011380-1,200MartineaInternational Inc.Common SharesMartinea International Inc.113/09/2011380-1,200MartineaInternational Inc.Common SharesMartinea International Inc.113/09/2011380-1,200MartineaInternational Inc.Common SharesMartinee International Inc.113/09/2011380-1,000MartineaInternational Inc.Common SharesMartinea International Inc.113/09/2011387.151,1001,100MartineaInternational Inc.Common SharesMartinea International Inc.113/09/2011387.183,5003,500 <t< td=""><td></td><td>Options</td><td>Schafer, Robert</td><td>4</td><td>18/08/2010</td><td>52</td><td></td><td>0</td><td>-162,562</td></t<>		Options	Schafer, Robert	4	18/08/2010	52		0	-162,562
MartinreaInternational Inc.Common SharesMartinreaInternational Inc.112/09/2011386.971,2001,200MartinreaInternational Inc.Common SharesMartinreaInternational Inc.112/09/2011386.851,2001,200MartinreaInternational Inc.Common SharesMartinreaInternational Inc.113/09/2011386.851,2001,200MartinreaInternational Inc.Common SharesMartinreaInternational Inc.113/09/2011380-1,200MartinreaInternational Inc.Common SharesMartinreaInternational Inc.113/09/2011380-1,200MartinreaInternational Inc.Common SharesMartinreaInternational Inc.113/09/2011387.01100100MartinreaInternational Inc.Common SharesMartinreaInternational Inc.113/09/2011387.151,1001,100MartinreaInternational Inc.Common SharesMartinreaInternational Inc.113/09/2011387.151,001,00MartinreaInternational Inc.Common SharesMartinreaInternational Inc.113/09/2011387.183,5003,500MartinreaInternational Inc.Common SharesMartinreaInternational Inc.113/09/2011387.17100100MartinreaInternational Inc.Common							6.93		
Martinrea International Inc.Common SharesMartinrea International Inc.112/09/2011380-1,200Martinrea International Inc.Common SharesMartinrea International Inc.113/09/2011386.851,2001,200Martinrea International Inc.Common SharesMartinrea International Inc.113/09/2011387.01100-1,200Martinrea International Inc.Common SharesMartinrea International Inc.113/09/2011387.01100100Martinrea International Inc.Common SharesMartinrea International Inc.113/09/2011387.01100100Martinrea International Inc.Common SharesMartinrea International Inc.113/09/2011387.151,1001,100Martinrea International Inc.Common SharesMartinrea International Inc.113/09/2011387.151,000-1,000Martinrea International Inc.Common SharesMartinrea International Inc.113/09/2011387.151,1001,100Martinrea International Inc.Common SharesMartinrea International Inc.113/09/2011387.183,5003,500Martinrea International Inc.Common SharesMartinrea International Inc.113/09/2011387.17100100Martinrea International Inc.Common SharesMartinrea International Inc.113/09/2011387.17100100Martinrea Intern							6.97		
Martinrea International Inc.Common SharesMartinrea International Inc.113/09/2011380-1,200Martinrea International Inc.Common SharesMartinrea International Inc.113/09/2011387.01100100Martinrea International Inc.Common SharesMartinrea International Inc.113/09/2011387.01100100Martinrea International Inc.Common SharesMartinrea International Inc.113/09/2011387.151,1001,100Martinrea International Inc.Common SharesMartinrea International Inc.113/09/2011387.151,0001,000Martinrea International Inc.Common SharesMartinrea International Inc.113/09/2011387.183,5003,500Martinrea International Inc.Common SharesMartinrea International Inc.113/09/2011387.17100100Martinrea International Inc.Common SharesMartinrea International Inc.113/09/2011387.17100100Martinrea International Inc.Common SharesMartinrea International Inc.114/09/2011387.17100100Martinrea International Inc.Common SharesMartinrea International Inc.114/09/2011387.195,000Martinrea International Inc.Common SharesMartinrea International Inc.114/09/2011387.195,000Martinrea International Inc.Martinrea I								,	
Martinrea International Inc.Common SharesMartinrea International Inc.113/09/2011387.01100100Martinrea International Inc.Common SharesMartinrea International Inc.113/09/2011387.151,100-100Martinrea International Inc.Common SharesMartinrea International Inc.113/09/2011387.151,1001,100Martinrea International Inc.Common SharesMartinrea International Inc.113/09/2011387.151,1001,100Martinrea International Inc.Common SharesMartinrea International Inc.113/09/2011387.183,5003,500Martinrea International Inc.Common SharesMartinrea International Inc.113/09/2011387.17100100Martinrea International Inc.Common SharesMartinrea International Inc.113/09/2011387.17100-3,500Martinrea International Inc.Common SharesMartinrea International Inc.114/09/2011387.17100100Martinrea International Inc.Common SharesMartinrea International Inc.114/09/2011387.195,0005,000Martinrea International Inc.Common SharesMartinrea International Inc.114/09/2011387.195,0005,000Martinrea International Inc.Common SharesMartinrea International Inc.114/09/2011387.195,0005,000 <t< td=""><td>artinrea International Inc.</td><td>Common Shares</td><td>Martinrea International Inc.</td><td>1</td><td>13/09/2011</td><td>38</td><td>6.85</td><td>1,200</td><td>1,200</td></t<>	artinrea International Inc.	Common Shares	Martinrea International Inc.	1	13/09/2011	38	6.85	1,200	1,200
Martinrea International Inc.Common SharesMartinrea International Inc.113/09/2011380-100Martinrea International Inc.Common SharesMartinrea International Inc.113/09/2011387.151,1001,100Martinrea International Inc.Common SharesMartinrea International Inc.113/09/2011387.183,500-1,100Martinrea International Inc.Common SharesMartinrea International Inc.113/09/2011387.183,5003,500Martinrea International Inc.Common SharesMartinrea International Inc.113/09/2011387.17100-3,500Martinrea International Inc.Common SharesMartinrea International Inc.114/09/2011387.17100100Martinrea International Inc.Common SharesMartinrea International Inc.114/09/2011387.195,0005,000Martinrea International Inc.Common SharesMartinrea International Inc.114/09/2011380-5,000Martinrea Internationa	artinrea International Inc.	Common Shares	Martinrea International Inc.	1	13/09/2011	38		0	-1,200
MartinreaInternational Inc.Common SharesMartinrea International Inc.113/09/2011387.151,1001,100MartinreaInternational Inc.Common SharesMartinrea International Inc.113/09/2011380-1,100MartinreaInternational Inc.Common SharesMartinrea International Inc.113/09/2011387.183,5003,500MartinreaInternational Inc.Common SharesMartinrea International Inc.113/09/2011387.183,5003,500MartinreaInternational Inc.Common SharesMartinrea International Inc.113/09/2011387.17100-3,500MartinreaInternational Inc.Common SharesMartinrea International Inc.114/09/2011387.17100100MartinreaInternational Inc.Common SharesMartinrea International Inc.114/09/2011387.195,0005,000MartinreaInternational Inc.Common SharesMartinrea International Inc.114/09/2011387.195,0005,000MartinreaInternational Inc.Common SharesMartinrea International Inc.114/09/2011380-5,000MartinreaInternational Inc.Common SharesMartinrea International Inc.114/09/2011380-5,000MartinreaInternational Inc.Common SharesMartinrea International Inc.114/09/201138 <td< td=""><td>artinrea International Inc.</td><td>Common Shares</td><td>Martinrea International Inc.</td><td>1</td><td>13/09/2011</td><td>38</td><td>7.01</td><td>100</td><td>100</td></td<>	artinrea International Inc.	Common Shares	Martinrea International Inc.	1	13/09/2011	38	7.01	100	100
Martinrea International Inc.Common SharesMartinrea International Inc.113/09/2011380-1,100Martinrea International Inc.Common SharesMartinrea International Inc.113/09/2011387.183,5003,500Martinrea International Inc.Common SharesMartinrea International Inc.113/09/2011380-3,500Martinrea International Inc.Common SharesMartinrea International Inc.114/09/2011387.17100100Martinrea International Inc.Common SharesMartinrea International Inc.114/09/2011387.17100100Martinrea International Inc.Common SharesMartinrea International Inc.114/09/2011387.195,0005,000Martinrea International Inc.Common SharesMartinrea International Inc.114/09/2011387.195,0005,000Martinrea International Inc.Common SharesMartinrea International Inc.114/09/2011380-5,000Martinrea International Inc.Common SharesMartinrea International Inc.114/09/2011380-5,000Martinrea International Inc.Common SharesMartinrea International Inc.114/09/2011380-5,000	artinrea International Inc.	Common Shares	Martinrea International Inc.	1	13/09/2011	38		0	-100
Martinrea International Inc.Common SharesMartinrea International Inc.113/09/2011387.183,5003,500Martinrea International Inc.Common SharesMartinrea International Inc.113/09/2011380-3,500Martinrea International Inc.Common SharesMartinrea International Inc.114/09/2011387.17100100Martinrea International Inc.Common SharesMartinrea International Inc.114/09/2011387.17100100Martinrea International Inc.Common SharesMartinrea International Inc.114/09/2011387.195,000-100Martinrea International Inc.Common SharesMartinrea International Inc.114/09/2011387.195,0005,000Martinrea International Inc.Common SharesMartinrea International Inc.114/09/2011380-5,000Martinrea International Inc.Common SharesMartinrea International Inc.114/09/2011380-5,000	artinrea International Inc.	Common Shares	Martinrea International Inc.	1	13/09/2011	38	7.15	1,100	1,100
Martinrea International Inc.Common SharesMartinrea International Inc.113/09/2011380-3,500Martinrea International Inc.Common SharesMartinrea International Inc.114/09/2011387.17100100Martinrea International Inc.Common SharesMartinrea International Inc.114/09/2011387.17100100Martinrea International Inc.Common SharesMartinrea International Inc.114/09/2011387.195,0005,000Martinrea International Inc.Common SharesMartinrea International Inc.114/09/2011387.195,0005,000Martinrea International Inc.Common SharesMartinrea International Inc.114/09/2011380-5,000	artinrea International Inc.	Common Shares	Martinrea International Inc.	1	13/09/2011	38		0	-1,100
Martinrea International Inc.Common SharesMartinrea International Inc.114/09/2011387.17100100Martinrea International Inc.Common SharesMartinrea International Inc.114/09/2011380-100Martinrea International Inc.Common SharesMartinrea International Inc.114/09/2011387.195,000Martinrea International Inc.Common SharesMartinrea International Inc.114/09/2011387.195,000Martinrea International Inc.Common SharesMartinrea International Inc.114/09/2011380-5,000	artinrea International Inc.	Common Shares	Martinrea International Inc.	1	13/09/2011	38	7.18	3,500	3,500
Martinrea International Inc.Common SharesMartinrea International Inc.114/09/2011380-100Martinrea International Inc.Common SharesMartinrea International Inc.114/09/2011387.195,0005,000Martinrea International Inc.Common SharesMartinrea International Inc.114/09/2011380-5,000									
Martinrea International Inc.Common SharesMartinrea International Inc.114/09/2011387.195,0005,000Martinrea International Inc.Common SharesMartinrea International Inc.114/09/2011380-5,000							7.17		
Martinrea International Inc. Common Shares Martinrea International Inc. 1 14/09/2011 38 0 -5,000							7 10		
							7.19		,
							7.2		
Martinrea International Inc. Common Shares Martinrea International Inc. 1 14/09/2011 38 0 -19,500									-19,500
Martinrea International Inc. Common Shares Martinrea International Inc. 1 15/09/2011 38 7.5 1,200 1,200	artinrea International Inc.	Common Shares	Martinrea International Inc.	1	15/09/2011	38	7.5	1,200	1,200
Martinrea International Inc. Common Shares Martinrea International Inc. 1 15/09/2011 38 0 -1,200	artinrea International Inc.	Common Shares	Martinrea International Inc.	1	15/09/2011	38		0	-1,200
Martinrea International Inc. Common Shares Martinrea International Inc. 1 15/09/2011 38 7.49 1,200 1,200	artinrea International Inc.	Common Shares	Martinrea International Inc.	1	15/09/2011	38	7.49	1,200	1,200
Martinrea International Inc. Common Shares Martinrea International Inc. 1 15/09/2011 38 0 -1,200	artinrea International Inc.	Common Shares	Martinrea International Inc.	1	15/09/2011	38		0	-1,200
Martinrea International Inc. Common Shares Martinrea International Inc. 1 15/09/2011 38 7.48 1,200 1,200	artinrea International Inc.	Common Shares	Martinrea International Inc.	1	15/09/2011	38	7.48	1,200	1,200
Martinrea International Inc. Common Shares Martinrea International Inc. 1 15/09/2011 38 0 -1,200	artinrea International Inc.	Common Shares	Martinrea International Inc.	1	15/09/2011	38		0	-1,200
Martinrea International Inc. Common Shares Martinrea International Inc. 1 15/09/2011 38 7.47 1,000 1,000	artinrea International Inc.	Common Shares	Martinrea International Inc.	1	15/09/2011	38	7.47	1,000	1,000

Issuer Name	Security	Insider Name	Rel'n	Transaction Date	T/O	Unit Price	Date/Month End Holdings	Acquired/ Disposed
Martinrea International Inc.	Common Shares	Martinrea International Inc.	1	15/09/2011	38		0	-1,000
Martinrea International Inc.	Common Shares	Martinrea International Inc.	1	15/09/2011	38	7.44	4,200	4,200
Martinrea International Inc.	Common Shares	Martinrea International Inc.	1	15/09/2011	38		0	-4,200
Martinrea International Inc.	Common Shares	Martinrea International Inc.	1	15/09/2011	38	7.42	2,400	2,400
Martinrea International Inc.	Common Shares	Martinrea International Inc.	1	15/09/2011	38		0	-2,400
Martinrea International Inc.	Common Shares	Martinrea International Inc.	1	15/09/2011	38	7.43	900	900
Martinrea International Inc.	Common Shares	Martinrea International Inc.	1	15/09/2011	38		0	-900
Martinrea International Inc.	Common Shares	Martinrea International Inc.	1	16/09/2011	38	7.17	1,100	1,100
Martinrea International Inc.	Common Shares	Martinrea International Inc.	1	16/09/2011	38		0	-1,100
Martinrea International Inc.	Common Shares	Martinrea International Inc.	1	16/09/2011	38	7.23	2,400	2,400
Martinrea International Inc.	Common Shares	Martinrea International Inc.	1	16/09/2011	38		0	-2,400
Martinrea International Inc.	Common Shares	Martinrea International Inc.	1	16/09/2011	38	7.25	1,200	1,200
Martinrea International Inc.	Common Shares	Martinrea International Inc.	1	16/09/2011	38		0	-1,200
Martinrea International Inc.	Common Shares	Martinrea International Inc.	1	16/09/2011	38	7.26	1,200	1,200
Martinrea International Inc.	Common Shares	Martinrea International Inc.	1	16/09/2011	38		0	-1,200
Martinrea International Inc.	Common Shares	Martinrea International Inc.	1	16/09/2011	38	7.27	300	300
Martinrea International Inc.	Common Shares	Martinrea International Inc.	1	16/09/2011	38		0	-300
Matamec Explorations Inc.	Common Shares	Consolidated International Investment Holdings Inc.	3	08/09/2011	10	0.3648	80,000	-1,009,500
Mawson Resources Limited	Common Shares	Sentient Executive GP IV, Limited (for the general partner of Sentient Global Resources Fund IV, L.P.)	3	09/09/2011	10	1.7387	3,215,200	30,400
Mawson Resources Limited	Common Shares	Sentient Executive GP IV, Limited (for the general partner of Sentient Global Resources Fund IV, L.P.)	3	12/09/2011	10	1.7	3,271,800	56,600
Mawson Resources Limited	Common Shares	Sentient Executive GP IV, Limited (for the general partner of Sentient Global Resources Fund IV, L.P.)	3	13/09/2011	10	1.7204	3,277,100	5,300
Mawson Resources Limited	Common Shares	Sentient Executive GP IV, Limited (for the general partner of Sentient Global Resources Fund IV, L.P.)	3	14/09/2011	10	1.7	3,294,100	17,000
McCoy Corporation	Common Shares	Kim, Frankie	5	14/09/2011	51	1.3	7,420	3,333
McCoy Corporation McCoy Corporation	Common Shares Options	Kim, Frankie Kim, Frankie	5 5	14/09/2011 14/09/2011	10 51	3.6 1.3	4,087 31,667	-3,333 -3,333
MDC Partners Inc.	Common Shares Class A Subordinate Voting		3, 4, 7, 5	09/09/2011	10	1.3	1,859,526	-3,333 5,000
	Shares	Depage lessues	4 5	00/00/2011	10	0.2	007.812	10.000
MDN INC. MDN INC.	Common Shares Common Shares	Bonneau, Jacques Bonneau, Jacques	4, 5 4, 5	09/09/2011 09/09/2011	10 10	0.3 0.28	997,813 1,007,813	10,000 10,000
MDN INC.	Common Shares	Legault, Raymond	4, 5	08/09/2011	10	0.20	157,000	15,000
Medical Facilities Corporation	Common Shares	Medical Facilities Corporation	1	12/09/2011	38	10.23	28,351,542	-2,000
Medical Facilities Corporation	Common Shares	Medical Facilities Corporation	1	12/09/2011	38	10.26	28,348,542	-3,000
Medical Facilities Corporation	Common Shares	Medical Facilities Corporation	1	13/09/2011	38	10.3	28,343,542	-5,000
Medical Facilities Corporation	Common Shares	Medical Facilities Corporation	1	14/09/2011	38	9.97	28,343,342	-200
Medical Facilities Corporation	Common Shares	Medical Facilities Corporation	1	14/09/2011	38	9.98	28,342,342	-1,000

Corporation Medical Facilities	Common Shares Common Shares	Medical Facilities	1	11/00/0011	~~			
Medical Facilities	Common Shares	Corporation	I	14/09/2011	38	9.99	28,341,242	-1,100
Corporation		Medical Facilities Corporation	1	14/09/2011	38	10	28,338,042	-3,200
	Common Change		245	05/44/0000	00		E 000 440	
	Common Shares	Cheung, Augustine	3, 4, 5	25/11/2008	00		5,292,413	
	Common Shares	Cheung, Augustine	3, 4, 5	26/04/2010	00			
Medworxx Solutions Inc.	Options	Collins, Paul Edward	4	08/09/2011	00			
Medworxx Solutions Inc.	Options	Collins, Paul Edward	4	08/09/2011	50	0.16	50,000	50,000
Medworxx Solutions Inc.	Options	Goffenberg, Brian	5	07/07/2011	00			
Medworxx Solutions Inc.	Options	Goffenberg, Brian	5	08/09/2011	50	0.16	240,000	240,000
Medworxx Solutions Inc.	Options	Marafioti, Sam	4	01/04/2008	00			
	Options	Marafioti, Sam	4	08/09/2011	50	0.16	72,050	72,050
	Options	Matlow, Danny	5	08/09/2011	50	0.16	1,774,104	100,000
	Options	Persofsky, Renah	4	08/09/2011	50	0.16	129,100	15,000
	Options	TISSENBAUM, BARRY	4	08/09/2011	50	0.16	474,350	72,050
	•							
	Options	Webber, Bernard	4	08/09/2011	50	0.16	414,350	72,050
	Warrants Warrants 1	Di Iorio, Nicola	4	12/09/2011	10	0.172	170,000	150,000
Mega Precious Metals Inc. (formerly Mega Silver Inc.)	Common Shares	Inwentash, Sheldon	6	09/09/2011	10	0.7207	10,050,600	-200,000
Mega Precious Metals Inc. (formerly Mega Silver Inc.)	Warrants	Inwentash, Sheldon	6	14/12/2010	22		600,000	600,000
	Common Shares	Pinetree Capital Ltd.	3	09/09/2011	10	0.7207	6,860,064	-200,000
	Common Shares	Consolidated International Investment Holdings Inc.	3	08/09/2011	10	0.06	6,490,000	-79,000
Metals Plus Income Corp.	Class A Shares	Faircourt Asset Management Inc.	3	07/09/2011	10	7.4	15,000	-4,000
Metals Plus Income Corp.	Class A Shares	Faircourt Asset Management Inc.	3	08/09/2011	10	7.46	13,000	-2,000
Metals Plus Income Corp.	Class A Shares	Faircourt Asset Management Inc.	3	09/09/2011	10	7.35	11,000	-2,000
Methanex Corporation	Common Shares	Choquette, Pierre	4	12/09/2011	10	22.77	30,140	1,650
Metro inc.	Subordinate Voting Shares catégorie A	Metro inc.	1	04/08/2011	38	46.41	00,140	100
Metro inc.	Subordinate Voting Shares catégorie A	Metro inc.	1	04/08/2011	38	46.41		100
	Subordinate Voting Shares catégorie A	Metro inc.	1	26/08/2011	38			-37,000
	Subordinate Voting Shares catégorie A	Metro inc.	1	26/08/2011	38		0	-55,000
Mexigold Corp.	Common Shares	Varshney, Peeyush	4, 5	14/09/2011	10	0.28	1,125,250	4,500
Mexigold Corp.	Common Shares	Varshney, Peeyush	4, 5	15/09/2011	10	0.27	1,125,750	500
	Common Shares	Varshney, Peeyush	4, 5	15/09/2011	10	0.28	1,126,250	500
- 5 1	Common Shares	Redfern, Richard Robert	3, 4, 5	12/09/2011	10	0.09	5,382,614	1,000
5 1	Options	Dilts, Nancy Faye	5	06/09/2011	50	0.205	3,195,000	355,000
	Options	Hogg, John Richard	5	06/09/2011	50	0.205	3,195,000	355,000
		Miller. Richard Nelson	5		50 50			,
6, 1	Options	-,		06/09/2011		0.205	3,195,000	355,000
	Options	Sykes, Henry William	4, 5	06/09/2011	50	0.205	4,625,000	355,000
	Deferred Share Units	Brody, Michael Lawrence	4	15/09/2011	56	27.8	2,979	11
	Deferred Share Units	Dey, Peter James	4	15/09/2011	30		2,979	11
	Deferred Share Units	Gilbertson, Barry Gordon	4	15/09/2011	56	27.8	2,979	11
MI Developments Inc.	Deferred Share Units	Miller, Gerald	4	15/09/2011	56	27.8	2,979	11
MI Developments Inc.	Deferred Share Units	Oran, Scott	4	15/09/2011	56	27.8	2,979	11
MI Developments Inc.	Deferred Share Units	Voorheis, George Wesley Thomas	4	15/09/2011	56	27.8	6,950	25
Midas Gold Corp.	Common Shares	Barnes, Robert	5	01/09/2011	00		27,471	
	Options	Barnes, Robert	5	01/09/2011	00		300,000	
•	Common Shares	Young, Charles Bellamy	4	15/09/2011	47		25,000	-10,000
Middlefield Tactical Energy Corporation	Units	OilSands Canada	1	12/09/2011	38	5.38	900	900
Middlefield Tactical Energy Corporation	Units	OilSands Canada	1	12/09/2011	38		0	-900
Corporation	Units	OilSands Canada	1	13/09/2011	38	5.35	600	600
Corporation	Units	OilSands Canada	1	13/09/2011	38		0	-600
, ,	Common Shares New	Wollmann, Robert Ernest Law	4, 5	09/09/2011	10	3.91	551,983	-1,300
Midway Energy Ltd.	Common Shares New	Wollmann, Robert Ernest Law	4, 5	09/09/2011	10	3.92		1,700
Midway Energy Ltd.	Common Shares New	Wollmann, Robert Ernest Law	4, 5	09/09/2011	10	3.92	550,283	-1,700

Issuer Name	Security	Insider Name	Rel'n	Transaction Date	T/O	Unit Price	Date/Month End Holdings	Acquired/ Disposed
Midway Energy Ltd.	Common Shares New	Wollmann, Robert Ernest Law	4, 5	09/09/2011	10	3.95	544,383	-5,900
Midway Energy Ltd.	Common Shares New	Wollmann, Robert Ernest Law	4, 5	09/09/2011	10	3.96	541,283	-3,100
Midway Energy Ltd.	Common Shares New	Wollmann, Robert Ernest Law	4, 5	13/09/2011	10	3.91	535,783	-5,500
Midway Energy Ltd.	Common Shares New	Wollmann, Robert Ernest Law	4, 5	14/09/2011	10	3.8	531,880	-3,903
Midway Energy Ltd.	Common Shares New	Wollmann, Robert Ernest Law	4, 5	14/09/2011	10	3.82	530,980	-900
Midway Energy Ltd.	Common Shares New	Wollmann, Robert Ernest Law	4, 5	14/09/2011	10	3.83	529,780	-1,200
Midway Energy Ltd.	Common Shares New	Wollmann, Robert Ernest Law	4, 5	14/09/2011	10	3.85	528,980	-800
Midway Energy Ltd.	Common Shares New	Wollmann, Robert Ernest Law	4, 5	14/09/2011	10	3.86	528,280	-700
Midway Gold Corp.	Common Shares	Hawes, George	3, 4	15/09/2011	10	2.865	7,614,904	-129,817
Midway Gold Corp.	Common Shares	Hawes, George	3, 4	16/09/2011	10	3	7,584,904	-30,000
Midway Gold Corp.	Common Shares	Schaudies, Fritz Kelsey	5	16/09/2011	51	1.47	33,333	33,333
Midway Gold Corp.	Common Shares	Schaudies, Fritz Kelsey	5	16/09/2011	10	2.9	23.333	-10,000
Midway Gold Corp.	Common Shares	Schaudies, Fritz Kelsey	5	16/09/2011	10	2.92	12,833	-10,500
		· ·					12,033	
Midway Gold Corp.	Common Shares	Schaudies, Fritz Kelsey	5	16/09/2011	10	2.91		-5,731
Midway Gold Corp.	Common Shares	Schaudies, Fritz Kelsey	5	16/09/2011	10	2.91	7,102	-5,731
Midway Gold Corp.	Common Shares	Schaudies, Fritz Kelsey	5	16/09/2011	10	2.96	0	-7,102
Midway Gold Corp.	Options	Schaudies, Fritz Kelsey	5	16/09/2011	51	1.47	66.667	-33,333
Midway Gold Corp.	Common Shares	Wolfus, Daniel Edward	4	12/09/2011	10	2.56	86,500	10,000
Midway Gold Corp.	Common Shares	Wolfus, Daniel Edward	4	12/09/2011	10	2.61	96,500	10,000
, i								
Midway Gold Corp.	Common Shares	Wolfus, Daniel Edward	4	12/09/2011	10	2.66	106,500	10,000
Midway Gold Corp.	Common Shares	Wolfus, Daniel Edward	4	12/09/2011	10	2.6	1,463,617	7,500
Migao Corporation	Common Shares	Attoe, Keith	4	04/06/2010	50	6.38		20,000
Migao Corporation	Common Shares	Attoe, Keith	4	04/06/2010	50	6.38		20,000
Migao Corporation	Options	Attoe, Keith	4	12/05/2008	00			
Migao Corporation	Options	Attoe, Keith	4	04/06/2010	50		20,000	20,000
Migao Corporation	Options	Attoe, Keith	4	12/09/2011	50		220,000	200,000
Migao Corporation	Options	Hussey, Jay	5	12/09/2011	50	3.75	340,000	200,000
			4	12/09/2011	50	3.75		
Migao Corporation	Options	Kay, Robert					260,000	200,000
Migao Corporation	Options	Manley, Michael William	4	12/09/2011	50	3.75	260,000	200,000
Migao Corporation	Common Shares	MIGAO CORPORATION, MGO	1	02/09/2011	10	3.42	500	500
Migao Corporation	Common Shares	MIGAO CORPORATION, MGO	1	02/09/2011	38		0	-500
Migao Corporation	Common Shares	MIGAO CORPORATION, MGO	1	06/09/2011	10	3.2699	15,200	15,200
Migao Corporation	Common Shares	MIGAO CORPORATION, MGO	1	06/09/2011	38		0	-15,200
Migao Corporation	Common Shares	MIGAO CORPORATION, MGO	1	07/09/2011	10	3.3172	15,000	15,000
Migao Corporation	Common Shares	MIGAO CORPORATION, MGO	1	07/09/2011	38		0	-15,000
Migao Corporation	Common Shares	MIGAO CORPORATION, MGO	1	08/09/2011	10	3.4515	3,400	3,400
Migao Corporation	Common Shares	MIGAO CORPORATION, MGO	1	08/09/2011	38		0	-3,400
Migao Corporation	Options	Ni, Peiwei	4	18/05/2006	00			
Migao Corporation	Options	Ni, Peiwei	4	12/09/2011	50	3.75	200,000	200.000
Migao Corporation	Options	Smallbone, Sidney Randall	5	13/09/2011	50	3.75	660,000	300,000
Migao Corporation Migao Corporation	Options Options	Stauffer, Mark D. Wu, Jianmin	4 4	12/09/2011 10/02/2011	50 00	3.75	260,000	200,000
Migao Corporation	Options	Wu, Jianmin	4	12/09/2011	50	3.75	200,000	200,000
Millrock Resources Inc.		Volkert, David	4	13/06/2011	00	5.75	200,000	200,000
	Common Shares							
Millrock Resources Inc.	Common Shares	Volkert, David	4	13/06/2011	00			
Millrock Resources Inc.	Common Shares	Volkert, David	4	13/06/2011	00			
Millrock Resources Inc.	Common Shares	Volkert, David	4	13/06/2011	00			
Millrock Resources Inc.	Common Shares	Volkert, David	4	13/06/2011	00		30,000	
Millrock Resources Inc.	Options	Volkert, David	4	13/06/2011	00			
Millrock Resources Inc.	Options	Volkert, David	4	13/06/2011	00			
Millrock Resources Inc.	Options	Volkert, David	4	13/06/2011	00			
	Options	Volkert, David	4	19/08/2011	50		100,000	100,000
Millrock Resources Inc							,	,
			4	12/00/2011	11		350 000	87 500
Minaurum Gold Inc.	Common Shares	Jones, David McKinlay	4 4	12/09/2011 12/09/2011	11 11		350,000	87,500 29,750
Millrock Resources Inc. Minaurum Gold Inc. Minaurum Gold Inc. Minefinders Corporation Ltd.	Common Shares Common Shares		4 4 4	12/09/2011 12/09/2011 12/05/2011	11 11 51	9	350,000 157,500 89,198	87,500 29,750 32,188

Issuer Name	Security	Insider Name	Rel'n	Transaction Date	T/O	Unit Price	Date/Month End Holdings	Acquired/ Disposed
Minefinders Corporation Ltd.	Common Shares	King, Herman Leo	4	13/09/2011	10	17.69	85,000	-4,198
Minefinders Corporation Ltd.	Options	King, Herman Leo	4	12/05/2011	51	9	140,000	-75,000
Minefinders Corporation Ltd.	Options	Smith, Gregory	5	12/09/2011	51	9.57	228,000	-2,000
MINT Income Fund Miocene Metals Limited	Trust Units Options Stock Option Plan	MINT Income Fund Garcia, Jose Sayo	1 5	12/09/2011 12/09/2011	38 00	9.61	30,481,873 200,000	100
Mirabela Nickel Limited	Options Unlisted Options	Sheard, Stuart Nicholas	4	08/09/2011	52		0	-150,000
Mitel Networks Corporation	Options	Ball, Benjamin	4, 6	07/09/2011	50	3.29	204,939	21,250
Mitel Networks Corporation	Options	Charbonneau, Peter D.	4	07/09/2011	50	3.29	115,662	10,083
Mitel Networks Corporation	Options	Cossart, Jean-Paul Georges	4	07/09/2011	50	3.29	95,864	9,250
Mitel Networks Corporation	Options	Cossart, Jean-Paul Georges	4	09/09/2011	52	3.75	94,530	-1,334
Mitel Networks Corporation	Options	Deb, Dipanjan	6	07/09/2011	50	3.29	204,939	21,250
Mitel Networks Corporation	Options	Kowal, Andrew	4, 6	07/09/2011	50	3.29	204,939	21,250
Mitel Networks Corporation	Options	Ludwig, Thomas	6	07/09/2011	50	3.29	204,939	21,250
Mitel Networks Corporation	Options	Matthews, Terence Hedley	3, 4, 5	07/09/2011	50	3.29	189,632	20,500
Mitel Networks Corporation	Common Shares	McBee, Richard	4, 5	09/09/2011	10	3.06	21,100	1,100
Mitel Networks Corporation	Common Shares	McBee, Richard	4, 5	09/09/2011	10	3.03	25,000	3,900
Mitel Networks Corporation	Options	McHugh, John	4	07/09/2011	50	3.29	57,567	12,167
Mitel Networks Corporation	Options	Perret, Henry Louis	4	07/09/2011	50	3.29	63,735	12,583
Mitel Networks Corporation	Options	Savellano, Ann Marie	6	07/09/2011	50	3.29	204,939	21,250
Mitel Networks Corporation	Common Shares	Spooner, Steven Edward	5	29/04/2010	00		10,000	
Mitel Networks Corporation	Options	Spooner, Steven Edward	5	09/09/2011	52	3.75	236,668	-5,000
Mitel Networks Corporation	Options	Stout, Joseph Norman	4	07/09/2011	50	3.29	119,152	12,167
Montana Exploration Corp. (formerly AltaCanada Energy Corp.)	Common Shares	Collins, James William	4	14/09/2011	10	0.48	8,845,897	10,000
Montana Exploration Corp. (formerly AltaCanada Energy Corp.)	Common Shares	Libra Advisors, LLC	3	08/09/2011	10	0.5	2,944,500	-26,500
Montana Exploration Corp. (formerly AltaCanada Energy Corp.)	Common Shares	Libra Advisors, LLC	3	09/09/2011	10	0.5	2,944,000	-500
Montana Exploration Corp. (formerly AltaCanada Energy Corp.)	Common Shares	Libra Advisors, LLC	3	12/09/2011	10	0.5326	2,883,000	-61,000
Montana Gold Mining Company Inc.	Common Shares	Arbora AG	3	15/09/2011	16	0.1	6,390,380	1,000,000
Montana Gold Mining Company Inc.	Common Shares	Arbora AG	3	16/09/2011	11		5,390,380	-1,000,000
Montana Gold Mining Company Inc.	Warrants	Arbora AG	3	10/02/2011	00			
Montana Gold Mining Company Inc.	Warrants	Arbora AG	3	15/09/2011	16	0.1	1,000,000	1,000,000
Montana Gold Mining Company Inc.	Common Shares	ELLWOOD, EDWARD LEITH	5	15/09/2011	10	0.08	1,689,100	2,000
Mountain Province Diamonds Inc.	Common Shares	evans, patrick charles	4, 5	12/09/2011	10	4.9	796,591	5,088
MPH Ventures Corp. Mundoro Capital Inc. Mustang Minerals Corp. Mustang Minerals Corp. Mustang Minerals Corp. Mustang Minerals Corp.	Warrants Common Shares Options Options Options Options	Inwentash, Sheldon Moores, Richard Charles Munden, Edward John Munden, Edward John Roden, Rodger Roden, Rodger	6 4 4 5 5	30/04/2010 14/09/2011 09/09/2011 09/09/2011 09/09/2011 09/09/2011	55 10 50 50 00 00	0.491 0.3 0.4	4,395,000 316,600 810,000 1,010,000	-500,000 5,600 200,000 200,000

Issuer Name	Security	Insider Name	Rel'n	Transaction Date	T/O	Unit Price	Date/Month End Holdings	Acquired/ Disposed
Mustang Minerals Corp.	Options	Roden, Rodger	5	09/09/2011	00	0.2	200.000	200.000
Mustang Minerals Corp. Nass Valley Gateway Ltd.	Options Common Shares	Roden, Rodger Peter, Dieter Wolf	5 4, 5	09/09/2011 14/09/2011	50 10	0.3 0.05	200,000 3,915,000	200,000 33,000
National Bank of Canada	Common Shares	Banque Nationale du Canada	1	01/09/2011	38		165,000	-55,000
National Bank of Canada	Common Shares	Banque Nationale du Canada	1	02/09/2011	38		165,000	-55,000
National Bank of Canada	Common Shares	Banque Nationale du Canada	1	06/09/2011	38		165,000	-55,000
National Bank of Canada	Common Shares	Banque Nationale du Canada	1	07/09/2011	38		165,000	-55,000
National Bank of Canada	Common Shares	Banque Nationale du Canada	1	08/09/2011	38	71.37		400
National Bank of Canada	Common Shares	Banque Nationale du Canada	1	08/09/2011	38	71.37		400
National Bank of Canada	Common Shares	Banque Nationale du Canada	1	08/09/2011	38		165,000	-55,000
National Bank of Canada	Common Shares	Banque Nationale du Canada	1	09/09/2011	38	71.67	165,200	200
National Bank of Canada	Common Shares	Banque Nationale du Canada	1	09/09/2011	38	71.49	175,200	10,000
National Bank of Canada	Common Shares	Banque Nationale du Canada	1	09/09/2011	38	71.09	175,900	700
National Bank of Canada	Common Shares	Banque Nationale du Canada	1	09/09/2011	38	71.13	176,500	600
National Bank of Canada	Common Shares	Banque Nationale du Canada	1	09/09/2011	38	71.04	177,000	500
National Bank of Canada	Common Shares	Banque Nationale du Canada	1	09/09/2011	38	71.23	177,200	200
National Bank of Canada	Common Shares	Banque Nationale du Canada	1	09/09/2011	38	71.17	177,500	300
National Bank of Canada	Common Shares	Banque Nationale du Canada	1	09/09/2011	38	71.05	177,800	300
National Bank of Canada	Common Shares	Banque Nationale du Canada	1	09/09/2011	38	71.135	178,100	300
National Bank of Canada	Common Shares	Banque Nationale du Canada	1	09/09/2011	38	71.1	178,600	500
National Bank of Canada	Common Shares	Banque Nationale du Canada	1	09/09/2011	38	71.03	178,800	200
National Bank of Canada	Common Shares	Banque Nationale du Canada	1	09/09/2011	38	71.025	178,900	100
National Bank of Canada	Common Shares	Banque Nationale du Canada	1	09/09/2011	38	71	179,300	400
National Bank of Canada	Common Shares	Banque Nationale du Canada	1	09/09/2011	38	70.94	179,600	300
National Bank of Canada	Common Shares	Banque Nationale du Canada	1	09/09/2011	38	70.91	180,300	700
National Bank of Canada	Common Shares	Banque Nationale du Canada	1	09/09/2011	38	70.85	180,800	500
National Bank of Canada	Common Shares	Banque Nationale du Canada	1	09/09/2011	38	70.81	181,000	200
National Bank of Canada	Common Shares	Banque Nationale du Canada	1	09/09/2011	38	70.79	181,300	300
National Bank of Canada	Common Shares	Banque Nationale du Canada	1	09/09/2011	38	70.8	181,600	300
National Bank of Canada	Common Shares	Banque Nationale du Canada	1	09/09/2011	38	70.86	182,200	600
National Bank of Canada	Common Shares	Banque Nationale du Canada	1	09/09/2011	38	70.82	182,800	600
National Bank of Canada	Common Shares	Banque Nationale du Canada	1	09/09/2011	38	70.885	183,000	200
National Bank of Canada	Common Shares	Banque Nationale du Canada	1	09/09/2011	38	70.89	183,600	600
National Bank of Canada	Common Shares	Banque Nationale du Canada	1	09/09/2011	38	70.9	184,000	400
National Bank of Canada	Common Shares	Banque Nationale du Canada	1	09/09/2011	38	70.97	184,100	100
National Bank of Canada	Common Shares	Banque Nationale du Canada	1	09/09/2011	38	70.99	184,400	300
National Bank of Canada	Common Shares	Banque Nationale du Canada	1	09/09/2011	38	71.19	184,600	200
National Bank of Canada	Common Shares	Banque Nationale du	1	09/09/2011	38	71.16	185,200	600

Issuer Name	Security	Insider Name	Rel'n	Transaction Date	T/O	Unit Price	Date/Month End Holdings	Acquired/ Disposed
National Bank of Canada	Common Shares	Banque Nationale du Canada	1	09/09/2011	38	71.2	185,900	700
National Bank of Canada	Common Shares	Banque Nationale du Canada	1	09/09/2011	38	71.24	186,000	100
National Bank of Canada	Common Shares	Banque Nationale du Canada	1	09/09/2011	38	71.22	186,200	200
National Bank of Canada	Common Shares	Banque Nationale du Canada	1	09/09/2011	38	71.07	186,500	300
National Bank of Canada	Common Shares	Banque Nationale du Canada	1	09/09/2011	38	71.18	186,600	100
National Bank of Canada	Common Shares	Banque Nationale du Canada	1	09/09/2011	38	71.14	186,900	300
National Bank of Canada	Common Shares	Banque Nationale du Canada	1	09/09/2011	38	70.96	187,200	300
National Bank of Canada	Common Shares	Banque Nationale du Canada	1	09/09/2011	38	70.93	187,400	200
National Bank of Canada	Common Shares	Banque Nationale du Canada	1	09/09/2011	38	70.92	187,700	300
National Bank of Canada	Common Shares	Banque Nationale du Canada	1	09/09/2011	38	70.87	187,800	100
National Bank of Canada	Common Shares	Banque Nationale du Canada	1	09/09/2011	38	70.77	188,000	200
National Bank of Canada	Common Shares	Banque Nationale du Canada	1	09/09/2011	38	70.72	190,000	2,000
National Bank of Canada	Common Shares	Banque Nationale du Canada	1	09/09/2011	38	70.63	190,300	300
National Bank of Canada	Common Shares	Banque Nationale du Canada	1	09/09/2011	38	70.65	190,500	200
National Bank of Canada	Common Shares	Banque Nationale du Canada	1	09/09/2011	38	70.64	191,000	500
National Bank of Canada	Common Shares	Banque Nationale du Canada	1	09/09/2011	38	70.7	191,300	300
National Bank of Canada	Common Shares	Banque Nationale du Canada	1	09/09/2011	38	70.68	192,800	1,500
National Bank of Canada	Common Shares	Banque Nationale du Canada	1	09/09/2011	38	70.69	193,700	900
National Bank of Canada	Common Shares	Banque Nationale du Canada	1	09/09/2011	38	70.66	194,000	300
National Bank of Canada	Common Shares	Banque Nationale du Canada	1	09/09/2011	38	70.56	196,500	2,500
National Bank of Canada	Common Shares	Banque Nationale du Canada	1	09/09/2011	38	70.59	196,600	100
National Bank of Canada	Common Shares	Banque Nationale du Canada	1	09/09/2011	38	70.55	198,300	1,700
National Bank of Canada	Common Shares	Banque Nationale du Canada	1	09/09/2011	38	70.49	199,800	1,500
National Bank of Canada	Common Shares	Banque Nationale du Canada	1	09/09/2011	38	70.44	200,000	200
National Bank of Canada	Common Shares	Banque Nationale du Canada	1	09/09/2011	38	70.4	201,100	1,100
National Bank of Canada	Common Shares	Banque Nationale du Canada	1	09/09/2011	38	70.34	201,300	200
National Bank of Canada	Common Shares	Banque Nationale du Canada	1	09/09/2011	38	70.48	202,000	700
National Bank of Canada	Common Shares	Banque Nationale du Canada	1	09/09/2011	38	70.43	202,900	900
National Bank of Canada	Common Shares	Banque Nationale du Canada	1	09/09/2011	38	70.42	204,000	1,100
National Bank of Canada	Common Shares	Banque Nationale du Canada	1	09/09/2011	38	70.38	205,000	1,000
National Bank of Canada	Common Shares	Banque Nationale du Canada	1	09/09/2011	38	70.32	205,100	100
National Bank of Canada	Common Shares	Banque Nationale du Canada	1	09/09/2011	38	70.45	205,800	700
National Bank of Canada	Common Shares	Banque Nationale du Canada	1	09/09/2011	38	70.61	206,600	800
National Bank of Canada	Common Shares	Banque Nationale du Canada	1	09/09/2011	38	70.52	206,800	200
National Bank of Canada	Common Shares	Banque Nationale du Canada	1	09/09/2011	38	70.5	207,600	800
National Bank of Canada	Common Shares	Banque Nationale du Canada	1	09/09/2011	38	70.53	209,100	1,500

Issuer Name	Security	Insider Name	Rel'n	Transaction Date	T/O	Unit Price	Date/Month End Holdings	Acquired/ Disposed
National Bank of Canada	Common Shares	Banque Nationale du Canada	1	09/09/2011	38	70.51	210,200	1,100
National Bank of Canada	Common Shares	Banque Nationale du Canada	1	09/09/2011	38	70.37	210,700	500
National Bank of Canada	Common Shares	Banque Nationale du Canada	1	09/09/2011	38	70.3	210,800	100
National Bank of Canada	Common Shares	Banque Nationale du Canada	1	09/09/2011	38	70.33	211,000	200
National Bank of Canada	Common Shares	Banque Nationale du Canada	1	09/09/2011	38	70.39	211,700	700
National Bank of Canada	Common Shares	Banque Nationale du Canada	1	09/09/2011	38	70.35	212,000	300
National Bank of Canada	Common Shares	Banque Nationale du Canada	1	09/09/2011	38	70.41	212,100	100
National Bank of Canada	Common Shares	Banque Nationale du Canada	1	09/09/2011	38	70.46	212,200	100
National Bank of Canada	Common Shares	Banque Nationale du Canada	1	09/09/2011	38	70.47	212,900	700
National Bank of Canada	Common Shares	Banque Nationale du Canada	1	09/09/2011	38	70.57	213,800	900
National Bank of Canada	Common Shares	Banque Nationale du Canada	1	09/09/2011	38	70.6	214,600	800
National Bank of Canada	Common Shares	Banque Nationale du Canada	1	09/09/2011	38	70.62	215,100	500
National Bank of Canada	Common Shares	Banque Nationale du Canada	1	09/09/2011	38	70.54	216,500	1,400
National Bank of Canada	Common Shares	Banque Nationale du Canada	1	09/09/2011	38	70.67	217,000	500
National Bank of Canada	Common Shares	Banque Nationale du Canada	1	09/09/2011	38	70.73	217,200	200
National Bank of Canada	Common Shares	Banque Nationale du Canada	1	09/09/2011	38	70.74	217,500	300
National Bank of Canada	Common Shares	Banque Nationale du Canada	1	09/09/2011	38	70.71	219,100	1,600
National Bank of Canada	Common Shares	Banque Nationale du Canada	1	09/09/2011	38	70.75	219,300	200
National Bank of Canada	Common Shares	Banque Nationale du Canada	1	09/09/2011	38	70.76	219,500	200
National Bank of Canada	Common Shares	Banque Nationale du Canada	1	09/09/2011	38	70.58	220,000	500
National Bank of Canada	Common Shares	Banque Nationale du Canada	1	09/09/2011	38		165,000	-55,000
National Bank of Canada	Common Shares	Banque Nationale du Canada	1	09/09/2011	38	70.04		200
National Bank of Canada	Common Shares	Banque Nationale du Canada	1	09/09/2011	38	70.04		200
National Bank of Canada	Common Shares	Banque Nationale du Canada	1	12/09/2011	38	69.97	165,600	600
National Bank of Canada	Common Shares	Banque Nationale du Canada	1	12/09/2011	38	69.99	166,900	1,300
National Bank of Canada	Common Shares	Banque Nationale du Canada	1	12/09/2011	38	70.18	167,400	500
National Bank of Canada	Common Shares	Banque Nationale du Canada	1	12/09/2011	38	69.95	168,000	600
National Bank of Canada	Common Shares	Banque Nationale du Canada	1	12/09/2011	38	69.84	168,200	200
National Bank of Canada	Common Shares	Banque Nationale du Canada	1	12/09/2011	38	69.92	168,400	200
National Bank of Canada	Common Shares	Banque Nationale du Canada	1	12/09/2011	38	69.89	168,700	300
National Bank of Canada	Common Shares	Banque Nationale du Canada	1	12/09/2011	38	69.9	169,400	700
National Bank of Canada	Common Shares	Banque Nationale du Canada	1	12/09/2011	38	70.09	169,800	400
National Bank of Canada	Common Shares	Banque Nationale du Canada	1	12/09/2011	38	70	172,100	2,300
National Bank of Canada	Common Shares	Banque Nationale du Canada	1	12/09/2011	38	69.91	173,300	1,200
National Bank of Canada	Common Shares	Banque Nationale du Canada	1	12/09/2011	38	70.1	173,600	300
National Bank of Canada	Common Shares	Banque Nationale du Canada	1	12/09/2011	38	70.04	173,800	200

Issuer Name	Security	Insider Name	Rel'n	Transaction Date	T/O	Unit Price	Date/Month End Holdings	Acquired/ Disposed
National Bank of Canada	Common Shares	Banque Nationale du Canada	1	12/09/2011	38	70.08	174,200	400
National Bank of Canada	Common Shares	Banque Nationale du Canada	1	12/09/2011	38	70.01	174,400	200
National Bank of Canada	Common Shares	Banque Nationale du Canada	1	12/09/2011	38	70.14	174,700	300
National Bank of Canada	Common Shares	Banque Nationale du Canada	1	12/09/2011	38	70.24	175,000	300
National Bank of Canada	Common Shares	Banque Nationale du Canada	1	12/09/2011	38	70.28	175,600	600
National Bank of Canada	Common Shares	Banque Nationale du Canada	1	12/09/2011	38	70.33	176,100	500
National Bank of Canada	Common Shares	Banque Nationale du Canada	1	12/09/2011	38	70.3	177,600	1,500
National Bank of Canada	Common Shares	Banque Nationale du Canada	1	12/09/2011	38	70.26	178,600	1,000
National Bank of Canada	Common Shares	Banque Nationale du Canada	1	12/09/2011	38	70.37	179,600	1,000
National Bank of Canada	Common Shares	Banque Nationale du Canada	1	12/09/2011	38	70.39	179,800	200
National Bank of Canada	Common Shares	Banque Nationale du Canada	1	12/09/2011	38	70.35	180,200	400
National Bank of Canada	Common Shares	Banque Nationale du Canada	1	12/09/2011	38	70.4	181,300	1,100
National Bank of Canada	Common Shares	Banque Nationale du Canada	1	12/09/2011	38	70.44	181,500	200
National Bank of Canada	Common Shares	Banque Nationale du Canada	1	12/09/2011	38	70.36	182,100	600
National Bank of Canada	Common Shares	Banque Nationale du Canada	1	12/09/2011	38	70.34	182,500	400
National Bank of Canada	Common Shares	Banque Nationale du Canada	1	12/09/2011	38	70.49	183,000	500
National Bank of Canada	Common Shares	Banque Nationale du Canada	1	12/09/2011	38	70.32	183,800	800
National Bank of Canada	Common Shares	Banque Nationale du Canada	1	12/09/2011	38	70.25	186,000	2,200
National Bank of Canada	Common Shares	Banque Nationale du Canada	1	12/09/2011	38	70.31	187,100	1,100
National Bank of Canada	Common Shares	Banque Nationale du Canada	1	12/09/2011	38	70.27	187,200	100
National Bank of Canada	Common Shares	Banque Nationale du Canada	1	12/09/2011	38	70.21	188,800	1,600
National Bank of Canada	Common Shares	Banque Nationale du Canada	1	12/09/2011	38	70.47	189,300	500
National Bank of Canada	Common Shares	Banque Nationale du Canada	1	12/09/2011	38	70.5	190,000	700
National Bank of Canada	Common Shares	Banque Nationale du Canada	1	12/09/2011	38	70.71	190,200	200
National Bank of Canada	Common Shares	Banque Nationale du Canada	1	12/09/2011	38	70.72	190,700	500
National Bank of Canada	Common Shares	Banque Nationale du Canada	1	12/09/2011	38	70.76	190,900	200
National Bank of Canada	Common Shares	Banque Nationale du Canada	1	12/09/2011	38	70.77	191,000	100
National Bank of Canada	Common Shares	Banque Nationale du Canada	1	12/09/2011	38	70.68	191,300	300
National Bank of Canada	Common Shares	Banque Nationale du Canada	1	12/09/2011	38	70.62	191,500	200
National Bank of Canada	Common Shares	Banque Nationale du Canada	1	12/09/2011	38	70.55	191,900	400
National Bank of Canada	Common Shares	Banque Nationale du Canada	1	12/09/2011	38	70.43	192,000	100
National Bank of Canada	Common Shares	Banque Nationale du Canada	1	12/09/2011	38	70.7	192,900	900
National Bank of Canada	Common Shares	Banque Nationale du Canada	1	12/09/2011	38	70.65	193,000	100
National Bank of Canada	Common Shares	Banque Nationale du Canada	1	12/09/2011	38	70.69	193,300	300
National Bank of Canada	Common Shares	Banque Nationale du Canada	1	12/09/2011	38	70.57	193,600	300
National Bank of Canada	Common Shares	Banque Nationale du Canada	1	12/09/2011	38	70.64	194,000	400

Issuer Name	Security	Insider Name	Rel'n	Transaction Date	T/O	Unit Price	Date/Month End Holdings	Acquired/ Disposed
National Bank of Canada	Common Shares	Banque Nationale du Canada	1	12/09/2011	38	70.6	194,900	900
National Bank of Canada	Common Shares	Banque Nationale du Canada	1	12/09/2011	38	70.59	195,100	200
National Bank of Canada	Common Shares	Banque Nationale du Canada	1	12/09/2011	38	70.51	195,500	400
National Bank of Canada	Common Shares	Banque Nationale du Canada	1	12/09/2011	38	70.48	195,700	200
National Bank of Canada	Common Shares	Banque Nationale du Canada	1	12/09/2011	38	70.46	196,000	300
National Bank of Canada	Common Shares	Banque Nationale du Canada	1	12/09/2011	38	70.42	196,200	200
National Bank of Canada	Common Shares	Banque Nationale du Canada	1	12/09/2011	38	70.19	197,100	900
National Bank of Canada	Common Shares	Banque Nationale du Canada	1	12/09/2011	38	70.22	197,400	300
National Bank of Canada	Common Shares	Banque Nationale du Canada	1	12/09/2011	38	70.2	197,600	200
National Bank of Canada	Common Shares	Banque Nationale du Canada	1	12/09/2011	38	70.23	197,900	300
National Bank of Canada	Common Shares	Banque Nationale du Canada	1	12/09/2011	38	70.16	198,100	200
National Bank of Canada	Common Shares	Banque Nationale du Canada	1	12/09/2011	38	70.06	198,300	200
National Bank of Canada	Common Shares	Banque Nationale du Canada	1	12/09/2011	38	70.07	198,800	500
National Bank of Canada	Common Shares	Banque Nationale du Canada	1	12/09/2011	38	70.05	199,000	200
National Bank of Canada	Common Shares	Banque Nationale du Canada	1	12/09/2011	38	70.02	199,200	200
National Bank of Canada	Common Shares	Banque Nationale du Canada	1	12/09/2011	38	69.98	199,500	300
National Bank of Canada	Common Shares	Banque Nationale du Canada	1	12/09/2011	38	70.03	199,600	100
National Bank of Canada	Common Shares	Banque Nationale du Canada	1	12/09/2011	38	69.8	200,300	700
National Bank of Canada	Common Shares	Banque Nationale du Canada	1	12/09/2011	38	69.81	201,400	1,100
National Bank of Canada	Common Shares	Banque Nationale du Canada	1	12/09/2011	38	69.75	201,900	500
National Bank of Canada	Common Shares	Banque Nationale du Canada	1	12/09/2011	38	69.62	203,000	1,100
National Bank of Canada	Common Shares	Banque Nationale du Canada	1	12/09/2011	38	69.71	203,700	700
National Bank of Canada	Common Shares	Banque Nationale du Canada	1	12/09/2011	38	69.67	204,700	1,000
National Bank of Canada	Common Shares	Banque Nationale du Canada	1	12/09/2011	38	69.78	205,400	700
National Bank of Canada	Common Shares	Banque Nationale du Canada	1	12/09/2011	38	69.77	205,900	500
National Bank of Canada	Common Shares	Banque Nationale du Canada	1	12/09/2011	38	69.74	206,700	800
National Bank of Canada	Common Shares	Banque Nationale du Canada	1	12/09/2011	38	69.69	207,000	300
National Bank of Canada	Common Shares	Banque Nationale du Canada	1	12/09/2011	38	69.72	207,800	800
National Bank of Canada	Common Shares	Banque Nationale du Canada	1	12/09/2011	38	69.68	208,500	700
National Bank of Canada	Common Shares	Banque Nationale du Canada	1	12/09/2011	38	69.64	209,400	900
National Bank of Canada	Common Shares	Banque Nationale du Canada	1	12/09/2011	38	69.6	209,900	500
National Bank of Canada	Common Shares	Banque Nationale du Canada	1	12/09/2011	38	69.57	210,300	400
National Bank of Canada	Common Shares	Banque Nationale du Canada	1	12/09/2011	38	69.54	211,200	900
National Bank of Canada	Common Shares	Banque Nationale du	1	12/09/2011	38	69.56	211,500	300
National Bank of Canada	Common Shares	Canada Banque Nationale du Canada	1	12/09/2011	38	69.65	211,700	200
National Bank of Canada	Common Shares	Canada Bangue Nationale du	1	12/09/2011	38	69.7	212,100	400

Issuer Name	Security	Insider Name	Rel'n	Transaction Date	T/O	Unit Price	Date/Month End Holdings	Acquired/ Disposed
National Bank of Canada	Common Shares	Banque Nationale du Canada	1	12/09/2011	38	69.83	212,500	400
National Bank of Canada	Common Shares	Banque Nationale du Canada	1	12/09/2011	38	69.88	212,700	200
National Bank of Canada	Common Shares	Banque Nationale du Canada	1	12/09/2011	38	69.86	212,800	100
National Bank of Canada	Common Shares	Banque Nationale du Canada	1	12/09/2011	38	69.87	213,300	500
National Bank of Canada	Common Shares	Banque Nationale du Canada	1	12/09/2011	38	69.82	213,500	200
National Bank of Canada	Common Shares	Banque Nationale du Canada	1	12/09/2011	38	69.63	213,700	200
National Bank of Canada	Common Shares	Banque Nationale du Canada	1	12/09/2011	38	69.53	214,200	500
National Bank of Canada	Common Shares	Banque Nationale du Canada	1	12/09/2011	38	69.55	214,700	500
National Bank of Canada	Common Shares	Banque Nationale du Canada	1	12/09/2011	38	69.52	215,000	300
National Bank of Canada	Common Shares	Banque Nationale du Canada	1	12/09/2011	38	69.45	215,800	800
National Bank of Canada	Common Shares	Banque Nationale du Canada	1	12/09/2011	38	69.47	216,300	500
National Bank of Canada	Common Shares	Banque Nationale du Canada	1	12/09/2011	38	69.5	217,000	700
National Bank of Canada	Common Shares	Banque Nationale du Canada	1	12/09/2011	38	69.59	217,400	400
National Bank of Canada	Common Shares	Banque Nationale du Canada	1	12/09/2011	38	69.61	217,600	200
National Bank of Canada	Common Shares	Banque Nationale du Canada	1	12/09/2011	38	69.49	217,900	300
National Bank of Canada	Common Shares	Banque Nationale du Canada	1	12/09/2011	38	69.44	218,300	400
National Bank of Canada	Common Shares	Banque Nationale du Canada	1	12/09/2011	38	69.51	218,900	600
National Bank of Canada	Common Shares	Banque Nationale du Canada	1	12/09/2011	38	69.41	219,200	300
National Bank of Canada	Common Shares	Banque Nationale du Canada	1	12/09/2011	38	69.43	219,900	700
National Bank of Canada	Common Shares	Banque Nationale du Canada	1	12/09/2011	38	69.39	220,000	100
National Bank of Canada	Common Shares	Banque Nationale du Canada	1	12/09/2011	38		165,000	-55,000
National Bank of Canada	Common Shares	Banque Nationale du Canada	1	12/09/2011	38	70.04		600
National Bank of Canada	Common Shares	Banque Nationale du Canada	1	12/09/2011	38	70.04		600
National Bank of Canada	Common Shares	Banque Nationale du Canada	1	13/09/2011	38	70.13	165,600	600
National Bank of Canada	Common Shares	Banque Nationale du Canada	1	13/09/2011	38	69.79	166,200	600
National Bank of Canada	Common Shares	Banque Nationale du Canada	1	13/09/2011	38	69.91	166,500	300
National Bank of Canada	Common Shares	Banque Nationale du Canada	1	13/09/2011	38	70.135	166,700	200
National Bank of Canada	Common Shares	Banque Nationale du Canada	1	13/09/2011	38	70.04	167,300	600
National Bank of Canada	Common Shares	Banque Nationale du Canada	1	13/09/2011	38	70.1	168,200	900
National Bank of Canada	Common Shares	Banque Nationale du Canada	1	13/09/2011	38	70.02	168,700	500
National Bank of Canada	Common Shares	Banque Nationale du Canada	1	13/09/2011	38	69.88	169,000	300
National Bank of Canada	Common Shares	Banque Nationale du Canada	1	13/09/2011	38	69.89	169,200	200
National Bank of Canada	Common Shares	Banque Nationale du Canada	1	13/09/2011	38	69.92	169,300	100
National Bank of Canada	Common Shares	Banque Nationale du Canada	1	13/09/2011	38	70.05	169,700	400
National Bank of Canada	Common Shares	Banque Nationale du Canada	1	13/09/2011	38	70.12	169,800	100
National Bank of Canada	Common Shares	Banque Nationale du Canada	1	13/09/2011	38	70.37	170,600	800

Issuer Name	Security	Insider Name	Rel'n	Transaction Date	T/O	Unit Price	Date/Month End Holdings	Acquired/ Disposed
National Bank of Canada	Common Shares	Banque Nationale du Canada	1	13/09/2011	38	70.36	171,200	600
National Bank of Canada	Common Shares	Banque Nationale du Canada	1	13/09/2011	38	70.27	171,300	100
National Bank of Canada	Common Shares	Banque Nationale du Canada	1	13/09/2011	38	70.29	171,400	100
National Bank of Canada	Common Shares	Banque Nationale du Canada	1	13/09/2011	38	70.31	171,700	300
National Bank of Canada	Common Shares	Banque Nationale du Canada	1	13/09/2011	38	70.18	172,000	300
National Bank of Canada	Common Shares	Banque Nationale du Canada	1	13/09/2011	38	70.16	172,100	100
National Bank of Canada	Common Shares	Banque Nationale du Canada	1	13/09/2011	38	70.17	172,300	200
National Bank of Canada	Common Shares	Banque Nationale du Canada	1	13/09/2011	38	70.25	172,700	400
National Bank of Canada	Common Shares	Banque Nationale du Canada	1	13/09/2011	38	70.22	173,000	300
National Bank of Canada	Common Shares	Banque Nationale du Canada	1	13/09/2011	38	70.28	173,900	900
National Bank of Canada	Common Shares	Banque Nationale du Canada	1	13/09/2011	38	70.47	174,200	300
National Bank of Canada	Common Shares	Banque Nationale du Canada	1	13/09/2011	38	70.59	174,600	400
National Bank of Canada	Common Shares	Banque Nationale du Canada	1	13/09/2011	38	70.52	175,000	400
National Bank of Canada	Common Shares	Banque Nationale du Canada	1	13/09/2011	38	70.56	175,300	300
National Bank of Canada	Common Shares	Banque Nationale du Canada	1	13/09/2011	38	70.58		400
National Bank of Canada	Common Shares	Banque Nationale du Canada	1	13/09/2011	38	70.58		400
National Bank of Canada	Common Shares	Banque Nationale du Canada	1	13/09/2011	38	70.58	175,700	400
National Bank of Canada	Common Shares	Banque Nationale du Canada	1	13/09/2011	38	70.6	175,800	100
National Bank of Canada	Common Shares	Banque Nationale du Canada	1	13/09/2011	38	70.66	176,200	400
National Bank of Canada	Common Shares	Banque Nationale du Canada	1	13/09/2011	38	70.38	176,700	500
National Bank of Canada	Common Shares	Banque Nationale du Canada	1	13/09/2011	38	70.4	177,600	900
National Bank of Canada	Common Shares	Banque Nationale du Canada	1	13/09/2011	38	70.44	178,700	1,100
National Bank of Canada	Common Shares	Banque Nationale du Canada	1	13/09/2011	38	70.46	178,900	200
National Bank of Canada	Common Shares	Banque Nationale du Canada	1	13/09/2011	38	70.48	179,600	700
National Bank of Canada	Common Shares	Banque Nationale du Canada	1	13/09/2011	38	70.39	180,600	1,000
National Bank of Canada	Common Shares	Banque Nationale du Canada	1	13/09/2011	38	70.23	180,800	200
National Bank of Canada	Common Shares	Banque Nationale du Canada	1	13/09/2011	38	70.2	181,100	300
National Bank of Canada	Common Shares	Banque Nationale du Canada	1	13/09/2011	38	70.07	181,300	200
National Bank of Canada	Common Shares	Banque Nationale du Canada	1	13/09/2011	38	70.09	181,600	300
National Bank of Canada	Common Shares	Banque Nationale du Canada	1	13/09/2011	38	70.14	181,900	300
National Bank of Canada	Common Shares	Banque Nationale du Canada	1	13/09/2011	38	70.34	182,700	800
National Bank of Canada	Common Shares	Banque Nationale du Canada	1	13/09/2011	38	70.41	183,100	400
National Bank of Canada	Common Shares	Banque Nationale du Canada	1	13/09/2011	38	70.51	183,600	500
National Bank of Canada	Common Shares	Banque Nationale du Canada	1	13/09/2011	38	70.55	183,800	200
National Bank of Canada	Common Shares	Banque Nationale du Canada	1	13/09/2011	38	70.45	184,500	700
National Bank of Canada	Common Shares	Banque Nationale du Canada	1	13/09/2011	38	70.33	184,700	200

Issuer Name	Security	Insider Name	Rel'n	Transaction Date	T/O	Unit Price	Date/Month End Holdings	Acquired/ Disposed
National Bank of Canada	Common Shares	Banque Nationale du Canada	1	13/09/2011	38	70.35	185,000	300
National Bank of Canada	Common Shares	Banque Nationale du Canada	1	13/09/2011	38	70.11	185,300	300
National Bank of Canada	Common Shares	Banque Nationale du Canada	1	13/09/2011	38	70.08	185,500	200
National Bank of Canada	Common Shares	Banque Nationale du Canada	1	13/09/2011	38	70.065	185,800	300
National Bank of Canada	Common Shares	Banque Nationale du Canada	1	13/09/2011	38	70.06	186,000	200
National Bank of Canada	Common Shares	Banque Nationale du Canada	1	13/09/2011	38	69.95	186,300	300
National Bank of Canada	Common Shares	Banque Nationale du Canada	1	13/09/2011	38	69.97	186,600	300
National Bank of Canada	Common Shares	Banque Nationale du Canada	1	13/09/2011	38	69.94	186,900	300
National Bank of Canada	Common Shares	Banque Nationale du Canada	1	13/09/2011	38	69.96	187,100	200
National Bank of Canada	Common Shares	Banque Nationale du Canada	1	13/09/2011	38	69.8	187,700	600
National Bank of Canada	Common Shares	Banque Nationale du Canada	1	13/09/2011	38	69.75	189,900	2,200
National Bank of Canada	Common Shares	Banque Nationale du Canada	1	13/09/2011	38	69.76	191,800	1,900
National Bank of Canada	Common Shares	Banque Nationale du Canada	1	13/09/2011	38	69.82	193,000	1,200
National Bank of Canada	Common Shares	Banque Nationale du Canada	1	13/09/2011	38	69.7	193,900	900
National Bank of Canada	Common Shares	Banque Nationale du Canada	1	13/09/2011	38	69.68	194,800	900
National Bank of Canada	Common Shares	Banque Nationale du Canada	1	13/09/2011	38	69.63	195,300	500
National Bank of Canada	Common Shares	Banque Nationale du Canada	1	13/09/2011	38	69.6	195,900	600
National Bank of Canada	Common Shares	Banque Nationale du Canada	1	13/09/2011	38	69.61	196,200	300
National Bank of Canada	Common Shares	Banque Nationale du Canada	1	13/09/2011	38	69.57	197,800	1,600
National Bank of Canada	Common Shares	Banque Nationale du Canada	1	13/09/2011	38	69.51	198,100	300
National Bank of Canada	Common Shares	Banque Nationale du Canada	1	13/09/2011	38	69.59	199,200	1,100
National Bank of Canada	Common Shares	Banque Nationale du Canada	1	13/09/2011	38	69.65	199,500	300
National Bank of Canada	Common Shares	Banque Nationale du Canada	1	13/09/2011	38	69.67	201,900	2,400
National Bank of Canada	Common Shares	Banque Nationale du Canada	1	13/09/2011	38	69.62	202,800	900
National Bank of Canada	Common Shares	Banque Nationale du Canada	1	13/09/2011	38	69.49	203,100	300
National Bank of Canada	Common Shares	Banque Nationale du Canada	1	13/09/2011	38	69.48	204,300	1,200
National Bank of Canada	Common Shares	Banque Nationale du Canada	1	13/09/2011	38	69.47	204,500	200
National Bank of Canada	Common Shares	Banque Nationale du Canada	1	13/09/2011	38	69.46	204,800	300
National Bank of Canada	Common Shares	Banque Nationale du Canada	1	13/09/2011	38	69.53	205,500	700
National Bank of Canada	Common Shares	Banque Nationale du Canada	1	13/09/2011	38	69.56	205,800	300
National Bank of Canada	Common Shares	Banque Nationale du Canada	1	13/09/2011	38	69.505	206,300	500
National Bank of Canada	Common Shares	Banque Nationale du Canada	1	13/09/2011	38	69.45	206,800	500
National Bank of Canada	Common Shares	Banque Nationale du Canada	1	13/09/2011	38	69.43	207,500	700
National Bank of Canada	Common Shares	Banque Nationale du Canada	1	13/09/2011	38	69.42	207,800	300
National Bank of Canada	Common Shares	Banque Nationale du Canada	1	13/09/2011	38	69.4	208,000	200
National Bank of Canada	Common Shares	Banque Nationale du Canada	1	13/09/2011	38	69.5	208,400	400

Issuer Name	Security	Insider Name	Rel'n	Transaction Date	T/O	Unit Price	Date/Month End Holdings	Acquired/ Disposed
National Bank of Canada	Common Shares	Banque Nationale du Canada	1	13/09/2011	38	69.52	209,100	700
National Bank of Canada	Common Shares	Banque Nationale du Canada	1	13/09/2011	38	69.525	209,300	200
National Bank of Canada	Common Shares	Banque Nationale du Canada	1	13/09/2011	38	69.565	210,000	700
National Bank of Canada	Common Shares	Banque Nationale du Canada	1	13/09/2011	38	69.58	210,200	200
National Bank of Canada	Common Shares	Banque Nationale du Canada	1	13/09/2011	38	69.575	210,700	500
National Bank of Canada	Common Shares	Banque Nationale du Canada	1	13/09/2011	38	69.475	210,900	200
National Bank of Canada	Common Shares	Banque Nationale du Canada	1	13/09/2011	38	69.54	211,600	700
National Bank of Canada	Common Shares	Banque Nationale du Canada	1	13/09/2011	38	69.69	211,800	200
National Bank of Canada	Common Shares	Banque Nationale du Canada	1	13/09/2011	38	69.77	212,500	700
National Bank of Canada	Common Shares	Banque Nationale du Canada	1	13/09/2011	38	69.87	213,100	600
National Bank of Canada	Common Shares	Banque Nationale du Canada	1	13/09/2011	38	69.78	213,600	500
National Bank of Canada	Common Shares	Banque Nationale du Canada	1	13/09/2011	38	69.85	214,000	400
National Bank of Canada	Common Shares	Banque Nationale du Canada	1	13/09/2011	38	69.83	214,200	200
National Bank of Canada	Common Shares	Banque Nationale du Canada	1	13/09/2011	38	69.93	214,400	200
National Bank of Canada	Common Shares	Banque Nationale du Canada	1	13/09/2011	38	69.86	214,700	300
National Bank of Canada	Common Shares	Banque Nationale du Canada	1	13/09/2011	38	69.81	215,000	300
National Bank of Canada	Common Shares	Banque Nationale du Canada	1	13/09/2011	38	69.835	215,200	200
National Bank of Canada	Common Shares	Banque Nationale du Canada	1	13/09/2011	38	69.71	216,000	800
National Bank of Canada	Common Shares	Banque Nationale du Canada	1	13/09/2011	38	69.72	216,700	700
National Bank of Canada	Common Shares	Banque Nationale du Canada	1	13/09/2011	38	69.73	217,400	700
National Bank of Canada	Common Shares	Banque Nationale du Canada	1	13/09/2011	38	69.665	217,800	400
National Bank of Canada	Common Shares	Banque Nationale du Canada	1	13/09/2011	38	69.685	218,400	600
National Bank of Canada	Common Shares	Banque Nationale du Canada	1	13/09/2011	38	69.585	218,500	100
National Bank of Canada	Common Shares	Banque Nationale du Canada	1	13/09/2011	38	69.85		200
National Bank of Canada	Common Shares	Banque Nationale du Canada	1	13/09/2011	38	69.85		200
National Bank of Canada	Common Shares	Banque Nationale du Canada	1	13/09/2011	38	69.97		200
National Bank of Canada	Common Shares	Banque Nationale du Canada	1	13/09/2011	38	69.97		200
National Bank of Canada	Common Shares	Banque Nationale du Canada	1	14/09/2011	38	71.04		500
National Bank of Canada	Common Shares	Banque Nationale du Canada	1	14/09/2011	38	71.04		500
National Bank of Canada	Common Shares	Banque Nationale du Canada	1	14/09/2011	38	69.85	218,700	200
National Bank of Canada	Common Shares	Banque Nationale du Canada	1	14/09/2011	38	69.97	218,900	200
National Bank of Canada	Common Shares	Banque Nationale du Canada	1	14/09/2011	38	70.02	219,100	200
National Bank of Canada	Common Shares	Banque Nationale du Canada	1	14/09/2011	38	70.15	219,500	400
National Bank of Canada	Common Shares	Banque Nationale du Canada	1	14/09/2011	38	70.1	220,000	500
National Bank of Canada	Common Shares	Banque Nationale du Canada	1	14/09/2011	38	70	220,300	300
National Bank of Canada	Common Shares	Banque Nationale du Canada	1	14/09/2011	38	70.14	220,800	500

Issuer Name	Security	Insider Name	Rel'n	Transaction Date	T/O	Unit Price	Date/Month End Holdings	Acquired/ Disposed
National Bank of Canada	Common Shares	Banque Nationale du Canada	1	14/09/2011	38	70.17	221,800	1,000
National Bank of Canada	Common Shares	Banque Nationale du Canada	1	14/09/2011	38	70.19	222,500	700
National Bank of Canada	Common Shares	Banque Nationale du Canada	1	14/09/2011	38	70.21	223,300	800
National Bank of Canada	Common Shares	Banque Nationale du Canada	1	14/09/2011	38	70.36	224,000	700
National Bank of Canada	Common Shares	Banque Nationale du Canada	1	14/09/2011	38	70.34	224,300	300
National Bank of Canada	Common Shares	Banque Nationale du Canada	1	14/09/2011	38	70.33	224,900	600
National Bank of Canada	Common Shares	Banque Nationale du Canada	1	14/09/2011	38	70.26	225,100	200
National Bank of Canada	Common Shares	Banque Nationale du Canada	1	14/09/2011	38	70.3	225,600	500
National Bank of Canada	Common Shares	Banque Nationale du Canada	1	14/09/2011	38	70.41	225,800	200
National Bank of Canada	Common Shares	Banque Nationale du Canada	1	14/09/2011	38	70.32	226,900	1,100
National Bank of Canada	Common Shares	Banque Nationale du Canada	1	14/09/2011	38	70.22	227,100	200
National Bank of Canada	Common Shares	Banque Nationale du Canada	1	14/09/2011	38	70.18	227,600	500
National Bank of Canada	Common Shares	Banque Nationale du Canada	1	14/09/2011	38	70.24	228,100	500
National Bank of Canada	Common Shares	Banque Nationale du Canada	1	14/09/2011	38	70.37	228,500	400
National Bank of Canada	Common Shares	Banque Nationale du Canada	1	14/09/2011	38	70.39	229,000	500
National Bank of Canada	Common Shares	Banque Nationale du Canada	1	14/09/2011	38	70.06	229,600	600
National Bank of Canada	Common Shares	Banque Nationale du Canada	1	14/09/2011	38	69.9	229,900	300
National Bank of Canada	Common Shares	Banque Nationale du Canada	1	14/09/2011	38	69.87	230,400	500
National Bank of Canada	Common Shares	Banque Nationale du Canada	1	14/09/2011	38	69.86	230,600	200
National Bank of Canada	Common Shares	Banque Nationale du Canada	1	14/09/2011	38	69.8	230,700	100
National Bank of Canada	Common Shares	Banque Nationale du Canada	1	14/09/2011	38	69.75	230,800	100
National Bank of Canada	Common Shares	Banque Nationale du Canada	1	14/09/2011	38	68.98	231,000	200
National Bank of Canada	Common Shares	Banque Nationale du Canada	1	14/09/2011	38	69.99	231,100	100
National Bank of Canada	Common Shares	Banque Nationale du Canada	1	14/09/2011	38	70.05	231,600	500
National Bank of Canada	Common Shares	Banque Nationale du Canada	1	14/09/2011	38	69.92	231,800	200
National Bank of Canada	Common Shares	Banque Nationale du Canada	1	14/09/2011	38	69.94	231,900	100
National Bank of Canada	Common Shares	Banque Nationale du Canada	1	14/09/2011	38	69.84	232,100	200
National Bank of Canada	Common Shares	Banque Nationale du Canada	1	14/09/2011	38	70.11	232,900	800
National Bank of Canada	Common Shares	Banque Nationale du Canada	1	14/09/2011	38	70.01	233,100	200
National Bank of Canada	Common Shares	Banque Nationale du Canada	1	14/09/2011	38	70.13	233,300	200
National Bank of Canada	Common Shares	Banque Nationale du Canada	1	14/09/2011	38	70.16	233,500	200
National Bank of Canada	Common Shares	Banque Nationale du Canada	1	14/09/2011	38	70.23	233,800	300
National Bank of Canada	Common Shares	Banque Nationale du Canada	1	14/09/2011	38	70.4	233,900	100
National Bank of Canada	Common Shares	Banque Nationale du Canada	1	14/09/2011	38	70.44	234,700	800
National Bank of Canada	Common Shares	Banque Nationale du Canada	1	14/09/2011	38	70.46	234,800	100
National Bank of Canada	Common Shares	Banque Nationale du Canada	1	14/09/2011	38	70.48	235,500	700

Issuer Name	Security	Insider Name	Rel'n	Transaction Date	T/O	Unit Price	Date/Month End Holdings	Acquired/ Disposed
National Bank of Canada	Common Shares	Banque Nationale du Canada	1	14/09/2011	38	70.52	235,900	400
National Bank of Canada	Common Shares	Banque Nationale du Canada	1	14/09/2011	38	70.56	237,300	1,400
National Bank of Canada	Common Shares	Banque Nationale du Canada	1	14/09/2011	38	70.59	238,100	800
National Bank of Canada	Common Shares	Banque Nationale du Canada	1	14/09/2011	38	70.54	238,800	700
National Bank of Canada	Common Shares	Banque Nationale du Canada	1	14/09/2011	38	70.53	240,400	1,600
National Bank of Canada	Common Shares	Banque Nationale du Canada	1	14/09/2011	38	70.62	241,700	1,300
National Bank of Canada	Common Shares	Banque Nationale du Canada	1	14/09/2011	38	70.5	242,300	600
National Bank of Canada	Common Shares	Banque Nationale du Canada	1	14/09/2011	38	70.55	243,100	800
National Bank of Canada	Common Shares	Banque Nationale du Canada	1	14/09/2011	38	70.58	243,200	100
National Bank of Canada	Common Shares	Banque Nationale du Canada	1	14/09/2011	38	70.7	244,500	1,300
National Bank of Canada	Common Shares	Banque Nationale du Canada	1	14/09/2011	38	70.65	244,800	300
National Bank of Canada	Common Shares	Banque Nationale du Canada	1	14/09/2011	38	70.61	245,500	700
National Bank of Canada	Common Shares	Banque Nationale du Canada	1	14/09/2011	38	70.64	245,900	400
National Bank of Canada	Common Shares	Banque Nationale du Canada	1	14/09/2011	38	70.66	246,900	1,000
National Bank of Canada	Common Shares	Banque Nationale du Canada	1	14/09/2011	38	70.57	247,300	400
National Bank of Canada	Common Shares	Banque Nationale du Canada	1	14/09/2011	38	70.47	247,500	200
National Bank of Canada	Common Shares	Banque Nationale du Canada	1	14/09/2011	38	70.42	247,600	100
National Bank of Canada	Common Shares	Banque Nationale du Canada	1	14/09/2011	38	70.35	247,700	100
National Bank of Canada	Common Shares	Banque Nationale du Canada	1	14/09/2011	38	70.45	247,900	200
National Bank of Canada	Common Shares	Banque Nationale du Canada	1	14/09/2011	38	70.6	248,700	800
National Bank of Canada	Common Shares	Banque Nationale du Canada	1	14/09/2011	38	70.63	249,300	600
National Bank of Canada	Common Shares	Banque Nationale du Canada	1	14/09/2011	38	70.68	249,900	600
National Bank of Canada	Common Shares	Banque Nationale du Canada	1	14/09/2011	38	70.67	250,100	200
National Bank of Canada	Common Shares	Banque Nationale du Canada	1	14/09/2011	38	70.71	252,200	2,100
National Bank of Canada	Common Shares	Banque Nationale du Canada	1	14/09/2011	38	70.73	254,100	1,900
National Bank of Canada	Common Shares	Banque Nationale du Canada	1	14/09/2011	38	70.72	255,100	1,000
National Bank of Canada	Common Shares	Banque Nationale du Canada	1	14/09/2011	38	70.69	256,100	1,000
National Bank of Canada	Common Shares	Banque Nationale du Canada	1	14/09/2011	38	70.76	257,400	1,300
National Bank of Canada	Common Shares	Banque Nationale du Canada	1	14/09/2011	38	70.81	257,700	300
National Bank of Canada	Common Shares	Banque Nationale du Canada	1	14/09/2011	38	70.77	259,500	1,800
National Bank of Canada	Common Shares	Banque Nationale du Canada	1	14/09/2011	38	70.79	261,100	1,600
National Bank of Canada	Common Shares	Banque Nationale du Canada	1	14/09/2011	38	70.83	261,600	500
National Bank of Canada	Common Shares	Banque Nationale du Canada	1	14/09/2011	38	70.84	262,600	1,000
National Bank of Canada	Common Shares	Banque Nationale du Canada	1	14/09/2011	38	70.82	263,100	500
National Bank of Canada	Common Shares	Banque Nationale du Canada	1	14/09/2011	38	70.75	263,900	800
National Bank of Canada	Common Shares	Banque Nationale du Canada	1	14/09/2011	38	70.51	264,100	200

Issuer Name	Security	Insider Name	Rel'n	Transaction Date	T/O	Unit Price	Date/Month End Holdings	Acquired/ Disposed
National Bank of Canada	Common Shares	Banque Nationale du Canada	1	14/09/2011	38	70.74	264,400	300
National Bank of Canada	Common Shares	Banque Nationale du Canada	1	14/09/2011	38	70.89	264,500	100
National Bank of Canada	Common Shares	Banque Nationale du Canada	1	14/09/2011	38	70.9	264,800	300
National Bank of Canada	Common Shares	Banque Nationale du Canada	1	14/09/2011	38	70.87	265,200	400
National Bank of Canada	Common Shares	Banque Nationale du Canada	1	14/09/2011	38	70.8	273,100	7,900
National Bank of Canada	Common Shares	Banque Nationale du Canada	1	14/09/2011	38	70.78	273,500	400
National Bank of Canada	Common Shares	Parent, Ghislain	5	12/09/2011	10	69.59	750	750
National Bank of Canada	Common Shares	Parent, Ghislain	5	13/09/2011	10	69.582	1,500	750
Nautilus Minerals Inc.	Common Shares	Debney, Russell	4	09/05/2006	00			
Nautilus Minerals Inc.	Common Shares	Debney, Russell	4	02/09/2011	30	2.91	200,000	200,000
Nautilus Minerals Inc.	Options	Loudon, Geoffrey	4	02/09/2011	50	2.91	1,350,000	300,000
Nautilus Minerals Inc.	Common Shares	Smith, Glen	5	09/09/2011	51	1.7	150,000	150,000
Nautilus Minerals Inc.		,	5	09/09/2011	51	1.7	,	,
	Options	Smith, Glen	4				400,000	-150,000
Nautilus Minerals Inc.	Options	Thomas, Cynthia		02/09/2011	50	2.91	400,000	200,000
NEMI Northern Energy & Mining Inc.	Common Shares	Cooney, Michael	3, 4, 5	15/09/2011	10	0.91	6,487,000	12,000
Neo Material Technologies Inc.	Common Shares	Doolan, Michael Frederick	5	14/09/2011	10		58,000	3,000
Nevsun Resources Ltd.	Common Shares	Angus, Robert Stuart	4	14/09/2011	57		402,392	277,392
Nevsun Resources Ltd.	Options	Angus, Robert Stuart	4	14/09/2011	52		800,000	-500,000
Nevsun Resources Ltd.	Rights SARS	Angus, Robert Stuart	4	21/03/2003	00			
Nevsun Resources Ltd.	Rights SARS	Angus, Robert Stuart	4	18/08/2011	56			600,000
Nevsun Resources Ltd.	Rights SARS	Angus, Robert Stuart	4	18/08/2011	56		500,000	500,000
Nevsun Resources Ltd.	Rights SARS	Angus, Robert Stuart	4	14/09/2011	57	6.77		-277,392
Nevsun Resources Ltd.	Rights SARS	Angus, Robert Stuart	4	14/09/2011	57		222,608	-277,392
Nevsun Resources Ltd.	Rights SARS	Angus, Robert Stuart	4	14/09/2011	59		0	-222,608
Nevsun Resources Ltd.	Options	Carse, Maureen D	5	09/09/2011	52	3.07	110,000	-10,000
Nevsun Resources Ltd.	Rights SARS	Carse, Maureen D	5	21/03/2003	00	0.01	110,000	10,000
Nevsun Resources Ltd.	Rights SARS	Carse, Maureen D	5	18/08/2011	56	3.07	20,000	20,000
Nevsun Resources Ltd.	Rights SARS	Carse, Maureen D	5	06/09/2011	58 - Expir ation	3.07	10,000	-10,000
					of rights			
Nevsun Resources Ltd.	Rights SARS	Carse, Maureen D	5	09/09/2011	59	3.07	0	-10,000
Nevsun Resources Ltd.	Common Shares	DAVIS, Clifford Thomas	4, 5	15/09/2011	57	6.68	1,300,000	500,000
Nevsun Resources Ltd.	Common Shares	DAVIS, Clifford Thomas	4, 5	15/09/2011	57	6.68	1,603,319	303,319
Nevsun Resources Ltd.	Options	DAVIS, Clifford Thomas	4, 5	15/09/2011	52	1.7	2,900,000	-500,000
Nevsun Resources Ltd.	Options	DAVIS, Clifford Thomas	4, 5	15/09/2011	52	1.35	2,400,000	-500,000
Nevsun Resources Ltd.	Options	DAVIS, Clifford Thomas	4, 5	15/09/2011	52	2	2,150,000	-250,000
Nevsun Resources Ltd.	Options	DAVIS, Clifford Thomas	4, 5	15/09/2011	52	3.07	2,000,000	-150,000
Nevsun Resources Ltd.	Rights SARS	DAVIS, Clifford Thomas	4, 5	01/04/1994	00	0.01	2,000,000	100,000
Nevsun Resources Ltd.	Rights SARS	DAVIS, Clifford Thomas	4, 5	18/08/2011	56		150,000	150,000
Nevsun Resources Ltd.	Rights SARS	DAVIS, Clifford Thomas	4, 5	18/08/2011	56		400,000	250,000
Nevsun Resources Ltd.	Rights SARS	DAVIS, Clifford Thomas	4, 5	18/08/2011	56		900,000	500,000
Nevsun Resources Ltd.	Rights SARS	DAVIS, Clifford Thomas	4, 5	18/08/2011	56		1,400,000	500,000
	0					6 60	, ,	
Nevsun Resources Ltd.	Rights SARS	DAVIS, Clifford Thomas	4, 5	15/09/2011	57	6.68	900,000	-500,000
Nevsun Resources Ltd.	Rights SARS	DAVIS, Clifford Thomas	4, 5	15/09/2011	57	6.68	596,681	-303,319
Nevsun Resources Ltd.	Rights SARS	DAVIS, Clifford Thomas	4, 5	15/09/2011	57	6.68		-224,600
Nevsun Resources Ltd.	Rights SARS	DAVIS, Clifford Thomas	4, 5	15/09/2011	57	6.68		-224,600
Nevsun Resources Ltd.	Rights SARS	DAVIS, Clifford Thomas	4, 5	15/09/2011	59	6.68	372,081	-224,600
Nevsun Resources Ltd.	Rights SARS	DAVIS, Clifford Thomas	4, 5	15/09/2011		xpiration rights	0	-372,081
Nevsun Resources Ltd.	Rights SARS	German, Gary Edward	4	01/05/2003	00			
Nevsun Resources Ltd.	Rights SARS	German, Gary Edward	4	18/08/2011	56	3.07	80,000	80,000
Nevsun Resources Ltd.	Rights SARS	German, Gary Edward	4	18/08/2011	56	2	160,000	80,000
Nevsun Resources Ltd.	Rights SARS	German, Gary Edward	4	18/08/2011	56	1.35	310,000	150,000
Nevsun Resources Ltd.	Rights SARS	German, Gary Edward	4	18/08/2011	56	1.7	460,000	150,000
Nevsun Resources Ltd.	Options	Hardie, Peter Jeremie	5	06/09/2011	52	1.7	550,000	-130,000
Nevsun Resources Ltd.	Rights SARS	Hardie, Peter Jeremie	5	19/08/2008	00			-
Nevsun Resources Ltd.	Rights SARS	Hardie, Peter Jeremie	5	18/08/2011	56	1.7	130,000	130,000
Nevsun Resources Ltd.	Rights SARS	Hardie, Peter Jeremie	5	06/09/2011	59	6.99	0	-130,000
Nevsun Resources Ltd.	Rights SARS	MUNERA, Gerard Emmanuel Louis	4	14/05/2002	00	0.00	5	100,000
Nevsun Resources Ltd.	Rights SARS	MUNERA, Gerard	4	18/08/2011	56	3.07	80,000	80,000
	-	Emmanuel Louis					-	

Issuer Name	Security	Insider Name	Rel'n	Transaction Date	T/O	Unit Price	Date/Month End Holdings	Acquired/ Disposed
Nevsun Resources Ltd.	Rights SARS	MUNERA, Gerard Emmanuel Louis	4	18/08/2011	56	2	160,000	80,000
Nevsun Resources Ltd.	Rights SARS	MUNERA, Gerard Emmanuel Louis	4	18/08/2011	56	1.35	310,000	150,000
Nevsun Resources Ltd.	Rights SARS	MUNERA, Gerard Emmanuel Louis	4	18/08/2011	56	1.7	460,000	150,000
New Flyer Industries Inc.	Common Shares	Jacobsen, Patricia Anne	4	15/09/2011	10	0.6503	75,000	27,000
New Flyer Industries Inc.	Common Shares	Jacobsen, Patricia Anne	4	15/09/2011	10	0.6615	108,000	33,000
New Flyer Industries Inc.	Common Shares	Tobin, Brian Vincent	4	16/09/2011	10	0.64	214,000	74,000
New Millennium Iron Corp.	Common Shares	Journeaux, Howaith Dean	4	12/09/2011	10	1.67	366,305	-20,000
New Millennium Iron Corp.	Common Shares	Journeaux, Howaith Dean	4	12/09/2011	10	1.7	361,105	-5,200
New Millennium Iron Corp.	Common Shares	Journeaux, Howaith Dean	4	12/09/2011	10	1.65	352,305	-8,800
New Millennium Iron Corp.	Common Shares	Journeaux, Howaith Dean	4	13/09/2011	10	1.72	343,805	-8,500
New Millennium Iron Corp.	Common Shares	Journeaux, Howaith Dean	4	13/09/2011	10	1.7	342,305	-1,500
New Millennium Iron Corp.	Common Shares	Journeaux, Howaith Dean	4	14/09/2011	10	1.7	340,305	-2,000
New Millennium Iron Corp.	Common Shares	Journeaux, Howaith Dean	4	16/09/2011	10	1.6	339,805	-500
New Millennium Iron Corp.	Common Shares	Journeaux, Howaith Dean	4	16/09/2011	10	1.59	328,505	-11,300
New Millennium Iron Corp.	Common Shares	Journeaux, Howaith Dean	4	16/09/2011	10	1.58	318,705	-9,800
New Millennium Iron Corp.	Common Shares	Journeaux, Howaith Dean	4	16/09/2011	10	1.55	305,305	-13,400
Newalta Corporation	Common Shares	Ryley, Thomas Lovett	4	14/09/2011	10	11.49	50,000	20,000
Newlox Gold Ventures Corp.	Common Shares	Bell, Thomas	4	16/09/2011	00		200,000	
Newlox Gold Ventures Corp.	Common Shares	Lavin, Patrick	4	16/09/2011	00		200,000	
Next Gen Metals Inc.	Common Shares	Lawrence, Kevin	4	09/09/2011	10	0.16	905,333	14,500
Next Gen Metals Inc.	Options	Oness, John	5	11/02/2011	00		,	.,
Next Gen Metals Inc.	Options	Oness, John	5	14/09/2011	50	0.25	250,000	250,000
NGEx Resources Inc.	Common Shares	Olson, Steven Frederick	7	12/09/2011	10	3.604	184,500	-10,000
NGEx Resources Inc.	Common Shares	Olson, Steven Frederick	7	13/09/2011	10	3.8	174,500	-10,000
Niocan Inc.	Convertible Debentures	Nio-Metals Holdings LLC	3	06/06/2008	00		,	,
Niocan Inc.	Convertible Debentures	Nio-Metals Holdings LLC	3	29/08/2011	11		\$1,750,000	\$1,750,000
Niocan Inc.	Debentures	Nio-Metals Holdings LLC	3	29/08/2011	11			\$1,750,000
Niocan Inc.	Common Shares	Wallace, Mark David	4	06/09/2011	00		8,717,500	
Niocan Inc.	Convertible Debentures	Wallace, Mark David	4	06/09/2011	00		\$1,750,000	
Niocan Inc.	Warrants	Wallace, Mark David	4	06/09/2011	00		910,000	
North American Energy Partners Inc.	Common Shares	Harbinger Group Inc.	3	12/09/2011	10	5.412	5,361,145	22,500
North American Energy Partners Inc.	Common Shares	Harbinger Group Inc.	3	13/09/2011	10	5.639	5,368,545	7,400
North American Energy Partners Inc.	Common Shares	Harbinger Group Inc.	3	14/09/2011	10	5.755	5,379,545	11,000
North American Energy Partners Inc.	Common Shares	Harbinger Group Inc.	3	15/09/2011	10	5.981	5,417,545	38,000
North American Energy Partners Inc.	Common Shares	Harbinger Group Inc.	3	16/09/2011	10	5.91	5,417,745	200
North American Nickel Inc.	Options	Fedikow, Mark	6	06/09/2011	50		900,000	300,000
North American Nickel Inc.	Options	Mark, Richard Joseph	6	06/09/2011	50		950,000	300,000
North American Nickel Inc.	Options	Messier, Cheryl	6	28/06/2010	00			
North American Nickel Inc.	Options	Messier, Cheryl	6	06/09/2011	50		150,000	150,000
North American Nickel Inc.	Options	Richardson, Neil Wilfrid	6	05/09/2011	00			
North American Nickel Inc.	Options	Richardson, Neil Wilfrid	6	06/09/2011	50		100,000	100,000
North American Nickel Inc.	Options	SLEEMAN, Evan Lee	6	28/06/2010	00			
North American Nickel Inc.	Options	SLEEMAN, Evan Lee	6	06/09/2011	50		50,000	50,000
Northern Financial Corporation	Common Shares	Alboini, Victor Philip Michael	4, 7, 5	12/09/2011	90	0.14	2,876,146	71,000
Northern Financial Corporation	Common Shares	Alboini, Victor Philip Michael	4, 7, 5	12/09/2011	90	0.14	76,829	-71,000
Northern Freegold Resources Ltd.	Options	Craig, Susan	4	22/08/2011	50		1,015,000	250,000
Northern Freegold Resources Ltd.	Options	Craig, Susan	4	07/09/2011	52		715,000	-300,000
Northern Freegold Resources Ltd.	Options	DIDUCK, GLEN JOHN	4, 5	11/09/2011	52	0.5	365,000	-300,000
Northern Freegold Resources Ltd.	Options	DIDUCK, GLEN JOHN	4, 5	12/09/2011	50	0.35	615,000	250,000
Northern Freegold Resources Ltd.	Options	Fach, Darren Brent	4, 5	07/09/2011	52	0.5	365,000	-300,000
Northern Freegold Resources Ltd.	Options	Fach, Darren Brent	4, 5	09/09/2011	50	0.35	615,000	250,000
Northern Freegold Resources Ltd.	Options	Harris, William Glen	4	22/08/2011	50		915,000	250,000

Issuer Name	Security	Insider Name	Rel'n	Transaction Date	T/O	Unit Price	Date/Month End Holdings	Acquired/ Disposed
Northern Freegold Resources Ltd.	Options	Strub, Marco	4	09/05/2011	00			
Northern Freegold Resources Ltd.	Options	Strub, Marco	4	22/08/2011	50		400,000	400,000
Northern Freegold Resources Ltd.	Options	Termuende, Timothy Jay	4	22/08/2011	50		1,015,000	350,000
Northern Freegold Resources Ltd.	Options	Termuende, Timothy Jay	4	07/09/2011	52		715,000	-300,000
Northern Gold Mining Inc. Northern Gold Mining Inc.	Common Shares Common Shares	ValGold Resources Ltd. ValGold Resources Ltd.	3 3	06/09/2011 08/09/2011	10 10	0.415 0.4	17,127,000 17,087,000	-500 -40,000
Northern Gold Mining Inc.	Common Shares	ValGold Resources Ltd.	3	09/09/2011	10	0.415	17,063,000	-24,000
Northern Gold Mining Inc.	Common Shares	ValGold Resources Ltd.	3	12/09/2011	10	0.4	17,013,000	-50,000
Northern Sun Exploration Company Inc.	Common Shares	Land, John Adam	4	12/09/2011	97	0.05	2,981,181	959,759
Northern Sun Exploration Company Inc.	Common Shares	Stach, Lester Gary	4	12/09/2011	97	0.05	1,849,622	424,027
Northfield Capital Corporation	Common Shares CLASS A RESTRICTED VOTING	Northfield Capital Corporation	1	09/09/2011	38	34.5	22,300	1,500
Northfield Capital Corporation	Common Shares CLASS A RESTRICTED VOTING	Northfield Capital Corporation	1	09/09/2011	38	34.25	22,400	100
NovaDx Ventures Corp.	Common Shares	Espig, Peter Edward	4	09/09/2011	10	0.42	601,500	10,000
NovaGold Resources Inc.	Common Shares	Sanders, Elaine	5	01/09/2006	00			
NovaGold Resources Inc.	Common Shares	Sanders, Elaine	5	15/09/2011	10	7.98	5,000	5,000
NTG Clarity Networks Inc.	Common Shares	Stevens, Sinclair McKnight	4	08/09/2011	10	0.12	43,500	-4,000
NTG Clarity Networks Inc.	Common Shares	Stevens, Sinclair McKnight	4	09/09/2011	10	0.12	39,500	-4,000
NTG Clarity Networks Inc.	Common Shares	Stevens, Sinclair McKnight	4	12/09/2011	10	0.115	38,500	-1,000
NuLegacy Gold Corporation	Common Shares	Buckland, Charles Channing	3	08/09/2011	10	0.225	1,907,000	-25,000
NuLegacy Gold Corporation	Common Shares	Buckland, Charles Channing	3	08/09/2011	10	0.215	1,902,000	-5,000
NuLegacy Gold Corporation	Common Shares	Buckland, Charles Channing	3	09/09/2011	10	0.225	1,893,500	-8,500
NuLegacy Gold Corporation	Common Shares	Buckland, Charles Channing	3	09/09/2011	10	0.21	1,843,500	-50,000
NuLegacy Gold Corporation	Common Shares	Buckland, Charles Channing	3	09/09/2011	10	0.21	1,893,500	50,000
OceanaGold Corporation	Options	CHAMBERLAIN, MARK NORMAN	5	01/08/2011	00			
OceanaGold Corporation	Options	MA, YUWEN	5	28/07/2011	00			
OceanaGold Corporation	Options	MA, YUWEN	5	15/09/2011	50		200,000	200,000
Olympia Financial Group Inc.	Common Shares	Bender, Lori Nadine	5	14/09/2011	10	39.5	3,709	-400
OneMove Technologies Inc.	Common Shares	Johnson, Martin Robert	4, 5	08/09/2011	10	0.055	406,612	-87,000
Online Energy Inc.	Common Shares	DABNER, Steve	4, 5	13/09/2011	10	0.27	1,171,833	15,500
OPAWICA EXPLORATIONS INC.	Warrants	meyers, michael	4	15/09/2011	55		250,000	-625,000
OPEL Technologies Inc.	Common Shares	Kunkel, Lawrence R.	4	12/09/2011	51	0.25	160,000	40,000
OPEL Technologies Inc.	Common Shares	Kunkel, Lawrence R.	4	12/09/2011	51	0.28	216,250	56,250
OPEL Technologies Inc.	Options	Kunkel, Lawrence R.	4	12/09/2011	51	0.25	774,000	-40,000
OPEL Technologies Inc.	Options	Kunkel, Lawrence R.	4	12/09/2011	51	0.28	717,750	-56,250
OPEL Technologies Inc.	Common Shares	Pinetree Capital Ltd.	3	08/09/2011	10	0.7126	8,450,000	-60,300
Open Range Energy Corp.	Common Shares	Beninger, James Lawrence	5	12/09/2011	30	9	213,273	73
Open Range Energy Corp.	Common Shares	Beninger, James Lawrence	5	12/09/2011	30	9	44,044	207
Open Range Energy Corp.	Common Shares	Bland, James Francis	5	12/09/2011	30	9	135,438	73
Open Range Energy Corp.	Common Shares	Bland, James Francis	5	12/09/2011	30	9	40,544	207
Open Range Energy Corp.	Common Shares	Costigan, Gerald	5	12/09/2011	30	9	596,723	231
Open Range Energy Corp.	Common Shares	Costigan, Gerald	5	12/09/2011	30	9	45,051	207
Open Range Energy Corp.	Common Shares	Dawson, A. Scott	4, 5	12/09/2011	30	9	137,738	435
Open Range Energy Corp.	Common Shares	Faircloth, Ken	4	12/09/2011	30	9	92,811	152
Open Range Energy Corp.	Common Shares	Griffith, David Mark	5	12/09/2011	30	9	15,202	281
Open Range Energy Corp.	Common Shares	Jensen, Dean R.	4	12/09/2011	30	9	59,755	152
Open Range Energy Corp.	Common Shares	Michaluk, Lyle Dennis	5	12/09/2011	30	9	40,313	323
Open Range Energy Corp.	Common Shares	Mueller, John Alfred	5	12/09/2011	30	9	98,898	116
Open Range Energy Corp.	Common Shares	Mueller, John Alfred	5	12/09/2011	30	9	37,244	207
Open Range Energy Corp.	Common Shares	SETH, WAZIR, CHAND	4	12/09/2011	30	9	5,704	152
Open Range Energy Corp.	Common Shares	Verbuck, Robert Roman	5	12/09/2011	30	9	531	83

Issuer Name	Security	Insider Name	Rel'n	Transaction Date	T/O	Unit Price	Date/Month End Holdings	Acquired/ Disposed
Open Range Energy Corp. Open Text Corporation	Common Shares Common Shares OTEX Common	Winger, Harley Lewis Jenkins, P. Thomas	4 4, 5	12/09/2011 15/09/2011	30 51	9 14.1	700,353 1,196,840	166 300,000
Open Text Corporation	Common Shares OTEX	Jenkins, P. Thomas	4, 5	15/09/2011	51	16.92	1,296,840	100,000
Open Text Corporation	Common Options All OTEX Option	Jenkins, P. Thomas	4, 5	15/09/2011	51	14.1	450,000	-300,000
Open Text Corporation	Plans Options All OTEX Option Plans	Jenkins, P. Thomas	4, 5	15/09/2011	51	16.92	350,000	-100,000
Oro Mining Ltd. (formerly known as Oro Gold Resources Ltd.)	Common Shares	Bahrey, Darren Greg	4, 5	14/09/2011	10	0.28	2,173,006	53,500
Orocan Resource Corp.	Common Shares	Chris, Bogart	4	12/09/2011	10	0.13	22,000	10,000
OSI Geospatial Inc.	Common Shares	North Sound Capital, LLC	3	13/09/2011	11	0.072	1,483,431	-164,332
OSI Geospatial Inc.	Common Shares	North Sound Capital, LLC	3	13/09/2011	11	0.072	9,137,528	-1,889,820
Overlord Capital Ltd.	Common Shares	Leishman, David	4	04/07/2011	00		500,000	
Overlord Capital Ltd.	Options	Leishman, David	4	04/07/2011	00	F F0	100,000	570
Pace Oil & Gas Ltd.	Common Shares	Kalmakoff, Chadwick	5	09/09/2011	30	5.59	34,277	576
Pace Oil & Gas Ltd.	Common Shares	Moslow, Thomas F.	5	09/09/2011	30	5.59	40,175	335
Pace Oil & Gas Ltd.	Common Shares	Saizew, Martin	5	09/09/2011	30	5.59	42,924	604
Pace Oil & Gas Ltd.	Common Shares	Stripling, Judith Ann	5	09/09/2011	30	5.59	161,802	751
Pace Oil & Gas Ltd.	Common Shares	Weldon, Andrew Dale	5	09/09/2011	30	5.59	110,413	577
Pace Oil & Gas Ltd.	Common Shares	Woods, Frederick	4, 5	09/09/2011	30	5.59	190,586	899
PACIFIC & WESTERN CREDIT CORP.	Common Shares	340268 Ontario Limited	3	15/09/2011	10	1.8	3,578,267	3,400
PACIFIC & WESTERN CREDIT CORP.	Common Shares	Kristo, Nikola	7, 5	15/09/2011	10		3,000	2,500
PACIFIC & WESTERN CREDIT CORP.	Common Shares	Kristo, Nikola	7, 5	15/09/2011	10		0	-2,500
Pacific Rubiales Energy Corp.	Common Shares	lacono, Serafino	4	15/09/2011	51	4.7	89,000	50,000
Pacific Rubiales Energy Corp.	Common Shares	lacono, Serafino	4	15/09/2011	10	25.11	87,900	-1,100
Pacific Rubiales Energy Corp.	Common Shares	lacono, Serafino	4	15/09/2011	10	25.08	84,100	-3,800
Pacific Rubiales Energy Corp.	Common Shares	lacono, Serafino	4	15/09/2011	10	25.05	82,300	-1,800
Pacific Rubiales Energy Corp.	Common Shares	lacono, Serafino	4	15/09/2011	10	25.06	79,600	-2,700
Pacific Rubiales Energy Corp.	Common Shares	lacono, Serafino	4	15/09/2011	10	25.04	74,000	-5,600
Pacific Rubiales Energy Corp.	Common Shares	lacono, Serafino	4	15/09/2011	10	25	55,000	-19,000
Pacific Rubiales Energy Corp.	Common Shares	lacono, Serafino	4	15/09/2011	10	25.01	43,000	-12,000
Pacific Rubiales Energy Corp.	Common Shares	lacono, Serafino	4	15/09/2011	10	25.02	39,000	-4,000
Pacific Rubiales Energy Corp.	Options	lacono, Serafino	4	15/09/2011	51	4.7	3,802,452	-50,000
Paladin Energy Ltd.	Common Shares	Swaby, Gillian	5	08/09/2011	10	1.81	2,034,655	-755,000
Paladin Energy Ltd.	Common Shares	Swaby, Gillian	5	08/09/2011	10	1.82	750,000	-33,000
Paladin Labs Inc.	Common Shares	Freeman, Michael	5	09/09/2011	10	34.3	5,041	400
Paladin Labs Inc.	Common Shares	Freeman, Michael	5	09/09/2011	10	35.12	5,641	600
Paramount Resources Ltd.	Common Shares Class A	Claugus, Thomas Eugene	3, 4	08/09/2011	10	33.48	200,400	-200
Paramount Resources Ltd.	Common Shares Class A	Claugus, Thomas Eugene	3, 4	09/09/2011	10	31.74	200,100	-300
Paramount Resources Ltd.	Common Shares Class A	Claugus, Thomas Eugene	3, 4	08/09/2011	10	33.48	1,595,700	-1,800
Paramount Resources Ltd.	Common Shares Class A	Claugus, Thomas Eugene	3, 4	09/09/2011	10	31.74	1,593,700	-2,000
Paramount Resources Ltd.	Common Shares Class A	Claugus, Thomas Eugene	3, 4	08/09/2011	10	33.48	1,863,700	-2,100
Paramount Resources Ltd.	Common Shares Class A	Claugus, Thomas Eugene	3, 4	09/09/2011	10	31.74	1,861,400	-2,300
Paramount Resources Ltd.	Common Shares Class A	Claugus, Thomas Eugene	3, 4	08/09/2011	10	33.48	4,460,600	-5,000
Paramount Resources Ltd.	Common Shares Class A	Claugus, Thomas Eugene	3, 4	09/09/2011	10	31.74	4,455,000	-5,600
Paramount Resources Ltd.	Common Shares Class A	Claugus, Thomas Eugene	3, 4	09/09/2011	10	31.74	19,800	-100
Paramount Resources Ltd.	Common Shares Class A	Claugus, Thomas Eugene	3, 4	08/09/2011	10	33.48	433,900	-500

Issuer Name	Security	Insider Name	Rel'n	Transaction Date	T/O	Unit Price	Date/Month End Holdings	Acquired/ Disposed
Paramount Resources Ltd.	Common Shares Class A	Claugus, Thomas Eugene	3, 4	09/09/2011	10	31.74	433,400	-500
Passport Potash Inc.	Common Shares	Frost, Phillip	3	16/09/2011	10	0.44	17,774,500	21,000
Passport Potash Inc.	Common Shares	Frost, Phillip	3	16/09/2011	10	0.45	17,818,500	44,000
Passport Potash Inc.	Common Shares	Frost, Phillip	3	16/09/2011	10	0.465	17,828,500	10,000
Patheon Inc.	Options	New, Rebecca Holland	5	15/08/2011	00			
Patheon Inc.	Options	New, Rebecca Holland	5	14/09/2011	50	1.54	250,000	250,000
Pathfinder Convertible Debenture Fund	Trust Units	Pathfinder Convertible Debenture Fund	1	09/09/2011	38	11.48	3,821,114	900
Pathfinder Convertible Debenture Fund	Trust Units	Pathfinder Convertible Debenture Fund	1	12/09/2011	38	11.63	3,822,314	1,200
Pele Mountain Resources Inc.	Common Shares	Payne, Roger	5	31/07/2011	00		20,000	
Pele Mountain Resources Inc.	Options	Payne, Roger	5	31/07/2011	00			
Pele Mountain Resources Inc.	Options	Payne, Roger	5	13/09/2011	50		200,000	200,000
Pele Mountain Resources Inc.	Common Shares	Shefsky, Alan Lawrence	4, 5	16/01/2003	00			
Pele Mountain Resources Inc.	Common Shares	Shefsky, Alan Lawrence	4, 5	13/09/2011	10	0.22	350,000	350,000
Pele Mountain Resources Inc.	Common Shares	Shefsky, Alan Lawrence	4, 5	13/09/2011	10	0.22	1,989,500	-350,000
Pele Mountain Resources Inc.	Options	Shefsky, Alan Lawrence	4, 5	16/01/2003	00			
Pele Mountain Resources Inc.	Options	Shefsky, Alan Lawrence	4, 5	16/01/2003	00		990,000	
Pembina Pipeline Corporation	Common Shares	Watkinson, Donald James	5	13/09/2011	10	24.59	17,380	300
Pembina Pipeline Corporation	Common Shares	Watkinson, Donald James	5	13/09/2011	10	24.6	17,580	200
Pembina Pipeline Corporation	Common Shares	Watkinson, Donald James	5	13/09/2011	10	24.61	21,780	4,200
Pembina Pipeline Corporation	Common Shares	Watkinson, Donald James	5	13/09/2011	10	24.62	22,280	500
Pembina Pipeline Corporation	Common Shares	Watkinson, Donald James	5	13/09/2011	10	24.65	23,680	1,400
Pembina Pipeline Corporation	Common Shares	Watkinson, Donald James	5	13/09/2011	10	24.67	23,880	200
Pembina Pipeline Corporation	Common Shares	Watkinson, Donald James	5 4	13/09/2011 12/09/2011	10 54	24.68 2	24,080 990.000	200 5,000
Peregrine Metals Ltd. Peregrine Metals Ltd.	Warrants	Carter, Alan Carter, Alan	4	12/09/2011	54 54	2	990,000 0	-5,000
Peregrine Metals Ltd.	Common Shares	Friedland, Eric	3, 4, 5	12/09/2011	54	2	14,593,300	50,000
Peregrine Metals Ltd.	Warrants	Friedland, Eric	3, 4, 5	12/09/2011	54	2	0	-50,000
Peregrine Metals Ltd.	Common Shares	Russell, Charles J.G.	4	09/09/2011	10	2.4	3,000	-7,000
Peregrine Metals Ltd.	Common Shares	Russell, Charles J.G.	4	09/09/2011	10	2.41	2,100	-900
Peregrine Metals Ltd.	Common Shares	Russell, Charles J.G.	4	09/09/2011	10	2.42	0	-2,100
Peregrine Metals Ltd.	Common Shares	Russell, Charles J.G.	4	12/09/2011	51	0.5	150,000	150,000
Peregrine Metals Ltd.	Common Shares	Russell, Charles J.G.	4	12/09/2011	54	2	155,000	5,000
Peregrine Metals Ltd.	Options	Russell, Charles J.G.	4	12/09/2011	51		300,000	-150,000
Peregrine Metals Ltd.	Warrants	Russell, Charles J.G.	4	12/09/2011	54	2	0	-5,000
Peregrine Metals Ltd. Peregrine Metals Ltd.	Common Shares Warrants	Westerlund, Michael J. Westerlund, Michael J.	5 5	12/09/2011 12/09/2011	54 54	2 2	15,000 0	5,000 -5,000
Perpetual Energy Inc.	Common Shares	Perpetual Energy Inc.	1	30/06/2011	10	3.3713	592,600	-5,000 575,500
Perpetual Energy Inc.	Common Shares	Perpetual Energy Inc.	1	30/06/2011	38	5.5715	43,600	-549,000
Perpetual Energy Inc.	Common Shares	Perpetual Energy Inc.	1	11/07/2011	10	3.1464	309,800	266,200
Perpetual Energy Inc.	Common Shares	Perpetual Energy Inc.	1	29/07/2011	38	0.1101	0	-309,800
Perpetual Energy Inc.	Common Shares	Riddell Rose, Susan	4, 5	13/09/2011	10	2.45	937,200	42,200
Perpetual Energy Inc.	Common Shares	Riddell Rose, Susan	4, 5	13/09/2011	10	2.44	945,000	7,800
Perpetual Energy Inc.	Common Shares	Riddell Rose, Susan	4, 5	13/09/2011	10	2.45	995,000	50,000
Perpetual Energy Inc.	Common Shares	Riddell Rose, Susan	4, 5	14/09/2011	10	2.45		42,200
Perpetual Energy Inc.	Common Shares	Riddell Rose, Susan	4, 5	14/09/2011	10	2.44		7,800
Perpetual Energy Inc.	Common Shares	Riddell Rose, Susan	4, 5	14/09/2011	10	2.45	0.000.100	50,000
Perpetual Energy Inc.	Common Shares	Riddell, Clayton H.	3, 4	06/09/2011	10	2.6858	2,030,482	500,000
Perpetual Energy Inc.	Common Shares	Riddell, Clayton H. Retaguilla Minerals Ltd	3, 4	06/09/2011	10	2.6858	440.200	500,000
Petaquilla Minerals Ltd. Pethealth Inc.	Common Shares Common Shares	Petaquilla Minerals Ltd. Atkins, David Hedley	1 4	09/09/2011 13/09/2011	10 90	0.79	449,200 7,500	20,000 -12,900
Pethealth Inc.	Common Shares	Atkins, David Hedley	4	13/09/2011	90 90		16,900	12,900
Petrolympic Ltd.	Common Shares	Ekstein, Brocha	3	07/09/2011	10	0.165	12,968,707	2,500
Petrolympic Ltd.	Common Shares	Ekstein, Brocha	3	08/09/2011	10	0.165	12,971,207	2,500
Petrolympic Ltd.	Common Shares	Ekstein, Brocha	3	09/09/2011	10	0.16	12,976,707	5,500
Petrolympic Ltd.	Common Shares	Ekstein, Brocha	3	12/09/2011	10	0.168	12,979,707	3,000

Issuer Name	Security	Insider Name	Rel'n	Transaction Date	T/O	Unit Price	Date/Month End Holdings	Acquired/ Disposed
PETROMAGDALENA ENERGY CORP.	Common Shares	Vernon, Gregg Kingsley	5	12/09/2011	10	0.936		53,000
PETROMAGDALENA ENERGY CORP.	Common Shares	Vernon, Gregg Kingsley	5	12/09/2011	10	0.92	53,621	16,000
PETROMAGDALENA ENERGY CORP.	Common Shares	Vernon, Gregg Kingsley	5	12/09/2011	10	0.94	79,621	26,000
PETROMAGDALENA ENERGY CORP.	Common Shares	Vernon, Gregg Kingsley	5	12/09/2011	10	0.95	90,621	11,000
Peyto Exploration & Development Corp.	Common Shares	Braund, Rick	4	14/09/2011	10	20.35	1,063,126	-1,400
PFB Corporation	Common Shares	Hardy, Stephen Paul	5	12/09/2011	10	5.2	4,600	600
PFB Corporation	Common Shares	Hardy, Stephen Paul	5	16/09/2011	10	5.2	4,700	100
Pizza Pizza Royalty Income Fund	Trust Units	Reid, Terence C. W.	4	09/09/2011	10	8.49	15,463	1,000
PJX Resources Inc.	Common Shares	Clare, James	5	29/06/2011	00			
PJX Resources Inc.	Common Shares	Clare, James	5	09/09/2011	15		25,000	25,000
PJX Resources Inc.	Options	Clare, James	5	29/06/2011	00			
PJX Resources Inc.	Common Shares	Pearson, Kent	4	09/09/2011	00		25,000	
Platinum Communications Corporation	Common Shares	Cargo, Ronald James	3, 4	15/09/2011	10	0.05	9,445,683	42,000
Posera-HDX Inc. (formerly Hosted Data Transaction Solutions Inc.)	Options	Fornazzari, Paul	4	14/09/2011	50	0.28	229,526	77,446
Posera-HDX Inc. (formerly Hosted Data Transaction Solutions Inc.)	Options	Mills, Kevin Nathaniel	5	14/09/2011	50	0.28		46,937
Posera-HDX Inc. (formerly Hosted Data Transaction Solutions Inc.)	Options	Mills, Kevin Nathaniel	5	14/09/2011	50	0.28	371,937	46,937
Posera-HDX Inc. (formerly Hosted Data Transaction	Options	Owen, Loudon	4	14/09/2011	50	0.28	290,092	144,332
Solutions Inc.) Posera-HDX Inc. (formerly Hosted Data Transaction Solutions Inc.)	Options	PLADSEN, THOMAS JOHN	4	14/09/2011	50	0.28	294,179	77,446
Potash Corporation of	Common Shares	Sirois, Denis A.	5	16/09/2011	51	5.55	226,900	70,000
Saskatchewan Inc. Potash Corporation of Saskatchewan Inc.	Options Employee Stock Options	Sirois, Denis A.	5	16/09/2011	51	5.55	628,140	-70,000
Poynt Corporation (formerly Multiplied Media Corporation)	Options	Banerjee, Anupam	5	01/09/2011	00		300,000	
Poynt Corporation (formerly Multiplied Media Corporation)	Options	Davison, Jeffrey Robert Michael	5	01/09/2011	00		625,000	
Preo Software Inc.	Common Shares	Cabigon, Michael	4	15/09/2011	10	0.15	50,200	50,000
Primary Corp.	Warrants	Allan, Barry	4	14/09/2011	10	0.15	143.589	13,000
Primary Corp.	Common Shares	Gluskin, David	7	30/06/2011	00	0.20	140,000	10,000
Primary Corp.	Common Shares	Gluskin, David	7	12/09/2011	10	5.85	700	700
Primary Corp.	Common Shares	Gluskin, David	7	14/09/2011	10	5.9	25,000	10,000
Primary Energy Recycling Corporation	Common Shares	Kingstown Capital Management LP	3	01/09/2011	90		760,190	-325,000
Primary Energy Recycling Corporation	Common Shares	Kingstown Capital Management LP	3	15/09/2011	10	3.904	871,539	111,349
Primary Energy Recycling Corporation	Common Shares	Kingstown Capital Management LP	3	01/09/2011	90		513,091	180,000
Primary Energy Recycling Corporation	Common Shares	Kingstown Capital Management LP	3	15/09/2011	10	3.904	551,319	38,228
Primary Energy Recycling Corporation	Common Shares	Kingstown Capital Management LP	3	01/09/2011	90		3,823,549	140,000
Primary Energy Recycling Corporation	Common Shares	Kingstown Capital Management LP	3	15/09/2011	10	3.904	4,116,531	292,982
Primary Energy Recycling Corporation	Common Shares	Kingstown Capital Management LP	3	01/09/2011	90		336,741	5,000
Primary Energy Recycling Corporation	Common Shares	Kingstown Capital Management LP	3	15/09/2011	10	3.904	360,611	23,870
Prism Medical Ltd.	Common Shares	Spinks, Jeffrey	4	06/09/2011	10	4.55	23,000	1,000
Prism Medical Ltd.	Common Shares	Spinks, Jeffrey	4	07/09/2011	10	4.55	24,000	1,000
Prism Medical Ltd.	Common Shares	Spinks, Jeffrey	4	14/09/2011	10	4.55	25,000	1,000
Probe Mines Limited	Common Shares	Inwentash, Sheldon	6	09/09/2011	10	1.65	4,895,200	-4,800
Probe Mines Limited	Common Shares	Inwentash, Sheldon	6	13/09/2011	10	1.5354	4,751,500	-143,700
Dealers Million I Produced	Common Shares	Inwentash, Sheldon	6	14/09/2011	10	1.5	4,700,000	-51,500
Probe Mines Limited	Common Onarca							
Probe Mines Limited Probe Mines Limited	Common Shares	Pinetree Capital Ltd.	3	08/09/2011	10	1.65	4,900,000	-41,900

Issuer Name	Security	Insider Name	Rel'n	Transaction Date	T/O	Unit Price	Date/Month End Holdings	Acquired/ Disposed
Probe Mines Limited	Common Shares	Pinetree Capital Ltd.	3	13/09/2011	10	1.5354	4,751,500	-143,700
Probe Mines Limited	Common Shares	Pinetree Capital Ltd.	3	14/09/2011	10	1.5	4,700,000	-51,500
Progress Energy Resources	Common Shares	Crone, Howard James	4	14/09/2011	47	12.71	718,943	-2,750
Corp. (formerly ProEx Energy Ltd.)								
Progress Energy Resources	Common Shares	Horbachewski, Neil	5	01/09/2011	00			
Corp. (formerly ProEx Energy Ltd.)								
Progress Energy Resources	Common Shares	Horbachewski, Neil	5	01/09/2011	00		79,011	
Corp. (formerly ProEx Energy Ltd.)								
Progress Energy Resources	Options	Horbachewski, Neil	5	01/09/2011	00		160,000	
Corp. (formerly ProEx Energy Ltd.)								
Progress Energy Resources	Ontions Share Unit Award	Horbachewski Neil	5	01/09/2011	00		10,400	
Corp. (formerly ProEx	Options onare onit Award	Horbachewski, Heir	5	01/03/2011	00		10,400	
Energy Ltd.)								
Progress Energy Resources	Common Shares	Vorobiev, Maxim	5	01/09/2011	00		80,090	
Corp. (formerly ProEx								
Energy Ltd.)	0.11	.,	_				150.000	
Progress Energy Resources Corp. (formerly ProEx	Options	Vorobiev, Maxim	5	01/09/2011	00		150,000	
Energy Ltd.)								
Progress Energy Resources	Options Share Unit Award	Vorobiev, Maxim	5	01/09/2011	00		10,400	
Corp. (formerly ProEx		,	-				,	
Energy Ltd.)								
Prophecy Coal Corp.	Options	Langlois, Patrick	5	07/09/2011	00		300,000	
Puma Exploration Inc.	Common Shares	Robillard, Marcel	5	09/09/2011	10	0.225	634,000	15,000
Puma Exploration Inc.	Common Shares	Robillard, Marcel	5	12/09/2011	10	0.225	817,500	15,000
Puma Exploration Inc.	Common Shares	Robillard, Marcel	5	14/09/2011	10	0.225	826,500	9,000
Puma Exploration Inc.	Common Shares	Robillard, Marcel	5	15/09/2011	10	0.22	836,500	10,000
Puma Exploration Inc.	Common Shares	Robillard, Marcel	5	16/09/2011	10	0.215	846,500	10,000
QRS Capital Corp.	Options	Sorger, Daniel	4	31/08/2011	00		100,000	
Quantitative Alpha Trading	Common Shares	Perrault, Nikolas	7	09/09/2011	11	0.1	1,580,689	23,000
Inc. (formerly RTN Stealth Software Inc)								
,	Common Chargo	Cincleir Alisteir Murroy	245	14/00/2011	10	0.2402	0.060.007	294 000
Ram Power, Corp.	Common Shares Common Shares	Sinclair, Alistair Murray Sinclair, Alistair Murray	3, 4, 5 3, 4, 5	14/09/2011 15/09/2011	10 10	0.3482 0.3445	9,262,287 9,878,287	384,000 616,000
Ram Power, Corp. Ram Power, Corp.	Common Shares	Sinclair, Alistair Murray	3, 4, 5 3, 4, 5	15/09/2011	10	0.3445	10,378,287	500,000
Red Mile Minerals Corp.	Common Shares	Hickey, John Vincent	3, 4, 5 4, 5	09/09/2011	10	0.32	716,000	32,000
Redline Communications	Common Shares	Kramer, David	4, J 3	13/09/2011	10	0.56	341,000	3,000
Group Inc.	Common Shares	Riamer, David	5	15/05/2011	10	0.00	541,000	3,000
Redline Communications Group Inc.	Common Shares	Kramer, David	3	15/09/2011	10	0.55	353,500	12,500
RedWater Energy Corp.	Common Shares	Francis, Kyle William Douglas	4, 5	16/09/2011	10	0.37	834,244	25,000
Regal Resources Inc.	Common Shares	McKay, Sean Alexander	5	13/09/2011	10	0.34	70,500	-18,000
REIT INDEXPLUS Income	Trust Units	REIT Indexplus Income	1	09/09/2011	38	11.06	417,800	4,000
Fund		Fund						
REIT INDEXPLUS Income Fund	Trust Units	REIT Indexplus Income Fund	1	12/09/2011	38	11.09	422,000	4,200
REIT INDEXPLUS Income Fund	Trust Units	REIT Indexplus Income Fund	1	13/09/2011	38	10.99	429,300	7,300
REIT INDEXPLUS Income Fund	Trust Units	REIT Indexplus Income Fund	1	14/09/2011	38	10.85	436,700	7,400
REIT INDEXPLUS Income	Trust Units	REIT Indexplus Income Fund	1	15/09/2011	38	10.8	443,300	6,600
Reitmans (Canada) Limited	Non-Voting Shares	Taschereau, Isabelle	5	08/09/2011	51	12.225	25,600	100
Reitmans (Canada) Limited	Non-Voting Shares	Taschereau, Isabelle	5	08/09/2011	10	14.75	25,500	-100
Reitmans (Canada) Limited	Non-Voting Shares	Taschereau, Isabelle	5	09/09/2011	51	12.225	25,700	200
Reitmans (Canada) Limited	Non-Voting Shares	Taschereau, Isabelle	5	09/09/2011	10	14.7	25,500	-200
Reitmans (Canada) Limited	Options Class A non-	Taschereau, Isabelle	5	08/09/2011	51	12.225	96,100	-100
Reitmans (Canada) Limited	voting Options Class A non-	Taschereau, Isabelle	5	09/09/2011	51	12.225	95,900	-200
Renegade Petroleum Ltd.	voting Common Shares	Elliott International Capital	3	09/09/2011	10	2.658	7,391,280	3,900
Renegade Petroleum Ltd.	Common Shares	Advisors Inc. Singer, Paul Elliott	3	09/09/2011	10	2.658	4,927,520	2,600

Issuer Name	Security	Insider Name	Rel'n	Transaction Date	T/O	Unit Price	Date/Month End Holdings	Acquired/ Disposed
Richards Packaging Income Fund	Trust Units	Di Gennaro, Enzio	5	14/09/2011	10	7.52	28,300	400
Richards Packaging Income Fund	Trust Units	Glynn, Gerard Walter	3, 4, 7	14/09/2011	10	7.52	1,515,976	7,500
Richards Packaging Income Fund	Trust Units	Glynn, Gerard Walter	3, 4, 7	14/09/2011	10	7.52	337,158	-7,500
Richelieu Hardware Ltd.	Common Shares	Dion, Christian	5	15/09/2011	30	25.8	668	15
Richelieu Hardware Ltd.	Common Shares	Grenier, Guy	5	15/09/2011	30	25.8	33,804	56
Richelieu Hardware Ltd.	Common Shares	Guindon, Normand	5	15/09/2011	30	25.8	19,319	130
Richelieu Hardware Ltd.	Common Shares	Ladouceur, Christian	5	15/09/2011	30	25.8	141	37
Richelieu Hardware Ltd.	Common Shares	Lord, Richard	4, 5	15/09/2011	30	25.8	1,409,821	74
Richelieu Hardware Ltd.	Common Shares	Quevillon, Geneviève	5	15/09/2011	30	25.8	1,409	28
Richmont Mines Inc.	Common Shares	VEZINA, Raynald	4 5	09/09/2011	10	11.89	23,000	-900
RIOCAN REAL ESTATE INVESTMENT TRUST RIOCAN REAL ESTATE	Options	Waks, Frederic Allen Waks, Frederic Allen	5 5	12/09/2011 12/09/2011	51 51	19.35 19.06	1,250,000	-50,000 -50,000
RIOCAN REAL ESTATE INVESTMENT TRUST RIOCAN REAL ESTATE	Options	,	5 5				1,200,000	,
INVESTMENT TRUST	Trust Units	Waks, Frederic Allen		07/09/2011	10	25.35	152,854	-50,000
RIOCAN REAL ESTATE	Trust Units Trust Units	Waks, Frederic Allen	5	08/09/2011	10	25.35	102,854	-50,000
RIOCAN REAL ESTATE INVESTMENT TRUST RIOCAN REAL ESTATE		Waks, Frederic Allen	5	12/09/2011	51	19.35	152,854	50,000
RIOCAN REAL ESTATE INVESTMENT TRUST RIOCAN REAL ESTATE	Trust Units	Waks, Frederic Allen Winograd, Charles	5 4	12/09/2011 27/05/2009	51	19.06	202,854	50,000
RIOCAN REAL ESTATE INVESTMENT TRUST RIOCAN REAL ESTATE	Trust Units Trust Units	Winograd, Charles	4	14/09/2011	00 10	25.72	10,000	10,000
INVESTMENT TRUST Ritchie Bros. Auctioneers		Hinkelman, Curt	4 5	15/09/2011	59	22.12	157,850	-2,500
Riverside Resources Inc.	Options Options	Clare, James	4	06/01/2011	00	22.15	157,050	-2,500
Riverside Resources Inc.	Options	Clare, James	4	06/01/2011	00		200,000	
Riverside Resources Inc.	Options	Clare, James	4	08/09/2011	50	0.94	250,000	50,000
Riverside Resources Inc.	Options	Lee, William	4	08/09/2011	50	0.94	150,000	75,000
Riverside Resources Inc.	Options	Staude, John-Mark Gardner	5	08/09/2011	50	0.94	725,000	150,000
Rockcliff Resources Inc.	Common Shares	Mullaney, Raymond	3	13/09/2011	10	0.16	8,284,500	-60,000
Rockcliff Resources Inc.	Common Shares	Mullaney, Raymond	3	13/09/2011	10	0.16	8,324,500	40,000
Rockcliff Resources Inc.	Common Shares	Mullaney, Raymond	3	14/09/2011	10	0.17	8,307,000	-17,500
Rockcliff Resources Inc.	Common Shares	Mullaney, Raymond	3	14/09/2011	10	0.17	8,332,000	25,000
Rockcliff Resources Inc.	Common Shares	Mullaney, Raymond	3	16/09/2011	10	0.15	8,202,000	-130,000
Rockcliff Resources Inc.	Common Shares	Mullaney, Raymond	3	16/09/2011	10	0.15	8,352,000	150,000
Rockex Mining Corporation (formerly Enviropave International Ltd.)	Common Shares	Sheldon, Donald A.	4	12/09/2011	10	0.41	150,000	-75,000
Rockex Mining Corporation (formerly Enviropave International Ltd.)	Common Shares	Sheldon, Donald A.	4	12/09/2011	10	0.41	460,000	175,000
Rockex Mining Corporation (formerly Enviropave International Ltd.)	Common Shares	Sheldon, Donald A.	4	12/09/2011	10	0.41	200,000	-100,000
Rockland Minerals Corp.	Common Shares	Consolidated International Investment Holdings Inc.	3	08/09/2011	10	0.13	450,000	-84,785
Rockland Minerals Corp.	Common Shares	Loree, Bryan	4, 5	13/09/2011	10	0.12	1,058,500	1,000
Rockland Minerals Corp.	Common Shares	Loree, Bryan	4, 5	14/09/2011	10	0.105	1,059,500	1,000
Rockland Minerals Corp.	Common Shares	Loree, Bryan	4, 5	14/09/2011	10	0.11	1,060,000	500
Rockland Minerals Corp.	Common Shares	Mlait, Ravinder	4, 5	13/09/2011	10	0.12	1,110,500	500
Rockland Minerals Corp.	Common Shares	Mlait, Ravinder	4, 5	14/09/2011	10	0.115	1,111,000	500
Rockland Minerals Corp. Rogers Communications Inc.	Common Shares Options	Mlait, Ravinder Linton, William	4, 5 5	14/09/2011 14/09/2011	10 38	0.12	1,111,500	500 -56,250
Rogers Communications Inc.	Options	Linton, William	5	14/09/2011	38			-56,250
Rogers Communications Inc.	Stock Appreciation Rights	Linton, William	5	14/09/2011	59	16.142		-56,250
Rogers Communications Inc.	Stock Appreciation Rights	Linton, William	5	14/09/2011	59	16.142		-56,250
RONA inc. RONA inc.	Common Shares Common Shares	Boies, Dominique Boies, Dominique	5 5	12/09/2011 12/09/2011	00 00		110 190	

September 23, 2011

Issuer Name	Security	Insider Name	Rel'n	Transaction Date	T/O	Unit Price	Date/Month End Holdings	Acquired/ Disposed
RONA inc.	Common Shares	Boies, Dominique	5	15/09/2011	10	9.9477	5,000	4,810
RONA inc.	Common Shares	Hébert, Jean-Guy	4	15/09/2011	10	9.919	68,200	25,000
RONA inc.	Common Shares	Hébert, Jean-Guy	4	15/09/2011	10	9.9467	168,965	100,000
RONA inc.	Common Shares	Hébert, Jean-Guy	4	15/09/2011	10	9.939	168,496	25,000
RONA inc.	Common Shares	Meunier, Jean-Luc	5	16/09/2011	10	9.9757	5,600	2,100
Royal Bank of Canada	Common Shares	Hearn, Timothy James	4	08/09/2011	10	48.923	1,200	400
Royal Bank of Canada	Common Shares	Hearn, Timothy James	4	08/09/2011	10	48.923	31,522	5,000
Royal Bank of Canada	Common Shares	Hearn, Timothy James	4	12/09/2011	10	46.27	33,222	1,700
Royal Bank of Canada	Common Shares	Hearn, Timothy James	4	12/09/2011	10	46	33,722	500
Royal Bank of Canada	Common Shares	Hearn, Timothy James	4	13/09/2011	10	46.5	35,022	1,300
Royal Bank of Canada	Common Shares	Taylor, Kathleen	4	17/03/2011	51	24.68	1,000	1,000
Royal Bank of Canada	Common Shares	Taylor, Kathleen	4	24/03/2011	47	24.68	0	-1,000
Royal Bank of Canada	Common Shares	Taylor, Kathleen	4	12/09/2011	51	24.68		1,000
Royal Bank of Canada	Common Shares	Taylor, Kathleen	4	12/09/2011	51	24.68	1,000	1,000
Royal Bank of Canada	Common Shares	Taylor, Kathleen	4	17/03/2011	51	24.68		1,000
Royal Bank of Canada	Common Shares	Taylor, Kathleen	4	17/03/2011	47	24.68		1,000
Royal Bank of Canada	Common Shares	Taylor, Kathleen	4	17/03/2011	51	24.68		1,000
Royal Bank of Canada	Common Shares	Taylor, Kathleen	4	17/03/2011	47		2,400	1,000
Royal Bank of Canada	Common Shares	Taylor, Kathleen	4	17/03/2011	51	24.68		1,000
Royal Bank of Canada	Common Shares	Taylor, Kathleen	4	24/03/2011	47	24.68		-1,000
Royal Bank of Canada	Options	Taylor, Kathleen	4	12/09/2011	51	24.68		-1,000
Royal Bank of Canada	Options	Taylor, Kathleen	4	12/09/2011	51	24.68	0	-1,000
Rupert Resources Ltd.	Common Shares	Brimacombe, Alan Douglas	3	12/09/2011	10	0.175	6,009,300	15,000
Russel Metals Inc.	Rights Deferred Share	Benedetti, Alain	4	15/09/2011	56		10,421	140
	Units (cash settled)	,						
Russel Metals Inc.	Rights Restricted Share Units (cash settled)	Britton, Marion Eleanor	5	15/09/2011	56		77,655	1,046
Russel Metals Inc.	Rights Deferred Share Units (cash settled)	Dinning, James Francis	4	15/09/2011	56		10,927	147
Russel Metals Inc.	Rights Deferred Share Units (cash settled)	Fiora, Carl	4	15/09/2011	56		10,927	147
Russel Metals Inc.	Rights Deferred Share Units (cash settled)	Griffiths, Anthony Frear	4	15/09/2011	56		10,927	147
Russel Metals Inc.	Rights Restricted Share Units (cash settled)	Hedges, Brian Robie	5	15/09/2011	56		159,965	2,154
Russel Metals Inc.	Rights Deferred Share Units (cash settled)	Laberge, Alice D.	4	15/09/2011	56		5,866	79
Russel Metals Inc.	Rights Deferred Share Units (cash settled)	Lachapelle, Lise	4	15/09/2011	56		10,927	147
Russel Metals Inc.	Rights Deferred Share Units (cash settled)	O'Reilly, William Michael	5	15/09/2011	56		4,316	58
Russel Metals Inc.	Rights Deferred Share Units (cash settled)	Robinson, John Wayne	4	15/09/2011	56		10,927	147
Rye Patch Gold Corp.	Options	Mohan, Alnesh	5	12/09/2011	00			
Rye Patch Gold Corp.	Options	Mohan, Alnesh	5	12/09/2011	50		100,000	100,000
Sabina Gold & Silver Corp.	Common Shares	Dundee Corporation	3	07/09/2011	10	4.92	24,264,400	350,000
Salida Wealth Preservation (Listed) Fund	Trust Units	Trenholm, Brian	7	24/06/2011	10	9.1		500
Salida Wealth Preservation (Listed) Fund	Trust Units	Trenholm, Brian	7	24/06/2011	10	9.1	500	500
Salida Wealth Preservation (Listed) Fund	Trust Units	Trenholm, Brian	7	24/06/2011	00			
Salida Wealth Preservation (Listed) Fund	Trust Units	Trenholm, Brian	7	08/09/2011	10	8.8037	5,600	5,100
Salida Wealth Preservation (Listed) Fund	Trust Units	Trenholm, Brian	7	09/09/2011	10	8.8127	6,700	1,100
Salida Wealth Preservation (Listed) Fund	Trust Units	Trenholm, Brian	7	12/09/2011	10	8.7	10,700	4,000
Sandvine Corporation	Common Shares	Caputo, David	4	09/09/2011	30	1.64	32,629	911
Sandvine Corporation	Common Shares	Donnelly, Tom	5	09/09/2011	30	1.64	1,563	228
Sandvine Corporation	Common Shares	Hamilton, Scott	4	09/09/2011	30	1.64	12,306	320
Sandvine Corporation	Common Shares	Verhoeve, Michael	5	09/09/2011	30	1.64	8,688	224
Savanna Energy Services Corp.	Common Shares	MULLEN, Kenneth Brandon	4, 5	13/09/2011	10	7.65	26,400	5,000
Savaria Corporation	Common Shares	Savaria Corporation	1	01/09/2011	38	1.45		1,000
Savaria Corporation	Common Shares	Savaria Corporation	1	01/09/2011	38	1.447	1,000	1,000
Savaria Corporation	Common Shares	Savaria Corporation	1	12/09/2011	38	1.4	2,000	1,000
SCITI Trust	Warrants	McChesney, Brian David	4, 5	15/09/2011	55		0	-2,600
SCITI Trust	Warrants	McChesney, Brian David	4, 5	15/09/2011	55		0	-21,476
SCITI Trust	Warrants	Ross, John Nicholas	4, 5	15/09/2011	55		0	-1,642
SCITI Trust	Warrants	Ross, John Nicholas	4	15/09/2011	55		0	-1,785
SCITI Trust	Warrants	Ross, John Nicholas	4	15/09/2011	55		0	-1,700
SCITI Trust	Warrants	Ross, John Nicholas	4	15/09/2011	55		0	-3,574
			7	10/03/2011	55		U	0,014

Issuer Name	Security	Insider Name	Rel'n	Transaction Date	T/O	Unit Price	Date/Month End Holdings	Acquired/ Disposed
SCITI Trust Search Minerals Inc.	Warrants Common Shares	Ross, John Nicholas Patterson, James Matthew	4 4	15/09/2011 08/09/2011	55 10	0.4	0 92,000	-3,800 7,000
Search Minerals Inc.	Common Shares	Patterson, James Matthew	4	12/09/2011	10	0.39	100,000	8,000
Seaview Energy Inc.	Common Shares Class A Shares	Francis, Bruce	4	06/09/2011	10	0.6	83,507	50,000
Secure Energy Services Inc.		Amirault, Rene	3, 4, 5	15/09/2011	30	7.5	7,286	515
Secure Energy Services Inc.	Common Shares Employee Share Ownership Plan	Gransch, Allen Peter	5	15/09/2011	30	7.5	4,342	210
Secure Energy Services Inc.	Common Shares Employee Share Ownership Plan	Myrheim, Karen Margaret	5	15/09/2011	30	7.5	4,445	211
Secure Energy Services Inc.	Common Shares Employee Share Ownership Plan	Perras, Gary Gaetan	5	15/09/2011	30	7.5	4,863	211
Secure Energy Services Inc.	Common Shares Employee Share Ownership Plan	Steinke, Daniel	5	15/09/2011	30	7.5	4,412	241
Secure Energy Services Inc.	•	Wieler, Ronald Nicholas	5	15/09/2011	30	7.5	4,842	238
Serabi Mining plc	Ordinary Shares	Kingsman, Christopher David	3	07/09/2011	10	0.295	11,448,500	95,000
Serabi Mining plc	Ordinary Shares	Kingsman, Christopher David	3	12/09/2011	10	0.31	11,500,000	51,500
Serica Energy PLC Serica Energy PLC	Common Shares Common Shares	Flegg, Mitchell Robert Hearne, Christopher James	5 4, 5	13/09/2011 13/09/2011	10 10	0.205 0.205	40,576 27,103	1,830 1,827
Serica Energy PLC Shamrock Enterprises Inc. SHAW COMMUNICATIONS INC.	Common Shares Common Shares Non-Voting Shares Class "B"	Sadler, Peter Osinchuk, Gordon R. Shaw, Bradley	5 4, 5 4, 5	13/09/2011 08/09/2011 30/08/2011	10 10 30	0.205 0.29 21.23	29,959 1,130,500 9,019	1,827 5,000 30
SHAW COMMUNICATIONS INC.	-	Shaw, JR	3, 4, 5	30/08/2011	30	21.23	72,267	258
SHAW COMMUNICATIONS INC.	-	Shaw, Julie	5	30/08/2011	30	21.23	2,639	9
ShawCor Ltd.	Subordinate Voting Shares Class A	Love, Gary Scott	5	15/09/2011	10	25.74	11,000	1,500
ShawCor Ltd.	Subordinate Voting Shares Class A	ShawCor Ltd	1	09/09/2011	10	24.692	9,400	9,400
ShawCor Ltd.	Subordinate Voting Shares Class A	ShawCor Ltd	1	09/09/2011	38		0	-9,400
ShawCor Ltd.	Subordinate Voting Shares Class A	ShawCor Ltd	1	12/09/2011	10	25	7,400	7,400
ShawCor Ltd.	Subordinate Voting Shares Class A	ShawCor Ltd	1	12/09/2011	38		0	-7,400
ShawCor Ltd.	Subordinate Voting Shares Class A	ShawCor Ltd	1	13/09/2011	10	25.25	27,000	27,000
ShawCor Ltd.	Subordinate Voting Shares Class A	ShawCor Ltd	1	13/09/2011	38		0	-27,000
Sheltered Oak Resources Corp.	Common Shares	Consolidated International Investment Holdings Inc.	3	08/09/2011	10	0.05	900,000	-150,000
Sheltered Oak Resources Corp.	Common Shares	Consolidated International Investment Holdings Inc.	3	14/09/2011	10	0.05	450,000	-450,000
Shield Gold Inc. Shoppers Drug Mart	Common Shares Common Shares	Ferguson, Paul Kenneth Landry, Terrence William	4, 5 5	12/09/2011 13/09/2011	10 10	0.096 40.892	874,714 65,000	2,000 -10,000
Corporation SilverBirch Energy	Common Shares	Douglas, Kevin	3	07/09/2011	10	5.999	1,045,755	7,242
Corporation SilverBirch Energy	Common Shares	Douglas, Kevin	3	08/09/2011	10	5.982	1,048,747	2,992
Corporation SilverBirch Energy Corporation	Common Shares	Douglas, Kevin	3	09/09/2011	10	5.859		340
SilverBirch Energy Corporation	Common Shares	Douglas, Kevin	3	09/09/2011	10	5.859	1,048,764	17
SilverBirch Energy Corporation	Common Shares	Douglas, Kevin	3	12/09/2011	10	5.935	1,061,106	12,342

Issuer Name	Security	Insider Name	Rel'n	Transaction Date	T/O	Unit Price	Date/Month End Holdings	Acquired/ Disposed
SilverBirch Energy Corporation	Common Shares	Douglas, Kevin	3	13/09/2011	10	5.997	1,061,208	102
SilverBirch Energy Corporation	Common Shares	Douglas, Kevin	3	14/09/2011	10	6.12	1,088,272	27,064
SilverBirch Energy Corporation	Common Shares	Douglas, Kevin	3	15/09/2011	10	6.134	1,094,613	6,341
SilverBirch Energy Corporation	Common Shares	Douglas, Kevin	3	16/09/2011	10	6.0775		2,278
SilverBirch Energy Corporation	Common Shares	Douglas, Kevin	3	16/09/2011	10	6.0775		2,278
SilverBirch Energy Corporation	Common Shares	Douglas, Kevin	3	16/09/2011	10	6.0775	1,096,891	2,278
SilverBirch Energy Corporation	Common Shares	Douglas, Kevin	3	07/09/2011	10	5.999	2,029,995	14,058
SilverBirch Energy Corporation	Common Shares	Douglas, Kevin	3	08/09/2011	10	5.982	2,035,803	5,808
SilverBirch Energy Corporation	Common Shares	Douglas, Kevin	3	09/09/2011	10	5.859		660
SilverBirch Energy Corporation	Common Shares	Douglas, Kevin	3	09/09/2011	10	5.859	2,035,836	33
SilverBirch Energy Corporation	Common Shares	Douglas, Kevin	3	12/09/2011	10	5.935	2,059,794	23,958
SilverBirch Energy Corporation	Common Shares	Douglas, Kevin	3	13/09/2011	10	5.997	2,059,992	198
SilverBirch Energy Corporation	Common Shares	Douglas, Kevin	3	14/09/2011	10	6.12	2,112,528	52,536
SilverBirch Energy Corporation	Common Shares	Douglas, Kevin	3	15/09/2011	10	6.134	2,124,837	12,309
SilverBirch Energy Corporation	Common Shares	Douglas, Kevin	3	16/09/2011	10	6.0775	2,129,259	4,422
SilverBirch Energy Corporation	Common Shares	Douglas, Kevin	3	07/09/2011	10	5.999	615,150	4,260
SilverBirch Energy Corporation	Common Shares	Douglas, Kevin	3	08/09/2011	10	5.982	616,910	1,760
SilverBirch Energy Corporation	Common Shares	Douglas, Kevin	3	09/09/2011	10	5.859		200
SilverBirch Energy Corporation	Common Shares	Douglas, Kevin	3	09/09/2011	10	5.859	616,920	10
SilverBirch Energy Corporation	Common Shares	Douglas, Kevin	3	12/09/2011	10	5.935	624,180	7,260
SilverBirch Energy Corporation	Common Shares	Douglas, Kevin	3	13/09/2011	10	5.997	624,240	60
SilverBirch Energy Corporation	Common Shares	Douglas, Kevin	3	14/09/2011	10	6.12	640,160	15,920
SilverBirch Energy Corporation	Common Shares	Douglas, Kevin	3	15/09/2011	10	6.134	643,890	3,730
SilverBirch Energy Corporation	Common Shares	Douglas, Kevin	3	16/09/2011	10	6.0775	645,230	1,340
SilverBirch Energy Corporation	Common Shares	Douglas, Kevin	3	07/09/2011	10	5.999	2,460,600	17,040
SilverBirch Energy Corporation	Common Shares	Douglas, Kevin	3	08/09/2011	10	5.982	2,467,640	7,040
SilverBirch Energy Corporation	Common Shares	Douglas, Kevin	3	09/09/2011	10	5.859		800
SilverBirch Energy Corporation	Common Shares	Douglas, Kevin	3	09/09/2011	10	5.859	2,467,680	40
SilverBirch Energy Corporation	Common Shares	Douglas, Kevin	3	12/09/2011	10	5.935	2,496,720	29,040
SilverBirch Energy	Common Shares	Douglas, Kevin	3	13/09/2011	10	5.997	2,496,960	240
Corporation SilverBirch Energy	Common Shares	Douglas, Kevin	3	14/09/2011	10	6.12	2,560,640	63,680
Corporation SilverBirch Energy	Common Shares	Douglas, Kevin	3	15/09/2011	10	6.134	2,575,560	14,920
Corporation SilverBirch Energy	Common Shares	Douglas, Kevin	3	16/09/2011	10	6.0775	2,580,920	5,360
Corporation SilverBirch Energy	Common Shares	Ingram, Donald Richard	4	12/09/2011	10	5.89	7,000	4,000
Corporation SILVERCORP METALS	Common Shares without	Austin, Jacob (Jack)	5	14/05/2008	00			
INC. SILVERCORP METALS INC.	par value Common Shares without par value	Austin, Jacob (Jack)	5	14/09/2011	10	6.66	5,000	5,000

Issuer Name	Security	Insider Name	Rel'n	Transaction Date	T/O	Unit Price	Date/Month End Holdings	Acquired/ Disposed
SILVERCORP METALS INC.	Common Shares without par value	Feng, Rui	4, 5	14/09/2011	10	6.54	3,889,500	35,000
SILVERCORP METALS INC.	Common Shares without par value	Feng, Rui	4, 5	16/09/2011	10	6.99	3,989,500	100,000
SILVERCORP METALS	Common Shares without par value	Gao, Myles	4, 7, 5	09/09/2011	10	8.529	803,713	2,990
SILVERCORP METALS	Common Shares without par value	Silvercorp Metals Inc.	1	22/08/2011	38		856,700	-218,258
SILVERCORP METALS	Common Shares without par value	Silvercorp Metals Inc.	1	24/08/2011	38		592,075	-656,700
SILVERCORP METALS	Common Shares without par value	Silvercorp Metals Inc.	1	26/08/2011	10	7.8584	899,275	150,000
SILVERCORP METALS	Common Shares without par value	Silvercorp Metals Inc.	1	26/08/2011	10	7.7888	1,083,909	184,634
SILVERCORP METALS	Common Shares without par value	Silvercorp Metals Inc.	1	29/08/2011	10	7.8069	1,152,209	68,300
SILVERCORP METALS	Common Shares without par value	Silvercorp Metals Inc.	1	31/08/2011	38		652,209	-500,000
SILVERCORP METALS	Common Shares without par value	Silvercorp Metals Inc.	1	01/09/2011	38		0	-652,209
SILVERCORP METALS	Common Shares without	Silvercorp Metals Inc.	1	06/09/2011	10	7.7873	150,000	150,000
INC. SILVERCORP METALS	par value Common Shares without	Silvercorp Metals Inc.	1	06/09/2011	10	7.768	173,845	23,845
INC. SILVERCORP METALS	par value Common Shares without	Silvercorp Metals Inc.	1	07/09/2011	10	7.7773	190,845	17,000
INC. SILVERCORP METALS	par value Common Shares without	Silvercorp Metals Inc.	1	08/09/2011	10	8.8689	290,845	100,000
INC. SILVERCORP METALS	par value Common Shares without	Silvercorp Metals Inc.	1	09/09/2011	38		267,000	-23,845
INC. SILVERCORP METALS	par value Common Shares without	Silvercorp Metals Inc.	1	12/09/2011	10	7.8625	467,000	200,000
INC. SILVERCORP METALS	par value Common Shares without	Silvercorp Metals Inc.	1	12/09/2011	10	7.918	1,667,000	1,200,000
INC. SilverCrest Mines Inc.	par value Common Shares	Drever, John Scott	4, 5	14/09/2011	10	1.65	1,127,326	-150,000
SilverCrest Mines Inc.	Common Shares	Drever, John Scott	4, 5	14/09/2011	51	0.7	1,277,326	150,000
SilverCrest Mines Inc.	Options	Drever, John Scott	4, 5	14/09/2011	10	0.7		-150,000
SilverCrest Mines Inc.	Options	Drever, John Scott	4, 5	14/09/2011	10	0.7		-150,000
SilverCrest Mines Inc.	Options	Drever, John Scott	4, 5	14/09/2011	51		1,025,000	-150,000
SilverCrest Mines Inc.	Common Shares	Fier, Nathan Eric	3, 5	14/09/2011	10	1.65	1,132,027	-150,000
SilverCrest Mines Inc.	Common Shares	Fier, Nathan Eric	3, 5	14/09/2011	51	0.7	1,282,027	150,000
SilverCrest Mines Inc.	Options	Fier, Nathan Eric	3,5	14/09/2011	10	0.7	.,_0_,0	-150,000
SilverCrest Mines Inc.	Options	Fier, Nathan Eric	3, 5	14/09/2011	10	0.7		-150,000
	•	,	3, 5	14/09/2011		0.7	1 025 000	,
SilverCrest Mines Inc.	Options	Fier, Nathan Eric	,		51	4.05	1,025,000	-150,000
SilverCrest Mines Inc.	Common Shares	Magnusson, Barney	3, 4, 5	14/09/2011	10	1.65	1,545,727	-150,000
SilverCrest Mines Inc.	Common Shares	Magnusson, Barney	3, 4, 5	14/09/2011	51	0.7	1,695,727	150,000
SilverCrest Mines Inc.	Options	Magnusson, Barney	3, 4, 5	14/09/2011	10	0.7		-150,000
SilverCrest Mines Inc.	Options	Magnusson, Barney	3, 4, 5	14/09/2011	10	0.7		-150,000
SilverCrest Mines Inc.	Options	Magnusson, Barney	3, 4, 5	14/09/2011	51		1,025,000	-150,000
SilverCrest Mines Inc.	Common Shares	Sanders, George Walter	4	09/09/2011	10	1.83	67,500	-5,000
SilverCrest Mines Inc.	Common Shares	Thody, Graham Campbell	4	14/09/2011	10	1.65	50,000	-25,000
SilverCrest Mines Inc.	Common Shares	Thody, Graham Campbell	4	14/09/2011	51	0.7	75,000	25,000
SilverCrest Mines Inc.	Options	Thody, Graham Campbell	4	14/09/2011	51	0.7	625,000	-25,000
SNC-Lavalin Group Inc.	Common Shares	LAVERDIÈRE, Yves	5	14/09/2011	10	48.74	58,862	10
SNC-Lavalin Group Inc.	Common Shares	LAVERDIÈRE, Yves	5	13/09/2011	10	48.5	26,938	100
SNC-Lavalin Group Inc.	Common Shares	LAVERDIÈRE, Yves	5	13/09/2011	10	48.51	26,953	15
SNC-Lavalin Group Inc.	Common Shares	LAVERDIÈRE, Yves	5	13/09/2011	10	48.46	26,961	8
Société d'exploration minière Vior Inc.	Warrants	St-Jacques, Claude	4, 5	18/03/2011	55		- ,	-31,250
Société d'exploration minière Vior Inc.	Warrants	St-Jacques, Claude	4, 5	18/03/2011	55		0	-31,250
Société d'exploration minière Vior Inc.	Warrants	St-Jacques, Claude	4, 5	12/09/2011	55			-31,250
Société d'exploration minière Vior Inc.	Warrants	St-Jacques, Claude	4, 5	12/09/2011	55			-31,250
Solvista Gold Corporation	Common Shares	Bullet Holding Corporation	3	09/09/2011	10	0.71	14,095,831	20,000
Sonde Resources Corp.	Common Shares	Riddell, Clayton H.	3	13/09/2011	10	2.5	661,000	250,000
Sonde Resources Corp.	Common Shares	Riddell, Clayton H.	3	08/09/2011	10	2.77	294,355	-4,600
Sonde Resources Corp. South American Silver Corp.	Common Shares Common Shares	Schanck, Jack Doran, Richard	5 5	14/09/2011 14/09/2011	10 51	2.535 0.5	40,000 822,145	10,000 15,261
South American Silver Corp.		Doran, Richard	5	14/09/2011	10	2.11	817,021	-5,124
count anonoun onver oulp.			5	17/05/2011	10	<u> </u>	017,021	0,124

Issuer Name	Security	Insider Name	Rel'n	Transaction Date	T/O	Unit Price	Date/Month End Holdings	Acquired/ Disposed
South American Silver Corp.	Options with tandem share appreciation right	Doran, Richard	5	14/09/2011	51		510,000	-20,000
South American Silver Corp.		Watson, John E.	4	14/09/2011	10	2.07	305,000	-95,000
Southern Arc Minerals Inc.	Common Shares	Bailie, Rhylin Pauline Arkinstall	5	11/07/2011	00			
Southern Arc Minerals Inc.	Common Shares	Bailie, Rhylin Pauline Arkinstall	5	12/09/2011	10	0.92	5,000	5,000
Southern Pacific Resource Corp.	Common Shares	Mallabone, John, Ward	4	16/09/2011	51	0.5	530,300	260,000
Southern Pacific Resource Corp.	Options	Mallabone, John, Ward	4	16/09/2011	51	0.5	990,000	-260,000
Spanish Mountain Gold Ltd.	Common Shares	Beattie, Morris John Vreugde	4	15/09/2011	10	0.84	17,500	5,700
Spanish Mountain Gold Ltd.	Options	Halas, Ronald Stephen	5	09/09/2011	11	0.36	150,000	-250,000
Spanish Mountain Gold Ltd.	Common Shares	Sharp, Donald Douglas	4	14/09/2011	10	0.86	924,172	-400,000
Spanish Mountain Gold Ltd.	Options	Stoeterau, Judith Ann	5	09/03/2011	00		250,000	
Spartan Oil Corp.	Common Shares	KALANTZIS, FOTIS	5	15/09/2011	30	2.75	1,952,062	840
Spartan Oil Corp.	Common Shares	McHardy, Richard Francis	4, 5	15/09/2011	30	2.75	2,007,349	900
Spartan Oil Corp.	Common Shares	McNamara, Leo Barry	5	15/09/2011	30	2.75	613,648	840
Spartan Oil Corp.	Common Shares	Stark, Albert Jason	5	15/09/2011	30	2.75	2,071,307	840
Spartan Oil Corp.	Common Shares	Wiggins, Michelle Angela	5	15/09/2011	30	2.75	258,105	840
Spartan Oil Corp.	Common Shares	Wong, Eddie	5	15/09/2011	30	2.75	1,182,899	840
Sparton Resources Inc.	Common Shares	Barker, Alan Lee	4, 5	13/09/2011	10	0.13	1,671,145	9,196
•	Common Shares		4, 5	12/09/2011	10	0.13		20,000
Sparton Resources Inc.		Carter, Walter Brian					270,000	
Sparton Resources Inc.	Common Shares	Williams, Richard David	4	16/09/2011	10	0.13	438,500	9,500
Spot Coffee (Canada) Ltd.	Common Shares	Lorenzo, John Michael	4	09/09/2011	10	0.18	644,994	10,000
Spot Coffee (Canada) Ltd.	Common Shares	Lorenzo, John Michael	4	09/09/2011	10	0.175	658,994	14,000
Spot Coffee (Canada) Ltd.	Common Shares	Lorenzo, John Michael	4	12/09/2011	10	0.175	683,994	25,000
Spot Coffee (Canada) Ltd.	Common Shares	Lorenzo, John Michael	4	12/09/2011	10	0.18	688,994	5,000
Spot Coffee (Canada) Ltd.	Common Shares	Lorenzo, John Michael	4	12/09/2011	10	0.175	694,494	5,500
Spot Coffee (Canada) Ltd.	Common Shares	Lorenzo, John Michael	4	13/09/2011	10	0.175	697,494	3,000
Spot Coffee (Canada) Ltd.	Common Shares	Lorenzo, John Michael	4	13/09/2011	10	0.17	712,494	15,000
Spot Coffee (Canada) Ltd.	Common Shares	Lorenzo, John Michael	4	12/09/2011	10	0.175	5,563,670	5,500
Spot Coffee (Canada) Ltd.	Common Shares	Lorenzo, John Michael	4	13/09/2011	10	0.175	5,567,670	4,000
Spot Coffee (Canada) Ltd.	Common Shares	Lorenzo, John Michael	4	14/09/2011	10	0.175	5,579,670	12,000
Spot Coffee (Canada) Ltd.	Common Shares	Lorenzo, John Michael	4	15/09/2011	10	0.175	5,597,170	17,500
Sprott Power Corp.	Common Shares	Jenner, Jeffrey	4,5	12/09/2011	10	0.79	3,119,494	50,000
			4, 5			0.79	, ,	,
Sprott Power Corp.	Common Shares	Jenner, Jeffrey		12/09/2011	10		3,154,994	35,500
Sprott Power Corp.	Common Shares	Jenner, Jeffrey	4, 5	13/09/2011	10	0.78	3,159,994	5,000
Sprott Power Corp.	Common Shares	Jenner, Jeffrey	4, 5	13/09/2011	10	0.76	3,194,494	34,500
Sprott Power Corp.	Common Shares	Jenner, Jeffrey	4, 5	14/09/2011	10	0.77	3,205,494	11,000
Sprott Power Corp.	Common Shares	Jenner, Jeffrey	4, 5	15/09/2011	10	0.78	3,206,994	1,500
ST ANDREW GOLDFIELDS LTD.		Abramson, Randall	3	14/09/2011	97		26,070,660	-20,000
ST ANDREW GOLDFIELDS LTD.	Common Shares	Abramson, Randall	3	14/09/2011	97		11,908,894	-50,253
Stans Energy Corp.	Common Shares	UNDERHILL, DOUGLAS HENRY	4	12/09/2011	10	0.8945	696,952	-150,000
Stans Energy Corp.	Common Shares	UNDERHILL, DOUGLAS HENRY	4	16/09/2011	51	0.33	961,952	265,000
Starcore International Mines Ltd.	Common Shares	Wheeler, John	3	15/09/2011	10	0.165	8,059,000	-50,000
Stella-Jones Inc.	Common Shares	Bourgault, Lyne	7	13/05/2011	30	38.1	718	4
Stella-Jones Inc.	Common Shares	Bourgault, Lyne	7	20/06/2011	30	32.065	759	41
Stella-Jones Inc.	Common Shares	Eichenbaum, Marla	5	13/05/2011	30	38.1	700	4
				20/06/2011		36.065	700	27
Stella-Jones Inc.	Common Shares Common Shares	Eichenbaum, Marla	5 7		30 30	36.065		27 8
Stella-Jones Inc.		Fox, Doug		13/05/2011	30		1,531	
Stella-Jones Inc.	Common Shares	Fox, Doug	7	20/06/2011	30	35.628	1,587	56
Stella-Jones Inc.	Common Shares	Hedding, Kris David	7	20/06/2011	30	35.628	69	3
Stella-Jones Inc.	Common Shares	Labelle, George	5	13/05/2011	30	38.1	4,766	30
Stella-Jones Inc.	Common Shares	Labelle, George	5	20/06/2011	30	32.065	4,867	101
Stella-Jones Inc.	Common Shares	McManus, Brian	4, 5	13/05/2011	30	38.1	1,774	11
Stella-Jones Inc.	Common Shares	Poirier, Martin	5	13/05/2011	30	38.1	261	2
Stella-Jones Inc.	Common Shares	Poirier, Martin	5	20/06/2011	30	32.065	295	34
Stella-Jones Inc.	Common Shares	Powell, Douglas W.	7	13/05/2011	30	38.1	213	1
Stella-Jones Inc.	Common Shares	Powell, Douglas W.	7	20/06/2011	30	32.065	216	3
	Common Shares	Vachon, Eric	7	13/05/2011	30	38.1	498	3
Stella-Jones Inc.	Common Shales							
					30	32,065		49
Stella-Jones Inc.	Common Shares	Vachon, Eric	7	20/06/2011	30 00	32.065	547	49
Stella-Jones Inc. Stella-Jones Inc. Sterling Shoes Inc. Sterling Shoes Inc.					30 00 00	32.065		49

Issuer Name	Security	Insider Name	Rel'n	Transaction Date	T/O	Unit Price	Date/Month End Holdings	Acquired/ Disposed
Stonegate Agricom Ltd.	Options	Moore, Randall	5	15/09/2011	00			
Stonegate Agricom Ltd.	Options	Moore, Randall	5	15/09/2011	50	1.03	300,000	300,000
Storm Resources Ltd.	Common Shares	Caisse de dépôt et	3	09/09/2011	10	4.03	2,961,489	-1,473
Storm Resources Ltd.	Common Shares	placement du Québec Caisse de dépôt et placement du Québec	3	14/09/2011	10	4	2,944,500	-16,989
Stratton Resources Inc.	Common Shares	Bebek, Ivan	4	13/09/2011	37		1,387,400	693,700
Stratton Resources Inc.	Options	Bebek, Ivan	4	13/09/2011	37		,,	225,000
Stratton Resources Inc.	Options	Bebek, Ivan	4	13/09/2011	37	0.75	450,000	225,000
Stratton Resources Inc.	Warrants	Bebek, Ivan	4	20/05/2011	00			
Stratton Resources Inc.	Warrants	Bebek, Ivan	4	20/05/2011	00		1,102,500	
Stratton Resources Inc.	Warrants	Bebek, Ivan	4	13/09/2011	37	0.44	0.005.000	1,102,500
Stratton Resources Inc. Stratton Resources Inc.	Warrants Common Shares	Bebek, Ivan Haslinger, Richard Josef	4 5	13/09/2011 01/08/2011	37 00	0.11	2,205,000 200,000	1,102,500
Stratton Resources Inc.	Common Shares	Haslinger, Richard Josef	5	02/08/2011	50	1.5	200,000	90,909
Stratton Resources Inc.	Common Shares	Haslinger, Richard Josef	5	02/08/2011	50	1.5	350,000	150,000
Stratton Resources Inc.	Common Shares	Haslinger, Richard Josef	5	13/09/2011	36		531,818	181,818
Stratton Resources Inc.	Common Shares	Haslinger, Richard Josef	5	13/09/2011	37		,	381,818
Stratton Resources Inc.	Common Shares	Haslinger, Richard Josef	5	13/09/2011	37		881,818	350,000
Stratton Resources Inc.	Common Shares	Haslinger, Richard Josef	5	13/09/2011	37	0.75		150,000
Stratton Resources Inc.	Common Shares	Haslinger, Richard Josef	5	13/09/2011	37	0.75		150,000
Stratton Resources Inc.	Common Shares	McCunn, Gregory John	4, 5	14/09/2011	37		370,000	185,000
Stratton Resources Inc. Stratton Resources Inc.	Common Shares Common Shares	McCutcheon, Ross Curry Rees, Peter	4 5	25/07/2011 13/09/2011	16 37		265,757 70,000	10,000 35,000
Stratton Resources Inc.	Options	Rees, Peter	5	13/09/2011	37	0.75	150,000	75,000
Stratton Resources Inc.	Common Shares	Wallace, Shawn	4	13/09/2011	37	0.70	100,000	1,423,250
Stratton Resources Inc.	Common Shares	Wallace, Shawn	4	13/09/2011	37		1,673,250	836,625
Stratton Resources Inc.	Options	Wallace, Shawn	4	13/09/2011	37	0.75		450,000
Stratton Resources Inc.	Options	Wallace, Shawn	4	13/09/2011	37	0.75	450,000	225,000
Stratton Resources Inc.	Warrants	Wallace, Shawn	4	20/05/2011	00			
Stratton Resources Inc.	Warrants	Wallace, Shawn	4	20/05/2011	00		1,102,500	
Stratton Resources Inc.	Warrants	Wallace, Shawn	4	13/09/2011	37	0.11	2,205,000	1,102,500
Stream Oil & Gas Ltd. Strike Minerals Inc.	Common Shares Common Shares	Kapotas, Sotirios Harrington, Michael S	4, 5 4	15/09/2011 13/09/2011	10 10	0.076	6,454,401 315,000	1,000 15,000
Strongbow Exploration Inc.	Options	Armstrong, Kenneth	4,5	15/09/2011	52	0.070	1,155,000	-50,000
	Options	Andrew	4, 0	10/00/2011	02		1,100,000	00,000
Strongbow Exploration Inc.	Options	Boldt, Zara Elizabeth	5	15/09/2011	52	0.3696	285,000	-25,000
Strongbow Exploration Inc.	Options	Christofferson, Keith Allan	4	15/09/2011	52		360,000	-20,000
Strongbow Exploration Inc.	Options	Gale, David Francis Gilbert	5	15/09/2011	52		770,000	-50,000
Strongbow Exploration Inc.	Options	Netolitzky, Ronald Kort	4	15/09/2011	52		360,000	-20,000
Strongbow Exploration Inc.	Options	Peckford, Alfred Brian	4	15/09/2011	52		250,000	-35,000
Strongbow Exploration Inc.	Options	Thomas, David Grenville	4	15/09/2011	52		1,355,000	-75,000
Strongbow Exploration Inc. Sun Life Financial Inc.	Options Deferred Share Units	Thomas, Eira Margaret Boscia, Jon Andrew	4 4	15/09/2011 11/09/2011	52 30	25.42	360,000 235	-100,000 -65,136
Suparna Gold Corp.	Common Shares	Gahagan, Michelle	4,5	09/09/2011	97	23.42	665,833	117.500
SXC Health Solutions Corp.		Saban, Joel	5	30/04/2010	00		000,000	,000
SXC Health Solutions Corp.		Saban, Joel	5	08/09/2011	97	53.18	2,450	2,450
SXC Health Solutions Corp.	Common Shares	Saban, Joel	5	13/09/2011	10	53.29	1,656	-794
SXC Health Solutions Corp.	Restricted stock units	Saban, Joel	5	08/09/2011	97		11,350	-2,450
Synex International Inc.	Common Shares	O'Sullivan, Paul J.	4	13/09/2011	51	0.425	40,000	40,000
Synex International Inc.	Options	O'Sullivan, Paul J.	4	13/09/2011	51	0.425	140,000	-40,000
Synex International Inc.	Options	O'Sullivan, Paul J.	4	13/09/2011	50	0.455	180,000	40,000
Synex International Inc.	Common Shares	Rennison, Elizabeth Lee	4	13/09/2011	51	0.425	20,000	10,000
Synex International Inc.	Options	Rennison, Elizabeth Lee	4	13/09/2011	51	0.425	170,000	-10,000
Synex International Inc.	Options	Rennison, Elizabeth Lee	4	13/09/2011	50	0.455	180,000	10,000
Synex International Inc.	Common Shares	Russell, Daniel	3	12/09/2011	51	0.425	7,911,000	60,000
Synex International Inc. Synex International Inc.	Options Options	Russell, Daniel Russell, Daniel	3 3	12/09/2011 12/09/2011	51 50	0.425	120,000 180,000	-60,000 60,000
Synex International Inc.	Common Shares	sunell, gregory jack	3 3, 4, 7, 1	13/09/2011	50 51	0.425	3,630,089	60,000 60,000
Synex International Inc.	Options	sunell, gregory jack	3, 4, 7, 1	13/09/2011	51	0.425	300,000	-60,000
Synex International Inc.	Options	sunell, gregory jack	3, 4, 7, 1	13/09/2011	50	0.455	360,000	60,000
TAG Oil Ltd	Common Shares	Elliott International Capital Advisors Inc.	3	09/09/2011	10	7.3162	3,135,180	53,160
TAG Oil Ltd	Common Shares	Elliott International Capital Advisors Inc.	3	12/09/2011	10	7.2554	3,146,760	11,580
TAG Oil Ltd	Common Shares	Elliott International Capital Advisors Inc.	3	13/09/2011	10	7.2691	3,165,960	19,200

Issuer Name	Security	Insider Name	Rel'n	Transaction Date	T/O	Unit Price	Date/Month End Holdings	Acquired/ Disposed
TAG Oil Ltd	Common Shares	Elliott International Capital Advisors Inc.	3	14/09/2011	10	7.2547	3,188,880	22,920
TAG Oil Ltd	Common Shares	Elliott International Capital Advisors Inc.	3	14/09/2011	10	7.27	3,223,680	34,800
TAG Oil Ltd	Common Shares	Johnson, Garth Evan	4	08/09/2011	10	7.58	40,000	-10,000
TAG Oil Ltd	Common Shares	Johnson, Garth Evan	4	08/09/2011	10	7.6	35,400	-4,600
TAG Oil Ltd	Common Shares	Johnson, Garth Evan	4	13/09/2011	10	7.3	30,300	-5,100
TAG Oil Ltd	Common Shares	Johnson, Garth Evan	4	14/09/2011	10	7.33	26,300	-4,000
TAG Oil Ltd	Common Shares	Johnson, Garth Evan	4	14/09/2011	10	7.34	25,300	-1,000
TAG Oil Ltd	Common Shares	Johnson, Garth Evan	4	14/09/2011	10	7.3	20,000	-5,300
TAG Oil Ltd	Common Shares	Johnson, Garth Evan	4	15/09/2011	10	7.3	2,500	-17.500
TAG OII Ltd	Common Shares	Johnson, Garth Evan	4	15/09/2011	10	7.31	2,500	-2,500
TAG Oil Ltd	Common Shares	Perone, Giuseppe (Pino)	5	13/09/2011	10	7.25	24,000	-1,000
TAG OII Ltd	Common Shares	Perone, Giuseppe (Pino)	5	14/09/2011	10	7.3	23,300	-700
TAG Oil Ltd	Common Shares	Perone, Giuseppe (Pino)	5	14/09/2011	10	7.31	23,000	-300
TAG OII Ltd	Common Shares	Perone, Giuseppe (Pino)	5	15/09/2011	10	7.28	20,000	-3,000
	Common Shares	Singer, Paul Elliott	3	09/09/2011	10	7.3162	2,090,120	,
			3				, ,	35,440
TAG Oil Ltd	Common Shares	Singer, Paul Elliott	3	12/09/2011	10	7.2554	2,097,840	7,720
TAG Oil Ltd	Common Shares	Singer, Paul Elliott		13/09/2011	10	7.2691	2,110,640	12,800
TAG Oil Ltd	Common Shares	Singer, Paul Elliott	3	14/09/2011	10	7.2547	2,125,920	15,280
TAG Oil Ltd	Common Shares	Singer, Paul Elliott	3	14/09/2011	10	7.27	2,149,120	23,200
Tamarack Valley Energy Ltd.	Common Shares	Screen, Kevin	5	07/09/2011	00		104,000	
Tamarack Valley Energy Ltd.	Common Shares	Screen, Kevin	5	07/09/2011	50	0.37		2,250,000
Tamarack Valley Energy Ltd.	Common Shares	Screen, Kevin	5	07/09/2011	50	0.37		2,250,000
Tamarack Valley Energy Ltd.	Common Shares	Screen, Kevin	5	07/09/2011	50	0.37		2,250,000
Tamarack Valley Energy Ltd.	Options	Screen, Kevin	5	07/09/2011	00			
Tamarack Valley Energy Ltd.	Options	Screen, Kevin	5	07/09/2011	50	0.37	2,250,000	2,250,000
Tanzanian Royalty Exploration Corporation	Common Shares	HANSEN, HELEN ELIZABETH	5	15/09/2011	30	5.775	1,416	141
Tanzanian Royalty Exploration Corporation	Common Shares	Ngunangwa, Florian Eustack	5	15/09/2011	30	5.775	15,082	289
Tanzanian Royalty Exploration Corporation	Common Shares	SINCLAIR, JAMES E.	4, 5	07/09/2011	46			-2,500
Tanzanian Royalty Exploration Corporation	Common Shares	SINCLAIR, JAMES E.	4, 5	07/09/2011	47		1,461,121	-2,500
Tanzanian Royalty Exploration Corporation	Common Shares	Van Tongeren, Steven Petrus	5	15/09/2011	30	5.775	21,300	318
Tarsis Resources Ltd.	Common Sharoo		4 5	12/00/2011	10	0.205	622 500	2 000
Teck Resources Limited	Common Shares Class B Subordinate Voting Shares	Blythe, Marc Girthon Caisse de dépôt et placement du Québec	4, 5 3	12/09/2011 12/09/2011	10 10	0.395 39.19	623,500 6,370,566	3,000 150,000
Temple Real Estate	Convertible Debentures	Thorsteinson, Arni Clayton	4	08/09/2011	10	100	\$35,000	\$25,000
nvestment Trust Femple Real Estate	Series A Convertible Debentures	Thorsteinson, Arni Clayton	4	15/09/2011	10	100	\$125,000	\$13,000
Investment Trust Temple Real Estate	Series B Convertible Debentures	Thorsteinson, Arni Clayton	4	12/07/2006	00			
Investment Trust Temple Real Estate	Series S Convertible Debentures	Thorsteinson, Arni Clayton	4	08/09/2011	10	130	\$60,000	\$60,000
Investment Trust Temple Real Estate	Series S Convertible Debentures	Thorsteinson, Arni Clayton	4	08/09/2011	10	130	\$100,000	\$40,000
Investment Trust Temple Real Estate	Series S Convertible Debentures	Thorsteinson, Arni Clayton	4	15/09/2011	10	128.14	\$135,000	\$35,000
Investment Trust Temple Real Estate	Series S Convertible Debentures	Thorsteinson, Arni Clayton	4	12/09/2011	10	128	\$434,000	\$7,000
Investment Trust Temple Real Estate	Series S Convertible Debentures	Thorsteinson, Arni Clayton	4	12/09/2011	10	128	\$447,000	\$13,000
Investment Trust Temple Real Estate	Series S Convertible Debentures	Thorsteinson, Arni Clayton	4	13/09/2011	10	128.13	\$527,000	\$80,000
Investment Trust Ten Peaks Coffee Company	Series S Common Shares	Tryssenaar, Sherry Diane	5	07/09/2011	10	2.1	33,500	2,500
Inc. Tethys Petroleum Limited	Common Shares	Wells, William Paul Wells	3	13/09/2011	10	0.57	29,932,292	-37,650
THE CALDWELL PARTNERS	Common Shares	JC CLARK LTD.	3	09/09/2011	10	0.6	2,644,200	2,500
INTERNATIONAL INC. The Cash Store Australia	Common Shares	Reykdal, Gordon	4	11/03/2009	00			
Holdings Inc.								

Issuer Name	Security	Insider Name	Rel'n	Transaction Date	T/O	Unit Price	Date/Month End Holdings	Acquired/ Disposed
The Cash Store Australia Holdings Inc.	Common Shares	Reykdal, Gordon	4	14/09/2011	10	0.75	9,000	9,000
The Cash Store Australia	Common Shares	Reykdal, Gordon	4	14/09/2011	10	0.68	12,500	3,500
Holdings Inc. The Cash Store Australia Holdings Inc.	Common Shares	Reykdal, Gordon	4	14/09/2011	10	0.7	14,500	2,000
The Cash Store Australia Holdings Inc.	Common Shares	Reykdal, Gordon	4	14/09/2011	10	0.68	15,000	500
The Cash Store Australia Holdings Inc.	Common Shares	Reykdal, Gordon	4	15/09/2011	10	0.75	35,500	20,500
The Cash Store Financial Services Inc.	Common Shares	424187 Alberta Ltd.	3	26/06/2003	97		3,997,300	-6,800
The Cash Store Financial Services Inc.	Common Shares	424187 Alberta Ltd.	3	01/11/2010	97			-4,720
The Cash Store Financial Services Inc.	Common Shares	424187 Alberta Ltd.	3	01/11/2010	97		3,554,580	76,380
The Cash Store Financial Services Inc.	Common Shares	424187 Alberta Ltd.	3	01/11/2010	97			-174
The Cash Store Financial Services Inc.	Common Shares	424187 Alberta Ltd.	3	01/11/2010	97		3,360,058	24,226
The Cash Store Financial Services Inc.	Common Shares	Dunn, William Carmichael	4	01/05/2003	00		100,000	
The Cash Store Financial Services Inc.	Common Shares	MONDOR, Jacques Albert	4	17/10/2008	97		0	-1,800
The Cash Store Financial Services Inc.	Common Shares	MONDOR, Jacques Albert	4	17/10/2008	97		1,800	1,800
The Cash Store Financial Services Inc.	Common Shares	Reykdal, Gordon	4, 6, 5	01/11/2010	97			174
The Cash Store Financial Services Inc.	Common Shares	Reykdal, Gordon	4, 6, 5	01/11/2010	97		174	-24,226
The Cash Store Financial Services Inc.	Common Shares	Reykdal, Gordon	4, 6, 5	01/11/2010	97			4,720
The Cash Store Financial Services Inc.	Common Shares	Reykdal, Gordon	4, 6, 5	01/11/2010	97		4,720	-76,380
The Churchill Corporation The Churchill Corporation	Options Options	Johnston, Evan Johnston, Evan	5 5	12/09/2011 12/09/2011	00 50	14.32	9,000	9,000
The Descartes Systems Group Inc.	Deferred Share Unit	Anderson, David Langley	4	02/06/2011	00	6 / 1		760
The Descartes Systems Group Inc.	Deferred Share Unit	Anderson, David Langley		12/09/2011	97	6.41	700	
The Descartes Systems Group Inc.	Deferred Share Unit	Anderson, David Langley	4	12/09/2011	97	6.41	760	760
The Descartes Systems Group Inc.	Deferred Share Unit	Demirian, Eric	4	02/06/2011	00			
The Descartes Systems Group Inc.	Deferred Share Unit	Demirian, Eric	4	12/09/2011	97	6.41		760
The Descartes Systems Group Inc.	Deferred Share Unit	Demirian, Eric	4	12/09/2011	97	6.41	760	760
The Descartes Systems Group Inc.	Restricted Stock Unit	Walker, John Joseph	4	12/09/2011	00		14,041	
The Descartes Systems Group Inc.	Deferred Share Unit	Watt, Stephen	4	12/09/2011	97	6.41	49,648	2,181
The Toronto-Dominion Bank	Options	Clark, William Edmund	4	12/09/2011	90		1,628,204	-213,472
The Toronto-Dominion Bank	Options	Clark, William Edmund	4	12/09/2011	90		213,472	213,472
Theralase Technologies Inc.	Common Shares	Bruder, Randall	4	14/09/2011	10	0.49	749,360	500
Theralase Technologies Inc.	Common Shares	Bruder, Randall	4	16/09/2011	10	0.47	749,860	500
Theratechnologies Inc. Theratechnologies Inc.	Common Shares Common Shares	Huss, John-Michel Huss, John-Michel	4, 5 4, 5	01/12/2010 09/09/2011	00 10	3.92	10,000	10,000
Thornapple Capital, Inc. Thornapple Capital, Inc.	Voting Common Shares Voting Common Shares	Beesley, James Joseph Beesley, James Joseph	4 4	08/09/2011 09/09/2011	00 00		200,000	
Thornapple Capital, Inc.	Voting Common Shares	Beesley, James Joseph	4	08/09/2011	00		1,000,000	
Thornapple Capital, Inc. Thornapple Capital, Inc.	Voting Common Shares Voting Common Shares	Beesley, James Joseph Cattanach, John Roderick	4 4, 5	09/09/2011 08/09/2011	00 00		100,000	
Thornapple Capital, Inc.	Voting Common Shares	Herr, Robert Lynn	4	08/09/2011	00	1 00	100,000	50.000
Titanium Corporation Inc. Titanium Corporation Inc.	Options Options	Duguay, George Arthur Guzman, Salustio	5 5	08/09/2011 08/09/2011	52 52	1.98 1.98	250,000 100,000	-50,000 -50,000
Titanium Corporation Inc. Toromont Industries Ltd.	Options Common Shares	Sangster, Brant G. Toromont Industries Ltd.	4 1	08/09/2011 12/09/2011	52 38	1.98 17	225,000 10,000	-75,000 10,000
	Common Onarda	i oromoni induotrico Llu.	I		50	17	10,000	10,000

Issuer Name	Security	Insider Name	Rel'n	Transaction Date	T/O	Unit Price	Date/Month End Holdings	Acquired/ Disposed
Toromont Industries Ltd.	Common Shares	Toromont Industries Ltd.	1	12/09/2011	38	17	0	-10,000
Toromont Industries Ltd.	Common Shares	Toromont Industries Ltd.	1	13/09/2011	38	17	20,000	20,000
Toromont Industries Ltd.	Common Shares	Toromont Industries Ltd.	1	13/09/2011	38	17	0	-20,000
Toromont Industries Ltd.	Common Shares	Toromont Industries Ltd.	1	13/09/2011	38	16.99	10,000	10,000
Toromont Industries Ltd. Toromont Industries Ltd.	Common Shares Common Shares	Toromont Industries Ltd. Toromont Industries Ltd.	1 1	13/09/2011 14/09/2011	38 38	16.99 16.94	0 5,000	-10,000 5,000
Toromont Industries Ltd.	Common Shares	Toromont Industries Ltd.	1	14/09/2011	38	16.94	0	-5,000
Toromont Industries Ltd.	Common Shares	Toromont Industries Ltd.	1	14/09/2011	38	16.95	5,000	5,000
Toromont Industries Ltd.	Common Shares	Toromont Industries Ltd.	1	14/09/2011	38	16.95	0	-5,000
Toromont Industries Ltd.	Common Shares	Toromont Industries Ltd.	1	14/09/2011	38	16.96	5,000	5,000
Toromont Industries Ltd.	Common Shares	Toromont Industries Ltd.	1	14/09/2011	38	16.96	0	-5,000
Toromont Industries Ltd.	Common Shares	Toromont Industries Ltd.	1	14/09/2011	38	16.97	7,500	7,500
Toromont Industries Ltd.	Common Shares	Toromont Industries Ltd.	1	14/09/2011	38	16.97	0	-7,500
Toromont Industries Ltd. Toromont Industries Ltd.	Common Shares Common Shares	Toromont Industries Ltd. Toromont Industries Ltd.	1 1	14/09/2011 14/09/2011	38 38	16.98 16.98	5,000 0	5,000 -5,000
Toromont Industries Ltd.	Common Shares	Toromont Industries Ltd.	1	14/09/2011	38	16.98	5,067	-5,000 5,067
Toromont Industries Ltd.	Common Shares	Toromont Industries Ltd.	1	14/09/2011	38	16.99	0	-5,067
Toromont Industries Ltd.	Common Shares	Toromont Industries Ltd.	1	15/09/2011	38	17	9,667	9,667
Toromont Industries Ltd.	Common Shares	Toromont Industries Ltd.	1	15/09/2011	38	17	0	-9,667
Toromont Industries Ltd.	Common Shares	Toromont Industries Ltd.	1	15/09/2011	38	16.95	22,900	22,900
Toromont Industries Ltd.	Common Shares	Toromont Industries Ltd.	1	15/09/2011	38	16.95	0	-22,900
Torquay Oil Corp.	Common Shares Class A	Elliott International Capital Advisors Inc.	3	09/09/2011	10	1.35	5,161,320	45,000
Torquay Oil Corp.	Common Shares Class A	Elliott International Capital Advisors Inc.	3	13/09/2011	10	1.2225	5,268,720	107,400
Torquay Oil Corp.	Common Shares Class A	Elliott International Capital Advisors Inc.	3	14/09/2011	10	1.204	5,283,420	14,700
Torquay Oil Corp.	Common Shares Class A	Singer, Paul Elliott	3	09/09/2011	10	1.35	3,440,880	30,000
Torquay Oil Corp.	Common Shares Class A	Singer, Paul Elliott	3	13/09/2011	10	1.2225	3,512,480	71,600
Torquay Oil Corp.	Common Shares Class A	Singer, Paul Elliott	3	14/09/2011	10	1.204	3,522,280	9,800
Torquay Oil Corp.	Common Shares Class A	Winger, Harley Lewis	4	15/09/2011	10	1.2	425,334	23,334
Torquay Oil Corp.	Common Shares Class A	Winger, Harley Lewis	4	07/09/2011	10	1.39	90,000	10,000
Torquay Oil Corp.	Common Shares Class A	Winger, Harley Lewis	4	09/09/2011	10	1.35	105,000	15,000
Torquay Oil Corp.	Common Shares Class A	Winger, Harley Lewis	4	09/09/2011	10	1.3	105,500	500
Torquay Oil Corp.	Common Shares Class A	Winger, Harley Lewis	4	13/09/2011	10	1.21	120,500	15,000
Torquay Oil Corp.	Common Shares Class A	Winger, Harley Lewis	4	14/09/2011	10	1.2	145,000	24,500
Total Energy Services Inc.	Common Shares	Total Energy Services Inc	1	12/09/2011	10	13.076	39,068	10,000
Total Energy Services Inc.	Common Shares	Total Energy Services Inc	1	13/09/2011	10	13.488	47,068	8,000
Total Energy Services Inc.	Common Shares	Total Energy Services Inc	1	14/09/2011	10	13.324	49,068	2,000
Touchstone Exploration Inc.		Baay, Paul Raymond	5	15/09/2011	30	0.47	1,385,249	3,191
Touchstone Exploration Inc.		Bryant, Ronald	4	15/09/2011	30	0.47	1,385,682	1,595
Touchstone Exploration Inc.		Bryant, Ronald	4	15/09/2011	30	0.47	13,088	1,595
Touchstone Exploration Inc.		Durfy, Sean Michael	4	15/09/2011	30	0.47	304,225	1,773
Touchstone Exploration Inc.		MARR, GREGORY	5	15/09/2011	30	0.47	15,028	3,191
Touchstone Exploration Inc.	Common Shares	Mitzel, Trevor	4	15/09/2011	30	0.47	14,225	1,773
Touchstone Exploration Inc.	Common Shares	Shipka, James	5	15/09/2011	30	0.47	14,794	3,190
Touchstone Exploration Inc.	Common Shares	Smith, Richard Gregg	4	15/09/2011	30	0.47	214,225	1,773
Touchstone Exploration Inc.	Common Shares	Smith, Richard Gregg	4	15/09/2011	30	0.47	215,998	1,773
Touchstone Exploration Inc.	Common Shares	Valentine, Thomas	4	15/09/2011	30	0.47	7,442	1,773
Touchstone Exploration Inc.	Common Shares	ZANG, JOHN CHARLES	4	15/09/2011	30	0.47	390,411	1,773
Transat A.T. inc.	Action à droit de vote de catégorie B	De Montigny, André	7, 5	14/09/2011	10	7.09	23,401	1,700

Issuer Name	Security	Insider Name	Rel'n	Transaction Date	T/O	Unit Price	Date/Month End Holdings	Acquired/ Disposed
Transat A.T. inc.	Action à droit de vote de catégorie B	De Montigny, André	7, 5	14/09/2011	10	7.1	24,501	1,100
Transat A.T. inc.	Action à droit de vote de catégorie B	De Montigny, André	7, 5	14/09/2011	10	7.08	26,001	1,500
Transat A.T. inc.	Action à droit de vote de catégorie B	De Montigny, André	7, 5	15/09/2011	10	7.13	26,701	700
Transat A.T. inc.	Action à droit de vote de catégorie B	Godbout, Daniel	7	13/09/2011	10	7.19	2,828	200
Transat A.T. inc.	Action à droit de vote de catégorie B	Godbout, Daniel	7	13/09/2011	10	7.21	3,728	900
Transat A.T. inc.	Action à droit de vote de catégorie B	Godbout, Daniel	7	13/09/2011	10	7.25	4,428	700
Transat A.T. inc.	Action à droit de vote de catégorie B	Godbout, Daniel	7	13/09/2011	10	7.26	4,628	200
Transat A.T. inc.	Action à droit de vote de catégorie B	Simoneau, Jacques	4	16/09/2011	10	7.01	7,900	1,000
Transat A.T. inc.	Action à droit de vote de catégorie B	TURNER, Jon	7	08/09/2011	00		2,995	
Transat A.T. inc. Transat A.T. inc.	Options Unités d'actions avec restrictions (UAR)	TURNER, Jon TURNER, Jon	7 7	08/09/2011 08/09/2011	00 00		16,461 8,564	
TransGlobe Energy Corporation	Common Shares	Jennings, Robert	4	13/09/2011	00			
TransGlobe Energy Corporation	Options	Jennings, Robert	4	13/09/2011	00			
TransGlobe Energy Corporation	Options	Jennings, Robert	4	13/09/2011	50	9.53	100,000	100,000
Trican Well Service Ltd.	Common Shares	Wichuk, Randal Bernard	2	09/09/2011	51	16.3	2,000	2,000
Trican Well Service Ltd.	Common Shares	Wichuk, Randal Bernard	2	09/09/2011	10	19.75	0	-2,000
Trican Well Service Ltd. Trican Well Service Ltd.	Common Shares Common Shares	Wichuk, Randal Bernard Wichuk, Randal Bernard	2 2	15/09/2011 15/09/2011	51 10	16.3 19.74	2,000 0	2,000 -2,000
Trican Well Service Ltd.	Options Employee Stock	Wichuk, Randal Bernard	2	09/09/2011	51	19.74	39,000	-2,000
Thean Weil Service Ltd.	Options	Wichuk, Randal Demard	2	09/09/2011	51	10.5	39,000	-2,000
Trican Well Service Ltd.	Options Employee Stock Options	Wichuk, Randal Bernard	2	15/09/2011	51	16.3	37,000	-2,000
Trueclaim Exploration Inc.	Common Shares	Consolidated International Investment Holdings Inc.	3	08/09/2011	10	0.12	5,893,000	-67,000
TrueContext Mobile Solutions Corporation (formerly Carlaw Capital II Corp.)	Common Shares	Bhalla, Amar	4	16/09/2011	10	0.163	1,825,750	40,000
	Common Shares	Waraah David Jahn	5	14/00/2011	10	0.75	172.394	9 702
Tucows Inc. Twoco Petroleums Ltd.	Common Shares	Woroch, David John Williams, James Albert Walter	5 4	14/09/2011 13/09/2011	10 10	0.75 0.185	453,356	8,792 50,000
Tyhee Gold Corp.	Common Shares	Interinvest Corporation	3	12/09/2011	10	0.155	25,018,000	100,000
Tyhee Gold Corp.	Common Shares	Sonnenreich, Michael	4	28/07/2011	54	0.125	15,500,000	5,000,000
Tyhee Gold Corp.	Warrants	Sonnenreich, Michael	4	28/07/2011	54	0.125	0	-5,000,000
U.S. Geothermal Inc.	Options	Dennis, Gilles	4	12/09/2011	00			
U.S. Geothermal Inc.	Options	Dennis, Gilles	4	12/09/2011	00		100,000	
U.S. Geothermal Inc.	Common Shares	Glaspey, Douglas J	4,5	12/09/2011	57	0.6	582,891	31,667
U.S. Geothermal Inc. U.S. Geothermal Inc.	Rights Common Shares	Glaspey, Douglas J Hawkley, Kerry Don	4, 5 5	12/09/2011 12/09/2011	57 57	0.6 0.86	31,666	-31,667 8,334
U.S. Geothermal Inc.	Common Shares	Hawkley, Kerry Don	5	12/09/2011	57	0.80	116,667	8,334
U.S. Geothermal Inc.	Rights	Hawkley, Kerry Don	5	12/09/2011	57	0.0	110,007	-8,334
U.S. Geothermal Inc.	Rights	Hawkley, Kerry Don	5	12/09/2011	57	0.6	8,333	-8,334
U.S. Geothermal Inc.	Common Shares	Kunz, Daniel	3, 4, 5	12/09/2011	57	0.6	2,471,026	50,000
U.S. Geothermal Inc.	Rights	Kunz, Daniel	3, 4, 5	12/09/2011	57	0.6	50,000	-50,000
U.S. Geothermal Inc.	Common Shares	Larkin, Paul Anthony	4, 5	12/09/2011	57	0.6	294,734	3,333
U.S. Geothermal Inc.	Rights	Larkin, Paul Anthony	4, 5	12/09/2011	57	0.6	3,334	-3,333
U.S. Geothermal Inc.	Common Shares	Mink, Leland	4	18/06/2011	10	0.9795	28,333	5,000
U.S. Geothermal Inc. U.S. Geothermal Inc.	Common Shares Common Shares	Mink, Leland	4 4	02/09/2011 12/09/2011	10 57	0.6487	38,333 41,666	10,000 3,333
U.S. Geothermal Inc.	Rights	Mink, Leland Mink, Leland	4	12/09/2011	57 57	0.6 0.6	3,334	3,333 -3,333
U.S. Geothermal Inc.	Common Shares	Walker, John Howard	4	12/09/2011	57	0.6	6,666	3,333
U.S. Geothermal Inc.	Rights	Walker, John Howard	4	12/09/2011	57	0.6	3,334	-3,333
U.S. Geothermal Inc.	Common Shares	Zurkoff, Jonathan	5	12/09/2011	57	0.6	63,334	31,667
U.S. Geothermal Inc.	Rights	Zurkoff, Jonathan	5	12/09/2011	57	0.6	31,666	-31,667
U.S. Silver Corporation	Common Shares	Edwards, Alan R.	4	23/06/2011	00			
U.S. Silver Corporation	Common Shares	Edwards, Alan R.	4	08/09/2011	10	0.71	27,000	27,000
UEX Corporation	Common Shares	Thody, Graham Campbell	4, 5	12/09/2011	10	0.81	168,000	11,500
UEX Corporation	Common Shares	Thody, Graham Campbell	4, 5	12/09/2011	10	0.8	238,500	70,500
United Corporations Limited	Common Shares	United-Connected Holdings Corp.	3	09/09/2011	10	46.05	2,648,442	500

Issuer Name	Security	Insider Name	Rel'n	Transaction Date	T/O	Unit Price	Date/Month End Holdings	Acquired/ Disposed
United Corporations Limited	Common Shares	United-Connected Holdings Corp.	3	12/09/2011	10	46.05	2,652,942	4,500
United Corporations Limited	Common Shares	United-Connected Holdings Corp.	3	14/09/2011	10	46.05	2,654,342	1,400
Upper Canada Gold Corporation	Common Shares	Opawica Explorations Inc.	3, 8	16/09/2011	10	0.155	7,026,852	-20,000
Upper Canada Gold Corporation	Common Shares	Opawica Explorations Inc.	3, 8	16/09/2011	10	0.15	7,017,852	-9,000
Ur-Energy Inc.	Options	Boberg, Walter William	5	09/09/2011	50	1.17	517,115	31,355
Ur-Energy Inc.	Options	Cash, John William	5	09/09/2011	50	1.17	285,084	48,977
Ur-Energy Inc.	Options	Franklin, James	4	09/09/2011	50	1.17	146,151	31,355
Ur-Energy Inc.	Options	Goplerud, Penne Ann	5	09/09/2011	50	1.17	315,037	49,838
Ur-Energy Inc.	Options	Hatten, Steven Marcal	5	09/09/2011	50	1.17	337,362	51,641
Ur-Energy Inc.	Common Shares	Heili, Wayne William	5	12/09/2011	10	1.071	40,000	25,000
Ur-Energy Inc.	Options	Heili, Wayne William	5	09/09/2011	50	1.17	635,990	81,847
Ur-Energy Inc.	Options	Klenda, Jeffrey T.	5	09/09/2011	50	1.17	678,163	81,847
Ur-Energy Inc.	Options	Macdonell, Paul	4	09/09/2011	50	1.17	146,151	31,355
Ur-Energy Inc.	Options	Parker, Thomas Howard	4	09/09/2011	50	1.17	346,151	31,355
Ur-Energy Inc.	Options	Smith, Roger L.	5	09/09/2011	50	1.17	578,439	72,061
Uranium Focused Energy Fund	Trust Units	Uranium Focused Energy Fund	1	09/09/2011	38	2.67	17,321,878	2,300
Uranium Focused Energy Fund	Trust Units	Uranium Focused Energy Fund	1	09/09/2011	38	2.66	17,323,878	2,000
Uranium Focused Energy Fund	Trust Units	Uranium Focused Energy Fund	1	12/09/2011	38	2.61	17,325,078	1,200
Uranium Focused Energy Fund	Trust Units	Uranium Focused Energy Fund	1	12/09/2011	38	2.64	17,326,078	1,000
Uranium Focused Energy Fund	Trust Units	Uranium Focused Energy Fund	1	14/09/2011	38	2.58	17,326,378	300
Uranium Focused Energy Fund	Trust Units	Uranium Focused Energy Fund	1	14/09/2011	38	2.64	17,328,378	2,000
Uranium Focused Energy Fund	Trust Units	Uranium Focused Energy Fund	1	15/09/2011	38	2.6	17,328,978	600
Uranium Focused Energy Fund	Trust Units	Uranium Focused Energy Fund	1	15/09/2011	38	2.69	17,330,978	2,000
Valeant Pharmaceuticals International, Inc.	Common Shares	Farmer, Ron	4	12/09/2011	10		8,209	1,000
Valeant Pharmaceuticals International, Inc.	Bonds 6.875% due 12/01/2018	Melas-Kyriazi, Theo	4	28/09/2010	00			
Valeant Pharmaceuticals International, Inc.	Bonds 6.875% due 12/01/2018	Melas-Kyriazi, Theo	4	13/09/2011	10	94.5	\$1,000,000	\$1,000,000
Valeant Pharmaceuticals International, Inc.	Bonds 6.875% due 12/01/2018	Melas-Kyriazi, Theo	4	13/09/2011	10	94.75	\$1,300,000	\$300,000
Veraz Petroleum Ltd.	Common Shares	Baay, Paul Raymond	4	16/09/2011	30	0.48	543,708	2,563
Veraz Petroleum Ltd.	Common Shares	Cosijn, Gerardjan (Oppe)	4, 5	12/09/2011	10	0.45	1,946,462	8,000
Veraz Petroleum Ltd.	Common Shares	Cosijn, Gerardjan (Oppe)	4, 5	14/09/2011	10	0.45	1,969,962	23,500
Veraz Petroleum Ltd.	Common Shares	Cosijn, Gerardjan (Oppe)	4, 5	16/09/2011	10	0.48	1,973,868	3,906
Veraz Petroleum Ltd.	Common Shares	Mitzel, Trevor	4	16/09/2011	30	0.48	169,103	1,736
Vero Energy Inc.	Common Shares	Bachynski, Robert	5	12/09/2011	30	4	85,804	441
Vero Energy Inc.	Common Shares	Bartole, Doug	4, 5	12/09/2011	30	4	938,445	602
Vero Energy Inc.	Common Shares	Gilewicz, Gerald	5	12/09/2011	30	4	94,952	441
Vero Energy Inc.	Common Shares	Manchester, Shane	5	12/09/2011	30	4	295,944	441
Vero Energy Inc.	Common Shares	Yakiwchuk, Kevin	5	12/09/2011	30	4	407,408	441
Victoria Gold Corp. (formerly Victoria Resource Corporation)	Common Shares	Agro, Hugh	4	12/09/2011	10	0.49	1,300,000	100,000
Victoria Gold Corp. (formerly Victoria Resource Corporation)	Options	Arychuk, Kelly Lynn	5	22/08/2011	50	0.65	150,000	150,000
Victoria Gold Corp. (formerly Victoria Resource Corporation)	Options	Arychuk, Kelly Lynn	5	06/09/2011	00			
Victoria Gold Corp. (formerly Victoria Resource Corporation)	Common Shares	McConnell, John Charles	4, 5	14/09/2011	10	0.51	1,268,000	39,000
Victoria Gold Corp. (formerly Victoria Resource Corporation)	Common Shares	McConnell, John Charles	4, 5	15/09/2011	10	0.5	1,313,500	45,500
Victoria Gold Corp. (formerly Victoria Resource Corporation)	Common Shares	McConnell, John Charles	4, 5	16/09/2011	10	0.52	1,337,500	24,000
Viking Gold Exploration Inc.	Options	BRACE, DAVID WALLACE	4	12/09/2011	50	0.17	450,000	150,000

ssuer Name	Security	Insider Name	Rel'n	Transaction Date	T/O	Unit Price	Date/Month End Holdings	Acquire Dispose
iking Gold Exploration Inc.	Options	Edwards, Mark	5	12/09/2011	50	0.17	1,050,000	300,00
iking Gold Exploration Inc.	Options	Hansuld, John Alexander	4	12/09/2011	50	0.17	700,000	150,00
iking Gold Exploration Inc.	Options	McCLEERY, JOHN BARRY	4	14/09/2011	50	0.17	350,000	150,00
iking Gold Exploration Inc.	Options	Mitchell, Garfield Robert	4	12/09/2011	50	0.17	450,000	150,00
iking Gold Exploration Inc.	Options	Smith, Lawrence Devon	4	12/09/2011	50		400,000	150,00
iking Gold Exploration Inc.	Options	Supol, George	5	12/09/2011	50	0.17	350,000	75,000
/irtutone Networks Inc. formerly Sawhill Capital td.)	Options	Allen, Jason	4, 5	12/09/2011	50	0.1	700,000	400,00
/irtutone Networks Inc. formerly Sawhill Capital td.)	Options	Campbell, Colin Robert	5	05/04/2010	00			
/irtutone Networks Inc. formerly Sawhill Capital td.)	Options	Campbell, Colin Robert	5	12/09/2011	50	0.1	200,000	200,00
virtutone Networks Inc. formerly Sawhill Capital td.)	Options	Matkaluk, Randal John	4, 5	01/09/2011	52	0.2	0	-300,00
irtutone Networks Inc. ormerly Sawhill Capital td.)	Options	Matkaluk, Randal John	4, 5	01/09/2011	50	0.1	160,000	160,00
/irtutone Networks Inc. formerly Sawhill Capital td.)	Options	Matkaluk, Randal John	4, 5	12/09/2011	52	0.2		-300,00
irtutone Networks Inc. formerly Sawhill Capital td.)	Options	Matkaluk, Randal John	4, 5	12/09/2011	50	0.1		160,00
/irtutone Networks Inc. formerly Sawhill Capital td.)	Options	Montgomery, Murray Wayne	4	12/09/2011	50		280,000	160,00
isible Gold Mines Inc.	Common Shares	Inwentash, Sheldon	6	14/09/2011	10	0.4183	3,642,500	-107,50
isible Gold Mines Inc.	Common Shares	Inwentash, Sheldon	6	15/09/2011	10	0.39	3,500,000	-142,50
terra Inc.	Common Shares	Bell, James Russell	5	16/09/2011	10	10.83	10,571	1,000
terra Inc.	Common Shares	Berger, Steven	5	15/09/2011	10	10.948	17,936	-3,000
terra Inc.	Common Shares	Berger, Steven	5	15/09/2011	10	10.85	5,416	-12,52
terra Inc.	Common Shares	Muirhead, Andrew	5	07/04/2010	10	9.4	0	-2,15
terra Inc.	Restricted/Performance Share Units	Muirhead, Andrew	5	07/04/2010	10	9.4		-2,15
iterra Inc.	Restricted/Performance Share Units	Muirhead, Andrew	5	07/04/2010	10	9.4		-2,15
iterra Inc.	Restricted/Performance Share Units	Muirhead, Andrew	5	07/04/2010	10	9.4		-2,15
olta Resources Inc.	Common Shares	Bullock, Kevin	4, 5	01/04/2008	00			
olta Resources Inc.	Common Shares	Bullock, Kevin	4, 5	15/09/2011	10	1.64	10,000	10,00
olta Resources Inc.	Common Shares	Bullock, Kevin	4, 5	15/09/2011	10	1.65	20,000	10,00
olta Resources Inc.	Common Shares	Bullock, Kevin	4, 5	16/09/2011	10	1.65	25,000	5,000
olta Resources Inc. aldron Energy Corporation	Common Shares Common Shares	Bullock, Kevin Eliuk, Nanna	4, 5 5	16/09/2011 07/09/2011	10 30	1.6 3.22	30,000 13,197	5,000 3,163
aldron Energy Corporation	Common Shares	Lissel, Byron	5	07/09/2011	30	3.22	39,367	3,164
aldron Energy Corporation	Common Shares	Sapieha, Ernest	4, 5	07/09/2011	30	3.22	462,580	4,218
aldron Energy Corporation	Common Shares	Schultz, Dean	5	07/09/2011	30	3.22	239,677	3,164
aldron Energy Corporation	Common Shares	Stodalka, Murray	5	07/09/2011	30	3.22	625,492	3,691
Vallbridge Mining Company imited	Common Shares	Bailey, Joshua	5	15/09/2011	10	0.19	152,527	49,000
Vesdome Gold Mines Ltd.	Common Shares	Mannard, George Nelson	5	08/09/2011	10	2.74	-7,350	-10,00
	Common Shares	Orr, Donald	4, 5	13/09/2011	10	2.74	100,000	-50,00
	Common Shares		4, 5 3			2.75 1.2671		-50,00
		Inwentash, Sheldon Inwentash, Sheldon	3	09/09/2011 09/09/2011	10 10	1.2671	6,451,887 6 351 887	-100,00
estern Potash Corp.			J	03/03/2011	10	1.201	6,351,887	-100,00
/estern Potash Corp. /estern Potash Corp.	Common Shares			00/00/2011	10	1 2074	6 101 997	_250 0
/estern Potash Corp. /estern Potash Corp. /estern Potash Corp.	Common Shares	Inwentash, Sheldon	3	09/09/2011	10	1.3074	6,101,887	-250,0
/estern Potash Corp. /estern Potash Corp. /estern Potash Corp. /estern Potash Corp.	Common Shares Common Shares	Inwentash, Sheldon Inwentash, Sheldon	3 3	02/12/2010	00	1.3074	6,101,887	-250,0
/esdome Gold Mines Ltd. /estern Potash Corp. /estern Potash Corp. /estern Potash Corp. /estern Potash Corp. /estern Potash Corp. /estern Troy Capital	Common Shares	Inwentash, Sheldon	3			1.3074	6,101,887 595,000	-250,00

### Insider Reporting

Western Troy Capital         Options         Klyman, Milton         4         1209/2011         52         125,000           Western Troy Capital         Options         Loesby, Rex E.         5         1209/2011         52         0.26         655,000           Western Wind Energy Corp. Gromon Shares         Murin, Stanley         3, 4, 5         1209/2011         10         1.34         390,900           Western Wind Energy Corp. Fund         Common Shares         WARDLOW, Victor John         4         0709/2011         10         1.34         390,900           Western Wind Energy Corp. Fund         Common Shares         WARDLOW, Victor John         4         0909/2011         10         6.06         58,000           WesternOne Equity Income Fund         Units WEQ.UN         Gordon, Jon         4         0909/2011         10         26.33         9.327           Westport Innovations Inc.         Common Shares         Baker, Waren J.         4         0809/2011         10         26.34         9.327           Westport Innovations Inc.         Common Shares         Baker, Waren J.         4         0809/2011         10         27.7         20.065           Westport Innovations Inc.         Common Shares         Baker, Waren J.         4         0809/2011         1	-25,000 -60,000 -60,000 -10,000 -5,000 1,000 1,000 1,000 800 1,400 -1,400 28 -28 -1,400 -28 13,700 -13,700 13,300 13,200
Resources Inc.         Variance Inc.         Variance Inc.         Variance Inc.         Variance Inc.           Westem Tino Capital Resources Inc.         Options         Mourin, Stanley         3, 4, 5         12/09/2011         52         0.26         665,000           Westem Wind Energy Corp.         Common Shares         WARDLOW, Victor John         4         07/09/2011         10         1.34         390,900           Westem Mind Energy Corp.         Common Shares         WARDLOW, Victor John         4         09/09/2011         10         6.06         58,000           Fund         WestemOne Equity Income         Units WEQ.UN         Gordon, Jon         4         09/09/2011         10         6.05         58,800           WestepOne Equity Income         Units WEQ.UN         Gordon, Jon         4         08/09/2011         10         26.35         9.327           WestepOnt Invovations Inc.         Common Shares         Baker, Warren J.         4         08/09/2011         51         26.34         9.327           Westepont Invovations Inc.         Common Shares         Baker, Warren J.         4         08/09/2011         51         27.7         20.085           Westpont Invovations Inc.         Common Shares         Demers, David Robert         4.5         08/09/2011<	-60,000 -5,000 1,000 1,000 800 1,400 -1,400 28 -28 -1,400 -28 13,700 -13,700 13,300
Resources inc.         Common Shares         WARDLOW, Victor John         4         07/09/2011         10         1.36         389,900           Wester Wind Energy Corp.         Common Shares         WARDLOW, Victor John         4         007/09/2011         10         1.36         388,500           Fund         Units WEQ UN         Gordon, Jon         4         097/09/2011         10         6         57,000           Fund         Units WEQ UN         Gordon, Jon         4         097/09/2011         10         6.06         58,000           Westerom De Equity Income         Units WEQ UN         Gordon, Jon         4         097/09/2011         10         6         58,000           Westerom Tinovations Inc.         Common Shares         Baker, Warren J.         4         087/09/2011         10         26.35         9.327           Westport Innovations Inc.         Common Shares         Baker, Warren J.         4         087/09/2011         10         26.34         9.327           Westport Innovations Inc.         Common Shares         Demers, David Robert         4.5         087/09/2011         51         27.7         20.085           Westport Innovations Inc.         Common Shares         Demers, David Robert         4.5         087/09/2011	-10,000 -5,000 1,000 1,000 800 1,400 -1,400 -28 -1,400 -28 13,700 -13,700 13,300
Western Wind Energy Corp.         Common Shares         WARDLOW, Victor John         4         00/09/2011         10         1.36         385.900           Fund         Units WEQ.UN         Gordon, Jon         4         09/09/2011         10         6         57.000           Fund         Units WEQ.UN         Gordon, Jon         4         09/09/2011         10         6         58.000           WesternOne Equity Income         Units WEQ.UN         Gordon, Jon         4         09/09/2011         10         6         58.800           Westport Innovations Inc.         Common Shares         Baker, Warren J.         4         08/09/2011         51         10.727           Westport Innovations Inc.         Common Shares         Baker, Warren J.         4         08/09/2011         51         25.024           Westport Innovations Inc.         Common Shares         Demers, David Robert         4,5         08/09/2011         51         24.986           Westport Innovations Inc.         Common Shares         Demers, David Robert         4,5         08/09/2011         51         24.986           Westport Innovations Inc.         Common Shares         Demers, David Robert         4,5         13/09/2011         51         7.7         20.085 <td< td=""><td>-5,000 1,000 1,000 800 1,400 -1,400 28 -28 -1,400 -28 13,700 -13,700 13,300</td></td<>	-5,000 1,000 1,000 800 1,400 -1,400 28 -28 -1,400 -28 13,700 -13,700 13,300
WesternOne Equity Income Fund         Units WEQ.UN         Gordon, Jon         4         07/09/2011         10         6         57,000           WesternOne Equity Income Fund         Units WEQ.UN         Gordon, Jon         4         09/09/2011         10         6.06         58,000           WesternOne Equity Income Fund         Units WEQ.UN         Gordon, Jon         4         09/09/2011         10         6         58,800           Westport Innovations Inc.         Common Shares         Baker, Warren J.         4         08/09/2011         51         9,355           Westport Innovations Inc.         Common Shares         Baker, Warren J.         4         08/09/2011         51         22,327           Westport Innovations Inc.         Common Shares         Dekrey, Warren J.         4         08/09/2011         51         24,996           Westport Innovations Inc.         Options         Baker, Warren J.         4         08/09/2011         51         22,72         20,085           Westport Innovations Inc.         Common Shares         Demers, David Robert         4,5         08/09/2011         51         24,29,96           Westport Innovations Inc.         Common Shares         Demers, David Robert         4,5         13/09/2011         51         27,7         <	1,000 1,000 800 -1,400 -1,400 28 -28 -1,400 -28 13,700 -13,700 13,300
Find         Fund         Gordon, Jon         4         09/09/2011         10         6.06         58,000           Fund         Units WEQ.UN         Gordon, Jon         4         09/09/2011         10         6         58,000           WesternOne Equity Income         Units WEQ.UN         Gordon, Jon         4         08/09/2011         10         6         58,000           Westport Incvations Inc.         Common Shares         Baker, Waren J.         4         08/09/2011         51         10,727           Westport Incvations Inc.         Common Shares         Baker, Waren J.         4         08/09/2011         51         26.35         9,327           Westport Incvations Inc.         Common Shares         Baker, Waren J.         4         08/09/2011         51         24.996           Westport Incvations Inc.         Options         Baker, Waren J.         4         08/09/2011         51         27.7         20.085           Westport Incvations Inc.         Common Shares         Demers, David Robert         4.5         08/09/2011         51         27.7         20.085           Westport Innovations Inc.         Common Shares         Demers, David Robert         4.5         08/09/2011         51         7.76         20.020         7.76	1,000 800 -1,400 -28 -28 -1,400 -28 13,700 -13,700 13,300
Fund         End         Second	800 1,400 -1,400 28 -28 -1,400 -28 13,700 -13,700 13,300
Fund         Common Shares         Baker, Warren J.         4         08/09/2011         51         10,727           Westport Innovations Inc.         Common Shares         Baker, Warren J.         4         08/09/2011         51         26.35         9.327           Westport Innovations Inc.         Common Shares         Baker, Warren J.         4         08/09/2011         51         26.34         9.325           Westport Innovations Inc.         Options         Baker, Warren J.         4         08/09/2011         51         26.34         9.325           Westport Innovations Inc.         Options         Baker, Warren J.         4         08/09/2011         51         26.34         9.327           Westport Innovations Inc.         Options         Baker, Warren J.         4         08/09/2011         51         27.7         20.085           Westport Innovations Inc.         Common Shares         Demers, David Robert         4,5         08/09/2011         51         27.7         20.085           Westport Innovations Inc.         Common Shares         Demers, David Robert         4,5         13/09/2011         51         414.792           Westport Innovations Inc.         Common Shares         Sonla, Francis         4         29/12/2010         00	1,400 -1,400 28 -28 -1,400 -28 13,700 -13,700 13,300
Westport Innovations Inc.         Common Shares         Baker, Warren J.         4         08/09/2011         10         28.35         9.327           Westport Innovations Inc.         Common Shares         Baker, Warren J.         4         08/09/2011         51         9.355           Westport Innovations Inc.         Options         Baker, Warren J.         4         08/09/2011         51         26.34         9.327           Westport Innovations Inc.         Options         Baker, Warren J.         4         08/09/2011         51         24.996           Westport Innovations Inc.         Common Shares         Demers, David Robert         4, 5         08/09/2011         10         27.7         20.085           Westport Innovations Inc.         Common Shares         Demers, David Robert         4, 5         13/09/2011         10         27.7         20.085           Westport Innovations Inc.         Common Shares         Demers, David Robert         4, 5         13/09/2011         51         27.7         20.085           Westport Innovations Inc.         Performance Share Units         Demers, David Robert         4, 5         13/09/2011         10         7.766           White Tiger Gold Ltd.         Common Shares         Scola, Francis         4         14/09/2011	-1,400 28 -28 -1,400 -28 13,700 -13,700 13,300
Westport Innovations Inc.         Common Shares         Baker, Warren J.         4         08/09/2011         51         9.355           Westport Innovations Inc.         Options         Baker, Warren J.         4         08/09/2011         51         25,024           Westport Innovations Inc.         Options         Baker, Warren J.         4         08/09/2011         51         25,024           Westport Innovations Inc.         Options         Baker, Warren J.         4         08/09/2011         51         25,024           Westport Innovations Inc.         Common Shares         Demers, David Robert         4,5         08/09/2011         10         27.7         20,085           Westport Innovations Inc.         Common Shares         Demers, David Robert         4,5         13/09/2011         51         23.385           Westport Innovations Inc.         Common Shares         Demers, David Robert         4,5         13/09/2011         10         7.766           White Tiger Gold Ltd.         Common Shares         Sontag, Nicholas         5         07/09/2011         10         7.766           White Tiger Gold Ltd.         Common Shares         Sugar, Edward Aryeh         4         14/09/2011         10         1.179         9.020.000           Wild Stream Explorati	28 -28 -1,400 -28 13,700 -13,700 13,300
Westport Innovations Inc. Westport Innovations Inc. OptionsCommon Shares Baker, Warren J.Baker, Warren J.408/09/20115126.349.327Westport Innovations Inc. Westport Innovations Inc. Common SharesOptions Demers, David Robert4,508/09/20115124.996Westport Innovations Inc. Common SharesDemers, David Robert4,508/09/20115133.785Westport Innovations Inc. Common SharesDemers, David Robert4,513/09/20115133.385Westport Innovations Inc. Common SharesDemers, David Robert4,513/09/20115124.992Westport Innovations Inc. Common SharesDemers, David Robert4,513/09/201151428.092Westport Innovations Inc. Common SharesPerformance Share UnitsDemers, David Robert4,513/09/201151414.792Westport Innovations Inc. Common SharesCommon SharesSontag, Nicholas507/09/2011107.766White Tiger Gold Ltd. White Tiger Gold Ltd. Common SharesScola, Francis414/09/2011101.1799.020.000Wild Stream Exploration Inc. Winte Tiger Gold Ltd. Common SharesSugar, Edward Aryeh414/09/2011101.1799.020.000Wild Stream Exploration Inc. Winte Tiger Gold Ltd. Common SharesDUNCAN, William Russell413/09/2011100.04895,286Winte Tiger Gold Ltd. Winstar Resources Ltd. Common SharesDUNCAN, William Russell413/09/2011 <td>-28 -1,400 -28 13,700 -13,700 13,300</td>	-28 -1,400 -28 13,700 -13,700 13,300
Westport Innovations Inc. Westport Innovations Inc. OptionsOptions Baker, Warren J.Baker, Warren J.408/09/20115125,024Westport Innovations Inc. Westport Innovations Inc. Common SharesCommon Shares Demers, David Robert4,508/09/20115124,996Westport Innovations Inc. Westport Innovations Inc. Common SharesCommon Shares Demers, David Robert4,508/09/20111027.720,085Westport Innovations Inc. Westport Innovations Inc. Westport Innovations Inc. Common SharesDemers, David Robert4,513/09/201151428,092Westport Innovations Inc. Westport Innovations Inc. Westport Innovations Inc. Westport Innovations Inc. Westport Innovations Inc. Common SharesCommon Shares Sonla, Francis507/09/2011107,766Wite Tiger Gold Ltd. Withe Tiger Gold Ltd. Common SharesCommon Shares Socia, Francis414/09/2011101.1617,000Witd Tiger Gold Ltd. Winstar Resources Ltd. Common SharesFillion, Denis413/09/2011101.65,000Widcat Exploration Inc. Winstar Resources Ltd. Common SharesFillion, Denis413/09/2011101.765,000Widcat Exploration Inc. Winstar Resources Ltd. Common SharesDUNCAN, William Russell413/09/2011101.617,000Widcat Exploration Inc. Winstar Resources Ltd. Common SharesDUNCAN, William Russell413/09/2011100.04895,286Winstar Resources Ltd. Wor	-1,400 -28 13,700 -13,700 13,300
Westport Innovations Inc. Westport Innovations Inc. Westport Innovations Inc. Common Shares Common Shares Demers, David Robert Westport Innovations Inc. Common Shares Demers, David Robert Westport Innovations Inc. Common Shares Demers, David Robert Westport Innovations Inc. Common Shares Demers, David Robert Westport Innovations Inc. Performance Share UnitsBaker, Warren J. Demers, David Robert Demers, David Robert 4, 54 308/09/20115124,996 33,385Westport Innovations Inc. Westport Innovations Inc.Common Shares Performance Share UnitsDemers, David Robert Demers, David Robert4,513/09/20115127.720.085Westport Innovations Inc. Withe Tiger Gold Ltd. Common Shares Scola, FrancisCommon Shares Scola, Francis507/09/2011107.766White Tiger Gold Ltd. Withe Tiger Gold Ltd. Common Shares Common SharesScola, Francis Scola, Francis414/09/2011101.1617.000Wite Tiger Gold Ltd. Winte Tiger Gold Ltd. Common Shares Common SharesColborne, Paul413/09/2011101.1617.000Wite Tiger Gold Ltd. Winte Tiger Gold Ltd. Common SharesColborne, Paul413/09/2011101.1615.000Wite Tiger Gold Ltd. Winstar Resources Ltd. Wonns SharesCommon Shares DUNCAN, William Russell413/09/2011100.04895,286Winstar Resources Ltd. Wonns SharesCommon Shares DUNCAN, William Russell412/09/2011103.30Winstar Resources Ltd. Wonns Common Shares <td>-28 13,700 -13,700 13,300</td>	-28 13,700 -13,700 13,300
Westport Innovations Inc. Westport Innovations Inc. Westport Innovations Inc. Common Shares Westport Innovations Inc. Common Shares Westport Innovations Inc. Westport Innovations Inc. Westport Innovations Inc. Performance Share UnitsDemers, David Robert Demers, David Robert A, 5508/09/2011 0105133,785 20,085Westport Innovations Inc. Westport Innovations Inc.Common Shares Common Shares Demers, David Robert4, 513/09/20115127.720,085Westport Innovations Inc. Westport Innovations Inc. Withe Tiger Gold Ltd. Common Shares Common Shares Common Shares Scola, Francis4, 513/09/201151414,792Westport Innovations Inc. White Tiger Gold Ltd. Common Shares Common Shares Common Shares Scola, Francis507/09/2011 4107,766White Tiger Gold Ltd. White Tiger Gold Ltd. Common Shares Common Shares Common Shares Colborne, Paul413/09/2011101.1617,000Wildcat Exploration Inc. Winter Tiger Gold Ltd. Common Shares Common Shares Common Shares Colborne, Paul413/09/2011101.167,66Wildcat Exploration Inc. Wintar Resources Ltd. Wormstar Resources Ltd. Worms SharesCommon Shares Common Shares DUNCAN, William Russell413/09/2011100.04895,286Winstar Resources Ltd. Word Energy Solutions, Inc. Common SharesCommon Shares DUNCAN, William Russell412/09/2011103.30World Energy Solutions, Inc. Xceed Mortgage Corporation Common SharesWolfe, Thad	13,700 -13,700 13,300
Westport Innovations Inc. Westport Innovations Inc. Westport Innovations Inc. Common Shares Common Shares Demers, David Robert4, 5 4, 508/09/201110 	-13,700 13,300
Westport Innovations Inc. Westport Innovations Inc. Westport Innovations Inc.Common Shares Demers, David Robert4, 5 	13,300
Westport Innovations Inc. Westport Innovations Inc.Common Shares Performance Share UnitsDemers, David Robert4, 513/09/20111027.720.085 428,092Westport Innovations Inc. Westport Innovations Inc.Performance Share UnitsDemers, David Robert4, 513/09/201151414,792Westport Innovations Inc. White Tiger Gold Ltd. Common SharesCommon Shares Scola, Francis507/09/2011107,766White Tiger Gold Ltd. White Tiger Gold Ltd. Common SharesCommon Shares Scola, Francis429/12/2010007,766White Tiger Gold Ltd. White Tiger Gold Ltd. Common SharesScola, Francis414/09/2011101.1617,000White Tiger Gold Ltd. White Tiger Gold Ltd. Common SharesCommon Shares Sugar, Edward Aryeh413/09/2011101.1617,000Wild Stream Exploration Inc. Winstar Resources Ltd. Common SharesFillion, Denis DUNCAN, William Russell413/09/2011100.04895,286Winstar Resources Ltd. Wordd Energy Solutions, Inc. Xceed Mortgage Corporation Common SharesWellard, John409/09/2011462.91115,300World Energy Solutions, Inc. Xceed Mortgage Corporation Common SharesBouganim, Jeffrey Joseph512/09/2011100.962,000Xceed Mortgage Corporation Common SharesBouganim, Jeffrey Joseph512/09/2011100.962,000Xceed Mortgage Corporation Common SharesBouganim, Jeffrey Joseph512/09/2011	,
Westport Innovations Inc.Performance Share UnitsDemers, David Robert4, 508/09/201151428,092Westport Innovations Inc.Performance Share UnitsDemers, David Robert4, 513/09/201151414,792Westport Innovations Inc.Common SharesScontag, Nicholas507/09/2011107,766White Tiger Gold Ltd.Common SharesScola, Francis414/09/2011101.1617,000White Tiger Gold Ltd.Common SharesScola, Francis414/09/2011101.179,020,000Wild Stream Exploration Inc.Common SharesColborne, Paul413/09/2011100.04895,286Winstar Resources Ltd.Common SharesDUNCAN, William Russell413/09/2011103.30World Energy Solutions, Inc.Common SharesWellard, John409/09/2011462.91115,300World Energy Solutions, Inc.Common SharesWellard, John409/09/2011462.9113,060World Energy Solutions, Inc.Common SharesBouganim, Jeffrey Joseph516/03/2010007,101Xceed Mortgage Corporation Common SharesBouganim, Jeffrey Joseph512/09/2011100.962,000Xceed Mortgage Corporation Common SharesBouganim, Jeffrey Joseph512/09/2011100.962,000Xceed Mortgage Corporation Common SharesBouganim, Jeffrey Joseph512/09/2011100.962,000 <td>10 000</td>	10 000
Westport Innovations Inc.Performance Share UnitsDemers, David Robert4, 513/09/201151414,792Westport Innovations Inc.Common SharesSontag, Nicholas507/09/2011107,766White Tiger Gold Ltd.Common SharesScola, Francis429/12/201000White Tiger Gold Ltd.Common SharesScola, Francis414/09/2011101.1617,000White Tiger Gold Ltd.Common SharesScola, Francis414/09/2011101.1799,020,000Wild Stream Exploration Inc.Common SharesSugar, Edward Aryeh413/09/2011100.04895,286Winstar Resources Ltd.Common SharesDUNCAN, William Russell412/09/2011515,000Winstar Resources Ltd.Common SharesDUNCAN, William Russell412/09/2011103.30World Energy Solutions, Inc.Common SharesWellard, John409/09/2011462.91115,300World Energy Solutions, Inc.Common SharesWolfe, Thad409/09/2011462.9117,101Xceed Mortgage Corporation Common SharesBouganim, Jeffrey Joseph512/09/2011100.962,000Xceed Mortgage Corporation Common SharesBouganim, Jeffrey Joseph512/09/2011100.962,000Xceed Mortgage Corporation Common SharesBouganim, Jeffrey Joseph512/09/2011100.962,000	-13,300
Westport Innovations Inc. White Tiger Gold Ltd. White Tiger Gold Ltd. Common Shares White Tiger Gold Ltd. Common SharesSontag, Nicholas Scola, Francis5 4 29/12/2010 407/09/2011 1010 1.16 1.79 9.020,000White Tiger Gold Ltd. White Tiger Gold Ltd. White Tiger Gold Ltd. White Tiger Gold Ltd. Common SharesCommon Shares Scola, Francis4 29/12/201010 1.16 14/09/20111.16 1.79 9.020,000Wild Stream Exploration Inc. Wild Stream Exploration Inc. Common SharesCommon Shares Colborne, Paul4 4 13/09/201110 1.179 9.6886,300Wildcat Exploration Ltd. Winstar Resources Ltd. Options World Energy Solutions, Inc. Common SharesFillion, Denis DUNCAN, William Russell DUNCAN, William Russell Libbey, Edward4 13/09/201110 1.16 1.179 9.620,000World Energy Solutions, Inc. Common SharesWellard, John4 09/09/2011003.3 3.8,500World Energy Solutions, Inc. Common SharesWolfe, Thad4 09/09/201146 2.91 115,3002.91 13,060World Energy Solutions, Inc. Common SharesBouganim, Jeffrey Joseph5 12/09/201110 0.960.96 2,000Xceed Mortgage Corporation Common SharesBouganim, Jeffrey Joseph5 12/09/201110 100.96Xceed Mortgage Corporation Common SharesBouganim, Jeffrey Joseph5 12/09/201110 100.96Xceed Mortgage Corporation Common SharesBouganim, Jeffrey Joseph5 12/09/201110 100.96 <td>-13,700</td>	-13,700
White Tiger Gold Ltd.Common Shares Common SharesScola, Francis Scola, Francis429/12/2010 400White Tiger Gold Ltd.Common SharesScola, Francis Sugar, Edward Aryeh414/09/2011 4101.1617,000Wild Stream Exploration Inc.Common SharesSugar, Edward Aryeh Colborne, Paul412/09/2011 4109.6286,300Wild Stream Exploration Inc.Common SharesFillion, Denis DUNCAN, William Russell DUNCAN, William Russell 4413/09/2011 4100.04895,286Winstar Resources Ltd. World Energy Solutions, Inc.Common SharesDUNCAN, William Russell DUNCAN, William Russell 412/09/2011 45138,500World Energy Solutions, Inc.Common SharesWellard, John409/09/2011 4462.91115,300World Energy Solutions, Inc.Common SharesWolfe, Thad409/09/2011 4462.9117,101Xceed Mortgage Corporation Common SharesBouganim, Jeffrey Joseph512/09/2011 10100.962,000Xceed Mortgage Corporation Common SharesBouganim, Jeffrey Joseph512/09/2011 10100.962,000Xceed Mortgage Corporation Common SharesBouganim, Jeffrey Joseph512/09/2011 100.962,000	-13,300
White Tiger Gold Ltd. White Tiger Gold Ltd.Common Shares Common SharesScola, Francis Sugar, Edward Aryeh Colborne, Paul414/09/2011 10101.1617,000Wild Stream Exploration Inc.Common SharesColborne, Paul412/09/2011101.1799,020,000Wild Stream Exploration Inc.Common SharesColborne, Paul412/09/2011100.04895,286Winstar Resources Ltd.Common SharesDUNCAN, William Russell412/09/2011515,000Winstar Resources Ltd.Common SharesDUNCAN, William Russell412/09/2011103.30World Energy Solutions, Inc.Common SharesWellard, John409/09/2011462.91115,300World Energy Solutions, Inc.Common SharesWolfe, Thad409/09/2011462.9117,101Xceed Mortgage Corporation Common SharesBouganim, Jeffrey Joseph512/09/2011100.962,000Xceed Mortgage Corporation Common SharesBouganim, Jeffrey Joseph512/09/2011100.962,000Xceed Mortgage Corporation Common SharesBouganim, Jeffrey Joseph512/09/2011100.962,000	-23,000
White Tiger Gold Ltd. Wild Stream Exploration Inc.Common SharesSugar, Edward Aryeh Colborne, Paul414/09/2011101.1799,020,000Wild Stream Exploration Inc.Common SharesColborne, Paul412/09/2011109.686,300Wild Stream Exploration Ltd. Winstar Resources Ltd. Winstar Resources Ltd. OptionsCommon Shares Common SharesFillion, Denis DUNCAN, William Russell DUNCAN, William Russell DUNCAN, William Russell Libbey, Edward413/09/2011100.04895,286Winstar Resources Ltd. World Energy Solutions, Inc.Common SharesDUNCAN, William Russell DUNCAN, William Russell Libbey, Edward409/09/2011103.30World Energy Solutions, Inc. Common SharesCommon SharesWellard, John409/09/2011462.91115,300World Energy Solutions, Inc. Common SharesCommon SharesWolfe, Thad409/09/2011462.9117,101Xceed Mortgage Corporation Common SharesBouganim, Jeffrey Joseph512/09/2011100.962,000Xceed Mortgage Corporation Common SharesBouganim, Jeffrey Joseph512/09/2011100.962,000Xceed Mortgage Corporation Common SharesBouganim, Jeffrey Joseph512/09/2011100.96Xceed Mortgage Corporation Common SharesBouganim, Jeffrey Joseph512/09/2011100.96Xceed Mortgage Corporation Common SharesBouganim, Jeffrey Joseph512/09/201110 <td< td=""><td></td></td<>	
Wild Stream Exploration Inc.Common SharesColborne, Paul412/09/2011109.686,300Wildcat Exploration Ltd.Common SharesFillion, Denis413/09/2011100.04895,286Winstar Resources Ltd.Common SharesDUNCAN, William Russell412/09/2011515,000Winstar Resources Ltd.Common SharesDUNCAN, William Russell412/09/2011103.30World Energy Solutions, Inc.Common SharesWellard, John409/09/2011462.91115,300World Energy Solutions, Inc.Common SharesWellard, John409/09/2011462.9113,060World Energy Solutions, Inc.Common SharesWolfe, Thad409/09/2011462.9117,101Xceed Mortgage Corporation Common SharesBouganim, Jeffrey Joseph512/09/2011100.962,000Xceed Mortgage Corporation Common SharesBouganim, Jeffrey Joseph512/09/2011100.962,000Xceed Mortgage Corporation Common SharesBouganim, Jeffrey Joseph512/09/2011100.962,000	17,000
Wildcat Exploration Ltd. Winstar Resources Ltd. Options World Energy Solutions, Inc.Common Shares Common Shares OptionsFillion, Denis DUNCAN, William Russell DUNCAN, William Russell DUNCAN, William Russell Libbey, Edward413/09/2011 1100.04895,286 5,000World Energy Solutions, Inc.Common Shares OptionsOptions Libbey, Edward412/09/2011 45133,500World Energy Solutions, Inc.Common SharesWellard, John409/09/2011462.91115,300World Energy Solutions, Inc.Common SharesWolfe, Thad409/09/2011462.9113,060World Energy Solutions, Inc.Common SharesWolfe, Thad409/09/2011462.9117,101Xceed Mortgage Corporation Common SharesBouganim, Jeffrey Joseph516/03/20100000Xceed Mortgage Corporation Common SharesBouganim, Jeffrey Joseph512/09/2011100.962,000Xceed Mortgage Corporation Common SharesBouganim, Jeffrey Joseph512/09/2011100.962,000Xceed Mortgage Corporation Common SharesBouganim, Jeffrey Joseph512/09/2011100.96Xceed Mortgage Corporation Common SharesBouganim, Jeffrey Joseph512/09/2011100.96Xceed Mortgage Corporation Common SharesBouganim, Jeffrey Joseph512/09/2011100.96Xceed Mortgage Corporation Common SharesBouganim, Jeffrey Joseph512/09/201110 <td>20,000</td>	20,000
Winstar Resources Ltd. Winstar Resources Ltd. Winstar Resources Ltd. Winstar Resources Ltd. World Energy Solutions, Inc.Common Shares OptionsDUNCAN, William Russell DUNCAN, William Russell DUNCAN, William Russell 4412/09/2011 4515,000 3.30World Energy Solutions, Inc.Common SharesWellard, John409/09/2011462.91115,300World Energy Solutions, Inc.Common SharesWellard, John409/09/2011462.9113,060World Energy Solutions, Inc.Common SharesWolfe, Thad409/09/2011462.9117,101Xceed Mortgage Corporation Common SharesBouganim, Jeffrey Joseph516/03/201000109.96Xceed Mortgage Corporation Common SharesBouganim, Jeffrey Joseph512/09/2011100.962,000Xceed Mortgage Corporation Common SharesBouganim, Jeffrey Joseph512/09/2011100.962,000Xceed Mortgage Corporation Common SharesBouganim, Jeffrey Joseph512/09/2011100.96Xceed Mortgage Corporation Common SharesBouganim, Jeffrey Joseph512/09/2011100.96Xceed Mortgage Corporation Common SharesBouganim, Jeffrey Joseph512/09/2011100.96	10,000
Winstar Resources Ltd. Winstar Resources Ltd. Winstar Resources Ltd. Winstar Resources Ltd. World Energy Solutions, Inc.Common Shares OptionsDUNCAN, William Russell DUNCAN, William Russell DUNCAN, William Russell 4412/09/2011 4515,000 3.30World Energy Solutions, Inc.Common SharesWellard, John409/09/2011462.91115,300World Energy Solutions, Inc.Common SharesWellard, John409/09/2011462.9113,060World Energy Solutions, Inc.Common SharesWolfe, Thad409/09/2011462.9117,101Xceed Mortgage Corporation Common SharesBouganim, Jeffrey Joseph516/03/201000109.96Xceed Mortgage Corporation Common SharesBouganim, Jeffrey Joseph512/09/2011100.962,000Xceed Mortgage Corporation Common SharesBouganim, Jeffrey Joseph512/09/2011100.962,000Xceed Mortgage Corporation Common SharesBouganim, Jeffrey Joseph512/09/2011100.96Xceed Mortgage Corporation Common SharesBouganim, Jeffrey Joseph512/09/2011100.96Xceed Mortgage Corporation Common SharesBouganim, Jeffrey Joseph512/09/2011100.96	50,000
Winstar Resources Ltd. Winstar Resources Ltd. World Energy Solutions, Inc.Common Shares Options Common SharesDUNCAN, William Russell DUNCAN, William Russell Libbey, Edward412/09/2011 10103.30World Energy Solutions, Inc.Common SharesWellard, John409/09/2011462.91115,300World Energy Solutions, Inc.Common SharesWellard, John409/09/2011462.9113,060World Energy Solutions, Inc.Common SharesWolfe, Thad409/09/2011462.9117,101Xceed Mortgage Corporation Common SharesBouganim, Jeffrey Joseph516/03/20100010109.96Xceed Mortgage Corporation Common SharesBouganim, Jeffrey Joseph512/09/2011100.962,000Xceed Mortgage Corporation Common SharesBouganim, Jeffrey Joseph512/09/2011100.962,000Xceed Mortgage Corporation Common SharesBouganim, Jeffrey Joseph512/09/2011100.96Xceed Mortgage Corporation Common SharesBouganim, Jeffrey Joseph512/09/2011100.96	5,000
Winstar Resources Ltd. World Energy Solutions, Inc.Options Common SharesDUNCAN, William Russell Libbey, Edward412/09/2011 09/09/201151 4638,500 2.9138,500 115,300World Energy Solutions, Inc.Common SharesWellard, John409/09/2011462.9113,060World Energy Solutions, Inc.Common SharesWolfe, Thad409/09/2011462.9117,101Xceed Mortgage Corporation Common SharesBouganim, Jeffrey Joseph516/03/201000	-5,000
World Energy Solutions, Inc.Common SharesLibbey, Edward409/09/2011462.91115,300World Energy Solutions, Inc.Common SharesWellard, John409/09/2011462.9113,060World Energy Solutions, Inc.Common SharesWolfe, Thad409/09/2011462.9117,101Xceed Mortgage Corporation Common SharesBouganim, Jeffrey Joseph516/03/201000	-5,000
World Energy Solutions, Inc. Common SharesWolfe, Thad409/09/2011462.9117,101Xceed Mortgage Corporation Common SharesBouganim, Jeffrey Joseph516/03/201000	430
Xceed Mortgage Corporation Common SharesBouganim, Jeffrey Joseph516/03/201000Xceed Mortgage Corporation Common SharesBouganim, Jeffrey Joseph512/09/2011100.96Xceed Mortgage Corporation Common SharesBouganim, Jeffrey Joseph512/09/2011100.96Xceed Mortgage Corporation Common SharesBouganim, Jeffrey Joseph512/09/2011100.96Xceed Mortgage Corporation Common SharesBouganim, Jeffrey Joseph512/09/2011100.96	1,289
Xceed Mortgage Corporation Common SharesBouganim, Jeffrey Joseph512/09/2011100.96Xceed Mortgage Corporation Common SharesBouganim, Jeffrey Joseph512/09/2011100.962,000Xceed Mortgage Corporation Common SharesBouganim, Jeffrey Joseph512/09/2011100.96	1,289
Xceed Mortgage Corporation Common SharesBouganim, Jeffrey Joseph512/09/2011100.962,000Xceed Mortgage Corporation Common SharesBouganim, Jeffrey Joseph512/09/2011100.96	
Xceed Mortgage Corporation Common Shares         Bouganim, Jeffrey Joseph         5         12/09/2011         10         0.96	3,000
	2,000
Xceed Mortgage Corporation Common Shares Bouganim, Jeffrey Joseph 5 12/09/2011 10 0.96 4,000	4,000
	2,000
Xceed Mortgage Corporation Common Shares Jones, Michael Rhoderick 5 13/09/2011 10 0.97 249,000	6,027
Xceed Mortgage Corporation Common SharesJones, Michael Rhoderick513/09/2011100.96250,000	1,000
Yaletown Capital Corp. Common Shares Kind, Douglas 3, 4, 5 09/09/2011 10 0.2 3,989,340	1,000
Yaletown Capital Corp.         Common Shares         Kind, Douglas         3, 4, 5         14/09/2011         10         0.2         3,992,340	3,000
Yangarra Resources Ltd.         Common Shares         Dyck, Jeffrey Earl         5         13/09/2011         10         0.63         22,100	18,000
Yangarra Resources Ltd. Common Shares Evaskevich, James Grant 4, 5 15/09/2011 10 0.6 2,206,347	100,000
Yangarra Resources Ltd.Common SharesGardiner, Ron515/09/2011100.6384,000	20,000
Yellow Media Inc. Preferred Shares First Yellow Media Inc./Yellow 1 01/09/2011 38 9.38 66,468 Preferred Shares, Média inc. 8,000,000 Series 2	3,134
Yellow Media Inc. Preferred Shares First Yellow Media Inc./Yellow 1 02/09/2011 38 9.53 69,602 Preferred Shares, Média inc. 8,000,000 Series 2	3,134
Yellow Media Inc. Preferred Shares First Yellow Media Inc./Yellow 1 14/09/2011 38 9.1868 0 Preferred Shares, Média inc. 8,000,000 Series 2	

### Insider Reporting

Issuer Name	Security	Insider Name	Rel'n	Transaction Date	T/O	Unit Price	Date/Month End Holdings	Acquired/ Disposed
Yellow Media Inc.	Preferred Shares Preferred Shares First Preferred Shares	Yellow Media Inc./Yellow Média inc.	1	01/09/2011	38	12.91	5,540	1,385
Yellow Media Inc.	5,000,000 Series 5 Preferred Shares Preferred Shares First Preferred Shares	Yellow Media Inc./Yellow Média inc.	1	02/09/2011	38	12.85	6,925	1,385
Yellow Media Inc.	5,000,000 Series 5 Preferred Shares Preferred Shares First Preferred Shares 5,000,000 Series 5	Yellow Media Inc./Yellow Média inc.	1	14/09/2011	38	12.741	0	-6,925
Yellow Media Inc.	Preferred Shares Preferred Shares First Preferred Shares 8,300,000 Series 3	Yellow Media Inc./Yellow Média inc.	1	01/09/2011	38	12.39	12,272	3,068
Yellow Media Inc.	Preferred Shares Preferred Shares First Preferred Shares 8,300,000 Series 3	Yellow Media Inc./Yellow Média inc.	1	02/09/2011	38	12.5	15,340	3,068
Yellow Media Inc.	Preferred Shares Preferred Shares First Preferred Shares 8,300,000 Series 3	Yellow Media Inc./Yellow Média inc.	1	14/09/2011	38	12.554	0	-15,340
Yieldplus Income Fund	Trust Units	Yieldplus Income Fund	1	12/09/2011	38	6.83	80,005,293	1,000
YM BioSciences Inc.	Common Shares	ALLAN, DAVID G. P.	4	08/09/2011	10	1.98	407,180	-5,701
YM BioSciences Inc.	Warrants	ALLAN, DAVID G. P.	4	15/12/2008	55		0	-43,936
Yukon-Nevada Gold Corp.	Common Shares	Reichert, Randy	5	14/06/2011	00	0.475	400.000	400.000
Yukon-Nevada Gold Corp.	Common Shares Common Shares	Reichert, Randy	5 5	16/09/2011 15/07/2011	10 30	0.475	100,000	100,000 47
Zargon Oil & Gas Ltd. Zargon Oil & Gas Ltd.	Common Shares	Dranchuk, Jason Brent Dranchuk, Jason Brent	5	18/07/2011	30	21.697 20.452	1,515	47
Zargon Oil & Gas Ltd.	Common Shares	Dranchuk, Jason Brent	5	18/07/2011	30	20.452	1,525	10
Zargon Oil & Gas Ltd.	Common Shares	Dranchuk, Jason Brent	5	29/07/2011	30	19.317	1,578	53
Zargon Oil & Gas Ltd.	Common Shares	Dranchuk, Jason Brent	5	15/08/2011	30	17.698	1,636	58
Zargon Oil & Gas Ltd.	Common Shares	Dranchuk, Jason Brent	5	16/08/2011	30	16.415	1,649	13
Zargon Oil & Gas Ltd.	Common Shares	Dranchuk, Jason Brent	5	31/08/2011	30	16.965	1,709	60
Zargon Oil & Gas Ltd.	Common Shares	Dranchuk, Jason Brent	5	15/07/2011	30	21.697	7,355	47
Zargon Oil & Gas Ltd.	Common Shares	Dranchuk, Jason Brent	5	18/07/2011	30	20.452	7,367	12
Zargon Oil & Gas Ltd.	Common Shares	Dranchuk, Jason Brent	5	29/07/2011	30	19.317	7,420	53
Zargon Oil & Gas Ltd. Zargon Oil & Gas Ltd.	Common Shares Common Shares	Dranchuk, Jason Brent Dranchuk, Jason Brent	5 5	15/08/2011 16/08/2011	30 30	17.698 16.415	7,478 7,493	58 15
Zargon Oil & Gas Ltd.	Common Shares	Dranchuk, Jason Brent	5	31/08/2011	30	16.965	7,553	60
Zargon Oil & Gas Ltd.	Common Shares	Hansen, Craig Henry	4, 5	15/07/2011	30	21.697	82,532	79
Zargon Oil & Gas Ltd.	Common Shares	Hansen, Craig Henry	4, 5	18/07/2011	30	20.452	82,553	21
Zargon Oil & Gas Ltd.	Common Shares	Hansen, Craig Henry	4, 5	29/07/2011	30	19.317	82,642	89
Zargon Oil & Gas Ltd.	Common Shares	Hansen, Craig Henry	4, 5	15/08/2011	30	17.698	82,739	97
Zargon Oil & Gas Ltd.	Common Shares	Hansen, Craig Henry	4, 5	16/08/2011	30	16.415	82,767	28
Zargon Oil & Gas Ltd.	Common Shares	Hansen, Craig Henry	4, 5	31/08/2011	30	16.965	82,868	101
Zargon Oil & Gas Ltd.	Common Shares	Hansen, Craig Henry	4,5	15/07/2011	30	21.697	421,141	42
Zargon Oil & Gas Ltd. Zargon Oil & Gas Ltd.	Common Shares Common Shares	Hansen, Craig Henry Hansen, Craig Henry	4, 5 4, 5	18/07/2011 29/07/2011	30 30	20.452 19.317	421,153 421,201	12 48
Zargon Oil & Gas Ltd.	Common Shares	Hansen, Craig Henry	4, 5	15/08/2011	30	17.698	421,253	40 52
Zargon Oil & Gas Ltd.	Common Shares	Hansen, Craig Henry	4, 5	16/08/2011	30	16.415	421,268	15
Zargon Oil & Gas Ltd.	Common Shares	Hansen, Craig Henry	4, 5	31/08/2011	30	16.965	421,322	54
Zargon Oil & Gas Ltd.	Common Shares	Harrison, K. James	4	14/09/2011	10	13.93	58,782	4,900
Zargon Oil & Gas Ltd.	Common Shares	Harrison, K. James	4	14/09/2011	10	14.09	59,082	300
Zargon Oil & Gas Ltd.	Common Shares	Harrison, K. James	4	14/09/2011	10	14.1	59,382	300
Zargon Oil & Gas Ltd.	Common Shares	Harrison, K. James	4	15/09/2011	10	14.5	63,882	4,500
Zargon Oil & Gas Ltd.	Common Shares	Howard, Tracy Leigh	5	15/07/2011	30	21.697	2,471	14
Zargon Oil & Gas Ltd. Zargon Oil & Gas Ltd.	Common Shares Common Shares	Howard, Tracy Leigh Howard, Tracy Leigh	5 5	18/07/2011 29/07/2011	30 30	20.452 19.317	2,475 2,491	4 16
Zargon Oil & Gas Ltd.	Common Shares	Howard, Tracy Leigh	5	15/08/2011	30 30	17.698	2,491	10
Zargon Oil & Gas Ltd.	Common Shares	Howard, Tracy Leigh	5	16/08/2011	30	16.415	2,514	6
Zargon Oil & Gas Ltd.	Common Shares	Howard, Tracy Leigh	5	31/08/2011	30	16.965	2,532	18
Zargon Oil & Gas Ltd.	Common Shares	Howard, Tracy Leigh	5	15/07/2011	30	21.697	6,091	41
Zargon Oil & Gas Ltd.	Common Shares	Howard, Tracy Leigh	5	18/07/2011	30	20.452	6,101	10
Zargon Oil & Gas Ltd.	Common Shares	Howard, Tracy Leigh	5	29/07/2011	30	19.317	6,148	47
Zargon Oil & Gas Ltd.	Common Shares	Howard, Tracy Leigh	5	15/08/2011	30	17.698	6,199	51
Zargon Oil & Gas Ltd.	Common Shares	Howard, Tracy Leigh	5	16/08/2011	30	16.415	6,213	14
Zargon Oil & Gas Ltd.	Common Shares	Howard, Tracy Leigh	5	31/08/2011	30	16.965	6,266	53 56
Zargon Oil & Gas Ltd. Zargon Oil & Gas Ltd	Common Shares	Kergan, Brian Kergan, Brian	5 5	15/07/2011	30 30	21.697	9,682 9,697	56 15
Zargon Oil & Gas Ltd. Zargon Oil & Gas Ltd.	Common Shares Common Shares	Kergan, Brian Kergan, Brian	5 5	18/07/2011 29/07/2011	30 30	20.452 19.317	9,697 9,759	15 62
Zargon Oil & Gas Ltd.	Common Shares	Kergan, Brian	5 5	15/08/2011	30 30	17.698	9,759 9,827	62 68
Largon on a Oas Llu.	John Onares	Norgan, Dhan	5	10/00/2011	50	11.050	3,021	00

### Insider Reporting

Issuer Name	Security	Insider Name	Rel'n	Transaction Date	T/O	Unit Price	Date/Month End Holdings	Acquired/ Disposed
Zargon Oil & Gas Ltd.	Common Shares	Kergan, Brian	5	16/08/2011	30	16.415	9,846	19
Zargon Oil & Gas Ltd.	Common Shares	Kergan, Brian	5	31/08/2011	30	16.965	9,917	71
Zargon Oil & Gas Ltd.	Common Shares	Kergan, Brian	5	15/07/2011	30	21.697	11,649	37
Zargon Oil & Gas Ltd.	Common Shares	Kergan, Brian	5	18/07/2011	30	20.452	11,659	10
Zargon Oil & Gas Ltd.	Common Shares	Kergan, Brian	5	29/07/2011	30	19.317	11,701	42
Zargon Oil & Gas Ltd.	Common Shares	Kergan, Brian	5	15/08/2011	30	17.698	11,746	45
Zargon Oil & Gas Ltd.	Common Shares	Kergan, Brian	5	16/08/2011	30	16.415	11,759	13
Zargon Oil & Gas Ltd.	Common Shares	Kergan, Brian	5	31/08/2011	30	16.965	11,806	47
Zargon Oil & Gas Ltd.	Common Shares	Lee, Kevin Chin Yu	5	15/07/2011	30	21.697	3,928	77
Zargon Oil & Gas Ltd.	Common Shares	Lee, Kevin Chin Yu	5	18/07/2011	30	20.452	3,954	26
Zargon Oil & Gas Ltd.	Common Shares	Lee, Kevin Chin Yu	5	29/07/2011	30	19.317	4,041	87
Zargon Oil & Gas Ltd.	Common Shares	Lee, Kevin Chin Yu	5	15/08/2011	30	17.698	4,136	95
Zargon Oil & Gas Ltd.	Common Shares	Lee, Kevin Chin Yu	5	16/08/2011	30	16.415	4,170	34
Zargon Oil & Gas Ltd.	Common Shares	Lee, Kevin Chin Yu	5	31/08/2011	30	16.965	4,269	99
Zazu Metals Corporation	Common Shares	Disbrow, Robert	3	14/09/2011	10	1.32	2,700,000	-15,000
ZENN Motor Company Inc.	Options	Clifford, Ian	3, 4, 5	12/09/2011	50	0.74	400,000	50,000
ZENN Motor Company Inc.	Options	Clifford, Ian	3, 4, 5	12/09/2011	50	0.74	440,000	40,000
ZENN Motor Company Inc.	Options	Gregg, Allan Raymond	4	12/09/2011	50		140,000	40,000
ZENN Motor Company Inc.	Options	Hammock, Roger Barry	4	12/09/2011	50		140,000	40,000
ZENN Motor Company Inc.	Options	Kofman, James Edward	4	12/09/2011	50		340,000	40,000
ZENN Motor Company Inc.	Options	Kofman, James Edward	4	12/09/2011	50		590,000	250,000
ZENN Motor Company Inc.	Options	Somers, Stewart Douglas	4	31/01/2011	50		300,000	150,000
ZENN Motor Company Inc.	Options	Somers, Stewart Douglas	4	12/09/2011	50		340,000	40,000

# **Notice of Exempt Financings**

### REPORTS OF TRADES SUBMITTED ON FORMS 45-106F1 AND 45-501F1

Transaction Date	No. of Purchasers	Issuer/Security	Total Purchase Price (\$)	No. of Securities Distributed
08/31/2009 to 12/31/2009	2	360 Degree US Realty Income Fund (LP) - Units	410,000.00	4,000.00
08/31/2009	1	Absolute Return Fund (LP) - Units	150,000.00	1,500.00
08/25/2011	1	Alpaca Resources Inc Units	12,500.00	490,000.00
08/25/2011	8	Amber Petroleum Limited - Common Shares	360,253.80	3,660,000.00
08/31/2011	66	Asante Gold Corporation - Common Shares	1,402,000.00	5,608,000.00
09/01/2011	7	Ascend Partners Fund II, Ltd Common Shares	7,863,289.00	80,406.00
09/01/2011	22	Aura Silver Resources Inc Common Shares	1,627,500.00	9,827,254.00
08/22/2011	2	Axela Inc Debentures	500,000.00	2.00
08/30/2011 to 09/01/2011	4	Barkerville Gold Mines Ltd Common Shares	230,700.00	150,000.00
08/31/2011	38	BCGold Corp Units	1,472,440.00	12,713,663.00
01/01/2010 to 12/31/2010	1	BlackRock Cayman Prime Money Market Fund Ltd. - Units	523,223,202.00	934,200,717.68
08/18/2011	6	BNP Paribas Arbitrage Issuance B.V - Certificates	250,934.01	225,000.00
08/26/2011	8	Brionor Resources Inc Units	531,780.00	7,596,858.00
08/26/2011	41	Callinex Mines Inc Flow-Through Shares	6,600,000.00	6,000,000.00
08/25/2011	30	Canadian Horizons Blended Mortgage Investment Corporation - Units	995,939.00	995,939.00
08/25/2011	22	Canadian Horizons First Mortgage Investment Corporation - Preferred Shares	424,116.00	424,116.00
07/14/2011	1	Capital One Financial Corporation - Common Shares	47,925.00	1,000.00
08/25/2011	10	CareVest Capital Blended Mortgage Investment Corp Preferred Shares	288,928.00	288,928.00
08/17/2011	113	Carmel Bay Exploration Ltd Common Shares	10,071,961.00	6,714,641.00
09/01/2011	1	Century Energy Ltd Common Shares	300,000.00	5,000,000.00
08/25/2011	1	CFI Trust - Notes	20,000,000.00	20,000,000.00
03/14/2011	1	Citigroup Funding Inc Notes	96,440.00	100.00
08/02/2011 to 08/09/2011	5	ColCan Energy Corp Units	9,000,000.60	12,857,144.00

Transaction Date	No. of Purchasers	Issuer/Security	Total Purchase Price (\$)	No. of Securities Distributed
09/01/2011	19	Creative Wealth Monthly Pay Trust - Trust Units	1,409,250.00	140,925.00
07/13/2011	14	East Asia Minerals Corporation - Common Shares	10,005,000.00	3,450,000.00
08/23/2011 to 08/25/2011	16	Embotics Corporation - Preferred Shares	905,000.00	905,000.00
09/08/2011	1	euNetworks Group Limited - Common Shares	8,825,760.00	720,000,000.00
08/12/2011	29	Gowest Gold Ltd Units	2,901,535.05	N/A
08/18/2011	12	Groundstar Resources Limited - Units	1,300,000.00	13,000,000.00
06/15/2011	12	Guardian Exploration Inc Flow-Through Units	825,000.00	8,250,000.00
08/19/2011	124	Harbour First Mortgage Fund Limited Partnership - Units	3,886,202.00	3,886.20
10/19/2005 to 09/30/2010	153	HarbourEdge Mortgage Investment Corporation - Preferred Shares	40,402,565.00	40,402,565.00
07/29/2011	1	Immy Inc. (Formerly Immersion USA, Inc.) - Common Shares	248,950.80	36.00
08/18/2011	1	Isabella Developments Inc Units	1,306,006.00	1,306,006.00
08/08/2011	1	JFL Equity Investors III, L.P Limited Partnership Interest	14,835,000.00	1.00
02/01/2011	1	Karsch Capital Ltd Common Shares	48,403,650.00	237,538.60
08/25/2011	15	Kitrinor Metals Inc Units	317,310.07	1,999,469.00
08/18/2011	1	Koffman Enterprises Limited - Units	246,944.00	246,944.00
08/26/2011	13	Lachlan Star Limited - Special Warrants	14,585,569.60	18,400,000.00
07/15/2011	42	Lakota Resources Inc Common Shares	1,727,100.00	172,710,000.00
06/08/2011	1	Living Forest One Limited Partnership - Units	30,000.00	25,000.00
06/30/2011	1	Living Forest One Limited Partnership - Units	60,000.00	50,000.00
07/11/2011	1	Living Forest One Limited Partnership - Units	30,000.00	30,000.00
08/22/2011 to 08/24/2011	8	Member-Partners Solar Energy Capital Inc Bonds	175,700.00	1,757.00
08/22/2011 to 08/26/2011	3	Member-Partners Solar Energy Limited Partnership - Units	114,000.00	114,000.00
08/29/2011	4	Merchant World Service Inc Units	425,000.00	3,450,000.00
09/12/2011	1	National Retail Properties, Inc Common Shares	72,682.12	8,000,000.00
08/22/2011 to 08/31/2011	7	Newport Balanced Fund - Limited Partnership Interest	51,815.93	531.00
09/01/2011 to 09/09/2011	1	Newport Balanced Fund - Trust Units	40,000.00	408.00
08/22/2011 to 08/31/2011	1	Newport Canadian Equity Fund - Limited Partnership Interest	7,000.00	53.00

Transaction Date	No. of Purchasers	Issuer/Security	Total Purchase Price (\$)	No. of Securities Distributed
09/01/2011 to 09/09/2011	1	Newport Canadian Equity Fund - Trust Units	25,000.00	190.00
09/01/2011 to 09/09/2011	5	Newport Fixed Income Fund - Trust Units	782,860.75	7,317.00
08/22/2011 to 08/31/2011	1	Newport Global Equity Fund - Limited Partnership Interest	15,000.00	277.00
08/22/2011 to 08/31/2011	2	Newport Real Estate LPU - Limited Partnership Interest	1,609,349.50	162,555.00
08/22/2011 to 08/31/2011	8	Newport Yield Fund - Limited Partnership Interest	163,000.00	1,319.00
09/01/2011 to 09/09/2011	3	Newport Yield Fund - Trust Units	181,000.00	1,551.00
08/04/2011 to 08/08/2011	27	Northern Freegold Resources Ltd Units	2,423,562.00	8,078,540.00
07/20/2011	52	Northern Freegold Resources Ltd Units	6,000,000.00	20,000,000.00
08/22/2011	61	Northern Patriot Oil & Gas Ltd Units	2,133,323.50	1,323,211.00
08/23/2011	8	ONCAP III (Canada) LP - Limited Liability Interest	26,000,000.00	N/A
08/02/2011	10	Pacific Alberta Income Fund - Units	935,550.00	10.00
08/19/2011	14	Petro-Reef Resources Ltd Flow-Through Shares	2,391,200.00	5,978,000.00
08/23/2011 to 08/25/2011	2	Place Trans Canadienne Commercial Limited Partnership - Notes	60,000.00	60,000.00
09/09/2011	2	Premium Brands Holdings Corporation - Common Shares	31,500,000.00	1,968,750.00
08/09/2011	1	Providence Equity Partners VII-A L.P Limited Liability Interest	13,830,414.00	1.00
08/25/2011	7	Q-Gold Resources Ltd Common Shares	726,000.00	7,350,000.00
09/13/2011	1	Radiant Energy Corporation - Debenture	50,000.00	1.00
06/29/2011	2	Rainy River Resources Ltd Common Shares	89,900.00	10,000.00
08/30/2011	5	Rainy River Resources Ltd Common Shares	864,200.00	80,000.00
08/23/2011	2	Richard Gianchetti - Units	5,000,000.00	5,000,000.00
08/22/2011	2	Rocmec Mining Inc Flow-Through Units	500,000.00	2,500,000.00
08/24/2011	24	Sharprock Resources Inc Common Shares	395,290.00	20,000,000.00
08/19/2011	2	Shear Diamonds Ltd Common Shares	981,120.00	3,504,000.00
08/15/2011	71	Skyline Apartment Real Estate Investment Trust - Units	8,535,234.40	779,930.40
08/29/2011 to 09/09/2011	33	Southeast Asia Mining Corp Common Shares	647,900.00	25,916,000.00
08/11/2011	4	Southeast Asia Mining Corp Common Shares	175,000.00	7,000,000.00

Transaction Date	No. of Purchasers	Issuer/Security	Total Purchase Price (\$)	No. of Securities Distributed
08/16/2011	22	Southern Silver Exploration Corp Common Shares	819,095.02	4,818,206.00
08/26/2011	43	Tamaka Gold Corporation - Flow-Through Shares	7,682,583.00	21,418,588.00
07/05/2011	3	Teck Resources Limited - Notes	12,466,831.58	3.00
08/30/2011	6	Texada Software Inc Common Shares	3,750,000.00	37,750,000.00
08/23/2011	4	Thompson Hotels - Units	10,000,000.00	10,000,000.00
04/27/2010 to 03/29/2011	1	Tweedy, Browne Value Fund - Common Shares	221,370.03	12,174.00
06/30/2010	1	Tweedy, Browne Worldwide High Dividend Yield Value Fund - Common Shares	21,341.55	2,610.00
08/19/2011	1	UBS AG, Jersey Branch - Notes	29,700.60	30.00
09/01/2000	1	UBS AG, Jersey Branch - Notes	814,901.00	500,000.00
08/16/2011 to 08/17/2011	3	UBS AG, London Branch - Notes	1,500,000.00	1,500.00
01/01/2010 to 12/31/2010	1	U.S. LIBOR GlobalAlpha Bond Fund Ltd Units	117,036,797.58	308,918.30
08/25/2011 to 08/26/2011	7	Vital Alert Communication Inc Preferred Shares	600,999.96	3,338,888.00
09/02/2011	5	VSS Communications Parallel Partners IV, L.P Limited Partnership Interest	662,009.00	5.00
08/05/2011	22	Walton Fletcher Mills LP - Limited Partnership Units	858,500.00	90,350.00
08/26/2011	12	Walton MD Potomac Crossing Investment Corporation - Common Shares	241,650.00	24,165.00
08/05/2011	11	Walton Silver Crossing Investment Corporation - Common Shares	287,350.00	28,735.00
08/05/2011	3	Walton Silver Crossing LP - Limited Partnership Units	330,757.04	34,286.00
08/26/2011	6	Walton Silver Crossing LP - Limited Partnership Units	495,617.81	50,291.00

## **IPOs, New Issues and Secondary Financings**

### **Issuer Name:**

Allon Therapeutics Inc. Principal Regulator - British Columbia **Type and Date:** Preliminary Short Form Prospectus dated September 14, 2011 NP 11-202 Receipt dated September 14, 2011 **Offering Price and Description:** \$ \* \* Units Price: \$ \* per Unit **Underwriter(s) or Distributor(s):** GMP SECURITIES L.P. **Promoter(s):** 

Project #1802024

### **Issuer Name:**

American Bonanza Gold Corp. Principal Regulator - British Columbia **Type and Date:** Preliminary Short Form Prospectus dated September 14, 2011 NP 11-202 Receipt dated September 14, 2011 **Offering Price and Description:** \$6,095,000.00 -11,500,000 Common Shares Price: \$0.53 per Share **Underwriter(s) or Distributor(s):** National Bank Financial Inc. **Promoter(s):** 

Project #1802245

### Issuer Name: ARMISTICE RESOURCES CORP. Principal Regulator - Ontario Type and Date: Preliminary Short Form Prospectus dated September 14, 2011 NP 11-202 Receipt dated September 14, 2011 Offering Price and Description: \$\* (Minimum Offering); \$\* (Maximum Offering) - A Minimum of \* Units and a Maximum of \* Units Price: \$ \* per Unit Underwriter(s) or Distributor(s): CANACCORD GENUITY CORP. Promoter(s):

Project #1802059

Issuer Name: Atlantic Power Corporation Principal Regulator - Ontario Type and Date: Preliminary Short Form Prospectus dated September 19, 2011 NP 11-202 Receipt dated September 20, 2011 Offering Price and Description: \$ \* - \* Common Shares Price: \$ \* per Common Share Underwriter(s) or Distributor(s): TD SECURITIES INC. MORGAN STANLEY CANADA LIMITED Promoter(s):

Project #1803386

**Issuer Name:** Avigilon Corporation Principal Regulator - British Columbia Type and Date: Preliminary Long Form Prospectus dated September 20, 2011 NP 11-202 Receipt dated September 20, 2011 **Offering Price and Description:** \$ \* - \* Common Shares Price: \$ \* per Offered Share Underwriter(s) or Distributor(s): RAYMOND JAMES LTD. BMO NESBITT BURNS INC. GMP SECURITIES L.P. Promoter(s): ALEXANDER FERNANDES WAN JUNG Project #1803816

**Issuer Name:** Castle Silver Mines Inc. Principal Regulator - British Columbia Type and Date: Preliminary Long Form Prospectus dated September 16. 2011 NP 11-202 Receipt dated September 16, 2011 **Offering Price and Description:** Minimum Offering - \$2,800,000.00 - Maximum Offering -\$3,400,000.00 - 3,000,000 Common Share Units -\$900,000.00 - 5,000,000 Common Share Units -\$1,500,000.00 - 4,750,000 Flow-Through Units \$1,900,000 - 4,750,000 Flow-Through Units \$1,900,000.00 - Price: \$0.30 per Common Share Unit and \$0.40 per Flow-Through Unit Underwriter(s) or Distributor(s): Industrial Alliance Securities Inc. Promoter(s): Gold Bullion Development Corp. Project #1803061

**Issuer Name:** 

Centric Health Corporation Principal Regulator - Ontario Type and Date: Preliminary Base Shelf Prospectus dated September 15, 2011 NP 11-202 Receipt dated September 16, 2011 **Offering Price and Description:** \$265.500.000.00: **Common Shares Debt Securities** 

Warrants to Purchase Common Shares

### Underwriter(s) or Distributor(s):

Promoter(s):

Project #1802625

### **Issuer Name:**

ECI Exploration and Mining Inc. Principal Regulator - British Columbia Type and Date: Preliminary Long Form Prospectus dated September 14, 2011 NP 11-202 Receipt dated September 15, 2011 **Offering Price and Description:** Minimum \$\* - (\* Common Shares); Maximum \$\* - (\* Common Shares) Price: \$0. per Common Share Underwriter(s) or Distributor(s): Stifel Nicolaus Canada Inc. Scotia Capital Inc. National Bank Financial Inc. Promoter(s): **Robert Harrington** Project #1802327

### Issuer Name:

Enbridge Income Fund Holdings Inc. Principal Regulator - Alberta Type and Date: Preliminary Short Form Prospectus dated September 14. 2011 NP 11-202 Receipt dated September 14, 2011 **Offering Price and Description:** \$219,506,250.00 11,707,000 SUBSCRIPTION RECEIPTS each representing the right to receive one Common Share PRICE: \$18.75 PER SUBSCRIPTION RECEIPT Underwriter(s) or Distributor(s): RBC DOMINIÓN SECURITIES INC. SCOTIA CAPITAL INC. TD SECURITIES INC. BMO NESBITT BURNS INC. CIBC WORLD MARKETS INC. HSBC SECURITIES (CANADA) INC. NATIONAL BANK FINANCIAL INC. CANACCORD GENUITY CORP. FIRSTENERGY CAPITAL CORP.

Promoter(s):

Project #1802266

### Issuer Name:

EnerVest Diversified Income Trust Principal Regulator - Alberta Type and Date: Preliminary Short Form Prospectus dated September 20, 2011 NP 11-202 Receipt dated September 20, 2011 Offering Price and Description: Warrants to Subscribe for up to \* Units at a Subscription Price of \$\* Underwriter(s) or Distributor(s):

Promoter(s):

Project #1803809

### **Issuer Name:** Flex First Plan Principal Regulator - Ontario Type and Date:

Preliminary Long Form Prospectus dated September 15, 2011 NP 11-202 Receipt dated September 19, 2011 **Offering Price and Description:** 

Underwriter(s) or Distributor(s): Knowledge First Financial Inc. Promoter(s):

Knowledge First Foundation Project #1802864

### Issuer Name:

Horizons AlphaPro Gartman ETF Horizons AlphaPro Seasonal Rotation ETF Principal Regulator - Ontario **Type and Date:** Preliminary Long Form Prospectus dated September 19, 2011 NP 11-202 Receipt dated September 19, 2011 **Offering Price and Description:** Advisor Class Units **Underwriter(s) or Distributor(s):** 

### Promoter(s):

ALPHAPRO MANAGEMENT INC. Project #1803333

### Issuer Name:

Major Drilling Group International Inc. Principal Regulator - New Brunswick Type and Date: Preliminary Short Form Prospectus dated September 14, 2011 NP 11-202 Receipt dated September 14, 2011 **Offering Price and Description:** \$70,210,000.00 - 5,900,000 Subscription Receipts, each representing the right to receive one Common Share Price: \$11.90 per Subscription Receipt Underwriter(s) or Distributor(s): TD SECURITIÉS INC. SCOTIA CAPITAL INC. CIBC WORLD MARKETS INC. **RBC DOMINION SECURITIES INC. BEACON SECURITIES LIMITED** JENNINGS CAPITAL INC. SALMAN PARTNERS INC. Promoter(s):

### Project #1801948

### Issuer Name:

New Age (African Global Energy) Limited Principal Regulator - Alberta Type and Date: Preliminary Long Form Prospectus dated September 15, 2011 NP 11-202 Receipt dated September 16, 2011 **Offering Price and Description:** \$ \* - \* Ordinary Shares Price: \$ \* per Ordinary Share Underwriter(s) or Distributor(s): BMO NESBITT BURNS INC. MACQUARIE CAPITAL MARKETS CANADA LTD. CANACCORD GENUITY CORP. SCOTIA CAPITAL INC. Promoter(s): Stephen Lowden Project #1802740

**Issuer Name:** Silk Road Energy Inc. Principal Regulator - Alberta Type and Date: Preliminary CPC Prospectus dated September 16, 2011 NP 11-202 Receipt dated September 20, 2011 **Offering Price and Description:** \$1,000,000.00 to \$2,000,000.00 10,000,000 to 20,000,000 Common Shares Price: \$0.10 per Common Share Underwriter(s) or Distributor(s): Mackie Research Capital Corporation Promoter(s): Zulfikar Rashid Project #1803650

### **Issuer Name:**

Superior Plus Corp. Principal Regulator - Alberta Type and Date: Preliminary Short Form Prospectus dated September 19, 2011 NP 11-202 Receipt dated September 20, 2011 **Offering Price and Description:** \$75,000,000.00 7.50% Unsecured Convertible Subordinated Debentures Underwriter(s) or Distributor(s): CIBC WORLD MARKETS INC. BMO NESBITT BURNS INC. NATIONAL BANK FINANCIAL INC. SCOTIA CAPITAL INC. TD SECURITIES INC. CORMARK SECURITIES INC. Promoter(s):

Project #1803385

### Issuer Name: Transeuro Energy Corp. Principal Regulator - British Columbia Type and Date: Preliminary Short Form Prospectus dated September 16, 2011 NP 11-202 Receipt dated September 19, 2011 Offering Price and Description: 15,000,198 -OFFERING OF UP TO 91,702,265 RIGHTS TO SUBSCRIBE FOR UP TO 166,668,866 COMMON SHARES AT A SUBSCRIPTION PRICE OF \$0.09 PER COMMON SHARE Underwriter(s) or Distributor(s):

Promoter(s):

Project #1803074

**Issuer Name: Trevali Mining Corporation** Principal Regulator - British Columbia Type and Date: Preliminary Short Form Prospectus dated September 20. 2011 NP 11-202 Receipt dated September 20, 2011 **Offering Price and Description:** \$40,000,000.00 -\* % Convertible Senior Unsecured Debentures Due •, 2016 Price: \$1,000.00 per Debenture Underwriter(s) or Distributor(s): Raymond James Ltd. Promoter(s): Mark Cruise Project #1803837

### **Issuer Name:**

ZADAR VENTURES LTD. Principal Regulator - British Columbia Type and Date: Preliminary Long Form Prospectus dated September 14, 2011 NP 11-202 Receipt dated September 20, 2011 **Offering Price and Description:** \$550,000.00 - 2,200,000 COMMON SHARES (THE "OFFERED SHARES") AT A PRICE OF \$0.25 PER SHARE Underwriter(s) or Distributor(s): WOLVERTON SECURITIES LTD. Promoter(s): MARK TOMMASI PETER WILSON JOHN ROOZENDAAL Project #1803435

### Issuer Name:

Aumento Capital II Corporation Principal Regulator - Ontario **Type and Date:** Final CPC Prospectus dated September 15, 2011 NP 11-202 Receipt dated September 16, 2011 **Offering Price and Description:** Minimum of \$400,000.00 - 2,000,000 Common Shares Maximum of \$600,000.00 - 3,000,000 Common Shares Price: \$0.20 per Common Share **Underwriter(s) or Distributor(s):** Canaccord Genuity Corp. **Promoter(s):** David Danziger **Project #**1787818 Issuer Name: Aumento Capital III Corporation Principal Regulator - Ontario Type and Date: Final CPC Prospectus dated September 15, 2011 NP 11-202 Receipt dated September 16, 2011 Offering Price and Description: Minimum of \$400,000.00 - 2,000,000 Common Shares; Maximum of \$600,000.00 - 3,000,000 Common Shares; Price: \$0.20 per Common Share Underwriter(s) or Distributor(s): Canaccord Genuity Corp. Promoter(s): David Danziger Project #1787827

### **Issuer Name:**

Banro Corporation **Type and Date:** Final Base Shelf Prospectus dated September 15, 2011 Receipted on September 16, 2011 Offering Price and Description:

### Offering Price and Description:

U.S.\$9,467,200.60 - 4,303,273 Common Shares Issuable on Exercise of Outstanding Warrants Per Warrant Share U.S.\$ 2.20

Underwriter(s) or Distributor(s):

### Promoter(s):

Project #1800433

### **Issuer Name:**

Crescent Point Energy Corp. Principal Regulator - Alberta Type and Date: Final Short Form Prospectus dated September 14, 2011 NP 11-202 Receipt dated September 14, 2011 Offering Price and Description: \$375,187,500.00 - 8,625,000 Common Shares \$43.50 per Common Share Underwriter(s) or Distributor(s): BMO NESBITT BURNS INC. CIBC WORLD MARKETS INC. SCOTIA CAPITAL INC. **RBC DOMINION SECURITIES INC.** FIRSTENERGY CAPITAL CORP. TD SECURITIES INC. NATIONAL BANK FINANCIAL INC. GMP SECURITIES L.P. MACQUARIE CAPITAL MARKETS CANADA LTD. PETERS & CO. LIMITED Promoter(s):

Project #1800032

Issuer Name: Dynamic Alternative Yield Fund Principal Regulator - Ontario **Type and Date:** Final Simplified Prospectus dated September 15, 2011 NP 11-202 Receipt dated September 19, 2011 **Offering Price and Description:** Series A, F, FH, H, IP, O and OP Units **Underwriter(s) or Distributor(s):** Goodman & Company, Investment Counsel Ltd. **Promoter(s):** Goodman & Company, Investment Counsel Ltd. **Project #**1778060

### **Issuer Name:**

Series A, Series B and Series F Securities (unless otherwise indicated) of: Fidelity Canadian Large Cap Class (also Series T5, Series T8, Series S5 and Series S8 Shares) (Classes of Fidelity Capital Structure Corp.) Fidelity Monthly Income Class (formerly Fidelity Equity and Income Class) (also Series T5, Series T8, Series S5, Series S8, Series F5 and Series F8 Shares) (Classes of Fidelity Capital Structure Corp.) Fidelity Canadian Bond Capital Yield Fund (also Series O, Series T5, Series S5 and Series F5 Units) Fidelity American High Yield Capital Yield Fund (also Series O, Series T5, Series S5 and Series F5 Units) Principal Regulator - Ontario Type and Date: Final Simplified Prospectuses dated September 19, 2011 NP 11-202 Receipt dated September 20, 2011 **Offering Price and Description:** Series A, Series B, Series F, Series O, Series F5, Series S5, Series T5, Series F8, Series T8 and Series S8 Securities @ Net Asset Value Underwriter(s) or Distributor(s): Fidelity Investments Canada ULC

Promoter(s): Fidelity Investments Canada ULC Project #1780845

### Issuer Name:

Forte Resources Inc. Principal Regulator - British Columbia **Type and Date:** Final CPC Prospectus dated September 14, 2011 NP 11-202 Receipt dated September 15, 2011 **Offering Price and Description:** \$200,000.00 - 2,000,000 Common Shares (the "Common Shares") at \$0.10 per Common Share **Underwriter(s) or Distributor(s):** Haywood Securities Inc. **Promoter(s):** Gunther Roehlig **Project #**1761664

### Issuer Name:

Franco-Nevada Corporation Principal Regulator - Ontario **Type and Date:** Final Base Shelf Prospectus dated September 15, 2011 NP 11-202 Receipt dated September 15, 2011 **Offering Price and Description:** C\$1,000,000,000.00: Common Shares Preferred Shares Debt Securities Warrants Subscription Receipts **Underwriter(s) or Distributor(s):** 

### Promoter(s):

Project #1800077

### **Issuer Name:**

Just Energy Group Inc. Principal Regulator - Ontario Type and Date: Final Short Form Prospectus dated September 15, 2011 NP 11-202 Receipt dated September 16, 2011 **Offering Price and Description:** \$100,000,000.00 -5.75% Convertible Unsecured Subordinated Debentures Price: \$1,000 per Debenture Underwriter(s) or Distributor(s): CIBC WORLD MARKETS INC. NATIONAL BANK FINANCIAL INC. **RBC DOMINION SECURITIES INC.** SCOTIA CAPITAL INC. TD SECURITIES INC. HAYWOOD SECURITIES INC. JACOB SECURITIES INC. Promoter(s):

### Project #1800015

### **Issuer Name:**

Mutual Fund Series Units of Norrep Fund and Mutual Fund Series, Series F and Series I Shares of: Norrep II Class Norrep All Cap Quant Class Norrep US Class Norrep Global Class Norrep Resource Class Norrep High Yield Class and Norrep Global Income Growth Class Each of Norrep Opportunities Corp. and Respecting Mutual Fund Series, Series F, Series I and Series O Shares of: Norrep Entrepreneurs Class of Norrep Opportunities Corp. and Respecting Mutual Fund Series, Series F, Series I and Series B Shares of: Norrep Income Growth Class of Norrep Opportunities Corp. Principal Regulator - Alberta Type and Date: Amended and Restated Simplified Prospectuses of the above Issuers dated September 15, 2011 (the amended prospectus), amending and restating the Simplified Prospectuses dated June 13, 2011, amending and restating the Simplified Prospectuses dated May 3, 2011

NP 11-202 Receipt dated September 16, 2011

### **Offering Price and Description:**

Mutual Fund Series Units, Mutual Fund Series, Series F, I, O and B Shares

Underwriter(s) or Distributor(s):

### Promoter(s):

Norrep Inc. Project #1714910; 1788073

**Issuer Name:** Pinecrest Energy Inc. Principal Regulator - Alberta Type and Date: Final Short Form Prospectus dated August 16, 2011 NP 11-202 Receipt dated September 16, 2011 Offering Price and Description: \$60.000.000.00 - 25.000.000 Common Shares Price: \$2.40 per Common Share Underwriter(s) or Distributor(s): Canaccord Genuity Corp. Cormark Securities Inc. GMP Securities L.P. Peters & Co. Limited Paradigm Capital Inc. Scotia Capital Inc. Promoter(s):

Project #1782661

**Issuer Name:** Russell Focused US Equity Pool (Series A, B, E, F and O units) Russell Focused US Equity Class (Series B, E and F shares) Principal Regulator - Ontario Type and Date: Final Simplified Prospectuses dated September 12, 2011 NP 11-202 Receipt dated September 14, 2011 Offering Price and Description: Series A, B, E, F and O units Underwriter(s) or Distributor(s): Russell Investments Canada Limited Promoter(s): Russell Investments Canada Limited Project #1786250

### **Issuer Name:**

Taggart Capital Corp. Type and Date: Final CPC Prospectus dated September 14, 2011 Receipted on September 15, 2011 **Offering Price and Description:** Minimum of \$400,000.00 - 2,000,000 Common Shares; Maximum of \$600,000.00 - 3,000,000 Common Shares Price: \$0.20 per Common Share Underwriter(s) or Distributor(s): Canaccord Genuity Corp. Promoter(s): John FitzGerald Project #1744679

# Registrations

### 12.1.1 Registrants

Туре	Company	Category of Registration	Effective Date
New Registration	Macquarie Infrastructure And Real Assets (Sales) Canada Ltd.	Exempt Market Dealer	September 14, 2011
New Registration	Ascendant Securities Inc.	Investment Dealer	September 15, 2011
Change in Registration Category	Henley Capital Corporation	From: Exempt Market Dealer To: Exempt Market Dealer and Portfolio Manager	September 16, 2011
Change of Name	From: Saguenay Capital, LLC To: Saguenay Strathmore Capital, LLC	Exempt Market Dealer Portfolio Manager	September 16, 2011
New Registration	Sophos Capital Corp.	Exempt Market Dealer	September 16, 2011
New Registration	Return on Innovation Management Ltd.	Investment Fund Manager	September 19, 2011
New Registration	Vanguard Investments Canada Inc.	Portfolio Manager, Investment Fund Manager and Commodity Trading Manager	September 20, 2011

## **SROs, Marketplaces and Clearing Agencies**

### 13.2 Marketplaces

13.2.1 Alpha ATS LP – Notice of Proposed Changes and Request for Feedback – New DAO Order Designations, Elimination of All or None Order, and Changes to Mixed Lot Order Handling

### ALPHA ATS LP

### NOTICE OF PROPOSED CHANGES AND REQUEST FOR FEEDBACK

### NEW DAO ORDER DESIGNATIONS, ELIMINATION OF ALL OR NONE ORDER, AND CHANGES TO MIXED LOT ORDER HANDLING

Alpha ATS LP has announced its plans to implement the three changes described below in Q4 2011. It is publishing this Notice of Proposed Changes in accordance with the requirements set out in OSC Staff Notice 21-703 - *Transparency of the Operations of Stock Exchanges and Alternative Trading Systems*. Pursuant to OSC Staff Notice 21-703, market participants are invited to provide the Commission with feedback on the proposed changes.

Feedback on the proposed changes should be in writing and submitted by October 24, 2011 to:

Market Regulation Branch Ontario Securities Commission Suite 1903, Box 55 20 Queen Street West Toronto, ON M5H 3S8 Fax (416) 595-8940 Email: <u>marketregulation@osc.gov.on.ca</u>

And to:

Randee Pavalow Head of Operations and Legal Alpha ATS LP 70 York Street, suite 1501 Toronto, ON M5J 1S9 Email: <u>randee.pavalow@alphatradingsystems.ca</u>

Feedback received will be made public on the OSC website. Upon completion of the review by OSC staff, and in the absence of any regulatory concerns, notice will be published to confirm the completion of Commission staff's review and to outline the intended implementation date of the changes.

### ALPHA ATS LP NOTICE OF PROPOSED CHANGES

Alpha ATS LP has announced its plans to implement the three changes described below in Q4 2011. It is publishing this Notice of Proposed Changes in accordance with the requirements set out in OSC Staff Notice 21-703.

Any questions regarding these changes should be addressed to Randee Pavalow, Head of Operations and Legal, Alpha ATS LP: <u>randee.pavalow@alpha-group.ca</u>, T: 647-259-0420

1. Alpha plans to introduce two new designations to provide price protection for DAO orders. The "Protect Cancel" order and "Protect Reprice" order.

### Description of Proposed Changes and Reasons for Changes

Alpha plans on introducing two new order designations. When the Protect Cancel DAO designation is placed on an order, once that order is sent to Alpha it will execute, to the extent possible, at the NBBO before cancelling any residual volume that would cause a trade at a worse price than available on another marketplace, or unintentionally lock/cross the market.

Secondly, when the Protect Re-price DAO order designation is placed on an order, once that order is sent to Alpha it will execute, to the extent possible, at the NBBO before adjusting the price of any residual volume that would cause a trade at a worse price than available on another marketplace or unintentionally lock/cross the market. Orders will be re-priced to one tick from the opposite of the NBBO (NBO-1 for buy orders and NBB+1 for sell orders).

### Expected Impact of the changes

These will be new order designation available to all subscribers. These new order designations are intended to reduce instances of unintentional locked or crossed markets and trades at worse prices than available on other marketplaces.

### **Consultations**

Alpha received requests for these new order designations from its Subscribers.

### Current implementation of changes in the Canadian marketplace and any alternatives considered

Similar designations are currently available in the Canadian capital markets. Note: Alpha DAO designations "Protect Reprice" and "Protect Cancel" correspond to TMX "OPR reprice" and "OPR cancel" respectively.

2. Elimination of All or Non Orders on Alpha

### Description of Proposed Changes and Reasons for Changes

To address regulatory questions raised regarding non-protected order types on Alpha, AON orders will no longer be accepted by Alpha.

#### Expected Impact of the changes

Alpha subscribers that send AON orders have been contacted regarding the removal of support for AON orders.

#### **Consultations**

Due to the regulatory questions surrounding AON orders, subscribers have expressed very little demand for this order type. In the U.S, AON orders are not subject to order protection. A different regulatory requirement in Canada makes the use of AON orders impractical.

### Current implementation of changes in the Canadian marketplace and any alternatives considered

AON orders are not supported by TMX, Pure, or Omega.

### 3. Securities with no odd lot dealer – mixed lot handling

### Description of Proposed Changes and Reasons for Changes

Alpha will now accept mixed lot orders and execute the board lot quantity, to the extent possible, then cancel any remainder back to client with message: "No odd lot trader defined for instrument. Only round lot can be booked".

Currently, Alpha rejects mixed lot orders where there is no odd lot dealer for that security, creating an opportunity for a trade at a worse price on another marketplace where Alpha has the best price.

#### Expected Impact of the changes

This change will improve the handling of mixed lot orders where a security has no odd lot dealer (e.g. debentures). Subscribers will manage any cancelled portion of a mixed lot order (similar to the handling of FOK orders).

### **Consultations**

Rejecting the round lot portion of a mixed lot order can potentially create an opportunity for a trade at a worse price on another marketplace where Alpha has the best price. Alpha received requests from its Subscribers to make this change.

### Current implementation of changes in the Canadian marketplace and any alternatives considered

These proposed changes will make the handling of mixed lot orders similar to other marketplaces in the Canadian capital markets.

### 13.3 Clearing Agencies

13.3.1 FundSERV Inc. – Notice of Commission Order – Application for Variation and Restatement of FundSERV's Interim Order

### FUNDSERV INC. (FUNDSERV)

### APPLICATION FOR VARIATION AND RESTATEMENT OF FUNDSERV'S INTERIM ORDER

### NOTICE OF COMMISSION ORDER

On August 30, 2011, the Commission issued an order under section 144 of the *Securities Act* (Ontario) (Act) varying and restating the interim order exempting FundSERV from the requirement in subsection 21.2(0.1) of the Act to be recognized as a clearing agency (Order). The Order extends FundSERV's interim exemption. FundSERV is exempted from the requirement until the earlier of (i) May 1, 2012, and (ii) the effective date of the Subsequent Order (as defined in the Order).

A copy of the Order is published in Chapter 2 of this Bulletin.

## **Other Information**

### 25.1 Approvals

### 25.1.1 Leon Frazer & Associates Inc. – s. 213(3)(b) of the LTCA

### Headnote

Clause 213(3)(b) of the Loan and Trust Corporations Act – application by manager, with no prior track record acting as trustee, for approval to act as trustee of pooled funds and future pooled funds to be managed by the applicant and offered pursuant to a prospectus exemption.

### **Statutes Cited**

Loan and Trust Corporations Act, R.S.O. 1990, c. L.25, as am., s. 213(3)(b).

September 13, 2011

Fasken Martineau DuMoulin LLP Stock Exchange Tower Suite 3700, P.O. Box 242 800 Place Victoria Montreal, PQ H4Z 1E9

Attention: Pierre-Yves Chatillon

Dear Sirs/Medames:

### Re: Leon Frazer & Associates Inc. (the "Applicant")

# Application pursuant to clause 213(3)(b) of the Loan and Trust Corporations Act (Ontario) for approval to act as trustee

#### Application No. 2011/0378

Further to your application dated May 11, 2011 (the "Application") filed on behalf of the Applicant, and based on the facts set out in the Application and the representation by the Applicant that the assets of Leon Frazer Small Cap Pooled Fund and Leon Frazer Dividend Income Pooled Fund and any other future mutual fund trusts that the Applicant may establish and manage from time to time will be held in the custody of a trust company incorporated and licensed or registered under the laws of Canada or a jurisdiction, or a bank listed in Schedule I, II or III of the *Bank Act* (Canada), or an affiliate of such bank or trust company, the Ontario Securities Commission (the "Commission") makes the following order.

Pursuant to the authority conferred on the Commission in clause 213(3)(b) of the *Loan and Trust Corporations Act* (Ontario), the Commission approves the proposal that the Applicant act as trustee of Leon Frazer Small Cap Pooled Fund and Leon Frazer Dividend Income Pooled Fund and any other future mutual fund trusts which may be established and managed by the Applicant from time to time, the securities of which will be offered pursuant to prospectus exemptions.

Yours truly,

"James D. Carnwath"

"Wes M. Scott"

# Index

7722656 Canada Inc. Notice from the Office of the Secretary
Alpha ATS LP – Notice of Proposed Changes and Request for Feedback – New DAO Order Designations, Elimination of All or None Order, and Changes to Mixed Lot Order Handling Marketplaces
Anguilla LP Notice from the Office of the Secretary
Ascendant Securities Inc. New Registration12.1.1
Barka Co. Limited Notice from the Office of the Secretary
Beck, Peter Notice from the Office of the Secretary
Bellair Ventures Inc. Decision9776
Biremis, Corp. Notice from the Office of the Secretary
Blumenfeld, Howard Notice from the Office of the Secretary
<b>Boily, Bernard</b> Notice from the Office of the Secretary
Bridgewater Systems Corporation Decision – s. 1(10)
Canadian Derivatives Clearing Corporation Notice from the Office of the Secretary
Canpro Income Fund I, LP Notice from the Office of the Secretary
Caribbean Utilities Company, Ltd. Decision
Cassidy, Dianna Notice from the Office of the Secretary

Catone, Ron Notice from the Office of the Secretary Order – s. 127	
Chan, Allen Notice from the Office of the Secretary Order – s. 144	
Christodoulidis, Alexandros	
Notice of Correction Order – s. 127	
CIBC Asset Management Inc.	
Decision	9792
Decision	
Colonna, John	
Notice from the Office of the Secretary	9755
Doulis, Alexander Christ Notice of Correction	0751
Order – s. 127	
	5000
Doulis, Alexander Christos	
Notice of Correction	
Order – s. 127	9830
Dynamic Global Energy Class Decision	9801
Dynamic Strategic Energy Class Decision	9801
Ekonomidis, Konstantinos Notice from the Office of the Secretary	9760
Fidelity Investments Canada ULC Decision	9769
Fortis Inc. Decision	9799
FortisAlberta Inc. Decision9799	
FortisBC Energy Inc., Decision	9799
FortisBC Holdings Inc. Decision	9799
FortisBC Inc. Decision	9799
FundSERV Inc. Order – s. 144 Clearing Agencies	

Gauthier, Normand         14.7           Notice from the Office of the Secretary         14.7           Order – s. 127         22.6           Gentree Asset Management Inc.         Notice from the Office of the Secretary         9758           Order – s. 127         9812         9812           Goodman & Company, Investment Counsel Ltd.         Decision         9801           Grossman, Allen         Notice from the Office of the Secretary         9759           Order – s. 127         9821         GrowthWorks Canadian Fund Ltd.         Decision           Decision         9763         GrowthWorks Ltd.         Decision         9763           GrowthWorks Ltd.         Decision         9763         GrowthWorks Ltd.         Decision           Decision         9763         9810         Hung, Alfred C.T.         Notice from the Office of the Secretary         9755           Order – s. 144         9810         Hug. Alfred C.T.         Notice from the Office of the Secretary         9759           Notice from the Office of the Secretary         9759         0rder – s. 127         9821           Ianno, Anthony         Notice from the Office of the Secretary         9753           Notice from the Office of the Secretary         9753         9805           Order – s. 127 <t< th=""><th>Garner, Ron Notice from the Office of the Secretary</th></t<>	Garner, Ron Notice from the Office of the Secretary
Notice from the Office of the Secretary         9758           Order – s. 127         9812           Goodman & Company, Investment Counsel Ltd.         9801           Decision         9801           Grossman, Allen         9759           Notice from the Office of the Secretary         9759           Order – s. 127         9821           GrowthWorks Canadian Fund Ltd.         9763           Decision         9763           Henley Capital Corporation         9763           Change in Registration Category         12.1.1           Ho, George         9755           Notice from the Office of the Secretary         9755           Order – s. 144         9810           Hung, Alfred C.T.         9810           Notice from the Office of the Secretary         9759           Order – s. 144         9810           Hyacinthe, Marianne         9759           Notice from the Office of the Secretary         9759           Order – s. 127         9821           Ianno, Anthony         9753           Notice from the Office of the Secretary         9754           Order         9807           OSC Reasons         9833           Ip, Albert         9810	Notice from the Office of the Secretary
Decision         9801           Grossman, Allen         9759           Notice from the Office of the Secretary         9759           Order – s. 127         9821           GrowthWorks Canadian Fund Ltd.         9763           Decision         9763           GrowthWorks Ltd.         9763           Decision         9763           Henley Capital Corporation         12.1.1           Ho, George         9755           Notice from the Office of the Secretary         9755           Order – s. 144         9810           Hung, Alfred C.T.         Notice from the Office of the Secretary           Notice from the Office of the Secretary         9755           Order – s. 144         9810           Hyacinthe, Marianne         9759           Notice from the Office of the Secretary         9753           Notice from the Office of the Secretary         9753           Notice from the Office of the Secretary         9754           Order         9807           OSC Reasons         9833           Ip, Albert         Notice from the Office of the Secretary         9755           Notice from the Office of the Secretary         9755           Order         s. 144         9810 <tr< td=""><td>Notice from the Office of the Secretary</td></tr<>	Notice from the Office of the Secretary
Notice from the Office of the Secretary         9759           Order – s. 127         9821           GrowthWorks Canadian Fund Ltd.         9763           Decision         9763           GrowthWorks Ltd.         9763           Decision         9763           Henley Capital Corporation         12.1.1           Ho, George         Notice from the Office of the Secretary         9755           Order – s. 144         9810           Hung, Alfred C.T.         Notice from the Office of the Secretary         9755           Order – s. 144         9810           Hyacinthe, Marianne         9759           Notice from the Office of the Secretary         9753           Notice from the Office of the Secretary         9753           Notice from the Office of the Secretary         9754           Order         9805         9807           OSC Reasons         9833         9833           Ip, Albert         Notice from the Office of the Secretary         9755           Notice from the Office of the Secretary         9755           Urder – s. 144         9810         8810           Khan, Shafi         Notice from the Office of the Secretary         9755           Urder – s. 127         9821         9810	
Decision         9763           GrowthWorks Ltd.         9763           Decision         9763           Henley Capital Corporation         12.1.1           Ho, George         Notice from the Office of the Secretary         9755           Order – s. 144         9810           Hung, Alfred C.T.         Notice from the Office of the Secretary         9755           Order – s. 144         9810           Hyacinthe, Marianne         9759           Notice from the Office of the Secretary         9759           Order – s. 127         9821           Ianno, Anthony         Notice from the Office of the Secretary         9753           Notice from the Office of the Secretary         9754           Order         9805         9805           Order         9807         9807           OSC Reasons         9833         19, Albert           Notice from the Office of the Secretary         9755           Order – s. 144         9810           Khan, Shafi         9810           Khan, Shafi         9759           Notice from the Office of the Secretary         9755           Lanys, Steven         9759           Notice from the Office of the Secretary         9759	Notice from the Office of the Secretary
Decision	
Change in Registration Category12.1.1Ho, George Notice from the Office of the Secretary9755 0rder - s. 144Hung, Alfred C.T. Notice from the Office of the Secretary9755 	
Notice from the Office of the Secretary         9755           Order – s. 144         9810           Hung, Alfred C.T.         Notice from the Office of the Secretary         9755           Order – s. 144         9810           Hyacinthe, Marianne         Notice from the Office of the Secretary         9759           Order – s. 127         9821           Ianno, Anthony         Notice from the Office of the Secretary         9753           Notice from the Office of the Secretary         9754           Order         9805         9807           OSC Reasons         9833         9833           Ip, Albert         Notice from the Office of the Secretary         9755           Notice from the Office of the Secretary         9755         9810           Khan, Shafi         Notice from the Office of the Secretary         9755           Notice from the Office of the Secretary         9755         9810           Khan, Shafi         Notice from the Office of the Secretary         9759           Order – s. 127         9821         9821           Leon Frazer & Associates Inc.         Approval – s. 213(3)(b) of the LTCA         9945           Levack, Robert         9945	
Notice from the Office of the Secretary9755Order - s. 1449810Hyacinthe, Marianne9759Notice from the Office of the Secretary9759Order - s. 1279821Ianno, Anthony9807Notice from the Office of the Secretary9753Notice from the Office of the Secretary9754Order9805Order9807OSC Reasons9833Ip, Albert9810Notice from the Office of the Secretary9755Order - s. 1449810Khan, Shafi9810Notice from the Office of the Secretary9755Lanys, Steven9755Notice from the Office of the Secretary9759Order - s. 1279821Leon Frazer & Associates Inc.9945Levack, Robert9945	Notice from the Office of the Secretary
Notice from the Office of the Secretary         9759           Order – s. 127         9821           lanno, Anthony         9821           Notice from the Office of the Secretary         9753           Notice from the Office of the Secretary         9754           Order         9805           Order         9805           Order         9807           OSC Reasons         9833           Ip, Albert         9810           Notice from the Office of the Secretary         9755           Order – s. 144         9810           Khan, Shafi         9755           Notice from the Office of the Secretary         9755           Lanys, Steven         9759           Notice from the Office of the Secretary         9759           Order – s. 127         9821           Leon Frazer & Associates Inc.         9945           Approval – s. 213(3)(b) of the LTCA         9945	Notice from the Office of the Secretary
Notice from the Office of the Secretary         9753           Notice from the Office of the Secretary         9754           Order         9805           Order         9807           OSC Reasons         9833 <b>Ip, Albert</b> 9805           Notice from the Office of the Secretary         9755           Order – s. 144         9810 <b>Khan, Shafi</b> 9755           Notice from the Office of the Secretary         9755 <b>Lanys, Steven</b> 9759           Notice from the Office of the Secretary         9759           Order – s. 127         9821 <b>Leon Frazer &amp; Associates Inc.</b> 9945           Approval – s. 213(3)(b) of the LTCA         9945	Notice from the Office of the Secretary
Notice from the Office of the Secretary       9755         Order – s. 144       9810         Khan, Shafi       9810         Notice from the Office of the Secretary       9755         Lanys, Steven       9759         Notice from the Office of the Secretary       9759         Order – s. 127       9821         Leon Frazer & Associates Inc.       9945         Approval – s. 213(3)(b) of the LTCA       9945	Notice from the Office of the Secretary9753Notice from the Office of the Secretary9754Order9805Order9807
Notice from the Office of the Secretary	Notice from the Office of the Secretary
Notice from the Office of the Secretary	
Approval – s. 213(3)(b) of the LTCA	Notice from the Office of the Secretary

Liberty Consulting Ltd. Notice of Correction
Macquarie Infrastructure And Real Assets (Sales) Canada Ltd. New Registration
Maitland Capital Ltd. Notice from the Office of the Secretary
Manzo, SaverioNews ReleaseNotice from the Office of the Secretary9752Notice from the Office of the Secretary9754Order9805Order9807OSC Reasons9833
Mckenzie, Roger Notice from the Office of the Secretary
Mezinski, Tom Notice from the Office of the Secretary
Newfoundland Power Inc. Decision
Opal Stone Financial Services S.A. Notice from the Office of the Secretary
OSC Staff Notice 33-736 – 2011 Annual Summary Report for Dealers, Advisers and Investment Fund Managers Notice
Outlook Resources Inc. Order – s. 144
Overton, lan         9754           Notice from the Office of the Secretary         9754           Order – ss. 127(1), 127.1         9808           OSC Reasons         9839           Petroflow Energy Ltd.         9827
R.E.A.L. Group Fund III (Canada) LP Notice from the Office of the Secretary
RBC Global Asset Management Inc. Decision
Return on Innovation Management Ltd.         New Registration         Richvale Resource Corporation         Notice from the Office of the Secretary         9755

Rouse, William Notice from the Office of the Secretary
Royal Canadian Mint Decision9765
Saguenay Capital, LLC Change of Name12.1.1
Schiavone, Pasquale Notice from the Office of the Secretary9755
Sextant Capital GP Inc. Notice from the Office of the Secretary9760
Sextant Capital Management Inc. Notice from the Office of the Secretary
Sino-Forest Corporation Notice from the Office of the Secretary
Snow, Jason Notice from the Office of the Secretary
Sophos Capital Corp. New Registration12.1.1
Spork, Natalie Notice from the Office of the Secretary9760
Spork, Otto Notice from the Office of the Secretary9760
SQI Diagnostics Inc. Decision

Swift Trade Inc. Notice from the Office of the Secretary Order	
Trieme Corporation Notice from the Office of the Secretary Order	
Ulfan, Hanoch Notice from the Office of the Secretary Order – s. 127	
Valde, Gord Notice from the Office of the Secretary Order – s. 127	
Vanguard Investments Canada Inc. New Registration	12.1.1
Waddingham, Leonard Notice from the Office of the Secretary Order – s. 127	
Winick, Marvin Notice from the Office of the Secretary	9755
Yeung, Simon Notice from the Office of the Secretary Order – s. 144	
Zungui Haixi Corporation Notice of Hearing – ss. 127(7), 127(8) Notice from the Office of the Secretary Notice from the Office of the Secretary Temporary Order – ss. 127(1), 127(5)	9759 9761