

Assessment of geographic and host-associated population variations of the carob moth, *Ectomyelois ceratoniae*, on pomegranate, fig, pistachio and walnut, using AFLP markers

Fariba Mozaffarian^{1,a}, Mohsen Mardi^{2,b}, Alimorad Sarafrazi^{3,c} and Gadir Nouri Ganbalani^{4,d}

¹ Insect Taxonomy Research Department, Iranian Research Institute of Plant Protection, Tehran, 19395-1454, Iran

² Department of Genomics, Agricultural Biotechnology Research Institute, Karaj, Iran

³ Insect Taxonomy Research Department, Plant Pests and Diseases Research Institute, Tehran, 19395-1454, Iran

⁴ Faculty of Agriculture, Moghadas-e Ardebili University, Ardebil, Iran

Abstract

The carob moth, Ectomyelois ceratoniae (Zeller 1839) (Lepidoptera: Pyralidae) is the most important pest of pomegranate, Punica granatum L. (Myrtales: Ponicaceae), in Iran. In this study, 6 amplified fragment length polymorphism primer combinations were used to survey the genetic structure of the geographic and putative host-associated populations of this pest in Iran. An AMOVA was performed on test populations. Pairwise differences, Mantel test, multidimensional analysis, cluster analysis and migration rate were calculated for 5 geographic populations of *E. ceratoniae* sharing the same host, pomegranate. In another part of the study, 3 comparisons were performed on pairwise populations that were collected on different hosts (pomegranate, fig, pistachio and walnut) in same geographic regions. The results showed high within population variation (85.51% of total variation), however geographic populations differed significantly. The Mantel test did not show correlations between genetic and geographic distances. The probable factors that affect genetic distances are discussed. Multidimensional scaling analysis, migration rate and cluster analysis on geographic populations showed that the Arsanjan population was the most different from the others while the Saveh population was more similar to the Sabzevar population. The comparisons didn't show any host fidelity in test populations. It seems that the ability of *E. ceratoniae* to broaden its host range with no fidelity to hosts can decrease the efficiency of common control methods that are used on pomegranate. The results of this study suggest that in spite of the effects of geographic barriers, high within-population genetic variation, migration rate and gene flow can provide the opportunity for emerging new phenotypes or behaviors in pest populations, such as broadening host range, changing egg lying places, or changing over-wintering sites to adapt to difficult conditions such as those caused by intensive control methods.

Downloaded from https://academic.oup.com/jinsectscience/article/8/1/6/892812 by guest on 20 April 2024

Keywords: Punica granatum, Ficus carica, Pistacia vera, Juglans regia

Abbreviations: AFLP: Amplified fragment length polymorphism; **Po:** Pomegranate; **Pi:** Pistachio; **Fi:** Fig; **Wa:** Walnut **Correspondence:** ^amozaffarian@ppdri.ac.ir, ^bmardi@abrii.ac.ir, ^csarafrazi@ppdri.ac.ir, ^dgadirnouri@yahoo.com **Received:** 3 July 2006 | **Accepted:** 22 March 2007 | **Published:** 25 January 2007

Copyright: This is an open access paper. We use the Creative Commons Attribution 2.5 license that permits unrestricted use, provided that the paper is properly attributed.

ISSN: 1536-2442 | Volume 8, Number 6

Cite this paper as:

Mozaffarian F, Mardi M, Sarafrazi A, Ganbalani G. 2007. Assessment of geographic and host-associated population variations of the carob moth, *Ectomyelois ceratoniae*, on pomegranate, fig, pistachio and walnut, using AFLP markers. 9pp. *Journal of Insect Science* 8:6, available online: insectscience.org/8.06

Introduction

Improper identification or inability to recognize distinct populations can have drastic and costly consequences for pest management (Menken and Ulenberg 1987). It is believed that intra-specific variations that lead to the emergence of biotypes, hosts or pheromone races may cause different reactions to control methods (Menken and Raijman 1996). Allopatric and sympatric speciation have been described during the divergence of populations (Mayr and Aschlock 1991; Kirkpatrick and Ravigne 2002). In allopatric speciation, geographic barriers among distinct populations may prevent gene flow (Mayr and Aschlock 1991). Given the lack of gene flow separate processes of variation in different geographic areas may result in divergence in ethological (Mitani et al. 1999), physiological (Tauber et al. 1986: Ruberson et al. 2001) and morphological (Dujardin et al. 1999; Rodrigues and Moreira 2002; Jennions and Kelly 2001) characters in any isolated population. There may be other factors, such as human transportation, which cause more gene flow among allopatric populations and decrease the efficiency of geographic barriers (Failloux et al. 1997; Julvez et al. 1990; Julvez and Mouchet 1994; Chen et al. 2004; Goodisman et al. 2001). In sympatric speciation variation may be the result of adaptation to different habitats such as hosts in some localities that is more possible in the presence of assortative mating which decreases gene flow among such populations (Kirkpatrick and Ravigne 2002). Nason et al. 2002 believed that careful studies of apparently generalist phytophagous insects often revealed that they instead represent complexes of genetically differentiated host races or cryptic species. If host species constitute different selective regimes to herbivorous insects, genetic differentiation and host-associated local adaptation may occur (Ruiz-Montova et al. 2003), which is definitely important in pest management programs. Host fidelity in true fruit flies of the genus Rhagoletis

L. (Diptera: Tephritidae) (Feder et al. 1990 and 1993) and also the palaearctric genus *Yponomeuta* Latreille (Lepidoptera: Yponomeutidae) (Menken et al. 1992) are the most important examples of sympatric speciation (Menken and Raijmann 1996).

Among different data sets, genetic data are basic to the design and successful application of any pest management strategy (Sluss and Graham 1979). Estimating genetic variation and genetic structure of natural populations relies on genotyping individual specimens (Yan et al. 1999). The analysis of genetic variation using DNA markers has become an important approach for assessing the population genetics of a variety of insect species (Reineke et al. 1998). To analyze the genetic data, several techniques can be used. The amplified fragment length polymorphism (AFLP) technique is a powerful method for population genetic studies that was described by Vos et al. 1995. This method has been applied in many aspects of insect population studies such as distinguishing different geographic populations of gypsy moth, Lymantria dispar L. (Reineke 1998), host-associated strains of fall army worm, Spodoptera frugiperda (McMichael and Powell 1999) and indicating host-associated lineages of the snakeweed grasshopper, Hesperotettix viridis (Sword et al. 2005)

Pomegranate, Punica granatum L. (Myrtales: Ponicaceae), is the main host of the carob moth, Ectomyelois ceratoniae (Zeller 1839) (Lepidoptera: Pyralidae) in Iran. Larvae feed on inner parts of the fruit and highly reduce its quality indices. Several other host plants of E. ceratoniae, such as citrus, date and almond have been recorded (Morton 1987; Alrubeai 1987; Warner et al. 1990; Van den Berg 1995; Tous and Ferguson 1996; Mesbah et al. 1998; Bouka et al. 2000). The activity of E. ceratoniae on fig (Shakeri 1993) and pistachio (Mehrnejad 2002) been described in Iran. The most has recommended control method in Iran is collecting destroying infected pomegranates that and

eliminate over-wintering sites at the end of growth season (Behdad 1991). This control method has also been used for macadamia (Van den Berg 1995). Biological control was used by Nasrollahi et al. 1998. Two other methods, staffing the pomegranate fruit neck (Mirkarimi 1966) and removing its flags (Shakeri 2004) were suggested to eliminate the sites that the moth uses to lay eggs. These methods make these places inconvenient for laying eggs. In spite of the important role of the genetic structure of insect populations in pest management, there is no documented information on genetic aspects of different E. ceratoniae populations. In this study AFLP markers were used to determine the differences and/or similarity among several geographic populations of E. ceratoniae in Iran on 4 hosts, pomegranate, fig, pistachio and walnut. Fidelity to hosts was examined as well.

Materials and Methods

Sample collection

A total of 180 E.ceratoniae larvae were collected from 7 places in six provinces of Iran on four hosts including pomegranate, P. granatum L., fig , Ficus carica L.(Urticales: Moraceae), pistachio, Pistacia vera L.(Sapindales: Anacardiaceae), and Juglans regia L. (Juglandales: walnut. Juglandaceae) (Table 1 and Figure 1). During sampling, some similar larvae belonging to other Lepidoptera could also be found inside collected fruits. These larvae were reared in their natural infected hosts to adulthood and species identification were performed on adults. Adults of E. ceratoniae were separated and kept at -80° C after emergence.

Table 1. Localities, hosts and codes of collected Carob moth, *Ectomyelois ceratoniae*, populations

Province	Collecting site	Longitude	Latitude	Host	Code of site	Code of host
Tehran	Eshtehard	50°, 22	35°,44	Walnut	TA	Wa
Khorasan	Sabzevar	57°, 40 ′	36°, 13	Pomegranate	KhA	Ро
Fars	Arsanjan	53°, 17	29°, 53	Pomegranate	FA	Ро
				Fig	FA	Fi
Kerman	Chatrood	56°, 55	30°, 37	Pomegranate	KA	Ро
Kerman	Rafsanjan	56°	30°, 25	Pistachio	KF	Pi
Markazi	Saveh	50°, 21	35°, 2	Pomegranate	MA	Ро
Yazd	Bafgh	55°, 25	31°, 39	Pomegranate	YI	Ро



Figure 1. Distribution of collecting sites. See Table 1 for the codes.

DNA isolation

Total genomic DNA was isolated using a CTAB-method suggested by Reineke et al. 1998 with minor modifications. The average number of 20 individuals in any population was used for further analyses. DNA quantity and quality were measured with a UV-Photometer.

AFLP markers

The AFLP analysis was performed using the method described by Vos et al. 1995 using the enzyme combination EcoRI and MseI. Six primer combinations (E-AAC/M-CCC, E-AAC/M-GAG, E-AAC/M-CAA, E-GTC/M-CAA, E-GTC/M-GAG and E-ACT/M-CAA) were used for selective PCR amplification. PCRs were performed on a BioRad thermocycler (BioRad Laboratories Inc., Hercules, CA, USA). Amplification reaction products were separated on a 6% denaturing polyacrylamide gel using a Sequi-Gen GT Sequencing Cell 50 cm gel apparatus (BioRad www.bio-rad.com). Laboratories Inc., The amplified fragments were detected by silver staining method as described by Bassam et al. (1991). In order to prove the lack of PCR artifacts, a subset of samples containing 10 individuals were prepared and run twice independently which resulted in similar patterns. The resulting gels were scored manually and independently by two people.

Data analysis

An analysis of molecular variance (AMOVA) was performed to analyze genetic structure of test populations and then FIS, FST, and FIT were calculated. Differences among 5 geographic populations (Table 1) sharing the same host (pomegranate) were detected by measuring population pairwise FST using the distance method (number of permutations: 110). This method was also used to compare two by two putative host-associated populations in same geographic regions (number of permutations: 3024). In other words, each two geographic populations on the same host (pomegranate) were compared to find any geographic effect: (5x4)/2 =10 comparisons. The analyses were also performed for sympatric or quasi-sympatric populations on different hosts to determine any possible host effect: population on pomegranate of Arsanjan (FA, Po) versus those on fig of the same locality (FA, Fi); population on pomegranate of Chatrood (KA, Po) versus those on pistachio in the same province (KF, Pi); pomegranate of Saveh (MA, Po) versus those on

walnut in Eshtehard (TA, Wa) (see Table 1 for codes). The above analyses were performed by Arlequin version 2 software (Schneider et al. 2000). The data of 5 geographic populations belonging to different geographic regions on the same host (pomegranate), were subjected to later analyses (KhA,Po; FA,Po; KA,Po; MA,Po and YI,Po; Table 1): The migration rate (M values), which is the absolute number of migrants exchanged between the two populations, were calculated (Slatkin, 1991) and the relationship between linearized genetic (FST /(1- FST)) and geographic (log₁₀Km) distances (Slatkin 1993) was detected by Mantel test (number of randomizations, 10,000) using Mantel version 1.15 software (Cavalcanti 2002). The resultant FST matrix was also subjected to cluster analysis by the unweighted pair group method using arithmetic means (UPGMA) using PowerMarker Ver. 3.20 (Liu 2004) to show similarity among geographic populations. A dendrogram was constructed based on 10000 bootstrap resampling. A multidimensional scaling analysis was performed on a matrix of linearized genetic distance [FST /(1- FST)] using SPSS 11.5 for windows (SPSS Inc. 2002). The resulted plot showed a geometric map according to genetic distances among geographic populations.

Results

Six AFLP selective primer combinations yielded 118 polymorphic bands. The results of AMOVA indicated high within population variation (85.51% of total variation) with fixation indices: FIS: 0.08456, p= 0.00000+-0.00000; FST: 0.14491, p= 0.00000+-0.00000; FIT: 0.06593, p=0.04497+-0.00657.

Comparing 5 geographic populations that were collected on pomegranate showed significant differences (p=0.00000+-0.0000). Computed FST values for these comparisons were low to moderate, from 0.08194 to 0.23973 with a mean of 0.16765 (Table 2). All host pairwise comparisons within same geographic origin showed no significant FST P values (p= 0.99967+-0.0000). Data analysis of geographic populations showed migration rates between pairwise populations (M values) from: 1.58572 to: 5.60196 with the mean of 2.746512 (Table 3). According to the results of the Mantel test there was no correlation between genetic and geographic distances (r =-0.006, p=0.4938). Hence there may be some other factors that affect on decreasing or increasing genetic distance among test populations. In Figure 2, pairwise geographic populations with the lowest relationship between their geographic and genetic distances are detectable.

The migration rate among Arsanjan (FA) and other populations was rather low. It was smallest for Saveh and Sabzevar (MA- KhA) (Table 3). The results are also supported by cluster analysis (Figure 3) that showed differentiation of the Arsanjan population (FA) and similarity between the Saveh (MA) and Sabzevar (KhA) populations. Figure 4 shows the geometric map according to genetic distances resulted from multidimensional analysis. Comparing this map with the one according to geographic distances (Figure 1) reveals some changes in the relative position of populations; the Saveh (MA) population moved from northwest to northeast near Sabzevar (KhA), and the latter population is closer to the others than they are geographically. Another remarkable change in the map of genetic distance is the position of Arsanjan (FA) that is rather much farther from others than its geographic location.

Table 2. Populaiton pairwise FST of 5 tested geographic population comparisons.

	KhA	MA	FA	YI	KA
KhA	0				
MA	0.08194	0			
FA	0.18728	0.23184	0		
YI	0.12731	0.13084	0.16913	0	
KA	0.17808	0.18578	0.23973	0.14461	0

FST P value= 0.00000+-0.0000 for all comparisons See Table 1 for codes

Table 3. Matrix of M values (migration rates) for 5 tested geographic populations (see Table 1 for codes)

	KhA	MA	FA	YI	KA
KhA	0				
MA	5.60196	0			
FA	2.16983	1.65668	0		
YI	3.42735	3.32158	2.45636	0	
KA	2.3078	2.19133	1.58572	2.95762	0

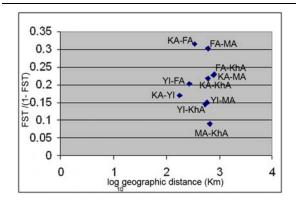
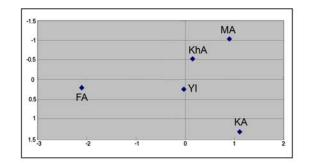


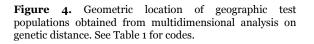
Figure 2. Scatter plot based on geographic and genetic

distances between pairwise geographic populations of E. ceratoniae sharing the same host (Po) based on AFLP marker. See Table 1 for the codes.



Figure 3. Cluster analysis of 5 tested geographic populations of E. ceratoniae using UPGMA method based on 10000 bootstrap resample. Numbers are bootstrap values. See Table 1 for the codes.





Discussion

This analysis showed high intra population variation and small to medium significant variations among geographic populations. The significant variation has also been shown in many other insects including Lepidoptera (Coates et al. 2004; Koshio et al. 2002; Suinaga et al. 2004; Timm et al. 2006). Since test geographic populations were all associated with the same host (pomegranate), population differences may have been mainly the result of geographic barriers that are defined as any terrain that prevents gene flow between populations (Mayr and Ashlock 1991). Sometimes distance alone can function as a barrier to genetic exchange among populations (Ruggiero et al. 2004). The Mantel test did not show correlations between geographic and genetic distances in test populations. Figure 2 shows that distances associated with the two Arsanjan (FA) populations correspond to high genetic distances in spite of rather short geographic distances. It can be concluded that geographic distances do not completely explain genetic distances associated with FA and there should be some other factors that isolate and decrease gene flow of this population to the others.

The differentiation of FA is also confirmed by calculating migration rate (Table 3), and cluster and multidimensional analyses (Figures 3 and 4). According to the matrix of M value (Table 3) the population of Arsanjan had the lowest migration rate to the other test populations. Small relationships between this population and others can also be deduced by comparing the geographic (Figure 1) and geometric maps according genetic distances (Figure 4). In Figure 4 FA is farther from other populations but this is not true in the geographic map. Arsanjan is in a warm semi-desert region surrounded by mountains that separate it from other test populations. In addition, collection sites in Arsanjan were old and partly abandoned orchards without any suitable pest control treatment and probably less young tree exchanges by farmers. This situation suggests the low probability of gene flow to other test populations that could affect the genetic structure of the population.

The geographic distance between Saveh (MA) and Sabzevar (KhA) is rather large (Figure 1) but the analyses showed the shortest genetic distance between them (Table 2). The Mantel plot (Figure 2) shows this distance correspond with rather low genetic and high geographic distance, and these populations have the highest migration rate (Table 3) and the most similarity with each other in cluster analysis (Figure 3). The geometric map according to genetic distance (Figure 4) shows decreasing distance between KhA and MA. MA moved from northwest in real geographic distance to northeast in genetic distance. Hence the two mentioned populations are similar to each other in spite of long geographic distance. Human transportation can play a noticeable role in creating similarity in different populations. Failloux et al. 1997 found significant correlation between gene flow among populations of Aedes polynesiensis and human transportation instead of geographic distances. There are some other similar examples of allopatric populations of other insects (Julvez et al. 1990; Julvez and Mouchet 1994; Chen et al. 2004; Goodisman et al. 2001). Transportation of pomegranate fruit and young trees is presently being done by the private sector in Iran that makes it impossible to trace movement of them. However Saveh is known as one of the most famous centers of some popular varieties of pomegranate in Iran, hence, transporting pomegranate fruits and young trees to other places seems to be very possible. The short genetic distance and the highest gene flow

ISSN: 1536-2442

(Table 3) between Saveh (MA) and Sabzevar (KhA) suggest high transportation between these places.

Comparisons of E. ceratoniae populations on different hosts were performed to detect any host fidelity in test populations. Analysis of molecular data did not show any significant difference between putative host-associated populations in the same locations and non-significant FIT (p>0.001) in AMOVA shows variation in average heterozygotes in populations that are probably the result of many random matings between sympatric and quasi-sympatric populations on different hosts. Downie et al. 2001 examined the distribution of molecular variation in an aphid (Daktulosphaira vitifoliae) and according to their results, differentiation was found to be only in allopatric or parapatric populations but no evidence was found for such differentiation in the two hosts in sympatry.

According to the results of our study, E. ceratoniae, which emerges in late April in Iran lays eggs on any available suitable host. Apparently the special condition of the neck in pomegranate fruit provides an optimum site for oviposition. If other hosts provide suitable conditions such as the tracks and grooves in pistachio (Mehrnejad 2002), adult moths can also lay their eggs on them. Observations during specimen collection showed low levels of pest infestation on hosts other than pomegranate by E. ceratoniae. Larvae of E. ceratoniae that grow in pistachio, fig and walnut would become larger moths than those on pomegranate (Mozaffarian et al. 2007), hence the ability for expanding host range in second half of the growth season can result in more successful over-wintering and an increase in population size. High variation among individuals (85.51% of total variation) is evidence different genotypes in the evaluated of populations. It is also supported by significant F_{is} (p= 0.00000+-0.00000) indicating significant variation among individuals of all populations.

Since the individuals of any test population feed on the same host and in the same locality, the observed variation may lead populations to adapt and survive in difficult conditions such as the stress caused by control practices. Sluss and Graham (1979) showed high levels of intra population variation and gene flow among populations of *Heliothis virescens*, as was the case in *E. ceratoniae* in our study. They concluded that populations may rapidly respond to control measures and subsequent resistance would be spread throughout the continental populations, as shown in natural populations. Fang et al. 2005 found high level of polymorphism within each population of two thrips (Thrips tabaci and Frankliniella occidentalis) and low polymorphism among populations that showed high level of heterozigosity and significant level of sexual reproduction for both species. In contrast, Benavides et al. 2005 found low genetic variability along with high differentiation among coffee berry borer populations and they suggested that the pest may lack the genetic variability necessary to respond to an intensive control strategy.

It seems that there is enough genetic variation in natural populations of E. ceratoniae to show alternative phenotypes in response to control such as omitting places practices for over-wintering or sites for oviposition. Infecting other fruits, hatching on the other parts of the pomegranate fruit instead of neck such as skin and cracks of the fruit have been recorded in low density (Shakeri 2004), and are alternatives that may be selected against control practices. The ability of E. ceratoniae to infect citrus that was observed in the laboratory (unpublished data), and some unconfirmed records of the presence of larvae in citrus in northern Iran, suggests broadening of the host range of this pest in the future. These adaptations can easily spread to other populations *via* the high level of gene flow.

Acknowledgements

The authors wish to thank colleagues in Agriculture and Natural Resources Research Centers and plant protection Organizations for providing trip facilities, Dr. F. Sperling, P. Salvato, Dr. S. Mohammadi and S. M. Pirseyedi for technical advice and M. Kazemi for cooperation in band scoring. This work was supported by the Agricultural Biotechnology Research Institute, and the Iranian Research Institute of Plant Protection.

References

- Alrubeai HF. 1987. Growth and development of *Ectomyelois* ceratoniae (Lepidoptera: Pyralidae). Journal of Stored Product Research 23: 133-135.
- Bassam BJ, Caetano-Anolles G, Gresshoff PM. 1991. Fast and sensitive silver staining of DNA in acrylamide gels. *Analytical Biochemistry* 196: 80-83.

- Behdad E. 1991. *Pests of fruit crops in Iran*, 2nd edition. Markaz-e-Nashr-e-Bahman
- Benavides P, Vega FE, Romero-Severson J, Fustillo AE, Stuart JJ. 2005. Biodiversity and Biogeography of an Important Inbred Pest of Coffee, Coffee Berry Borer (Coleoptera: Curculionidae: Scolytinae). Annals of the Entomological Society of America 98: 359-366.
- Bouka H, Chemseddine M, Abbassi M, Brun J. 2000. La pyrale des dattes dans la region de Tafilalet au Sud-Est du Maroc. *Fruits* 56: 189-196.
- Cavalcanti MJ. 2002. *MANTEL*, version 1.15. Setor de Paleovertebrados, Departamento de Geologia e Paleontologia, Museu Nacional do Rio de Janeiro,Quinta da Boa Vista, São Cristóvão, 20940–040, Rio de Janeiro, RJ, BRASIL. URL: http://life.bio.sunysb.edu/morph.
- Chen H, Minakawa N, Beier J, Yan G. 2004. Population genetic structure of *Anopheles gambiae* mosquitoes on Lake Victoria islands, west Kenya. *Malaria Journal* 3: 48
- Coates BS, Sumerford DV, Hellmich RL. 2004. Geographic and voltinism differentiation among North American Ostrinia nubilalis (European corn borer) mitochondrial cytochrome c oxidase haplotypes 9. Journal of Insect Science 4:35. Available online: http://insectscience.org/4.35.
- Corsini G, Manubens A, Liadser M, Lobos S, Seelenfreund D, Lobos C. 1999. AFLP analysis of the fruit fly *Ceratitis capitata*. *Focus* 2: 72-73.
- Downie DA, Fisher JR, Granett J. 2001. Grapes, galls, and geography: The distribution of nuclear and mitochondrial DNA variation across host-plant species and regions, in a specialist herbivore. *Evolution* 55: 1345-1362.
- Dujardin JP, Pont FL, Martines E. 1999. Quantitative Morphological Evidence for Incipient species within Lutzomyia quinquefer (Diptera: Psychodidae). Memorias do Instituto Oswaldo Cruz, Rio de Janeiro 94: 829-836.
- Failloux AB, Raymond M, Ung A, Chevillon C, Pasteur N. 1997. Genetic differentiation associated with commercial traffic in the Polynesian mosquito, *Aedes polynesiensis* Marks. *Biological Journal of the Linnean Society* 60: 107-118.
- Fang J, Kritzman A, Yonash N, Gera A, Pollak N, Lavi U. 2005. Genetic Variation of Thrips Populations Assessed by Amplified Fragment Length Polymorphism (Thysanoptera: Thripidae). Annals of the Entomological Society of America 98: 351-358.
- Feder JL, Hunt TA, Bush GL. 1990. Regional, local and microgeographic allele frequency variation between apple and hawthorn populations of *Rhagoletis pomonella* in western Michigan. *Evolution* 44: 595-608.
- Feder JL, Hunt TA, Bush GL. 1993. The effects of climate, host plant phenology and host fidelity on the genetics of apples and hawthorn infesting races of *Rhagoletis pomonella*. *Entomologia Experimentalis Applicata* 69: 117-135.
- Goodisman MAD, Matthews RW, Crozier R. 2001. Hierarchical genetic structure of the introduced wasp

Vespula germanica in Australia. Molecular Ecology 10: 1423-1432.

- Jennions MD, Kelly CD. 2001. Geographical variation in male genitalia in *Brachyrhaphis episcopi* (Poecillidae): Is it sexually or naturally selected? *OIKOS* 97: 79-86.
- Julvez J, Mouchet J, Ragavoodoo C. 1990. Epidémiologie historique du paludisme dans l'archipel des Mascareignes (Océan Indien). *Annales de la Société belge de médecine tropicale* 70: 249-261.
- Julvez J, Mouchet J. 1994. Le peuplement culicidien des îles du sudouest de l'Océan Indien. L'action de l'homme dans l'importation des espèces d'intérêt médical. *Annales de la Societe Entomologique de France* 30: 391-401.
- Kirkpatrick M, Ravigne V. 2002. Speciation by natural and sexual selection. *American Naturalist* 159: S22
- Koshio Ch, Tomishima M, Shimizu K, Kim HS, Takenaka O.
 2002. Microsatellites in the gypsy moth, Lymantria dispar L. (Lepidoptera: Lymantriidae). Applied Entomology and Zoology 37: 2309-312.
- Mayr E, Ashlock PD. 1991. Principles of Systematic Zoology. McGraw-Hill.
- McMichael M, Prowell DP. 1999. Differences in Amplified fragment-length polymorphisms in fall armyworm (Lepidoptera: Noctuidae) host strains. *Annals of the Entomological Society of America* 92: 175-181.
- Mehrnejad M. 2002. Biology of carob moth, *E. ceratoniae* new pest on pistachio in Rafsanjan. *Applied Entomology and Phytopathology* 60: 1-11.
- Menken SBJ, Herrebout WM, Wiebes JT. 1992. Small ermine moths (*Yponomeuta*): their host relations and evolution. *Annual Review of Entomology* 37: 41-66.
- Menken SBJ, Raijmann LEL, Symondson WOC, Liddell JE. 1996. Biochemical Systematics: principles and perspectives for pest management. In: Symondson WOC, Liddell JE, editors. *The Ecology of Agricultural Pests*7-29. Chapman and Hall
- Menken SBJ, Ulenberg SA. 1987. Biochemical characters in agricultural entomology. *Agricultural Zoology Review* 2: 305-360.
- Mesbah HA, El-Kady MB, El-Sayed NAA. 1998. Survey and population studies on pests of date palm trees in Siwa oasis (Western desert, Egypt). *Journal of Egyptian-German Society of Zoology* 25: E99-117.
- Mirkarimi A. 1996. The effect of stuffing pomegranate fruit neck (calyx) on reduction of pomegranate neck worm *Spectrobates (Ectomyelois) ceratoniae* Zell. Available online: http://iman.ut.ac.ir/news/agr.htm.
- Mitani JC, Hunley KL, Murdoch ME. 1999. Geographic Variation in the Calls of Wild Chimpanzees: A Reassessment. *American Journal of Primatology* 47: 133-151.
- Monteiro FA, Perez R, Panzera F, Dujardin JP, Galvao C,

Rocha D, Noireau F, Schofield Ch, Beard ChB. 1999. Mitochondrial DNA Variation of *Triatoma infestans* Populations and its Implication on the Specific Status of *T. melanosoma. Memorias do Instituto Oswaldo Cruz, Rio de Janeiro* 94 : I229-238.

- Morton J. 1987. *Fruits of warm climates*. Creative Resource Systems Inc.
- Mozaffarian F, Sarafrazi A, Nouri Ganbalani G. 2007. Host plant-associated population variation in the carob moth *Ectomyelois ceratoniae* in Iran: A geometric morphometric analysis suggests a nutritional basis. 11pp. *Journal of Insect Science* 7: 02 Available online: http://insectscience.org/7.02.
- Nason JD, Heard SB, Williams FR. 2002. Host-associated genetic differentiation in the goldenrod Elliptical-gal moth, *Gnorimoschema gallaesolidaginis* (Lepidoptera: Gelechidae). *Evolution* 56: 1475-1488.
- Nasrollahi AA, Shojai M, Ziaii M. 1998. Large scale production and application of *Trichogramma* wasps for biological control of pomegranate moth *Ectomyelois ceratoniae* in Yazd province. *Proceeding of 13th Iranian plant protection congress*. Junior College of Agriculture, Karaj 1: 167
- Passo CE, Gonzalez R, Cardenas H, Gallego G, Duque MC, Suarez MF. 2003. Random Amplified Polymorphic DNA Analysis of Anopheles nuneztovari (Diptera: Culicidae) from Western and Northeastern Colombia. Memorias do Instituto Oswaldo Cruz, Rio de Janeiro 98: 469-476.
- Reineke A, Karlovsy P, Zebitz CPW. 1998. Preparation and purification of DNA from insects for AFLP analysis. *Insect Molecular Biology* 7: 95-99.
- Reineke A. 1998. Differentiation of populations of the gypsy moth, Lymantria dispar L. (Lepidoptera, Lymantriidae) using molecular markers. *PhD. thesis*, Universitat Hohenheim.
- Rodrigues D, Moreira GRP. 2002. Geographical variation in larval host- plant use by *Heliconius erato* (Lepidoptera: Nymphalidae) and consequences for adult life history. *Brazilian Journal of Biology* 62: 321-332.
- Ruberson JR, Yeargan KV, Newton BL. 2001. Variation in diapause responses between geographic populations of the predator *Geocoris punctipes* (Heteroptera: Geocoridae). *Annals of Entomological society of America* 94: 116-122.
- Ruggiero LF, Aubry KB, Buskirk SW, Koehler GM, Krebs ChJ, McKelvey KS, Squires JR. 2004. Ecology and conservation of lynx in the United States, General Technical Report RMRS-GTR-30WWWFort Collins, COU.S. Department of Agriculture, Forest Service, Rocky Mountain Research Station
- Ruiz-Montoya L, Nunez-Farfan J, Vargas J. 2003. Host-associated genetic structure of Mexican populations of the cabbage aphid *Brevicoryne brassicae* L. (Homoptera: Aphididae). *Heredity* 91: 415-21.

Schneider S, Roessli D, Excoffier L. 2000. Arlequin version 2.

Downloaded from https://academic.oup.com/jinsectscience/article/8/1/6/892812 by guest on 20 April 2024

A software for population genetic data analysisGenetics and Biometry Laboratory, University of Geneva, Switzerland

- Shakeri M. 1993. First report of attack of Spectrobates ceratoniae (Zell.) to figs in Iran. Applied Entomology Phytopathology 60: 93
- Shakeri M. 2004. A review on investigations on pomegranate neck worm in Iran. A proceeding on evaluation of finding and current problems associated with Spectrobates ceratoniae management in pomegranateMinistry of Jihad-e-agricultrue, organization of research and education, Yazd agriculture and natural resources research center18-30.
- Slatkin M. 1993. Isolation by distace in equilibrium and non-equilibrium populations. *Evolution* 47: 264-279.
- Slatkin M. 1991. Inbreeding coefficients and coalescence times. Genetic Research of Cambridge 58: 167-175.
- Sluss TP, Graham HM. 1979. Allozyme variation in natural populations of *Heliothis virescens*. Annals of the Entomological Society of America 72: 317-322.

SPSS Inc 2002. SPSS 11.5 for windows. Statistical software.

- Suinaga FA, Casali VWD, Picanço M, Foster J. 2004. Genetic divergence among tomato leafminer populations based on AFLP analysis. *Pesquisa Agropecuária Brasileira* 39: 7.
- Sword G A, Joern A, Senior LB. 2005. Host plant-associated genetic differentiation in the snakeweed grasshopper, *Hesperotettix viridis* (Orthoptera: Acrididae). *Molecular*

Ecology 14: 2197- 2205.

- Tauber MJ, Tauber CA, Masaki S. 1986. *Seasonal adaptations* of insects. Oxford University Press.
- Timm AE, Geertsema H, Warnich L. 2006. Gene Flow Among *Cydia pomonella* (Lepidoptera: Tortricidae) Geographic and Host Populations in South Africa. *Journal of Economic Entomology* 99: 341-348.
- Tous J, Ferguson L.Janick J. 1996. Mediterranean fruits. Progress in new crop, 416-430. ASHS Press.
- Van den Berg MA. 1995. *Pests Attacking Macadamia in South Africa*. Acotanc-95, The sixth conference of the Australasian Council on Tree and Nut Crops Inc.
- Vos P, Hogers R, Bleeker M, Reijans M, Van de Lee Th, Homes M, Frijters A, Pot J, Peleman J, Kuiper M, Zabeau M. 1995. AFLP, a new technique for DNA fingerprinting. *Nucleic Acids Research* 23: 4407-4414.
- Warner RL, Barnes MM, Laird EF, Lanham MD. 1990. Chemical control of a carob moth, *Ectomyelois ceratoniae* (Lepidoptera: Pyralidae) and various nitidulid beetles (Coleoptera) on 'Deglet Noor' dates in California. *Journal of Economic Entomology* 83: 2357-2361.
- Yan G, Romero-Severson J, Walton M, Chadee DD, Severson DW. 1999. Population genetics of the yellow fever mosquito in Trinidad: comparisons of amplified fragment length polymorphism (AFLP) and restriction fragment length polymorphism (RFLP) markers. *Molecular Ecology* 8: 951-963.