ORIGINAL ARTICLE



Cytological studies in four species of *Mesosetum* (Arthropogoninae) reveal the lowest chromosome number among the Neotropical Poaceae

André R. O. Ribeiro¹ · Mayco W. S. Sousa¹ · Regina C. de Oliveira¹ · Ana C. G. Araujo² · Christopher W. Fagg¹ · Marisa T. Pozzobon²

Received: 3 March 2015/Accepted: 6 July 2015/Published online: 24 July 2015 © Springer-Verlag Wien 2015

Abstract Until recently, the basic chromosome number x = 8 was suggested for the *Mesosetum* genus, which was considered rare in the subtribe Arthropogoninae (Poaceae, Paspaleae). However, the number of accessions and species analysed is not large and the relation of chromosome numbers in this genus with others of the subtribe is uncertain. In this study, cytological and reproductive information in other species of Mesosetum was provided enabling a broad critical analysis of chromosomes evolution in the clade. Chromosome counting and meiotic behaviour profile were determined for six accessions of Mesosetum belonging to four different species. Mature embryo sac structure was determined to predict sexual or apomictic mode of reproduction. All accessions showed 2n = 8 chromosomes, number recorded for first time in Neotropical Poaceae and Paniceae s. l.. Chromosomes showed similar length and presence of one satellite pair in two perennial species. Meiosis was regular, with the formation of four bivalents whilst the embryo sacs were of Polygonum type. Although the basic chromosome number x = 10 appears to be plesiomorphic in Paspaleae tribe, current data indicate x = 4 as a possible additional number. These findings indicate that polyploidy could be involved in Mesosetum evolution and speciation.

André R. O. Ribeiro andre_rodolf@hotmail.com Keywords Meiotic behaviour · Monocots · Reproduction · Grasses · Cytogenetic

Introduction

Most Poaceae species show broad chromosome size and number diversity (Schapova 2012), with basic numbers varying from x = 2 to x = 18 and somatic numbers, from 2n = 4 to 2n = 263-265 (De Wet 1987). This cytological diversity is believed to be related to an euploidy, euploidy and hybridization processes during evolution of Poaceae species (Hilu 2004; Schapova 2012). However, for most tropical and subtropical species, current data available are as yet scarce (Honfi et al. 1991; Sede et al. 2010).

Although x = 9 and x = 10 are the predominant basic chromosome numbers in the subfamily Panicoideae, other basic numbers can also be found in this subfamily (Hilu 2004). Within the tribe Paniceae s. l., reports on chromosome numbers in *Mesosetum* Steud. suggest the basic number x = 8, which is rare in this tribe (Sede et al. 2010).

Mesosetum is a Neotropical genus comprising 25 species distributed from southern Mexico to northeast Argentina mainly in open habitats (Filgueiras 1989). Brazil harbours the centre of diversity of the genus with 21 species (Filgueiras 1989). In the last taxonomic revision by Filgueiras (1986), *Mesosetum* species are classified into five sections: *Bifaria* (Hack.) Chase; *Loliiformia* Swallen; *Mesosetum*; *Penicillata* Swallen and *Sclerochloae* Swallen. According to the phylogenetic tree proposed by Morrone et al. (2012), the genus *Mesosetum* is within the tribe Paspaleae (x = 10), subtribe Arthropogoninae. This subtribe includes heterogeneous genera considering morphological, anatomical and physiological features. Therefore, it is considered to belong to an "ambiguous clade"

Handling editor: Hans de Jong.

¹ Departamento de Botânica, Instituto de Ciências Biológicas, Universidade de Brasília, Caixa Postal 04457, Brasília, DF CEP 70.919-970, Brazil

² Embrapa Recursos Genéticos e Biotecnologia, Parque Estação Biológica-PqEB, Av. W5 Norte (final), Brasília, DF, Brazil

Species	Voucher	Count	Collection locality
M. alatum Filg.	RCO et al. 2765	2n = 8	Brazil, Mato Grosso, Água Boa, 14°18′ 45″S, 52° 10′ 05″W
M. annuum Swallen	ASS et al. 269	2n = 8	Brazil, Goiás, Flores de Goiás, 14° 24' 063"S, 47°° 03' 0,29"W
M. ansatum (Trin.) Kuhlm.	RCO et al. 2766	2n = 8	Brazil, Mato Grosso, Poconé, 16° 21' 04"S, 56° 29' 05"W
	RCO et al. 2773	2n = 8	Brazil, Mato Grosso, Poconé, 16° 20' 10"S, 56° 18' 06"W
	RCO and LR 2784	2n = 8	Brazil, Mato Grosso, Chapada dos Guimarães, Cachoeira do Reino
M. longiaristatum Filg.	RCO and CWF 2816	2n = 8	Brazil, Goiás, Teresina de Goiás, 13° 37′ 44″S, 47° 12′ 41″W

Table 1 Chromosome numbers in Mesosetum species, voucher number and collection locality

ASS Anádria Stéphanie da Silva, CWF Christopher William Fagg, LR Luciana Rabellato, RCO Regina Célia de Oliveira



Fig. 1 Chromosome set in perennial species of *Mesosetum* with 2n = 8 **a–c** *M. alatum*, RCO 2765; **a** mitotic metaphase with the arrows indicating the satellite chromosomes; **b** inflorescence segment

according to Giussani et al. (2001). On the other hand, based on the analysis of one species (*M. chaseae*), Morrone et al. (2012) proposed that *Mesosetum* genus integrates a subclade together with *Keratochlaena* Morrone & Zuloaga and *Tatianyx* Zuloaga & Soderstr.

In *Mesosetum*, the chromosome number 2n = 16 is recorded for three species: *M. loliiforme* (Hochst. ex Steud.) Chase, *M. chaseae* Luces and *M. pittieri* Hitchc. (Gould 1966; Gould and Soderstrom 1967; Pohl and

showing the rachis; **c** spikelet; \mathbf{d} -**f** *M*. *ansatum*, RCO 2766; **d** mitotic metaphase with the arrows indicating the satellite chromosomes; **e** segment of inflorescence; **f** spikelet

Davidse 1971; Davidse and Pohl 1972; Silva et al. 2012). However, Sede et al. (2010) determined for one *M. loli-iforme* population the chromosome number 2n = 32.

Reproductive data are poorly represented for the Neotropical Poaceae species. In some genera of the Paniceae s. l. tribe, such as *Panicum* L., *Paspalum* L. and *Urochloa* P.Beauv., diploid cytotypes commonly display the sexual mode of reproduction, whilst polyploids are preferentially apomictic (Quarín and Norrmann 1987;




Fig. 2 Chromosome set in annual species of *Mesosetum* with 2n = 8. **a**–**c** *M*. *annuum*, ASS 269; **a** diakinesis; **b** inflorescence segment showing the rachis; **c** spikelet; **d**–**f** *M*. *longiaristatum*, RCO 2816; **d** diakinesis; **e** inflorescence segment showing rachis; **f** spikelet

Cells analysed	<i>M. alatum</i> (RCO 2765)	M. ansatum (RCO 2766)
1	3.90-6.19	3.83–5.44
2	3.65-5.08	3.73-5.05
3	4.27-5.49	3.36-5.10
4	4.31-5.30	4.11-5.35
5	_	3.28-4.73
Min. and Max.	3.65-6.19	3.28–5.44

Table 2 Mitotic chromosome length (μ m) in perennial *Mesosetum* species (2n = 8)

RCO Regina Célia de Oliveira

Quarín and Burson 1991; Valle and Savidan 1996; Quarín et al. 2001; Hojsgaard et al. 2009; Ma et al. 2009; Hojsgaard et al. 2014; and others). For *Mesosetum*, these relationships are not yet clear. First, because the cytogenetic knowledge of *Mesosetum* is scarce and mostly restricted to chromosome number records and only *M. chaseae* had its embryo sac identified as of the *Polygonum* type (Silva et al. 2013), suggesting a sexual reproductive mode.

Considering the little knowledge on the cytogenetic and reproduction aspects of *Mesosetum* species, little information available on the basic chromosome number, and complexity of evolution in the group, this work provides further *Mesosetum* cytological aspects based on the analysis of six accessions of four different species, including data on chromosome number, meiotic behaviour and characterization of embryo sac to estimate the reproductive mode. These studies revealed a new and the lowest chromosome number in Paniceae s. l. tribe and for Neotropical Poaceae species, a valuable data to help understanding the position and evolution of *Mesosetum*.

Materials and methods

Plant material

Six accessions of *Mesosetum* Steud. included in four species: *M. alatum* Filg., *M. annuum* Swallen, *M. ansatum* (Trin.) Kuhlm and *M. longiaristatum* Filg. were analysed. Plants of these accessions were collected in the states of

Goiás and Mato Grosso, Brazil (Table 1). Plants were maintained in greenhouses at the Universidade de Brasília, Brasilia-DF, Brazil (UnB) and Embrapa Genetic Resources and Biotechnology, Brasília-DF, Brazil. Vouchers were deposited in CEN and UB herbaria (acronyms in Thiers 2015).

Chromosome number, size and meiotic behaviour

Somatic chromosome number was determined following Pozzobon and Valls (1997), with minor modifications. Roots were pretreated with saturated α -bromonafthalene aqueous solution for 2 h, at room temperature, then immersed in Carnoy fixate solution 3:1 (ethanol: acetic acid; v/v), and samples were then stored in 70 % ethanol aqueous solution at 4 °C. At least four metaphase cells from root meristem with well spread and clean chromosomes were observed after squashing into acetic carmine 2 % solution on a histological slide.

Meiotic behaviour was determined during microsporogenesis using at least 200 cells for each phase of meiosis (from diakinesis to tetrad). Samples were isolated from young inflorescences and immersed in the Carnoy fixative solution for 24 h at room temperature and stored in 70 % ethanol solution at 4 °C. Images capture and chromosome analyses were performed using Zeiss Axiophot microscope (Zeiss, Germany) and Axiovision Software (version 4.8.2).

Reproduction mode

Inflorescences with flowers at anthesis were collected from *M. ansatum* (RCO 2766) and immersed in a fixative solution containing 40 % formaldehyde, glacial acetic acid and 50 % ethanol, 5:5:90, (v/v), for 24 h at 4 °C and then stored in 70 % ethanol at 4 °C. Ovaries from mature hermaphrodite flowers were then isolated, dehydrated in an ethanol with crescent concentration series (80, 90, 95 and 100 %), treated with increasing proportions of the mixture xylol: methyl salicylate 3:1, 1:1 and 1:3, (v/v) and, finally, incubated in methyl salicylate as described by Araújo et al. (2004). The number and morphology of embryo sacs within each ovary were observed using Differential Interference Contrast (DIC) mode in a Zeiss Axiophot microscope. Images were captured using the Axiovision Software (version 4.8.2).

Results

Chromosome number 2n = 8 was determined in all samples of the accessions analysed (Table 1; Figs. 1, 2). *M. alatum, M. ansatum* and *M. longiaristatum* belong to the section *Bifaria* whilst *M. annuum*, to the *Loliiformia*

section. The latter species and *M. longiaristatum* are annual species whilst the first two are perennials.

The plants of annual species (*M. annuum* and *M. longiaristatum*) did not survive under greenhouse conditions. In addition, their small root systems collected in the field did not provide sufficient samples for observation of the chromosome sizes at mitotic metaphase.

Chromosome lengths at mitotic metaphase of the perennials species *M. ansatum* and *M. alatum* varied from 3.28 to 5.44 and 3.65 to 6.19 μ m, respectively. A single pair of satellite chromosomes was observed in each species and their lengths varied from 1.26 to 1.56 μ m in *M. alatum* and about 0.57 μ m in *M. ansatum* (Table 2; Fig. 1).

Meiotic behaviour along microsporogenesis was regular in all accessions analysed, with formation of four bivalents (Table 3; Fig. 3) and two predominant configurations: with 4 rings bivalents or 3 rings associated with 1 rod bivalents (Fig. 3a).

Meiotic irregularities such as asynchrony at meiosis II were observed in all species, although at low frequency (Table 3; Fig. 3i, k). Precocious chromosome ascension at metaphase I (Fig. 3c) and laggard chromosome at telophase I (Fig. 3f) were rarely observed and only in *M. ansatum*, whilst in *M. annuum* adherence at metaphase II was rare but present, and in *M. longiaristatum* bridges at anaphase I seldom observed. The meiotic index represented by the percentage of the presence of regular pollen tetrads (Love 1949) was around 90 % in all the analysed accessions, confirming their meiotic stability (Table 3).

Mature female gametophytes within 40 ovaries of *M.* ansatum (RCO 2766) were analysed to determine their structure. All ovaries showed one single embryo sac *Polygonum* type (Fig. 4). Besides the egg cell and two synergids, proliferating antipodal cells and two polar nuclei within the central cell could be observed in each embryo sac. The antipodal cells were observed at the chalazal pole in numbers varying from 4 to 15, although the majority showed 6 to 8 cells, with a polyhedral shape and voluminous appearance. Central cell cytoplasm is filled by vesicles, surrounded by a large vacuole, and the polar nuclei situated at the micropyle pole (Fig. 4a–c). This *Polygonum* type embryo sac structure with proliferating antipodals is common in sexually reproducing grasses (Koltunow 1993).

Discussion

The chromosome number 2n = 8 registered for the accessions of *M. alatum*, *M. annuum*, *M. ansatum* and *M. longiaristatum* is new, and also the lowest chromosome number found for the genus, other Paniceae s. l. and species of Neotropical Poaceae. The dispersion of this

Table 5 Metotic behaviour in <i>Mesosetum</i> species $(2n - \delta)$						
Species/accession	D + M I (%)	A I + T I (%)	P II + M II (%)	A II + T II (%)	I. M. (%)	Total cells
M. annuum ASS 269	408 (100.00)	410 (100.00)	410 (87.80)	400 (100.00)	243 (100.00)	1871
M. ansatum RCO 2766	526 (99.62)	471 (99.79)	480 (99.38)	407 (99.02)	215 (96.41)	2099
M. longiaristatum RCO 2816	442 (100.00)	433 (99.54)	426 (100.00)	425 (100.00)	220 (100.00)	1946

Table 3 Meiotic behaviour in *Mesosetum* species (2n = 8)

Percentages are regularity rates

D diakinesis, M metaphase I and II, A anaphase I and II, T telophase I and II, P II prophase II, IM Meiotic index

chromosome number in all accessions analysed, added to the occurrence of regular meiosis with four bivalents, provides strong evidence of this new basic chromosome number x = 4 in *Mesosetum* and in Paniceae s. l. tribe. Based on the angiosperm chromosome database (Goldblatt and Johnson 2015) and other authors (compiled at Table 4), the number 2n = 8 chromosomes is rare in species of Poaceae, registered so far only for seven genera: six belonging to the tribe Poeae, and one to Andropogoneae (Table 4). All previous 2n = 8 chromosome counts are related to species from the Old World and Oceania (Table 4), mostly found in Holarctic and Temperate Boreal regions.

In the genera *Zingeria* P.A. Smirn. and *Colpodium* Trin. (Poeae tribe), allopolyploidy is the hypothesis that explains the origin of 2n = 8 chromosome number, originating from an ancestor with 2n = 4, x = 2 (Kotseruba et al. 2003, 2005; Kim et al. 2009). This basic chromosome number x = 2 had its origin attributed to a fusion event from an ancestor with x = 7 that is the predominant basic number in Poeae (Cremonini et al. 2003; Hilu 2004; Cremonini 2005; Kim et al. 2009).

Nevertheless, the origin of 2n = 8 within the genus *Mesosetum* is still uncertain. Based on morphological aspects, *Mesosetum* is divided into five sections (Chase 1911; Swallen 1937; Filgueiras 1989), and the section *Bifaria* was earlier considered by some authors, a segregated genus from *Mesosetum* (Kuntze 1898). Although there are morphological differences, the occurrence of 2n = 8 chromosome number determined for species from sections *Bifaria* and *Loliiformia* reveals cytogenetic similarities between these sections.

Chromosome length (3.28–6.19 µm) herein observed at mitotic metaphase for *M. ansatum* and *M. alatum* from *Bifaria* section (both 2n = 8) show similar lengths to those in *M. bifarium* (3.52–6.39 µm), also belonging to *Bifaria* section, but with 2n = 16 (Ribeiro 2013). Furthermore, Ribeiro (2013) found tetravalent association at diakinesis in *M. bifarium* with 2n = 16 chromosomes. Based on these data, it can be suggested that chromosome number 2n = 16 within *Bifaria* section (*M. bifarium* and *M. chaseae*, Ribeiro 2013 and Silva et al. 2012, respectively) must have originated from polyploidy in plants with 2n = 8 chromosomes.

According to Sede et al. (2010), tetraploid species with bivalent pairing predominate in the Neotropical Paniceae. The results of the present study, combined with those of Silva et al. (2012) and Ribeiro (2013), confirm the occurrence of this pattern in *Mesosetum*. The low frequency of tetravalents observed in 2n = 16 by Ribeiro (2013) substantiates the meiotic stability at the tetraploid level.

Whilst the suggestion of the polyploidy could be a plausible to explain the relationship between species with 2n = 8 and 2n = 16 chromosomes within the genus *Mesosetum*, the relationship between 2n = 8 (x = 4) and the chromosome number of genera close to Mesosetum can be more complex and hardly explained by polyploidy events alone. According to the phylogenetic tree in Panicoideae and Paniceae s. l. established by Giussani et al. (2001) and Morrone et al. (2012), the basic chromosome number x = 10 is plesiomorphic in tribe Paspaleae and already registered in *Tatianyx* (2n = 60 andx = 10, Morrone et al. 1995), genus that integrates a subclade highly supported together with Mesosetum and Keratochlaena (x not determined). Cytological studies in more species and populations of these genera will be essential to clarify the relationship between x = 4 and x = 10.

Polyploidy in Paniceae species is usually linked to an apomictic mode of reproduction (Valle and Savidan 1996; Hojsgaard et al. 2009; Ma et al. 2009; and others). Herein, the embryo sac analyses in *M. ansatum* (2n = 8), as well as those in *M. chaseae* (2n = 16) (Silva et al. 2013), indicated the presence of a single *Polygonum* type of embryo sac, implying a sexual mode of reproduction. However, further morphological embryo sac analysis in a larger number of individuals from other populations of *Mesosetum* species is needed to confirm the prevalence of sexual reproduction mode.

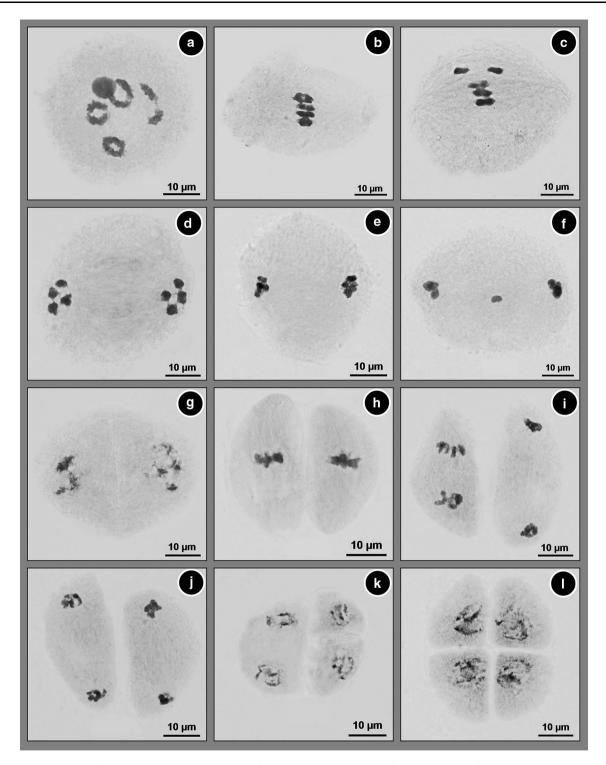


Fig. 3 Microsporogenesis in *Mesosetum ansatum*, RCO 2766. **a** Diakinesis; **b–c** metaphase I; **b** regular; **c** one pair with precocious ascension; **d** anaphase I; **e–f** telophase I; **e** regular; **f** with laggard;

g prophase II; h metaphase II; i anaphase II with asynchrony; j telophase II; $k\!-\!l$ tetrad; k with asynchronous division; l regular

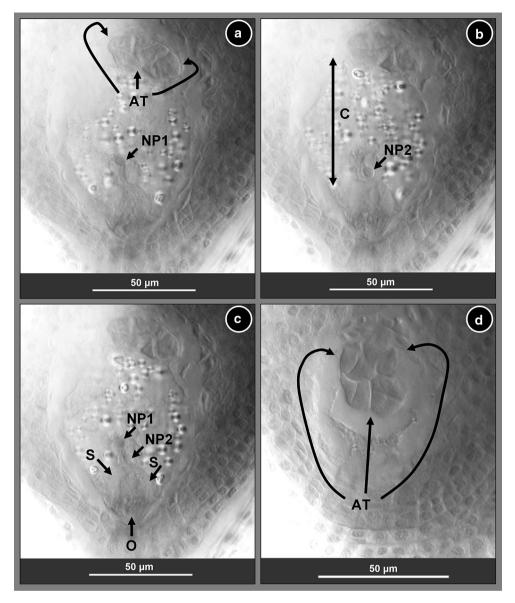


Fig. 4 Micrographs of cleared ovules of *Mesosetum ansatum*, RCO 2766. **a–c** Single embryo sac of *Polygonum* type in different focal planes; **d** aberrant embryo sac with 15 antipodals and no

distinguishing polar nuclei, synergids or egg cell. *AT* antipodals, *NP1 and NP2* polar nuclei within the central cell (C), *S* synergids, *O* eggcell

Conclusions

The present work suggests a new basic chromosome number x = 4 in the genus *Mesosetum*, the tribe Paniceae s. l. and Neotropical grasses, being the lowest reported so far. The impact of this novelty for the Neotropical grasses highlights the strategic importance of consistent cytological characterization of plants, mostly those originating from remote areas of the Tropical America. Since the full *Mesosetum* species phylogeny based on molecular data has

not yet been determined, the origin of 2n = 8 in species of the genus is poorly understood. Further studies with increased sampling within Arthropogoninae species and populations, use of molecular markers, associated with chromosome characterization (banding, full morphology and cytogenetic markers detection by fluorescence in situ hybridization) should be encouraged to improve the understanding on the origin and evolution of this very low and new chromosome number present in *Mesosetum* species.

Table 4 Species with 2n = 8 in Poaceae recorded in literature

Species	Gam.	Sp.	Tribe ^a	References	Geographical distribution		
Airopsis tenella (Cav.) Asch. & Graebn.	<i>n</i> = 4	2n = 8	Poeae	Fernandes and Queiros (1969), Albers (1975, 1980), Devesa et al. (1990b)	Genus: SW Europe and NW Africa (Watson and Dallwitz 2015); species: SW and SE Europe and N Africa (Clayton et al. 2015)		
Colpodium chionogeiton (Pilg.) Tzvelev		2n = 8	Poeae	Hedberg and Hedberg (1994)	Genus: holartic and paleotropics— mountain (Watson and Dallwitz 2015); species: E Tropical Africa (Clayton et al. 2015)		
Colpodium hedbergii (Melderis) Tzvelev		2n = 8	Poeae	Hedberg and Hedberg (1994)	Species: NE, E and S Tropical Africa (Clayton et al. 2015)		
Holcus gayanus Boiss.	<i>n</i> = 4	2n = 8	Poeae	Devesa et al. (1990a), Caixinhas et al. (1991)	Genus: Europe and Asia (Watson and Dallwitz 2015); species: SW Europe (Clayton et al. 2015)		
Iseilema laxum Hack.		2n = 8	Andropogoneae	Celarier and Paliwal (1957), Rao (1975)	Genus: Indomalaia and Australia region (Watson and Dallwitz 2015); species: India and Indo-China (Clayton et al. 2015)		
Milium vernale M. Bieb.		2n = 8	Poeae	Tutin (1982), Bennett and Thomas (1991), Bennett et al. (1992)	Genus: Holartic, Temperate boreal region (Watson and Dallwitz 2015); species: Europe, N Africa and Temperate Asia (Clayton et al. 2015)		
Milium vernum M. Bieb.		2n = 8	Poeae	Thomas (1984)	Species: Europe, N Africa and Temperate Asia(Clayton et al. 2015)		
Periballia laevis (Brot.) Asch. & Graebn.		2 <i>n</i> = 8	Poeae	Albers (1980)	Genus: Holartic; SE and SW Mediterranean; Europe; N and S Africa; Temperate Asia and Oceania: Australia (Clayton et al. 2015; Watson and Dallwitz 2015); Species: SW and E Europe, N Africa (Clayton et al. 2015)		
syn. <i>Molineriella laevis</i> (Brot.) Rouy	<i>n</i> = 4		Poeae	Devesa et al. (1990b)			
Periballia minuta (L.) Asch. & Graebn.		2n = 8	Poeae	Albers (1980)	Species: SE and SW Europe, N and S Africa; Temperate Asia and Oceania: Australia (Clayton et al. 2015)		
syn. <i>Molineriella</i> <i>minuta</i> subsp. <i>australis</i> (Paunero) Rivas Mart.	<i>n</i> = 4		Poeae	Devesa et al. (1990a)			
syn. <i>Molineriella</i> <i>minuta</i> subsp. <i>minuta</i> (L.) Rouy		2n = 8	Poeae	Devesa et al. (1990a)			
Zingeria pisidica (Boiss.) Tutin		2n = 8	Poeae	Kim et al. (2009)	Genus: Holartic, Euro-Siberia (Watson and Dallwitz 2015); species: SW Europe, W Temperate Asia and Caucasus (Clayton et al. 2015)		
Zingeria trichopoda (Boiss.) P.A. Smirn.		2n = 8	Poeae	Sokolovskaya and Probatova (1979), Davlianidze (1985), Ghukasyan (2003, 2004)Kotseruba et al. (2003), Rodionov et al. (2006)	Species: Temperate Asia, W Caucasus and Arabia (Clayton et al. 2015)		

Gam gametophytic, Sp sporophytic

^a USDA and ARS (2015)

Acknowledgments To CAPES for master's grant for the first author. To CNPq Universal Project (47 4880/2012–5) for financial support. CNPq Protax (562301/2010–6) for financial support and master's grant for the second author. To University of Brasília for financial support for fieldwork in Mato Grosso State. To José Valls for support to botanical expeditions and providing bibliography. To Sileuza Santos and Rosana Falcão for help and training in laboratory techniques in Embrapa-Cenargen. To Luciana Rebellato and Priscila Reis for essential logistic support and localization of the species in Mato Grosso state.

References

- Albers F (1975) Pollenmorphologie und Chromosomenzahlen der Poaceen-subtribus Deschampsiinae Holub. Grana 15:7–17
- Albers F (1980) Comparative karyology of the grass subtribes Aristaveninae and Airinae (Poaceae-Avenae). Pl Syst Evol 136:137–167
- Araújo ACG, Falcão R, Simões KCR, Carneiro VTC (2004) Identificação de acessos de *Brachiaria* com interesse ao estudo da apomixia facultativa. Boletim de pesquisa e desenvolvimento n. 74. Embrapa Recursos Genéticos e Biotecnologia, Brasília-DF
- Bennett ST, Thomas SM (1991) Karyological analysis and genome size in *Milium* (Gramineae) with special reference to polyploidy and chromosomal evolution. Genome 34:868–878
- Bennett ST, Kenton AY, Bennett MD (1992) Genomic in situ hybridization reveals the allopolyploid nature of *Milium montianum* (Gramineae). Chromosoma 101:420–424
- Caixinhas L, Vasconcelos T, Monjardino J, Barão AD, Ricardo CP, Martins JN (1991) Situation actuelle de la banque de germplasme des espèces endémiques du Portugal. Bot Chron (Patras) 10:603–608
- Celarier RP, Paliwal RL (1957) Basic chromosome number of four in the Subfamily Panicoideae of the Gramineae. Science 126:1247
- Chase A (1911) Notes on genera of Paniceae IV. Proc Biol Soc Washington 24:103–160
- Clayton WD, Vorontsova MS, Harman KT, Williamson H (2015) GrassBase—The Online World Grass Flora. http://www.kew. org/data/grasses-db.html. Accessed 3 Jan 2015
- Cremonini R (2005) Low chromosome number angiosperms. Caryologia 58:403–409
- Cremonini R, Ruffini Castiglione M, Grif VG, Kotseruba VV, Punina EO, Rodionov AV, Muravenko OV, Popov KV, Samatadze TE, Zelenin AV (2003) Chromosome banding and DNA methylation patterns, chromatin organisation and nuclear DNA content in *Zingeria biebersteiniana*. Biol Pl 46:543–550
- Davidse G, Pohl RW (1972) Chromosome numbers, meiotic behavior, and notes on some grasses from Central America and the West Indies. Canad J Bot 50:1441–1452
- Davlianidze MT (1985) Chromosome numbers in the representatives of the flora from Georgia. Bot Zhurn (Moscow & Leningrad) 70:698–700
- De Wet JMJ (1987) Hybridization and polyploidy in the Poaceae. In: Soderstrom TR, Hilu KW, Campbell CS, Barkworth MA (eds) Grass systematics and evolution. Smithsonian Inst. Press, Washington DC, pp 188–194
- Devesa JA, Ruiz T, Ortega A, Carrasco JP, Viera MC, Tormo R, Pastor J (1990a) Contribución al conocimiento cariológico de las Poaceae en Extremadura (Espana) I. Bol Soc Brot Ser II, 63:29–66
- Devesa JA, Ruiz T, Tormo R, Muñoz A, Viera MC, Carrasco JP, Ortega A, Pastor J (1990b) Contribución al conocimiento

cariológico de las Poaceae en Extremadura II. Bol Soc Brot Ser II, 63:153–205

- Fernandes A, Queiros M (1969) Contribution a la connaissance cytotaxinomique des Spermatophyta du Portugal. Introduction, material et techniques. Bol Soc Brot Ser II, 43:1–140
- Filgueiras TS (1986) O gênero *Mesosetum* Steudel (Gramineae: Paniceae). Doctoral Thesis, Universidade Estadual de Campinas, Campinas-SP, Brazil
- Filgueiras TS (1989) Revisão de *Mesosetum* Steudel (Gramineae: Paniceae). Acta Amazonica 19:47–114
- Ghukasyan A (2003) On the cytogenetic study of the grasses (Poaceae) of Armenia. In: Botanical Study in Asiatic Russia, vol 1, AzBuka Publishing House, Barnaul, pp 303
- Ghukasyan A (2004) Extent of karyological study of Armenian grasses (Poaceae). Fl Rastitel'n Rastitel'n Resursy Armeii 15:85–89
- Giussani LM, Cota-Sanchez H, Zuloaga FO, Kellogg EA (2001) A molecular phylogeny of the grass subfamily Panicoideae (Poaceae) shows multiple origins of C4 photosynthesis. Amer J Bot 88:1993–2012
- Goldblatt P, Johnson DE [eds] (2015) Index to plant chromosome numbers. Missouri Botanical Garden, St. Louis. http://www. tropicos.org/Project/IPCN. Accessed 3 Jan2015
- Gould FW (1966) Chromosome numbers of some Mexican grasses. Canad J Bot 44:1683–1696
- Gould FW, Soderstrom TR (1967) Chromosome numbers of tropical American grasses. Am J Bot 54:676–683
- Hedberg O, Hedberg I (1994) The genus Colpodium (Gramineae) in Africa. Nordic J Bot 14:601–607
- Hilu K (2004) Phylogenetics and chromosomal evolution in the Poaceae (grasses). Austral J Bot 52:13–22
- Hojsgaard D, Honfi AI, Rua G, Daviña J (2009) Chromosome numbers and ploidy levels of *Paspalum* species from subtropical South America (Poaceae). Genet Resour Crop Evol 56:533–545
- Hojsgaard D, Klatt S, Baier R, Carman JG, Hörandl E (2014) Taxonomy and biogeography of apomixis in angiosperms and associated biodiversity characteristics. Crit Rev Pl Sci 33:414–427
- Honfi AI, Quarín CL, Valls JFM (1991) Estudios cariológicos en gramíneas sudamericanas. Darwiniana 30:87–94
- Kim ES, Bolsheva NL, Samatadze TE, Nosov NN, Nosova IV, Zelenin AV, Punina EO, Muravenko OV, Rodionov AV (2009) The unique genome of two-chromosome grasses *Zingeria* and *Colpodium*, its origin, and evolution. Russ J Genet 45:1329–1337
- Koltunow AM (1993) Apomixis: embryo sacs and embryos formed without meiosis or fertilization in ovules. Pl Cell 5:1425–1437
- Kotseruba VV, Gernand D, Meister A, Houben A (2003) Uniparental loss of ribosomal DNA in the allotetraploid grass *Zingeria tricopoda* (2n = 8). Genome 46:156–163
- Kotseruba VV, Pistrick K, Gernand D, Meister A, Ghukasyan A, Gabrielyan I, Houben A (2005) Characterisation of the lowchromosome number grass Colpodium versicolor (Stev.) Schmalh. (2n = 4) by molecular cytogenetics. Caryologia 58:241–245
- Kuntze O (1898) Revisio Generum Plantarum, 3(2). Arthur Felix, Leipzig
- Love RA (1949) Estudos Citológicos Preliminares de Trigos Riograndenses. Circular no. 74. Secretaria da Agricultura do Rio Grande do Sul, Porto Alegre-RS
- Ma GH, Huang XL, Xu QS, Eric B (2009) Multiporate pollen and apomixis in Panicoideae. Pakistan J Bot 41:2073–2082
- Morrone O, Hunziker JH, Zuloaga FO, Escobar A (1995) Números cromosómicos en Paniceae sudamericanas (Poaceae: Panicoideae). Darwiniana 3:53–60

- Morrone O, Aagesen L, Scataglini MA, Salariato DL, Denham SS, Chemisquy MA, Sede SM, Giussani LM, Kellogg EA, Zuloaga FO (2012) Phylogeny of the Paniceae (Poaceae: Panicoideae): integrating plastid DNA sequences and morphology into a new classification. Cladistics 28:333–356
- Pohl RW, Davidse G (1971) Chromosome numbers of Costa Rican grasses. Brittonia 23:293–324
- Pozzobon MT, Valls JFM (1997) Chromosome number in germplasm accessions of *Paspalum notatum* (Gramineae). Revista Brasil Genet 20:29–34
- Quarín CL, Burson BL (1991) Cytology of sexual and apomictic Paspalum species. Cytologia 56:223–228
- Quarín CL, Norrmann GA (1987) Cytology and reproductive behavior of *Paspalum equitans*, *P. ionanthum*, and their hybrids with diploid and tetraploid cytotypes of *P. cromyorrhizon*. Bot Gaz 148:386–391
- Quarín CL, Espinoza F, Martinez EJ, Pessino SC, Bovo OA (2001) A rise of ploidy level induces the expression of apomixis in *Paspalum notatum*. Sex Pl Reprod 13:243–249
- Rao Y (1975) Evolutionary trends in the Indian Iseilema. Nature 255:220–221
- Ribeiro ARO (2013) Citogenética, reprodução e variabilidade morfológica de espécies de *Mesosetum* sect. *Bifaria* (Hack.) Chase (Poaceae: Paniceae). Master's Thesis, Universidade de Brasília, Brasília-DF, Brazil
- Rodionov AV, Punina EO, Dobroradova MA, Tyupa NB, Nosov NN (2006) Caryological study of the grasses (Poaceae): chromosome numbers of some Aveneae, Poeae, Phalarideae, Phleeae, Bromeae, Triticeae. Bot Zhurn (Moscow & Leningrad) 91:615–627
- Schapova AI (2012) Evolution of the basic chromosome number in Poaceae Barnh. Russ J Genet (Appl Res) 2:252–259
- Sede S, Escobar A, Morrone O, Zuloaga FO (2010) Chromosome studies in American Paniceae (Poaceae-Panicoideae). Ann Missouri Bot Gard 97:128–138
- Silva LAC, Pagliarini MS, Santos SA, Silva N, Souza VF (2012) Chromosome number, microsporogenesis, microgametogenesis, and pollen viability in the Brazilian native grass *Mesosetum*

chaseae (Poaceae). Genet Molec Res 11:4100–4109. doi:10. 4238/2012.September.12.1

- Silva LAC, Pagliarini MS, Santos SA, Valle CB (2013) Stigma receptivity, mode of reproduction, and mating system in *Mesosetum chaseae* Luces (Poaceae), a native grass of the Brazilian Pantanal. Genet Molec Res 12:5038–5045. doi:10. 4238/2013.October.25.2
- Sokolovskaya AP, Probatova NS (1979) Chromosome numbers of some grasses (Poaceae) in the U.S.S.R. flora. III. Bot Zhurn (Moscow & Leningrad) 64:1245–1258
- Swallen JR (1937) The grass genus Mesosetum. Brittonia 2:363-392
- Thiers B (2015) Index Herbariorum: A global directory of public herbaria and associated staff. New York Botanical Garden's Virtual Herbarium. http://sweetgum.nybg.org/ih/. Accessed 2 Jan 2015
- Thomas SM (1984) Notes on *Milium vernale* Bieb. (Gramineae) in Guernsey. Watsonia 15:113–116
- Tutin TG (1982) Milium vernale Bieb. In: Moore DM (eds) Flora Europaea check-list and chromosome index. Cambridge University Press, Cambridge, p 342
- USDA, ARS [National Genetic Resources Program] (2015) Germplasm Resources Information Network—GRIN (Online Database). National Germplasm Resources Laboratory, Beltsville, Maryland. http://www.ars-grin.gov/cgi-bin/npgs/html/family. pl?897. Accessed 03 Jan 2015
- Valle CB, Savidan Y (1996) Genetics, cytogenetics, and reproductive biology of *Brachiaria*. In: Miles JW, Maass BL, Valle CB (eds) Brachiaria: biology, agronomy and improvement., Centro Internacional de Agricultura Tropical—CIAT, Empresa Brasileira de Pesquisa Agropecuária—EMBRAPA, Cali, Colombia, pp 147–163
- Watson L, Dallwitz MJ (2015) The grass genera of the world: descriptions, illustrations, identification, and information retrieval; including synonyms, morphology, anatomy, physiology, phytochemistry, cytology, classification, pathogens, world and local distribution, and references. Version 12 Aug 2014. http:// delta-intkey.com. Accessed 3 Jan 2015