Primroses

Winter 1978

#### **American Primrose Society** Quarterly Winter Issue 1978

Vol. 36, No. 1

Copyright 1948 Entered 2nd Class Tacoma, Wash.

#### Editors:

Cyrus and Rita Happy 11617 Gravelly Lake Dr. SW Tacoma, Wash, 98499

#### In this issue

- Hybridizers
- P. rusbyi
- Charles Gilman
- New clubs
- P. elation
- Beginner's Luck
- P. broadheadiae
- Judges
- Dicksons'
- Spinach days
- Letterbox
- Artificial light
- Official business
- Market place
- Diary 36

# Quote, Unquote

The future of the Double Primrose depends, indeed, upon diligent search in old Irish and in Scottish gardens. There are, by now, a good many persons engaged upon this pursuit. At the moment, it is the Scottish gardens that may have the most to yield, since Ireland in the last ten years has been extensively combed for Double Primroses and Polyanthuses. Before the War they grew in Ireland in great profusion. One Primrose grower wrote that, before 1914, old plants could be bought by the dozen and in limitless quantity. There are persons who remember, in their youth, seeing whole quarter-acre plantings of the rarer forms, many of which are now extinct and unobtainable.

-from Old Fashioned Flowers by Sacheverell Sitwell Great Britian: 1939

#### On the cover

Mrs. Corydon Wagner Sr. has devoted her skill and knowledge in creating at Tacoma, Wash., one of the outstanding private gardens in the United States. It features formal border, clipped boxwood hedges, a gazebo, pool, superb rhododendron collection-but it is accented by its fine collection of alpine plants and primulas.

Who will be the top American hybridizer for 1978?

If you think you qualify, bring your plant to the national show for judging on April 8 and 9 at Tacoma. If that's not the right blooming season for your hybrid. send a color photograph and description to the editors by June 1, 1978.

Winner of the award will be announced in the summer quarterly.

#### Who has the bowl?

Somewhere there may be a yin/yang bowl trophy awarded to an APS member who has created a "truly American plant." Who knows about the bowl and the award?

Roland E. Cooper of Essex, England, presented the bowl to the society in 1961. At that time he announced that the American grower producing the "most splendid result in any one year may be considered for the yin-yang award for that year."

Cooper's award was to be given only for plants developed from American primulas. The regular APS award includes plants produced from any hybridizer's work.

#### American crosses only

Cooper stressed that a true American hybrid would be a cross between American species. He offered some tips for successful crosses.

Cooper suggested germinating pollen grains of American species in a 20 per cent sugar solution. By checking development through a microscope, the grower can see how long the pollen tubes grow. He can then decide whether the tube is long enough to fertilize another species as it reaches down to the ovule.

"Growing the pollen in sugar solution shows a surprising difference of size and



Painter's mark on Chinese bowl.

# Hybridizer awards

length of that tube among different species," Cooper wrote.

#### Check chromosomes

Chromosome charts indicate that crosses between American species are possible. Most American primulas have a uniform count of 44 chromosomes.

Hybridizers who want to compare chromosome counts may refer to the chart published on page 8 and 9 of the 1974 spring quarterly.

#### "Glorious freak"

In case there's a mismatch of chromosomes a cross could produce a "most glorious freak," Cooper pointed

Successful fertilization is sometimes possible between different species, and whoever made some special cross earned Cooper's Chinese bowl.

Who has it?



# Harvard records Mexican P. rusbyi

by G. K. Fenderson

Recently I visited Grey Herbarium at Harvard University to study native American primulas of the section parryi. Two specimens, identified as P. rusbyi, Green caught my attention.

They had been collected in northern Mexico.

#### Too confined?

The detailed monograph of the genus by Smith and Fletcher forms the basis for all current study. It gives the distribution of P. rusbyi as "confined to the mountains of Arizona and New Mexico."

The two specimens I found at Harvard certainly appeared to be identified correctly when I compared them with material which had been collected in the United States. Both specimens collected in Mexico did have distinctly tapering leaf blades which diminished to very slender petioles, but some individual plants from Arizona and New Mexico exhibited a similar leaf shape.

#### Mexican P. rusbyi

If the plants are P. rusbyi—and it seems likely—the Harvard information may extend the known distribution of P. rusbyi.

P. rusbyi is a rosette-forming perennial which arises from a stout rhizome. Leaves, inclusive of the petiole, are 4-15 cm long, of which 3-8 cm is a leaf blade of 1-2.5 cm in width.

#### Nivales-like leaves

Leaves have the general appearance of a primula of the section nivales. They are elliptic or narrowly oblong to spathulate. They are somewhat leathery and usually are rounded at their tips, but they may taper to a point on some individual specimens.

The leaves taper toward the base and are margined with distinct small points between shallow scalloping. Leaf surfaces, especially the lower, are thickly covered with small glands; they are without farina.

The mid-rib is broad and conspicuous on the lower surface, but few other veins are distinct. The petiole is visibly winged and sheathlike at its base and may be shorter than or equal to the leaf blade. In some forms the petiole is distinct, and in others it merges imperceptibly with the leaf blade.

#### White farinose

The 6-20 cm scape is white farinose or glandular in its uppermost portion and carries a 4-12 flowered umbel. The bracts, which overlap at their bases, are inconspicuous.

The 4-8 mm calyx is tubular to tubular bell shaped and cut for one third to one half its length into lanceolate pointed lobes often tinged with purple and with five lines of white farina. The corolla may be in shades of rose, magenta or deep purple with a yellow eye. Often a bright crimson ring surrounds the eye.

#### Maybe ringed throat

There may or may not be a raised ring at the throat, and both long and short styled forms of P. rusbyi are known to occur. The narrowly cylindrical, pale green, reddish stripped tube is two or three times as long as the calyx and flairs slightly above the point at which the stammens are attached.

The corolla limb is from  $1.5-2.5\,\mathrm{cm}$  in diameter with broadly heartshaped notched lobes. The calyx exceeds the capsule.

P. rusbyi at its best is a well proportioned, generously flowered plant and one on which further effort should be expended toward its successful cultivation.

#### REFERENCES:

The following material is as it appears on the two sheets of P. rusbyi examined at the Grey Herbarium.

Primula rusbvi No. 137 of W.P. Hewitt

Locality: 28°-15' N / 108°-17' W, Pinos Altos,

State of Chihuahua, Mexico.

Habitat: "full cliffs, west facing andersitic, associated with moss, Begonias No. 138 and 139."

Notes: "found only on cliffs 1/2-1 km South West of Santo

Nino Mine, apparently neither widespread nor abundant."

Altitude: 7,500 ft.

Date: July 14, 1946

P. rusbyi No. 18945 of Francis W. Pennell for the Academy of Natural Sciences, Philadelphia

Locality: "Barranca Colorado"

Sierra Gazachic,

35 km South West of Minaca,

State of Chihuahua, Mexico

Notes: "crevices and ledges of rockaltitude 2300-2500 meters."


Date: Sept. 16-17, 1934

Smith and Fletcher: The Genus Primula, Section Parryi, Trans. Royal Soc.

Edin., Vol. LXI, Part III, 1947-48 (No. 22) 649

Kris Fenderson, president of the eastern chapter, is a landscape gardener. His address is Grout Hill, South Acworth, NH. 03607

# Charles E. Gilman lived 'admirably'



Charles E. Gilman

The regret we feel at the passing of Charles E. Gilman in Oakland, Calif., on Aug. 29, 1977, is mitigated by the knowledge that he lived his eighty years admirably, ideally, happily.

He was the Quarterly's third editor, starting with the 1956 fall issue, edited in Redmond, Wash., and ending with the 1960 spring issue in Los Gatos, Calif. His love of primroses and facility with words came to light in the bulletins of the Washington State Primrose Society.

At Primrose Corner in Redmond he and his wife, Alice, grew beautiful primroses and made many friends who are still close, still appreciating Mr. Gilman as a quiet, scholarly man with a deep sense of humor. Born in Massachusetts, he leaves friends and relatives, both east and west, saddened at his leaving but grateful for having known him.

Florence Bellis

# Two clubs form: east, west

Two new primrose clubs have been formed, one in the east and one in the west.

Richard Critz reports that 30 gardeners met Nov. 10 at the Pennsylvania Horticultural Society head-quarters to form the Doretta Klaber Chapter.

Members planned a Jan. 26 meeting in Exton, Pa., and they announced their participation in the annual meeting of the Eastern Chapter on April 29 in Wayne, Pa.

Interim officers are Critz, 1236 Wen-

dover Ave., Rosemont, Pa., 19010, and secretary-treasurer Marie Bertolette, 519 Woodside Ave., Wilmington, Del., 19809.

In Washington Mrs. Bill Bronow of Poulsbo has helped to organize Kitsap County Primrose Club. Club members have now elected officers: Charlotte Simpers, president, 6733 Jarstad Dr., Bremerton, Wash., 98310: Dan Dahl, vice-president, Rt. 4, Box 515, Poulsbo, Wash., 98370 and Lorene Klamke, secretary-treasurer, Rt. 4, Box 655, Poulsbo, Wash. 98370.



P. elatior (oxlip)

Good and bad

# Growing elatior

by Dr. Ralph Benedict

Growing the elatior is good - and

Most years the elatiors (oxlips) bloom earlier in the Midwest than any of the other vernals or their hybrids. But by summer they look awful.

Most subspecies, including leucophylla, reysrecthii, cordifolia and carpathica, are not evergreen. They have only a resting bud in the fall.

#### No fall growth

Pallasii, intricata and some of the varieties remain somewhat evergreen in wet years. They don't make fall growth.

I have never raised pseudo-elatior or lofthousei, so I can't describe their evergreen nature.

The elatior habit of dying back in mid-

summer hurts their value as garden plants for large plantings. I suggest using them in small plantings with other plants that will make the area attractive during the time the elatior are dormant. In the spring the elatior will reward with some blooms

#### Evident faults

Faults of the elatior are evident in the early juliae crosses. Elatior and its subspecies and the juliae species both die away above ground in midsummer in the Midwest. They do not make fall or winter growth in the normal year.

I have a bed of these old hybrids -Dorothy, Julia, Wanda-about 30 types. By mid-July they are a sad sight. Very few healthy leaves remain.

By using more vulgaris (acaulis) blood, you will get plants that remain evergreen all summer. They will bloom heavier and make better garden plants.

#### Try garryard

If you use garryard blood, you will get beautiful dark leaves that will stay all summer and fall. Use garryard as the pollen parent. It is hard to pollinate as a seed plant.

Cowichan strains also will give you healthy foliage on your julianas.

The only fault of these crosses, I feel, is the longer-type leaf that results. These are not wanted on show plants.

#### Garden plant is first

In the Midwest the garden plant has to come first. The goal of the breeder has to be to produce "vernal primroses" that will bloom well in the spring, withstand the heat of July and August and then survive for several

The show-type plant must be kept in mind, but it must be secondary to garden plants here. Only by keeping our perspective can we have a plant that the general gardener will be interested

#### A question

I do have a question about elatior. Four years ago I planted seeds from the APS seed exchange of elatior ssp. cordifolia and carpathica. Cordifolia has very dark, heart-shaped leaves as it emerges from the ground in the spring. Later the leaves turn a normal green. The carpathica has very dark bright yellow flowers.

Are these normal colors for these subspecies? Can someone explain this for me?

Dr. Benedict, a veterinarian, contributes regularly to the quarterly to discuss growing tips for the Midwest. His address is 14 Alpine Ct., Wilson Lake, Hillsdale, Mich. 49242.

# Far North Gardens offers seed

more than 1500 different kinds Including

42 Primula species 90 House plants 58 Gentians 48 Violets

Get the new 1978 catalog now for only 50 cents (deductible). It lists seed and transplants of 45 Barnhaven Hybrid Primroses and other treasurers.

#### FAR NORTH GARDENS



15621P Auburndale Avenue Livonia, Michigan, 48154

# **Beginner's Luck**

10

# —with Tony



I want to have my plants ready for the show. What should I do?

Your seedlings are husky single crowns and really look good. Here is how to turn out winners.

1. Keep slug bait around the plants at all times.

Apply a weak solution of all-purpose liquid fertilizer twice before the first of March. Schultz's is good, since it is not top heavy with nitrogen. Too much nitrogen would bring on many leaves and few flowers.

3. Early March will bring healthy new leaves. Pull or cut off the old damaged foliage. Keep the plant clean. Take off precocious blooms.

4. Five or six weeks before show time switch to Liquinox 0-10-10 or a similar product. This forces almost all growth to the developing flower buds and the supporting root system.

5. If frost threatens during the last weeks before show, cover plants with newspaper or fir boughs until the weather moderates.

6. Start digging and potting your plants at least a week before show. Balance the size of pot with size of plant. Remove damaged and spent leaves and flowers.

7. Bring the potted plants to the open porch. Beware of hot sun. Continue to groom plant. Give a last watering with 0-10-10.

8. At the show entry table make sure your plants are entered in the right class. Give last minute attention to grooming and pot wiping. Good luck.

# NATIONAL AURICULA AND PRIMULA SOCIETY — Northern Section

Invites all Auricula and Primula Lovers to join this Old Society Membership of \$4.50 per year includes Year Book

Hon. Sec. David G. Hadfield 146, Queens Road, Cheadle Hulme, Cheshire SK8 5HY England

# **SEEDS BY ROSETTA**

#### 

#### AZALEAS:

ROSETTA JONES-6214 So. 287th St.-Kent, Wash. 98031

# A-1 SPRAY SERVICE

9716 26th Ave. So., Tacoma, Wash.

588-2363



We can service any of your pest control needs in Western Washington.

- Weed Control
- Insect and disease control
- Aquatic pest management
- Household pest control
- · Ornamental insect and disease control
- Shade tree service

Member of: International Pesticide Applicators, Inc.

11



The good old days and Mr. Broadhead's primrose

by Wilbur Graves

P. angustifolia, pictured, represents P. broadheadiae in higher elevations in the West. Broadheadiae grows a little larger and often has several flowers to a scape.

I walked toward the farmhouse, seeing so much green in contrast to the hillsides we had just left in eastern Washington. Late spring flowers dotted the green with color.

Then I saw it — a blue flower new to me. It was as if a piece of the sky had fallen. Each short stem, was topped with a five petal floret, nestled against a rosette of rather pale green leaves.

#### The favorite

My aunt told me this plant was a primrose and of the half-acre devoted to many kinds of flowers this was a special favorite. It was soon to be one of mine.

Shortly after this Memorial Day weekend jaunt, we left eastern Washington for the milder climate of Puget Sound.

Aunt Millie shared slips of roses, daffodil bulbs and even a piece of that sky-blue primrose! And, having found an eager ally, plant wise, she seized every opportunity to visit each grower of primroses to be found.

#### **Finding primroses**

Ferrying across to the Kitsap peninsula, we passed the fishing village of Gig Harbor. It was difficult to read road signs with the lacy vine maples, graceful hemlock and cedar trees drawing my attention.

Nearing Port Orchard we turned down Mullenix Road. We were met by a bespectacled matron with a decided English accent. Ethel Mullenix.

It was here that I, as well as my aunt, became acquainted with Primula vulgaris. old double sulphur, green and gray edged auriculas and a plant from the original cowichan, a velvety black-red polyanthus without the yellow center most primroses then had.

#### Pins and thrums

There were other excursions, one to the primrose show at Winlock, a small town some 40 miles south. It was here I learned from a judge that while thrum eyes were preferable to pins in auriculas and gold lace polyanthus, it was not so with garden plants where that feature could not be seen across the yard, and thusly was not considered when they awarded best plant in the show to a huge brick red polyanthus with very prominent pin eyes!

As the years passed my love for the primrose family grew to an insatiable passion. Trying every kind I could lay hand to or locate seeds, I always hoped for a plot of land where I could make them all happy.

#### Turning to natives

When seeds of the many exotic species became more and more difficult to find, I turned to our native kinds.

Having learned that the "mossrose" that grew on the north side of the hills behind my home in eastern Washington was indeed Douglasia montana and the "rock lily" was Lewisia tweedyi, I realized that whatever primula I found would surely be of singular beauty.

Failing in my quest to find the violet (color) and scented P. cusickii, I was determined to locate P. broadheadiae

#### Search for broadheadiae

I traveled to the valley near Gooding, Idaho. It was just after the snows were gone, but the ground was still wet.

It was to be my introduction to gumbo soil as well.

Near the road and scattered amid sagebrush were little clumps of bright reddish-purple flowers. I had a wooden flat, a bucket and trowel. I carefully took a plant from this group and one from that, hating to disturb the plantings though rough-plowed ground nearby indicated "progress" would use less care.

#### Soil oozes

The flat was soon full, but the soil was

oozing together like so much thick gravy. I had only to push the clumps together to be able to squeeze in "just one more" plant.

I was so elated with my find that it didn't occur to me until the last plant was in the flat how tired I had suddenly became. My feet felt like so much lead.

Then only did I see and realize what had happened. Each sortie to the road with plants to be flatted let the mud dry on my shoes just enough to pick up another layer to add to the one preceding.

#### Gumbo

At the end these layers not only increased my height, but they had protruded past the edges of the soles. Had I fresh cement to make an impression in, I'm sure an elephant could not have done better!

Unfortunately that cursed gumbo, which was almost impossible to remove from my shoes as it dried, is the reason P. broadheadiae is not in cultivation now.

When the summer's heat dries out the soil the primula in its natural habitat dies back to a tiny green resting bud, getting just enough moisture (morning dew and infrequent rains) to maintain life until the following spring's melting snows allow the luxury of sustaining growth of new roots, leaves and flowers.

#### Right and wrong

Had I to do it again, I would use about two parts of my own soil to eight of sharp sand and grit as well as the rain shield I did use. The gumbo soil placed in my Puget Sound yard absorbed enough moisture from the air to trigger plant growth in the late fall. Weakened by too much moisture and too little sum, the little plants died during the first cold spell.

Perhaps I can try again one day.

Wilbur Graves, a professional gardener at Tacoma, Wash., has a deep interest in primula and alpine plants.

# APS lists certified show judges

Two dozen judges have been certified or recertified by American Primrose Society following classes and examinations.

Included on the roster of persons qualified for judging APS, chapter and affiliated club shows are the following:

Anita Alexander, 35180 SE Hwy. 211, Boring, OR; Loie Benedict (instructor), 30805 112 Ave. SE, Auburn, WA; Helen Berg, Rt. 1, Box 20, Mt. Angel, OR; Doris Burge, 2318 14th, Forest Grove, OR; Dorothy Dickson (instructor), 2568 Jackson Hwy., Chehalis, WA; and Ludy Dines, 9017 18th Ave. NE, Redmond, WA.

Others are Ernest Gates (instructor), 5159 SW Childs Rd., Lake Oswego, OR; Cyrus Happy (instructor), 11617 Gravelly Lk. Dr. SW, Tacoma, WA; Thelma Genheimer, 7100 SW 209th Ave., Beaverton, OR; Ruth Huston, PO Box 42, Gig Harbor, WA; and Cleata Johnson, 6024 197th Ave. E., Sumner, WA.

Also listed are Rosetta Jones, 6214 S. 287th St., Kent, WA; Ron Kessel, 29410 117th Ave. SE., Auburn, WA; Margaret Mason, 4216 SW Bernard Dr., Portland, OR; James D. Menzies, 765 10th Ct., Fox Island, WA; Margaret Obersinner, 7886 N. Howel Rd., Silverton, OR; and Cheryl Oenning, 5509 N. 40th, Tacoma, WA.

Other certified judges are Al Rapp, 4918 79th Ave. W., Tacoma, WA; Vickey Sauer, 13631 196th SE, Renton, WA; Francis Schermerhorn, 8141 SW 47th, Portland, OR; Dorothy Springer, 7213 S. 15th St. Tacoma, WA; Tony Trujillo, 11617 Gravelly Lk. Dr. SW., Tacoma, WA; Mildred Washburn, 2905 SW 209th Ave., Aloha, OR; and Mrs. A.E. Young, Rt. 1, Box 86, Lakebay, WA.

APS officials urge judging chairmen to include an experienced judge with recently-qualified ones on show teams.

#### Gold Laced Seed

plus

Exciting new

"Blue Ribbon Primula Crosses" For 1978.

Send For Descriptive Seed List.

Earl Welch 15234 - 40th Ave. South Seattle, WA. 98188



# Creativity at Chehalis

A trip to Herb and Dorothy Dickson's nursery demonstrates the truth of "necessity is the mother of invention."

At Chehalis Rare Plant Nursery, Chehalis, Wash., the Dicksons are deeply involved with primulas. That's involvement that goes back 25 years. The nursery also includes other specialties: daylilies, dwarf conifers, Japanese maples and a vast collection of dwarf and alpine plants.

That's a lot of nursery for two people to care for. They have devised systems to make the work easier.

16


By their roadside stand Herb built this

covered alpine plant display. The plants thrive in proper soil mixtures in the hollow concrete blocks. Primulas, lewisias, dianthus, dwarf bulbs — all put on a show over a long season.

Seed of hardy primula and alpines is germinated outside. Seed pans are covered with patches of white cloth (old sheets?) weighted with a few pebbles. Cloth is removed after germination.

Covered pans are sprayed regularly in the dry season. Natural freezing and thawing cracks seed coats and starts growth.







2923 JACKSON HI-WAY CHEHALIS, WASHINGTON 98532 (206) 748-3662



Mary Micrank s

For an ardent primrose lover, I had inauspicious beginnings. I remember that as a child I really resented all those clumps of flowering spinach that my family insisted on planting out with the much nicer mats of aubretia and campanulas in the shady rock garden. The flowers were all right, but those leaves!

The primroses were of course the typical polyanthus available at local nurseries. But for me, primroses meant spinach until I reached my teens. I had seen a few pictures of more unusual primulas that had shaken my faith at the time, but it wasn't until I found my first alpine meadow studded with hundreds of Fairy Primrose (Primula angustifolia that I was converted.

#### P. parryi did it

When I came across my first subalpine freshet overhung with gargantuan clumps of Primula parryi, my fate was sealed. I was doomed to become a primrose lover. I have never tried to grow Primula parryi again after my first transplanted clump was devoured overnight by slugs, but these two most common Colorado primulas remain my favorite species. After all, they opened the floodgates.

Like most APS members, I first grew primroses which were gifts and purchased plants. There are a number of fine rock gardeners in my neighborhood who had a few unusual sorts in their gardens, and two auricula fanciers I met by accident lived a little further away.

#### They survived

I ordered every primrose in the few catalogs at my disposal—and an unbelievably benign deity must have overlooked those initial plantings four and five years ago. Those gifts and mail-borne plants all survived my haphazard planting

and lived to bloom spectacularly the next spring.

I've learned that primulamania is not easily quenched, however. A careful rereading of Farrer and the discovery of Doretta Klaber's delightful book sent my ambitions soaring, but where could one get all those fantastic plants? When I noticed an advertisement for the APS, I joined immediately and the first seedlist I received read like the purest poetry (have you ever noticed how pretty the names of primulas sound?)


#### Lots of APS seeds

I ordered as much seed as I dared (not to be embarrassed by overindulging) and to my horror I noticed that half my seed pans were given over to primulas. The horror turned to delight when the primulas sprouted faster and grew more vigorously than the other perennials. I have been continually amazed ever since in that seedling after seedling, plant after plant, the primulas have proven easier to grow and bloom than the literature threatens.

#### 'My favorite'

In the garden primulas have exceeded my greediest imaginings in color, fragrance and variety. Of course, they have become my favorite genus. I've come a long way from my spinach days, and polyanthus are even more common now in my garden than they were in my childhood days.

I should wait a few decades and watch my plants evolve over generations in the garden, but since I am a rank beginner still, I feel justified in writing a short account of my experiences before I am altogether compromised by the fastidiousness of expertise. Since I live in a region where few people grow anything but polyanthus, and I am perforce the



P. reidii liked dry winter

19

Spinach days are over

by Panayoti Peter Callas

most vocal enthusiast for literally hundreds of miles in any direction, I'm not afraid of offending anyone. I hope that similarly isolated primrose lovers will be heartened to hear of the success of some of my experiments in a relatively uncharted region for the genus.

#### Like pioneering

Isolation provides a curious consolation: you feel that your individual efforts are like pioneering ventures that might lead to a significant discovery. Nothing can really replace the companionship, the feeling of community that primrose-growers feel in more favored regions—but I hope that this may develop in time.

I notice that my gardening friends are tending the seedlings and starts I give them with each passing year with ever increasing reverence! Several are starting to order primula seed on their own, without any prompting.

#### Colorado is No. 1

I am convinced that Colorado, at least the narrow belt of foothills between the plains and mountains, is one of the best regions for growing primulas in America. The semi-aridity of our climate is easily counteracted with irrigation and careful soil preparation. Of the commonly grown primulas, the section vernales suffers the most (spider-mite seems especially prevalent here).

Our high elevation (5,600'), intense sun, dry but cold winters and dry summers devoid of any mugginess (whose heat is tempered by afternoon cloudiness and thunderstorms) are positive boons for growing many members of the genus. In addition, my house is situated literally in the shadow of the first rise of the Rockies, which has an added cooling effect. It is in an old neighborhood

overgrown with mature trees that help mitigate our climatic extremes.

#### Easy ones first


The first species I attempted were fortunately among the easiest: P. sieboldii, P. juliae, P. denticulata and P. japonica. The first two have subsequently been repeatedly divided and shared, and the last two were such terrific self-sowers in the choicer beds that I've been forced to exile them to unhappier spots in the garden.

After growing a number of garden auriculas I wanted to try the European mountain species. Plants of P. marginata and its hybrids, P. hirsuta and a number of P. x pubescens delighted me so much after several years of growing them that I have managed to grow a number of other species from APS seed (they are painfully slow) and obtain more interspecific crosses.

#### Surprises happen

Now that P. marginata has begun to cascade a bit from crevices in the prescribed manner, I wish I had it by the bushel. The greatest surprise has been P. allionii, which I had planted out with trepidation. It has weathered several summers and winters and bloomed well. I feel confident that all the mountain primulas could be adapted in time to my climate.

I have been pleased year after year with the various colors and forms of P. sieboldii that I finally decided three years ago that more of the section might endure my climate. My first seedling P. polyneura and P. saxatilis have already bloomed, and husky seedlings of P. heucherifolia, P. cortusoides, P. geraniifolia have joined them this past year from APS seed. I am certain now that these will be reliable here.



P. clarkii - a favorite

#### Watch it spread

P. kisoana has made it through its first winter here, and I am anxious to watch it spread. I am so fond of this section that I would still count primulas my favorite plants if no other sections existed. But they do exist.

The farinose section grows well, especially P. frondosa which has proven quite permanent and showy. I finally have found the two Colorado representatives of the section this past summer in the mountains: pale pink P. incana and the tiny flowered P. egaliksensis. My favorite farinosae, however, are P. clarkei and P. X Peter Klein—both of which are easy here under typical primula culture.

#### Asiatics like it too

the pleasantest surprises have been among the asiatics, however. I had avoided trying them because of the many terrifying warnings about their sensitivity to cold and moisture and drouth and everything else.

A visit to Herb and Dorothy Dickson's

nursery two years ago changed all that. although they didn't know me from Adam, they sensed my passion for primulas, showed me around and pressed a plant of P. reidii on me as I left. I was certain it would expire as soon as I reached the Colorado border, but the Dicksons realized that the dry winter conditions in my garden were precisely what the species needed.

#### Dubious - but reverent

I planted it dubiously, but reverently (and in a choice spot, just in case), and the single plant resulted in twin clumps the following spring graced with the loveliest flowers I have ever seen or smelled. There are four buds poking through the pebble mulch this winter. A single year's luck has convinced me that I will never want to be without it.

Primula capitata seedlings came through the winter with ease and bloomed prolifically the following year. It was summer, not winter, that killed my Primula edgeworthii.

#### Even sikkimensis

The great white hope for me among the asiatics are undoubtedly the sikkimonsis section. Three color forms of P. alpicola, P. sikkimensis and P. ioessa have come up so easily from seed, grown up so quickly and established with such ease that I was filled with pride and excitement my first year.

I planted dozens of seedlings of these all over my yard. The next spring I was crestfallen. All the primulas were blooming, no sign of the sikkimensis group!

#### Just late

The literature fails to mention that these are horribly late in emerging. When they emerged, they emerged in mass and with vigor. Most bloomed a year after sowing. The robust foliage and cabbagy health of these plants has really impressed me—and every plant survived the winter and the summer both.

This winter I am anxiously awaiting the results of many more species I have tried

from seed in 1977. I am no longer doubtful that a large proportion will emerge and flower, but I hope I don't sound overweeningly complacent.

#### Try, try again

I have learned from repeated failures that the nivales section, for instance, will germinate but refuse to grow more than an inch in height before gasping their last in the dry Colorado air. Petiolarids too will be difficult in my dry climate. And such a reputedly easily plant as Primula secundiflora simply refuses to grow for me although I germinate and grow many seedlings every year.

I refuse to be discouraged even with these and will try again and again. Even if I fail, there are hundreds of other species and countless hybrids to console me in the future. Spinach is an acquired taste.

Panayoti Peter Callas, an enthusiatic new contributor to the quarterly, lives at 922 12th St., Boulder, Colo., 80302.

#### Wait for P. kisoana to spread





# Letterbox

#### Dear Mr. and Mrs. Happy:

We live at 3000 feet in Blue Ridge Mountains. Cold winters and usually cool summers. Primroses do well here.

One thing I do hope is members will be more willing to share their plants. I tried every grower I knew of in APS some years ago and was never able to get one named auricula. I finally got named plants from England and Scotland of alpines and shows. I do have a good collection now and hope soon to build a store up. It has been slow, but I have sent plants to three overseas countries and three friends here. I also have promised six others. This way I feel friends are made and the society will prosper. I might add I would never charge for a plant either.

Since I correspond with 22 people overseas and in the USA, some of the best growers, I do get first hand information on plants; and I could never tell anyone how much I enjoy it and appreciate help and information so freely given.

I am now working on my own breeding of auriculas. I have more than 3000 seedlings I hope to see bloom in 1978 and about 2000 to bloom in 1979. Also grow primula and gold lace, doubles, etc. I hope soon to have some good seed.

To my delight a friend in California sent me some old double primroses I have searched for many years. I felt very humble to get them.

I am 44 years old. Wife and two children. We all love primulas.

James F. Long Rt. 1 Box 1 Marion, Va. 24354

#### Dear Editors:

I am enclosing a snapshot of a frilled primrose. It came in a lot of Pacific Giant seed. I have grown a few primroses since about 1972 but never have seen any like the one pictured. I would like to know if it is unusual.

Sincerely yours, Louis A. Hindla Landscape Gardener Church St. Bohemia, NY 11716





#### Dear Cy and Rita:

Hope you have a good year ahead. We have been married for 50 years this last May.

The marginata look so pretty and buds are showing. It's fun to see what the seedling will look like in spring. One might be something different.

We sent dues in for our library here in Milwaukie. Maybe others would if it were suggested. One always hopes someone will see it and become a member.

Best Wishes, Ivanel and Orval Agee 11112 SW Wood Ave. Milwaukie, Ore. 97222

#### Dear Susan Watson,

(who kindly shared with the editors)

Miss Takuma (Mrs. Baylor wrote about her in the fall quarterly) is one of my garden friends. She is a young, nice lady with good knowledge of plants.

Jintsu-riki is an interesting flower form; serrated petals, half-closing, outside red, inside white. Ginkujaku is white. Koroho is also white. Makino hana is one of the reddest of the P. sieboldii although there is no true red yet for this primula.

Musashino is magenta pink, a rather simple flower but it is very fertile. Shirowashi is white large flower with purple tube. It is a very old variety but it is still excellent.

Snow Flake was raised by Mr. Balcom, the ex-president of the American Primrose Society. He gave me a piece many years ago and I have given to many friends the piece. Uryu is a large, soft pink, nicely serrated petals.

My friends here are so much wanting seeds of foreign plants, and they will be very happy to try them in the future if your friends have enough to spare.

Best wishes to you all.

Sincerely, Dr. Shuichi Hirao 3-14 Yamanone, Zushi, Kanagawa, Japan

Speaking of Susan Watson, we hope she won't mind our sharing part of her letter with all of you.

#### Dear Cyrus and Rita:

Thank-you for your words about Jim. Just right. I've been fortunate, as I was in the time of my mother's death, in feeling grateful for the past, for Jim and I had a real marriage which was delightful, interesting. Two old people being younger for each other. As Jim said, only last year, "Anyway, together we are one good man." . . .

I wish I know some botanical student. I have enough photostatic and other material together for the basis of a master's degree and a working knowledge of how to go about a consequent doctorate—all in primulacea—also gentian, erythronium synonomy now on microfilm at Smithsonian, hardy orchids, violets, half work on pines.

Blessings on you both, Susan Watson Brunswick Beach Box 3, Lions Bay, B.C. Canada VON 2EO

# The endless summer. Garden Domes make it happen.

Add months of summertime to your garden in just one hour, the time it takes to put up a Fabrico Garden Dome. Long after the growing season has passed, your vegetables and flowers will continue to



flourish in the warmth and sunshine gathered under the clear polyvinyl enclosure. And, happy thought, you'll be free of nibbling rabbits and pesty bugs and insects.

Keep sowing a good three months longer each year. All because summer never ends under a Fabrico Garden Dome. Write or phone for information and a free brochure.

# **Fabrico**

It's not a miracle. It's a Garden Dome. 1300 W. Exchange Ave., Chicago, Illinois 60609 312/254-4211

and the second constitution of	MANAGEMENT AND CHIC	ULATION
	6. PUBLICATIO	0. NO.   1. NATE OF PARSE
Allerdon, Anthesen, Sersed years	F F F E Z	et to 27 Jan 1977
& times a year	A DE OF GRADES FOR	at the members
A LOCATION OF RESIDENCE STREET OF PUBLICATION STORY CO.		ar lye, sensing
11017 Gravelly Lake Dr Tacon	e, Jach, 98499	
Tibly Touth No. Airming. "sen.	WED'S	Fac process
NAMES AND LOSSING TO ADDRESS OF T	PURCIONER ASSESSMENT	nine en la la
fmericen scinrage, primule a furi		
prof Topy, 11617 Servelly 18. 12	r. T. Penne, Dec	h. 98499
	irkland, wash. 66	
Control of the contro		
The effect that the same and the same		
*mericen Frierote, Frieul* A *uricul* ociety	aditor: 1617 Gravelly La. r acoms. ash. 95999	
TOTAL SHELL OF STREET STREET, AND STREET STREET,	THE RESIDENCE OF COMMERCIAL COMPERCIAL COMPERCIAL COMMERCIAL COMMERCIAL COMPERCIAL COMPE	DOME & PRINCENT OF MENT OF
2001		DOM:
Exemply the property of the pr	WHEN SHARE TO THE BUILDING	an and seem of party later.
Desirance desirance Desirance de la Contraction	WHEN SHARE TO THE BUILDING	t-develop (\$7.53), Plate; m. n. n. netter (the netter) "And detail experience of empire
Denies Denies	WHEN SHARE TO THE BUILDING	en der jagen i de beste jener Deuts de title de speniellen de de speniel
THE SOURCE PROPERTY OF THE STATE OF THE STAT	***	ne de l'année d'Arrè (me). That delles expansions et despar
Total entrinaming politics. They in abuse the same of abuse to a same of	THE STATE OF THE S	THE PARTY OF T
THE SOURCE PROPERTY OF THE STATE OF THE STAT	######################################	ACTUAL OF SEPARATE STREET OF SERVICE STREET STREET STREET
The second secon	### (10 mark (10 mark)	ACTIVATION OF THE PROPERTY OF
Control of the Contro	Of these species of the second	not be defined assumed to compare the comp
Company and a company of the company	10   10   10   10   10   10   10   10	Topics  500  590  400  500  500  500  500  500
Control of the contro	one Story	not be the second or secon
The second secon	The state of the s	#000 596 596 596 596 596 596
The second secon	256 - 560 - 215	**************************************
The second secon	100 1 1 1 1 1 1 1 1 1 1 1 1 1 1 1 1 1 1	### ##################################
Company and a contract of the	100 Maria (1990) 100 Ma	Total Control
The state of the s	200 Hardward Comment of the Comment	100 Annual Control of
The second secon	201 - 100 -	### Company of the Co
The second of th	100 A 1 Table	### And
The second secon	100 A 1 Table	### And

# This plant didn't die. It was eaten alive. Don't let this happen to your plants. Give them six weeks of continuous protection from aphids, mealy bugs, white flies, spider mites and more with Dexor's Systemic House Plant Insecticide. Easy to apply, Has no lingering odor. Available through leading garden supply dealers and distributors. Systemic House Plant Insecticide

DEXOL SYSTEMIC HOUSE PLANT INSECTICIDE never stops working

It's the simplest way to control insect pests on house plants. Just

sprinkle it into the soil and water. That's all! Will not harm tender

foliage the way harsh sprays can. DEXOL SYSTEMIC HOUSE PLANT IN-SECTICIDE works from inside the plant for continuous protection against Aphids. Thrips. Spider Mites, Leaf Hoppers, White Flies, Mealy Bugs and other common house plant pests. It also works great as a preventiative measure to insure against pest infestation on house plants. Keeps working for 6 weeks. No lingering door. Can be used in

#### OLIVER NURSERIES, INC.

1151 Bronson Road, Fairfield, Conn. 06430

offers choice rhododendrons, dwarf conifers, collector's alpines and companion plants for primulas.

Open 7 days a week during spring • Sorry no mail orders

Telephone: (203) 259-5609

# NATIONAL AURICULA AND PRIMULA SOCIETY — Southern Section

Invites all Auricula and Primula Lovers to join this Old Society Membership of \$5.00 per year includes Year Book Lawrence E. Wigley

67, Warnham Court Road, Carshalton Beeches, Surrey England

# NATIONAL AURICULA AND PRIMULA SOCIETY — Midland Section

Invites all Auricula and Primula Lovers to join this Old Society
Hon, Sec., Mr. P. Green
Primrose Hill, Bell's Bank, Buckley, Worcs., England

# Your flowers and shrubs need more than just sunshine and rain. They need ORTHO.



ORTHENE Insect Spray—a new biodegradable systemic insecticide for use on roses, flowers, ornamentals and trees. Gives fast contact kill of a broad range of insects, with up to 3 weeks residual protection on Aphids. 1 pt. makes up to 32 gallons of spray.

ORTHO Rose & Flower Jet Duster—a new and easy way to control insects and diseases on flower foliage.

ORTHO Rose Food—an 8-12-4 formulation to provide all the nourishment needed for luxurious foliage and a minimum number of beautiful rose blooms; for new plantings and established plants.


Gardening shortcuts—invaluable information on frost protection, raised beds, vertical gardens, pruning, containers, and lots more.

ORTHO Lawn and Garden Sprayer—a convenient and accurate sprayer that works with your garden hose.

TMs—ORTHO, CHEVRON AND CHEVRON DESIGN—ORTHO, REG. U.S. PAT. OFF.

AVOID ACCIDENTS: FOR SAFETY READ ENTIRE LABEL IN— CLUDING CAUTIONS AND WARNINGS AND USE ALL CHEM-ICALS ONLY AS DIRECTED.

Who knows more about gardening than ORTHO.



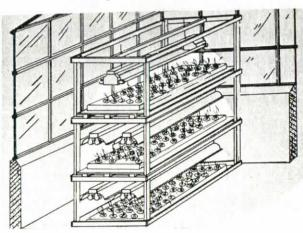
# Indoor gardening under the lights

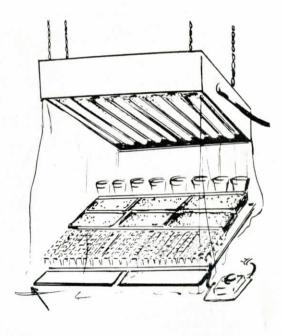
28

Almost everyone's trying it. Growing plants under artificial lights is a fascinating indoor gardening craze.

It is possible to have a primrose garden in the basement or spare room. Growers of hardy primulas should study the needs of their plants. Here are a few rules of thumb-green, we assume.

- 1. Primulas like about 12-14 hours of light and 10-12 hours of darkness.
- 2. Germinating seed seems to prefer somewhat subdued light-12 inches from a two-tube light.
- 3. Large and blooming plants need more light. Tops should be 6 inches from a twotube light and not more than 12 inches.
- 4. Primula seedlings seem to prefer some cool periods. Most of the hardy ones need







- a temperature of not much over 55 degrees—at least not for extended periods.
- 5. Blooming plants prefer the same conditions, perhaps a little warmer but under 65 degrees F.
- 6. Humidity can be maintained by trays of water and gravel plus a plastic curtain around the unit.
- 7. A small fan would be beneficial if mildew or mold appears. Damping-off is rare under growth lights.

Here are some supplies and manufacturers—an incomplete list, of course.

One is Duro-Lite Lamps, Inc., Horticultural Division, 17-10 Willow St., Fairlawn, NJ 07410. They sell Vita-Lite and Natur-escent.

Manufacturer of Gro-Lux is GTE Sylvania, 100 Endicott S1, Danvers, Mass. 01923. Growth cabinets are made by Aladdin Industries, P.O. Box 10666, Nashville, Tenn., 37210. They make Phyto-Gro Chamber. Famco, Inc., 300 Lake Road, Medina, Ohio, also makes a growth chamber.

Write to manufacturers for literature and instructions.

There is a bonus for photographers who use Vita-Lite. The light produced is extremely close to the quality of daylight. Color photography under Vita-Lite shows little or no color shift, and quality is excellent.

30

# Please!

Don't wait any longer!
Its time to renew your
APS
Membership

Only \$7

Send dues to: Edward Pincus 11813 100th NE Kirkland, Wa. p8033 Deadline is March 1 if you want to be included in the membership list printed in the spring quarterly.



P. acaulis with beautiful, vivid colors.

Many other primroses, alpines, rare plants, dwarf irises, rockery plants, grafted evergreens.

Quality plants • Quantity discounts • Mail order welcome OPEN WEEKENDS AND HOLIDAYS ONLY

Alpenflora Gardens

17985 - 40th Ave., Surrey (Cloverdale), B.C. V3S 4N8 6 miles north of U.S. border, off Pacific Highway

#### THE SCOTTISH ROCK GARDEN CLUB

offers you . . .



Its twice yearly journal, well illustrated in black & white, and containing authoritative articles on all aspects of rock gardening, rock plants, and their worldwide haunts. Its excellent annual scheme for the distribution of rare and unusual seed amongst its international members.

For \$5.00 per year

R.H.D., Orr, C.A., 70 High St., Haddington, East Lothian, Scotland, will be glad to send particulars

# **American Primrose Society**

#### Officers

President: Anita Alexander, 35180 S.E. Hwy 211, Boring, Ore. 97099
Vice president: Ethel Balla, 189 Taconic Rd., Greenwich, Conn. 06830
Recording secretary: Lois Nelson, 12612 Ave. DuBois SW, Tacoma, Wash. 98498
Treasurer: Edward Pincus, 11813 100th NE, Kirkland, Wash. 98033
Corresponding secretary, east: Alice Hills Baylor, Stage Coach Rd. Stowe, Ver. 05672
Corresponding secretary, west: Gus Arneson, 1004 NW 179th Pl., Seattle, Wash, 98177
Editor emeritus: Florence Bellis, 2835 N. Oar Ave., Lincoln City, Ore. 97367

#### **Elected directors**

Al Rapp, Tacoma, Wash. 1975 Dorothy Springer, Tacoma, Wash. 1975 Fred Clarke, Tacoma, Wash. 1976 Helen Clarke, Tacoma, Wash. 1976 Lois Benedict, Auburn, Wash. 1976 Mildred Washburn, Aloha, Ore. 1977 Dr. Ralph Benedict, Hillsdale, Mich. 1977 Presidents of affiliated societies and chapters Cyrus Happy, Tacoma, Wash., editor, ex officio

Membership

Dues of \$7 a year are payable Nov. 15. Membership includes four issues annually of the Quarterly, cultural chart and seed exchange privileges. Three years for '20. Life membership, '100; garden club affiliated societies, '10 a year; library and horticultural societies, '7 a year; second member in family, '1 a year. Overseas members, '7 a year; please send by international money order. Send dues to the treasurer.

#### **Publications**

Back issues of the Quarterly are available. Order from the treasurer. Pictorial dictionaries can be ordered from the treasurer for 3 each, postage included.

Manuscripts for publication in the Quarterly are solicited from members and other gardening experts, although there is no payment. Please send articles and photographs to the editor's office, 11617 Gravelly Lake Dr., S.W., Tacoma, Wash. 98499

#### Seed Exchange

Ross Willingham, chairman, 2248 S. 134th, Seattle, Wash, 98168

# APS Quarterly Index

Now you can order the articles you need. \$1 an issue

Vol. 1 — 34, No. 2 1943 — 1976

Compiled by Hilda and Elmer Baldwin

Write to the treasurer: Edward Pincus

Index — \$2 each.

11813 100th N.E. Kirkland, Wash. 98033

# I have a question!

# Answers by Alice Hills Baylor

Q. I should like to bring primulas into flower during the winter and early spring months. Which ones are possible and probable bloomers?

A. Garden types best for forcing are the miniatures. Both garden and alpine auriculas can be forced. I have forced P. marginata, P.X Peter Klein and P. rosea with success. In the farinosa group try darialica, frondosa, modesta, farinosa. Try sieboldii of the cortusoides group also.

In the vernales group the acaulis are all good—as are the juliana hybrids. In these two groups one would have a choice of many colors.

Wine-colored P. abschasica does splendidly. That one is such an early bloomer in the garden that one might wish to leave it there. The polyanthus may be used, but they are taller. P. Garryard Guinevere proved one of the best under lights. The plant grew and multiplied to be divided when reset into the garden.

Several years ago I was given a small plant of hose-in-hose which I had developed myself and then lost. It was so small, and it was so late in the season (September) that I potted it up and placed it under the fluorescent light on my desk. In January when the big lights were started for seeds it went there—in our cool basement. It grew, bloomed and developed into a large plant to go into the garden in May.

The best method I have found is to pot plants for forcing in fall and hold them in the cold frame for six weeks to two months. Then bring them in and place under lights in a cool location or in a cool, shaded greenhouse.

Soil used is one-third each of humus, clean sand and good garden soil with a trowelful of dry cow manure mixed in after sifting the mix three times. Add a double handful of crushed egg shells for a bucket of mix.

When you bring the plant inside, water with a mild solution of any fertilizer and continue to do so every two weeks. Remember never place a pot of primulas in a sunny window. Some suggest using an all-purpose rose spray, but I give my plants a mist spray of either rain water or melted snow.

The primroses I mentioned are all hardy garden types for our country. If you want to grow primulas indoors, try the tender ones.

P. obconica is perhaps the easiest one in this group to force from seed. These proved to have a long-blooming season, splendid growth and beautiful flower clusters. P. obconica resents dry air. It needs a spray of clean water (containing no chemicals) every day. It certainly is worth the extra treatment.

P. sinensis has been hybridized for a long time in France, Germany, Austria and England. This brought changes of white, pink and double flowers from the original lilac. The foliage also took on a change. Some became curled and crimped as well as oakleafed. It produced large flower umbels of many tiers and often star-shaped flowers.

P. kewensis is a most beautiful plant with silvery foliage. It is attractive even when not in bloom. The stem is topped with a cluster of golden-yellow flowers. I now have a plant of P. kewensis I have had for two years. As it has grown it has been repotted.

P. malacoides is different from the others. It is farinate. This is a smaller group, the members being all very much alike. The corollas have a fine angled, rounded eye. They are pink, red, white or lilac. The foliage is handsome—delightfully crinkled. It gives a rare fragrance when it is mist sprayed.

Early in handling these tender types, some growers found they were troubled with a skin rash. Cause of this rash is a crystalline substance or secretion of some gland-tipped hairs on petioles, leaf blade and scrape. Some crosses of P. obconica show less tendency to irritate skin. If you are one who is affected, try washing with plain yellow soap after you handle these tender plants.

#### Q. Can you tell me if it is true that there is a colored form of P. involucrata?

A. The Chinese form of P. involucrata is P. yargongensis. It may have rose or violet blossoms. It has been misnamed in some seed catalogs as P. wardii, and it also has been confused by the name P. siberica. It is an easy subject for the garden if—like its sister plant—it is placed in a moist, cool shaded location where there is plenty of humus in the soil. It is tall with a slender stem and cluster of flowers on top. I have had it planted against a hosta, and it gave a showy appearance.

# Q. I should like to order some annual seeds of plants that will be suitable companions to primroses. Can you suggest some?

A. The begonias are all good because their foliage is attractive even when they are not in flower. I have used shirley poppies (where there is morning sun) and coleus for the deepest shade. Others for degrees of shade are browallis, lobelia, anchusia, myosotis (which will self-sow every year after it is established), lunaria and schizanthus.

#### Q. Can you tell me where P. mistassinica may be found in this country?

A. I have collected P. mistassinica in two locations, Apple River Canyon in northern Illinois and at Lake Willoughby in Vermont. It also is found all along the limestone bluffs around the Great Lakes. It is difficult to collect because the very fine roots extend into the limestone. I was once fortunate to find some plants growing on a limestone ledge where the water seeped from behind. There was a mat of growth among which was a plant of Grass of Parnassus. This group of plants lived in my garden for several years. It is like the walking ferm—it needs pure lime. Articles about P. mestassinica are found in the quarterly of Fall 1972.

Do you have a question? Ask Alice Hills Baylor, corresponding secretary, by writing to her at Stage Coach Road, Rt. 2, Stowe, Vermont, 05672. She will select questions to be discussed in her regular column.

Fresh Seed of Polyanthus, Acaulis, Juliae \$1.00

Double Vernais. \$3.00 for 50 seed

Transplants after August RUTH BARTLETT HUSTON

#### Species and Cultivar Primulas

Ericas, Callunas, Phlox, Saxifrage, Dwarf Conifers, Container Plants and Alpines

Precise Catalogue .40c

#### THE ROCK GARDEN

R.F.D. #2 Litchfield, Maine 04350

#### Classified ~~~~~

TRY JOE'S BULLETIN - our nation's oldest flower-garden magazine. Buy, sell, exchange nationwide. Save! Make new friends. Samples 25° postage. Write Box 144, Lamoni, La.

AL RAPP, Masonry Contractor, Inc. Fireplaces our specialty. Enhance your patio. Brick planters or B-B-Q. - Fresh Seed of Double Auricula, 15c per seed, min, order \$1.00. Send self addressed envelope to 4918 79th Ave. West, Tacoma, Wash, 98467, Phone 564-9557,

The GARDEN Society

#### The Quarterly Bulletin

ALPINE known in 27 Countries throughout the World for its illustrations and technical standards.

ANNUAL SEED DISTRIBUTION LIST, with preferential treatment for overseas, members, of some 5,000 varieties, including new introductions otherwise unobtainable ANNUAL SUBSCRIPTION \$7,50—payable to the Secretary: E.M. Upward, Lye End Link, St. John's, Woking, Surrey, England -Send for fully descriptive folder -

### CHEHALIS RARE PLANT NURSERY

Specializing in Primula and alpine plants, dwarf and unusual trees and shrubs -Agent for Home Greenhouse kits-

Sales at nursery only. Open Sundays, closed Tues. and Wed. 2568 Jackson Highway, Chehalis, Wash. 98532

(From I-5 take Chehalis exit 76 (13th St.); go east to end of street, turn right on Market St., which becomes Jackson Highway in a few blocks. Go about two miles to the big lath house on the right.)



## **PACIFIC NORTHWEST** NURSERIES, Inc.

Let us help you plan now for a beautiful garden. Our selection is now at its best.

GL 4-7173 11030-N.E. 6th . BELLEVUE

#### HOWARD IARKIN

Grower of Marie Crousse Minimum of 50 plants No Mail Orders 8814 - 33rd West Tacoma, Washington

#### INTRODUCING Marginata Hybrid 'Agee'

A neat, compact plant with small dark blue flowers and beautiful foliage well mealed and margined. A product of Ivanel Agee's work in species hybridizing

SUPPLY LIMITED—One to a customer.

#### **Chehalis Rare Plant Nursery**

2568 Jackson Hwy. . Chehalis, Wash. 98532 (Formerly Dickson's Gardens of Seattle) Open SUNDAYs, closed Tues. and Wed. No list. Sales at nursery only.



A-1 Halstead Tree Surgery, Inc. 9716 26th Ave. So., Tacoma, Wash. 588-2363

Halstead's Tree Surgery

P.O. Box 68478 Oak Grove, Oregon 232-8197

Specialist in the care and preservation of Trees.

- Serving Oregon and Washington -



35

# Diary of a Primroser

by Cy Happy

The November cold snap didn't stop Springtime. Lavender-pink blossoms are right on schedule. So is the yellow jasmine overhead.

Just looked at the Fred Clarkes' plants. Most of the show prospects are in a 6' by 30' cold frame. Plastic and chicken wire lights are raised every mild day, displaying hundreds of fat seedlings.

Looked at the primrose house at Gibson's Florist, Inc., in Tacoma. What a sight! More than 75,000 polyanthus and a few acaulis. Some showing color already. Always the chance of a double or a jack-in-the-green or a color break with that many plants. Some blues are very small-eyed. Worth a visit every week. Seed from Ball's—produced in Japan.

#### Watch for root aphids

Many auricula growers do not watch for infestations of root aphids. These pests are visible around the carrot at soil level. More often the colonies are farther down in the small roots. White fuzz is the tell-tale sign. Easily available and very effective cure is Systemic Granules Instecticide from Dexol Industries. A scant half teaspoon scratched into the soil eliminates root aphids (and spider mites) for six weeks. Look for it where house plants are sold.

Pot-bounders, attention! Union Carbide Corp. is marketing Viterra 2 Hydrogel Soil Amendment. Makes for fool-proof care of auriculas and potted primroses. It increases available water and aeration. Will greatly reduce plant stress at the shows.

#### Gold lace and squash

Had a note from Agnes Johnson, Anderson Island, Wash. She said she still is not feeling well. She sent along a few of her prize gold lace polyanthus seeds. Anderson Island has a community fair every September. Agnes usually wins the giant squash competition. I remember one monster lurking in her vegetables. Well over 100 pounds and still a month until show time. She kept her seed source a secret. Vesey's Seeds, York, P.E.I., Canada, offers 300-pound-plus Canadian champion squash—5 seeds for \$1.50. You too can be a winner.

Has anyone primrose E. R. Janes? Pale rose-pink flushed with orange. A great winter bloomer. It was produced by crossing Wanda with p. vulgaris. I've made that cross but sure didn't get any orange shades.

#### Dry feet at last

Finally have dry feet in winter. Bought a pair of L.L. Bean's Maine hunting shoes. Rubber soles and uppers—leather around the ankles.

West-Winds Plants, Broughshane, Co. Antrim, N. Ireland, specializes in double primroses, polys, hose-in-hose. You may have to travel to buy in person. Lopen Red is one of the best red primroses—nearly eyeless—a bit of garryard in its "roots." Does anyone have it?

#### Cheers for wood heater

Another stormy December day. Price of natural gas prompted installation of a wood heater to supplement the furnace. Cozy warmth now radiates from a simple, \$35 hardware store air-tight. One load lasts 8 hours. Liked it so well we've ordered a high-output and ornamental Valiant from Vermont Castings. Sam, the Manchester Terrier was never happier. I feel fine too. Gas bill dropped from \$105 to \$18.

The Wakefield and North of England Tulip Society, c/o Mr. H. V. Calvert, 7 School Crescent, Lupset, Wakefield, WF2 8LX is going strong. Dedicated to the preservation of old English florist tulips. It is the only source of these striped and feathered varieties. Requirements are as stringent as those of the show auricula.

#### Rumors, we hear rumors

Mrs. E. B. Van Sickle, Box-308, Sequim, Wash. 98382, is rumored to have started a primrose club. Olympic Peninsula members, check this out.

Need a genealogy expert for southern New Castle Co., Delaware—Bergin/Happy family. Any volunteers?

B. Klos in an article on breeding edged show auriculas in the NAPS Northern year-book advises using green-edge Serenity. Beth Tait has it for sale.

G. E. Barrett, writing for the fall quarterly of the Alpine Garden Society about a botanical tour of the S. Russian Caucasus Mtns., mentions a large flowered deep pink P. amoena. Also mentions the American Rambling Club was there at the same time. Anyone know this group?

#### Important work

Dr. David Winstanley, Woodlands, Toot Hill Rd., Greensted, Ongar, Essex, and Ray



37

Scottish Rock Garden Club offers P. yargongensis.

Edwards have compiled a list of primula species in cultivation. It is being released through the National Auricula and Primula Society Southern section.

Just received the seed distribution list from Scottish Rock Garden Club. They have 117 listings under primula from algida to yargongensis. Wonder what the P. elatior from Romania is like.

#### New clubs, welcome

Leon Spielman, there is a new primrose group meeting fairly near you. Contact Richard L. Crit, 1236 Wendover Ave., Rosement, Pa., 19010 (215-LA5-8331). They will have a show, plant sale program and tour in Wayne, Pa. (Leon is a new member from Sharpsburg, Md.)

Kitsap County (Washington) Primrose Club is discussing holding a show this spring. Their new president is Charlotte Simpers, 6733 Jarstad Dr., Bremerton, Wash., 98310 (206) 479-1162.)

Valley Hi Primrose Club will have their show the first weekend of April at Beaverton Mall.

Washington State Primrose Society meets the 2nd Friday at 8 p.m. in Lutheran Church of Atonement, 740 S. 128th, Burien. East Side Primrose Club meets 2nd Monday at 7:30 in the basement of Washington Federal Savings and Loan, 116 Kirkland Ave., Kirkland.

#### Rhodies and primroses

The Rhododendron Species Foundation, Box 99927, Tacoma, Wash., 98499, would like to include primula in their rhododendron plantings. Plantings will be grouped geographically—Burma, Nepal, Sikkim, China, Europe, etc. Primulas and rhodies from each area to be planted together.

A good source of gardening books is Beth L. Bibby Books, 1225 Sardine Creek Rd., Gold Hill, Ore., 97525. Ask for the horticulture list.

#### Note from Anita

Anita Alexander is collecting primrose pattern dishes. "The Flowers of Shakespeare's Day," Macbeth Royal Avon bone chine from Hammersley & Co. Any more? Anita is recruiting a "primrose crew" to plan what needs to be done at the Berry Garden.

Welcome to Dexol as an advertiser. I find their systemic insecticide a real cure-all on my potted show auriculas (except for slugs and crown rot).

If our members will report products that work well on primroses, we'll give them a mention.

Just noticed (two years late) that Alpine Garden Society of England has given the APS a life membership. Shouldn't we reciprocate?

#### And one from Rita

Note from Rita: We hope you'll support our advertisers. We'd like to use some color photos in the quarterly. Letting our advertisers know we're buying will bring us more advertisers, more revenue, more publication advantages. It's the kind of cycle that will work to benefit all of us.

One more thing. Don't think you have to be invited to write for the quarterly. If you're out there, we want to know you—what you're growing, how you've succeeded or failed and why, what kind of articles you need to find in the quarterly. Send us a card when you think of something we need to know. Thanks.

#### Rare Dwarf Slow Growing Conifers

Flowering shrubs and unusual rock plants suitable for Bonsai culture are listed in our catalogue, Alpenglow Gardens.

#### ALPENGLOW GARDENS

13328 King George Hwy.

North Surrey, B.C., Canada

#### The American Rock Garden Society

(founded 1934)

cordially invites you to join its growing list of enthusiastic members

Annual Seed List • Quarterly Magazine

Family membership—\$7 Single membership—\$5

> William T. Hirsch 3 Salisbury Lane Malvern, PA 19355



LIQUINOX

THE ALL-PURPOSE
BLUE RIBBON FERTILIZER

Contains Yucca Extract

10-10-5

17-7-0

0-10-10

Pint Quart Gallon \$1.50 \$2.50 \$4.95

**KEIFFER'S NURSERY** 

Kirkland, Washington 11444.98th N.E.

VA. 2-5326

