## Common Exploits and How to Prevent Them

David Svoboda

Software Engineering Institute Carnegie Mellon University Pittsburgh, PA 15213





© 2016 Carnegie Mellon University [Insert Distribution Statement Here] REV-03.18.2016.0

## **Copyright 2016 Carnegie Mellon University**

This material is based upon work funded and supported by the Department of Defense under Contract No. FA8721-05-C-0003 with Carnegie Mellon University for the operation of the Software Engineering Institute, a federally funded research and development center.

Any opinions, findings and conclusions or recommendations expressed in this material are those of the author(s) and do not necessarily reflect the views of the United States Department of Defense.

References herein to any specific commercial product, process, or service by trade name, trade mark, manufacturer, or otherwise, does not necessarily constitute or imply its endorsement, recommendation, or favoring by Carnegie Mellon University or its Software Engineering Institute.

NO WARRANTY. THIS CARNEGIE MELLON UNIVERSITY AND SOFTWARE ENGINEERING INSTITUTE MATERIAL IS FURNISHED ON AN "AS-IS" BASIS. CARNEGIE MELLON UNIVERSITY MAKES NO WARRANTIES OF ANY KIND, EITHER EXPRESSED OR IMPLIED, AS TO ANY MATTER INCLUDING, BUT NOT LIMITED TO, WARRANTY OF FITNESS FOR PURPOSE OR MERCHANTABILITY, EXCLUSIVITY, OR RESULTS OBTAINED FROM USE OF THE MATERIAL. CARNEGIE MELLON UNIVERSITY DOES NOT MAKE ANY WARRANTY OF ANY KIND WITH RESPECT TO FREEDOM FROM PATENT, TRADEMARK, OR COPYRIGHT INFRINGEMENT.

[Distribution Statement A] This material has been approved for public release and unlimited distribution. Please see Copyright notice for non-US Government use and distribution.

This material may be reproduced in its entirety, without modification, and freely distributed in written or electronic form without requesting formal permission. Permission is required for any other use. Requests for permission should be directed to the Software Engineering Institute at permission@sei.cmu.edu.

CERT<sup>®</sup> is a registered mark of Carnegie Mellon University.

DM-0003973



## **Secure Coding Tutorial**



#### Introduction

#### Injection

- SQL
- OS Command
- Format String

#### **Memory Corruption**

- Buffer Overflow
- Concurrency

#### **Privilege Escalation**

Java Applet

### Conclusion

# Secure Coding Tutorial Introduction





Software Engineering Institute | Car

Carnegie Mellon University

© 2016 Carnegie Mellon University [Insert Distribution Statement Here]

## **Security Flaws**

A software defect is the encoding of a human error into the software, including omissions

A security flaw is a software defect that poses a potential security risk

Eliminating software defects eliminates security flaws



Software Engineering Institute | Carnegie Mellon University

## **Vulnerabilities**

A security policy is the definition of the security requirements for the system, for example, a statement of which resources may be accessed and how

A vulnerability is a set of conditions that allows an attacker to violate an explicit or implicit security policy

A security flaw can cause a program to be vulnerable to attack But not all security flaws lead to vulnerabilities



## **Exploits**

An exploit is a program or technique that takes advantage of a security vulnerability to violate an explicit or implicit security policy

Vulnerabilities in software are subject to exploitation

Exploits can take many form including

- worms
- viruses
- trojans



## **Proof-of-Concept Exploits**

May be developed to prove the existence of a vulnerability

Are beneficial when properly managed

In the wrong hands can be quickly transformed into a worm or virus or used in an attack



Software Engineering Institute | Carnegie Mellon University

## Mitigations

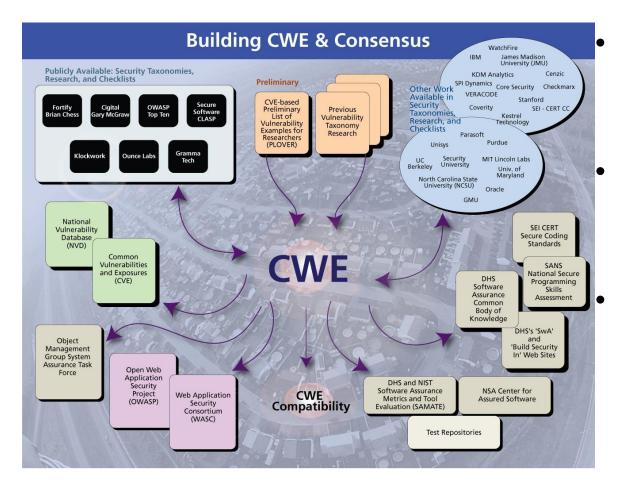
Mitigations are methods, techniques, processes, tools, or runtime libraries that can prevent or limit exploits against vulnerabilities

At the source code level, a mitigation may involve replacing an unbounded string copy operation with a bounded one

At a system or network level, a mitigation may involve turning off a port or filtering traffic to prevent an attacker from accessing a vulnerability



## **MITRE Common Weakness Enumeration (CWEs)**



Hierarchical, a "tree" of weaknesses

Lists languages each weakness can occur in

Simple examples of vulnerable code





🚔 Software Engineering Institute | Ca

e 🔰 Carnegie Mellon University

Common Exploits and How to Prevent Them Secure Coding Symposium Sep 8, 2016 [DISTRIBUTION STATEMENT A] This material has been approved for public release and unlimited distribution.

## 2011 CWE/SANS Top 25 Most Dangerous **Software Errors**

Rank	Score	ID	Name		
[1]	93.8	<u>CWE-89</u>	Improper Neutralization of Special Elements used in an SQL Command ('SQL Injection')		
[2]	83.3	<u>CWE-78</u>	Improper Neutralization of Special Elements used in an OS Command ('OS Command Injection')		
[3]	79.0	<u>CWE-120</u>	Buffer Copy without Checking Size of Input ('Classic Buffer Overflow')		
[4]	77.7	<u>CWE-79</u>	Improper Neutralization of Input During Web Page Generation ('Cross-site Scripting')		
[5]	76.9	<u>CWE-306</u>	Missing Authentication for Critical Function		
[6]	76.8	CWE-862	Missing Authorization		
[7]	75.0	<u>CWE-798</u>	Use of Hard-coded Credentials		
[8]	75.0	<u>CWE-311</u>	Missing Encryption of Sensitive Data		
[9]	74.0	<u>CWE-434</u>	Unrestricted Upload of File with Dangerous Type		
[10]	73.8	<u>CWE-807</u>	Reliance on Untrusted Inputs in a Security D		
	http://cwe.mitre.org/top25/#Listing				

<u>nttp://cwe.mitre.org/top25/#Listing</u>



## **Common Vulnerabilities and Exposures**

Maintained by MITRE

## List of known vulnerabilities in popular software.

Cross-referenced with





# OWASP Top 10 2013

#### A1-Injection

A2-Broken Authentication and Session Management

- <u>A3-Cross-Site Scripting (XSS)</u>
- A4-Insecure Direct Object References
- A5-Security Misconfiguration
- A6-Sensitive Data Exposure
- A7-Missing Function Level Access Control
- <u> A8-Cross-Site Request Forgery (CSRF)</u>

A9-Using Components with Known Vulnerabilities

A10-Unvalidated Redirects and Forwards

https://www.owasp.org/index.php/Top\_10\_2013-Top\_10

OWASP Dpen Web Application Security Project




Software Engineering Institute | Carnegie Mellon University

Focused on web vulnerabilities

•



## **CERT Secure Coding Standards**



DEAN F. SUTHERLAND | DAVID SVORODA

#### **CERT C Secure Coding Standard**

- Version 1.0 (C99) published in 2009
- Version 2.0 (C11) published in 2014
- ISO/IEC TS 17961 C Secure Coding Rules Technical Specification
- Conformance Test Suite

#### CERT C++ Secure Coding Standard

• Version 1.0 under development

#### CERT Oracle Secure Coding Standard for Java

- Version 1.0 (Java 7) published in 2011
- Java Secure Coding Guidelines
- Subset applicable to Android development
- Android Annex

#### The CERT Perl Secure Coding Standard

• Version 1.0 under development



https://www.securecoding.cert.org/confluence/x/BgE

## **Secure Coding Tutorial**



#### Introduction

#### Injection

- SQL
- OS Command
- Format String

#### **Memory Corruption**

- Buffer Overflow
- Concurrency

#### **Privilege Escalation**

Java Applet

### Conclusion

# Secure Coding Tutorial Injection





Software Engineering Institute | Carr

Carnegie Mellon University

© 2016 Carnegie Mellon University [Insert Distribution Statement Here]

## Injection

Malicious user input is sent to some kind of processor AKA 'eval' problems

Processor	Injection Type
HTML Parser (inc. Web Browser)	Cross-Site Scripting (XSS)
Shell	OS Command
Cprintf() function family	Format String
Database	SQL
Regular Expression Library	Regex
File access function (eg fopen ())	Pathname
XML	XML



## **Secure Coding Tutorial**



#### Introduction

#### Injection

- SQL
- OS Command
- Format String

#### **Memory Corruption**

- Buffer Overflow
- Concurrency

#### **Privilege Escalation**

Java Applet

### Conclusion

# Secure Coding Tutorial SQL Injection Demo



Software Engineering Institute | Ca

Carnegie Mellon University

© 2016 Carnegie Mellon University [Insert Distribution Statement Here]

## **SQL** Injection



Rank	Score	ID	Name
[1]	93.8	( M + -X +	Improper Neutralization of Special Elements used in an SQL Command ('SQL Injection')



#### A1-Injection



IDS00-J. Prevent SQL injection

CFRT

## **Trust Boundaries**

Software often contains multiple components & libraries

Each component may operate in one or more *trusted domains* 

• Details of trusted domains driven by architecture, security policy, required resources, functionality, *etc.* 

Example:

- Component A can access file-system, but lacks any network access
- Component B has general network access, but lacks access to the file-system and the secure network
- Component C can access a secure network, but lacks access to the file-system and the general network



## **Trust Boundary Security**

Programs must take steps to ensure that any data that crosses a trust boundary is both

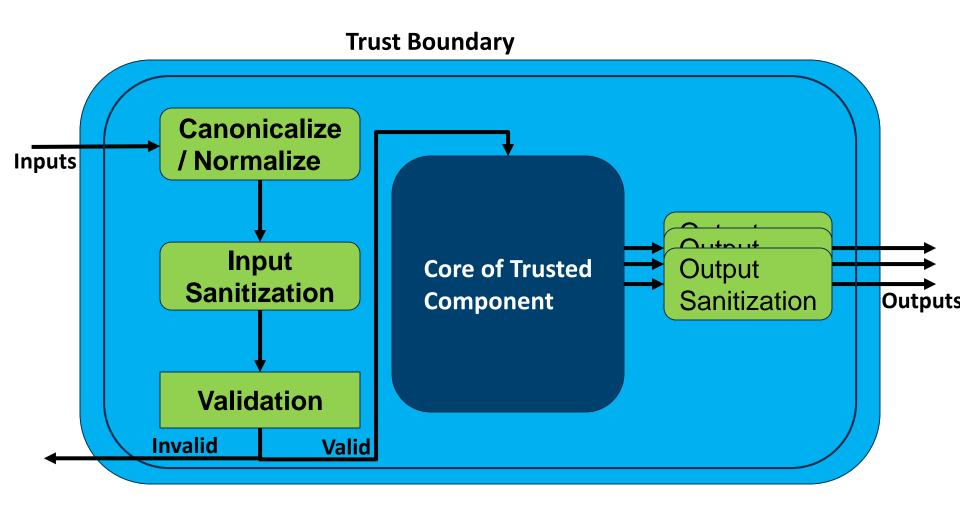
- Appropriate
- Non-malicious

This can include appropriate

- Canonicalization / Normalization
- Input Sanitization
- Validation



## **Trust Boundary Diagram**





Software Engineering Institute | Carnegie Mellon University

Common Exploits and How to Prevent Them Secure Coding Symposium Sep 8, 2016 [DISTRIBUTION STATEMENT A] This material has been approved for public release and unlimited distribution.

## Validation

Validation: The process of checking inputs to ensure that they fall within the intended input domain of the receiver

- Prevent errors, by disallowing invalid inputs
- Typically does not modify input

Details are specific to particular systems, inputs, etc.

Examples:

- Does input number fall within required numeric range?
- Can not open a nonexistent file for reading.
- Temporal properties: Unix sudo command requires authentication
  - Unless user previously authenticated within the past 30 seconds

## Sanitization

Sanitization: The process of ensuring that data to be passed to a subsystem does not violate a system's security policy.

- Often converts valid-but-insecure input into invalid input.
- Applies equally to input and output.
  - Output sanitization usually prevents sensitive information leak.
- When platform provides sanitization routines, use them!

Examples:

- Elimination of unwanted characters from input string by means of removing, replacing, encoding, or escaping the characters
- Prevent user from specifying pathname to file they lack privilege to access
- Prevent user from executing Javascript or SQL



## **Canonicalization / Normalization**

Useful precursor to string validation.

*Canonicalization*: Reducing the input to its simplest equivalent known form (aka canonical form)

Examples:

- Resolving . / or . . / in path names and URLs
- Conversion of case-insensitive strings to lowercase

*Normalization*: Conversion of input to a standard form (not necessarily simplest)

Examples:

Unicode conversion (to NFKC or NFKD)

## Canonicalize / Normalize before Sanitizing / Validating 1

An application forbids <script> tags in its input

Part of strategy to avoid XSS attacks

Input string could be user controlled

Recall:

- Java uses Unicode for its Characters
  - Unicode V4 in Java SE6
  - Unicode V6 in Java SE7



## Canonicalize / Normalize before Sanitizing / Validating <sub>2</sub>

Suppose the input string were

#### String s = "uFE64" + "script" + "uFE65";

- FYI: these are the Unicode 'SMALL LESS-THAN SIGN' and 'SMALL GREATER-THAN SIGN' characters
- They aren't the standard angle brackets
- But they normalize to the standard angle brackets

If normalization performed after sanitization:

- The sanitization check fails to spot them
- Then the normalization changes them to '<' and '>'

A <script> tag can sneak through the checking!



## Vulnerable Code 1

```
if (!rs.next()) {
   return false;
}
```



## Vulnerable Code 2

password should not be stored in the databaseboolean isOr a java.lang.String unencrypted. Ideallythrowswe'd hash it here so the database sees only theConnectihashed password.

String pwd = new String(password);



# Secure Coding Tutorial SQL Injection Mitigation Demo



Software Engineering Institute | Car

**Carnegie Mellon University** 

© 2016 Carnegie Mellon University [Insert Distribution Statement Here]

## Mitigation

```
boolean isPasswordCorrect(String name, char[] password)
     throws SQLException, ClassNotFoundException {
   Connection connection = getConnection();
                                             Don't forget to
   String pwd = new String(password);
                                             hash password!
   String sqlString =
     "SELECT * FROM Users WHERE name=? AND password=?";
   PreparedStatement stmt =
     connection.prepareStatement(sqlString);
   stmt.setString(1, name);
                                        Sanitizes input by rules
   stmt.setString(2, pwd);
                                        of this SQL parser.
   ResultSet rs = stmt.executeQuery();
   if (!rs.next()) {
     return false;
```

}



## **SQL Injection Summary**

Sanitize the input to your database queries!

- Be wary of string concatenation
  - Strings being joined may originate from different trust domains.
- Use sanitization provided by your platform (java.sql.PreparedStatement)

Don't worry if your sanitization invalidates the input.

• Butchered input less egregious than injection!

Language-independent (specific to SQL, not Java)



## **Secure Coding Tutorial**



#### Introduction

#### Injection

- SQL
- OS Command
- Format String

#### **Memory Corruption**

- Buffer Overflow
- Concurrency

#### **Privilege Escalation**

Java Applet

### Conclusion

# Secure Coding Tutorial OS Command Injection Demo



Software Engineering Institute | Car

Carnegie Mellon University

© 2016 Carnegie Mellon University [Insert Distribution Statement Here]

## **OS Command Injection**



Rank	Score	ID	Name
[2]	83.3	<u>CWE-78</u>	Improper Neutralization of Special Elements used in an OS Command ('OS Command Injection')



A1-Injection



IDS07-J. Sanitize untrusted data passed to the Runtime.exec() method

ENV33-C. Do not call system()

IDS31-PL. Do not use the two-argument form of open()



Software Engineering Institute Carnegie Mellon University

Common Exploits and How to Prevent Them Secure Coding Symposium Sep 8, 2016 [DISTRIBUTION STATEMENT A] This material has been approved for public release and unlimited distribution.

#### Vulnerable Code 1

perl -e 'while (<>) {print "contents: \$\_";}' \*

which is equivalent to:

which is equivalent to:



Software Engineering Institute | Carnegie Mellon University

Common Exploits and How to Prevent Them Secure Coding Symposium Sep 8, 2016 [DISTRIBUTION STATEMENT A] This material has been approved for public release and unlimited distribution.

## Vulnerable Code 2

```
while (<>) {
    print "contents: $_";
}
```

is also shorthand for:

```
foreach (@ARGV) {
  open(my $file, $_);
  while (<$file>) {
    print "contents: $_";
  }
```



## Vulnerable Code <sub>3</sub>

```
while (<>) {
    print "contents: $_";
}
Exec
```

is also shorthand for:

```
Executes shell
command if argument
begins or ends with
```

```
foreach (@ARGV) {
    open(my $file, $_);
    while (<$file>) {
        print "contents: $_";
    }
}
```



#### Perl open()

#### open FILEHANDLE,EXPR open FILEHANDLE,MODE,EXPR

Opens the file whose filename is given by EXPR, and associates it with FILEHANDLE.

For three or more arguments if MODE is |-, the filename is interpreted as a command to which output is to be piped, and if MODE is -|, the filename is interpreted as a command that pipes output to us. In the two-argument (and one-argument) form, one should replace dash (-) with the command.

open (Perl 5 version 24.0 documentation)



. . .

. . .

Software Engineering Institute | Carnegie Mellon University

#### Vulnerable Code 4

perl -e 'while (<>) {print "contents: \$\_";}' \*

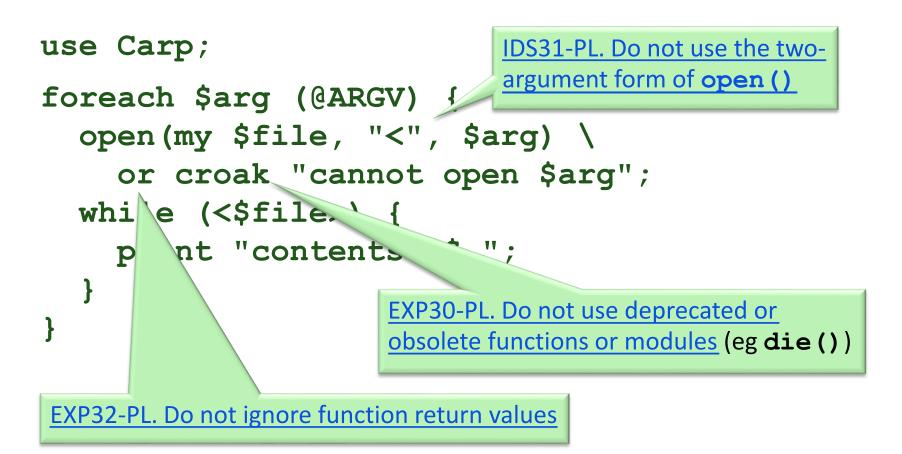
which is equivalent to:



Software Engineering Institute | Carnegie Mellon University

Common Exploits and How to Prevent Them Secure Coding Symposium Sep 8, 2016 [DISTRIBUTION STATEMENT A] This material has been approved for public release and unlimited distribution.

## Mitigation



#### Sorry, no short way to write this code!



- Software Engineering Institute | Carnegie Mellon University

## **OS Command Injection Summary**

Sometimes the easier code is the less secure code. Beware obscure features!

- They may be more useful to attackers than you.
   Layers of abstraction help to obscure features.
- Perl's file-open mechanism buried under
  - <> operator.
  - –n option
  - –p option

Use the three-argument version of **open()** 

2<sup>nd</sup> argument indicates whether to open file or run command

## **Secure Coding Tutorial**



#### Introduction

#### Injection

- SQL
- OS Command
- Format String

#### **Memory Corruption**

- Buffer Overflow
- Concurrency

#### **Privilege Escalation**

Java Applet

#### Conclusion

#### Secure Coding Tutorial Format String Injection Demo



Software Engineering Institute | Carr

Carnegie Mellon University

© 2016 Carnegie Mellon University [Insert Distribution Statement Here]

## **Format String Injection**





Rank	Score	ID	Name
[23]	61.0	<u>CWE-134</u>	Uncontrolled Format String



#### A1-Injection



FIO30-C. Exclude user input from format strings

IDS06-J. Exclude unsanitized user input from format strings

IDS30-PL. Exclude user input from format strings



## Format Strings 1

Format strings are character sequences consisting of ordinary characters (excluding %) and conversion specifications.

Ordinary characters are copied unchanged to the output stream.

**Conversion specifications** 

- convert arguments according to a corresponding conversion specifier
- write the results to the output stream

Conversion specifications begin with a percent sign (%) and are interpreted from left to right.



## Format Strings <sub>2</sub>

If there are more arguments than conversion specifications, the extra arguments are ignored.

If there are not enough arguments for all the conversion specifications, the results are undefined.



## **Degrees of Severity**

## CIA Triad:

- Confidentiality
- Integrity
- Availability



## **CERT Severity Levels**:

**Severity**—How serious are the consequences of the rule being ignored?

Value	Meaning	Examples of Vulnerability
1	low	denial-of-service attack, abnormal termination
2	medium	unintentional information disclo- sure
3	high	run arbitrary code, privilege escalation



## **Crashing a Program**

An invalid pointer access or unmapped address read can be triggered by calling a formatted output function:

#### 

The **%s** conversion specifier retrieves memory at an address specified in the corresponding argument on the execution stack.

Because no string parameters are supplied, **printf()** reads arbitrary memory locations from the stack until

- the format string is exhausted
- an invalid pointer or unmapped address is encountered



## **Viewing Memory Content**

The **%s** conversion specifier displays memory at the address specified by the argument pointer as an ASCII string until a null byte is encountered.

If an attacker can manipulate the argument pointer to reference a particular address, the **%s** conversion specifier will output memory at that location.



## The %n Conversion Specifier

Formatted output functions are dangerous because most programmers are unaware of their capabilities.

On platforms where **int** and addresses are the same size (such as x86-32), the ability to write an integer to an arbitrary address can be used to execute arbitrary code on a compromised system.

The %n conversion specifier

- was created to help align formatted output strings
- writes the number of characters successfully output to an integer address provided as an argument



## **Format String Injection Summary**

Even popular software like PHP is insecure! Beware obscure features!

- They may be more useful to attackers than you.
   Sanitize your format strings!
- Use string literals
- Or use less powerful functions
  - fputs() instead of fprintf()

Occurs in any language with format strings But worse in C-like languages

• because they are not memory-safe!

## **Secure Coding Tutorial**



#### Introduction

#### Injection

- SQL
- OS Command
- Format String

#### **Memory Corruption**

- Buffer Overflow
- Concurrency

#### **Privilege Escalation**

Java Applet

#### Conclusion

# Secure Coding Tutorial Memory Corruption





Software Engineering Institute | Carne

Carnegie Mellon University

© 2016 Carnegie Mellon University [Insert Distribution Statement Here]

## **Memory Corruption**

All software uses memory.

Java and many newer languages protect memory from careless reads & writes:

- Array reads & writes are bounds-checked
- Memory not freed until no longer needed
- Dereferencing null pointers causes termination

#### C opted to be fast & efficient rather than safe.



## **Secure Coding Tutorial**



#### Introduction

#### Injection

- SQL
- OS Command
- Format String

#### **Memory Corruption**

- Buffer Overflow
- Concurrency

#### **Privilege Escalation**

Java Applet

#### Conclusion

# Secure Coding Tutorial Buffer Overflow Demo



Software Engineering Institute | Carr

**Carnegie Mellon University** 

© 2016 Carnegie Mellon University [Insert Distribution Statement Here]

### **Buffer Overflow**



Rank	Score	ID	Name
[3]	79.0	<u>CWE-120</u>	Buffer Copy without Checking Size of Input ('Classic Buffer Overflow')



STR31-C. Guarantee that storage for strings has sufficient space for character data and the null terminator

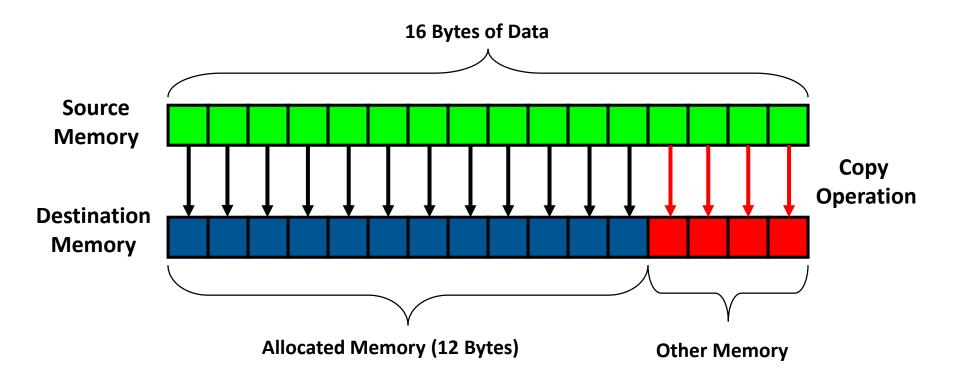


**Software Engineering Institute** | Carnegie Mellon University

Common Exploits and How to Prevent Them Secure Coding Symposium Sep 8, 2016 [DISTRIBUTION STATEMENT A] This material has been approved for public release and unlimited distribution.

### What Is a Buffer Overflow?

A buffer overflow occurs when data is written outside of the boundaries of the memory allocated to a particular data structure.





Software Engineering Institute | Carnegie Mellon University

Common Exploits and How to Prevent Them Secure Coding Symposium Sep 8, 2016 [DISTRIBUTION STATEMENT A] This material has been approved for public release and unlimited distribution.

## **Buffer Overflows**

Are caused when buffer boundaries are neglected and unchecked

Can occur in any memory segment

Can be exploited to modify a

- variable
- data pointer
- function pointer
- return address on the stack

<u>Smashing the Stack for Fun and Profit</u> (Aleph One, *Phrack 49-14*, 1996) provides the classic description of buffer overflows.



## **Smashing the Stack**

Occurs when a buffer overflow overwrites data in the memory allocated to the execution stack.

Successful exploits can overwrite the return address on the stack, allowing execution of arbitrary code on the targeted machine.

This is an important class of vulnerability because of the

- occurrence frequency
- potential consequences



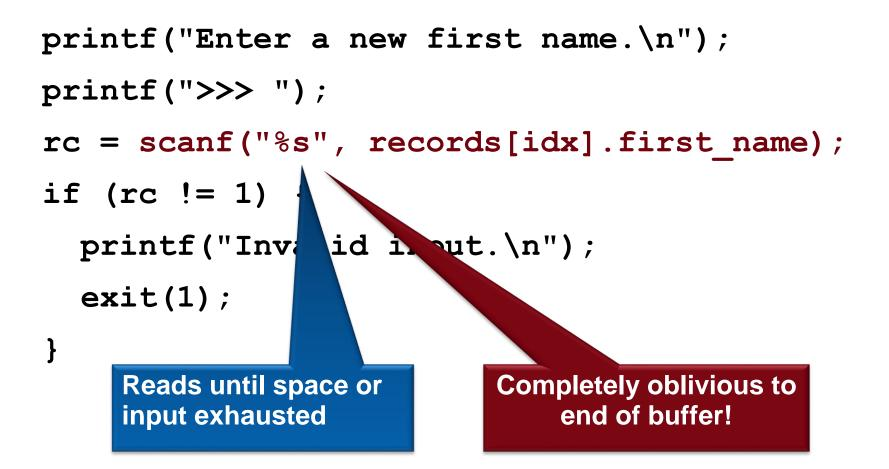
#### Vulnerable Code 1

```
printf("Enter a new first name.\n");
printf(">>> ");
rc = scanf("%s", records[idx].first name);
if (rc != 1) {
 printf("Invalid input.\n");
  exit(1);
```



}

#### Vulnerable Code 2





Software Engineering Institute | Carnegie Mellon University

Common Exploits and How to Prevent Them Secure Coding Symposium Sep 8, 2016 [DISTRIBUTION STATEMENT A] This material has been approved for public release and unlimited distribution.

## Mitigation

```
void* rp;
```

```
...
printf("Enter a new first name.\n");
printf(">>> ");
rp = fgets(records[idx].first name,
          sizeof(records[idx].first name), stdin);
  if(rp == NULL)
  printf("Invalid input
                           n");
  exit(1);
               Reads until input
               exhausted or buffer
               limit reached
```

## **Buffer Overflow Summary**

Sometimes the easier code is the less secure code.

- Many C standard library functions do no bounds check  $\bullet$ 
  - Use functions that check bounds (e.g., fgets()) •
- Can write outside array bounds without library function •
  - Make sure all array indexes & pointer arithmetic are ulletwithin range!

Not possible in memory-safe languages like Java and Perl



## **Secure Coding Tutorial**



#### Introduction

#### Injection

- SQL
- OS Command
- Format String

#### **Memory Corruption**

Buffer Overflow

#### Concurrency

#### **Privilege Escalation**

Java Applet

#### Conclusion

# Secure Coding Tutorial **Concurrency**





Software Engineering Institute | Car

Carnegie Mellon University

© 2016 Carnegie Mellon University [Insert Distribution Statement Here]

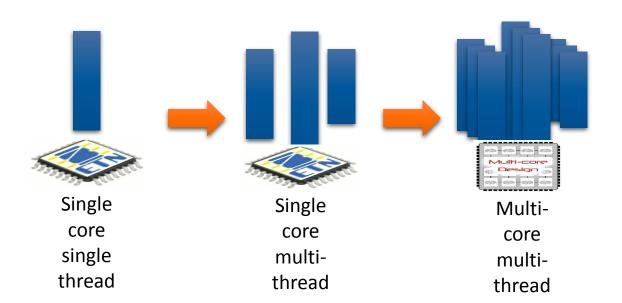
## Concurrency

Concurrency occurs when two or more separate execution flows are able to run simultaneously [Dijkstra 65].

Examples of independent execution flows include

- threads
- processes
- tasks

Concurrent execution of multiple flows of execution is an essential part of a modern computing environment.





## **Race Conditions**

A race condition is an execution ordering of concurrent flows that results in undesired behavior.

Race conditions are possible in runtime environments, including operating systems, that must control access to shared resources, especially through process scheduling.

- Race conditions are a frequent source of vulnerabilities.
- Race conditions are particularly insidious because they are non-deterministic or timing dependent.
  - difficult to detect, reproduce, and eliminate
  - can cause errors such as data corruption or crashes [Amarasinghe 2007].

## Deadlock

Deadlock occurs whenever two or more control flows block each other in such a way that none can continue to execute.

Deadlock results from a cycle of concurrent execution flows in which each flow in the cycle has acquired a synchronization object that results in the suspension of the subsequent flow in the cycle.

Deadlock can result in a denial-of-service attack.

- VU#132110 Apache HTTP Server versions 2.0.48 and prior contain a race condition in the handling of short-lived connections.
- When using multiple listening sockets, a short-lived connection on a rarely-used socket may cause the child process to hold the accept mutex, blocking new connections from being served until another connection uses the socket.



## **Concurrency Summary**

Concurrency is hard.

- Bugs difficult to reproduce
- Lack of suitable test & debug tools
- Standardization is late and underspecified
- Lack of analysis tools

Main benefit is improved performance (limited by parallelization quotient & Amdahl's Law)

When building a concurrent application

- Make sure improved performance is worth the hassle.
- Establish a good simple design and enforce it!



# **Secure Coding Tutorial**



#### Introduction

#### Injection

- SQL
- OS Command
- Format String

#### **Memory Corruption**

Buffer Overflow

#### Concurrency

#### **Privilege Escalation**

Java Applet

### Conclusion

# Secure Coding Tutorial **Privilege Escalation**





🚔 Software Engineering Institute | Carr

Carnegie Mellon University

© 2016 Carnegie Mellon University [Insert Distribution Statement Here]

# **Privilege System**

Integrated with a larger system Delegation of authority

Java privilege system

Grants different privileges to different code segments in the same program

Other examples:

- UNIX privileges and permissions
- Windows NT-based privileges
- Android Permission System

# **Well-Behaved Applets**

Java applets run in a security sandbox

• Chaperoned by a SecurityManager, which throws a SecurityException if applet tries to do anything forbidden

Sandbox prevents applets from

- Accessing the file system
- Accessing the network
  - EXCEPT the host it came from
- Running external programs
- Modifying the security manager



A signed applet may request privilege to do these things.



# **Secure Coding Tutorial**



#### Introduction

#### Injection

- SQL
- OS Command
- Format String

#### **Memory Corruption**

- Buffer Overflow
- Concurrency
- **Privilege Escalation** 
  - Java Applet

### Conclusion

# Secure Coding Tutorial Java Applet Demo



Software Engineering Institute | Car

Carnegie Mellon University

© 2016 Carnegie Mellon University [Insert Distribution Statement Here]

# Java Applet Exploit





Rank	Score	ID	Name
		<u>CWE-502</u>	Deserialization of Untrusted Data



#### A4-Insecure Direct Object References



OBJ03-J. Prevent heap pollution

OBJ06-J. Defensively copy mutable inputs and mutable internal components

SER07-J. Do not use the default serialized form for classes with

implementation-defined invariants



# Trojan BackDoor.Flashback

Malware targeting Mac OS X

First discovered by Intego in September 2011

• Did not use Java then, mimicked Flash installer

Modified to use Java vul in March 2012

- Oracle had already released Java patch.
  - But Apple hadn't applied it!

Botnet of 600,000 infected Macs

• according to

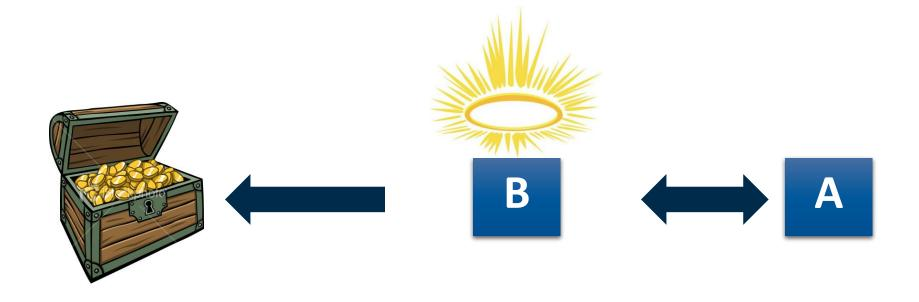




22,000 Macs still infected as of January 2014.



# **Confused Deputy Problem** <sub>1</sub>

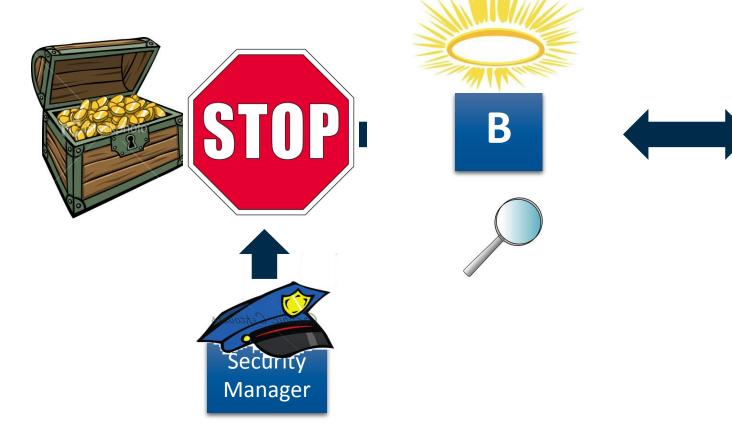


Q: If class A is unprivileged and class B is privileged, how do we make sure that class A doesn't trick class B into doing something privileged on A's behalf?



# **Confused Deputy Problem**<sub>2</sub>

A: Require that all callers are privileged before proceeding.





Software Engineering Institute Carnegie Mellon University

Common Exploits and How to Prevent Them ecure Coding Symposium Sep 8, 2016 [DISTRIBUTION STATEMENT A] This material has been approved for public release and unlimited distribution.

Д

# **Java Applet Summary**

Even popular software like Java is insecure! Privileged code is a more lucrative target than unprivileged code!

• Vulnerabilties more costly

Beware obscure features!

• They may be more useful to attackers than you.

**Beware Confused Deputy** 

Language-independent



# **Secure Coding Tutorial**



#### Introduction

#### Injection

- SQL
- OS Command
- Format String

#### **Memory Corruption**

- Buffer Overflow
- Concurrency

#### **Privilege Escalation**

Java Applet

### Conclusion

# Secure Coding Tutorial **Conclusion**





Software Engineering Institute | Carn

Carnegie Mellon University

© 2016 Carnegie Mellon University [Insert Distribution Statement Here]

## 2011 CWE/SANS Top 25 Most Dangerous **Software Errors**


Rank	Score	ID	Name
[1]	93.8		Improper Neutralization of Special Elements used in an SQL Command ('SQL Injection')
[2]	83.3		Improper Neutralization of Special Elements used in an OS Command ('OS Command Injection')
[3]	79.0	(1)/(-1)	Buffer Copy without Checking Size of Input ('Classic Buffer Overflow')
[23]	61.0	<u>CWE-134</u>	Uncontrolled Format String
		<u>CWE-502</u>	Deserialization of Untrusted Data







# **Trust Boundary Diagram**





Software Engineering Institute | Carnegie Mellon University

Common Exploits and How to Prevent Them Secure Coding Symposium Sep 8, 2016 [DISTRIBUTION STATEMENT A] This material has been approved for public release and unlimited distribution.

# **Injection Summary**

Sanitize any untrusted input that goes to a subsystem

- Databases
- OS Commands
- Format strings
- Web browser (HTML)
- Etc.

Use sanitization provided by your platform, if possible

- Java's PreparedStatement
- Perl's 3-argument open ()
- POSIX's realpath()

Don't worry if your sanitization invalidates the input.

• Butchered input less egregious than injection!

Language-independent

# **Complexity Summary**

Beware obscure features!

• They may be more useful to attackers than you.

Layers of abstraction help to obscure features.

- Perl's file-open mechanism buried under <>, -n, -p
- Many C library functions do not prevent buffer overflow.
  - Buffer overflow also possible w/o library functions
- Quirks in Java's
  - SecurityManager
  - ClassLoader
  - Deserialization

# **Memory Safety**

Use a memory-safe language. (Java, Perl, others)

OR

Check all your:


- Array accesses
- Pointer arithmetic
- Memory allocation & deallocation

Prevent:

- Undefined Behavior
  - C11 lists 203 cases of explicit undefined behavior.
- CERT rule violations
  - The SEI CERT C Coding Standard lists 98 rules.



90





# Misc. Summary

- Even popular software like PHP is insecure!
- Sometimes the easier code is the less secure code.
- It is cheaper to prevent vulnerabilities during development.
- Stay up-to-date with patches.
  - And make sure your platform does too.

# For More Information

#### **Contact Presenter**

David Svoboda svoboda@cert.org +1 412.268.3965

#### **Contact CERT:**

Software Engineering Institute Carnegie Mellon University 4500 Fifth Avenue Pittsburgh PA 15213-3890 USA

#### Visit CERT<sup>®</sup> websites:

http://www.cert.org/secure-coding

https://www.securecoding.cert.org



## The End

Software Engineering Institute Carnegie Mellon University Pittsburgh, PA 15213



들 Software Engineering Institute | Ca

Carnegie Mellon University

© 2016 Carnegie Mellon University [Insert Distribution Statement Here] REV-03.18.2016.0

# Secure Coding Tutorial HTML Injection (XSS) Demo



Software Engineering Institute Car

Carnegie Mellon University

© 2016 Carnegie Mellon University [Insert Distribution Statement Here]

# **Cross-Site Scripting**



Rank	Score	ID	Name
[4]	77.7	<u>CWE-79</u>	Improper Neutralization of Input During Web Page Generation ('Cross-site Scripting')



A3-Cross-Site Scripting (XSS)



IDS33-PL. Sanitize untrusted data passed across a trust boundary



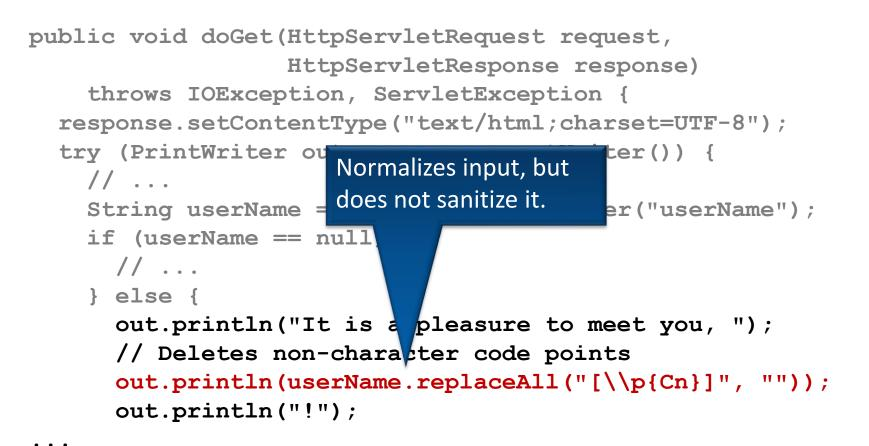
Software Engineering Institute | Carnegie Mellon University

## Vulnerable Code (Java)

. . .

```
public void doGet(HttpServletRequest request,
                  HttpServletResponse response)
    throws IOException, ServletException {
  response.setContentType("text/html;charset=UTF-8");
  try (PrintWriter out = response.getWriter()) {
    // ...
    String userName = request.getParameter("userName");
    if (userName == null) {
      // ...
    } else {
      out.println("It is a pleasure to meet you, ");
      // Deletes non-character code points
      out.println(userName.replaceAll("[\\p{Cn}]", ""));
      out.println("!");
```

# Vulnerable Code (Java)



# Mitigation

```
private String sanitize(String s) {
  // Deletes non-character code points
  s = s.replaceAll("[\p{Cn}]", "");
  // Replace anything that is not alphanumeric
  s = s.replaceAll("[^A-Za-z ]", " ");
  return s;
}
                      Sanitization is done
                      after normalization!
      out.println("It is a pleasure to meet you, ");
      // Deletes non-character code points
      out.println(sanitize(userName));
      out.println("!");
```



# **HTML Injection (XSS) Summary**

Know your trust boundaries

Can untrusted users access your website?

Sanitize your website's input!

- Prevent users from entering
  - Images
  - Other HTML Tags
  - Javascript

Don't worry if your sanitization invalidates the input.

Butchered input less egregious than XSS

Don't forget to sanitize your website's output, too!

Purge sensitive information

Language-independent (not specific to Java)

## Perl

The summary is that when Perl opens files using <>, it uses Perl's open syntax. And when you tell Perl to open a file that ends with |, it treats it as a shell command to send input to, and executes it!



### **Buffer Overflow Vulnerable Code**

```
printf("Enter a new last name.\n");
printf(">>> ");
rc = scanf("%s", records[idx].last name);
if(rc != 1) {
     printf("Invalid input.\n");
     exit(1);
}
```



# Key Ideas: Privilege Separation & Privilege Minimization

**Privilege Separation** 

- A system is decomposed into separate components
- Each component possesses only those privileges required for it to function
- Consequence: component cannot perform *other* privileged operations
  - Limits impact of errors and of successful attacks

**Privilege Minimization** 

- Privileges are *disabled* most of the time
- Privileges are enabled exactly and only when required
- Consequences:
  - Reduces amount of privileged code
    - Easier to get it right
    - Reduces cost of review
  - Temporally limits certain attack opportunities



# **Key Idea: Distrustful Decomposition**

Components have limited trust in each other

Similar to compartmentalized security

Consequence: Must manage interactions between components with care

- Canonicalize, Sanitize, Normalize & Validate inputs
  - Goal: Limit potential attacks
- Sanitize outputs
  - Goal: Prevent information and capability leaks
- Addressed by rules shown later

