

Organisation de Coopération et de Développement Économiques Organisation for Economic Co-operation and Development

17-Dec-2015

English - Or. English

ENVIRONMENT DIRECTORATE JOINT MEETING OF THE CHEMICALS COMMITTEE AND THE WORKING PARTY ON CHEMICALS, PESTICIDES AND BIOTECHNOLOGY

Cancels & replaces the same document of 17 December 2015

CONSENSUS DOCUMENT ON THE BIOLOGY OF COWPEA (Vigna unguiculata (L.) Walp.)

Series on Harmonisation of Regulatory Oversight in Biotechnology No. 60

JT03388432

ENV/JM/MONO(2015)48

OECD Environment, Health and Safety Publications

Series on Harmonisation of Regulatory Oversight in Biotechnology

No. 60

Consensus Document on the Biology of COWPEA (Vigna unguiculata (L.) Walp.)

Environment Directorate

Organisation for Economic Co-operation and Development

Paris 2015

Also published in the Series on Harmonisation of Regulatory Oversight in Biotechnology:

- No. 1, Commercialisation of Agricultural Products Derived through Modern Biotechnology: Survey Results (1995)
- No. 2, Analysis of Information Elements Used in the Assessment of Certain Products of Modern Biotechnology (1995)
- No. 3, Report of the OECD Workshop on the Commercialisation of Agricultural Products Derived through Modern Biotechnology (1995)
- No. 4, Industrial Products of Modern Biotechnology Intended for Release to the Environment: The Proceedings of the Fribourg Workshop (1996)
- No. 5, Consensus Document on General Information concerning the Biosafety of Crop Plants Made Virus Resistant through Coat Protein Gene-Mediated Protection (1996)
- No. 6, Consensus Document on Information Used in the Assessment of Environmental Applications Involving Pseudomonas (1997)
- No. 7, Consensus Document on the Biology of *Brassica napus* L. (Oilseed Rape) (1997) <u>REPLACED</u> with Consensus Document on Brassica crops (Brassica spp). No. 54 (2012)
- No. 8, Consensus Document on the Biology of Solanum tuberosum subsp. tuberosum (Potato) (1997)
- No. 9, Consensus Document on the Biology of Triticum aestivum (Bread Wheat) (1999)
- No. 10, Consensus Document on General Information Concerning the Genes and Their Enzymes that Confer Tolerance to Glyphosate Herbicide (1999)
- No. 11, Consensus Document on General Information Concerning the Genes and Their Enzymes that Confer Tolerance to Phosphinothricin Herbicide (1999)
- No. 12, Consensus Document on the Biology of Picea abies (L.) Karst (Norway Spruce) (1999)
- No. 13, Consensus Document on the Biology of Picea glauca (Moench) Voss (White Spruce) (1999)
- No. 14, Consensus Document on the Biology of Oryza sativa (Rice) (1999)
- No. 15, Consensus Document on the Biology of Glycine max (L.) Merr. (Soybean) (2000)
- No. 16, Consensus Document on the Biology of *Populus L.* (Poplars) (2000)
- No. 17, Report of the OECD Workshop on Unique Identification Systems for Transgenic Plants, Charmey, Switzerland, 2-4 Oct. 2000 (2001)
- No. 18, Consensus Document on the Biology of Beta vulgaris L. (Sugar Beet) (2001)
- No. 19, Report of the Workshop on the Environmental Considerations of Genetically Modified Trees, Norway, September 1999 (2001)
- No. 20, Consensus Document on Information Used in the Assessment of Environmental Applications Involving Baculoviruses (2002)
- No. 21, Consensus Document on the Biology of Picea sitchensis (Bong.) Carr. (Sitka Spruce) (2002)
- No. 22, Consensus Document on the Biology of Pinus strobus L. (Eastern White Pine) (2002)
- No. 23, Revised 2006: OECD Guidance for the Designation of a Unique Identifier for Transgenic Plants (2006)
- No. 24, Consensus Document on the Biology of Prunus spp. (Stone Fruits) (2002)
- No. 25, Module II: Herbicide Biochemistry, Herbicide Metabolism and the Residues in Glufosinate-Ammonium (Phosphinothricin)-Tolerant Transgenic Plants (2002)
- No. 26, Output on the Questionnaire on National Approaches to Monitoring/Detection/Identification of Transgenic Products (2003)
- No. 27, Consensus Document on the Biology of Zea mays subsp. mays (Maize) (2003)
- No. 28, Consensus Document on the Biology of European White Birch (Betula pendula Roth) (2003)
- No. 29, Guidance Document on the Use of Taxonomy in Risk Assessment of Micro-organisms: Bacteria (2003)
- No. 30, Guidance Document on Methods for Detection of Micro-organisms Introduced into the Environment: Bacteria (2004)
- No. 31, Consensus Document on the Biology of Helianthus annuus L. (Sunflower) (2004)
- No. 32, An Introduction to the Biosafety Consensus Documents of OECD's Working Group for Harmonisation in Biotechnology (2005)

- No. 33, Consensus Document on the Biology of Papaya (Carica papaya) (2005)
- No. 34, Consensus Document on the Biology of *Pleurotus* spp. (Oyster Mushroom) (2005)
- No. 35, Points to Consider for Consensus Documents on the Biology of Cultivated Plants (2006)
- No. 36, Consensus Document on the Biology of Capsicum annuum Complex (Chili, Hot and Sweet peppers) (2006)
- No. 37, Consensus Document on Information Used in the Assessment of Environmental Application involving Acidithiobacillus (2006)
- No. 38, Consensus Document on the Biology of Western White Pine (Pinus monticola Dougl. ex D. Don) (2008)
- No. 39, Abstracts of the OECD Expert Workshop on the Biology of Atlantic Salmon (2006)
- No. 40, Consensus Document on the Biology of Pinus banksiana (Jack Pine) (2006)
- No. 41, Consensus Document on the Biology of the Native North American Larches: Subalpine Larch (*Larix lyallii*), Western Larch (*Larix occidentalis*), and Tamarack (*Larix laricina*) (2007)
- No. 42, Consensus Document on the Safety Information on Transgenic Plants Expressing *Bacillus thuringiensis* Derived Insect Control Protein (2007)
- No. 43, Consensus Document on the Biology of Douglas-Fir (Pseudotsuga menziesii (Mirb.) Franco (2008)
- No. 44, Consensus Document on the Biology of Lodgepole Pine (Pinus contorta Dougl. ex. Loud.) (2008)
- No. 45, Consensus Document on the Biology of Cotton (Gossypium spp.) (2008)
- No. 46, Consensus Document on Information Used in the Assessment of Environmental Applications Involving Acinetobacter (2008)
- No. 47, Guide for Preparation of Biology Consensus Documents (2008)
- No. 48, Consensus Document on the Biology of Bananas and Plantains (Musa spp.) (2009)
- No. 49, Consensus Document on the Biology of Picea mariana [Mill.] B.S.P. (Black spruce) (2010)
- No. 50, Guidance Document on Horizontal Gene Transfer between Bacteria (2010)
- No. 51, Consensus Document on Molecular Characterisation of Plants Derived from Modern Biotechnology (2010)
- No. 52, Guidance Document on the Use of Information on Pathogenicity Factors in Assessing the Potential Adverse Health Effects of Micro Organisms: Bacteria (2011)
- No. 53, Consensus Document on the Biology of Cucurbita L. (Squashes, Pumpkins, Zucchinis and Gourds) (2012)
- No. 54, Consensus Document on the Biology of the Brassica Crops (Brassica spp.) (2012)
- No. 55, Low Level Presence of Transgenic Plants in Seed and Grain Commodities: Environmental Risk/Safety Assessment, and Availability and Use of Information (2013)
- No. 56, Consensus Document on the Biology of Sugarcane (Saccharum spp.) (2013)
- No. 57, Consensus Document on the Biology of Cassava (Manihot esculenta Crantz) (2014)
- No. 58, Consensus Document on the Biology of Eucalyptus spp. (2014)
- No. 59, Consensus Document on the Biology of Common bean (Phaseolus vulgaris L.) (2015)

© OECD 2015

Applications for permission to reproduce or translate all or part of this material should be made to: RIGHTS@oecd.org, Head of Publications Service, OECD, 2 rue André-Pascal, 75775 Paris Cedex 16, France.

ABOUT THE OECD

The Organisation for Economic Co-operation and Development (OECD) is an intergovernmental organisation in which representatives of 34 industrialised countries in North and South America, Europe and the Asia and Pacific region, as well as the European Commission, meet to co-ordinate and harmonise policies, discuss issues of mutual concern, and work together to respond to international problems. Most of the OECD's work is carried out by more than 200 specialised committees and working groups composed of member country delegates. Observers from several countries with special status at the OECD, and from interested international organisations, attend many of the OECD's workshops and other meetings. Committees and working groups are served by the OECD Secretariat, located in Paris, France, which is organised into directorates and divisions.

The Environment, Health and Safety Division publishes free-of-charge documents in eleven different series: Testing and Assessment; Good Laboratory Practice and Compliance Monitoring; Pesticides; Biocides; Risk Management; Harmonisation of Regulatory Oversight in Biotechnology; Safety of Novel Foods and Feeds; Chemical Accidents; Pollutant Release and Transfer Registers; Emission Scenario Documents; and Safety of Manufactured Nanomaterials. More information about the Environment, Health and Safety Programme and EHS publications is available on the OECD's World Wide Web site (http://www.oecd.org/ehs/).

This publication is available electronically, at no charge.

For the complete text of this and many other Biosafety publications, consult the OECD's World Wide Web site (www.oecd.org/biotrack/)

or contact:

OECD Environment Directorate, Environment, Health and Safety Division 2 rue André-Pascal 75775 Paris Cedex 16 France

E-mail: ehscont@oecd.org

FOREWORD

Consensus Documents contain information for use during the regulatory assessment of a particular product. In the area of plant biosafety, these are being published detailing the biology of certain plant species, selected traits that may be introduced into plant species, and biosafety issues arising from certain general types of modifications made to plants.

This document addresses the biology of COWPEA (Vigna unguiculata (L.) Walp.).

Australia served as a lead in the preparation of this document, and the draft has been revised based on the input from other member countries and stakeholders.

This document is published under the responsibility of the Joint Meeting of the Chemicals Committee and the Working Party on Chemicals, Pesticides and Biotechnology.

TABLE OF CONTENTS

ABOUT THE OECD	6
FOREWORD	8
INTRODUCTION	10
SECTION I. SPECIES OR TAXONOMIC GROUP	11
1.1. Classification and nomenclature 1.2. Description of the plant	12 15 18 19 21 21 21 22 22
SECTION III. GENETICS AND GENOME MAPING	
SECTION IV. SPECIES/SUB-SPECIES HYBRIDISATION AND INTROGRESSION	25
 4.1. Natural interspecific crossing (extent, sterility/fertility) 4.2. Experimental crosses 4.3. Information and data on introgression 	25
SECTION V. GENERAL INTERACTIONS WITH OTHER ORGANISMS (ECOLOGY)	27
5.1 Potential positive effect of cowpea on cereal production5.2 Pests and diseases	
SECTION VI. HUMAN HEALTH AND BIOSAFETY	28
APPENDIX 1. COMMON PESTS AND PATHOGENS	
Cowpea pests and economic consequences Podborer Hairy caterpillar Pest predators	30 31

ENV/JM/MONO(2015)48

APPENDI	X 2. BIOTECHNOLOGICAL DEVELOPMENTS	35
Biotechr	ological approaches in cowpea improvement	35
Improve	d cowpeas developed by using biotechnologies	35
SECTION	VII. REFERENCES	37
Tables		
Table 1.	Classification of cowpea (Vigna unguiculata (L.) Walp.)	11
Table 2.	The five cultivar groups of cultivated cowpea	
Table 3.	The Vigna unguiculata sub-species complex	
Table 4.	Global production of cowpeas (dry) in million metric tonnes (MMT)	
Table 5.	Anti-nutritional factors in the grain of chickpea and cowpea	28
Table 6.	Pests and Diseases of Cowpea.	
Table 7.	Parasitoids and entomoviruses attacking the podborer <i>Maruca vitrata</i> in West Africa	34
Table 8.	Non pest arthropods associated with cowpeas	
Figures		
Figure 1.	Aerial parts of cowpea (Vigna unguiculata (L.) Walp.)	14
Figure 2.	Cultivated cowpea flower, pods and seeds	15
Figure 3.	Cowpea production share by region, average 1993 - 2013	
Figure 4.	Distribution of cultivated and wild cowpeas in Africa	
Figure 5.	Distribution of the wild relatives of cowpea in Africa	
Figure 6.	Cowpea field, Shawula district, Swaziland	
Figure 7.	Cowpea (Vigna unguiculata (L.) Walp.) straw as feed for cattle	

INTRODUCTION

- 1. Cowpea (*Vigna unguiculata* (L.) Walp.) is grown in tropical Africa, Asia, North and South America mostly as a grain, but also as a vegetable and fodder crop. It is favoured because of its wide adaptation and tolerance to several stresses. It is an important food source and is estimated to be the major protein source for more than 200 million people in sub-Saharan Africa and is in the top ten fresh vegetables in China.
- 2. In the English speaking parts of Africa it is known as cowpea whereas in the Francophone regions of Africa, the name "niébé" is most often used. Local names for cowpea also include "seub" and "niao" in Senegal, "wake" or "bean" in Nigeria, and "luba hilu" in the Sudan. In the United States, it is typically referred to as blackeye beans, blackeye peas, crowder pea and southern peas. On the Indian subcontinent it is called "lobia" and in Brazil it is "caupi." In China it is called "long bean" or "asparagus bean".

SECTION I. SPECIES OR TAXONOMIC GROUP

1.1. Classification and nomenclature

3. Cowpea (*Vigna unguiculata* (L.) Walp.) belongs to the family *Fabaceae* (*Leguminosae* is also used as the family name with *Papilionoideae* as the subfamily), genus *Vigna*, and section *Catiang* (Verdcourt, 1970; Maréchal et al., 1978) (Table 1).

Taxonomic placement Scientific name Kingdom Plantae Division Magnoliophyta Magnoliopsida Class Fabales Order Fabaceae Family Sub-family Faboideae Tribe Phaseoleae Sub-tribe Phaseolinae Genus Vigna Section Catiang Species unguiculata 1. Vigna unguiculata unguiculata var. unguiculata Botanical varieties 2. Vigna unguiculata unguiculata var. spontanea

Table 1. Classification of cowpea (Vigna unguiculata (L.) Walp.)

- 4. Annual cowpea has two botanical varieties (Table 1), the cultivated *Vigna unguiculata unguiculata* var. *unguiculata* and the wild form *V. u. u.* var. *spontanea*, both of which are inbreeding. *V. u. u.* var. *spontanea* is typically found mostly near the borders of cultivated cowpea fields and within them.
- 5. Cultivated cowpeas have been divided into five cultivar groups based mainly on pod, seed and ovule characteristics (Pasquet, 1999; 1998) (Table 2).

Table 2. The five cultivar groups of cultivated cowpea

Cultivar group	Selected Feature
Unguiculata	Includes most African grain and forage types. More than 16 ovules/pod.
Melanophthalmus	Blackeye pea types. Less than 17 ovules/pod. Grown mostly in the Americas.
Biflora (Catiang)	Smooth seed in short erect pods. Common in India. Less than 17 ovules/pod.
Sesquipedalis	Asparagus or yard-long beans. Very long pods consumed fresh, especially in China.
Textilis	Rare form with very long peduncles once used for fibre in Africa.

- 6. Unguiculata is the largest cultivar group. The cultivar group Sesquipedalis (variously known as "asparagus bean", "yardlong bean", "long bean" or "snake bean") has more than 16 ovules and seeds spaced within the pod. Recent molecular evidence suggested that it is a subspecies (Xu et al., 2012; 2010).
- 7. The wild cowpeas in the subspecies *unguiculata* currently are described as being the variety *spontanea* [previously included in the subspecies *dekindtiana*, i.e. in Padulosi (1993)]. Var. *spontanea* are similar to domesticated cowpea landraces except that the pods are small and dehiscent, and the seeds are 10 times smaller than cultivated cowpea. The seed coat of *spontanea* is hard, thick and impermeable to water. There are no obvious barriers to hybridisation or recombination between members of these five different cultivar groups or with the wild cowpeas (var. *spontanea*) in the subspecies *unguiculata*.
- 8. The *Vigna unguiculata* species complex is currently divided into eleven subspecies (Padulosi, 1993; Padulosi and Ng, 1997; Pasquet, 1997; 1993a; 1993b). Ten of the subspecies are perennial and one, cowpea, is annual (Table 3). Plants from these subspecies have exhibited varying degrees of crossability with cultivated cowpea. Note that another taxon *Vigna monantha* Thulin from coastal Somalia may warrant reclassification as a new *Vigna unguiculata* subspecies.

1.2. Description of the plant

- 9. The cowpea *Vigna unguiculata* (L.) Walp. is an annual herbaceous legume cultivated for its edible seeds or for fodder. Cultivated cowpeas are herbaceous annuals that are either erect, prostrate or climbing annuals with a tap root and virtually all are glabrous. They are mostly grown for grain but a small proportion (about 10%) are grown as green leafy vegetables and fodder in Africa or as fresh pods in eastern Asia (Boukar et al., 2015).
- 10. Cowpea *V. unguiculata* can grow up to 80 cm and up to 2 m for climbing cultivars. It has a well-developed root system. Germination is epigeal with the first pair of true leaves being simple and opposite and subsequent leaves being trifoliate with oval leaflets (6-15 cm long and 4-11 cm broad) and alternate. The papillonaceous flowers are born on racemose inflorescences at the ends of peduncles that arise from leaf axils and can be white, yellowish, pale blue or violet. Peduncles are stout and grooved and usually much longer than the leaves (2 to 20 cm long). For each inflorescence, flowers are sequentially produced in alternating pairs on thickened nodes at the tip with cushion-like extra-floral nectaries between each pair of flowers. The flower is large (standard is 2-3 cm in diameter), with a straight keel, diadelphous stamens (one free and nine fused), a sessile ovary with many ovules, and a style that is bearded along the inside and ends in an oblique stigma. Pods occur in pairs forming a V, mostly pending and vertical but they can be erect. They are cylindrical, 2 to 6 cm long and 3 to 12 mm broad and contain 8 to 20 seeds. Seeds can be white, pink brown or black (Heuzé et al, 2013) (Figure 1).

Table 3. The Vigna unguiculata (L.) Walp. sub-species complex

Sub-species	Peren- nial	Annual	Habitat	
aduensis ²	Yes		Montane forest areas in Ethiopia north of the Blue Nile (altitude 1 400-2 600 m).	
alba ¹	Yes		In the coastal plains from SãoTomé and Gabon to north-western Angola.	
baoulensis ²	Yes		West African rain forest area, from Sierra Leone to eastern Cameroon.	
burundiensis ²	Yes		Mainly found in forest margins, gallery forest margins, or cleared grasslands in the subhumid and humid zones in Burundi, Uganda and the Kakamega forest in western Kenya.	
dekindtiana ¹	Yes		In semi-arid zones with a disjunct distribution in the mountains from southern Angola and Zimbabwe, and a few specimens observed in northwest Zambia (altitude 1,400-1,900 m) and possibly in West Africa.	
letouzeyi ²	Yes		The Congolese basin rainforest from Cameroon and Gabon to the border of the Democratic Republic of the Congo with Uganda.	
pawekiae ²	Yes		Montane forest of eastern Zimbabwe to south-western Ethiopia through Malawi, eastern Tanzania, Ngorongoro, and the major Kenyan mountains. Also observed in the mountains east of Lake Tanganyika (altitude 1,400-2,600 m).	
pubescens ¹	Yes		In the coastal Indian Ocean plain from Maputo to Kenya. (A few specimens have also been collected in swamps in southern Sudan, Uganda, Burundi and south-western Tanzania).	
stenophylla ¹	Yes		Complex distribution where pubescent forms (var. protracta (E. Mey.) Mithen) are in the back of the coastal sand dunes in eastern Cape Province, at higher elevation from Transkei northward, on the eastern slopes of the Drakensberg at 500-1,500 m elevation, in Swaziland and east of Mpumalanga and Northern Province. Narrow leaflet forms (var. stenophylla (Harv.) Mithen) occur at low elevations in north-eastern Natal, Swaziland, and Kruger Park plain, and at 1,200-1,500 m elevation in the high veld of West Mpumalanga, Gauteng, and the northern part of Free State. Scabrous lobed-leaflet forms (var. kgalagadiensis Mithen) found in north-eastern Namibia, Botswana, Zambian Barotseland and north-western Zimbabwe.	
tenuis ¹	Yes		In two different areas: Zambia-Zimbabwe-Malawi at 1,200-1,800 m and in a coastal area from southern Natal to mid-Mozambique.	
unguiculata ¹		Yes	Widely cultivated especially in West Africa (see Figure 3).	

Notes:

Most cultivated cowpeas and the sub-species *alba*, *dekindtiana*, *pubescens*, *stenophylla* and *tenuis* (and var. *spontanea*) are highly self-pollinated. Previously, these sub-species were pooled into the subspecies *dekindtiana* and it is convenient here to call these wild cowpea sub-species the "dekindtiana group"

The sub-species aduensis, baoulensis, burundiensis, letouzeyi and pawkiae are all out-crossing. Previously, these subspecies were pooled into the subspecies mensensis and they are described here as the "mensensis group".

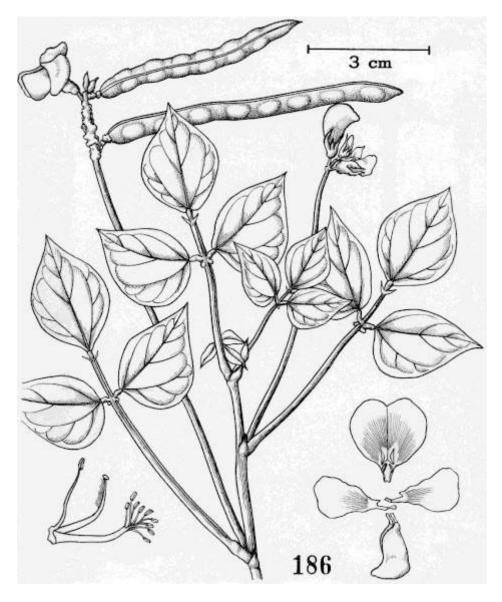


Figure 1. Aerial parts of cowpea (Vigna unguiculata (L.) Walp.)

Note: This line drawing is showing leaves, stems, petioles, flowers and pods (main image), together with the reproductive organs consisting of stamens (nine fused and one free) and pistil with its curved style with brush below the stigma (bottom left) and parts of the corolla (bottom right);the standard (top), two wings (middle) and keel (bottom).

Source: Steward (1958)

11. The corolla is yellowish-white to violetish-white with violet wings and mature seed colours vary from white through brown to black (Figure 2).



Figure 2. Cultivated cowpea flower, pods and seeds

Note: Picture of cowpea flower (top left), immature green pod (top right), maturing pods with an illustration of the great variety of seed colours (bottom). *Source:* Courtesy of Carl Davies, CSIRO

12. Cultivated cowpeas are mostly indeterminate and some have the potential to produce multiple flushes of flowers (Gwathmey et al., 1992) that live for less than one year. The wild relatives of cowpeas, which are perennial (Table 3) have fleshy roots and the capacity to re-sprout after a dry or cool season.

1.3. Geographic distribution, habitats, crop production, centres of origin and diversity

1.3.1. Geographic distribution

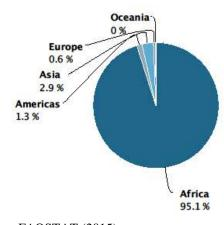
13. Cultivated cowpeas are grown as warm-season-adapted annuals in tropical and subtropical zones [as defined by Hall (2001)] in all countries in sub-Saharan Africa and in Asia, South America, Central America, the Caribbean, the United States and around the Mediterranean Sea. In subtropical zones temperatures are only suitable for cowpea in the summer, whereas temperatures are suitable year-round in tropical zones. The vast majority of the world's cowpea production (over 95%) takes place in sub-Saharan Africa, with about 12 million hectares under cultivation worldwide in 2013 (Singh et al., 2002; FAOSTAT, 2015) (Table 4). Asia is the second producing region, representing less than 3% of the global production in average over the 1993-2013 period, most of it being cropped in Myanmar (FAOSTAT, 2015) (Figure 3).

Table 4. Global production of cowpeas (dry) in million metric tonnes (MMT)

Cowpea production	Average 1993 - 2013	2010	2011	2012	2013
World	4.46	6.91	4.78	8.37	6.22
Africa	4.24	6.57	4.50	8.04	5.91
including - Nigeria	2.46	3.37	1.64	5.15	2.95
- Niger	0.74	1.77	1.51	1.33	1.30
- Burkina Faso	0.37	0.63	0.44	0.60	0.58
- Tanzania	0.13	0.15	0.17	0.18	0.19
- Cameroon	0.09	0.15	0.16	0.15	0.17
- Mali	0.10	0.13	0.13	0.14	0.17
Asia	0.13	0.23	0.19	0.21	0.21
including - Myanmar	0.11	0.21	0.17	0.18	0.18
Americas	0.06	0.09	0.07	0.09	0.08
Europe	0.03	0.03	0.03	0.02	0.02
Oceania	0.00	0.00	0.00	0.00	0.00

Source: FAOSTAT (2015)

Figure 3. Cowpea production share by region, average 1993 - 2013



Source: FAOSTAT (2015)

14. In Africa, cowpea can be cultivated up to 1,800 m altitude but is mainly grown in the lowlands. The centre of maximum diversity of cultivated cowpeas and land races is found in West Africa in a region comprising the Sudan savannah zone of Nigeria (at 5 million ha, Nigeria has the largest area of cowpea cultivation), central Burkina Faso, Ghana, Togo, northern Benin and the north-western part of Cameroon (Padulosi and Ng, 1997). Substantial cowpea cultivation also occurs in the semi-arid Sahelian zone which is a transition zone between the Sahara desert in the north and the Sudan savannah zone in the south. The Sahel encompasses northern and central Senegal and southern Mauritania in the west to central Sudan

in the east, passing through central Mali, northern Burkina Faso, southern Niger (at 4 million ha, Niger has the second largest area of cowpea cultivation) and central Chad. Significant cowpea production also occurs in the Northern Guinea savannah zone and the Forest and Southern Guinea savannah zones of West Africa, the United Republic of Tanzania and Uganda, and some cowpeas are cultivated in central, southern and north-eastern Africa. Many areas where cultivated cowpeas are grown and the locations where the wild cowpea *V. unguiculata* var. *spontanea* has been found are shown in Figure 4.

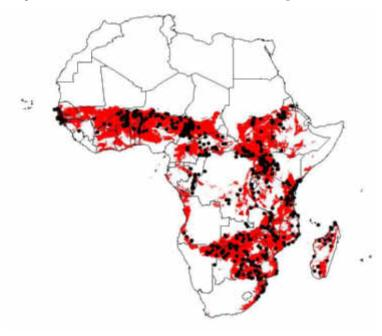


Figure 4. Distribution of cultivated and wild cowpeas in Africa

Note: Areas with cultivated cowpea are shown in red/*grey*, while the black dots indicate the locations where wild cowpea *V. unguiculata* var. spontanea occurs.

Source: Courtesy of Remy Pasquet

15. The wild relatives of cowpea are widely distributed across sub-Saharan Africa (Figure 5). They occupy a range of habitats (described in Table 3) to an elevation of 2,600 m. *Vigna monantha* has been found in Somalia in the coastal plain from Hobyo to Bender Bayla.

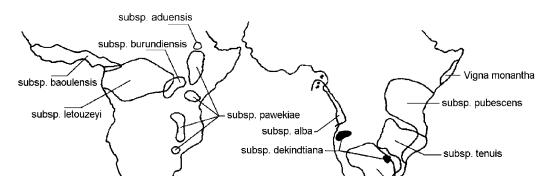


Figure 5. **Distribution of the wild relatives of cowpea in Africa**

Source: adapted from Pasquet (1996)

16. In Asia, cowpea ('asparagus bean') ranks as one of the top ten fresh vegetables. It is cultivated across a broad geographic range, except for some permanently cold regions. According to the FAO statistics, Myanmar is the main cowpea producer in Asia (FAOSTAT, 2015). The People's Republic of China, Korea, Japan, Thailand and India are among the major asparagus bean-producing countries. The estimated annual cultivation area in Asia in total is 1 million ha, the People's Republic of China alone making up roughly one fifth of the world's fresh pods production with over 1.5 million tonnes (equivalent to an additional 0.2 MMT of dry matter). Compared with the African cowpea, 'asparagus bean' is more adapted to cool climates and is less tolerant to very high temperatures.

1.3.2. Ecosystems and habitats of native and naturalised cowpea

- 17. Cowpeas and their wild relatives have persisted for thousands of years in sub-Saharan Africa with many occurring in West Africa and southern Africa. While some wild relatives are persistent from year to year due to their fleshy roots and ability to re-sprout after a dry or cool season, most wild relatives persist through the production of hard seed that can remain viable for several years in the soil.
- 18. The wild cowpeas *V. unguiculata* var. *spontanea* clearly benefit from human disturbance as shown in the following examples from the Africa region. In the Milalani wild population in coastal Kenya, the population has increased after each mechanical clearing of the roadsides. In a long-term seed-supplementation trial in Muhaka field station in Kenya, the plots that were ploughed every year had more wild cowpea plants than the undisturbed plots (R. S. Pasquet, pers. comm.). While *Vigna unguiculata* var. *spontanea* can be found in natural ecosystems from Cameroon eastward with clear examples in eastern Cameroon, Uganda and the western Ethiopian lowlands, it seems only to be found in disturbed places (fields, field margins, roadsides and fallows) in Burkina Faso, western Niger and northern Ghana. In the West African Sahel cowpea is also widely cultivated for fodder. For farmers mainly focusing on fodder, fodder from wild cowpea (as well as domesticated-wild F₁ hybrids and their progenies) may be considered as being equivalent to fodder from domesticated cowpea. Often wild cowpea plants are not uprooted from the field, and appear to be tolerated in the agro ecosystem. The hybrid progenies may even end up being used by farmers for sowing and may be considered as fodder landraces. Wild cowpeas and wild relatives of cowpea do not appear to represent a significant weed problem in sub-Saharan Africa (Huesing et al., 2011).
- 19. Those few cowpea landraces that produce some hard seeds that can survive for several years in the soil may have a tendency to persist in and around cultivated fields. Domesticated cowpea can theoretically survive as feral plants, as was shown for example in Japan (Berville et al., 2005). However, this rarely has been observed in Africa, for example, a few small feral populations observed in coastal Kenya were not seen in consecutive years.

1.3.3. Centres of origin and diversity

- 20. Several hypotheses have been proposed for the domestication of cowpea in different parts of sub-Saharan Africa (summarised in Ba et al., 2004). It is likely that cowpea was domesticated only once, probably in West Africa about 2000 B.C. (Padulosi and Ng, 1997), and that the progenitor of cultivated cowpea was the wild cowpea *V. unguiculata* var. *spontanae* (Pasquet, 1999). In West Africa, where most of the world's cowpea is cultivated, there are many weedy forms that are intermediates between truly wild forms and very small-seeded cultivated cowpeas (Rawal, 1975). Recent molecular evidence shows that the 'asparagus bean' has undergone a severe genetic bottleneck during domestication in Asia from its African progenitors (Fang et al., 2007; Xu et al., 2010).
- 21. The greatest genetic diversity in wild relatives of cowpea has been found in southern Africa in a region encompassing Namibia from the west, across Botswana, Zambia, Zimbabwe and Mozambique

to the east, and South Africa and Swaziland to the south (Padulosi and Ng, 1977). This genetic diversity includes many primitive traits that were lost in domestication such as perenniality, hairiness, small size of seeds and pods, hard seeds, pod shattering and outbreeding. Cultivated cowpeas also are present in this region. The South-African Transvaal may have been the centre of speciation of *Vigna unguiculata* due to the presence there of the most primitive subspecies (Padulosi and Ng, 1977).

1.3.4. Crop production and management practices

Africa: Most cowpea grown in the African region is intercropped with sorghum (Sorghum bicolor) or pearl millet (Pennisetum glaucum), and sometimes with other crops such as maize (Zea mays), cassava (Manihot esculenta) or cotton (Gossypium spp.) (Blade et al., 1996). The crop is typically planted at wide spacing (1 m) irregularly through young stands of the component cereal or other crop. Because the cowpea is planted after cereal crop establishment, at low density and without inputs, dry grain cowpea yields in the range of 300 kg/ha only are typically achieved in such systems. In Senegal, most of the cowpea production is sole-cropped (Thiaw et al., 1993), in part due to the light sandy soils and availability of horse-drawn peanut seed drill which can easily be modified to plant cowpea in rows, making possible animal-draft cultivation to control weeds. In the last decade, an increasing portion of the cowpea crop in other parts of Africa has been planted in pure stand, at relatively higher density, using improved varieties and with agricultural inputs, especially insecticides, resulting in average yields of between 1-2 tonnes/ha. Strong demand for cowpea-based foods in urban areas and good prices are driving this transition to more intensified production practices.



Figure 6. Cowpea field, Shawula district, Swaziland

Source: Courtesy EcoPort (http://www.ecoport.org) : Author Roger P. Ellis

Cowpea is a legume species usually considered as being resistant to droughts. Droughts often occur in the Sahelian zone and Sudan savannah zones (Dancette and Hall, 1979). Cowpea has greater ability to withstand these droughts and to produce significant grain than any other crop grown including the drought-resistant crops pearl millet, sorghum and peanut. In addition, cowpea hay is an important source of forage for livestock which plays a particularly critical role in feeding animals during the dry season in many parts of West Africa (Singh and Tarawali, 1997; Tarawali et al., 2002; 1997).




Figure 7. Cowpea (Vigna unguiculata (L.) Walp.) straw as feed for cattle

Source: IITA Image Library, licenced under CC BY 3.0

24. Other regions of the world:

In Asia and Brazil, both sole-cropping and intercropping are practiced (Pandey and Ngarm, 1985; Watt et al., 1985), while in the United States generally only sole-crops are grown. In India and Brazil, some intercropping of cowpea is still practiced, but the majority of the crop is produced under sole cropping with inputs. Cowpea production in the United States is entirely mechanised with machinery and agronomic practices adapted from other crops such as common beans or soybeans. Large growers in Brazil have adopted similar modern farming practices to produce high yields (Freire Filho et al., 2011).

In the People's Republic of China, 'asparagus bean', as a vegetable, is usually intercropped with common bean or cucumber. Small-holder farming and hand-harvest of the immature fresh pods of asparagus bean still remains the dominant production system in China, as pod quality/appearance, rather than yield, is usually more important.

SECTION II. REPRODUCTIVE BIOLOGY

2.1 Generation time and cropping season duration

2.1.1 Domestic cowpeas

- 25. Domesticated cowpeas are annuals with duration from sowing to harvest varying from two to six months. Cowpeas are grown as a rainfed crop and the dates of sowing and maturity must fit the timing of the rainfall and the hydrologic budget (Dancette and Hall, 1979). Cultivars vary in their responses to photoperiod and temperature as they influence the time of budding and flowering. A classification of these responses by Ehlers and Hall (1996) includes three photoperiod classes (day-neutral, quantitative short-day and obligate short-day), three juvenility classes (short, intermediate and long), three classes of heat-induced floral bud suppression (no bud suppression, partial and complete bud suppression), and two classes of pod setting ability under hot long days (low and high). Semi-arid, subhumid and humid zones are considered as they were defined by Hall (2001).
- 26. In the semi-arid Sahelian zone of Africa, where the growing season usually is very short due to a short rainy season, adapted cowpea cultivars include:
 - 1) erect day-neutral ones with a short juvenile period that have a cycle length of 60 days;
 - 2) spreading day-neutral ones with a slightly longer juvenile period that have a cycle length of 70 days (Hall, 2004); and
 - 3) dual-purpose, spreading, short-day ones with a longer cycle of about 90 days for producing hay and grain.

Note that day-neutral cultivars have a fairly constant cycle length because time of flowering is not influenced by photoperiod but is influenced by temperature which is relatively constant in tropical zones.

- 27. In the wetter semi-arid Sahelian and subhumid Sudan savannah zones to the south, adapted cowpea cultivars include ones with different types of short-day requirements for flowering. The beginning of the rainy season, which determines the time of sowing, can be much more variable than the ending of the rainy season, which determines the optimum time for harvest. Adapted cowpea cultivars with an appropriate short-day requirement reach maturity at the optimum time for harvest even with substantial variation in sowing date. Thus these cultivars have a variable cycle length depending on the date of sowing.
- 28. Further south in the wetter subhumid Sudan and humid Guinea savannah zones cowpea cultivars may be found that are day-neutral but have a long cycle length due to a long juvenile period (Lush et al., 1980).
- 29. Most Chinese 'asparagus bean' cultivars are day-neutral or weakly short-day.

2.1.2 Wild relatives of cowpea

30. With respect to the wild relatives of cowpea, members of the dekindtiana group that are adapted to the Sudan savannah zone were observed to be obligate short-day plants (Lush et al., 1980). Members of *V. unguiculata* var. *spontanae* also are short-day plants. In contrast, members of the mensensis group, which are adapted to the more humid Forest and Southern Guinea savannah zones, were observed to be day-neutral with a long juvenile period (Lush et al., 1980). In areas of East Africa where there is a bimodal rainy season, wild relatives of cowpea have been observed to have a cycle length of one to two years. They germinate during the beginning of one rainy season and produce fruits during this rainy season, and then survive the dry season using carbohydrate reserves in the fleshy roots and grow again at the commencement of the next rainy season producing more fruits and then survive the dry season. These wild relatives of cowpea are presumed to be day-neutral in their flowering behaviour.

2.2 Reproduction characteristics

2.1.2 Pollen dispersion

31. There is no mechanical dispersion of pollen from the flowers of cultivated cowpeas because the anthers release pollen during the first half of the night when the flowers are still closed (Ladeinde and Bliss, 1977), and the pollen is sticky and heavy. The cuticle which protects the stigmatic surface breaks and releases a stigmatic exudate during the second half of the night at which time self-fertilisation can begin. Subsequently, the flower opens during the early morning and then closes in the late morning.

2.1.2 Pollination characteristics

- 32. In general, cultivated cowpeas have a high level of self-pollination. Based on their work in Texas, Blackhurst and Miller (1980) noted that the pollination process in cultivated cowpeas is complete before the flower opens. However, once they have begun flowering, cultivated cowpeas, wild cowpeas and wild relatives have the ability to produce flowers every day for several weeks (Gwathmey et al., 1992). Consequently, some opportunities for cross-pollination occur providing pollinators are present. Outcrossing in limited amount has been observed and quantified in literature. Fatokun and Ng (2007) report it at two locations in Nigeria and one location in Benin, and in one case pollen travelled up to 31 metres between parental plants. The authors concluded that outcrossing occurred at a frequency of less than 1%. In Senegal outcrossing rates at 2% have been observed. In the south-eastern United States, outcrossing of 0 to 1.4 % was observed with 6 cultivars (Williams and Chambliss, 1980). Some non-quantitative observations have also been made. Significant outcrossing has been observed in cowpea fields that are next to wild lands in Botswana. In California, some cowpea cultivars have exhibited a few per cent outcrossing in some locations.
- 33. Cross-pollination is usually less than 1%, but will vary somewhat with the cultivar and, more particularly, with the population of some insects. In several cases, the pollinators are not known but honeybees (*Apis mellifera*) have been observed around cowpea flowers and thus have been implicated in pollination (Ige et al., 2011). Purseglove (1968) reported that the extra-floral nectaries at the base of the corolla attract ants, flies and bees, but noted that a heavy insect would be required to depress the wings of the flower and expose the stamens and stigma (tripping). In coastal Kenya and Burkina Faso, several large carpenter bee species (*Xylocopa* spp.) and leafcutter bee species (*Megachilidae* spp.) were considered potential cross-pollinators of cowpea (R. S. Pasquet, pers comm.), and it was shown that these same leafcutter and carpenter bees were the likely pollinators of the wild progenitor of cowpea (Kouam et al., 2012). Casual observations made in California, Texas and Nigeria indicate that large bumblebees (*Bombus* spp.) may be responsible for the cross-pollination that occurs in cowpeas in these regions.

34. Inter-specific crossing between wild and cultivated cowpeas are rare, see description under Section IV.

2.1.3 Seed viability

- 35. Cultivars of domesticated cowpeas usually do not create long-lived seed banks in the soil because their seed coats typically are permeable to water and the seeds have little dormancy (Lush et al., 1980). Some land races and cultivars with smooth seed coats can have some hard seeds.
- 36. Wild cowpeas and relatives of cowpea have dormant seeds due to the impermeable nature of their seed coats (Lush and Evans, 1980). These hard seeds can survive for several years in the soil, especially if the soil is dry.

SECTION III. GENETICS AND GENOME MAPING

- 37. Cowpea is a diploid with 2n = 2x = 22 chromosomes, one of which is short (19 μ m), seven are medium length (26-36 μ m) and three are long (41-45 μ m) (Frahm-Leliveld 1965; Mukherjee 1968). The genome size is about 613 Mb (Arumuganathan and Earle, 1991). Chloroplasts are maternally inherited (Corriveau and Coleman, 1988). The wild subspecies also are diploid with 2n = 22 (Vikal and Satija, 1992; Venora and Padulosi, 1997; Adetula, 2006).
- 38. Much progress has been made recently in developing genetic maps of cowpea using a range of methods: restriction fragment length polymorphism (RFLP), random amplified Polymorphic DNA (RAPD), amplified fragment length polymorphism (AFLP), genomic scar markers (SCAR), simple sequence repeat (SSR), single-nucleotide polymorphism (SNP) and phenotypic markers (Timko et al., 2007; Andargie et al., 2011; Lucas et al., 2011) together with information on genome organisation (see the Cowpea Genomic Initiative developed by the Department of Biology of the University of Virginia, United States, http://cowpeagenomics.med.virginia.edu).
- 39. Of note is the recent construction of a high-density cowpea consensus genetic map based on SNP markers together with information on genome organisation (Muchero et al., 2009; Lucas et al., 2011). A SNP-based genetic map has also been constructed for asparagus bean (Xu et al., 2011).
- 40. Based on these platforms, quantitative trait loci (QTLs) governing many agricultural and adaptive traits such as leaf morphology, foliar thrips resistance and drought tolerance, have been mapped (Muchero et al., 2010a; 2010b; 2009, Pottorff et al., 2012). A high quality bacterial artificial chromosome (BAC)-based physical map is also available for cowpea (790 contigs and 2,535 singletons, and the genome assembly of cowpea is underway (Close et al., 2011).

SECTION IV. SPECIES/SUB-SPECIES HYBRIDISATION AND INTROGRESSION

4.1. Natural interspecific crossing (extent, sterility/fertility)

- 41. Floral morphology favours either autogamy (self-pollination) or allogamy (outcrossing) in different groups of the *V. unguiculata* species complex. Most cultivated cowpeas and members of the dekindtiana group are highly self-pollinating in that their anthers usually are in contact with their stigmatic surface. The mensensis group of subspecies exhibits high levels of outcrossing and have anthers that are a few millimetres below the stigmatic surface, with the stigmatic surface oriented upwards and its lower part is protected by a beard of long hairs (Lush, 1979).
- 42. To-date, no successful natural or artificial crosses have been reported and subsequently confirmed between any member of the *Vigna unguiculata* species complex and any other species. Although *Vigna schlechteri* and *Vigna vexillata* are the closest species to *Vigna unguiculata*, numerous attempts to cross either of these species with *V. unguiculata* have failed (Mithen, 1989; Barone et al., 1992; Fatokun et al., 2002; 1997).
- 43. Wild cowpeas in the mensensis group with floral morphologies that favour outcrossing function differently than the cultivated cowpea. If their flowers are not tripped by a heavy bee, they may remain open until late into the afternoon (Lush, 1979) and can eventually reopen the following morning. This wild cowpea group have much higher levels of cross-pollination than cultivated cowpeas, but they do not readily cross with cultivated cowpea. Studies have been conducted in coastal Kenya with cultivated cowpea and a wild cowpea V. unguiculata var. spontanea that had an outcrossing floral morphology. The level of outcrossing was less than 2%. Cultivated cowpeas readily cross with wild cowpeas in the same subspecies (i.e. var. spontanea) and can be crossed with members of the other subspecies of Vigna unguiculata but with varying degrees of difficulty.

4.2. Experimental crosses

- 44. The subspecies from the mensensis group are not readily crossed with cultivated cowpea, although it is possible, while some subspecies from the dekindtiana group are more easily crossed with cultivated cowpea (Sakupwanya et al., 1989; Kouadio et al., 2007; 2006). Breeders working with the subspecies *dekindtiana* have obtained many viable progeny after a simple hybridisation with cultivated cowpeas. In contrast, with plants from the subspecies *pubescens*, they have found it useful to backcross the F_1 with a parent because most of the F_1 seed were shrivelled and had low levels of germination and emergence. Crossability of plants from the subspecies *tenuis* with cultivated cowpeas has been found to be intermediate in ease between *dekindtiana* and *pubescens*.
- 45. The overall message is that crosses appear possible among all members of the *Vigna unguiculata* complex but they vary from being easy to being difficult.

4.3. Information and data on introgression

46. A very high frequency of progeny from naturally formed interspecific hybrids between wild and cultivated cowpeas would have one or more domestication traits that significantly reduce their persistence in wild ecosystems. However, as feral wild x cultivated plants are sometimes used for forage by farmers, it is likely that hybridisation between such plants and wild cowpeas will occur and that the progeny would have an essentially wild phenotype with high survival potential in natural ecosystems.

SECTION V. GENERAL INTERACTIONS WITH OTHER ORGANISMS (ECOLOGY)

5.1 Potential positive effect of cowpea on cereal production

- 47. Cultivated cowpeas play a critical role in the cereal-based intercropped and rotational cropping systems where they are often grown in sub-Saharan Africa, in terms of nutrient improvement and resistance to certain pests.
- 48. Cultivated cowpeas have symbiotic relations with rhizobia (Elowad and Hall, 1987) and mycorrhizae (Kwapata and Hall, 1985) that enhance the flow of reduced nitrogen and phosphate into the cropping system. These nutrients frequently limit the productivity of cereals in sub-Saharan Africa, and associated legumes can bring a beneficial effect.
- 49. Certain cowpea genotypes can cause suicidal germination of the seeds of the weed parasite *Striga hermonthica*, which is a major pest of pearl millet, sorghum and maize that has been difficult to solve by other means (Singh and Matsui, 2002). Some cowpea genotypes can reduce the reproduction of certain plant parasitic nematodes (including *Scutellonema cavenssi*) that can damage pearl millet, sorghum and peanut (Germani et al., 1984; Hall et al., 2003).
- 50. Consequently, cowpea can enhance the edaphic conditions and thus the productivity of the cereals and other crops that are grown in rotation or as intercrops with it. An increase in the area of cowpea cultivation over present levels in sub-Saharan Africa would not only benefit cereal productivity but also livestock production, whole farming systems and human nutrition and welfare.

5.2 Pests and diseases

51. Cowpeas are host to a range of pests and diseases such as insects and mites, viruses, fungal and bacterial diseases, nematodes, and parasitic weeds. These may affect the whole plant, the flower or the pod and are detailed in Appendix 1, together with information on plant resistance and methods for pest control and management. The pests of major economic importance are *Maruca vitrata*, *Aphis craccivora*, *Clavigralla tomentosicollis*, *Megalurothrips sjostedti* and *Callosobruchus maculatus*.

SECTION VI. HUMAN HEALTH AND BIOSAFETY

52. Like other grain legumes, cowpeas contain a range of anti-nutritional factors such as hemagglutinin, tannin, trypsin inhibitors, oxalate, phytate, polyphenols and oligosaccharides (Sreerama et al., 2012; Afiukwa et al., 2012). The levels of anti-nutritional factors in cowpea are similar to those in the widely consumed food legume, chickpea (See Table 5).

Table 5. Anti-nutritional factors in the grain of chickpea and cowpea

Anti-nutritional factor	Chickpea	Cowpea
Phytic acid (mg/g)	12.1	14.0
Polyphenols (mg GA/g)	10.8	12.1
Oligosaccharides (mg/g)	34.9	31.7
Raffinose	8.6	10.3
Stachyose	19.1	17.8
Verbascose	7.2	3.6
Trypsin inhibitor activity (Units/g)	6452	6981
Trypsin inhibitor activity [IC ₅₀ (μg/ml)]	44.8	38.2

Source: adapted from Sreerama et al., 2012

- Cowpea grains complement the grains of cereals as foods for people by enhancing the quantities and qualities of proteins and vitamins. For example, cowpea grains have substantial levels of folic acid which is a critical vitamin for all people and especially pregnant women since it prevents the occurrence of neural tube defects such as spina bifida in infants. Fresh and dry grains of early season cowpea cultivars and fresh pods and leaves are often an important source of food during the "hungry period" occurring two months prior to the main cereal harvest in the Sahelian and savannah zones (Dancette and Hall, 1979). Cowpea is a staple crop having greater ability to withstand these droughts and to produce significant grain than any other agricultural plant grown in these zones, including the drought-resistant grain crops pearl millet, sorghum and peanut (Turk et al., 1980; Ziska and Hall, 1983; Petrie and Hall, 1992; Singh and Matsui, 2002; Hall, 2004).
- 54. The grain is the most important part of the cowpea plant for human consumption. The seeds are most often harvested and dried for storage and consumption at a later time, either after cooking whole or after being milled like a flour product and used in various recipes (Nielsen et al., 1997; Ahenkora et al., 1998). As such, cowpea plays a critical role in the lives of millions of people in the developing world, providing them a major source of dietary protein that nutritionally complements low-protein cereal and tuber crop staples. The nutritional profile of cowpea grain is similar to that of other pulses with a relatively low fat content and a total protein content that is two- to fourfold higher than cereal and tuber crops. Similar to other pulses, the storage proteins in cowpea seeds are rich in the amino acids lysine and tryptophan when compared to cereal grains, but low in methionine and cysteine when compared to animal

proteins. Total seed protein content ranges from 23% to 32% of seed weight (Nielsen et al., 1993; Hall et al., 2003; Boukar et al., 2011).

55. In the south-eastern parts of the United States, portions of West Africa, Asia, and in the Caribbean, consuming fresh seeds and green pods is preferred to the cooked dry seeds (Nielsen et al., 1997; Ahenkora et al., 1998). In many parts of Africa and Asia, in addition to the seeds, the fresh or dried leaves are also consumed as a side dish or as part of a stew and provide significant nutritional value. In addition to human consumption, cowpea leaves and stems (stover) are also an important source of high-quality hay for livestock feed (Tarawali et al., 2002; 1997). Fresh pods of asparagus bean provide people in Asia with a source of energy protein, multiple vitamins and minerals.

APPENDIX 1. COMMON PESTS AND PATHOGENS

Cowpea pests and economic consequences

- 56. There are many pests and diseases of cowpea (Table 6) although insects tend to be the most economically important. There are good levels of host plant resistance for many of these pests in the cowpea germplasm, and it is being successfully deployed by the cowpea breeders.
- 57. However, there are several important pests for which strong cultivar resistance is not available in the primary gene pool. These are flower thrips (*Megalurothrips sjostedti*), pod-sucking bugs (*Clavigralla tomentosicollis*) and the podborer (*Maruca vitrata*) (Jackai and Daoust, 1986; Jackai and Adalla, 1997; Dreyer et al., 1994). About two to three sprays of insecticide are needed to prevent significant economic losses by: 1) flower thrips reducing flower production; 2) pod-sucking bugs reducing pod and seed development; and 3) podborers damaging peduncles, floral buds, flowers, green pods and developing grain. Most African farmers do not apply insecticides to cowpea and as a consequence grain yields are 10 to 20% of what might be obtained with a complete spraying regimen (Jackai and Adalla, 1997).
- 58. Cultivated cowpea flowers are also visited by forage bees. In Africa, several bees have been observed on cowpea flowers (Table 8) (Pasquet et al., 2008; Asiwe, 2009; Ige et al., 2011).

Podborer

- Many scientists consider the podborer to be the most damaging and economically important insect pest of cowpea in sub-Saharan Africa except for in the Sahelian zone where it rarely occurs. In reviewing the biology of the podborer, Singh and Jackai (1985) noted that the female moth lays up to 200 eggs on flower buds, flowers and tender leaves of cowpea. Eggs hatch in 2-3 days, and there are five larval instars. Larval development takes about 8-14 days. The late larval instars can be identified by the black dots on their body. A two-day prepupal period follows the larval period, during which feeding ceases. The pupal stage takes 6-9 days, and the pupae are initially green or pale yellow but later darken to greyish brown. Pupation occurs in the soil in a double-walled pupal cell, and adults emerge after about 5-10 days and have a life span of 5-15 days. The early larvae, in the absence of flower buds and flowers, feed on young tender shoots and peduncles. Later, when the flower buds and flowers are formed, they move to and feed on floral parts and subsequently on green pods. Pod damage consists of tunnelling by foraging larvae and is particularly dramatic, hence the common name of this insect. Infested pods are often webbed together with leaves, flowers and other pods.
- 60. The International Institute of Tropical Agriculture (IITA), headquartered in Nigeria has devoted much effort over three decades to developing methods for controlling podborer in cowpea (Oghiakhe et al., 1995; Jackai et al., 1996). At this time there is no domesticated cowpea with adequately strong resistance to podborer (Adekola and Oluleye 2008), and conventional breeding may have little chance of producing cowpea cultivars with adequate resistance to podborer (Machuka, 2002). Resistance to stem damage is available in many cultivars, but high levels of resistance to feeding damage in flowers and pods is not available in cultivated cowpeas (Jackai et al. 1996). There is some evidence that pods held together at a wide angle above the crop canopy suffer less damage than pods produced within the canopy and separated by a narrow angle (Oghiakhe et al., 1995; Singh, 1980). Cultivars with pods held above the canopy are useful but have a disadvantage. Pods are not very active in photosynthesis and when above the canopy they

reduce the amount of solar radiation reaching the leaves. Studies with cowpea genotypes having different canopy architecture indicated the pods-above-the-canopy trait can reduce photosynthetic efficiency and crop growth rates by as much as 54% (Kwapata et al., 1990). Variations in crop management practices such cowpea spacing (Asiwe et al., 2005) or sole cropping versus various types of intercropping (Jackai and Adalla, 1997) were shown to have little influence on the populations of podborer or the damage they cause to cowpea.

- 61. The use of plant-derived insecticides to control podborer has been studied with emphasis on the neem tree (*Azadirachta indica* A. Juss). Extracts from the kernel, seed and leaves of neem have been shown to cause growth disruption, feeding inhibition, deterrence and mortality in podborer but they are not as effective as synthetic insecticides (Jackai and Adalla, 1997). Applying pesticidal forms of *Bacillus thuringiensis* to control podborer has had limited success (Taylor, 1968). This pesticide is broken down by the ultraviolet rays of the sun and usually is only effective for a few hours.
- 62. Attempts to develop biological control methods for podborer failed in the past (Waterhouse and Norris, 1987). More recent research suggests that the podborer is native to southeastern Asia and its parasitoids are being sought in south-east Asia and tested for their efficacy and specificity (Tamò et al., 1997). Currently, biological control methods are being actively studied and several promising candidates (Table 7) are emerging (Tamo et al., 2012).
- 63. Use of synthetic insecticides is considered the most effective and dependable means for controlling podborer in cowpea (Asiwe et al., 2005). Insecticides are often not locally available or are too expensive for smallholder farmers. Health problems related to misuse of insecticides (Coulibaly and Lowenberg-DeBoer, 2002; Maumbe and Swinton, 2003) are another reason for considering alternative solutions to the podborer problem.

Hairy caterpillar

- 64. In the Sahelian zone, which is the second most important area where cowpeas are grown, insect pest pressure is low but on occasions hairy caterpillar (*Amsacta moorie* Butler syn. *Amsacta moloneyi* Druce) can totally destroy large areas of the crop and cultivar resistance is not available. At the beginning of the rainy season in the Sahelian zone of Senegal, waves of female *Amsacta* moths emerge and lay eggs on a large range of plant species (Ndoye, 1978). They will feed on a range of grasses, pearl millet, sorghum and peanut but they show preference for cowpea. If the cowpea plants are young when they are infested, they are defoliated and killed. If the cowpea plants are large they can outgrow the attack and are only partially defoliated. Usually, however, the waves of hairy caterpillars arrive when the cowpea plants are young.
- 65. Hairy caterpillar can be controlled by synthetic insecticides, however, farmers usually do not have the spraying equipment or supplies of insecticide to enable them to control the sporadic large waves of hairy caterpillar that occasionally occur in the Sahelian zone. In cases where hairy caterpillar is not present, useful yields of cowpea often can be obtained in the Sahelian zone without using insecticides which is one reason why many farmers in this zone do not have either sprayers or insecticides.

Pest predators

As in all cropping systems there are a variety of natural enemies feeding/developing on cowpea insect pests. These natural enemies include more than 25 parasitoid species belonging to the families listed in Table 7 (Jackai and Daoust, 1986; Bottenberg et al., 1998; Adati et al., 2008). In addition to parasitoids, generalist predators also feed on cowpea insect pests (Table 8). These include mites, beetles, ants, bugs and spiders (Bottenberg et al., 1998; Adati et al., 2008).

Table 6. Pests and Diseases of Cowpea

Ingosta and!4	Do dhowers
Insects and mites	Podborers -Maruca vitrata* -Cydia ptychora
	Hairy caterpillar (Amsacta moorie)*
	Storage pests -Callosobruchus maculatus* -Bruchidius atrolineatus
	Thrips -Megalurothrips sjostedti* -Sericothrips occipitalis -Frankliniella schultzei
	Pod-sucking bugs -Clavigralla tomentosicollis* -Riptortus dentipes -Anoplocnemis curvipes
	Lygus bugs (Lygus hesperus)
	Cowpea curculio (Chalcodermus aeneas)
	Stink bugs (Nezara viridula)
	Aphids -Aphis craccivora -Myzus persica -Aphis gossipii
	Green leafhopper (Empoasca kraemeri)
	Foliage beetles -Ootheca mutabilis -Medythia quaterna
	Flower beetle (Mylabris pustulata)
	Greasy cutworm (Agrotis psilon)
	Bean shoot fly (Ophiomyia phaseoli)
	Bean pod fly (Melanogromyza sojae)
	Red spider mite (Tetranychus urticae)
Viruses	Cowpea aphid-borne mosaic virus (CABMV)**
	Blackeye cowpea mosaic virus (BlCMV)**
	Cucumber mosaic virus (CMV)**
	Cowpea mosaic virus (CPMV)**
	Cowpea severe mosaic virus (CSMV)**
	Southern bean mosaic virus (SBMV)**
	Cowpea mottle virus (CPMoV)**
	Cowpea golden mosaic virus (CGMV)
	Cowpea chlorotic mottle virus (CCMV)

Fungal and bacterial diseases	Septoria leaf spots -Septoria vignae -S. vignicola
	Scab (Elsinoë phaseoli)
	Brown blotch (Colletotrichum capsici and C. truncatum)
	Cercospora leaf spot (Cercospora canescens)
	Fusarium wilt (Fusarium sp)
	Rusts -Uromyces appendiculatus -Phakopsora pachyrhizi
	Anthracnose (Colletotrichum destructivum)
	Powdery mildew (Erysiphe polygoni)
	Ashy stem blight (Macrophomina phaseolina)
	Ascochyta blight (Ascochyta phaseolorum)
	Pythium stem rot (<i>Pythium aphanidermatum</i>)
	Sclerotium stem rot (Sclerotium rolfsii)
	Bacterial blight (Xanthomonas campestris)
	Bacterial pustule (Xanthomonas axonopodis)
Nematodes	Root knot nematode -Meloidogyne incognito -M. javanica)
	Cyst nematode (Heterodera spp)
Parasitic weeds	Striga (Striga gesnerioides)
	Alectra (Alectra vogelii)

^{*} No strong host resistance ** Seed Borne Viruses

Table 7. Parasitoids and entomoviruses attacking the podborer Maruca vitrata in West Africa

Parasitoids	Status	Stage attacked*	Reference
Hymenoptera, Trichogrammatidae			
Trichogrammatoidea eldanae	Indigenous	Е	Arodokoun et al., 2006
Hymenoptera, Eulophidae			
Γretrastichus sp	Indigenous	P	Usua and Singh, 1978
Hymenoptera, Braconidae			
Apanteles taragamae	Introduced	L	Srinivasan et al., 2007
Bassus bruesi	Indigenous	L	Arodokoun et al., 2006
Bracon sp.	Indigenous	L	Arodokoun et al., 2006
Braunsia sp.	Indigenous	L	Usua and Singh, 1978
Braunsia kriegeri	Indigenous	L	Arodokoun et al., 2006
Dolichogenidea	Indigenous	L	Arodokoun et al., 2006
Phanerotoma sp.	Indigenous	E-L	Usua and Singh, 1978
Phanerotoma leucobasis	Indigenous	E-L	Arodokoun et al., 2006
Pristomerus sp.	Indigenous	L	Arodokoun et al., 2006
Festudobracon sp.	Indigenous	L	Arodokoun et al., 2006
Diptera: Tachinidae			
Aplomya metallica	Indigenous	L	Agyen-Sampong, 1978
Cadurcia sp.	Indigenous	L	Arodokoun et al., 2006
Nemorilla maculosa	Indigenous	L	Srinivasan et al., 2007
Pseudopetichaeta laevis	Indigenous	L	Usua and Singh, 1978
Thecocarcelia incedens	Indigenous	L	Agyen-Sampong, 1978
Thelairosoma palposum	Indigenous	L	Usua and Singh, 1978
Entomoviruses			
Baculoviridae MaviMNPV	Introduced	L	Lee et al., 2007
C ypoviridae MaviCPV	Indigenous	L	Tamò et al., 2003

* E : egg; P: pupa; L : larva Source: adapted from Tamò et al., 2012

Table 8. Non pest arthropods associated with cowpeas

Families containing natural enemies of cowpea pests	Generalist predators	Bees that forage on cowpea flowers
Braconidae	Phytoseiid mites	Honey bees (Apis mellifera andonsonii)
Chalcididae	Coccinellid beetles	Carpenter bees (<i>Xylocopa</i> sp)
Encyrtidae	Staphilinid beetles	Digger bees (Anthophora sp)
Eulophidae	Mantodea	Bumble bees (Bombus ssp)
Ichneumonidae	Formicid ants	Leaf-cutting bees (Megachile spp)
Pteromalidae	Anthocoridae bugs	
Scelionidae	Spiders	
Tachinidae		
Trichogrammatidae		

APPENDIX 2. BIOTECHNOLOGICAL DEVELOPMENTS

Biotechnological approaches in cowpea improvement

- The goal of cowpea breeding programs is to develop consumer-preferred varieties with high yield and resistance to biotic and abiotic constraints to production. Traditional plant breeding approaches to cowpea improvement have had many successes over the last 30 years. Recent figures from the Food and Agriculture Organisation FAOSTAT show an impressive increase in the productivity of cowpea globally. Three principal methods are used in breeding the self-pollinating cowpea: pedigree, mass selection and single seed descent. The pedigree method, often with slight modifications, is the one most frequently used. Selections are based largely on the main character of interest, for example, resistance to the parasitic weed *Striga*. Detailed data on maturity, time to flower, growth habit, and grain and fodder yields are collected and the most promising single plants selected for advancement. Other traits of interest are selected for, as well, including seed colour, seed texture, seed size and leaf yield. The relative importance of these traits varies with the particular breeding program. For example, leaf yield is more important in Eastern and Southern Africa while West and Central African breeding projects lay more emphasis on grain and fodder yields.
- 68. Varieties are available that can yield more than one tonne/ha. Over the years, improvements have resulted in more than a doubling of the average yield of the crop, from about 200 kg/ha to about 500 kg/ha. However, even this still-modest level of productivity can only be guaranteed if one or two insecticide sprays are applied.
- 69. Unfortunately, there are no utilisable resistance genes for post-flowering insect pests in the cowpea genome. There is little prospect for genetic improvement of cowpea by wide-crossing. Cowpea is extremely well-isolated from other *Vigna* species that might provide sources of resistance genes. Many efforts have sought to create viable wide crosses between cowpea and its nearest relatives but the gulf has proven too wide. For example, it is known that resistance to some insects such as the legume podborer, *M. vitrata*, exists in a distant relative of cowpea, *V. vexillata*, but interspecific genetic barriers prevent hybridisation. What is true for *M. vitrata* is also true for the cowpea bruchid, and for pod-sucking bugs and thrips. Lack of resistance genes is a major bottleneck that limits the success of conventional cowpea breeding. Biotechnological approaches to finding these genes outside the cowpea genome and transferring them into cowpea may progress cowpea improvement. Given the successes with other crops such as maize, tomatoes, sweet potato and cotton, biotechnological approaches to introduce insect resistance and other traits are being explored for cowpea.

Improved cowpeas developed by using biotechnologies

70. The first reported use of genetic transformation in cowpeas was conducted by Garcia and colleagues (Garcia et al., 1987; 1986) using *Agrobacterium tumefaciens* as the gene vector and although antibiotic-resistant callus was obtained, no whole plants were regenerated. Later, mature de-embryonated cotyledons were used as target tissues for gene transfer (Muthukumar et al., 1996). The authors obtained transgenic plants after selection on the antibiotic, hygromycin. However, transmission of the transgenes to the next generation could not be demonstrated. When the particle gun was used to deliver genes

to cowpea it was found that they were transmitted to only a small proportion of the progeny and that there was no evidence for stable integration of the transgenes (Ikea et al., 2003). A very promising regeneration and transformation system was described by Kononowicz et al. (1997) and although not pursued at the time, it formed the basis of a system that turned out to be reproducible and that obeys Mendelian rules of inheritance (Popelka et al., 2006). Critical features of this system include suitable explants from cotyledonary nodes or embryonic axes and a tissue culture regime without auxins in the early stages, but which includes a cytokinin at low levels during shoot initiation.

- 71. There are now several reports showing experimental evidence for reproducible gene transfer to cowpea including genes for podborer (Higgins et al., 2012), cowpea weevil (Solleti et al., 2008) and for weed control (Citadin et al., 2013) as well as a range of model genes to evaluate the technology (Citadin et al., 2011; Behura et al., 2014).
- The first insect resistance trait being tested using biotechnology is against the legume podborer, $Maruca\ vitrata$. The cowpea podborer belongs to the Pyralidae, the family to which the European corn borer (ECB) belongs. ECB, a major pest of maize in the eastern United States, can be controlled by means of maize hybrids genetically-engineered to express the cry1Ab gene from $Bacillus\ thuringiensis$ (often referred to as Bt). In the USA Corn Belt, about one-quarter of maize now carries the cry1Ab gene. The protein product of this gene has been shown to be toxic to M. vitrata when fed in the diet (LC_{50} =0.03 $\mu g/g$ diet) (Srinivasan, 2008). Accordingly, genetic transformation of cowpea to express the cry1Ab protein has the prospect of imparting M. vitrata resistance. The African Agricultural Technology Foundation (AATF) based in Kenya, is implementing a programme to develop genetically engineered maruca-resistant cowpeas. The bred lines contain the cry1Ab gene, with the nptII gene used as selectable marker. Being under testing phase, some varieties are expected to reach the African market around 2017 (AATF).
- 73. Another constraint that cannot be adequately addressed through conventional breeding is resistance to cowpea weevil. While it is true that there are cowpea cultivars derived from the landrace TVu2027 with moderate resistance to cowpea weevil, this resistance has already been incorporated into many cowpea varieties and has been widely disseminated, both in Africa and beyond. It now appears that there are populations of cowpea weevil that can overcome this resistance. Numerous genes have the potential to confer resistance to the cowpea weevil if transferred into cowpea and expressed in the seed. The most advanced of these involves transferring an α -amylase inhibitor (α AI) gene from common bean into cowpea. The αAI protein protects the common bean seeds against cowpea weevil and certain other bruchids though not against the common bean weevil. When αAI was linked to a strong seed-specific promoter and transferred into garden pea using gene technology, the garden pea seeds, which are normally susceptible to cowpea weevil, proved to be highly resistant (Shade et al., 1994). By transferring the common bean aAI gene into cowpea and expressing it in the seeds, it should be possible to introduce a new source of weevil resistance into cowpea. However, some uncertainty hangs over this undertaking as the αAI protein may not be produced in the recipient plant exactly as it is in the donor parent. This has been observed with αAI expressed in garden peas. The αAI protein from garden peas had small mass difference from that of the protein from common bean, a difference probably due to a variation in the degree of post translational modification in the recipient species. The possibility that this variant protein – which still inhibits insect α-amylase and blocks weevil growth and development - might cause toxicity or allergenicity in consumers of the transformed seed has to be addressed (Prescott et al., 2005) although in a recent comprehensive study this was considered to be unlikely (Lee et al., 2013).
- 74. In those cropping areas where cowpea is grown as a sole crop it could be desirable and feasible to control weeds using a herbicide. It was recently shown that a biotechnological approach could be used to introduce tolerance to a Group B herbicide into cowpea (Citadin et al., 2013). This could open the way to a no-tillage farming system for cowpea.

SECTION VII. REFERENCES

- AATF (The African Agricultural Technology Foundation), *Maruca-Resistant Cowpea, frequently asked questions*, http://www.aatf-africa.org/files/CowpeaFAQ.pdf (accessed 19 November 2015).
- Adati, T. et al. (2008), "Integrated pest management for cowpea—cereal cropping systems in the West African savannah", International *Journal of Tropical Insect Science*, Vol. 27, pp. 123-137.
- Adekola, O. F. and F. Oluleye (2008), "Induced tolerance of cowpea mutants to *Maruca vitrata* (Fabricius) (Lepidoptera: Pyralidae)", *African Journal of Biotechnology*, Vol. 7, pp. 878-883.
- Adetula, O. A. (2006), "Comparative study of the karyotypes of two *Vigna* subspecies", *African Journal of Biotechnology Vol.* 5, pp. 563-565.
- Afiukwa, C. A., O. Onwuchekw, U. A. Ibiam, C. O. Edeogu, and P. M. Aja (2012), "Characterization of cowpea cultivars for variations in seed contents of some anti-nutritional factors (ANFs)", *Continental Journal of Food Science and Technology*, Vol. 6, pp. 25-34.
- Agyen-Sampong, A. (1978), "Pests of cowpea and their control in Ghana", in *Pests of grain legumes: ecology and control*, Singh, S. R., H. F. van Emden and T. Taylor (eds.), Academic Press, London, UK, pp. 85-92
- Ahenkora, K., H. K. Adu Dapaah and A. Agyemang (1998), "Selected nutritional components and sensory attributes of cowpea (*Vigna unguiculata* [L.] Walp) leaves", *Plant Foods for Human Nutrition*, Vol. 52, pp. 221-229.
- Andargie, M., R. S. Pasquet, B. S. Gouda, G. M. Muluvi, M. P. Timko (2011), "Construction of a SSR-based genetic map and identification of QTL for domestication traits using recombinant inbred lines from a cross between wild and cultivated cowpea (*V. unguiculata* (L.) Walp.)", *Molecular Breeding*, Vol. 28, pp. 413-420.
- Arodokoun, D. Y., M. Tamò, C. Cloutier and J. Brodeur (2006), "Larval parasitoids occurring on *Maruca vitrata* Fabricius (Lepidoptera: Pyralidae) in Benin, West Africa", *Agriculture, Ecosystems & Environment*, Vol. 113, pp. 320-325.
- Arumuganathan, K. and E. Earle (1991), "Nuclear DNA content of some important plant species", *Plant Molecular Biology Reporter*, Vol. 9, pp. 208-218.
- Asiwe, J. A. N., S. Nokoe, L. E. N. Jackai and F. K. Ewete (2005), "Does varying cowpea spacing provide better protection against cowpea pests?", *Crop Protection*, Vol. 24, pp. 465-471.
- Asiwe, J. (2009), "Insect mediated outcrossing and geneflow in cowpea (*Vigna unguiculata* (L.) Walp): Implication for seed production and provision of containment structures for genetically transformed cowpea", *African Journal of Biotechnology*, Vol. 8, pp. 226-230.
- Ba, F. S., R. S. Pasquet and P. Gepts (2004), "Genetic diversity in cowpea [Vigna unguiculata (L.) Walp] as revealed by RAPD markers", Genetic Resources and Crop Evolution, Vol. 51, pp. 539-550.
- Barone, A., A. Del Giudice and N. Q. Ng (1992), "Barriers to interspecific hybridization between *Vigna unguiculata* and *Vigna vexillata*", *Sexual Plant Reproduction*, Vol. 5, pp. 195-200.
- Behura, R., S. Kumar, B. Saha, M. K. Panda, M. Dey, A. Sadhukhan, S., Mishra, S. Alam, D. P. Sahoo, T. Sugla and L. Sahoo (2014) "Cowpea [Vigna unguiculata (L.) Walp.]", in Agrobacterium Protocols: Volume 1, Methods in Molecular Biology, K. Wang (ed.), Vol. 1223, pp. 225-264.
- Berville, A., C. Breton, K. Cunliffe, H. Darmency, A. G. Good, J. Gressel, L. M. Hall, M. A. McPherson, F. Medail, C. Pinatel, D. A. Vaughan and S. J. Warwick (2005), "Issues of ferality or potential ferality in oats, olives, the

- *Vigna* group, ryegrass species, safflower and sugarcane", in *Crop Ferality and Volunteerism*, Gressel J. (ed.), CRC Press, Boca Raton, FL, pp. 231-255.
- Blackhurst, H. T. and J. C. Miller, Jr. (1980), "Cowpea", in *Hybridization of Crop Plants*, W. R. Fehr and H. H. Hadley (eds), American Society of Agronomy Crop Science Society of America, Madison, WI, pp. 327-337.
- Blade, S. F., S. V. R. Shetty, T. Terao, and B. B. Singh (1996), "Recent developments in cropping systems research relevant to cowpea", *Second World Cowpea Research Conference*, Sept.3-7, 1995, Accra, Ghana.
- Bottenberg, H., M. Tamò and B. B. Singh (1998), "Occurrence of phytophagous insects on wild *Vigna sp.* and cultivated cowpea: comparing the relative importance of host-plant resistance and millet intercropping", *Agriculture, Ecosystems & Environment*, Vol. 70, pp. 217-229.
- Boukar, O., C. A. Fatokun, P. A. Roberts, M. Abberton, B. L. Huynh, T. J. Close, S. K. Boahen, T. J. V. Higgins and J. D. Ehlers (2015), "Cowpea", in *Grain Legumes, Series Handbook of Plant Breeding*, A. M. De Ron (ed.), Springer-Verlag, New York, pp 219-250.
- Boukar, O., F. Massawe, S. Muranaka, J. Franco, B. Maziya-Dixon, B. Singh and C. Fatokun (2011), "Evaluation of cowpea germplasm lines for protein and mineral concentrations in grains" *Plant Genetic Resources*, Vol. 9, pp.515-522.
- Citadin, C. T., A. R. R. Cruz and F. J. L. Aragão (2013), "Development of transgenic imazapyr-tolerant cowpea (*Vigna unguiculata*)", *Plant Cell Reports*, Vol. 32, pp.537-543.
- Citadin, C. T., A. B. Ibrahim and F. J. L. Aragão (2011), "Genetic engineering in Cowpea (*Vigna unguiculata*): History, status and prospects", *GM Crops*, Vol. 2, pp. 144-149.
- Close, T. J., M. Luo, S. Lonardi, M. Alpert, D. Durma, S. Bozdag, A. Farmer, G. D. May, S. A. Jackson, Y. Ma, Y. Q. Gu, J. M. Wu, F. M. You, N. N. Diep, S. Wanamaker, R. D. Fenton, M. P. Timko, P. A. Roberts and J. D. Ehlers (2011), "Genome resources for cowpea genotype IT97 K-499-35", *Abstracts plant & animal genome XIX conference*, January 11-15, 2011, San Diego, CA, pp. P028.
- Corriveau, J. L. and A. W. Coleman (1988), "Rapid screening method to detect biparental inheritance of plastid DNA and results for over 200 angiosperm species", *American Journal of Botany*, Vol. 75, pp. 1443-1458.
- Coulibaly, O. and J. Lowenberg-DeBoer (2002), "The economics of cowpea in West Africa", in *Challenges and opportunities for enhancing sustainable cowpea production*, Fatokun, C. A., S. A. Tarawali, B. B. Singh, P. M. Kormawa and M. Tamò (eds.), International Institute of Tropical Agriculture, Ibadan, Nigeria, pp. 351-366.
- Dancette, C. and A. E. Hall (1979), "Agroclimatology applied to water management in the Sudanian and Sahelian zones of Africa", in *Agriculture in Semi-Arid Environments*, Hall, A. E., G. H. Cannell and H. W. Lawton (eds.), Springer-Verlag, Berlin, pp. 98-118.
- Dreyer, H., J. Baumgärtner and M. Tamò (1994), "Seed-damaging field pests of cowpea (*Vigna unguiculata* L. Walp.) in Benin: Occurrence and pest status", *International Journal of Pest Management*, Vol. 40, pp. 252-260.
- Ehlers, J. D. and A. E. Hall (1996), "Genotypic classification of cowpea based on responses to heat and photoperiod", *Crop Science*, Vol. 36, pp. 673-679.
- Elowad, H. O. A. and A. E. Hall (1987), "Influences of early and late nitrogen fertilization on yield and nitrogen fixation of cowpea under well-watered and dry field conditions", *Field Crops Research*, Vol. 15, pp. 229-244.
- FAOSTAT (2015), FAO Statistics on-line website, http://faostat3.fao.org/home/E (accessed: 27 October 2015).
- Fang, J. G., C. T. C. Chao, P. A. Roberts and J. D. Ehlers (2007), "Genetic diversity of cowpea [Vigna unguiculata (L.) Walp.] in four West African and USA breeding programs as determined by AFLP analysis", Genetic Resources and Crop Evolution, Vol. 54, pp. 1197-1209.
- Fatokun, C. A. (2002), "Breeding cowpea for resistance to insect pests: attempted crosses between cowpea and *Vigna vexillata*", in *Challenges and Opportunities for Enhancing Sustainable Cowpea Production*, C. A. Fatokun, S. A. Tarawali, B. B. Singh, P. M. Kormawa, and M. Tamo (eds.), International Institute of Tropical Agriculture, Ibadan, Nigeria, pp. 52-61.

- Fatokun, C. A. and Q. Ng (2007), "Outcrossing in cowpea", *Journal of Food Agriculture & Environment*, Vol. 5, pp. 334-338.
- Fatokun, C. A., P. Perrino and N. Q. Ng (1997), "Wide crossing in African Vigna species", in Advances in Cowpea Research, Singh, B. B., D. R. Mohan Raj, K. E. Dashiel and L. E. N. Jackai (eds.), Japan International Research Center for Agricultural Sciences and International Institute of Tropical Agriculture, Ibadan, Nigeria, pp. 50-57.
- Frahm-Leliveld, J. A. (1965), "Cytological data on some wild tropical *Vigna* species and cultivars from cowpea and asparagus bean", *Euphytica*, Vol. 14, pp. 251-270.
- Freire Filho, F. R., V. Q. Ribeiro, M. M. Rocha, K. J. D. Silva, M. S. R. Nogueira and E. V. Rodrigues (2011), "Cropping, breeding and the potential of cowpea in Brazil", IV Reunião de Biofortifição, Teresina, Piaui, Brazil, 2011, available at: http://ainfo.cnptia.embrapa.br/digital/bitstream/item/39247/1/Cropping.pdf (accessed 27 October 2015).
- Garcia, J. A., J. Hille and R. Goldbach (1986), "Transformation of cowpea *Vigna unguiculata* cells with an antibiotic resistance gene using a Ti-plasmid-derived vector", *Plant Science*, Vol. 44, pp. 37-46.
- Garcia, J. A., J. Hille, P. Vos and R. Goldbach (1987), "Transformation of cowpea *Vigna unguiculata* with a full-length DNA copy of cowpea mosaic virus M-RNA", *Plant Science*, Vol. 48, pp. 89-98.
- Germani, G., P. Baujard and M. Luc (1984), Control of phytoparasitic nematodes in the Bassin Arachidier of Senegal, ORSTOM, Dakar, Senegal, pp. 16.
- Gwathmey, C. O., A. E. Hall and M. A. Madore (1992), "Adaptive attributes of cowpea genotypes with delayed monocarpic senescence", *Crop Science*, Vol. 32, pp. 765-772.
- Hall, A. E. (2004), "Breeding for adaptation to drought and heat in cowpea", *European Journal of Agronomy*, Vol. 21, pp. 447-454.
- Hall, A. E. (2001), Crop Responses to Environment, CRC Press LLC, Boca Raton, FL, p. 232.
- Hall, A. E., N. Cisse, S. Thiaw, H. O. A. Elawad, J. D. Ehlers, A. M. Ismail, R. L. Fery, P. A. Roberts, L. W. Kitch, L. L. Murdock, O. Boukar, R. D. Phillips and K. H. McWatters (2003), "Development of cowpea cultivars and germplasm by the Bean/Cowpea CRSP", *Field Crops Research*, Vol. 82, pp. 103-134.
- Heuzé, V. et al. (2013), "Cowpea (*Vigna unguiculata*) forage", in *Feedipedia.org*. A programme by INRA, CIRAD, AFZ and FAO, available at http://www.feedipedia.org/node/233 (last update on September 12, 2013), (accessed 27 October 2015).
- Higgins, T. J. V., S. Gollasch, L. Molvig, A. Moore, C. Popelka, J. Armstrong, R. Mahon, J. D. Ehlers, J. E. Huesing, V. M. Margam, R. Shade and L. L. Murdock (2012), "Genetic transformation of cowpea for protection against bruchids and caterpillars", in *Innovative research along the cowpea value chain*, Boukar, O., O. Coulibaly, C. A. Fatokun, K. Lopez and M. Tamoeds, Proceedings of the Fifth World Cowpea Conference on improving livelihoods in the cowpea value chain through advancement in science. Saly, Senegal 27 Sept.-1 Oct. 2010, International Institute of Tropical Agriculture, Ibadan, Nigeria, pp 131-138.
- Huesing, J., J. Romeis, N. C. Ellstrand, A. Raybould, R. L. Hellmich, J. D. Wolt, J. D. Ehlers, L. C. Dabiré-Binso, C. A. Fatokun, K. E. Hokanson, M. F. Ishiyaku, V. M. Margam, N. Obokoh, J. D. Mignouna, F. Nang'ayo, J. T. Ouedraogo, R. S. Pasquet, B. R. Pittendrigh, B. A. Schaal, J. Stein, M. Tamò and L. L. Murdock (2011), "Regulatory considerations surrounding the deployment of Bt-expressing cowpea in Africa: Report of the deliberations of an expert panel", GM Crops, Vol. 2, pp. 211-224.
- Ige, O., O. Olotuah and V. Akerele (2011), "Floral Biology and Pollination Ecology of Cowpea (*Vigna unguiculata* L. Walp)", *Modern Applied Science*, Vol. 5, pp. 74-82.
- Ikea, J., I. Ingelbrecht, A. Uwaifo and G. Thottappilly (2003), "Stable gene transformation in cowpea (*Vigna unguiculata* L. Walp.) using particle gun method", *African Journal of Biotechnology*, Vol. 2, pp. 211-218.
- Jackai, L. E. N. and C. B. Adalla (1997), "Pest management practices in cowpea: a review", in *Advances in Cowpea Research*, Singh, B. B., D. R. Mohan Raj, K. E. Dashiel and L. E. N. Jackai (eds.), Japan International Research Center for Agricultural Sciences and International Institute of Tropical Agriculture, Ibadan, Nigeria, pp. 240-258.

- Jackai, L. E. N. and R. A. Daoust (1986), "Insect pests of cowpeas", Annual Review of Entomology, Vol. 31, pp. 95-119.
- Jackai, L. E. N., S. Padulosi and Q. Ng (1996), "Resistance to the legume podborer, *Maruca vitrata* Fabricius, and the probable modalities involved in wild *Vigna*", *Crop Protection*, Vol. 15, pp. 753-761.
- Kononowicz, A. K., K. T. Cheah, M. L. Narasimhan, L. L. Murdock, R. E. Shade, M. J. Z. Chrispeels, E. Filippone, L. M. Monti, R. A. Bressan, P. M. Hasegawa (1997), *Developing a transformation systems for cowpea* (Vigna unguiculata [L.] Walp.), in *Advances in Cowpea Research*, Singh, B. B., D. R. Mohan Raj, K. E. Dashiell, L. E. N. Jackai (eds.), International Institute of Tropical Agriculture, Ibadan, Nigeria, pp. 361-371.
- Kouadio, D., N. Echikh, A. Toussaint, R. S. Pasquet and J. P. Baudoin (2007), "Organisation du pool génetique de *Vigna unguiculata* (L.) Walp.: croisements entre les formes sauvages et cultivées du niébé", *Biotechnology, Agronomy, Society and Environment*, Vol. 11, pp. 47-57.
- Kouadio, D., A. Toussaint, R. S. Pasquet and J. P. Baudoin (2006), "Barrières pré-zygotiques chez les hybrides entre formes sauvages du niébé, *Vigna unguiculata* (L.) Walp.", *Biotechnology, Agronomy, Society and Environment*, Vol. 10, pp. 33-41.
- Kouam, E. B., R. S Pasquet, P. Campagne, J. B. Tignegre, K. Thoen, R. Gaudin, J. T. Ouedraogo, A. B. Dalifu, G. M. Muluvi and P. Gepts (2012), "Genetic structure and mating system of wild cowpea populations in West Africa", *BMC Plant Biology*, Vol. 12, p. 113.
- Kwapata, M. B. and A. E. Hall (1985), "Effects of moisture regime and phosphorous on mycorrhizal infection, nutrition uptake, and growth of cowpeas (*Vigna unguiculata* (L.) Walp.)", *Field Crops Research*, Vol. 12, pp. 241-250.
- Kwapata, M. B., A. E. Hall and M. A. Madore (1990), "Response of contrasting vegetable-cowpea cultivars to plant density and harvesting of young green pods. II. Dry matter production and photosynthesis", *Field Crops Research*, Vol. 24, pp. 11-21.
- Ladeinde, T. A. O. and F. A. Bliss (1977), "Identification of the bud stage for pollinating without emasculation in cowpea (*Vigna unguiculata* (L.) Walp.)", *Nigerian Journal of Science*, Vol. 11, pp. 183-194.
- Lee, R. Y., D. Reiner, G. Dekan, A. E. Moore, T. J. V. Higgins, M. M. Epstein (2013), "Genetically Modified α-Amylase Inhibitor Peas Are Not Specifically Allergenic in Mice", *PLoS ONE*, Vol. 8, e52972.
- Lee, S. T., R. Srinivasan, Y. J. Wu and N. Talekar (2007), "Occurrence and characterization of a nucleopolyhedrovirus from *Maruca vitrata* (Lepidoptera: Pyralidae) in Taiwan", *Biocontrol*, Vol. 52, pp. 801-819.
- Lucas, M. R., N. N. Diop, S. Wanamaker, J. D. Ehlers, P. A. Roberts, T. J. Close (2011), "Cowpea–Soybean Synteny Clarified through an Improved Genetic Map", *Plant Genome*, Vol. 4, pp. 218-225.
- Lush, W. M. (1979), "Floral morphology of wild and cultivated cowpeas", Economic Botany, Vol. 33, pp. 442-447.
- Lush, W. M. and L. T. Evans (1980), "The seed coats of cowpeas and other grain legumes: structure in relation to function", *Field Crops Research*, Vol. 3, pp. 267-286.
- Lush, W. M., L. T. Evans and H. C. Wien (1980), "Environmental adaptation of wild and domesticated cowpeas (*Vigna unguiculata* (L.) Walp.", *Field Crops Research*, Vol. 3, pp. 173-187.
- Machuka, J. (2002), "Potential role of transgenic approaches in the control of cowpea insect pests", in *Challenges and opportunities for enhancing sustainable cowpea production*, Fatokun, C.A., S. A. Tarawali, B. B. Singh, P. M. Kormawa and M. Tamò (eds.), International Institute of Tropical Agriculture, Ibadan, Nigeria, pp. 213-222
- Maréchal, R., J. M. Mascherpa and F. Stainier (1978), "Etude taxonomique d'un groupe d'espèces des genres *Phaseolus* et *Vigna* (Papilionaceae) sur la base des données morphologiques et polloniques traitées pour l'analyse informatique", *Boissiera*, Vol. 28, pp. 1-273.
- Maumbe, B. M. and S. M. Swinton (2003), "Hidden health costs of pesticide use in Zimbabwe's smallholder cotton growers", *Social Science and Medicine*, Vol. 57, pp. 1559-1571.
- Mithen, R. (1989), "The African genepool of *Vigna*. I. *V. nervosa* and *V. unguiculata* from Zimbabwe", *Plant Genetic Resources Newsletter*, Vol. 70, pp. 13-19.

- Muchero, W., J. D. Ehlers and P.A. Roberts (2010a), "QTL analysis for resistance to foliar damage caused by Thrips tabaci and *Frankliniella schultzei* (Thysanoptera: Thripidae) feeding in cowpea [*Vigna unguiculata* (L.) Walp.]", *Molecular Breeding*, Vol. 25, pp. 47-56.
- Muchero, W., J. D. Ehlers and P. A. Roberts (2010b), "Restriction site polymorphism-based candidate gene mapping for seedling drought tolerance in cowpea [Vigna unguiculata (L.) Walp.]", Theoretical and Applied Genetics, Vol. 120, pp. 509-518.
- Muchero, W., N. N Diop, P. R. Bhar, R. D. Fenton (2009), "A consensus genetic map of cowpea [Vigna unguiculata (L) Walp.] and synteny based on EST-derived SNPs", Proceedings of the National Academy of Sciences of the United States of America, Vol. 106, pp. 18159-18164.
- Mukherjee, P. (1968), "Pachytene analysis in *Vigna*. Chromosome morphology in *Vigna sinensis* (cultivated)", *Science and Culture*, Vol. 34, pp. 252-253.
- Muthukumar, B., M. Mariamma, K. Veluthambi and A. Gnanam (1996), "Genetic transformation of cotyledon explants of cowpea (*Vigna unguiculata* L. Walp) using *Agrobacterium tumefaciens*", *Plant Cell Reports*, Vol. 15, pp. 980-985.
- Ndoye, M. (1978), "Pests of cowpea and their control in Senegal", in *Pests of Grain Legumes: Ecology and Control*, Singh, S. R., H. F. van Emden and T. A. Taylor (eds.), Academic Press, London, pp. 113-115.
- Nielsen, S. S., W. E. Brandt and B. B. Singh (1993), "Genetic Variability for Nutritional Composition and Cooking Time of Improved Cowpea Lines", *Crop Science*, Vol. 33, pp. 469-472.
- Nielsen, S., T. Ohler and C. Mitchell (1997), "Cowpea leaves for human consumption: Production, utilization and nutrient composition", in *Advances in Cowpea Research*, Singh, B., D. Raj, K. Dashiell and L. Jackai (eds.), Sayce Publishing, Devon, pp. 326-332.
- Oghiakhe, S., L. E. N. Jackai and W. A. Makuanjuola (1995), "Evaluation of cowpea genotypes for field resistance to the podborer, *Maruca testulalis*, in Nigeria", *Crop Protection*, Vol. 14, pp. 389-394.
- Padulosi, S. (1993), Genetic diversity, taxonomy and ecogeographic survey of the wild relatives of cowpea (Vigna unguiculata L. Walpers), Thèse, Université Catholique de Louvain la Neuve, Belgique, p.637.
- Padulosi, S. and N. Q. Ng (1997), "Origin, taxonomy, and morphology of Vigna unguiculata (L.) Walp." in Advances in Cowpea Research, Singh, B. B., D. R. Mohan Raj, K.E. Dashiel and L. E. N. Jackai (eds.), Japan International Research Center for Agricultural Sciences and International Institute of Tropical Agriculture, Ibadan, Nigeria, pp. 1–12.
- Pandey, R. K. and A. T. Ngarm (1985), "Agronomic research advances in Asia", in *Cowpea research, production and utilization*, S.R. Singh and K. O. Rachie (eds.), Wiley, New York, pp. 299-308.
- Pasquet, R. S. (1999), "Genetic relationships among subspecies of *Vigna unguiculata* (L.) Walp. based on allozyme variation", *Theoretical and Applied Genetics*, Vol. 98, pp. 1104-1119.
- Pasquet, R. S. (1998), "Morphological study of cultivated cowpea *Vigna unguiculata* (L.) Walp. Importance of ovule number and definition of cv. gr Melanophthalmus", *Agronomie*, Vol. 18, pp. 61-70.
- Pasquet, R. S. (1997), "A new subspecies of Vigna unguiculata", Kew Bulletin, Vol. 52, p. 840.
- Pasquet, R. S. (1996), "Wild cowpea (*Vigna unguiculata*) evolution", in *Advances in Legume Systematics*, Volume 8, Pickerskill, B. and J. Lock (eds.), Royal Botanic Gardens, Kew, pp. 95-100.
- Pasquet, R. S. (1993a), "Classification infraspecifique des formes spontanées de *Vigna unguiculata* (L.) Walp. à partir des données morphologiques", *Bulletin du Jardin Botanique National de Belgique*, Vol. 62, pp. 127-173.
- Pasquet, R. S. (1993b), "Two new subspecies of Vigna unguiculata (L.) Walp.", Kew Bulletin, Vol. 48, pp. 805-806.
- Pasquet, R. S., A. Peltier, M. B. Hufford, E. Oudin, J. Saulnier, L. Paul, J. T. Knudsen, H. R. Herren and P. Gepts (2008), "Long-distance pollen flow assessment through evaluation of pollinator foraging range suggests transgene escape distances", *Proceedings of the National Academy of Sciences of the United States of America*, Vol. 105, pp. 13456-13461.

- Petrie, C. L. and A. E. Hall (1992), "Water relations in cowpea and pearl millet under soil water deficits. I. Contrasting leaf water relations", *Australian Journal of Plant Physiology*, Vol. 19, pp. 577-589.
- Popelka, J. C., S. Gollasch, A. Moore, L. Molvig and T. J. V. Higgins (2006), "Genetic transformation of cowpea (*Vigna unguiculata* L.) and stable transmission of the transgenes to progeny", *Plant Cell Reports*, Vol. 25, pp. 304-312.
- Pottorff, M., J. D. Ehlers, C. Fatokun, P. A. Roberts and T. J. Close (2012), "Leaf morphology in Cowpea [Vigna unguiculata (L.) Walp]: QTL analysis, physical mapping and identifying a candidate gene using synteny with model legume species", BMC Genomics, Vol. 13, pp. 1-12.
- Prescott, V. E., P. M. Campbell, A. Moore, J. Mattes, M. E. Rothenberg, P. S. Foster, T. J. V. Higgins and S. P. Hogan (2005), "Transgenic expression of bean α-amylase inhibitor in peas results in altered structure and immunogenicity", *Journal of Agricultural and Food Chemistry*, Vol. 53, pp. 9023-9030.
- Purseglove, J. W. (1968), Tropical Crops Dicotyledons 1, John Wiley and Sons, Inc., New York.
- Rawal, K. M. (1975), "Natural hybridization among weedy and cultivated *Vigna unguiculata* (L.) Walp.", *Euphytica*, Vol. 24, pp. 699-707.
- Sakupwanya, S., R. Mithen and T. Matangandura-Mhlanga (1989), "Studies on the African Vigna genepool. II. Hybridization studies with *Vigna unguiculata* var. tenuis and stenophylla", *Plant Genetic Resources Newsletter*, Vol. 78/79, pp. 5-9.
- Shade, R. E., H. E. Schroeder, J. J. Pueyo, L. M. Tabe, L. L. Murdock, T. J. V. Higgins and M. J. Chrispeels (1994), "Transgenic pea seeds expressing the a-amylase inhibitor of the common bean are resistant to bruchid beetles", *Bio/Technology*, Vol. 12, pp. 793-796.
- Singh, B. B. (2002), "Breeding cowpea varieties for resistance to *Striga gesnerioides* and *Alectra vogelii*", in *Challenges and opportunities for enhancing sustainable cowpea production*, Fatokun, C. A., S. A. Tarawali, B. B. Singh, P. M. Kormawa and M. Tamò (eds.), International Institute of Tropical Agriculture, Ibadan, Nigeria, pp. 154-163.
- Singh, B. and S. Tarawali (1997), "Cowpea and its Improvement: Key to Sustainable Mixed Crop-Livestock Farming Systems in West Africa", in *Crop Residues in Sustainable Mixed Crop-Livestock Farming Systems*, Renard, C. (ed.), ICRISAT/ILRI and CAB International, Wallingford, UK, pp. 79-100.
- Singh, B. B. and T. Matsui (2002), "Cowpea varieties for drought tolerance", in *Challenges and opportunities for enhancing sustainable cowpea production*, Fatokun, C.A., S. A. Tarawali, B. B. Singh, P. M. Kormawa and M. Tamò (eds.), International Institute of Tropical Agriculture, Ibadan, Nigeria, pp. 287-300.
- Singh, B. B., J. D. Ehlers, B. Sharma and F. R. Freire Filho (2002), "Recent progress in cowpea breeding", in *Challenges and opportunities for enhancing sustainable cowpea production*, Fatokun, C. A., S. A. Tarawali, B. B. Singh, P. M. Kormawa and M. Tamò (eds.), International Institute of Tropical Agriculture, Ibadan, Nigeria, pp. 22-40.
- Singh, S. R. (1980), "Biology of cowpea pests and potential for host plant resistance", in *Biology and Breeding for Resistance to Arthropods and Pathogens in Agricultural Plants*, Harris, M. K. (ed.), Texas A & M University, College Station TX, Bulletin MP1451, pp. 398-421.
- Singh, S. R. and L. E. N. Jackai (1985), "Insect pests of cowpea in Africa: their life cycle, economic importance and potential for control", in *Cowpea Research*, *Production and Utilization*, Singh, S. R. and K. O. Rachie (eds.), John Wiley & Sons, Chichester, pp. 219-231.
- Solleti, S., S. Bakshi, J. Purkayastha, S. Panda and L. Sahoo (2008), "Transgenic cowpea (*Vigna unguiculata*) seeds expressing a bean α-amylase inhibitor 1 confer resistance to storage pests, bruchid beetles", *Plant Cell Reports*, Vol. 27, pp. 1841-1850.
- Sreerama Y. N., V. B. Sashikala, V. M. Pratape, and V. Singh (2012), "Nutrients and antinutrients in cowpea and horse gram flours in comparison to chickpea flour: Evaluation of their flour functionality", *Food Chemistry*, Vol. 131, pp. 462–468.
- Srinivasan R. (2008), "Susceptibility of podborer (LPB), *Maruca vitrata* to delta-endotoxins of *Bacillus thuringiensis* (Bt) in Taiwan", *Journal of Invertebrate Pathology*, Vol. 97, pp. 79–81

- Srinivasan R, M. Tamò, P. Ooi and W. Easdown (2007), "IPM for *Maruca vitrata* on food legumes in Asia and Africa", *Biocontrol News and Information*, Vol. 28, pp. 34-37.
- Steward, A. N. (1958), *Manual of Vascular Plants of the Lower Yangtze Valley, China*, (Figure 186, page 190), Oregon State College, Corvallis, available at: https://archive.org/stream/manualofvascular00stew#page/190/mode/2up.
- Tamò, M., S. Ekesi, N. Maniania and A. Cherry (2003), "Biological control, a non-obvious component of integrated pest management for cowpea", in *Biological control in integrated pest management systems in Africa*, Neuenschwander, P, C. Borgemeister, J. Langewald (eds.), CABI Publishing, Wallingford, UK, pp. 295-309.
- Tamò, M., H. Bottenberg, D. Arodokoun and R. Adeoti (1997), "The feasibility of classical biological control of two major cowpea insect pests", in *Advances in Cowpea Research*, Singh, B. B., D. R. Mohan Raj, K. E. Dashiel and L. E. N. Jackai (eds.), Japan International Research Center for Agricultural Sciences and International Institute of Tropical Agriculture, Ibadan, Nigeria, pp. 259-270.
- Tamò, M., Srinivasan, R., E. Danon, C. Agboton, B. Datinon, C. Dabire, I. Baoua, M. Ba, B. Haruna and B. Pittendrigh. (2012), "Biological control: a major component for the long-term cowpea pest management strategy", in *Proceedings of the fifth World Cowpea Conference*, Boukar, O., O. Coulibaly, C. fatokun, K. Lopez, M. Tamo (eds.), International Institute of Tropical Agriculture, Ibadan, Nigeria, pp. 249-259.
- Tarawali, S. A., B. B Singh, S. C. Gupta, R. Tabo, F. Harris, S. Nokoe, S. Fernandez-Rivera, A. Bationo, V. M. Manyong, K. Makinde and E. C. Odion (2002), "Cowpea as a key factor for a new approach to integrated crop-livestock systems research in the dry savannas of West Africa", in *Challenges and opportunities for enhancing sustainable cowpea production*, Fatokun, C., S. Tarawali, B. Singh, P. Kormawa and M. Tamo (eds.), International Institute of Tropical Agriculture, Ibadan, Nigeria, pp. 233-251.
- Tarawali, S. A., B. B. Singh, M. Peters and S. Blade (1997), "Cowpea haulms as fodder", in *Advances in Cowpea Research*, Singh, B. B., D. R. Mohan Raj, K. E. Dashiel and L. E. N. Jackai (eds.), Japan International Research Center for Agricultural Sciences and International Institute of Tropical Agriculture, Ibadan, Nigeria, pp. 313-325.
- Taylor, T. A. (1968), "The pathogenicity of *Bacillus thuringiensis* var. *thuringiensis* Berliner for larvae of Maruca testulalis Geyer", *Journal of Invertebrate Pathology*, Vol. 11, pp. 386-389.
- Thiaw, S., A. E. Hall and D. R. Parker (1993), "Varietal intercropping and the yields and stability of cowpea production in semiarid Senegal", *Field Crops Research*, Vol. 33, pp. 217-233.
- Timko, M. P., J. D. Ehlers and P. A. Roberts (2007), "Cowpea", in *Pulses, Sugar and Tuber Crops, Genome Mapping and Molecular Breeding in Plants*, Vol. 3, Kole, C., (ed.), Springer-Verlag, Berlin Heidelberg, pp. 49-67.
- Turk, K. J., A. E. Hall and C. W. Asbell (1980), "Drought adaptation of cowpea. I. Influence of drought on seed yield", *Agronomy Journal*, Vol. 72, pp. 413-420.
- Usua, A. and S. Singh (1978), "Parasites and predators of the cowpea pod borer Maruca testulalis (Lepidoptera: Pyralidae)", *Nigerian Journal of Entomology*, Vol. 3, pp. 100-112.
- Venora, G. and S. Padulosi (1997), "Karyotypic analysis of wild taxa of *Vigna unguiculata* L. Walpers", *Caryologia*, Vol. 50, pp. 125-138.
- Verdcourt, B. (1970), "Studies in the Leguminosae-Papilionoideae for the flora of tropical East Africa. IV", *Kew Bulletin*, Vol. 24, pp. 507-569.
- Vikal, Y. and C. K. Satija (1992), "Cytogenetical characterization of wild and cultivated species of *Vigna*", *Crop Improvement*, Vol. 19, pp. 104-108.
- Waterhouse, D. F. and K. R. Norris (1987), *Biological Control: Pacific Prospects*, Inkata Press, Melbourne, Australia p. 454.
- Watt, E. E., E. A. Kueneman, and J. P. P. de Araújo (1985), "Achievements in breeding cowpeas in Latin America", in *Cowpea research, production and utilization*, Singh, S. R. and K. O. Rachie (eds.), Wiley, New York, pp. 125-128.

ENV/JM/MONO(2015)48

- Williams, C. B. and O. L. Chambliss (1980), "Outcrossing in southern-pea, *Vigna unguiculata*", *HortScience*, Vol. 15, p. 179.
- Xu, P. X. H. Wu, B. G. Wang, Y. H. Liu, J. D. Ehlers, T. J. Close, T. T. Hu, Z. F. Lu, G. J. Li (2011), "A SNP and SSR Based Genetic Map of Asparagus Bean *Vigna unguiculata* ssp. *sesquipedialis* and Comparison with the Broader Species", *PLoS ONE*, Vol. 6, e15952.
- Xu, P, X. H. Wu, B. G. Wang, Y. H. Liu, D. H. Qin, J. D. Ehlers, T. J. Close, T. T. Hu, Z. F. Lu and G. J. Li (2010), "Development and polymorphism of *Vigna unguiculata* ssp. *unguiculata* microsatellite markers used for phylogenetic analysis in asparagus bean (*Vigna unguiculata* ssp. *sesquipedialis* (L.) Verdc.)", *Molecular Breeding*, Vol. 25, pp. 675-684.
- Xu, P. et al. (2012), "Genome wide linkage disequilibrium in Chinese asparagus bean (*Vigna unguiculata* ssp. *sesquipedialis*) germplasm: implications for domestication history and genome wide association studies", *Heredity*, Vol. 109, pp. 34-40.
- Ziska, L. H. and A. E. Hall (1983), "Seed yields and water use of cowpea *Vigna unguiculata* (L.) Walp., subjected to planned-water-deficit irrigation", *Irrigation Science*, Vol. 3, pp. 237-245.