
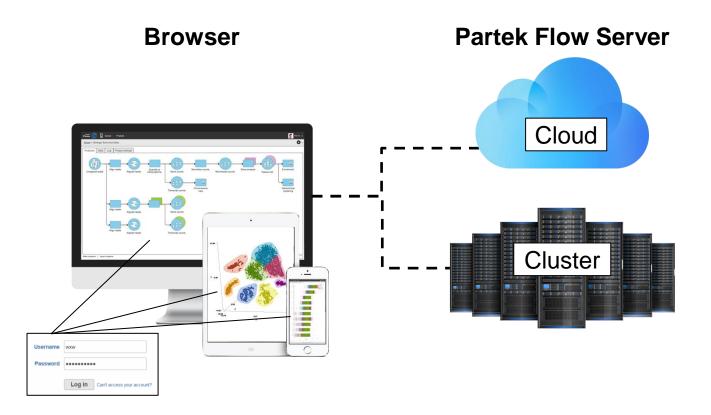
Introduction to Partek® Flow®

Alex Rutkovsky, MS PhD

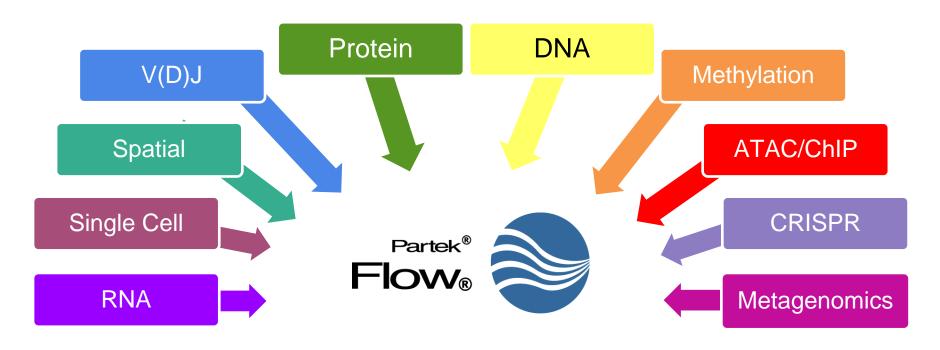
Field Application Scientist Partek Incorporated



Partek Flow – Browser Based



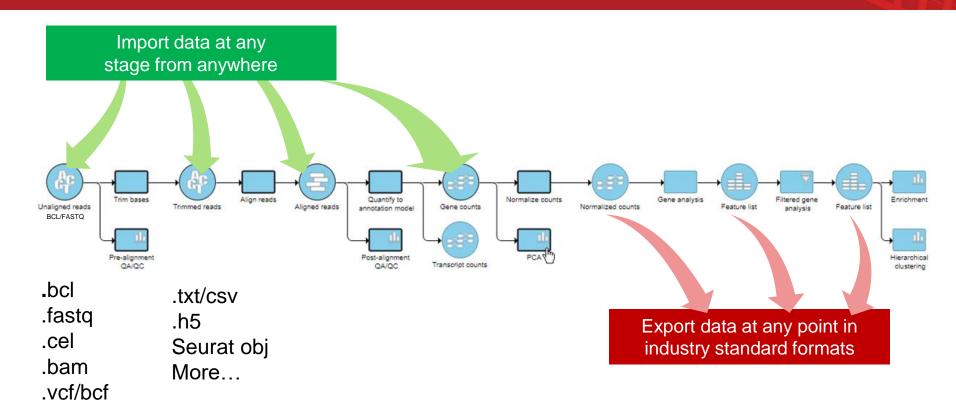
Bulk and Single Cell Sequencing Technologies



+ More



Import & Export Data at Any Stage



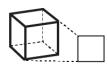
Comprehensive and Robust Statistics Tools



QA/QC



Normalization



Dimension Reduction



Unsupervised Clustering



Automatic Cell Classification



Batch Removal



Differential Analysis



Cell Type Abundance Analysis

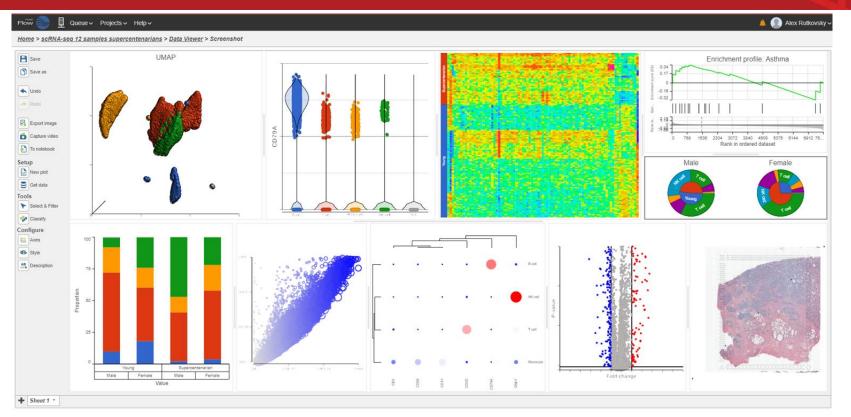


Trajectory Analysis



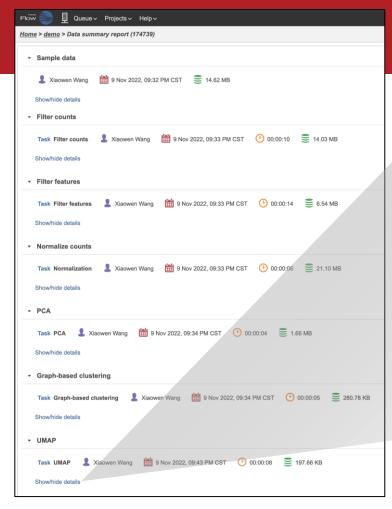
Biological Interpretation

Interactive and Publication Quality Visualizations



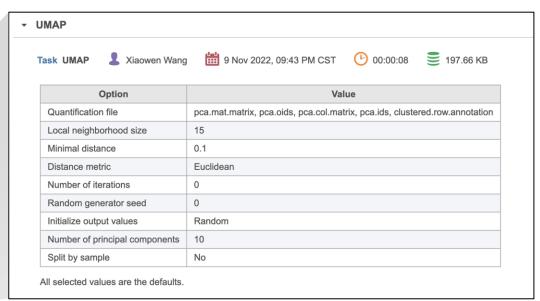
.png .pdf .svg





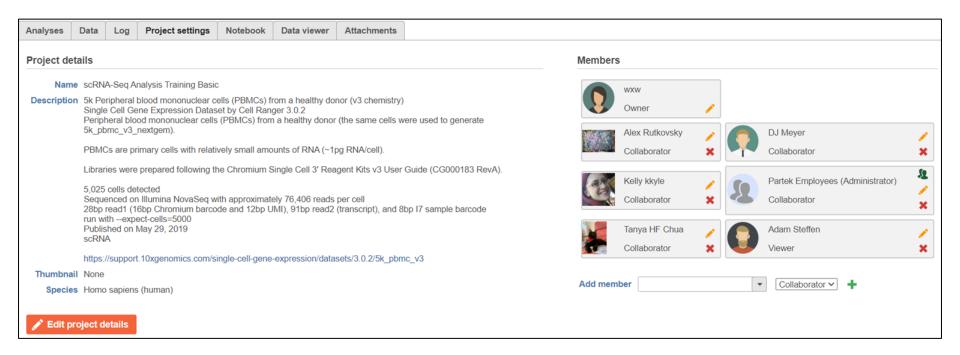
Audit Trail

Tracks what was done, by who, & when





Collaborate and Share



Access Partek Flow at NIH

Access through NIH Library: All NIH Researchers:


https://www.nihlibrary.nih.gov/resources/tools/partek-flow

9

Access through NCI: NCI Researchers:

https://www.nihlibrary.nih.gov/resources/tools/partek-flow

Get Help



Discovery Services

Worldwide Technical Support

Educational Resources

User guides, tutorials, and videos

Try Out The Software For Free:

www.partek.com/free-trial/



Live Demo

