



Biosearch Wildlife Expeditions 2010

Scientific Exploration of the Nyika National Park and Vwaza Marsh Game Reserve

Malawi, Central Africa

2010

Edited by C. P. and M. J. Overton

Printed and published by Biosearch Nyika Wayfarer Lodge, Welbourn, Lincs LN5 0QH Tel: 01400 273323 e-mail:nyika@biosearch.org.uk www.biosearch.org.uk

Price for hard copy £25.00. Available free on line by registering on www.biosearch.org.uk

© November 2011, Biosearch Nyika C.P. & M. J. Overton

Copyright, Designs and Patents Act, 1988: All rights reserved. No part of this publication may be reproduced, stored in a retrieval system, or transmitted in any form or by any means whatsoever, without the prior written permission of the publishers.

Reference: Overton, C.P. & M.J. (ed.) 2010 Scientific Exploration of the Nyika National Park and Vwaza Marsh Wildlife Reserve, Malawi, Central Africa 2011 Wayfarer Lodge, Welbourn, Lincolnshire, UK LN5 0QH

Cover photographs by Marianne Overton: Front - View near the North Rumphi Bridge looking east. Back – Lauren Smith viewing bark damage



CONTENTS

Foreword	Peter Overton	1
Maps	Hilary Strickland	3
The Expedition Team	Personal submissions	7
Lilongwe Wildlife Sanctuary	Sarah Moody	13
Medical Notes	Callum Moran	17
Provisions	Peter Overton	19
Bird Report	Peter Overton and Richard Nyirenda	23
Photo pages	List with credit	33
Reptiles & Amphibians	Yankho Chapeta	59
Large Mammals	Marianne Overton	71
Poaching Report	Lauren Smith	83
Small Mammals	Nyson Ngwani	89
Plant Collections	Steven Mphamba	95
Gallery of plant species	Marianne Overton	96
Entomology	Ray Murphy	109

FOREWORD

C Peter Overton

The expedition to Malawi covered three weeks over Christmas, the wet season. The team arrived in Lilongwe early to enable me to meet people and get the expedition off to a good start. It was also to enable our aspirant vet to experience working with the vets in the Lilongwe Wildlife Sanctuary.

Since we first made contact with the Department of National Parks and Wildlife back in 1995 we have now made fifteen expeditions to the Nyika National Park. Initially we focused on the northern hill zone because it was, and still is, largely unvisited there being no road access and more days need to be allocated to a foot expedition than most visitors are willing to commit. In recent years we have spent more time on the plateau itself, studying interesting areas such as the Chisanga Falls, Juniper and Mwenembwe Forests and Mwanda and Vitinthiza mountains.



This year the field work focussed on the south-east quarter of the Nyika National Park, covering a similar area to 2008 and 2009 for comparison in a different season. With limited fuel, we adapted our work locations to reduce the distance travelled on the plateau. Two five-day field camps were in Runyina and Dembo Bridges, a night was spent in Chilinda, two at Lake Kasuni in Vwaza, and two nights at the Lake shore at Chinteche.

As in previous years, we had to face the early challenge of lack of availability of fuel from the point of our arrival in Lilongwe. We could not have set off without a substantial reserve with us and our driver spent a considerable amount of time touring the empty filling stations in the city before we decided to risk the trip to Mzuzu, being prepared to turn round again if that proved to be dry. We did have a three hour wait there but finally secured our requirements which meant the expedition could go ahead more or less as planned but with a careful assessment of every kilometre travelled for our work. Perhaps this is the way it should be. However, both the cost and the inconsistent availability of fuel must be a major problem for the fledgling tourism concession on the Nyika. Visitor numbers remain tiny in this remote outpost of Malawi.

"Be wary of going at Christmas," I was warned. "It will be wet and you may have problems with access and find yourself tent-bound at best with torrential rainfall!" We had not visited at this

season before and having between us experience of wet tropical rainforests where getting on with the job took precedence over wondering what the weather would do, we were determined to do this trip. We arrived on the Nyika after a week of heavy rain and enjoyed two almost completely dry weeks, losing only a few hours on our last day in the bush to a morning downpour. Perhaps we were lucky but without going at this season we would have missed experiencing the Nyika possibly at its best. Spring has arrived, birds are active and we had some good success with our nets which we opened up each dawn and late afternoon.

The team from the UK was small and enriched by Malawians who not only more than doubled the size of the expedition but also gave us substantial scientific strength. We were well supported by the Museums of Malawi and the Forestry Research Institue. As in recent years, we collected seeds for the Millenium Seeds Bank, Surveys included birds, small and large mammals, herpetology and insect collections. Consequently, we spent more time on netting and small mammal trapping to study diversity. However, we still managed to collect enough large mammal survey data to



give an indication of the populations, rather than the widespread coverage as in previous years. We also co-operated with a small group from FRIM in Zomba, which included a professional tree climber who had the job of collecting seed specimens from high up in the canopy. This vertical expeditioning is something that we had not experienced before.



On Christmas Day we returned to Thazima and had a meeting with the headmaster and many of his children at the school. Marianne had given talks in schools in Lincolnshire in England and brought letters to set up an exchange with Thazima School. One of the Lincolnshire schools has received replies from Malawi and organised some fund-raising for them.

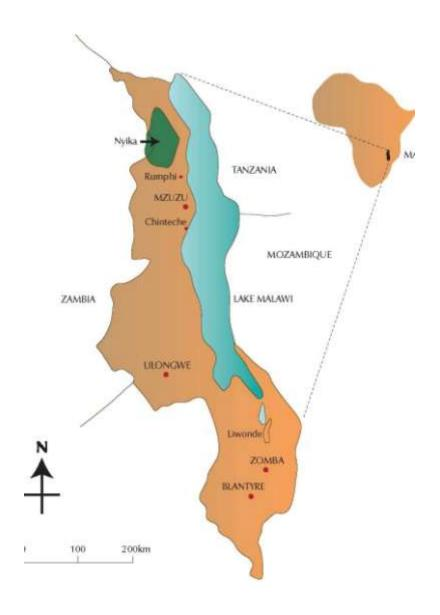
Later in the day we arrived at Kasuni to find, surprisingly, the lake largely shrunk to a mud pan. Although the rain had started to fall on the Nyika, the South Rukuru River is long and winding through

many small holdings on its way down to Vwaza and it takes some time for the lake to start to fill. Possibly as a result of this, the large elephant herd that normally frequents the area appeared to have headed off west to better conditions.

We thank the staff of the Department of National Parks and Wildlife who as usual supported our work and gave a great Malawian welcome. We would like to make special mention of Richard Nyirenda, who over fifteen years has proved that his powers of observation are simply amazing and he is an exceptional scout. And finally our thanks to Leonard Sefu, Director of National Parks and Wildlife over more than a decade, who consistently takes time to support us on our arrival despite his huge responsibilities and hectic schedule.

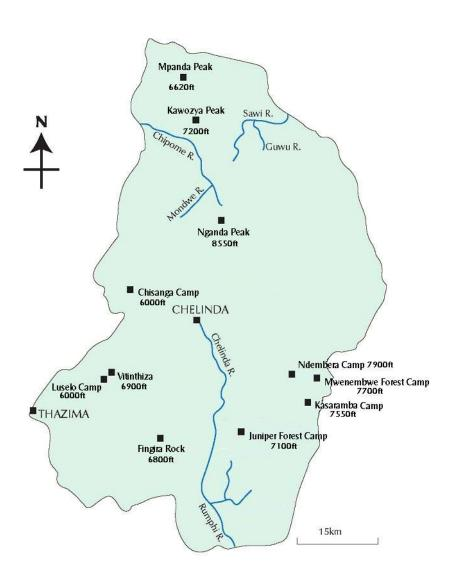
MALAWI

Landlocked Malawi lies at the southern end of the Great Rift Valley and is bounded by Mozambique, Zambia and Tanzania. It lies between 9° and 17° south of the equator. The climate may be loosely described as sub-tropical but varies considerably, being much influenced by altitude and Lake Malawi, which forms much of the country's eastern border. The dry season is from May to November. Malawi has a rural economy based on subsistence farming and fishing on the lake but also with large tobacco and tea estates. The country is one of the world's poorest and is slightly smaller than England at 45,747 square miles. As more of the population migrates from the countryside, the towns are growing fast. The population, living mainly in the south of the country, is around 14.3 million, with an average life expectancy of 44 and very low survival rate for under 5's. The varied countryside is characterised by a string of high plateau regions from the north to the south of the country, of which Nyika is one, and isolated rocky intrusions which conspicuously stick out of the flat landscape.



Maps © Hilary Strickland, Biosearch Expeditions

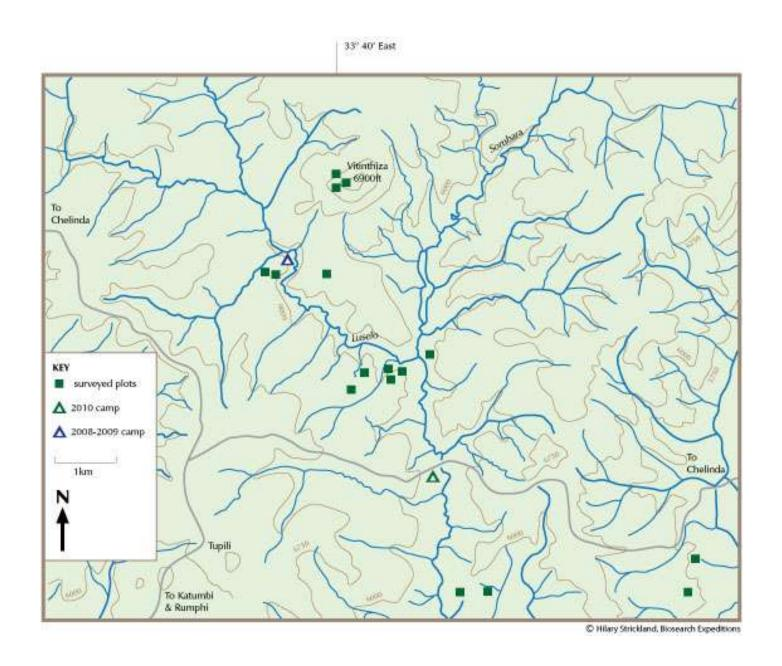
MAP OF NYIKA NATIONAL PARK



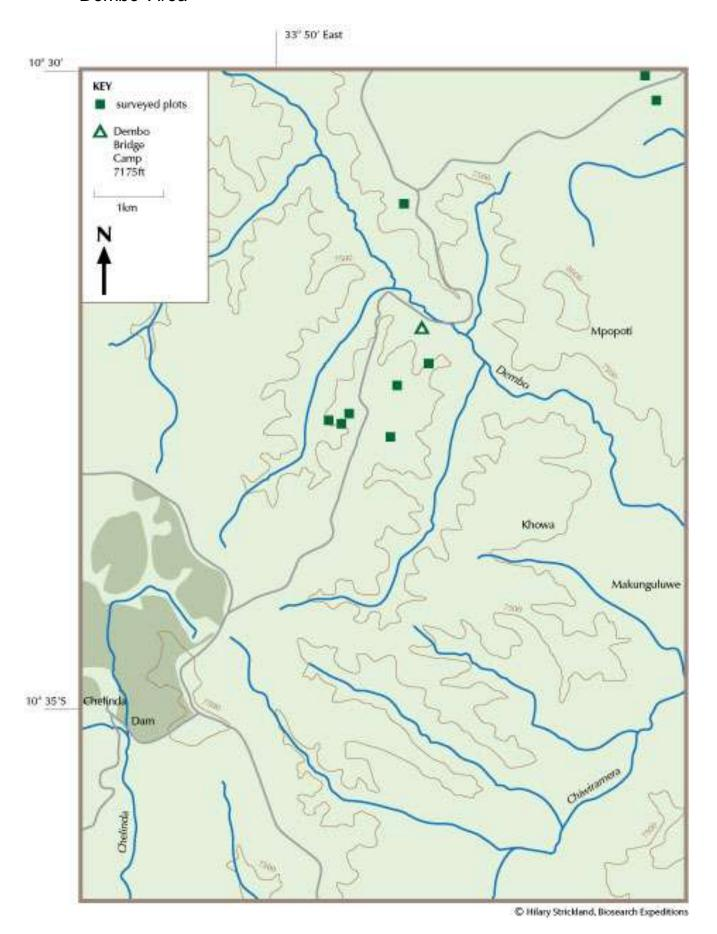
CAMPS DEC	CEMBER	R 2010 - detailed locat	ions shown	next page		
Date	Night	Camps	Latitude	Longitude	Altitude m	Map ref
14-18 th	5	Runyina Bridge (5 km downstream from Luselo camp on map above)		33° 40.93′	1783	744 139
19 th	1	Chelinda Hostel			2307	885 305
20 th - 24 th	5	Dembo Bridge (10 km north east of Chelinda)		33º 51.297'	2207	935 356

SURVEY AREAS

Luselo River and Vitinthiza Araa)



Dembo Area



THE EXPEDITION TEAM

Our team included scouts, wildlife officers, young people for whom this was a career move, experienced field workers and adults on a first expedition experience. For some the priority was scientific success. Others were seeking challenge and adventure in this Central African wilderness, whilst making a useful contribution to wildlife conservation in this developing country. Below is listed the British and Malawian leadership of the team, followed by the rest of the team in alphabetical order and finally our two extra support scouts and two excellent drivers from Lilongwe.



C. PETER OVERTON BSc (Hons)


Project Director of Biosearch Expeditions. Peter joined the Wye College Nyika Expedition (1972) to the northern extension of the Park (as it now is). He has long experience in project organisation and management in the UK, including nearly 30 years involvement with the wild game For the British Trust Ornithology, Peter co-ordinates a regional team of voluntary researchers, contributing to national records and also sits on the Regional Network committee of the BTO to assist in the planning of nationwide surveys. He has organised all of the Biosearch expeditions since 1996 and personally led three of them.



MARIANNE OVERTON
BSC(Hons) PGCE CBiol MSB FRGS

Marianne, Biosearch leader this year and science co-ordinator since 1996. Marianne was raised in East and South Africa and enjoyed leading field research expeditions in the Amazonas, Kenya, Arctic Norway, Yukon, Queensland and this series of expeditions to Malawi with Biosearch Nyika. Each expedition involved a wide range of ecological surveys with various sized teams, the largest being 81 in the field! She is a fellow of the Royal Geographical Society and has twice been regional chairman for the Institute of Biology in the U.K. and was a governor on the Board of Trustees of the University of Lincoln.

Scientists



RAY MURPHY FRS

Ray Murphy, a Fellow of the Royal Entomological Society, has had a keen interest in Natural History all his life. He has collected insects widely in S America and Eastern Africa and has travelled up both the Amazon and the Orinoco. He went to Malawi in 1981 and has now retired there with the objective of finding which insects occur there and, in co-operation with specialists, get illustrated literature published on each group. He says that Malawi is the least explored, entomologically speaking, of all the African countries and that he is continually finding new species. The most astounding group has been the Metarbelid moths where 30 of the 50 species discovered there so far are new to science! On this expedition, two further new species were found.

CHRISTOPHER (KIT) CLAYTON

BSc (Hons)

This is Kit's third expedition with He is now working with entomologist Ray Murphy on a year placement to compile an illustrated catalogue of the whole collection of Malawian insects. This is a phenomenal collection and this work forms a great foundation for his career.



STEVEN MPHAMBA

Steven is a herbarium assistant at Zomba for the Forestry Research Institute of Malawi (FRIM). Since 2003 he has been collecting seeds for the International Seed Bank and worked with the Darwin Initiative in Mozambique. He joined our team in 2007, 2008 and 2009 and is a highly valued as a team member. He also sings with a very successful choir from Zomba.



YANKHO CHAPETA BSc(Hons) Science Yankho is a newly recruited herpetologist at the Museums of Malawi in Blantyre. Yankho studies at Chancellor College in Zomba for four years and did a dissertation in the distribution of Chironamid larvae in Malawi. Fieldwork was completed jointly with a team from Japan over a three month period.



NYSON GAWANI

Technical assistant at the Museum of Malawi in Blantyre, where he has been working for over ten years. His training has included a course in Tanzania. Nyson comes from the Balaka District in the South of the Country and has a wife and two children.

"It was a good expedition which I enjoyed very much. I learned some different techniques and a lot about mammal surveys. Next time I will bring more traps because the catch rate was low. Also we should do more netting in the forest patches to identify new birds and bats. There are unique species here because the forests are so high and so wet."



LAUREN SMITH

In 2010, Lauren graduated from the University of Lincoln with a 2/1 in Forensic Science. Allied to this, Lauren was especially interested in the evidence gathering to support the anti-poaching patrols. Lauren is aiming to pursue a career in research.

"The worst part was waiting at the airport for Dimitrios, who never came. The best bits were night-time at Vwaza and seeing the hippos so close. I really enjoyed the expedition, however much hard work it was. I did find the forest patches good fun."

CALLUM MORAN

Callum (20) is in his second year at Nottingham Trent University studying Applied Biomedical Sciences. This was Callum's first expedition where he found the close experiences with wildlife, especially birds and moths very interesting. In the long run, Callum is aiming for a career in the medical world.



SARAH MOODY

Sarah (16) completed 15 GCSE's in 2009 and is now studying A levels in three sciences and Maths. Sarah's passion is in animal welfare and she aims to become a vet.

"I enjoyed getting up early with everyone else as soon as it gets light. I liked getting round the campfire and learning about the Malawian way of life, especially from Yankho."

JOE CHAWEZA

Joe (40) is a professional driver with fifteen years' experience, four years with his current employer, Skywave. Joe is qualified to drive all kinds of vehicles and has driven in many countries, including South Africa, Swaziland and Zambia. Joe Chaweza lives in Lilongwe and joined us for the entire trip in 2009 and 2010, taking part in all aspects of the expedition.



Parks and Wildlife Staff

RICHARD NYIRENDA

Senior Parks and Wildlife Scout

This was Richard's ninth expedition with us, since joining us in 1997, with a particular interest in the bird life. This is a remarkable achievement and his all-round expertise is greatly appreciated. Richard is based in the Law enforcement Section of the Parks and Wildlife Department and is now based at Thazima Camp. Since his employment in August 1989, Richard has done a lot to benefit the Department of National Park and Wildlife at Chilinda, Uledi and Thazima, included assisting with many arrests.

"This research is helped by a new pair of binoculars from Peter Overton, which should be useful for many years to come."



ALIEL MOYO

Aliel is a Parks and Wildlife Assistant with the Department of Parks and Wildlife, where he has worked for three years. Aliel enjoys his work in research and planning, collecting and analysing data for different projects. Aliel trained in Liwonde for 12 weeks and studied in Tanzania in 2008.

Staff from Forestry Research Institute of Malawi (FRIM)

HUMPHREY CHAPAMA

Humphrey trained in Tanzania in 1968 in species identification and worked in Kafue National Park, Zambia for a year before taking a position at the Herbarium as a technician. Humphrey's original home is Mangochi by the lake.

MAUTENGA AYAMI

Mautenga has worked for fifteen years as the tree climber for FRIM.

LAURENT NYIRENDA

Laurent has worked as a driver for FRIM for about ten years.

RYLE SHADRACK

Ryle is responsible for research at Chilinda. He joined the Department of Parks and Wildlife in 2002 and worked in the extension project until 2006. Ryle joined Biosearch 2006 expedition and went on to a two year Diploma in Wildlife Management at the Malawi College of Forestry and Wildlife at Dedza.









"The team"

WILDLIFE SANCTUARY REPORT

Sarah Moody

Prior to the start of the expedition Marianne and I spent time at Lilongwe Wildlife Centre, the only sanctuary in Malawi for rescued, orphaned and injured animals. Other team members from England: Lauren and Callum also visited for varying amounts of time. Lilongwe Wildlife Centre aims to provide sanctuary to wildlife, promote conservation by working with local communities through education and outreach, and welcomes visitors to experience the benefits of conservation¹.

On arrival we were introduced to the team working at the centre, including Dr Catherine Wood the leading vet and her co-worker. We were offered a guided tour when species the sanctuary commonly works with were shown to us: vervet monkey, crocodile, hyaena, leopard and duiker. After expressing an interest in aiding the centre in their efforts we were delegated laborious but important tasks, such as litter picking tourists' waste and helping build a shelter. This became a kind of exchange to be able to work with the animals and have the opportunity to follow the vets closely.

Although a wildlife centre, the first cases we saw arrive were underweight and malnourished puppies, spotted by a passerby as their owner attempted to illegally trade them on the roadside.



Figure 1 On our guided tour; a bushbuck greets Marianne

Later that day a baby vervet monkey in a similar condition also arrived. All these animals were deemed to be at risk of re-feeding syndrome. Catherine briefly explained this while she worked, which sparked an interest in me and I was able to take note and research more about it when I returned home, where it became the basis for my AS biology coursework.

When a mammal, such as the puppies, has experienced a prolonged period of starvation, insulin levels are low, in accordance with carbohydrate intake. When food is consumed again in a substantial quantity a spike in insulin levels is caused, this stimulates an anabolic environment for the formation of ATP. Substrates required in this process mainly phosphate, magnesium and potassium are at a low concentration in cells due to the previous starvation, but serum concentrations are maintained. In the production of ATP substrates move from the blood into the cells, where they are rapidly used up, leading to a future deficit of serum and cellular concentration, and therefore in ATP production. ATP is required in almost every bodily system as a transporter of chemical energy².



Catherine explained the danger of this syndrome as the effects are not witnessed until 2-3 days later, by which time it is usually too late to act. The basic rule of feeding 'little and often' can save an animal's life, which is why the centre puts funds into education of the local community¹. In this circumstance, because the monkey was young it was established that he couldn't have been without food for a significant period of time, therefore the risk was minimised.

Work is done in the centre to try to maintain as natural a habitat and life for the animals as possible. Activities which encourage this are called enrichment. We pulled down branches to be used for natural foraging for monkeys in enclosed shelters and threw fruit over the fences of enclosures, which some skilled monkeys

took the opportunity to catch. An exciting but smelly enrichment took place when we fed the hyaena a cow's head; two keepers unsuccessfully attempted to throw it over the fence, much to our amusement; a tourist then volunteered in vain to do the same.

We witnessed the spectacular event of a lioness feeding. Sadly she was old and her rear sagged due to arthritis. She had a blotched coat surrounding her head. When we questioned the keeper, he explained she was also suffering from an ear infection requiring treatment with drops; this proved uncomfortable for her and she would shake her head, splashing some of the drops onto her coat.

On our final day at the centre a young baboon with a cut finger required an operation to close the wound. Keepers explained the injury could have been caused by another baboon. baboon had to be separated from its mother, causing them distress. After separation the mother displayed changing emotions to her other child, switching between affection and aggression, Nature - Inside the Animal Mind explores the roles of these. The only available suitable surface for surgery was a chair; this demonstrates the still huge requirement for funding. All surgical tools, surfaces and the wound were disinfected with iodine solution to minimise the risk of infection. The juvenile was anaesthetised by an injection to the muscle. The skin was then surgically debrided with a scalpel, removing dead tissue; this process reduces the risk of infection and quickens the In comparison to other healing process. debridement methods surgery is faster and more selective, suitable for the small area of the wound and the limited time. Marianne and I were on duty to watch the head for any flicker of movement. The suturing was successful and it was hoped Manuka honey could be applied to the area before bandaging, however movement



Figure 3 Catherine Wood performing surgery on a baboon

from the baboon was noticed and it was decided it would be best to bandage as quickly as possible before the baboon recovered from the anaesthetic. The high sugar content of the Manuka honey creates a waterless environment in which bacteria infecting a wound are unable to survive. Also an enzyme, glucose oxidase, contained in the honey is acidic, creating an environment with a low pH, unfavourable to some bacteria³.

Unfortunately, later that day we found a dead tortoise lying on the side of the path next to the electric fence. When tortoises feel pain their reaction is to retract into their shell, not to move away, this would have caused its death by electrocution. However the reptile's death did bring about an opportunity for dissection, which pleased both me and quite a lot of flies! I was amazed to discover that a tortoise like some other reptiles have no diaphragm, this is because movement of muscles around their front limbs instead acts to create changes in thorax pressure.

For me the main aim of my time at the sanctuary was to absorb all of the fascinating animal health issues, but it has been so much more than I could ever have imagined. Working with the locals; absorbing the culture and society of another country, I can confidently say that every moment here I have treasured; a real life experience in so many ways.

BIBLIOGRAPHY

Lilongwe Wildlife Centre, 2011. *Home.* [online] available at: http://www.lilongwewildlife.org/#Home [accessed June 2011]

²Hearing, SD., 2004. Refeeding syndrome is under diagnosed and undertreated, but treatable. *BMJ*, 328(7445), pp.908-909

BMJ, 328(7445), pp.908-909

³BBC news, 2004. Harnessing honey's healing power. [online] available at: http://news.bbc.co.uk/1/hi/health/3787867.stm [accessed June 2011]











Rare Blue Monkeys,

Bushbuck,

Hyaena,

Sara enriching the caged environment for the monkeys

Volunteer Dominic bringing calm to the newly rescued Vervet Monkey.

MEDICAL NOTES

Callum Moran

MALARIA

In 2009, there were 243 million cases of malaria, and malaria caused 781,000 deaths, according to the 2010 World Malaria Report. Hence it was important to know what to do to reduce the risk of acquiring malaria. Mosquitoes carry plasmodium that causes malaria and congregate near stagnant water, which we avoided. We took prescribed anti-malarial tablets just before, during and after the expedition. We used mosquito repellent such as deet spray and wore long-sleeved clothing to prevent skin exposure to mosquitoes, especially at dusk near the Lakes Kasuni and Malawi.

We remained vigilant in ensuring our tents were fully zipped up - except when getting in and out! The tents were also searched thoroughly with a torch before going to sleep. We had no cases of malaria on our expedition and Biosearch expeditions have had only a single case (in 1997).

WATER-BORNE INFECTIONS

There is a potential threat from consuming infected, unsterilized water so we took water from a fresh supply that is flowing and treated using chlorinated tablets or iodine. Organisation was important to ensure water is treated the night before ready for the following day.

VENOM

The overall risk is minimal though there is a low risk by being exposed to snakes, arachnids and insects that have the ability to produce poison. The golden rule of not putting your unguarded hands or feet where you cannot see was applied. Boots were tapped out before putting them on.

HAZARDS

Food was usually prepared before dark, the key point being to not obstruct the area around the fire, which may cause someone to trip and fall. Using the fire to cook was the only practical method, using fallen wood. Ensure that the handle of the pots or pans are directed away from the fire to prevent the handle from heating up.

DEHYDRATION

Dehydration is a key factor as it is important to keep hydrated, whilst out in the field it is important that a bottle of water is close to hand at all times. It is necessary to consume water even when you feel you cannot take anymore. It is misunderstood that thirst is the first sign of dehydration, though dehydration occurs well before thirst is experienced.

SUN/HEAT/HUMIDITY

It is vital that care is taken to prevent sun stroke or heat exhaustion. To minimise this, we avoided exposure at peak times and wore cotton clothing to keep cool. We kept hydrated, wore a hat and sunglasses during the day and stayed in the shade as much as possible. High factor sun cream was applied frequently.

TREATMENT

Treatment for dehydration was simple; rehydrate by drinking water, in small sips to prevent vomiting. Rest and stay in a cool and shaded area until full health was regained. This same procedure can be applied for heat exhaustion and sun stroke.

It was advised to carry anti-histamine cream and tablets to treat bee or wasp stings. Treatment included use of antihistamine cream and tablets but not taken together.

Stomach upsets are caused by many factors such as, food, water and side effects to anti-malarial medication. Generally, the cause is irrelevant as the treatment is the same. Rest and drink plenty of fluids.

MEDICAL ISSUES THAT WERE RAISED

Anti-malarial tablets causing side effects – skin sensitivity, mainly to the hands Dehydration
Stomach upset
Mosquito/insect bites
Bee sting
Heat exhaustion/sun stroke



Just to show that Nyika millipedes are not dangerous, this is Lauren's foot after she stood on a giant millipede in her sock! It looks dreadful, but was only a stain which eventually washed off!

PROVISIONS

Peter Overton

INTRODUCTION

A comprehensive appraisal of providing rations for the team was published in 2009 and with minor adjustments has been reproduced below. The full provisions list has been adjusted to reflect the exact purchases made on this expedition. The notes section may prove useful as a supplement following our 2010 expedition experience. We have also added an inventory of unconsumed rations that were distributed to the supporting scouts and others at Vwaza prior to our departure. This means that with our careful management of fresh food and menus, virtually nothing was wasted; which is of course as it should be.

PURCHASING

We completely revised the 2009 provisioning list to suit realistic requirements for our particular team size and individual requirements. With the planned itinerary giving us access to basic food supplies as the vehicle passed through Rumphi and Bolero during the course of the expedition, it was possible to plan provisions more precisely. We needed less contingency stocks than if we had, for example, spent the entire period in the northern valleys of the Nyika National Park or at Uledi in the north. With the costs and risks to the vehicle of unnecessary movements it is always best to overshoot a little since any surplus stocks are given away to the scouts and their families at the end. However, we are equally concerned that no food should be wasted. This is a matter of good stock management and having someone in charge of menus to make sure that perishable supplies, especially, are used up at the correct time – even if it involves a heavily laden tomato stew at some stage!

SHOPPING

All fresh fruit and vegetables can be obtained from the street market; the quality, availability and price is good and it helps local people directly. The best meals are always made from fresh ingredients, which also happen to make a much cheaper menu so there is little point in bringing more convenience packs than can be usefully employed for the trekking phases of the expedition. When we are based at fixed camp locations, as in 2010 the need is further reduced.

Good quality fresh meat for the first three days of the expedition can be ordered in advance and the supplier will keep it in a fridge for collection on departure day. When obtainable, it is a good idea to take some vacuum packed meat, which can be brought out as a treat after the first forays, since it will keep well in a cold box kept cool under a streamside tree.

It is easier to purchase most supplies, other than fresh items, from a single source in Lilongwe before departure. We used Shoprite in the centre of Old Town. This is not the cheapest source of stock; tinned imported products are especially expensive. However, for bush trekking tinned fish, one of the higher cost items, is particularly useful due to its light weight and energy richness. Time is often a factor pre-expedition and searching round town for different items is rather impractical with only a day to get things together.

Milk powder, maize flour, porridge oats, rice, sugar, tea, dried fish, potatoes, tomatoes, onions, dried beans, cabbages and carrots, cooking oil and various flavourings are the key ingredients to provide an interesting and nutritious menu for the three weeks. Fresh fruit in the form of oranges or grapefruits, which keep well, or the ubiquitous banana should be added. Hard boiled eggs are one of the most useful of fast foods and a stock of fresh eggs will last the duration of the expedition. We find we usually share our preferred menus as the expedition progresses and the nsima (maize flour) and dried fish are the only ingredients which seem to be rather culturally exclusive to the game scouts.

'Snack foods' as the scouts rightly describe some items, serve mainly to get salt into the system and have limited energy value when a day's trekking is in store. Although weight is an issue, it is

quite normal to throw the odd onion or potato into one's pack when leaving on a five day trek; it means much more than a chocolate bar at the end of the day!

It is rare for us to run short of food but there are some items, which if they are missing can give that impression. Cooking oil, salt and tea have on occasion given us cause for concern but fortunately these are all items that can be obtained from roadside huts in the remoter areas. The scouts, on their 15 day duty patrols manage very well on nsima and dried beans, with tea and plenty of sugar for support so it is important not to get too carried away with what is 'necessary'. Over the years we find the quality of our meals has gone up as we have focused more on the basics and found interesting ways of preparing them.

LIST OF PROVISIONS

The list on page 21 is an allowance for 10 team members including scouts. We added to this list some top-ups with a few fresh items when the opportunity presented itself. These items included fresh bread and tomatoes. Additions to the initial basic stock purchases, which were made because we did not feel the need for much contingency this year, have been included in the full list for completeness. It is very difficult to calculate exactly what any particular expedition will eat, with varying appetites and a few food preferences, so if we felt we would be unable to do any reprovisioning we would add around 15% to the quantity bought.

LESSONS LEARNED

Porridge proved very useful again – Malawians will eat it when we need to get going early and group is small but would obviously prefer nsima.

Coffee - nobody drank it and Milo and tea provide sufficient variety with Sobo drink

Increase Sobo allowance to 1 litre per head for duration of 15 day expedition in the bush. Most team members like to add it to the water for the day treks.

Five litre containers useful for good quality drinking water to be carried from Nyika to Vwaza, where supplies are still a problem.

Loose tea not necessary; tea bags more convenient, provided broken up for composting.

Tuna more popular than sardines but retain both.

Vegetarian 'Mince' available from Shoprite. Suitable for Vegans

Margarine melted and became a nuisance. Not recommended.

Sweet biscuits were all given away as gifts – none consumed on expedition.

Vacuum packed steak kept well for the first week and probably could have kept longer if in a bucket in a stream from the start. Meat balls are not popular and are best deleted from list

Oranges and Grapefruit out of season at Christmas. Pineapples keep well.

Dried potatoes were unnecessary with plenty of fresh available.

Tomato ketchup was unused.

We used little rice but could have used more if we had not bothered with the potatoes. It is popular with the scouts for lunch.

PROVISIONS	10 people 15 field days	Marsh Mallows Matches	3 packs 1 x 6 box
Apples Avocados Bananas Cabbages Carrots Cornflakes Grapefruit Green beans Red beans Green peppers Papaya Pineapples Baked beans Biscuits (sweet) Bread Bread Rolls Cooking oil Cheese - cheddar Chocolate drink - Milo Coffee Custard powder Eggs Fish –kapenta dried Fish – from market Flour for bread Flour self-raising Fruit dried mixed Fruit cocktail Herb mixture Juice – passion fruit Juice – guava Macaroni Maize flour Margarine	40 15 30 10 large 7 kg 1kg Not available 2 kg 1 kg 6 2 2 20 tins 2 packs x2 kg 5 loaves 40 7 litres 15 pks x 300g 4 x 500g tins 1 x 500g 1 tin 60 2 kg 2 kg 1 x 2.5kg 1 kg 5 x 500g 1 tins 3 litres 3 litres 3 x 500g pks 2 x 10 kg 2 x 500g tubs	Meatballs in gravy Milk – liquid sterilised Milk powder – NIDO Onions Orange squash-Sobo Oranges Peanut butter Peanuts Processed Peas Pepper Porridge oats - Jungle Potato dried Potatoes Potatoes - sweet Provita biscuits Rice Rusks Salt Sardines/tom Sauce - chilli Spaghetti Steak - vacuum sealed Sugar - brown Sugar - white Sweets Tea Bags Tomato Sauce Toilet rolls Tomatoes Tuna W/U liquid Yeast dried Water in bottles	6 tins 18 litres 2 x 900g tubs 7 kg 8 x 2l bottles Not available 10 pots 1kg 8 x 400g can 1 x 100ml pot 5 x 1kg bags 10 packs 15kg 2 kg 6 packs 2 x 5kg bags 10 x 500g 10 tins 1 bottle 5 x500g packs 3 kg 2 kg 10 x 1kg 5 packs 160 bags 1 bottle 20 6 kg 15 x 170g tins 11 conc. 2 sachets 30 x 0.5 litre

HARDWARE

Item	Quantity	Fish slice	1
Candles	4	Frying pan	1
Bowl plastic large red	1	Insulated box	1
Bowl plastic large blue	1	Potato Peeler	2
Bowl plastic small red	1	Colander spoon	1
Bucket – green plastic	1	Omo powder	2 x 1kg
Bucket – red plastic	1	Pan scrubber	20 pack
Grill /Mesh for fire	1	Nest of Cooking pans	1x6
Trays – plastic	3	Mosquito net	1
Machetes	3	Fire gloves	2 pr
Hoe	1	AA batteries	Pack of 20
Ladle	1	AAA batteries	4x2
Large platters	1	Disinfectant - Dettol	1 bottle
Birthday candles	1 box	Refuse Bin Liners	1 roll
Cheese grater	1	Bucket – 5 gallon	1
Chopping boards	2	Base camp tin opener	1
Sharp vegetable knives	3	Potato Masher	1
Food bags reseal	1 pack/pers		



Figure 1 Yankho cooking the biggest, most delicious steaks you ever saw!



Figure 2 A vegan lunch at basecamp

BIRD REPORT

Peter Overton and Richard Nyirenda

SUMMARY

Having spent four years organising the Breeding and Wintering Bird Atlas in the United Kingdom and seen the publication of the much less intensive but excellent atlas 'The Birds of Malawi' (see Reference below), we felt it was high time that we published our lists in a form that may prove useful to future bird monitoring surveys. We have thus introduced a simple atlas system by putting in 1km square map references wherever we have them. Organisation of a multidisciplinary expedition and conducting a bird survey do not easily fit together, as has been mentioned in previous reports, but we feel that publication of limited information is far better than publishing none. Thus our records in no way reflect what an intensive bird survey expedition of similar length may discover in the Nvika National Park and at Vwaza. However in 2010 with the help of the mist nets from the Museum of Malawi operated by Nyson Ngwani we had one of our best bird survey expeditions since 2005, when we had a dedicated ornithologist working with us in the team. Furthermore our choice of the Christmas season undoubtedly helped considerably by avoiding dull sunless periods in late July where getting good views of birds in the bush can be a challenge.



Many birds are specific not only to particular habitats but to particular areas within a habitat which may seem to the casual observer as being similar if not identical. There is great value in putting birds on the map in terms of species conservation. Sadly many species worldwide are declining, largely due to loss of suitable habitat and its associated food resource. If there are known populations in given areas then conservation efforts can at least be focused on these particular sites to create reservoirs from which they can hopefully expand in the future. Bird atlas work is now recognised internationally not only as a fascinating source of information for eco-tourism but as one of the best conservation tools at our disposal.

On the Nyika there are species of conservation concern and species and sub specific genetic pools which are unique to the area. These should be mapped to keep a watch on their continuing status. We hope that future expeditions, especially those dedicated to bird surveys will choose mapping methods and submit them for publication so that a simple bird watching visit can make a real contribution to the conservation of the Nyika.

METHOD

We had two main netting sites during the two week expedition period, enabling the mist nets to be put in place and left for a few days at each of them. Inspections were made from dawn until mid-morning and again in the late afternoon, with the nets being closed during the day while walking out to conduct large mammal tracking and poaching recording work and entering all 'roving records' for birds at the same time. Birds caught in the mist nets were weighed and wing measurements taken before they were photographed and released back into the wild. There were no injuries to the birds and no specimens were taken back to the museum. The data gathered is entered in Tables 1 in the following pages. Some of our catches are shown in the photographs below.







FIELD NOTES

Once again the demands of running a multi-disciplinary team meant considerable compromise with doing a comprehensive bird survey. Nevertheless the seasonal effect and the opportunity to net the local birds added considerably to our achievements. Nyika is a great training ground for identification of swallows, of which there were many groups of several species, the most widespread probably being the Grey rumped Swallow. Swifts were trickier and we cannot say for certain whether we separated the various similar species that flew over the grassland, especially congregating in the evening. On 18th December around sunset there appeared to be an almost continuous stream of European and perhaps Black Swifts heading west near Vitinthiza, although it may well have been a

local movement connected with feeding and the local air currents. It was a great sight and rather exhilarating as they passed very close to our heads as they came up over the rise with a rush of air from their fast beating wings. On the road, as it crosses the edge of Vitinthiza hill we spotted a nightjar in broad daylight, stopped the vehicle and waited for our keen photographer, Marianne, to crawl on her belly for a few yards to almost touching distance. So good is the camouflage that even at a distance of little more than one metre it is difficult to pick out the form although the eyes show well in this photograph.



SUPPLEMENTARY LIST

Richard Nyirenda has kindly supplied a bird check list of sightings during the early part of the year from his scout camp base at Njalayankhunda, on the eastern side of the park. It is published as Table 2 below. He is now equipped with high quality binoculars and field guides and intends to develop his expertise and report is findings at intervals.

REFERENCES

British Trust for Ornithology Bird Atlas 2007-2011 Methods via www.birdatlas.net Françoise Dowsett-Lemaire and Robert J Dowsett (2006) - The Birds of Malawi. An Atlas and handbook. Published by Tauraco Press and Aves a.s.b.l., Liege, Belgium Medland, B. (1994) - A Checklist of the Birds of Nyika National Park. Published by the Wildlife Society of Malawi

Newman, K. (1983) - Newman's Birds of Southern Africa. Southern Book Publishers Ltd, Cape Town Newman, K., Johnston-Stewart, N., Medland, B. (1992) - Birds of Malawi. A Supplement to Newman's Birds of Southern Africa. Southern Book Publishers (Pty) Ltd., Cape Town SA

Table 1: A checklist of birds	recorded on the expediti	ons 2	2007-2010						
Common name	Species name	BOM	Ny ika 2007	Vwaza 2007	Vwaza 2008	Ny ika 2008	Nyika 2009	Nyika 2010	Vwaza 2010
Dabchick	Tachybaptus ruficollis	1				1	Р		
Whitebreasted Cormorant	Phalocrocorax carbo	4						8830	
Great White Egret	Egretta alba	17							7068
Little Egret	Egretta garzetta	19			7068	7217			7068
Grey Heron	Ardea cinerea	20		7068	7068				7068
Black-Headed Heron	Ardea melanocephala	21		7068				8830	
Goliath Heron	Ardea goliath	22							7068
Hamerkop	Scopus umbretta	24	8142		7068				7068
White Stork	Ciconia ciconia	25							7068
Yellow billed Stork	Mycteria ibis	32			7068				
Sacred Ibis	Threskiornis aethiopicus	33			7068				7068
Hadeda Ibis	Bostrychia hagedash	34		7068					
Glossy Ibis	Plegadis falcinellus	35			7068				7068
Whitefaced Duck	Dendrocygna viduata	40		7068					7068
Egyptian Goose	Alopochen aegyptiacus	41			7068				7068
Knob billed Duck	Sarkidiornis melanotos	43			7068				
Yellow-Billed Duck	Anas undulata	46				Р	Р	8830	
Lappet-Faced Vulture	Torgos tracheliotus	55	8142/9146						
Whiteheaded Vulture	Trigonoceps occipitalis	56						9234	
White-Backed Vulture	Gyps africanus	57	8142			Р		7226	
Pallid Harrier	Circus macrourus	60						9335	
Gymnogene	Polyboroides typus	63		7068					
Bataleur	Terathropius ecaudatus	64			5695			9047	
Brown Snake Eagle	Circaetus cinereus	66				Р	7120	7413	
Redbreasted Sparrowhawk	Accipiter fufiventris	69						Р	
African Goshawk	Accipiter tachiro	71				Р			
Little Sparrowhawk	Accipiter minullus	73	8142						
Gabar Goshawk	Micronisus gabar	75				Р			
Augur Buzzard	Buteo augur	77	9146/8830				7120	8830	
Steppe Buzzard	Buteo buteo	78			5695				
Long crested Eagle	Lophaetus occipitalis	79				Р	7120		
Martial Eagle	Polemaetus bellicosus	81	7535		5695		7433		
Lesser Spotted Eagle	Aquila pomarina	88			7068				
African Fish Eagle	Haliaeetus vocifer	90		7068	7068				
Yellow Billed Kite	Milvus migrans parasitus	91	7631			7217	7336	9335	
Black Kite	Milvus migrans migrans	91a			7068			7413	
Black Shouldered Kite	Elanus caeruleus	94	9146			7118	Р	9335	
Bat Hawk	Macheiramphus	95				Р			
Lanner Falcon	Falco biamicus	97				7414		9047	7068
Peregrine Falcon	Falco peregrinus	98							Р
Red necked Falcon	Falco chicquera	101			4792				
Dickinson's Kestrel	Falco dickinsoni	102				7118			
Eastern Red Footed Falcon	Falco vespertinus	103							Note 1
Rock Kestrel	Falco tinnunculus	106	9146			Р	7635		
Shelley's Francolin	Francolinus shelleyi	109			5695	_	P	Р	
Red-Winged Francolin	Francolinus levaillantii	110	9146		<u> </u>	Р	712	Р	
Red necked Francolin	Francolinus afer	112	_		5695				-
Common Quail	Coturnix coturnix	115	Р	7068	-00	P 7440	Р	Р	
Helmeted Guineafowl	Numida meleagris	118		7068	5695/7068		70.1-		7068
Black Crake	Amaurornis flavirostris	130			-	7412	7315		-
Redknobbed Coot	Fulica cristata	139			-			8830	-
Denham's Bustard	Neotis denhami	141	8142/8830/ 9146			Р	7217		
Blacksmith Plover	Vanellus armatus	146		7068	7068				
Crowned Plover	Vanellus coronatus	148			5695				
Wattled Plover	Vanellus senegallus	150			7068				
Three banded Plover	Charadrius tricollaris	153			7068				
Killitz's Plover	Charadrius pecuarius	154			7068				

Table 1: A checklist of birds re	<u> </u>				8	ω	0	0	0
Common name	Species name	BOM	Nyika 2007	Vwaza 2007	Vwaza 2008	Nyika 2008	Nyika 2009	Nyika 2010	Vwaza 2010
Greenshank	Tringa nebularia	161		7068	7068				7068
Common Sandpiper	Tringa hypoleucos	165		7068	7068	7414			7068
Little Stint	Calidris minuta	174			7068				
Black Winged Stilt	Himantopus himantopus	178		7068	7068				
Water Dikkop	Burhinus vermiculatus	181		7068	7068				7068
Temminck's Courser	Cursorius temminckii	182				Р			
Redwinged Pratincole	Glareola pratincola	184		7068	7068				
Rameron Pigeon	Columba arquatrix	194	7631			Р	7120	9335	
Red Eyed Dove	Streptopelia semitorquata	197			7068				7068
Cape Turtle Dove	Streptopelia capicola	199		7068	7068	Р			7068
Laughing Dove	Streptopelia senegalensis	200			7068				
Tambourine Dove	Turtur dympanistria	202						7414	
Blue Spotted Wood Dove	Turtur afer	203		7068	7068				
Green Spotted Wood-Dove	Turtur chalcospilos	204		7068	7068				7068
Green Pigeon	Treron calva	206			Р				1 1 1
Meyer's Parrot	Poicephalus meyeri	209			5695			7812	
Schalow's Lourie	Tauraco schalowi	211	8142				8190		
Purple-Crested Lourie	Tauraco porphyreolophus	212	9146		5695	Р	Р	Р	
Grey Lourie	Corythaxoides concolor	213		7068	5695				7068
Redchested Cuckoo	Cuculus solitarius	218			0000			7414	7000
Senegal Coucal	Centropus senelgalensis	230						P	
Burchell's Coucal	Centropus burchellii	231		7068	5695			- i	
Scop's Owl	Otus senegalensis	234		7068	0000				
White faced Owl	Otus leucotis	235		7000		7217			
Verreaux's Eagle-Owl	Bubo lacteus	238		7068	7068	72.7			
Marsh Owl	Asio capensis	243	9346	7000	7000	7118			
Fiery necked Nightjar	Caprimulgus pectoralis	245	3340		5695	7110			-
Mountain Nightjar	Caprimulgus pectoralis Caprimulgus poliocephalus	_	9146		3033	7217	7120	7217	-
Freckled Nightjar	Caprimulgus tristigma	247	3140			P	7120	1211	
Palm Swift	Cypsiurus parvus	253	7535	7068	7068				7068
Black Swift	Apus barbatus	256	7000	7000	7000			7217	7000
Eurasian Swift	Apus barbaius Apus apus	257						7217	-
White rumped Swift	Afus caffer	260	7631					1211	
Speckled Mousebird	Colius striatus	261	9146	7068		Р	9809	Р	
Bartailed Trogon	Apaloderma vittatum	264	9140	7000		Р	9609	Р	-
Giant Kingfisher	Ceryle maxima	265	Р			7412			Р
	Ceryle rudis	266			7068	7412 P			
Pied Kingfisher	, , , , , , , , , , , , , , , , , , ,				7000	Г			7068
Malachite Kingfisher Pygmy Kingfisher	Alcedo cristata	268 269						7414	-
	Ispidina picta					P	7535	7414	7000
Woodland Kingfisher	Halcyon senegalensis	270			5695	Р	7535		7068
Striped Kingfisher	Halcyon chelicuti	271 272	7631		3093				-
Brown Hooded Kingfisher	Halcyon albiventris		7631					7440	-
European Bee-eater	Merops apiaster	274			7000	Р		7116	-
Little Bee-eater	Merops pucillius	278			7068	Р			
Swallow-tailed Bee-eater	Merops hirundineus	280			5695			7010	-
European Roller	Coracias garrulus	281			7000			7812	
Lilacbreasted Roller	Coracias cordata	282	7004/0500	7000	7068				
Hoopoe	Upupa africana	286	7631/6503	7068	7068	Р		Р	
Red Billed Woodhoopoe	Phoeniculus purpureus	287		7068	7068				7068
Scimitarbilled Woodhoopoe	Phoeniculus cyanomelas	288	04.40	7000	7068				
Grey Hornbill	Tockus nasutus	289	8142	7068	7068				7068
Yellow Billed Hornbill	Tockus flavirostris	291			7068	Р	750-		
Crowned Hornbill	Tockus alboterminatus	293			F00-		7535		7068
Trumpeter Hornbill	Bycanistes bucinator	294			5695				
Ground Hornbill	Bucorvus leadb eateri	296							
Blackcollared Barbet	Lybius minor	299			5695				
Yellowfronted Tinker Barbet	Pogoniulus chrysoconus	306						9234	-
Scalythroated Honeyguide	Indicator variegatus	309						7414	-
Greater Honeyguide	Indicator indicator	310			5695	Р		7217	<u> </u>
Bennett's Woodpecker	Campethera bennetti	316			5695			Р	<u> </u>
Rufous naped Lark	Mirafra africana	325	Р					Р	

Common name	Species name	BOM	Nyika 2007	Vwaza 2007	Vwaza 2008	Nyika 2008	Nyika 2009	Nyika 2010
Banded Martin	Riparia cincta	331						9335
European Swallow	Hirundo rustica	334						Р
Angola Swallow	Hirundo angolensis	335	8946/7631					
Blue Swallow	Hirundo atrocaerulea	336					7120	9335
Wire tailed Swallow	Hirundo smithii	337		7068	7068			0000
Red Rumped Swallow	Hirundo daurica	342	8142					9639
Greater Striped Swallow	Hirundo cucullata	343	02				7120	3000
Lesser Striped Swallow	Hirundo abyssinica	344					7 120	9639
•	·					Р		
Greyrumped Swallow	Pseudhirundo griseopyga	345	04.40			Г		P
Rock Martin	Hirundo fuligula	346	8142					P
House Martin	Delichon urbica	347						Р
Eastern Saw-Wing	Psalidoprocne pristoptera	348	8946					7415
Black Saw-wing	Psalidoprocne holomelas	349		7068	7068			7415
Fork-Tailed Drongo	Dicrurus adsimilis	352		7068	7068	Р		7414
Black-Headed Oriole	Oriolus larvatus	355		7068	7068	Р	7535	Р
Pied Crow	Corvus albus	357					Р	8830
White-Necked Raven	Corvus albicollis	358	Р	7068		Р	Р	7414/8830
Southern Black Tit	Parus niger	360			5695			
Arrowmarked Babbler	Turdoides jadineii	367			7068			7216
Black-Eyed Bulbul	Pycnonotus tricolor	371	Р	7068	7068	Р	Р	P
Olive breasted M'tain Bulbul	Andropadus tephrolaemus	374				•	9809/9910	9237
Yellow streaked Bulbul	Phyllastrepus flavostriatus	381						P
Common Stonechat	Saxicola torquata	384	Р			Р	Р	9335
Arnot's Chat	Thamnolaea arnoti	388	•			Р	•	3333
						Г	Р	
Mocking Chat	Thamnolaea cinnemomeiventris						Р	_
Olive flanked Robin	Alethe anomalia	397					0010	P
Starred Robin	Pogonostichla stellata	400					9910	Р
Cape Robin	Cossypha caffra	402						Р
Heuglins's Robin	Cossypha heuglini	403				Р	Р	Р
Kurrichane Thrush	Turdus libonyanus	407	7631			Р	Р	
Eastern Forest Scrub Warb.	Bradypterus mariae	412						9335
Yellow Warbler	Chlorpeta natalensis	423					7535	Р
Yellow Mountain Warbler	Chloropeta similis	424					Р	
European Blackcap	Sylvia atricapilla	429						9335
Tawny flanked Prinia	Prinia subflava	434			Р			
Barthroated Apalis	Apalis thoracica	436						9234
Bleating Bush Warbler	Camaroptera brachyura	442				Р	9809/9910	Р
Stierling's Barred Warbler	Camaroptera sterlingi	443				Р	Р	
Green capped Eremomela	Eremomela scotops	446				Р		
Redfaced Cisticola	Cisticola erythrops	453						7414
Trilling Cisticola	Cisticola woosnami	455						7414
Mountain Cisticola	Cisticola hunteri	456	Р			Р	9809	9335
Churring Cisticola	Cisticola niombe	461				•	3003	9333 P
Ayre's Cisticola	Cisticola rijorribe Cisticola ayresii	467	9146					P
· ·	3				Р			-
Ashy Flycatcher	Muscicapa coerulescens	471	7631		г		7005	
Fantailed Flycatcher	Myioparus plumbeus	473				Р	7635	
Slaty Flycatcher	Melaenornis chocolatina	474						7414
Black Flycatcher	Melaenomis pammelaina	475						Р
Cape Batis	Batis capensis	478					P	Р
Chinspot Batis	Batis molitor	479	8142/7631		Р			
White tailed Flycatcher	Trochocercus albonotatus	486					7120	
Paradise Flycatcher	Terpsiphone viridis	487				*		Р
Puffback	Dryoscopus cubla	489				Р		
Black-Headed Tchagra	Tchagra senegala		8142/7631	7068	Р	Р		Р
Tropical Boubou	Laniarius aethiopicus		8142/7631	7068	<u> </u>	P		P
Grey Headed Bush Shrike	Melaconotus blanchoti	498	8142	V		Р		
•				V	7069	•		
African Pied Wagtail	Motacilla aguimp	503			7068			
Grassveld Pipit	Anthus cinnamomeus		8142/7631	V		Р		P
Redbacked Shrike	Lanius collurio	514						7812
Fiscal Shrike	Lanius collaris	517		V		Р		9335

Common name	Species name	BOM	Nyika 2007	Vwaza 2007	Vwaza 2008	Nyika 2008	Nyika 2009	Nyika 2010	Vwaza 2010
White Helmet Shrike	Prionops plumatus	519			-	Р			
Red billed Helmet Shrike	Prionops retzii	520				Р			
Waller's Redwinged Starling	Onychognathus walleri	521	7631						
Redwinged Starling	Onchognathus morio	522				Р		Р	
Slenderbilled Redwinged Starling	Onchognathus tennuirostris	523					9810		
Lesser Blue Eared Glossy Starling	Lamprotornis chlorpterus	524		V					7068
Greater Glossy Blue-eared Starling		525			V				
Plum coloured Starling	Cinnyricinclus leucogaster	527							7068
Yellow Billed Oxpecker	Buphagus africanus	530			V				
Olive Sunbird	Nectarinia olivacea	535				Р			
Black Sunbird	Nectarinia amethystina	537				Р			
Yellow bellied Sunbird	Nectarinia venusta	540					7635		
Greater Double Collared Sunbird	Nectarinia afra	541	Р			Р		9335	
Eastern Double Collared Sunbird	Nectarinia mediocris	543					9910		
Malachite Sunbird	Nectarinia famosa	547						9335	
Red tufted Malachite Sunbird	Nectarinia johnstoni	548					9809		
Bronze Sunbird	Nectarinia kilimensis	549	Р			Р		Р	
African Yellow White-Eye	Zosterops senegalensis	550	7631			Р	7535	P	
Baglafecht Weaver	Ploceus baglafecht	552						9335	
Lesser Masked Weaver	Ploceus intermedius	557							7068
Redbilled Quelea	Quelea quelea	566			7068				
Yellow-rumped Widow	Euplectes capensis	569			Р				
Mountain Marsh Widow	Euplectes psammocromius		8142/9146			Р	Р	9335	
House Sparrow	Passer domesticus	578				Bolero			
African Firefinch	Lagonosticta rubricata	594	7631						
Jameson's Firefinch	Lagonosticta rhodopareia	595				Р	6707	7414	
Blue Waxbill	Uraeginthus angolensis	596			7068				
East African Swee Waxbill	Estrilda quartinia	598					Р		
Common Waxbill	Estrilda astrild	600				Р		9335	
Rock Bunting	Emberiza tahapisi	610				P		3000	-
Yellow-eyed Canary	Serinus mozambicus	612		7068	7068	-	Р		
Bully Canary	Serinus sulphuratus	614				7118	•		
Streaky Canary	Serinus striolatus	617				7110		9335	
on outly outlary	Commas suronatas	017						3000	
KEY									
Bold were caught in mist nets in 2010									
Four figure map references (bottom	left hand of square)								
1:50 000 maps Nganda 1033B4; Vi		33D3:	Chelinda 1	033D2	: Muhui	u 1033[D4; Vwa	za 1033	C4
and Lake Kasuni 1133B1.					, ,,,,,,,,,		,		

P Records with no accurate location recorded or found at multiple sites within the relevant parks.

BOM Birds of Malawi number. This useful supplement book to the Newman's Birds of Southern Africa is now out of print and copies are becoming hard to obtain.

Note 1 Large flock of this species flying over Lilongwe Old Town at dusk hawking for insects. Number estimated at over 100

Table 2. List of species recorded at Njalayankhunda early 2011 Richard Nyirenda, Parks and Wildlife Scout

Species			
Masked Weaver	White bellied Sunbird		
Red headed weaver	Narina Trogon		
Blue Waxbill	African Cuckoo		
Hoopoe	European Nightjar		
Tawny Eagle	African Golden Oriole		
Long Crested Eagle	Black headed Oriole		
Bateleur	White backed Mousebird		
Yellow Billed Kite	Pied Kingfisher		
Crowned Hornbill	Black crowned Tchagra		
Grey Hornbill	Pied Manikin		
Cape Turtle Dove	Paradise Whydah		
Black Sunbird	Olive Woodpecker		
Fork tailed Drongo	Brown Hooded Kingfisher		
Long legged Buzzard	Pygmy Kingfisher		
Eastern Honeyguide	Red Billed Helmet Shrike		
African Broadbill	Green Pigeon		
Black Collared Barbet	Long tailed Widow		
Black eyed Bulbul	Black Finch		
Mouse coloured Flycatcher	Yellow Rumped Widow		
Puff Back	Yellow backed Widow		
European Bee Eater	Greater Striped Swallow		
Greater Honeyguide	Black Saw wing		
Trumpeter Hornbill	Purple Crested Laurie		
White Helmeted Shrike	Grey Waxbill		
Plum coloured Starling	Swamp Boubou		
Black breasted Snake Eagle	Fan tailed Flycatcher		
Golden Breasted Bunting	Lesser Cuckoo		
Scimitar billed Woodhoopoe	Yellow Wagtail		
Striped Kingfisher	Livingstone's Laurie		
Giant Kingfisher	Brown Fire Finch		
Little Bee Eater	Thick billed Cuckoo		
Bushveldt Pipit	Green backed Warbler		
Natal Robin	Karoo Eremomela		

PHOTO PAGES

Photos by Marianne Overton unless otherwise stated.

- 1 Welcome to the Nyika National Park, Thazima Gate
- 2 Sarah Moody soaking in the view from Mount Vitinthiza Sarah Moody
- 3 The Nyika Plateau
- 4 Richard's tent guarding the access at the Runyina River Camp, near Vitinthiza
- 5 Base Camp on the River Dembo
- 6 Warthog enjoying a snuffle in the wet dambo Children leaving school in Lilongwe Sarah Moody
- 7 Oxbow Wetland of the Runyina River with Vitinthiza behind
- 8 Dembo River
- 9 Richard leading through evergreen forest patch with tree hyrax (Ref 928372)
- 10 Elephants crossed our tracks
- 11 Lauren, Sarah and Callum at the viewpoint near Nganda overlooking the Mondwe Valley
- 12 Richard and Peter identify a new bird in a thin, steep forest patch
- 13 Lauren with Flap-necked Chamaeleon near old Katizi School
- 14 Callum releasing a bird after recording measurements
- 15 Nyson takes measurements of Epauletted Bat at our camp on the Runyina Camp
- 16 Steven recording and preserving specimen plants for the Millennium Seed Bank and the Herbaria
- 17 Just completed survey of a brilliant plot lovely place!
- 18 Setting up camp at the bridge over the River Dembo
- 19 Identifying, measuring and recording birds caught at the Runyina
- 20 Richard with a female Malachite Sunbird
- 21 Steven points out last year's base camp at the foot of Vitinthiza, to Nyson
- 22 Steven the botanist at work
- 23 Joe, driver and brilliant cook
- 24 Lauren in a hole where an elephant's foot had dropped through into a disused termite colony
- 25 Lunch with a view above the River Dembo
- 26 Ancient and modern
- 27 Ray Murphy with his UV light traps at Vwaza
- 28 Nyson with his live small mammal traps
- 29 Richard on lookout duty overlooking the Mondwe Valley
- 30 Lauren (22) with bush birthday card and presents
- 31 Richard, Sarah, Lauren and Aliel leaving the Nyika on Christmas morning
- 32 Burchell's Zebra
- 33 Young male Bushbuck
- 34 Young Yellow Baboon in Uapaca Tree.
- 35 Female Reedbuck near Chelinda Pine Forest
- 36 Roan Antelope
- 37 Common Duiker in the Runyina oxbow wetland
- 38 Male Reedbuck close to our camp on the River Dembo
- 39 Kniphofia grantii Ashphodelaceae
- 40 Gladiolus above our Dembo River Camp
- 41 Frog on orchid
- 42Scadoxus multiflorus (Amaryllidaceae) Sarah Moody
- 43 Butterfly
- 44 Gladiolus at River Dembo Camp
- 45 Disa robusta (Orchidaceae) and frog Hyperolius pictus
- 46 Frog
- 47 Frog Hyperloius marmoratus Sarah Moody
- 48 Burying Beetle

- 49 Burying Beetle burrowing
- 50 Caterpillar
- 51 Orange underwing moth
- 52 Acridae Butterfly
- 53 Long Horned Beetle
- 54 & 55 Moth and caterpillar
- 56 Grasshopper
- 57 Hemipternal Bug on Erythrocephalum zambesianum Asteraceae
- 58 Cockchafer Beetle
- 59 Callum, Lauren, Sarah and Aliel on Mt. Vitinthiza
- 60 Richard on guard Lauren Smith
- 61 Steven and Aliel
- 62 Schoolchildren visiting the Lilongwe Wildlife Sanctuary
- 63 Children carrying water
- 64 Buying cloth in Nkhata Bay
- 65 Joe roadside shopping Children at Thazima School
- 66 Fisherman
- 67 Sarah at the Lilongwe Wildlife Sanctuary
- 68-71 Christmas at Thazima

On Christmas Day we met with thirty pupils of Form 8 at their school in Thazima. Some had walked long distances to see us. We shared experiences and brought letters from schools in England to arrange an exchange of correspondence to go on in future.

Photos thanks to Lauren Smith

- 72 Callum leaping the riverlet at Vwaza
- 73 Vwaza Lake at Kazuni
- 74 End of the morning survey
- 75 Female Greater Kudu
- 76 Sunset
- 77 Hippos towards sunset
- 78 Yellow Baboon at Kasuni
- 79 Sunset at the Dembo River
- 80 Washing mangoes in puddles left at Lake Kasuni
- 81 Team at work on reports
- 82 Boat on shore of Lake Malawi Sarah Moody
- 83 Dragonfly visitor
- 84 White-fronted Cormorant
- 85 and 86 Young fishermen

















































REPTILES AND AMPHIBIANS

Yankho Chapeta with photos by Marianne Overton

INTRODUCTION

In the far north of Malawi, at an altitude around 2.500m. Nvika is a rolling plateau dotted with stunning mountain outcrops. (expertafrica.com). Nvika National Park is known to be beautiful and diverse. according to Overton (1999). It is located in the northern region of Malawi. The plateau covers approximately 1800km² above the 1800 contour level. The park is unique in the region in terms of biological diversity, landscape, scenery and climate.

Vegetation on the Nyika is unique in Malawi. Although it lies in Tropical dry or deciduous forest region on the map of the World Network of Biosphere Reserve, the park has the features of Tropical grassland and Savannah, (whc.unsesco.org). Most of it is rolling hills covered in montane grassland at 1800m. The land below this altitude in valleys and escarpment edges is covered in light open miombo woodland and between the two types of vegetation there is *Protea* scrub.

The herpetofauna of the Nyika National Park has already proved to be both interesting and exciting as reported by Martin (1999). Nyika has a variety of habitats where members of both tropical and temperate faunas are represented. Although some work had been done to document the herpetofauna of the Nyika, it is still likely that many endemic species remain undiscovered, (Mazibuko, 2003).

AIMS OF THE STUDY

This study was aimed at collecting more data on the amphibians and reptiles of the Nyika so as to build up on what previous researchers have already reported on. Some work has already been done within the park, however it is still vast and diverse and therefore a lot more work needed to be done to find out more about other species that have not yet been documented.

METHODS AND MATERIALS

A study to collect data on diversity and distribution on amphibians and reptiles was conducted in the following locations within the Nyika National Park; Runyina Bridge, Katizi, Dembo Bridge, in the area of the old transmitter station near Nganda and in transit between these locations. The microhabitats that were targeted during sampling included bushes, trees, rocky crevices, rotting wood, grass, riverine and marshy areas. Taller bushes and trees were searched using binoculars.

Sampling of Amphibians

Sampling of amphibians was done during the day and where possible during the night in different habitats. These habitats included streams, ponds, reeds, water logged areas, trees, among leaves on forest floors, road side and other places. The main method that was used in collection of amphibian species was through free hand searching. Collected specimens were measured to collect relevant data. Additional information on sex, reproductive condition as well as habitat and date of collection were recorded. Identification of specimens was done on live specimens using identification materials such as Amphibians of Malawi, (Stewart, 1967) and Amphibians of Central and Southern Africa, (Channing, 2001). After identification the specimens were photographed and released where they were found.

Sampling of Reptiles

Collection of reptiles whose habitats range from aquatic amphibians fossorial, terrestrial through to arboreal (Kalk et al, 1979), was done using free hand searching with the aid of long sticks, head lamps and nets (Simbotwe, 1985). Bushes and trees were searched paying particular attention to bushes or trees, rocky crevices, termite workings, rotting wood, standing water or riverine areas. Logs were rolled and barks of trees lifted to expose reptiles that were hiding. These processes were repeated at different times of the day where possible. Once collected, a few selected specimens were taken to the camp for processing. Photographs of different specimens were taken before examining them using standard herpetological methods. (They were weighed and measured, and relevant ecological data on sex, and date of collection were recorded). After identification the specimens were released into the same place where they were found.

RESULTS

Table 1 Amphibians recorded

Species	Location	Altitude	Date
Long Reed Frog Hyperolius nasutus	Runyina Area	1790m	14 Dec
Margined Sedge Frog Hyperolius marmoratus	Runyina Area	1834m	15 Dec
Variable Reed Frog Hyperolius pictus	Dembo Bridge	2264m	20 Dec
Grassland Ridged Frog Ptychadena porosissima	Dembo Bridge	2264m	23 Dec
Kivu Reed Frog Hyperolius kivuensis	Up Dembo Bridge	2283m	24 Dec
Fenoulhert Toad Bufo garmani	Vwaza National Park	1060m	26 Dec
Square-marked Toad Bufo regularis	Runyina Area	1790m	14 Dec
Marbled Snout Burrower Hemisus marmoratus	L Kasuni, Vwaza	1060m	26 Dec
Strongylopus fuelleborni	North Rumphi	2305m	23 Dec



Figure 1: Ptychadena porosissima

Table 2 Reptiles recorded

Species	Location	Altitude	Date
Large-scaled Grass Lizard	Up Dembo Bridge	2283m	24 Dec
Chamaesaura macrolepis macrolepis			
Striped Skink Mabuya striata punctatissima	Vwaza National Park	1060m	26 Dec
Variegated Skink Mabuya variegate	Katizi Area	1778m	17 Dec
Variable Skink Mabuya varia	Dembo Bridge	2264m	23 Dec
Wahlberg's Snake-eyed Skink Panaspis wahlbergii	Runyina Area	1834m	15 Dec
Boomslang Dispholidus typus	Lilongwe Wildlife Sanctuary		11 Dec
Nile Monitor Varanus niloticus	Mzuzu road		13 Dec
Rock Monitor Varanus albigularis	Vwaza marsh	1060m	26 Dec
Flap-necked Chameleon Chameleon dilepis	Katizi Area	1778m	17 Dec
Speke's Hinged Tortoise Kinixys spekii	Lilongwe Wildlife Sanctuary		11 Dec



Figure 2: Variable Skink



Figure 3: Large scaled grass lizard Chamaesaura macrolepis

in order of discovery



1 Strongylopus fuelleborni

2 Strongylopus fuelleborni

3 Ptychadena mascareniensis



4 Hyperolius marmoratus

5 Hyperolius marmoratus

6 Hyperolius marmoratus



7 Hyperolius pictus

8 Hyperolius nasutus





1













in order of appearance



Reptile 7 Trachylepis striata



Reptile 8 Varanus albigularis

Amphibian 10 Amietophrynus garmani



Amphibian 11 Amietophrynus garmani

Amphibian 12 Hemisus marmoratus

© Marianne Overton www.biosearch.org.uk



1 Trachylepis varia



2 Chameleo goetzei



3 Panaspis wahlbergii



4 Flap-necked Chamaeleon Chameleo dilepsis



5 Trachylepis varia?



© Marianne Overton www.biosearch.org.uk





Reptile 10

Reptile 11 Speke's Hinged Tortoise Kinixys spekii



Reptile 11 Speke's Hinged Tortoise Kinixys spekii

Reptile 12 Nile Monitor Varanus niloticus

Species descriptions: Amphibians

Nyika National Park supports a very rich amphibian fauna. The amphibian species recorded in the Nyika National Park during this study were as follows:-

Long Reed Frog Hyperolius nasutus

This species was common at Runyina area. They could be heard calling a lot of times especially during the morning hours and late in the evenings.

Margined Sedge Frog Hyperolius marmoratus marginatus

This species was also in abundance at Runvina area. It, exhibits dichromatism and therefore we encountered it in its yellow colour and only twice did we find it in its dark colour.

Variable Reed Frog Hyperolius pictus

This species was found at Dembo Bridge along the Dembo River.

Kivu Reed Frog Hyperolius kivuensis

This species was encountered up Dembo Bridge, that is, an area between Chelinda and Dembo Bridge.

Grassland Ridged Frog Ptychadena porosissima

This species was recorded at Dembo Bridge.

Fenoulhert's Toad Bufo garmani

This species was recorded in the dried cracks of Lake Kazuni in Vwaza

Square-marked Toad Bufo regularis

This species was recorded at dusk at Runyina area in the grass.

Marbled-Snout Burrower Hemisus marmosatus

This species was recorded at the Vwaza campsite at dusk.

Strongylopus fuelleborni

This species was encountered in the tall grass of North Rumphi.

SPECIES DESCRIPTIONS: REPTILES

The diversity of reptiles of Nyika is a reflection of the diversity of available habitats and corresponding lifestyles; grassland, aquatic, fossorial, arboreal and terrestrial (Mazibuko, 2003). Below is the Nyika reptile species account.

Large-scaled Grass Lizard Chamaesaura macrolepis macrolepis

This species was encountered in the grassland as we were going up a ridge around Dembo river.

Striped Skink Mabuya striata punctatissima

This species was very common in Vwaza. It was recorded on the rocks and this was on a sunny day.

Variable Skink *Mabuya varia*

This species was encountered in the green grass in the ridges just around Dembo Bridge.

Variegated Skink Mabuya variegata

This species was encountered at Katizi area among some dried leaves.

Wahlbeg's Snake-eyed Skink Panaspis panaspis wahlergii

This species was encountered on the western side of Runyina area.

Rock Monitor Varanus albigalaris albigalaris

This species was encountered at Vwaza at dusk during our evening ride round the park.

Nile Monitor Varanus niloticus

This species was encountered on our way to Mzuzu in the middle of the road.

Flap-Necked Chameleon Chameleon dilepis

This species was encountered in the long grass of Katizi area at sunset.

Speke's Hinged Tortoise Kinixys spekii

This species was recorded at the Wildlife Sanctuary in Lilongwe.

Boomslang Dispholidus typus

This species was also recorded at the Wildlife Sanctuary in Lilongwe, just before departure for the Nyika expedition.

CONCLUSION

In conclusion, it is obvious from the above results that more work needs to be carried out on the herpetofauna of Nyika National Park. Further collections during the right seasons directed at herpetology are desirable on an ongoing basis. This in turn will help us know how much herpetofauna there is and how best to conserve it. As Ecclesiasticus xliii said; 'There are yet hid greater things than these be, for we have seen but a few of his works.

ACKNOWLEDGEMENTS

I am very grateful to Peter Overton (Project Director of Biosearch Expeditions) for allowing me to participate in this expedition. Thanks again to Marianne Overton (Team Leader) for the support and encouragement rendered during the expedition. Thanks to Shaun Allingham for kind assistance with identification. I also would like to thank the Acting Director of the Museums of Malawi, Mr. L.C.J. Mazibuko for all the assistance given to me. And to all team members, thanks for everything; it was fun working with them all.

REFERENCES

Branch, B. 1998. Field Guide to Snakes and other Reptiles of Southern Africa.

Struik Publishers Ltd. Cape Town.

Branch, B. 1993. Southern African Snakes and Other Reptiles A Photographic Guide.

Struik Publishers Ltd, Cape Town

Channing, A. 2001. Amphibians of Central and Southern Africa

Cornel University Press, Ithaca, New York,

Kalk, M., A.J. McLachlan & C. Howard-Williams (Eds) (1979). Lake Chilwa:

Studies of Change in Tropical Ecosystem. Monographiae Biologicae. Vol. 35. Junk, Tne Haque

Martin, A. 1999. Herpetology, In: Marianne J. Overton, (1999). Biosearch Nyika, Wildlife Research Expeditions. Wayfarer Lodge, Welbourn, Lincs LNS OQH, UK.

Mazibuko, L.C.J. 2003. Amphibians and Reptiles. In: Marianne J. Overton (2003). Biosearch Nyika, Wildlife Research Expedition Wayfarer Lodge, Welbourn, Lincs. LNS OQH, UK.

Overton, M.J. (1999). Scientific Work: Introduction. In: Marianne J. Overton, (1999).

Biosearch Nyika, Wildlife Research Expeditions. Wayfarer Lodge, Welbourn, Lincs LN5 0QH,

Stewart, M.M. 1967. Amphibians of Malawi State University of New York Press, Albany NY.

Simbotwe, M.P. & Friend, G.R. (1985). Comparison of Tropical Wetland Habitats from

Lochinvar National Park, Zambia and Kakadu National Park, Australia. Proc. Ecol. Soc. Aust.

www.expertafrica.com/area/Nyika Plateau.htm

whc.unesco.org/en/tentativelists/1420/



Hyperolius marmoratus Sarah Moody

LARGE MAMMALS

Marianne Overton and the whole team

SUMMARY

This is a simple update on the work published previously, rather than a full report. The team surveyed 26 hectare plots of 100m x 100m, seventeen at 6000feet or above and nine below. The number of plots is a rather small sample size, relative to the variability. The variability is greater in the wet season and high relative abundance scores were achieved, particularly affected by the higher number of droppings evident in the wet season. There were a number of plots at 6000 feet, which in this warm, wet season may not be a significant boundary in any case, as temperatures and grazing are more favourable higher up. The results for above and below 7000 feet give exactly the same pattern of preference of altitude for each species, but the difference in abundance is more marked for all of the larger mammals. The difference was less for smaller burrowing mammals such as the Aardvark and Mongoose who, in the wet season, seemed able to inhabit the various altitudes equally.

In addition to the plot surveys, 23 foot and vehicle transects totalling 220km in the Nyika and 21km in Vwaza near Kasuni were also used to identify species not well recorded by other means. An estimated 459km² was surveyed by this means in the Nyika and 10km² in Vwaza.

INTRODUCTION

Large mammal surveys were carried out by the whole team of up to ten people between 15th and 26th December 2010. The Nyika National Park was our main focus with just two days at Vwaza, near Lake Kasuni. It was the first time Biosearch had surveyed the area in December, soon after the start of the warmer, wetter season. The Nyika had experienced a period of heavy and persistent rain immediately before we arrived, washing out all but the most hardened animal prints from previous years. Thus almost all tracks and signs were recent and the print-holding quality of the thin topsoil was good in all plots, except the rocky areas on top of Vitinthiza. The open grassland was all burnt earlier this year, in a huge sweeping fire. Only small sections high up on Vitinthza and the riverine and forest patches escaped. The woodland and forest areas remained unburnt, except for some damage at the edges.

LOCATION

The Nyika National Park is described in detail in previous reports and key references. Suffice to say, the Nvika National Park is part of the Great Rift Valley, an area of 3.141km² at around 10° south of the equator and has an altitudinal range of roughly 3,500 to 8,500 feet. Two surveys were carried out in the Vwaza Marsh Game Reserve, a lowland park of some 900km², within reach of the Nyika by large mammals determined to run the gauntlet through a few kilometres of thinly populated land.

Limited by fuel availability, it was decided to first revisit the Runyina area, setting base camp a few kilometres downstream from our previous camp at Luselo. That enabled us to revisit Vitinthiza, Luselo and the Runyina areas. We passed Chelinda to our second base camp at the Dembo River Bridge, enabling exploration as far as the Nganda Tracker Station and beyond. Maps and map references are given at the beginning of the report. The two days at Vwaza were based at Lake Kasuni.

METHODS

As described in previous reports, it was decided to survey by plots as well as transect walks and drives. Sightings were always noted and when on foot, tracks and signs identified and recorded. Forest and riverine patches and rocky outcrops were also searched for species not otherwise recorded. Previous work has shown that 35-50 plots are needed at each altitude band to get a truly representative picture of the game populations. Thus we tended to work to get as many plots as we could in the medium and upper altitude bands; that is above and below 6000ft. We also aimed to get a representative balance of sample plots in terms of forest, open grassland, wetland and woodland. Biosearch has surveyed the Nyika in the wet season twice before, in April of 1997 and 2003.

PLOT SURVEY RESULTS

The data collected in December 2010 is shown in Appendix 1 and discussed in the conclusion. It is difficult to draw graphs of population changes, since previous expeditions have been at different times. However, the results show a useful picture of game in these areas of the Park at this time.

SIGHTINGS OF LARGE MAMMALS

Transect Sightings

Twenty-three transects by foot or vehicle were carried out by the team and large mammal sightings recorded. When on foot, tracks and signs made by large mammals were also recorded, to supplement the information collected in the plot surveys. Twenty one transects making a total of 220km were carried out on the Nyika National Park. Two more transects totalling 21km were carried out near Lake Kasuni in the Vwaza Reserve. Vehicle transects were carried out to and from the plot areas, so including early morning and early evening periods, with two late drives in the Nyika and one at Vwaza. The transect data is given in Appendix 2 for reference.

The transect data gives a density of population per kilometre, rather than just a relative abundance given by plot data. The biggest source of error is in estimating distance. We recorded the estimated distance between our transect line of travel and the animal itself. We also estimated the overall visibility distance for that animal, that is, how far away we could have spotted the animal. This averaged about 1.5km on the plateau. The overall visibility distance is particularly difficult in that an animal may be spotted 2km away according to the map, but the area in between may be in a welltreed hollow with the land dropping out of sight. That makes the area being surveyed particularly difficult to estimate. Visibility is often different on each side of the line, though this year we doubled the estimated visibility indicated. The density per kilometre is the total number of animals seen of that species, divided by the estimated area surveyed. The area surveyed is the average distance you can see from the transect line on both sides, multiplied by the length of that transect line. The route, habitat, start time and time taken were recorded for interest.

Animals that habitually stand out in the open were more visible and higher counts achieved for these animals. Herd sizes are a good indicator of the populations and can be estimated using this method, which is not possible when only recording tracks and signs. When groups of animals, such as Baboons are in wooded areas, estimates are inevitably less reliable.

In 2009 we identified that the transect method relying on sightings only missed some species, notably Elephant, Red Forest Duiker, Bushpig, Leopard, Jackal, porcupine, Aardvark and Mongoose. This year after the heavy rain of early December, animals seemed to be more active and three more species were seen, namely Elephant, Red Forest Duiker and Blue Duiker. We did also survey a larger area this year than last, recording over a distance of 59% more kilometres.

Elephant was seen three times (1.2 and 3 animals) and we had an excellent view of three elephant walking along the track approximately 10km East of Thazima, seen there for the first time in our experience. We watched a Red Forest Duiker glowing red in the early morning sunshine browsing outside of the forest, as we stopped to examine large numbers of Grey-rumped and other swallows feeding on the slope above the North Rukuru Bridge. (967390 Chelinda map) Another exciting find was a rare Blue Duiker which ran across the track in front of us and into a forest patch (c.792 299 Vitinthiza map). The wet season also allowed animals to be more active in the forests in the daytime, and we twice had actual sightings of Tree Hyrax. Whilst we stood discussing a likely hole at the base of a tree in a forest patch, a Tree Hyrax came bounding down a nearby sloping trunk from the canopy with all the style of a piglet anxious for dinner! (10° 31.149'S 33° 50.855'E 2300m 928 371 Chelinda

In this 2010 wet season survey, we saw 540 animals over 220km, compared with 282 over 139 km in the dry season of 2009, a 22% increase. However, one herd of Eland, estimated at 150 animals, has biased the results. Taking a more conservative estimate of say, 100 animals, would mean that the number of animals seen per kilometre travelled was the same in both years. Animals were again in the highest density and diversity near to the protected areas of Chelinda.

In 2009, only one herd of Eland was seen with 16 animals, where in the past very large herds were recorded. This year however, a herd of 100-150 Eland were seen close to Chelinda. There were signs of two groups of Baboon not seen this time, one at Vitinthiza and one at Katizi old school. The baboons near the Luselo turnoff and at Thazima Gate showed no discernable difference from 2009, but the herd of nine Roan Antelope seen above Luselo habitually in 2009 were not seen this year. Only a lone Roan was seen there.

At Vwaza, herd sizes were smaller and animals fewer than in 2009 as the rains had not yet filled the still shrunken Lake Kasuni. No elephant were seen there this time, compared to the three large herds seen previously. The hippos were crowded into the smaller remaining areas of the right depth and the two crocodiles from last year were nowhere to be seen. No Hartebeest was seen, but a single herd of eight Waterbuck were spotted in dense undergrowth near the end of the Lake furthest from the camp.

Figure 1: Large Mammals seen in December 2010 Estimates of animals per km² based on sightings only

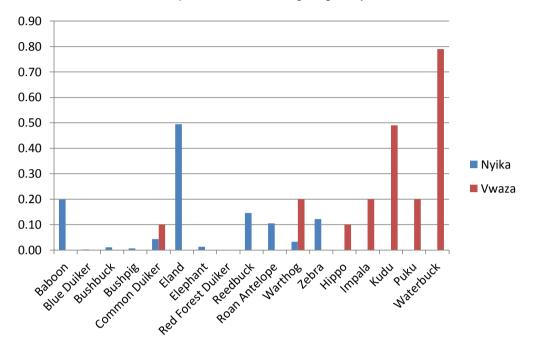


Photo 1: Elephant sighting on our first day in the Park. Sarah Moody



Table 1: Estimates of the number of Large Mammals in Nyika and Vwaza over the two years Numbers per km² are calculated from sightings only. The Sanctuary is the protected fenced area, separate from the rest of Vwaza. A figure of 0.00 means it was seen, but the population is calculated at less than 0.01 animals per km².

	Nyika		Vwaza	
			Sanctuary	Kasuni
	2009	2010	2009	2010
Baboon	0.23	0.20		
Blue Duiker		0.00		
Bushbuck	0.05	0.01		
Bushpig		0.01		
Common Duiker	0.06	0.05	1.42	0.1
Eland	0.11	0.49		
Elephant		0.01		
Red Forest Duiker		0.00		
Reedbuck	0.38	0.15	7.81	
Roan Antelope	0.27	0.11	2.13	
Warthog	0.07	0.03	0.07	0.2
Zebra	0.02	0.12		
Hippo				0.1
Impala			5.68	0.2
Kudu				0.49
Puku			4.26	0.2
Waterbuck				0.79
Hartebeest			4.26	

Relative abundance scores of populations calculated from transect tracks and signs

Walking on transects of known lengths, people looked 5m either side of the track in the same way as walking on the paths through a survey plot. In a plot survey, 10 people walk 100m each, making 1km. Each kilometre transect walked is thus similar in distance to a plot. The tracks and signs can thus be recorded and treated in the same way to calculate relative abundance scores.

These line transects are not random, but tend to be along paths. Some animals regularly use paths and so score more highly using this method. It is therefore less accurate than the random plots, but may identify species such as Hyaena, Jackal, Civet and Porcupine that might otherwise be missed.

This is particularly important when we are doing fewer than the 35-50 random plots shown to give a fairly accurate picture in a previous report.

Photo 2: Elephant damage above Luselo Camp

100 90 80 70 60 50 40 30 20 10 Common dulker Reedbuck Bushbuck Scrub Hare

Figure 2 Relative abundance scores per 50 plots calculated from the transect data (tracks and signs) Source Data is in Appendix 3.

CONCLUSIONS

It is remarkable how much we were able to survey during this expedition, even though it was shorter at seventeen days and also included a great deal of netting birds, bats and live trapping of mice for identification and release unharmed. Our first December expedition, we were lucky that many days of continuous rain had just finished and our work was very little impeded by weather.

The huge, sweeping fire though most of the plateau earlier in the year was unprecedented. Lack of small mammals on the plateau may have caused some large mammals who feed on the small mammals, to move into the woodlands or further down the valleys. This may account for the fact that there was very little sign of Jackal, none of Leopard and no Civet in the plots. The complete lack of Leopard signs is of concern, since they have traditionally inhabited and marked the higher, rocky areas such as at Vitinthiza and the rocky slopes near the Nganda tracker station.

Elephant were only seen in numbers of less than three, whereas we have previously seen larger herds. It was very encouraging to see the large herd of 100-150 Eland, another of 15 Zebra and another of 31 Roan Antelope, close to the protection of Chelinda. Reedbuck were also in good numbers. Bushbuck, Common Duiker, Warthog, Bushpig and Porcupine were well represented compared to the previous dry seasons. Anteaters were busy on the plateau, especially near the Dembo River, apparently content at higher altitudes. Their characteristic signs were common at both altitudes, but the diggings were fresh and abundant on some particular slopes at high altitude.

Of the rarer species, we were encouraged to actually see Blue Duiker, Red Forest Duiker and Tree Hyrax. There were no signs of Buffalo, not even at the Mondwe viewpoint below the Nganda tracker station. We picked up no signs of Genet, Honey Badger or Blue Monkey on this expedition. A summary of plot results from previous years are shown in Appendix 4.

ACKNOWLEDGEMENTS

It has been a great privilege and pleasure to work alongside the professionals of the Malawi Department of National Parks and Wildlife (DNPW). We found them to be totally committed to protecting the flora and fauna of the Parks and extremely effective in all that they do. Many thanks for their valuable support. Many thanks also to all members of the team for their patience, good humour and tireless support.

Plot	Grid Ref	December Date	Altitude ft	Tree Canopy %	Marsh	Plants	Elephant	Eland	Roan Antelope	Reedbuck	Bushbuck	Common duiker	Red Forest Duiker	Warthog	Bushpig	Zebra	Hyaena	Jackal	Baboon	Porcupine	Otter*	Aardvark	Mongoose	Hare	No. large mammal species
Bel	ow 6000	<u>feet</u>																							
Vitir	nthiza and	d Rur	nyina																						
1	732152	15	5960	15		Brach. Woodland	3			1		6			3				3	3					6
2	733154	15	5950	55		Brach. Woodland	3		4			5			3				3	3					6
3	737155	15	5860	1		Open grassland		1	4			5			4				2						5
4	738155	15	6000			Open grassland	3	2			3	1			5										5
5	743157	16	5800	0	15	Open grassland	9	6	46	15	17	8			6	2				3		2			10
6	744157	16	5950	15		Open grassland	4	5	35	19	21	32			4		1			5					Ç
7	783127	16	5650	60		Brach. woodland			2			3			8				4	4			2		6
8	748122	17	5850	40		Uapaca/Protea	3		4			14			8				3	3		3		1	8
9	752122	17	5950			Brach. woodland	3		3		3	18			21		1		3	3		3			Ç
Abc	v e 6000	feet																							
10	729169	17	6200			Brach. woodland	4					4			7					2					4
11	731182	18	6700			Brach. woodland	3		1		2	8			3				4	3		3		1	ç
12	730182	18	6650			Brach. woodland	3				1	6			5				3	3		3			7
13	720169	18	6000			Open grassland			3	3		8			5					3			2	1	7
14	719170	18	6000		20	Open grassland	4	2	4	6		11			4					1			1	5	Ç
Che	elinda and	d Ng	anda m	naps																					
15	928372	20	7475	0		Open grassland	2	2	23	10	18	25			7			1		3				1	10
16	963391	21	7000	0		Open grassland			15	6	5	11			4					4				2	7
17	965387	21	7250	0		Open grassland		2	4	4	5	3	3		3					3		1		1	10
18	905468	22	7900	0		Open grassland		6	11	21	7	3	3							3		1	1	1	10
19	905475	22	7850			Open grassland		8	39		14	3		3	3					3		1			8
20	905474	22	7700	0		Open grassland	2		22		12	4			5					3					6
21	931350	23	7450			Open grassland		25	19	62	4	12		9	4	5				3		3			10
22	926339	23	7750			Open grassland	1	9	12	25	3	3	2	10		1				3					10
23	926347	23	7700	5		Open grassland		18	11	35	1	8	1		4	3				3					Ç
	920342	24	7600			Open grassland		14	28	99	20	12		11						7		1			8
25	919341	24	7450			Open grassland		18	23	62	14	13		3	7	2				9		3		1	11
	917341	24	7500		20	Open grassland		7	33	42	6	13		2	10					3		3			Ç
_				(n=		All results	90	240	665		300	_	17	73	256	25	4	2	48	160	0	52	12	27	17
		•			-	bove 6000ft		326	729	1103	329	432	26	112	209	32	0	3	21	174	0	56	12	38	16
				•	-	low 6000ft	156	78	544	194	244	511	0		344	11	11	0	100	133	0	44	11	6	14
	-			•		bov e 7000ft	21	454	1000	1525	454	458	38	158	196	46	0	4	0	196	0	54	4	25	15
			•	•		elow 7000ft	150	57	379	157	168	461	0	0	307	7	7	0	89	129	0	50	18	29	14
	y to Ap																								
						bundance score as	-		s repo	rts															
•						are, Plot = 100m x	100r	n		70	_							Ш							
The	print-hold	ding o	qualilty	was	g00	d in every plot				/ \	,														

Total distance surve	/ed in	the Nv	/ika - '	220km		Total a	rea su	rveved -	450	km ²			
Total distalled sulve	yea iii	LITE IN	rika – z	ZZOKIII		Total a	ica su	rveyea =	700	KIII			
Species	Date December 2010	Length of Transect km	Average distance visibl	Area surveyed in km²	No of individual animal	Distance from Transect	Animals seen per km²						
0.			٩	٩			٩						
Transect 1 Foot	15th	5	0.208	2.08				Runyina C	ampo	circular route	745140 9am fo	or 7hrs	
Bushbuck					3	0.5	1.44						
Transect 2 Foot	16th	2	0.1	0.4	0		0	Runyina C	amp t	o Pond 7431	57 2hrs		
		_					_						
Transect 3 Vehicle	16th	9	0.03	0.54	0		0	Runyina C	amp t	o Katizi Schoo	ol site 781129	40mins	
T	474-	0	0.0	2.0				Duning C		n 740400 7 0	Oam for Ohra		
Transect 4 Foot	17th	2	0.9	3.6		0.4		Runyina C	amp t	o 748122 7.2	uam for 3nrs		
Reedbuck Roan Antelope					3 2	0.4							
Tour / witerope						0.0							
Transect 5 Vehicle	17th	7	0.03	0.42				Runvina to	Luse	lo Camp 30 n	nin 7.30am		
Roan Antelope		T T	5.00	5 <u>L</u>	1	0.01		,	_500				
Transect 6 Vehicle	17th	7	0.05	0.70				Luselo Car	mp to	Runyina 30 n	nins from 4pm	745140	
Baboon					30	0							
Transect 7 Foot	18th	0.15	0.03	6				About 6km	² is vis	sible from the	peak 10.30am	1.5hours	
Transect 8 Vehicle	18th	6	0.1	1.2						na Camp, eve			
Elephant					2	0.08		2 female a	dults, (Grid ref 7181	59		
Transect 9 Vehicle	18th	1	1	2				Vitinthiza to	Luco	Jo.			
Reed Buck	10111	1	- 1	2	2	0.3		pair	Luse	10			
INGEG DUCK						0.3		pali					
Transect 10 Foot	18th	0.6	0.6	0.72				Luselo can	np are	a Waterfall 72	2167 to Plot 1	3 720169 ear	lv eve.
Reed Buck					3	0.3		1 juvenile	•				ĺ
								_					
Transect 11 Vehicle	19th	45	1	90				Runyina to	Cheli	inda 884302	am		
Baboon					30	0.03		Brachyste	gia wo	odland			
Elephant					1	0.2							
Blue Duiker Reed Buck					1	0							
Roan Antelope					10	0.05							
Reed Buck					3	0.1							
Roan Antelope					31	0.5							
Zebra					15	0.5							
Reed Buck					9	0.6							
Transect 12 Vehicle	19th	13	0.01	0.13				Evening di	rive ro	ound Chelinda	ring road		
Trong out 40 Matrix	201		4	00				Chelin-I- 1	De:	ho Diver	025254.07	1Eom	
<u>Transect 13 Vehicle</u> Zebra	20th	11	1	22	7	0.8		1 juvenile	שפע נ	ibo kiver cam	np 935354 07.4	+Jaiii	
zebra Reedbuck					1	0.8		ı juvenile					
Warthog					4	0.5		1 juvenile					
Reedbuck					1	0.5		. juvoniio					
Reedbuck					4	0.4							
Common Duiker					6	0.2							
Common Duiker					1	0.2							
Reedbuck					3	0.1							
Roan Antelope					1	0.05							
Eland					2	0.02							
Reedbuck					1	0.02							
Common Duiker Reedbuck					1 2	0.4							
Reedbuck					2	0.05							
Warthog					3	0.003		1 juvenile					
Warthog					1	1		, javoniid					
Reedbuck					1	0.2							

Appendix 2 : 2010 T	ransec	ts, sig	htings	only	contir	nued	
							che d line kin minds prinds prinds
							d live.
						گنن	Animals agen per unit
						og Ch 3	, reconstruction of the second
						or _{or}	ineiti
			0,0	M	isible	ž	indis secti in
		as a	₯, ^{-e} 6	ç, ⁷⁰	s	UKI, 9/8	Trans Servi
		embe	"Light	distal.	'eAeo	ijduo	HOLL COST A
ie ^s	Oxie	bec "III,	2010 of Transe Average	, લું	1242 E.	'q' alce	e` ₁₈ 5
species	Oste	/eu/2	Mer	Meig	400.	Distro	Arin'
Transect 13 Vehicle	20th	11	1	22			Chelinda to Dembo River camp 935354 07.45am
Zebra					7	0.8	
Reedbuck					1	0.8	
Narthog					4	0.5	1 juvenile
Reedbuck					1	0.5	
Reedbuck					4	0.4	
Common Duiker					6	0.2	
Common Duiker					1	0.2	
Reedbuck					3	0.1	
Roan Antelope					1	0.05	
Eland					2	0.02	
Reedbuck					1	0.02	
Common Duiker					1	0.4	
Reedbuck					2	0.05	
Reedbuck Warthog					3	0.005	
•					1	1	. j
Warthog Reedbuck					1	0.2	
Reedbuck						0.2	
Francia at 1.4 Fact	20th	1	0.0	1.0			Dembo camp to Chelinda 6.30 pm 2 hours
<u>Fransect 14 Foot</u> Reed Buck	20th		0.9	1.8	1	0.2	
Reed Buck					1	0.2	
Francia et 15 Vahiala	2101	6	1 5	10			Dombo como to abayo N Bukuru bridgo 064299 10 20am 20mi
<u>Fransect 15 Vehicle</u> Reedbuck	21st	6	1.5	18	1	0.18	Dembo camp to above N Rukuru bridge 964388 10.30am 30mi
Common Duiker					2	0.16	
Dollillion Duikei						0.1	Pair
Fransect 16 Foot	21st	1	1	2			Above N Rukuru near 963391 Plot 17
Bushpig	2131	•	- '	-	3	1	
Red Forest Duiker					1	0.4	
Varthog					7	1.5	
Common Duiker					2	0	
ransect 17 Vehicle	22nd	14	1.5	42			Dembo camp to Nganda tracker station outward
Reed Buck					1	0.5	
Roan Antelope					1	0.1	
Reedbuck					1	0	
Eland					150	2	
Roan Antelope					1	0.2	
Common Duiker					1	0.025	
Roan Antelope					1	0.003	
Reedbuck					2	0.6	
Common Duiker					1	0	
Reedbuck					1	0.3	
ransect 18 Vehicle	22nd	14	1.5	42			Nganda tracker station to Dembo Camp
Roan Antelope					2	0.1	
Common Duiker					2	0.4	
Reedbuck					3	0.15	
Common duiker					1	0.002	
Roan Antelope					1	0.002	
<u>Fransect 19 Foot</u>	22nd	1.5	1	3			Tracker station 898465 to viewpoint 905478 11am 30 mins
	24th	2.5	1.5	7.5			Dembo camp to Forest Patch 920342
	2-101	_					O fermales 4 in confle
Reedbuck	2-441				3	1	
Reedbuck Reedbuck	Z-Tu1				3	0.075	Pair plus juvenile
Reedbuck Reedbuck Zebra	2701				3 1	0.075 1	Pair plus juvenile
Transect 20 Foot Reedbuck Reedbuck Zebra Zebra Zebra	2-101				3	0.075	Pair plus juvenile

Appendix 2: 2010	Fransec	ts, siç	ghtings	only	contin	ued					
						ued set side d'il. kut dant dant de litter d	ive kur	įs.			
					. 20	ach	de taleet me invi				
			2010	CYKU,	visiti.	KLLY WILL	in Meer My	K			
	Sale Sale	Me	2010 of Trans	S. S. S. C.	, leg.	, dialo	W Les au Dei				
ري.		kcer, ~	97. S	Salip	mey "	Simb Seft)				
species	Ogte)	(and)	Melas	\ Keg]	709.	cistal.	ritria				
Transect 21 Vehicle	25th	71	1.5	213	-	<u> </u>	Dembo 93	5354 to The	zima 644025 06.30	- 09 00 2 5hours	
Common Duiker	2001	, ,	1.0	210	1	0.05	Dembe 30	000410 1110	ZITIG 044025 00.00	- 03.00 2.3110013	
Roan Antelope					1	0.4					
Zebra					2	0.4					
Common Duiker					2	0.05	Pair				
Reedbuck					6	0.05	ı alı				
Eland					50	0.75					
Zebra					10	0.75					
Roan Antelope					4	0.73					
Zebra					5	0.01					
Eland					25	0.2					
Bushbuck					2	0.01	Pair				
Baboon					30	0.03	ı alı				
Elephant					3	0.00					
Baboon					1	0					
Total survey (km and	km²)	220		459	394	U					
rotar ourroy (turn arra				.00							
Transect 22 Foot	26th	5	1	10			Lake Kasu	ıni Vwaza 00	6.15 am - 10.00am		
Puku				-	5	0.1					
Impala					17	0.2					
Warthog					8	1	3 juveniles	3			
Kudu					2	0.1	female				
Hippo					15	0.3					
Transect 23 Vehicle	26th	16	0.01	0.16			Kasuni are	ea 17.30 for	2 hours		
Impala					7	0.03					
Warthog					2	0.03	Male and	iuvenile			
Common Duiker					1	0.02					
Нірро					30	0.01					
Hippo					1	0.2					
Kudu					4	0					
Puku					11	0.05					
Puku					2	0.05					
Waterbuck					8	0.05					
Kudu					5	0.03	All female				
Kudu					5	0.03	All female				
Impala					2	0.08					
Hippo					1	0					
Hippo					1	0					
Mongoose					1	0					
Total survey (km and	km²)	21		10	128						

Appendix 3: Relative abundance of large mammals calculated from transects

Transect data	Rela	ıtive .	Abur	ndano	ce S	cores	s per	50 p	olots								
Transect	Length in km (width 10m)	Elephant	Eland	Roan Antelope	Reedbuck	Bushbuck	Common duiker	Bushpig	Zebra	Нуаепа	Jackal	Civet	Baboon	Porcupine	Aardvark	Scrub Hare	Rock Hare
1	5	3		2		5	1	3			1		3	1			
4	2	3		5	6		3	8		1				1	1	2	
7	0.15			3			3	3				1					13
10	0.6				3		1	1									
14	1		2	1	1												
19	1.5		1	4	4	2								8	1		
20	2.5		2	2	8			2	17						2		
Totals	12.8	6	5	17	22	7	8	17	17	1	1	1	3	10	4	2	13
RAS per 50 plots		23	20	66	86	27	31	66	66	4	4	4	12	39	16	8	51

Blue Monkey in Lilongwe Wildlife Sanctuary

Marianne Overton



Appendix 4 Summary of large mammal data July/Aug 1998-2009 and December	nmal d	ata July	/Aug	1998-2	2009 ar	Dec	embe		Relativ	'e abu	ndance	2010 (Relative abundance scores per	per 5(50 plots)															
Lowland below 4000ft	Eleph	Elanc Roan Kudu Reed Bushi Comi G	yan Kı	Jdu Re	eed Bu	nsh C		rys Red	8	uffal Warth	arth Bush	h Zebra	a Leops	Serv	Нуае	Jacke	Civet	Babo	Porcu	Otter A	Aard\ N	Monc Hare		Gene Ho	Hone Ve	Vervet Mon	on Klips	st Species	Sies
1998 Sawi (40 plots)	83	4	က	99	0	25	210	23			164			_				7	တ	0	46	88	0	0	0	0			1
1999 Sawi (50 plots)	4	7	56	2	0	8	204	0	0	ر د	12 84	0	0	0	2	12	2	88	0	0	13	105	4	0	0	0		0	5
2001 Sawi (25 plots) 4-4,500ft	9	30	78	0	0	0	176	0		0	9							166	0	0	16	46	0	0	0	0		0	တ
2003 Sawi (25 plots)	7	20	4	46	9	191	504	22		20	188							324	7	9	56	176	æ	0	9	0		0	7
2004 M panda (10.5plots) 3-4,000ft	0	0	0	0	0	83	138	10	0	0	0 24						0	167	2	0	0	88	ಜ	0	0	0		0	9
2005 Chisanga (10 plots) 4-5,000ft	0	0	0	0	0	114	445	0	0	0	0 160					0	9	215	0	0	9	175	0	55	0	2		0	∞
2007 Sawi (12 plots)	0	0	0	52	0	88	342	38	0	0	0 288	0	0	0	13	0	0	200	83	4	72	0	0	0	0	0		0	9
			:	-	-		(- 0			- 0		-								- :	- 13	i		(Τ.
Slopes 4-6,000ft	Eleph	Elanc Roan Kudu Reed Bushl Comi G	an K	ugu R	eed B	nsh	om G	rys Red	丽	fal Warth	arth Bush	h Zebra	8	Servi	; Нуає	ğ	.≥	Babo	Porc	Offer	Aard\ №	Mong		Gene Ho	Hone Ve	Verv Blue	e Klipst	st Species	Sies
1998 Chipome (50 plots)	8/	21		17	0	8	92	က		43		0		16	∞	24	∞	7	က	Ξ	9	88	83	7	0	0		0	23
1999 Chipome (25 plots)	83	4	24	2	_	22	430	0	2 7	72	59 115		0	_	20	32		ස	_	4	19	32	6	_	0	0		0	23
2001 Chipome (30 plots)	82	80	40	13	0	17 2	270	20		23	0 27	7 2			10	0		ß	0	0	က	20	29	0	0	0		0	9
2003 Chipome (50 plots)	37	54	93	25	9	88	446	84	0	25	0 206					0	13	8	12	က	2	107	8	4	0	0		0	22
2004 M panda (43.5plots)	က	6	œ	24	0	47	106	2	0	2	0 134	0				2	7	33	8	0	9	40	2	0	0	0		0	1
2005 Chisanga (34 plots)	0	0	_	0	4	137	332	0	0	0	0 163		_	0	0	0	24	237	_	0	6	107	ଷ	~	10	_		4	16
2006 4 sites (14 plots)	4	0	0	0	0	161	154		14	0	0 179					4		214	189	0	18	68	0	0	22	0	_	_	12
2006 4 sites (19 plots)	က	0	0	0	0	142 2	203		7	0	0 168	0				က	0	192	168	0	32	87	0	0	56	7		8	5
2007 Chipome (38 plots)	62	22	∞	45	0	9	511	22	က	-	0 211					က	0	180	78	_	16	_	7	~	0	0		0	72
2008 Runyina Valley (67 plots)	147	137	22	0	159	229	292	0	0	0	0 372	1		_	4	0	_	143	151	_	35	113	9	_	4	0		က	7
2009 Chisanga & Vitinthiza (6 plots	35	25	125	0	42	8	158	0	0	0	0 225	5 42	0	0	0	0		117	75	0	∞	22	88	0	0	0	0	0	0
2010 Runyina (9 plots)	156	78 5	244	0	194	244 5	511	0	0	0	0 344	4			Ξ	0	0	19	133	0	4	Ξ	9						16
			- :	- 1	1		-				- 1	-												:	- :	i			
Plateau 6-7,500ft	=lepr E	Elepr Elanc Roan Kudu Reed Bush Comi G	Jan Kı	udu R	B B	nsh		rys Red	d F Bulla	≊∣	<u>a</u>	eg	8	Se	Î	Jac	≥	Babo	Porci	Offer		Mong H		Gene Ho	Hone Ve	Verv Blue	₹	st Species	Sies
1998 Chipome	4		88	0	ಜ	8	12	0	က			9	7	7		6	7	0	16	9	46	4	5	~	0	0		0	72
1999 Chipome	26	158	54	72	_	102	634	0		75 7	71 199				22	4		127	_	4	32	200	ස	~	0	0		0	23
2001 Chipome (25 plots)	9	6	7	0	တ	_	7	~	-	0	0 0		2			0		0	0	0	27	4	_	0	0	0		0	4
2003 Chipome (50plots)	53	40	0	0	8	හු	73	9	0	0	0 118	0		0		2	4	0	20	_	8	27	೫	0	0	0		0	13
2004 M panda (17 plots)	0	0	27	4	0	150	ი	0	0	0	0 123					0	0	11	9	0	2	27	0	0	2	0		0	9
2005 Chisanga (29 plots)	162	212 2	202	0	8	8	164	0	0		53 174	4 79	`			0		g	145	0	6	117	25	7	တ	2	ιζ)	ıΩ	22
2006 4 sites (34 plots)	12	187 1	168	0	110	187	199	0	0	0	0 157	2 56		က	4	9		9	103	0	15	63	8	9	19	9	4	တ္	23
2006 4 sites (29 plots)	4	219 1	197	0	129	203	174	0	0	0	0 160	99 0				7	2	0	102	0	2	09	9/	7	17	0	ιζ	25	20
2007 Plateau (35 plots)	72	141	219	0	784	8	174	0	0	·	120 60	83	,			19		0	119	0	98	53	7	_	7	0		0	20
2008 Plateau (22 plots)		161	234		132	177	239	0	0	0	7 198	8 25	7	0	2	14	0	엃	202	0	99	8	0	7	8	0		0	8
2009 South plateau (31plots)	202	∞	7	0	42	135	49	0	9	0	0 147					9	0	88	102	0	4	31	9	0	9	0	47	3	8
2010 2 sites Vitinthiza, Dembo	29	326 7	729	0	1103	329 4	432	0	56	0	112 209	9 32	0	0		က	0	72	174	0	20	12	88						4

POACHING REPORT

Lauren Smith

ABSTRACT

Since 1997 Biosearch Expeditions have visited Nyika Plateau with a team from the United Kingdom collaborating with fellow Malawians. As with past years, evidence was collated from the various sites visited: these included sites within Nvika National Park as well as Vwaza Game Reserve. The results show that there was a lack of poaching activity in the areas we visited in comparison to previous expeditions. However, this does not necessarily mean that poaching has not taken place in Nyika National Park, and may be due to location as the typical sites of the Zambian border and the outskirts of the national park were not visited as in previous years.

INTRODUCTION

Poaching is the illegal taking of flora and fauna in contradiction to international and national conservation and wildlife management laws. Violations to the laws are usually punishable by law and such violations are collectively known as poaching. Both Malawi's Nyika National Park and Vwaza Game Reserve has many forms of poaching within it as mentioned in the 2008 Biosearch Report. However with the Nvika National Trust and National Parks working together along with the strengthening of the Education and Extension Programme, anti-poaching techniques are increasingly putting pressure on those who continue to poach. It is necessary to note that poaching is still highly pursued and the collection of poaching Biosearch evidence by and other programmes will aid the work of trying to combat this problem.

The Nvika Vwaza Trusts in Malawi works with Department of National Parks and Wildlife to improve the conservation of wildlife in the Nyika National Park and the Vwaza Marsh Wildlife Reserve. At present the Nyika-Vwaza trust are promoting two main projects to aid anti-poaching behaviour. The Trust sourced



Figure 1 Lauren Smith collecting forensic evidence of animal activity

funding to install a VHF network consisting of a repeater station at the police mast at Chilinda with a base radio in the Park's office. This is to help promote communication between base camp and scouting patrols aided by hand-held VHF radios to be used by scouting patrols to promote back to camp. At present however, the network covers most of Nyika National Park but no cover for Vwaza Marsh. The department can also now communicate with Zambian Wildlife Authority (ZAWA) in the Zambian section of the park. According to the Trust this has helped improve efficiency and morale of the scouting patrols.

The Trust has also agreed to a cash incentive scheme in Nyika National Park and Vwaza Marsh's scouts. The aim is for the scouts to receive cash benefits for successful arrests of poachers and confiscation of firearms, snares and other tools used by poachers. According to the trust the scheme is now being funded and operated by PPF through the law enforcement officer based at Chilinda.

METHODS

Poaching activity was noted in the various locations mentioned below. Every sign of poaching was recorded, photographed and a GPS reading was collated as seen in Table 1. Unfortunately we could not photograph the bee smoking activity due to equipment problems.

Poaching data was searched for in the following locations: Runyina Camp Luselo River, our 2008 & 2009 Camp area Kasiti old school site Vitinthiza area Dembo River Vwaza game reserve walking out from Kasuni Lake Camp

POACHING EVIDENCE: DECEMBER 2010

Table 1 Poaching evidence recorded

Date	Location	Fig	Evidence	Age of Evidence	Map Ref	GPS Ref	Altitude metres
15 th	Runyina Camp	2	Fire to smoke out bees in order for collection of honey	1 month ago approx.	744 139	S 10 ^o 43.298' E 33 ^o 40.437'	1783
16 th	Katisi old school site	3	2 poacher huts separate from one another, but within 100m of each other, both in edge of woodland, looking out.	1 st hut 2-3 months old 2 nd hut 3-5 months old	781 129	S 10 ⁰ 44.542' E 33 ⁰ 42.879'	1767
22 nd	Wood/marsh area below Nganda transmitter station	4/5	Burnt around the base of some trees in woodland indicating a hot unseasonal fire	Some months	900 472	S 10 ⁰ 25.974' E 33 ⁰ 49.353'	2399
26 th	Vwaza game reserve, Kasuni Lake	6/7	Broken fishing net at side of lake	Unknown	710 679	S 11 ^o 8.830' E 33 ^o 39.039'	1078
26 th	Vwaza game reserve, Kasuni Lake	8/9	Fishing net across lake	Unknown	696 675	S 11 ^o 09.141' E 33 ^o 38.267'	1078

Nyika National Park

Bee smoking is common practice with Poachers in Nyika. They will attempt to smoke out the bees from their hive in the trees to make them drowsy and leave the hive. Once this has been achieved the poachers will retrieve the honey and will use it for their own use or sell it on the black market.



Figure 2 Fire found near the Nganda Mast

2 shows a small fire measuring over 30 centimetres in diameter. There are no distinctive markings to suggest this is either a poacher or scout fire. The location of the fire found at the old mast site is popular with poachers and scouts alike as it gives them a good view over a vast area.



Figure 3 An old poacher's shelter near the abandoned school at Katisi.





Figure 4 Figure 5

Tree burning (figures 4 and 5) is a common poaching occurrence. The poachers will burn vegetation usually in Forest Patches to either drive the animals out of the forest away from the fire to be caught at the other end by others members of the poaching team. They also use this technique to burn the vegetation and then will come back when they know that the new shoots will appeal to the animals who will return to the area to eat them.



Figure7 Broken off pieces of net

Vwaza Game Reserve

Figure 6 Large piece of fishing net

The fishing net as shown above was found at Vwaza Game Reserve on the embankment. At the time of visiting Vwaza in the December the rains had yet to fall and therefore draught had caused much of the lake to dry up. The net positioned where it was, is more than likely to have been left there for some time. The net was found in shreds along, what would have been the lakeside and had therefore been snagged on something. The material was a green mesh probably made from a mosquito net. This piece had a length of over three and a half metres.



Fishing Nets

The photograph above shows another piece of the snagged poachers fishing net in close proximity to the other large piece. This one had a length of approximately two metres. There were large holes in the netting suggesting that the net had been discarded there after too much damage to the net had occurred.

The use of fishing nets is detrimental as not only does it vary the fish stock levels in Vwaza area other

water based animals and amphibians can get caught in the nets such as the frogs and toads. When the nets are discarded by the side of the lake other land based animals can get caught in the nets and need aid to escape.



Figure 8 Fishing line attached by twigs at Figure 9 At a distance; fishing line in stream either end found at Vwaza game reserve.

This makeshift fishing net was found in one of the streams running into the main lake at Vwaza. A fine string net had been suspended from one stick and attached to the other at the other end measuring approximately 60 centimetres. This covered the width of the stream bar 15 centimetres. This location was a prime area for catching fish that are trying to seek deeper water to escape predation and the warming of the water from the sun on the shallow water. This, with the accumulation of draught, giving limited routes to the main waterway would have supplied the poachers with a steady number of fish and an easy way of catching them.

Not only does this technique upset the balance of fish in the game reserve it also is nonspecific so other animals would be caught in the net and would be discarded by the poachers probably when they are dead. The nets also pollute the area as they would not be thrown away correctly if the nets were damaged and would just be abandoned, therefore other animals would be affected if they were to get caught in it.

Both these fishing techniques are considered poaching activities as the fish are in the closed season and therefore fishing is illegal during these months. Poachers will also not have a valid permit and the poachers are usually selling the fish for a profit. By doing this it damages the local's fish stock levels that other locals catching fish legally have to rely upon.

EDUCATION AND EXTENSION REPORT

Following the 2008 poaching report which highlighted the importance of balancing conservation of wildlife and activities of the local population, such as licensed farming and harvesting of natural resources. The Department of National Parks and Wildlife (DNPW) publishes an Education and Extension report every 3 months.

The report highlights information on the achievements and failures of the Nyika Education and Extension Unit for the past three months in relation to the annual work plan' which in this case ran from 2010-2011.

Staff training in regards to beekeeping

One of the main areas of staff training has been in beekeeping. Between the 10th and 15th September 2010 training was organised in beekeeping principles for the extension staff. A number of objectives were set out for instance 'being able to explain the relationship between conservation and beekeeping' and 'to be able to demonstrate how to hang hives, manage apiary sites and bee colonies'. To promote further connections within the park, chairmen of several beekeeping clubs were also invited to the training days in order for them to share their indigenous knowledge in beekeeping to the staff being trained. Topics between these groups of people therefore included: basic requirements to start beekeeping, apiary and colony management and harvesting and handling honey to name just a few. At the end of the theory being taught to the staff, participants were given hands-on experience at one of the apiaries at Chilinda.

Mass-awareness meetings

In order to promote the actions of the National Park with local people, three mass-awareness meetings had taken place between July and September 2010 at Mahowe, Chiwezya and Guya. The meetings were jointly run and facilitated by TA Nthalire, NVA secretariat and Total Land Care project team. The aim of the meetings was to explain to the local communities the link between the education and extension project and the department of parks and wildlife. It was stressed that the project is there to provide an alternative livelihood and strategies rather surviving on poaching in Nyika National Park. Small scale livestock rearing, irrigation farming and community serving cooperatives were just a few of the alternative ideas given to the local residents that could be implemented by communities instead of poaching in the National Park. The quarterly report from July to September comments that the communities welcomed the project and promised to conserve Nyika soon as projects should continue coming to them. However it is not highlighted in the report, the number of people that came to these meetings and to what financial situations they find themselves in. Many continue to poach in these areas because for generations before them they were free to do so and even with the animals being within the Nyika National Park it does not prevent many from believing that the animals they are catching are not rightfully theirs to have.

Collaborative management

Also highlighted in the report is the successful trip when Ng'onga Natural resource committee visited Lengwe and Lake Malawi National Parks respectively from 12th to 19th August 2010. The group had the opportunity to visit other natural resource committee at Tomali where Tomali CBO is processing cooking oil from groundnuts with a pressing machine donated by peace corp. Therefore the natural resource committee were engaging with the idea that you can diversify with activities instead of focussing on conservation alone.

Enterprises in the beekeeping industry such as Karonga and Thazima are also sharing experiences between themselves to learn from one another the mistakes as well as the achievements that the other one has made and how this can be implemented into their own development. The report highlights that the two enterprises are moving forward to make beekeeping a viable business by processing good quality honey that is competitive on the

Thazima has also developed further by registering with OVOP whereby it is in a process of forming a cooperative in order to access a loan for a processing machine and therefore cutting the 'middle man' out of the honey making process.

Community meetings

Community meetings are an important way to communicate effectively with a number of people at a small cost. The aim of the meeting for Wanangwe Maize Mill at Thazima was to review the progress and map a way forward on how to progress in sustaining the mill for the betterment of the Thazima community. Those present agreed to elect a new committee and source funds to repair the mill in order for mill operations to convene.

Questionnaire

The education and extension office were involved in administrating a questionnaire which was formulated by Mzuzu University lecturers. The questionnaire aimed to identify the views of the communities bordering Nyika on the impacts of collaborative management, since the concept was initiated a decade ago. Whilst compiling this report, the results have vet to be published but early indicators are showing that there are high expectations from communities as their livelihoods would greatly improve from the introduction of CM but the report highlights that benefits are hard to come by.

Staff matters

Staff on the education and extension programme have attended many meetings over the period of July to September 2010. The report highlights that staff are doing a great job in being able to sensitive the community on the importance of conservation. However there have been disadvantages over some of the staff such as:

Some have overstayed at their station forgetting their roles as extension leaders

Some have been Nduna's of local leadership at village level

Some have grown vast amounts of Tobacco on the side

In conclusion, the report highlights that the guarter has run relatively smoothly and that the annual work plan has been successfully implemented and hope to face the second quarter with hope and enthusiasm.

Conclusions

The recent improvements have continued into 2010, many of the roads have been repaired or resurfaced making movement of scout patrols around the park a lot easier. Bridges that were once wooden and were burnt down or destroyed by poachers have now been re-built with the help of Nyika-Vwaza Trust using steel base structures that are much more resilient to fire and damage by poachers.

The scouts working with the Biosearch team were incredibly knowledgeable. Aliel Movo continues to grow in his knowledge and is a dedicated member to the education and extension programme.

As long as the park and locals continue to work together in balance with the environment, the long term investment of this technique will be of great benefit. It would be of everybody's interests however, to know where the public's sympathies lie including the results from the education and extension questionnaire as highlighted.

SMALL MAMMALS

Nyson Ngwani

INTRODUCTION

Previous studies have identified species of small mammal in the Nyika National Park. notably, Burden and Chitaukali with Biosearch in 1997. The new species found was subsequently named Epomophorus anselli.

METHOD

Trapping for small mammals was carried out at three sites using ten Longworth live traps, baited with peanut butter, placed on a non-pungent leaf well inside the trap. They were positioned in likely spots about five meters apart along a line, with minimal disturbance. The trap position was marked with paper tied on a nearby plant just to help find it again. The traps were checked each morning and evening, though all catches were found in the mornings. Trapping was done over ten nights in three locations, totalling 100 trap nights. Netting for bats was done on one evening at each of the two base camp sites.

Locations

- 1) Along the meadow edge of the Runyina adjacent to base camp one, two in wet areas close to the marsh, (which was well populated with frogs,) one on the steep bank and seven in meadow above the bank. Three nights 14th-16th without any success.
- 2) In the Brachystegia woodland 400m west of base camp along the track. The line of traps started about 3m from the track and was at right angles to the track, down the grassy, wooded slope. Two trap nights, 17th - 18th December, one catch.
- The line of traps was placed along the flood plain meadow edge of the River Dembo about 2ms from the river and including two traps in the low silt bank behind, covered with scrub and with a number of well-used holes evident. Five trap nights 20th - 23rd December 2011.

December	Trap	Location	Longitude	latitude	Altitude (m)	
	Nights					reference
14-16 th	3	Runyina Bridge	10º 43.82'	33° 40.93′	1783	744 139
17-18 th	2	Woodland above	10° 43.935′	33° 40.614'	1821	
20 th - 24 th	5	Dembo Bridge	10º 32.155'	33° 51.297′	2207	935 356

For bats, the nets were kept open and observed in the evenings of December 16th and 23rd.

RESULTS

The catches are listed in Table 1 and shown on the photo pages.

There were no small mammals caught in the meadow alongside the river near Runyina Bridge. The habitat was rich in herbaceous plants and constant water was available with the river and marsh. The marsh itself was rich in amphibians, calling noisily. The lack of small mammals could be due to the extensive and severe late burn that was experienced earlier this year. The nearby woodland area was unburnt and mice were found there.

By contrast, the floodplain meadow adjacent to the River Dembo was rich in small mammals. This area was cut off from the burning by the dirt road, line of shrubs and wetness of the flood plain, which would have provided a refuge for any small mammals.

In future, repeating the work using fifty traps would help establish a clearer picture of the diversity and population richness.



Lophuromys flavopunctatus 1-3 Specimen 2 21st December 5-6 Specimen 9 24th December

Hamster 4 Specimen 6 23rd December







Specimen 3 December 22nd *Mus sp.*



Specimen woodland December nd *Mus sp.*



Bat possibly Epomophorus wahlbergi Netted just after dark on 16th December 2010 at the Runyina Camp on the Nyika. Male caught at the same site a few days later. Both released.

Map reference 744 139

Location: 10º 43.82' 33º 40.93' 1783m altitude

Measurements: Female

Ear tufts 11mm, Right ear 16mm, Tail 8.5mm


Forearm 70mm (range for *E wahlbergi* female is 68-88mm)

Weight 52g (range 54-125g)

Partial tube nose effect and each of the wing joints.

Palate with five ridges right across behind the canines and two

short angular ridges at the front.



	mall mamm								
Small Man	nmals				Mea	surements ir	nmm		
Specimen	Date			Location	Mass(g)	Ear	Hind foot	Tail	Body Length
1	21-Dec	Small Woodmouse		Camp 2					
2	21-Dec	Lophuromys flavopunctatu	ıs	Camp 2					
3	22-Dec	Mus sp.		Camp 2	21	9	14	45	
4	23-Dec	Mus sp.		Camp 2	17	10	14	46	69
5	23-Dec	Mus sp.	F	Camp 2	14	8	14	44	70
6	23-Dec	?	М	Camp 2	80	13	23	0	127
7	24-Dec	Mus sp.		Camp 2	14		14	43	74
8	24-Dec	Lophuromys flavopunctatu	Juv	Camp 2		11	21	48	83
9	24-Dec	Lophuromys flavopunctatu	IS	Camp 2		13	21	0	136
Bats							Forearm		
1	16-Dec	Epomophurus wahlbergii	F	Camp 1	52	16	70	8.5	
2		Epomophurus wahlbergii		Camp 1					
					Altitude m	Latitude	Longitude		
Camp 1		Runyina River Bridge			1783	10º 43.816'	33° 40.932′		
Camp 2		Dembo River Bridge			2207	10° 32.155	33° 51.297'		



Specimen 2 21st December Tailess *Lophuromys flavopunctatus* ?
Sarah Moody

PLANT COLLECTIONS

Steven Mphamba

Table 1 Plant species and Seeds collected for Millenium Seeds Bank (MSB) and for the National Herbarium of Malawi (SM). Photographs on following pages.

NI-		, , <u> </u>			
No.	FAMILY	SPECIES NAME	No.	FAMILY	SPECIES NAME
1	Awaiting ID		40	Zingiberaceae	Costus spectabilis
2	Awaiting ID	Kain baffa aman ti	41	Asphodelaceae	Kniphofia grantii
3	Asphodelaceae	Kniphofia grantii	42	Melastomataceae	Dissotis princeps
4	Fabaceae		43	Orchidaceae	Dia a wakuzuta
5	Awaiting ID		44	Orchidaceae	Disa robusta
6	Awaiting ID		45	Lamiaceae	Plectranthus acaulis
7	Awaiting ID		46	Iridaceae	Gladiolus Spp
8	Orchidaceae		47	Lamiaceae	Plectranthus spp
9	Awaiting ID		48	Awaiting ID	
10	Balsaminaceae	Impatiens spp	49	Balsaminaceae	Impatiens spp
11	Awaiting ID		50	Orchidaceae	• "
12	Orchidaceae		51	Oxalidaceae	Oxalis spp
13	Orchidaceae		52	Lamiaceae	Plectranthus spp
14	Xyridaceae	Xyris spp	53	Awaiting ID	
15	Melastomataceae	Dissotis princeps	54	Orchidaceae	Satyrium spp
16	Orchidaceae		55	Orchidaceae	Satyrium spp
17	Awaiting ID		56	Fern	Fern
18	Awaiting ID		57	Orchidaceae	Disa robusta
19	Awaiting ID		58	Awaiting ID	
20	Orchidaceae		59	Fabaceae	
21	Awaiting ID	Hypoxis spp	60	Balsaminaceae	Impatiens spp
22	Ochinaceae	Ochna katangensis	61	Hyacinthaceae	
23	Awaiting ID		62	Polygalaceae	
24	Awaiting ID		63	Iridaceae	Gladiolus verutinus
25	Orchidaceae		64	Awaiting ID	
26	Fabaceae		65	Awaiting ID	
27	Commelinaceae		66	Awaiting ID	
28	Awaiting ID		67	Fabaceae	
29	Amaryllidaceae	Scadoxus multiflorus	68	Ranunculaceae	Clematis spp
30	Acanthaceae	Thunbergia spp	69	Mimosoideae	Faidherbia albida
31	Proteaceae	Protea angolensis	70	Awaiting ID	
32	Lamiaceae	Plectranthus spp	71	Awaiting ID	
33	Lamiaceae	Becium spp	72	Flacourtiaceae	Oncoba spinosa
34	Clusiaceae	Psorospermum febrifugum	73	Zingiberaceae	Costus spectabilis
35	Awaiting ID		74	Awaiting ID	
36	Hypoxidaceae	Hypoxis goetzei	75	Iridaceae	
37	Awaiting ID		76	Acanthaceae	Thunbergia spp
38	Commelinaceae		77	Caesalpinioideae	Delonix regia
39	Asteraceae	Erythrocephalum zambesianum			
40	Zingiberaceae	Costus spectabilis			


























































































Vwaza







Lilongwe

Mzuzu and Nkhata Bay













ENTOMOLOGY

R.J.Murphy F.R.E.S.

SUMMARY

LIST OF IDENTIFIED INSECTS FOUND IN NYIKA NATIONAL PARK AS AT 12TH FEBRUARY 2010

R.J.Murphy F.R.E.S.

The arrangement of main families is in systematic order but sub families, genera and species are in alphabetical order for ease of reference.

Odonata (Dragonflies)

Zygoptera (Damsel flies)

Agriidae

Phaon iridipennis (Burmeister 1839)

Chlorocyphidae

Chlorocypha consueta (Karsch 1899) Platycypha caligata caligata (Selys 1853)

Chlorolestidae

Chlorolestes conspicua Selys

Coenagriidae

Aciagrion gracile (Sjostedt 1909) Enallagma subfurcatum Selvs 1876 Pseudagrion spernatum spernatum Selys 1881

Lestidae

Lestes pallidus Rambur 1842

Protoneuridae

Chlorocnemis marshalli marshalli Ris 1921 Chlorocnemis montana maccleeryi Pinhey 1961

Anisoptera (Open winged dragonflies)

Aeshnidae

Aeshna ellioti usambarica Forster 1906 Anax imperator mauricianus Rambur 1842 Anax separatus Hagen 1867 Hemianax ephipigger (Burmeister 1839)

Gomphidae

Notogomphus zernyi (St Quentin 1942) Paragomphus cognatus (Rambur 1842)

Libellulidae

Atoconeura biordinata Karsch 1899

Crocothemis sanquinolenta (Burmeister 1839) Orthetrum caffrum caffrum (Burmeister 183 Orthetrum julia Kirby 1900 Orthetrum julia falsum Longfield 1955 Palpopleura jacunda Rambur [1842] Palpoleura lucia (Drury 1773) Pantala flavescens Fabricius 1798 Porpax risi Pinhey 1958 Tramea basilaris Palisot de Beauvios 1817 Trimethis annulata (Beauvois 1805) Trimethis arteriorosa (Burmeister 1839) Trimethis furva Karsh 1899 Trimethis werneri Ris 1912

Blattodea (Cockroaches) Derocalymna versicolor Burmeister Pseudopeltis neavei Princes 1963

Isoptera (Termites)

Separate report by Dr Sarah Donovan

Mantodea (Praying Mantises)

Mantidae

Metentella mervensis Si Rhomboderella scutata (Bolivar 1889) Tarachodes sanctus (Saussure 1871)

Dermaptera (Earwigs)

All specimens awaiting determination

Orthoptera (Grasshoppers)

Encifera (Crickets)

Tettigoniidae

Clonia Wahlbergi Stal Conocephalus maculatus (Le Guillou) Enyaliopsis petersi Schaum

Envaliopsis viphya Glenn Phaneroptera sparsa Stal Ruspolia vicinus Walker Tylopsis bilineolata (Serville) Tylopsis continua (Walker) Zabalius orientalis Karsch

Caelifera (Grasshoppers)

Acrididae

Abisares viridipennis (Burmeister 1838) Acanthacris ruficornis (Fabricus 1787) Acorypha laticosta (Karsch 1896) Acrida acuminata Stal 1873 Acrophymus sgamipennis (Brancsik 1897) Acrotylus patruellis (Herrich-Schaffer) Anthermus ebneri Ramme 1929 Anthermus granosus (Stal 1828) Brophyma tectifera (Karsch 1897) Cannula greacilis (Burmeister 1838) Cardeniopsis chloronotus (Bolivar 1912) Catantops axillaries (Thunberg 1815) Cantantops Melanostictus (Schaum 1853) Cannula gracilis (Burmeister 1838) Coryphosima stenoptera (Schaum 1853) Cyrtacanthacris septemfasciata (Serville 1838) Faureia milanjica (Karsch 1896) Gastrimargus acutangulus (Stal 1873) Gastromargus africanus (Saussure 1888) Gymnobothrus linea-alba | Bolivar 1889 Heteropternis couloniana (Saussure 1884) Leptacris monteiroi monteiroi (I.Bolivar 1890) Machaeeridia bilineata Stall 1873 Morphacris fasciata (Thunberg 1815) Ornithacris cyanea (Stoll 1813) Orthochtha dasycnemis (Gerstaecker 1869) Poecilocerastis tricolor (I.Bolivar 1912) Pseudoarcyptera cephalica (I.Bolivar 1914) Rhytidacris tectifera (Karsch 1896) Scintharista notobilis (Walker 1870) Tmetonota abrupta (Walker 1870) Tylotropidus gracilipes Brancsik 1895

I entulidae

Usambillia olivacea Sjostedt 1909

Pamphagidae

Lobosceliana gilgilensis I Bolivar 1915

Pyrgomorphidae

Maura bolivari Kirby 1902 Phymateus viridipes Stal 1873 Phyteumas purpurascens (Karsch 1869)

Phasmatodea (Stick insects)

All specimens awaiting determination

HEMIPTERA

Heteroptera (Stink bugs / Assassin bugs)

Belastomatidae

Lethocerus niloticus Stal

Coreidae

Anoplocnemis curvipes Fabricius Anoplocnemis dallasiana L&S Anoplocnemis montandorii Distant Mirperus tongorma Petascelis remipes Signoret

Lvgaeidae

Lygaeus Iemniscatus Stal Spilostethus rivularis Germar

Pentatomidae

Agonoscelis pubescens Thunberg Antestiopsis cincticollis Schaum Atelocera attenuata Distant Atelocera foveata Dallas Dalsira atricostata Distant Dismeaistus roveri Jeanneli Dysdercus fasciata Signoret Encosternum delegorguei Scopoli Natalicola delegorquei Spin Nazara viridula Fabricius

Reduviidae

Coranopsis vittata Horvath Ectomocoris cruciger Fabricius Etrichodia crux (Thunberg) Rhinocoris albopunctatus Stal Rhinocoris erythrocnemis Germar Rhinocoris neavei Bergoth 1912 Vitumnus scenicus Stal

Rhopalidae

Serinetha amicta Germar

Scutelleridae

Callidea draii Germar Deroplax silphoides Thunberg

Homoptera (Plant bugs)

Cicadidae

Ioba leopardina Distant Koma bombifrons Karsch Monomatapa insignis Distant Orapa nyassana Ugada nutti Distant

Circopidae

Ptyelus flavescens Fabricius Ptyelus grossus Fabricius Locris jugalis Jacobi Locris incarnata Walker

Coccidae

Gascardia brevicauda (Hall) Saissetia oleae (Bernard)

Eubrybrachidae

Mesonitvs fuelleborni Paropioxys bellus Distant

Fulgoridae

Benamatapa marshalli Distant Zanna clavaticeps (Karsch 1890 Zanna pustulosa Gerstaecker Zanna Tenebrosa Fabricius

Neuroptera (Ant Lions)

Acalaphidae

Tmesibasis lacerata (Hagen)

Mantispidae

Mantispa tenella Erichson

Mvrmeliontidae

Banyutus idoneus (Banks 1911) Banyutus lethalis (Walker 1853) Centroclisis brachygaster (Rambur 1842) Distoleon posterior (Navas 1913) Myrmeleon *lethifer* Walker 1853 Palpares normalis Navas 1911 Palpares obsoletus Gerstaecker 1888 Palpares sparsus (McLachlan 1867)

Psychopsidae

Silveria marshalli McLachlan

Coleoptera (Beetles)

Adephaga (Predatory Beetles)

Carabidae

Callistomimus rufiventris Brett Cypholoba graphipteroides Guerin Cypholoba tenuicollis Horni Eccoptoptera cupricollis Chandois Galeritiola inversa Basileusky Psecadius obertheuri Gestro Scarites senegalensis Dejean Sterestoma stuhlmanni Kolbe

Cicindelidae (Tiger Beetles)

Cylindera marshallisculpta (W Horn 1913) Dromica gracillis W Horn 1909 Elliptica laticornis disperseflavescens (Horn Foveodromica laterodeclevis (W.Horn 1929 Foveodromica nicolae Monfort & Weisner Lophyra saraliensis saraliensis (Guerin-Meneville 1849) Prothymidia angusticollis angusticollis (Boheman 1848) Pseudodromica marshalli Peringuey 1894 Rhopaloteres grandis interruptoabbreviatus (W Horn 1921) Trichodela diversilabris Cassola 1995

Dytiscidae (Water Beetles)

Hydaticus flavolineatus Boheman

Polyphaga (Leaf eating & other Beetles)

Anthribidae (Fungus Beetles)

Xylinada meculipes Fahroeus

Buprestidae (Jewel Beetles)

Acmeodera subprasina Mars Alissoderus nodicollis Hoplistura disjuncta Fabricius Meliboeus carinatus Psiloptera albomarginata Herbst Psiloptera coleopteroides Sol Psiloptera iridiventris Kerremans Spenoptera longiusula Sterapsis amplipennis Fahraeus Sternocera orissa variabilis Kerremans 1886

Cantharidae

Lycus murrayi Bourgoin

Cerambycidae (Longhorn Beetles)

Cerambycinae

Calanthemis cf conradti Kolbe Coptoeme krantzi (Distant 1898) Chromolizus leucorhaphis (Gerstaecker 1855) Noserius aenescens (Aurivillius 1908) Oligosmerus limbalis Harold Paroeme montana Aurivillius Phyllocnema mirifica (Pascoe) Purpuricenus laetus Thomson 1864 Stromatium barbatum Fabricius Xystrocera skeletoides Breuning 1957

Lamiinae

Ceroplesis hauser conjuncta Hintz Ceroplesis thunbergi Fahraeus Chariesthes apicalis Peringuey Deroplia simplex (Fairmaire) Dirphya leucostigma (Harold) Eunidia piperita Gahan Eurysops insignis Aurivillius 1910 Hecyra obscurator Fabricius Hecyra tenebrionides Fahraeus Idactus strandi Breuning Laziopezus nigromaculatus (Quedenfeldt) Mimophrisma livingstonei Sudre & Teocchi 2001 Monoxenus bicarinatus Aurivillius Phantasis avernica Thomson Prosopocera luteomarmorata Breuning Prosopocera marshalli Aurivillius Prosopocera schultzei Hintz Stenidia simplex Fahraeus Tragocephala ducalis White Tragocephala frenata Gerstaecker Tragovcephala pretiosa Hintz

Tragocephala variegata Bertoloni 1849 Zoographus lineatus (Quedenfeldt 1882)

Prioninae

Aulocopus natalensis White 1853 Bracheocentrus duvivieri Lameere 1903 Erioderus pallens Macrotoma natala Thomson 1860

Chrysomelidae (Leaf beetles)

Asbecesta duviviari Jacobi Bradlema neavei Heinze Cassida suspiciosa Weise Chrysomela saegeri Burgeon 1941 Corynodes dejeani Bertoloni Gastrida abdominalis Chap Hypercantha deverani Weise Idacantha conifera Fairmaire Phaedoria areata Fabricius

Cleridae (Checkered Beetles)

Dieroplesis 4 maculatus

Coccinelidae (Ladybirds)

Cheilomenes aurora (Gerstaecker 1781) Cheilomenes lunata (Fabricius 1775) Chnootriba similis (Thunberg 1781) Declivitata olivieri (Gerstacker 1862) Epilachna ardiosiaca (Sicard 1912) Epilachna dregei Mulsant 1850 Henospilachna bifasciata (Fabricius 1781) Henospilachna quadrioculata (Kolbe 1897) Lioadalia intermedia Crotch 1874

Curculionidae (Weevil Beetles)

Lixus areicatus

Elateridae (Click Beetles)

Anisomerus lamellicornis Fairmaire Calais antinorii Candeze Calais lecordieri Girard Propsephus apiculatus Boheman Propsephus nigrifrons Calais Basilewsky Propsephus cf castaneus Fleutiaux

Erotylidae Fungus Beetles)

Plagiopisthen laevistriatus Arrow

Histeridae

Hister jeanelli Desbordes Hister mechowi Schmidt Kissister congoensis Burgeon Tribalus floridus Vienna

Staphylinidae

Staphylinus subaenus Roth

Hispidae

Dactylispa pallipes (Kratz)

Hydrophilidae

Sphaeridium scarabaeoides Linnaeus

Lucanidae

Nigidius laticornis Boileau 1911

Meloidae



Coryna katonensis Pic Coryna maivashana Pic Coryna mylabroides Lap Decatoma sobrina Peringuey Mylabris amplectens Gerstaecker Mylabris dicincta Berbl Mylabris holocericea Klug Mylabris occidentalis Harold Mvlabris tripartita Gerstaecker Mylabris tristigma Gerstaecker Synhoria cephalotes Ol

Melvridae

Apalochrus malachioides Fairmaire Ebaeus confluens Melyris atricornis Champ Melyris nigripes Hav

Passalidae

Didimus aloysiisabaudiae (Pangella 1906)

Scarabaeidae

Aphodiinae Aphodius bucolicus Bordat Aphodius ciprianii Balthasar Aphodius critchlowi Bordat Aphodius gorillae Bordat Aphodius humilis Roth Aphodius kanemicus Endrodi Aphodius kaszabi Endrodi Aphodius koracsi Aphodius lacunosus Schmidt Aphodius leoninus Schmidt Aphodius malawiensis Bordat Aphodius noehaematiticus Landin Aphodius Nyika Bordat Aphodius pauliani Endrodi Aphodius pseudourostigma Balthasar Aphodius punctiger Endrodi Aphodius rothschildi Schmidt Aphodius schoutedeni Boucomont Aphodius strangularis Bordat Aphodius teter s.l. Roth Lorditomaeus horni (Balthasar) Notocaulus machatshkei Endrodi Notocaulus schoutedeni Boucomont

Cetoniinae

Amauodes passerini nigricans Fairmaire 1897 Ceratorrhina preissi Moser 1912 Chondrorrhina picturata Harold 1878 Coelorrhina loricata loricata Janson 1877 Cosmiophaenia rubescens Brancsik 1914 Daedycorrhina bidenticornis Allard 1985 Diplognatha gagates Forster 1771 Eudicella euthalia oweni Allard 1985 Gnathocera cruda pilicollis Kolbe 1901 Gnathocera trivittata costata Ancev 1833 Heteropseudinca moseri Hauser 1904 Heteropseudinca wentzle heckmannae Kolbe

Leucocellis adspersa (Fabricius 1801) Leucocellis cupricollis Kratz 1880 Leucocellis diversiventris Moser 1913 Leucocelis rufiventris Moser 1913 Melenesthes jocquei Allard 1968 Pachnoda upangwana Moser 1918 Pachnodoides murphyi Alexis & Delport 200 Plaesiorrhinella undulata Bates 1881 Poecilophila maculatissima Boheman 1860 Stethodesma strachani servillei White 1856 Stephanorrhina princeps Oberthur 1880 Tmesorrhina runsorica rubripes Allard 1991

Coprinae

Caccobius inconspicuous Fahraeus 1857 Caccobius ocellipennis D'Orbigny 1913 Catharsius mossambicanus Ferreira 1960 Catharsius satyrus Kolbe 1893 Copris amyntor Klug 1855 Copris dudlevi Cambefort Copris insidiosus Peringuey 1900 Copris integer Reiche 1847 Copris mesacanthus Harold 1878 Diastellopalpus fuelleborni (Kolbe 1900) Diestellopalpus thomsoni (Bates 1888) Heliocopris hamifer Harold 1878 Heliocopris hermes Gillet Onitis sulcipennis Felsche 1907 Onitis vanderkelleni Lansberge 1886 Onthophagus abruptus D'Orbigny 1913 Onthophagus albipodex D'Orbigny 1902 Onthophagus biconifor D'Orbigny 1905 Onthophagus cinctipennis Quedenfeldt 1884 Onthophagus clitellarius D'Orbigny 1908 Onthophagus cribripennis D'Orbigny 1902 Onthophagus crucenotatus D'Orbigny 1905 Onthophagus dinoderus D'Orbigny 1913 Onthophagus foraminosus D'Orbigny 1902 Onthophagus gradivus Balthasar 1966 Onthophagus granosus D'Orbigny 1913 Onthophagus insignis Peringuey 1896 Onthophagus laminidorsis D'Orbigny 1902 Onthophagus naevius D'Orbigny 1913 Onthophagus parumnotatus Fahraeus 1857

Onthophagus perniger Boucomont 1930 Onthophagus picatus d'Orbigny 1902 Onthophagus quadrimaculatus Raffray 1877 Onthophagus simulator D'Orbigny 1905 Onthophagus subhumeralis D'Orbigny 1902 Proagoderus biarmatus D'Orbigny 1908 Proagoderus brucei (Reiche 1847 Proagoderus chrysopes (Bates 1888) Proagoderus Dudley Cambefort 1980

Dynastinae

Cyphonistes vallatus (Wiedeman 1823) Pycnoschema corpulenta Peringuey Pycnoschema scrofa Harold 1880 Temnorrhynchus coronatus (Fabricius 1781)

Popillia bipunctata (Fabricius) Popillia browni Kolbe

Scarabaeinae

Anachalcos procerus Gerstaecker 1874 . Garreta azureus Janssens Garreta malleolus (Kolbe 1895)

Tenebrionidae

Asthenochirus plicatulus Fairmaire Catamerus rugosus Gahan Catamerus sulcatus Fabricius Distretus variabilis Gib Eupezus oppositus Hess Lagria villosa Fabricius

Trogidae

Trox caffer liliana Scholtz Trox nyansanus Haaf

Diptera (Flies)

Asilidae

Lamyra gulo Loew 1851 Laxenecera albicincta (Loew 1852)

Bombyliidae

Bombylius haemorrhoidalis Bezzi 1921 Exoprosopa magnipennis Bezzi 1924 Lithorhinia basalis Ricardo 1901

Eristalinae

Senapsis dibapha Walker 1849

Platystomatidae

Bromophila caffra Macgart 1846

Syrphidae

Senapsis dibapha Walker 1849

Tachnidae

Dejeania bombylans Fabricius 1798

Mecoptera (Hanging flies)

Bittacus livingstoni Londt 1981 Bittacus montanus Weeler Bittacus tuxeni Byers

Trichoptera (Caddis Flies)

All species awaiting determination

Lepidoptera (Moths & Butterflies)



Heterocera (Moths)

Arctiidae

Amerilia bubo (Walker 1855) Anaphaosia cyanogramma Hampson 1903 Argina Amanda (Boisduval 1847) Cyana pretoriae (Distant 1897) Diacrisia lutescens (Walker 1855) Diacrisia testacea (Walker 1855) Eyralpenus scioana (Oberthur 1880) Galatra doriae (Oberthur 1879) Macrosia chalybeata Hampson 1901 Nyctemera leuconoe leuconoe Hopffer 1858 Seriarctia metaxanthia Hampson 1909 Spilosoma lutescens Walker 1855 Spilosoma sulphurea Bartel 1903 Teracotona metaxantha (Hampson 1909) Tumicla sagenaria (Wallengren 1860)

Cossidae

Azygophleps aburae Plotz Azygophleps coffea Aurivillius Eulophonotus myrmelion Felder 1874 Macrocossus toluminus (Druce 1887)

Ctenuchidae

Syntomis cereera Linnaeus **Epilemidae** Leucoplema triumbrata (Warren 1902)

Eupterotidae

Jana plagiatus Bger

Geometridae

Ennominae Aphilopota interpellans (Butler 1875) Argyrophora confluens Kruger 1999 Argyrophora trofonia (Cramer [1779]) Argyrophora variabilis Kruger1999 Ascotis reciprocaria (Walker 1860) Chiasmia assimilis (warren 1899) Chiasmia brongusaria brongusaria (Walker 1860) Chiasmia johnstoni (Butler 1894) Chiasmia paucimacula Kruger 2001 Chiasmia procidata semispurcata (Walker [1863]) Chiasmia rectistriaria (Herrich-Schaffer 1854) Chiasmia rhabdophora (Holland 1892) Chiasmia semicolor (Warren 1899) Chiasmia simplicilinea simplicilinea (Warren Chiasmia streniata streniata (Guenee [1858]) Chiasmia trizonaria (Hampson 1909) Cleora betularia (Warren 1897) Coenina dentataria Swinhoe 1904 Colocleora divisaria divisaria (Walker 1860) Colocleora faceta (Prout LB 1934) Coleocleora leucostephana Prout Cophophlebia olivata Warren 1894 Drepanogynis glaucichorda Prout LB 1916 Epigynopteryx anopthalma Epigynopteryx flavedinaria Guenee Epigynopteryx maeviaria maeviaria (Guenee Epigynopteryx termininota Prout 1934 Erastria madecassaria (Warren 1897) lodes flexilinea Warren 1898 Isturgia deeraria (Walker 1861) Isturgia exospilata (Walker 1861) Menophra aborta aborta (Warren 1898) Micrologia lutetincta Prout LB 1916 Micrologia murphyi Kruger 2002 Nopia flexilinea Warren Oedicentra albipennis Warren 1902 Odontopera integraria Guenee Odontoptera ochroneura dicyrta Prout 1938 Omizodes ocellata Warren 1894 Orbamia subaurata Warren 1899 Oreometra vittata Aurivillius 1910 Pareclipsis anopthalma Prout LB 1916 Plateoplia acrabelia (Wallengren 1875) Psilocera pulverosa (Warren 1894) Psilocera semirufa Warren 1901 Pycnostega obscura Warren 1905 Rhodophthitus thespinus Prout LB 1931 Semiothisa subcurvaria Mabille 1897 Sphingomima variosa Prout LB 1915 Xanthis tarsispina Warren Xanthisthisa fulva Warren 1902 Xenimpia maculosata (Warren 1897) Xylopteryx arcuata (Walker 1862) Xylopteryx aucilla Prout LB 1926 Xylopterix interposita Warren

Xylopteryx gibbosa Herbulot 1973 Zamaranda arguta Fletcher 1974

Zamerada crysopa Fletcher 1975 Zamarada densisparsa Prout LB 1922 Zamerada dentigera Warren 1909 Zamerada dorsiplaga Prout LB 1922 Zamerada euerces Prout LB 1928 Zamerada fessa Prout LB 1912 Zamerada glareosa Bastelberger 1909 Zamerada metroscaphes Prout LB 1912 Zamarada polyctemon Prout 1932 Zamarada psammites Fletcher DS 1958 Zamerada purimargo Prout LB 1912 Zamerada rubrifascia Pinhey 1962 Zamerada rufilineria Swinhoe 1904 Zamerada scintillans Bastelberger 1909 Zeuctoboarmia hyrax (Townsend 1952) Zeuctoboarmia octopunctata (Warren 1897) Zeuctoboarmia werneri Rebel 1917

Geometrinae

Celedomphax anaplaga (Warren 1905) Chlorosterrha semialba Swinhoe Hetororachis prouti Bethune-Baker 1913 Heterorachis simplicissima (Prout LB 1912) Lophorrhachia rubricorpus (Warren 1898) Mixocera xanthostephana Prout LB 1912 Omphacodes punctilineata (Warren 1897) Paragathia albimarginata Warren 1902 Pingassa abyssinaria (Guenee [1858]) Pingassa murphyi Herbulot 1994 Prasinocyma nereis Townsend Rhodophthitus roseovittatus Butler Victoria mirabilis Warren 1911

Asthenotricha dentatissima Warren 1899

Larentiinae

Eupithecia gradatilinea Prout LB 1916 Eupithecia infectaria (Guenee [1858]) Gonanticlea meridionata meridionata (Walker Larentia cf bitrita (Felder & Rogenhoffer 1875) Larentia sublesta Prout Mimoclista annulifera Warren Mimoclysta pudicata (Walker 1862) Piercia bryophilaria (Warren 1903) Piercia ciliata Janse 1933 Piercia impunctata Janse Piercia pracinaria (Warren 1901) Pseudolarentia megalaria (Guenee 1858) Scotopteryx nictictaria (Herrich-Schaffer 1855) Xanthorhoe exorista Prout LB 1922

Sterrhinae

Chlorerythra rubiplaga Warren 1895 Problepsis aegretta Felder & Rogenhoffer 1875 Problepsis catonaria (Guenee [1858]) Scopula latitans Prout LB 1920

Scopula opicata (Fabricius 1798) Somatina sedata Prout LB 1922

Oenochrominae Carteletis libyssa ethelinda K

Hepialidae

Antihepialus keniae Holland Gorgopsis abbotti Holland Gorgopsis caffra Walker 1856

Lasiocampidae

Bombycopsis indecora Walker 1865 Diapalpus congreganus Strand 1913 Dipluriella songeana Strand 1913 Epicnapteroides lobata Strand 1913 Eucraera gemmata (Distant 1897) Eutricha fulgurata (Aurivillius 1915) Eutricha seriofasciata Aurivillius 1921 Gonometa griseocincta Hampson 1910 Lebeda mustelinia Distant 1899 Lechriolepis basirufa Strand Mimopacha bryki Aurivillius Nadiasa cuneata (Distant 1897) Odontocheilopteryx myxa Wallengren 1860 Odontocheilopteryx pattersoni Tams 1926 Opisthodonta cymographa (Hampson 1910) Pachymetana sanquicincta (Aurivillius 1901) Philotherma rufescens Whichgraff 1921 Pseudolyra lineadentata (Bethune-Baker 1911) Shausinna affinis Aurivillius 1910 Stenophatana marshalli Aurivillius 1909 Streblote craterum Streblote fusca (Aurivillius 1905) Streblote pachyla Tams Streblote vesta Druce 1888 Trabala charon Druce 1910

Limacodidae

Chrysopolominae Chrysopoloma isabellina Aurivillius 1895

Ectropinae

Ectropa ancilis Wallengren 1863

Limacodinae

Afraltha chionostola (Hampson 1910) Afrobirthama reducta Herring M. 1928 Coenobasis amoena (Felder 1874) Crothema gloriosa Hering Crothema mormopis Meyrick Cosuma polana Druce Ctenolita melanosticta (Bethune-Baker 1909) Ctenolita anacoapa Karsch Delorchis viridiplaga Karsch Latoia furfurca Hering Lembopteris neglecta Hering Omocena dollmani Westwood Pantoctenia gemmans Felder 1874 Panoctenia prasina (Butler 1896) Parasa karschi Dyar Parasa lanceolata Hering Parasa latisriga Walker Parasa Tamara Hering Parasa vivida (Walker 1865) Rhypteira hyperocha Tams Stroter dukei Janse 1964 Susicina pyrocausta Hampson 1910

Lymantriidae

Agyrostagma niobe Weymer Aroa discalis Walker 1855 Cimola opalina Walker 1855 Cropera stilpnarona Herring 1926 Euproctis crocosticta Hampson 1905 Eudasychira goodi Holland Hyaloperina erythroma Coll Laelia basalis (Walker 1855) Laelia bifascia Hampson 1905 Laelia cuvivirgata (Karsch 1895) Laelia fracta Shaus & Clements 1893 Leucoperina impuncta Butler Narona varipes (Walker 1865) Psalis pennatula (Fabricius 1793) Pteredoa monosticta (Butler 1898) Rhypopteryx rhodalipha (Felder 1874) Rhypopteryx rubripunctata Weymer 1892 Schalidomitra ambages Strand 1911 Stilpnaroma venosa Hering

Metarbelidae

Teragra guttifera Hampson 1910 Salengena narses Fawcett 1916

NOCTUIDAE

Transferred Arctiids Asota speciosa (Drury 1773)

Acontiinae

Amyna punctum (Fabricius 1794) Eublemma baccalix (Swinhoe 1886) Ozarba heliastis (Hampson 1902) Ozarba megaplaga Hampson

Agaristinae

Agoma trimeni (Felder 1874) Brephos nigrobasalis (Bartel 1903) Brephos nyassana Bartel 1903 Chaetostephana rendalli Rothschild Crameria amabilis (Drury 1773) Ovios capensis (Herich-Schaffer [1854]) Pseudopais nigrobasalis Bartel 1903 Tuerta rema Druce

Amphypyrinae

Busseola fusca (Fuller 1901) Callopistra maillardi (Guenee 1862) Callopistra yerburii Butler 1884 Conservula alambica Gaede 1915 Conservula minor Holland 1896 Mazuca roseistriga Fletcher Phalerodes cauta (Hampson 1902) Spodoptera littoralis (de Boisduval 1833) Tumidifrontia casteneotincta Hampson 1902

Catocalinae

Achaea finita (Guenee 1852) Anomis flava (Fabricius 1775) Anomis sobulifera Guenee 1852 Anticarsia irrorata (Fabricius 1781) Audea fatilega (Felder & Rogenhoffer 1874) Cyligramma latona (Cramer 1775 Davea humeralis (Hampson 1902)) Dysgonia angularis de Boisduval 1833

Dysgonia derogans (Walker 1858) Ericeia inangulata (Guenee 1852) Gracilodes caffra Guenee 1852 Halochroa eudela Fletcher DS 1963 Heliophisma maculilinea Hypersypnoides congoensis Berio 1854 Hypocala deflorata (Fabricius 1794) Hypropra capensis (Herrich-Schaffer 1850) Leoniloma convergens Hampson1926 Maxera marchalii (de Boisduval 1833) Mocis undata (Fabricius 1775) Ophiusa tirhaca (Cramer 1780) Oraesia emarginata Fabricius 1794) Orthreis divitiosa Walker 1869 Orthreis fullonia (Clerck 1764) Orthreis materna (Linnaeus 1767) Pandesma robusta (Walker [1858]) Rhandiphora cinctigutta (Walker 1862) Remiga repanda (Fabricius 1794) Serrodes partita (Fabricius 1775) Sphingomorpha chlorea (Cramer 1777) Trigonodes hyppasia (Cramer 1779) Ulothrichopus hardyi Clifton

Eutellinae

Caligatus angasii Wing [1850] Eutelia bowkeri (Felder & Rogenhoffer 1874)

Hadeninae

Brithysana speyeri (Felder & Rogenhoffer 1874) Diaphone eumela (Stoll 1781) Diaphone lampra Karsch 1894) Leucania prominenus Walker 1856 Leucania tacuna (Felder 1874) Leucania uncinata (gaede 1916) Rougeotia praetexta Townsend Vietteania torrentium (Guenee 1852)

Heliothinae

Helicoverpa armigera (Hubner [1809]) Heliothis xanthiata Walker 1865

Hypeninae

Dichromia mesomeleana (Hampson 1902) Hypena laetalis Walker [1859] Hypena senialis Guenee 1854 Hypena srtigata (Fabricius 1798) Rhynchina tinctalis (Zeller 1852)

Noctuinae

Agrotis segatum (Dennis & Schiffermuller 1775) Agrotis contiguens (Warren 1914) Amazonides ruficeps (Hampson 1903) Mentaxya atritegulata (Hampson 1902) Mentaxya ignicollis (Walker 1857)

Plusiinae

Chrysodexis acuta (Walker 1858) Plusia fracta Walker 1858 Plusia limbiralea Guenee Plusia sestertia (Felder & Rogenhoffer 1874) Syngrapha circumflexa (Linnaeus 1767) Tricoplusia orichalcea (Fabricius 1775)

Sarrothripinae

Blenina albifascia Pinhey 1968 Blenina squamifera (Wallengren 1860)

Notodontidae

Achaera ochribasis (Hampson 1910) Antheua crocoeipunctata Hampson 1910 Antheua simplex Walker 1855 Cerurina marshalli (Hampson 1910) Chlorocalliope calliope (Hampson 1910) Clostera violacearia (Janse 1920) Desmeocaria congoana Auivillius 1900 Disracha persimilis (Hampson 1910) Hampsonita esmeralda (Hampson 1910) Heraia thalassina (Hampson 1910) Odontoperas voeltzkowi Aurivillius Polienus albescens Gaede Scalmicauda bicolorata Gaede Scalmicauda tessmanni Strand 1911 Tronotus bettoni Butler 1898

Pterophoridae

Pterophorus candidalis (Walker 1864)

Pvraloidea

Crambidae

Musotiminae Panoctima angustalis Hampson

Noordinae

Viettessa margaritalis (Hampson 1910)

Nymphulinae

Argyractis sambesica (Strand 1909)

Pyraustinae

Calamochrous flavimarginalis Hampson 1913 Loxostege plumbialis (Zeller 1852) Loxostege venustalis Cramer 1782 Pyrausta incoloralis (Guenee 1854) Uresiphita polygonalis (Dennis & Schiffermuller 1775)

Spilomelinae

Aetholessa floridalis (Zeller 1852)

Bocchoris inspersalis (Zeller 1852)

Dichocrocis polystidzalis Hampson 1918

Epipagis cancellalis (Zeller 1852)

Eurrhyparodes tricoloralis (Zeller 1852)

Filodes costivitralis Guenee 1862 Ischnurges lancinalis (Guenee 1854)

Maruca vitrata (Fabricius 1787)

Marwitzia centiguttalis Gaede

Nausinoe argyrosticta (Hampson 1910)

Nausinoe geometralis (Guenee 1854)

Pagyda salvalis Walker 1859

Pagyda traducalis (Zeller 1852)

Palpita unionalis (Hubner 1796)

P1lochrosis dichocrosialis Hampson 1912

Spoladea recurvalis (Fabricius 1775)

Syllepte ovalis (Walker 1859)

Syllepte purpurascens Hampson 1899

Syllepte sinuata Fabricus

Synclera traducalis (Zeller 1852) Syngamia convulsa Meyrick Syngamia fervidalis Zeller 1852

Pvralidae

Phycitinae Cadra cautella (Walker 1863) Dysphilia viridella Ragonot 1888

Pyralinae Aglossa rhodalis Hampson 1906

Saturniidae

Athletes gigas Sonthonnax 1904 Athletes semialba Sonthonnax 1904 Aurivillius seydelli Rougeot 1962 Bunaea alcinoe (Stoll 1780) Cirina forda (Bouvier 1927) Decachorda fulvia (Druce 1886) Decachorda rosea Aurivillius 1898 Epiphora kipengerensis Darge Gonimbrasia flammeola Darge Gonimbrasia macrops (Rebel 1917) Gonimbrasia macrothyris (Rothschild 1906) Gonimbrasia murphyi Darge 1992 Gonimbrasia rectalineata (Sonthonnax 1899) Gonimbrasia staudingeri (Aurivillius 1893) Gonimbrasia wahlbergi (Boisduval 1847) Gynanisa albescens Sonthonnax 1904 Holocerina smilax (Westwood 1849) Imbrasia ertli Rebel 1904 Lobobunaea phaedusa falcatissima Rougeot 1962 Ludia delegorquei (Boisduval 1847) Ludia orinoptena Karsch 1892 Micragonei nyasae Rougeot 1962 Orthogonioptilum adiegatum dollmanni Jordan Pseudaphelia ansorgei (Rothschild 1898) Pseudimbrasia deyrollei (Thomson 1858) Pseudobunnaea callista Jordan 1910 Pseudobunnaea fumida Darge Pseudobunnaea irius Fabricius 1793 Pseudobunnaea tyrrhena maculata Bouvier Tagoropsis hannintoni Butler 1893

Sphingidae

Acherontia atropus (Linnaeus 1758) Agrius convolvuli (Linnaeus 1758) Andriasa contraria contraria Walker 1856 Andriasa mitcheli Hayes 1973 Basiothia charis (de Boisduval [1875]) Basiothia medea (Fabricius 1781) Basiothia schenki Moschler 1872 Cephanodes hylas virescens (Wallengren 1858) Chaerocina dohertyi meridionalis Carcasson 1968

Tagoropsis ikondae nyikensis Bouyer 2002

Ubaena dolabella (Druce 1886)

Coelonia fulvinotata (Butler 1875) Daphnis nerii Linnaeus 1758

Dovania poecila Rothschild & Jordan 1916

Euchloron megaera Linnaeus 1758

Falcatula falcatus Rothschild & Jordan 1903

Hippotion celerio (Linnaeus 1758) Hippotion eson (Cramer 1779)

Hippotion osiris (Dalman 1823)

Leptoclanis pulchra Rothschild & Jordan 1903

Leucophlebia afra Karsch 1891

Leucostrophus alterhirundo D'Abrera 1987

Lophostethus dumolinii dumolinii (Angas 1849)

Macroglossum trochilus (Hubner 1823)

Macropoliana ferax (Rothschild & Jordan 1916)

Neopolyptychus compar Rothschild & Jordan 1903

Nephele accentifera Beauvois 1805

Nephele comma Hopffer 1857

Nephele lannini Jordan 1926

Nephele peneus (Cramer 1776)

Nephele vau (Walker 1856)

Polyptychopsis marshalli (Rothschild & Jordan 1903)

Polyptychus baxteri Rothschild & Jordan 1907 Polyptychus coryndoni Rothschild & Jordan

Praedora plagiata Rothschild & Jordan 1903

Pseudoclanis kenyae Clark 1928

Rhodafra marshalli Rothschild & Jordan 1903 Sphingonaepiopsis ansorgei Rothschild 1904

Temnora burdoni Carcasson 1968

Temnora elegans polia Rothschild 1904

Temnora funebris (Holland 1893)

Temnora plagiata fuscata Rothschild & Jordan

Temnora pseudopylas Rothschild 1894
Temnora pylades tangaNyikae Clark 1928
Temnora marginata (Walker 1850)

Theretra orpheus (Herrich-Scaffer 1854)

Thyretidae

Automolis laterita Herrich-Schaffer 1855 Automolis pallens Bethune baker Thyretes negus Wallengren

Thyrididae

Chrysotopus dawsoni Distant 1897

Yponomeutidae

Yponomeuta strigillata Zeller 1852

Zygaenidae

Lamprochrysa triplex (Plotz 1880) Saliunca esmeralda Saliunca styx (Fabricius 1775)

Rhopalocera (Butterflies)

Hesperiidae

Abantis paradisea (Butler 1870)

Abantis zambesiaca (Westwood 1874)

Acada biseriatus (Mabille 1893)

Acleros mackenii (Trimen 1868)

Ampitta capenas capenas (Hewitson 1863)

Artitropa milleri Riley 1925

Artitropa reducta Aurivillius 1925

Borbo borbonica borbonica (Boisduval 1833)

Borbo fallax (Gaede 1916)

Borbo gemella (Mabille 1884)

Borbo micans (Holland 1896)

Borbo perobscura (Druce 1912)

Borbo sirena (Evans 1937)

Brusa allardi Berger 1967

Calleagris hollandi (Butler 1897)

Calleagris jamesoni jamesoni (Sharpe 1890)

Celaenorrhinus galenus (Fabricius 1793)

Celaenorrhinus handmani Berger 1976

Celaenorrhinus zanqua Evans 1937 Chomdrolepis niveicornis Plotz 1883

Chondrolepis telsignata (Butler 1896)

Coeliades forestan (Stoll 1872)

Coeliades pisistratus (Fabricius 1793)

Fresna nyassae (Hewitson1878)

Gegenes niso brevicornis (Plotz 1884)

Gomalia elma (Trimen 1862) Gorgyra bibulous Riley 1929

Gorgyra johnstoni (Butler 1894)

Kedestes barbarae barbarae (Trimen 1873)

Kedestes brunneostriga (Plotz 1884)

Kedestes callicles (Hewitson 1868)

Kedestes wallengrenii fenestratus (Butler

Metisella decipiens (Butler 1896)

Metisella formosus formosus (Butler 1894)

Metisella medea Nyika Evans 1937

Metisella orientalis orientalis (Aurivillius 1925)

Metisella perexellens perexellens (Butler 1896) Metisella quadrisignatus quadrisignatus (Butler

1894)

Meza larea (Neave 1910)

Parosmodes morantii morantii (Trimen 1873)

Platylesches ayresii (Trimen 1889)

Platylesches lamba Neave 1910

Platylesches picannini (Holland 1894)

Platylesches rasta rasta (Evans 1937)

Platylesches robustus robustus Neave 1910

Sarangesa astrigera Butler 1894

Sarangesa lucidella lucidella (Mabille 1881)

Semalea arela (Mabille 1891)

Semalea pulvina (Plotz 1879)

Spialia depauperata depauperata (Strand

1911)

Spialia dromus (Plotz 1884)

Spialia mafa mafa (Trimen 1870)

Spialia spio (Linnaeus 1764)

Tagiades flesus (Fabricius 1781)

Teniorhinus harona (Westwood 1881)

Zenonia zeno (Trimen 1864)

Papilionidae

Papilio dardanus tibullus Kirby 1880

Papilio demodocus demodocus Esper 1798 Papilio jacksoni Nyika Cottrell 1963 Papilio mackinnoni isokae Hancock 1984 Papilio nireus Ivaeus Doubleday 1845 Papilio ophidecephalus mkuwadzi Gifford 1961 Papilio pelodurus vesper Le Cerf 1924 Papilio phorcas Nyikanus Rothschild & Jordan

Graphium angolanus angolanus (Goeze 1779) Graphium leonidas leonidas (Fabricius 1793)

Pieridae

Appias Sabina phoebe (Butler 1901) Belenois aurota aurota (Fabricius 1793) Belenois creona severina (Stoll 1781) Belenois rubrosignata kongwana Talbot 1943 Belenois thysa (Hopffer 1855) Belenois zochalia agrippinedes (Holland 1896) Catopsilia florella (Fabricius 1775) Colias electo Strecker 1900 Colotis antevippe gavisa (Wallengren 1857) Colotis aurigineus (Butler 1883) Colotis danae annae (Wallengren 1875) Colotis dissociates (Butler 1897) Colotis eris eris (Klug 1829) Colotis euippe omphale (Godart 1819) Colotis evenina casta (Gerstaecker 1871) Colotis regina Trimen 1863 Eurema brigitta brigitta (Stoll 1780) Eurema desisrdinsii marshalli Butler 1898 Eurema hecabe solifera (Butler 1875) Eurema mandarinula (Holland 1862) Eurema regularis (Butler 1876) Eurema senegalensis (Boisduval 1836) Leptosia alcesta inalcesta Bernardi 1959) Mylothris agathina agathina (Cramer 1779) Mylothris crawshayi crawshayi Butler 1896 Mylothris ruppellii rhodesiana Riley 1921 Mylothris sagala dentatus Butler 1896 Nepheronia argia mhondana (Suffert 1904) Nepheronia thalassina sinalata (Suffert 1904) Pinacopteryx eriphia eriphia (Godart 1819)

Nymphalidae

Acraeinae

Acraea acara Hewitson 1865 Acraea acrita Hewitson 1865 Acraea acuta Howarth 1969 Acraea aganice montana Butler 1888 Acraea axina Westwood 1881 Acraea anacreon bomba Grose-Smith 1889 Acraea anemosa Hewitson 1865 Acraea caecilia pudora Aurivillius 1910 Acraea calderena calderena Hewitson 1877 Acraea encedon encedon (Linnaeus 1758) Acraea epaea melina (Thurau 1903) Acraea eponina (Cramer 1770) Acraea goetzei Thurau 1903 Acraea insignis insignis Distant 1880 Acraea johnstoni johnstoni Godman 1885 Acraea leucopyga Aurivillius 1904 Acraea natalica Boisduval 1847 Acraea perenna thesprio Oberthur 1893

Acraea periphanes Oberthur 1893 Acraea pharsalus pharsaloides Holland 1892 Acraea pudorella detecta Neave 1910 Acraea scalivittata Butler 1896 Acraea serena Fabricius 1775 Acraea sotikensis Sharpe 1891 Acraea ventura ventura Hewitson 1877 Hyalites parei orangica Henning 1996 Pardopsis punctatissima (Boisduval 1833)

Daninae

Amauris albimaculata latifascia Talbot 1940 Amauris crawshayi crawshayi Butler1897 Amauris echeria serica Talbot 1940 Amauris ellioti junia (Le Cerf 1920) Danaus chrysippus eagyptus (Schreber 1759) Tirumala Formosa formosa (Godman 1880)

Satyrinae

Aphysoneura pigmentaria obnubila Riley 1923 Bicyclus anynana anynana (Butler 1879) Bicyclus campina campina (Aurivillius 1901) Bicyclus cooksoni (Druce 1905) Bicyclus cottrelli Van Son 1952 Bicyclus dancklemani (Rogenhoffer 1891) Gnophodes betsimena diversa (Butler 1880) Henotesia simonsii (Butler 1877) Henotesia ubenica Thurau 1903 Melanitis leda helenae (Westwood 1851) Melanitis libya Distant 1882 Neita extensa (Butler 1898) Neocoenvra gregorii Butler 1894 Physcaeneura pione Godman 1880 Ypthimomorpha itonia (Hewitson 1865)

Argynninae

Issoria smaragdifera smaragdifera (Butler 1895) Lachnoptera ayresii Trimen 1879 Phalantha aethiopica Rothschild & Jordan 1903

Nymphalinae

Antanartia dimorphica dimorphica Howarth Antanartia schaeneia dubia Howarth 1966 Catacroptera cloanthe cloanthe (Stoll [1781]) Cynthia cardui (Linnaeus 1758) Junonia artaxia Hewitson 1864 Junonia hierta cebrene Trimen 1870 Junonia natalica (Felder 1860) Junonia orithya orithya (Linnaeus 1758) Junonia terea elgiva Hewitson 1864 Junonia touhilimasa Vuillot 1892 Junonia tugela aurorina Butler 1894 Precis antilope (Feisthamel 1850) Precis archesia (Cramer 1779) Precis cuama Hewitson 1864 Precis octavia sesamus (Trimen 1883) Salamis anacardii nebulosa Trimen 1881 Salamis parhassus (Drury 1782)

Vanessa cardui Linnaeus 1758

Limenitinae Bebearia orientis orientis (Karsch 1895) Byblia anvatara acheloia (Wallengren 1857) Byblia ilithya (Drury [1773]) Crenidomimas concordia (Hopffer 1855) Cymothoe cottrelli Rydon 1980 Cyrestis Camillus sublineata Lathy 1901 Euphaedra crawshayi Butler 1895

Eurytella dryope angulata Aurivillius 1898 Euritella hiarbas lita Rothschild & Jordan 1903 Hamanumida daedalus (Fabricius 1775) Harma theobene blassi (Weymer 1892)

Neptidopsis ophione ophione (Cramer [1777])

Neptis alta Overlaet 1955 Neptis aurivillii Schultz 1930

Neptis incongrua incongrua Butler 1896

Neptis laeta Overlaet 1955 Neptis melicerta (Drury 1773)

Neptis saclava marpessa Hopffer 1855 Pseudacraea deludens murphvi Hecq 1991

Pseudacraea lucretia expansa (Butler 1878)

Pseudargynnis hegemone (Godart 1819) Sallya amulia rosa (Hewitson 1877)

Sallya boisduvali boisduvali (Wallengren 1857)

Sallya garega (Karsch 1892)

Sallva morantii morantii (Trimen 1881)

Charaxinae

Charaxes achaemenes achaemenes Felder & Felder 1867

Charaxes acuminatus Nyika Van Someren

Charaxes ameliae amelina Joicey & Talbot

Charaxes ansorgei levicki Poulton 1933 Charaxes aubyni australis Van Someren & Jackson 1957

Charaxes baumanni whytei Butler 1894 Charaxes bohemani Felder & Felder 1859 Charaxes brutus natalensis Staudinger 1885 Charaxes candiope candiope Godart 1924 Charaxes castor flavifasciatus Butler 1895

Charaxes dowsetti Henning 1989

Charaxes druceanus proximans Joicey & Talbot 1922

Charaxes fione Henning 1977 Charaxes howarthi Minig 1976

Charaxes guderiana guderiana (Dewitz 1879)

Charaxes jasius saturnus Butler 1866

Charaxes macclounii Butler 1895 Charaxes nichetes leoninas Butler 1895

Charaxes nyikensis van Someren 1975

Charaxes phaeus Hewitson 1877

Charaxes pollux geminus Rothschild 1900

Charaxes protoclea azota (Hewitson 1877)

Charaxes varanes vologesis (Mabille 1876)

Charaxes violetta melloni Fox 1963 Charaxes xiphares ludovici Roussseau-

Decelle 1933

Viridixes eupale veneris (Drury 1782)

Lycaenidae

Actizera lucida (Trimen 1883) Actizera stellata (Trimen 1883) Alaena nyassa major Oberthur 1888

Alaena reticulata Butler 1896

Aloedes conradsi angoniensis Tite & Dickson

Aloedes griseus Riley 1921

Aloedes molomo handmani Tite & Dickson

1973

Anthene amarah amarah (Guerin-Meneville

1847)

Anthene definita definita (Butler 1899)

Anthene kersteni (Gerstaecker 1871)

Anthene lasti (Grose-Smith & Kirby 1894)

Anthene liqures (Hewitson 1874)

Anthene liodes (Hewitson 1874)

Anthene lunulata (Trimen 1894)

Anthene rubricinctus anadema (Druce 1905)

Aphnaeus erikssoni rex Aurivillius 1909

Aphnaeus marshalli Neave 1910

Axiocerces amanga amanga (Westwood 1881)

Axiocerces Nvika Quickelberge 1984 Axiocerces punicea punicea (Grose-Smith 1889)

Axiocerces tjoane tjoane (Wallengren 1857)

Azanus jesous (Guerin 1847) Azanus mirza (Plotz 1880)

Azanus moriqua (Wallengren 1857)

Azanus natalensis (Trimen 1887)

Cacyreus lingeus (Stoll 1782)

Cacyreus palemon (Stoll 1782) Cacyreus virilis Stempffer 1936

Capys brunneus brunneus Aurivillius 1916

Capys connexivus connexivus Butler 1987

Cupidopsis cissus (Godart 1824)

Cupidopsis Jobates jobates (Hopffer 1855)

Deudorix antalus (Hopffer 1855) Deudorix caerulea Druce 1890

Deudorix camerona Katanga Clench 1965

Deudorix dinochares Grose-Smith 1887

Deudorix diocles Hewitson 1869

Deudorix kafuensis Neave 1910

Deudorix Iorisona coffea Jackson 1966

Deudorix magda Gifford 1963 Deudorix Montana (Kielland 1985)

Deudorix zeloides Butler 1901

Eicochrysops eicotrochilus Bethune-Baker

Eicochrysops messapus mahallakoaena

(Wallengren 1857)

Euchrysops barkeri (Trimen 1893)

Euchrysops dolorosa (Trimen 1887)

Euchrysops malathana (Boisduval 1833)

Euchrysops subpallida Bethune-Baker 1923

Euchrysops unigemmata (Butler 1895)

Harpendyreus hazelae Stempffer 1973

Harpendyreus juno (Butler 1897)

Harpendyreus marungensis marungensis

(Joicey & Talbot 1924)

Hemiolaus caeculus caeculus Hopffer 1855

Hypolycaena buxtoni Hewitson 1874 Hypolycaena auricostalis auricostalis (Butler

1897) Hypolycaena pachalica Butler 1888

Hypolycaena philippus philippus (Fabricius

Iolaus (Epamera) alienus alienus Trimen 1898 Iolaus (Stugeta) bowkeri nyasana (Talbot 1935)

Iolaus (Epamera) congdoni Keilland 1985 Iolaus (Argiolaus) lalos lalos (Druce 1896) Iolaus (Epamera) nasisii (Riley 1928 Iolaus (Argiolaus) pamelae Heath 1983 Iolaus (Epamera) sidus Trimen 1864 Iolaus (Argiolaus) silarus Druce 1885 Iolaus (Argiolaus) stewarti Heath 1985 Iolaus (Epamera) violacea (Riley 1928) Lachnocnema bibulus (Fabricius 1793) Lachnocnema durbani Trimen 1887 Lampides boeticus (Linnaeus 1767) Lepidochrysops chalceus Quickelberge 1979 Lepidochrysops cupreus (Neave 1910) Lepidochrysops desmondi Stempffer 1951 Lepidochrysops handmanni Quickleberge 1980

Lepidochrysops intermedia cottrelli Stempffer 1954

Lepidochrysops Nyika Tite 1961 Lepidochrysops solwezi (Bethune-Baker

Leptotes jeanneli (Stempffer 1935) Leptotes marginalis (Stempffer 1944) Leptotes pirithous pirithous (Linnaeus 1767) Lycaena phlaeas abbottii (Holland 1892) Mimacraea marshalli marshalli Trimen 1898 Ornipholidotes peucetia peucetia (Hewitson 1866)

Pentilla tropicalis (Boisduval 1847) Phlaria heritsia virgo (Butler 1896) Spindasis homeyeri (Duitz 1887) Spindasis mozambica (Bertolini 1850) Spindasis victoriae Butler 1884 Triclema nigeriae (Aurivillius 1905) Tuxentius calice calice (Hoppfer 1885) Tuxentius ertli (Aurivillius 1907) Pseudonacudaba sichela sichela (Wallengren1857) Uranothauma antinorii felthami (Stevenson

Uranothauma cordatus (Sharpe 1892) Uranothauma crawshayi Butler 1895) Uranothauma cuneatum Tite 1953 Uranothauma falkensteni (Dewitz 1879) Uranothauma nubifer (Timen 1895) Uranothauma poggei (Dewitz 1879) Uranothauma vansomereni Stemffer 1951 Uranothauma williamsi Carcasson 1961 Zizeeria Knysna (Trimen 1862) Zizula hylax (Fabricius 1775)

Riodinidae

Abisara neavei cf congdoni Keilland 1985

Hymenoptera (Bees & Wasps)

Bees

Anthrophoridae

Amegilla acraensis Fabricius1793 Amegilla torrida Smith Anthrophora plumipes Fabricius Mesotrichia flavorufa D & G

Xylocopa caffra Linnaeus 1767 Xylocopa corinata Smith 1874 Xylocopa flavobicincta Grib Xvlocopa lugubris Gerstaecker 1857 Xylocopa nigrita (Fabricius 1775) Xylocopa senior senior (Vaehal 1899)

Apoidae

Apis mellifera monticola Smith Apis mellifera scutellata Lepeltier Thyreus abyssinicus (Radoszkowsky) Thereus calceatus (Vaehal)

<u>Megachilidae</u>

Chalicodoma bombifrons (Gerstaecker 1857) Chalicodoma pseudomegachile kigonserana (Friese 1903) Megachile felina Gerstaecker

Wasps

Brachonidae

Archbracon servillei Brulle Serraulax decemmaculatus Szepligeti 1911

Ichneumonidae

Asprynchotus guenzii (Tasch) Enicospilus pacificus

Mutillidae

Stenomutilla cf beroe Peringuey

Pompilidae

Anopilus fuscus Hemipepsis dedias Guerin Hemipepsis imperialis Smith Hemipepsis ochropus Stal Hemipepsis tamisieri Guerin Psammochares plumbeus Fabricius Psammochares of semirufus Haupt Pseudogenia flavotegulata Bingh

Scolidae

Campsomeris hymenaea Gerst Megameris labilis Schulz 1906 Scolia erithropyga Scolia morio Fabricius Scolia Tropicana nigersima

Sphecidae

Ammophila benniensis (Palisot de Beauvois) Ammophila punctaticeps (Arnold) Chalybion laevigatum Kohl Chlorion haemorrhoidalis Fabricius Chlorion pelopoeformis Dahlboom Liris pempesiana Bisch

Philanthus stygius Gerstaecker Philanthus triangulatum diadema Fabricius Podolonia tydei Le Guillay Scelifron spirifex Linnaeus Trachysphex ambiguous Arnold 1923

Vespidae



Ancistrocerus lineaticollis Cam Antipiona silgos (Saussure) Belognaster clypeata Kohl 1894 Belognaster dubius Kohl Belognaster fascialis du Buysson 1906 Belognaster filiventris Saussure 1853 Belognaster griseus Fabricius Belognaster laevigatum Kohl Belognaster nobilis Gerstaecker


Belognaster vasseae du Buysson 1906 Delta emarginata Delta pulchemimum Eumenes maxillosus De Geer Odynerus ardens var junodi Gribodo 1895 Odynerus radialis Saussure 1854 Odynerus ventralis Saussure Polistes marginalis Fabricius Polistes smithi Saussure Trachymeus cf vulneratus Synagris prosperina niassae Stadel

Formicoidae (Ants)

Report by Dr C.B.Cottrell in Biosearch 2000 edition



Blue Butterflies feeding on fresh otter sprant at Dembo Bridge. Marianne Overton



Photos above by Michael Overton

Photos on following two pages

The following Insects and invertebrates are from Lauren Smith except the pink Stick Insect which is from Sarah Moody





ACKNOWLEDGEMENTS

I sincerely thank Peter and Marianne Overton of Biosearch Nyika for their annual invitations to take part in the expeditions and for publishing results. Whilst a large proportion of the species listed have been caught by me, I have included others which are mentioned in literature and also names sent to me by colleagues. There are still many species awaiting determination.

- My thanks go first to the Department of National Parks and Wildlife for permission to collect in National Parks and in greater measure to the National Park staff for much assistance rendered in the field.
- To the late Dr Vincent Allard, for identification of many beetles.
- To Ivan Bampton and Colin Congden for names of new species of Lycaenidae bred from larvae collected within the Park.
- To Allen Barlow of New Jersey, USA and Klaas-Douwe Dijkstra of National Museum, Leiden for identification of Dragonflies.
- To Thierry Bouyer, Belgium, for identification of Saturniid moths.
- To Dr Jean-Marie Cadiou, Belgium, for identification of Sphingid moths.
- To Steve Collins of the African Butterfly Research Institute, Nairobi, for identification of butterflies.
- To Dr Jerome Constant of the Institute Royal de Sciences Naturelles, Belgium, for identification of Fulgorids.
- To Dr Ugo D'llasta of the Museum Royal for Central Africa, Belgium, for identification of Lymantriid moths.
- To Dr Cornell Dudley of Chancellor College, Zomba, for identification of Hemiptera and Scarabid beetles and for supplying lists of the latter and of Histerid beetles collected by himself and Dr Critchlow in the Park.
- To Dr Helmut Feursch, Germany, for identification of Coccinellid beetles.
- To Dr Thierry Garnier, France, for identification of beetles.
- To John Joannou, South Africa, for identification of Lasiocampid and Notodontid moths.
- To Dr Martin Kruger of the Transvaal Museum for identification of moths and to the staff of the Museum for access to all insect collections and assistance with identifications.
- To Dr Ingo Lehmann, Germany, for identification of Metarbelid moths.
- To all staff of the Natural History Museum, London, for allowing me access to the collections and for assistance with identifications.
- To the Director and staff of the National Museum, Nairobi, for allowing me access to the collections and for their assistance with identifications.
- To Dr Coen Maes of the MRAC, Belgium, for identification of Pyralid moths.
- To Dr Mervyn Mansell of the National Insects Collection, Pretoria, for identification of Neuroptera and to Dr Beth Grobbear of the same Institute for identification of beetles.

- To Dr Simon Van Noort of the Capetown Museum for allowing me access to their extensive collection of Hymenoptera and for assistance with identifications.
- To Herman Staude, South Africa, for identification of Geometrid moths.
- To Jerome Sudre, France, for identification of Cerambycid beetles.
- To The director and staff of the Forestry Research Institute, Zomba, and the Director and staff of the Byumbwe Agricultural Research Station, for allowing me access to their research collections.

REFERENCES

- Allard V. 1991 Les Coleopteres du Monde. Vols 6, 7, 9, 11, 12, 17, Sciences Nat. 2 Rue Andre Mellene, 60200 Venette, France.
- British Museum Natural History 1980 Catalogue of the Diptera of the Afrotropical Region.
- Callaghan C.J. 2003 A revision of the African species of the genus Abisara Felder & Felder (Lepidoptera: Riodinidae) Metamorphosis Vol. 14 No. 4 Dec 2003 (Journal of the Lepidopterists Society of Africa)
- Carcasson R.H. 1995 Carcassons African Butterflies. Cisro Publications, PO Box 89, East Melbourne, Victoria 3002, Australia.
- Clarke and Holm 1985 Insects of Southern Africa. University of Pretoria, RSA
- D'Abrera B. 1986 (Reprinted 1997) Butterflies of the Afrotropical Region. Hill House Publishers 2/157 Bluff Road, Black Rock 3193, Victoria, Australia.
- D'Abrera B. 1986 Sphingidae Mundae. E.W. Classey Ltd, Faringdon, Oxon SN7 7DR, UK
- Dirsch V.M. 1965 The African Genera of Acridoidea. Cambridge University Press.
- Gifford D. 1965 Butterflies of Malawi. The Society of Malawi, Blantyre.
- Henning S.F. 1988 The Charaxinae Butterflies of Africa. Aloe Books, PO Box 2017, J'burg, **RSA**
- Henning S.F. & Henning G.A. 1966a A review of the Genus Axiocerces. (Lepidoptera Lycaenidae) Mtamorphosis Occassional Supplement No.1 Oct 1966 (Journal of the Lepidopterists Society of Africa)
- Henning S.F. & Henning G.A. 1966b A review of the Hyalites (Auracraea) Anacreon Species of Southern Africa. Metamorphosis 7: No.2, June 1966. (Journal of the Lepidopterists Society of Africa).
- Holm E.& Marias E. 1992 Fruit Chafers of Southern Africa. Ekogilde CC, PO Box 178, Hartebeespoort 0216, RSA.
- Kruger M. 2001 Arevision of the tribe Macariini (Lepidoptera: Geometridae) of Africa. NHM London Vol 70 No.1, 28 June 2001.
- Kruger M. 2002 Additional revisionary notes on Afrotropical Ennominae of the Drepanogynis group. Metamorphosis 13: No.2, June 2002. (Jnl. of the Lepidopterists Soc. of Africa)
- Johnson S.A. 1993 A Visitors Guide to the Nyika National Park, Malawi. 148pp. Thembazi [Mbazi] Book Trust, PO Box 1438 Blantyre, Malawi.
- Keilland J. 1990 Butterflies of Tanzania. Hill House Publishers, 2/157 Bluff Rock, Black Rock3193, Victoria, Australia.
- Lee R.F. 1971 An Annonated List of Malawi Forest Insects. Government Printer, Zomba,
- Mitchell M.N. 1973 An Annonated Check List of Zambian Hawkmoths. Zambia Museums. Monfort A. & Wiesner J. - Records of Tiger Beetles collected in Malawi Lambillionea CVII. 2 June2007 Pages 309 - 318
- Pinhey E. 1956 The Emporer Moths of East Africa. Journal of the East African Natural History Society, XXX111: No.1
- Pinhey E. 1962 Hawkmoths of Central & Southern Africa. Longmans S.A. (Pty) Ltd, PO Box 2875 Johannesburg, RSA.
- Pinhey E. 1966 A Checklist of Dragonflies (Odonata) from Malawi. Arnoldia No.33 Vol 2-26. Pinhey E. 1972 - The Emperor Moths of Southern & South Central Africa. C. Struik (Pty) Ltd. Capetown, RSA.
- Sudre J. & Teocchi P. 2002 Contribution a la connaissance des longicormes du Malawi. Les cahiers Megallanes, No.14. 10 Rue de la Gare, 78570 Andresy, France.
- Vari L. Kroon D. and Kruger M. 2002 Classification and Check List of the Species of Lepidoptera Recorded in Southern Africa. PO Box 572, Sasolburg 1957, RSA.
- Werner K. and Dudley C. 1998 Contribution to the knowledge of the Cicindellidae of Malawi. Lambillionea XCV111: 4 Dec.

