J. Black Sea/Mediterranean Environment Vol. 28, No. 2: 204-220 (2022)

RESEARCH ARTICLE

Pelagic gastropods of the Finike Seamounts region, the eastern Mediterranean Sea

Senem Çağlar^{1*}, Bilal Öztürk²

ORCID IDs: S.Ç. 0000-0001-5882-9020; B.Ö. 0000-0002-5638-2496

 ¹ Hydrobiology Section, Depertment of Biology, Faculty of Science, Istanbul University, Fatih, İstanbul, 34134, TÜRKİYE
² 832/1 Sokak 13/3, Bornova, İzmir, 35100, TÜRKİYE

*Corresponding Author: senemc@istanbul.edu.tr

Abstract

The present study addresses the distribution of pelagic gastropods species in the Finike Seamounts region, which is a Special Environmental Protection Area. The material was sampled from different depths in 12 stations by nets and beam trawl. In total, seven species belonging to six families were identified, namely, *Janthina globosa* Swainson, 1822; *Atlanta peronii* Lesueur, 1817; *Cavolinia gibbosa* (d'Orbigny, 1835); *Cavolinia inflexa* (Lesueur, 1813); *Clio pyramidata* Linnaeus, 1767; *Styliola subula* (Quoy & Gaimard, 1827) and *Hyalocylis striata* (Rang, 1828). Here we present some ecological and distributional characteristics of the determined species with their photographs.

Keywords: Finike, seamounts, pelagic gastropods, Türkiye

Received: 13.08.2022, **Accepted:** 29.08.2022

Introduction

Hydrothermal vents and their communities were discovered for the first time in the Galapagos Rift in 1976 (Lonsdale 1977; Georgieva *et al.* 2021). Since that time new deep-sea habitats with rich biodiversity have continued to be discovered and studied (Sibuet and Olu 1998; Vanreusel *et al.* 2009; Ürkmez 2021). Cold seeps and mud volcanoes are also seen in various seafloor structures besides hydrothermal vents (Paull *et al.* 1984). Like that formations were identified by Cita *et al.* (1981) for the first time in the south of Crete in the Mediterranean, various mud volcanoes were also determined (Ritt *et al.* 2012).

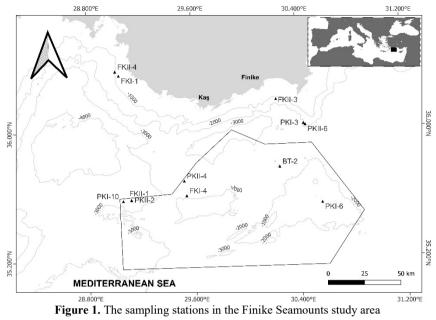
The Finike Seamounts are situated at the intersection between the Hellenic and Cyprus Arcs in the eastern Mediterranean, to the south of Türkiye. They consist of Anaximander in the west (summit 1250m depth), Anaximenes in the centre (summit 680m depth), Anaxagoras in the east (summit 930m depth) seamounts, and five mud volcanoes (Amsterdam, Kazan, Kula, Athina and Thessaloniki) (Zitter *et al.* 2003, 2006; Aksu *et al.* 2009; Raineault *et al.* 2013; Ürkmez 2021). The studies carried out in the region showed that these mountains with a complex structure are separated from the Turkish continental margin (Zitter *et al.* 2003, 2006; Aksu *et al.* 2009).

Ecosystems of deep sea such as seamounts, canyons, hydrothermal vents, cold seeps, and mud volcanoes have unique benthic and pelagic biodiversity and understanding their biological and ecological roles are very important (Sibuet and Olu 1998; Öztürk *et al.* 2012; Würtz 2012). With the aim of understanding and protecting biodiversity of seamounts, therefore, many studies have been carried out on the benthic and pelagic communities in the Finike Seamounts (Salas and Woodside 2002; Olu-Le Roy *et al.* 2004; Öztürk 2009; Vanreusel *et al.* 2009; Öztürk *et al.* 2010; Shank *et al.* 2011; Ürkmez 2021), which were then declared as a Special Environment Protection Area by the Turkish government in 2013.

Among the invertebrate organisms inhabiting these special regions such as deep seas and seamounts, molluscs are abundant taxa, especially those of the classes Gastropoda, Bivalvia and Cephalopoda. The phylum Mollusca comprises species belonging to eight classes known to distribute at different depths and habitats. The phylum consists of nearly 50,000 marine species (Bouchet 2006) of which the gastropods are dominant (Ponder and Lindberg 2008; Öztürk *et al.* 2014).

Materials and Methods

The samples were collected in the Finike Seamounts known as "Special Environmental Protection Area" in the Mediterranean Sea by using plankton net, pelagic net and beam trawl on board R/V YUNUS-S in May and September 2021 (Figure 1) in the framework of the project "Cetacean Diversity in the Finike Seamounts Special Environmental Protection Area" supported by Turkish Ministry of Environment, Urbanisation and Climate Change. The pelagic net (not closing) used for sampling was a simple conical of 3.2m fitted with a 5mm mesh size and cod end. A plankton net also used had 300 μ mesh size, 1.3m in diameter and 2.8m in length. The pelagic and plankton nets were hauled from depths mentioned in Table 1 to surface as vertically. Besides, a beam trawl with 3m length and a vertical net opening of 0.6m was used along 1 h and towing speed between 2.2 and 2.5 nautical miles at one station.



Stations	Coordinates	Date	Depth (m)	Sampling methods
PKI-3	36°2'6.90" N 30°26'35.04" E	14.05.2021	1884	Plankton Net
PKI-6	35°32'32.40" N 30°34'8.40" E	19.05.2021	1422	Plankton Net
PKI-10	35°34'32.04" N 29°3'33.39" E	25.05.2021	3399	Plankton Net
FKI-1	36°21'14.40" N 29°2'23.88" E	11.05.2021	625	Pelagic Net
FKI-4	35°36'11.58" N 29°32'28.50" E	15.05.2021	2062	Pelagic Net
PKII-2	35°34'47.39" N 29°7'22.43" E	18.09.2021	3277	Plankton Net
PKII-4	35°41'37.40" N 29°31'30.21" E	25.09.2021	2363	Plankton Net
PKII-6	36°1'37.08" N 30°27'21.78" E	27.09.2021	1610	Plankton Net
FKII-1	35°34'55.14" N 29°7'16.23" E	18.09.2021	3277	Pelagic Net
FKII-3	36°11'20.40" N 30°14'20.10" E	28.09.2021	1305	Pelagic Net
FKII-4	36°22'49.56" N 29°0'46.26" E	01.10.2021	1002	Pelagic Net
BT-2	35°46'8.52" N 30°15'12.72" E	19.05.2021	1800	Beam Trawl

Table 1. Coord	inates, sampling c	lates, depth an	d sampling methods	s at sampling stations
G1 1*		D (1

The sampled material was fixed in seawater-formalin solution (4%) at the field. In the laboratory, the materials were sorted into taxonomic groups under a stereomicroscope and preserved in 70% ethanol. The studied materials were deposited in the museum collection of the Faculty of Fisheries (ESFM) at Ege University, Izmir.

Results

The investigation of the pelagic molluscan specimens in the Finike Seamounts region of Türkiye revealed seven species belonging to six families: *Janthina globosa* Swainson, 1822; *Atlanta peronii* Lesueur, 1817; *Cavolinia gibbosa* (d'Orbigny, 1835); *Cavolinia inflexa* (Lesueur, 1813); *Clio pyramidata* Linnaeus, 1767; *Styliola subula* (Quoy & Gaimard, 1827) and *Hyalocylist striata* (Rang, 1828).

The systematics and photographs of the determined species are presented below together with the remarks and their distribution. The depths were also submitted as a characteristic of stations in the material notes and quantitative evaluation has not been made because the used sampling nets were not closing nets and were hauled from the starting depths to the surface vertically in the stations.

Class : Gastropoda Cuvier, 1795 Family : Epitoniidae Berry, 1910 Genus : *Janthina* Röding, 1798

> Janthina globosa Swainson, 1822 (Figure 2)

Janthina globosa Swainson, 1822: Vol. 2, plate 85.

Material: St. PKI-6, 19.05.2021, 1422m (ESFM-GAS /2021-46); St. PKII-4, 25.09.2021, 2363m (ESFM-GAS /2021-52); St. PKII-6, 27.09.2021, 1610m (ESFM-GAS /2021-62).



Figure 2. Janthina globosa (ventral and dorsal views of a specimen, h=2.8mm)

Remarks: The species is with globose, convex, thin and fragile shell, which is consisted nearly of the body whorl. Sutur small. Aperture large with columellar side a bit turned over the umbilicus. Colour violet. The species is characteristic with its more globose last whorl compared to the other *Janthina* species distributed in the Mediterranean Sea. *Janthina globosa* is an epipelagic and pleustonic species but it is difficult to say from which depths both its individuals and/or empty shells were obtained because of the sampling methods used in this study.

Distribution: Levantine Sea (Demir 2003; Öztürk et al. 2014; Teker et al. 2017).

Family : Atlantidae Rang, 1829 Genus : *Atlanta* Lesueur, 1817

> Atlanta peronii Lesueur, 1817 (Figure 3)

Atlanta peronii Lesueur, 1817: 390, plate 2, fig. I (1-2).

Material: Sta. FKI-4, 15.05.2021, 2062m (ESFM-GAS /2021-42); Sta. PKII-2, 18.09.2021, 3277m (ESFM-GAS /2021-53); Sta. FKII-1, 18.09.2021, 3277m, (ESFM-GAS /2021-54).



Figure 3. Atlanta peronii (two different views of a specimen, d=3.9mm)

Remarks: Shell smooth, calcareous and flatly coiled with up to six whorls. A high keel surrounds the entire shell circumference. The spire is flat, with sharp apex and it is very small, with four whorls. The suture is moderately deep, the umbilicus is relatively wide and deep. Out of seven species distributed in the

Mediterranean Sea (Coll *et al.* 2010), the genus *Atlanta* is represented by two species (*A. brunnea* and *A. peronii*) along the Turkish coasts, of which *A. peronii* is the commonest one.

Distribution: Sea of Marmara (Ostroumoff 1896; Öztürk *et al.* 2014), Aegean Sea (van Aartsen and Kinzelbach 1990; Demir 2003; Öztürk *et al.* 2014), Levantine Sea (Çevik *et al.* 2006; Öztürk *et al.* 2014).

Family : Cavoliniidae Gray, 1850 Genus : *Cavolinia* Abildgaard, 1791

Cavolinia gibbosa (d'Orbigny, 1835)

(Figure 4)

Hyalaea gibbosa d'Orbigny, 1835: 95-96, plate 5, fig. 16-20.

Material: Sta. PKI-3, 14.05.2021, 1884m (ESFM-GAS /2021-45); Sta. PKI-10, 25.05.2021, 3399m (ESFM-GAS /2021-49); FKI-1, 11.05.2021, 625m (ESFM-GAS /2021-38); St. FKII-3, 28.09.2021, 1305m (ESFM-GAS /2021-55); Sta. BT-2, 19.05.2021, 1800m (ESFM-GAS /2021-56).



Figure 4. Cavolinia gibbosa (different lateral views of a specimen, h=9.8mm)

Remarks: The species is characteristic with its gibbous shell and truncated inferior valve in front with transversal striae on it. Lateral spines obtuse, median spine short and strongly hooked. All of the *Cavolinia* species known to be distributed in the Mediterranean Sea were also collected from the Turkish coasts (Coll *et al.* 2010; Janssen 2012; Öztürk *et al.* 2014).

Distribution: Aegean Sea (Aker *et al.* 2007; Öztürk *et al.* 2014); Levantine Sea (Forbes 1844; Öztürk *et al.* 2014).

Cavolinia inflexa (Lesueur, 1813) (Figure 5)

Hyalaea inflexa Lesueur, 1813: 281-285, plate 5, fig. 4.

Material: Sta. PKI-6, 19.05.2021, 1422m (ESFM-GAS /2021-61); Sta. PKII-4, 25.09.2021, 2363m (ESFM-GAS /2021-57).



Figure 5. Cavolinia inflexa (ventral views of a specimen, h=5.3mm)

Remarks: The species has a long hyaline shell with ventral flat side. There is a large caudal part with undistinguishable spine. Shell dorsally convex and lateral spines are slightly developed and are not elongated. Only growth striae are visible on the ventral and dorsal side. Aperture small. Shell size up to 7mm long. *C. inflexa* is one of the commonest pteropod species in the worldwide (van der Spoel 1967).

Distribution: Aegean Sea (Aker *et al.* 2007; Öztürk *et al.* 2014); Levantine Sea (Forbes 1844; Öztürk *et al.* 2014).

Family : Cliidae Jeffreys, 1869 Genus : *Clio* Linnaeus, 1767

Clio pyramidata Linnaeus, 1767 (Figure 6)

Clio pyramidata Linnaeus, 1767: 1094.

Material: Sta. PKI-6, 19.05.2021, 1422m (ESFM-GAS /2021-47); Sta. PKI-10, 25.05.2021, 3399m (ESFM-GAS /2021-41); Sta. BT-2, 19.05.2021, 1800m (ESFM-GAS /2021-58).

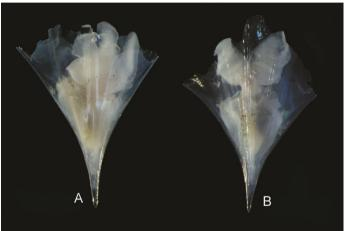


Figure 6. *Clio pyramidata* (dorsal views of two different specimens, **A.** h=8.4mm and **B.** h=7.8mm)

Remarks: Shell thin, slender, straight and with uncoiled pyramidal shell. The two lateral ribs are thickened and slightly diverging and bent. They are rounded, especially near the embryonic shell. Transverse striation and growth lines are distinct. Although two species are known to be distributed in the Mediterranean Sea, only *Clio pyramidata* was reported from the Turkish coasts (Janssen 2012; Öztürk *et al.* 2014).

Distribution: Aegean Sea (van Aartsen and Kinzelbach 1990; Öztürk *et al.* 2014); Levantine Sea (Forbes 1844; Çevik *et al.* 2006; Öztürk *et al.* 2014).

Family : Creseidae Rampal 1973 Genus : *Styliola* Gray, 1847

Styliola subula (Quoy & Gaimard, 1827) (Figure 7)

Cleodora subula Quoy & Gaimard, 1827: 233-234, plate 8 D, fig. 1-3.

Material: Sta. PKI-6, 19.05.2021, 1422m (ESFM-GAS /2021-40); Sta. PKI-10, 25.05.2021, 3399m (ESFM-GAS /2021-48); Sta. FKI-4, 15.05.2021, 2062m (ESFM-GAS/2021-43); Sta. FKII-1, 18.09.2021, 3277m (ESFM-GAS /2021-59); Sta. FKII-4, 01.10.2021, 1002m (ESFM-GAS /2021-60).



Figure 7. *Styliola subula* (dorsal views of two different specimens, **A.** h=3.3mm and **B.** h=2.9mm)

Remarks: Shell small, long, tubular and not curved, round in cross-section, with faint transverse striation on the surface. Between striae, there are longitudinal striations visible under magnification. Aperture small. A triangular tooth may be found dorsally and a triangular incision ventrally at the aperture border can be visible. *Styliola subula* is the single species of the genus known from the Mediterranean Sea (Coll *et al.* 2010; Janssen 2012).

Distribution: Levantine Sea (Forbes 1844; Buzzurro and Greppi 1996; Öztürk *et al.* 2014).

Family : Hyalocylidae Janssen, A. W., 2020 Genus : *Hylolocylis* Fol, 1875

Hyalocylis striata (Rang, 1828) (Figure 8)

Cleodora (Creseis) striata Rang, 1828: 315-316, plate 17, fig. 3.

Material: St. FKI-4, 15.05.2021, 2062m (ESFM-GAS /2021-44).

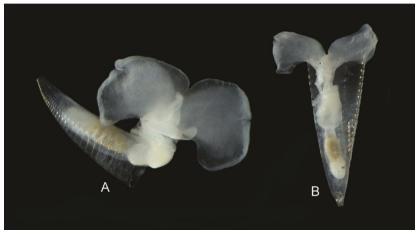


Figure 8. *Hyalocylis striata* (views of two different specimens, **A.** h=6.8mm and **B.** h=6.5mm)

Remarks: Shell conical, with slightly curved apical part. It is distinctly annulated and slightly oval in transverse section. Aperture simple. Protoconch usually absent and the apical opening presumably closed with organic tissue. Shell length up to 9mm. The genus is represented by a single species in the Mediterranean Sea.

Distribution: Aegean Sea (Aker *et al.* 2007; Öztürk *et al.* 2014); Levantine Sea (Forbes 1844; Öztürk *et al.* 2014). According to Rampal (2011), *H. striata* is more frequently found in the eastern Mediterranean than in the western region.

Discussion and Conclusion

Pelagic gastropods are holoplanktonic organisms living at different depths in the water column, which have undergone some adaptations for feeding, swimming and buoyancy. Due to different diagnostic characteristics of the pelagic gastropods, some of them are placed under the order Pteropoda (Cavoliniidae, Cliidae, Creseidae, Hyalocylidae, etc.) and the others are included in the order Littorinimorpha (Atlantidae, Carinariidae, Pterotracheidae, etc.). While the distribution of the pelagic gastropods within the order Littorinimorpha are usually

between surface and 700m depth, the representatives of the order Pteropoda are with wider distribution. Most of the pteropods, although, are distributed in surface waters, some are distributed in deeper waters (1000-2000m or deeper). Pelagic gastropods are frequently encountered in zooplankton samples (Suárez-Morales *et al.* 2009). Members of the family Janthinidae were revised by molecular phylogeny studies and included in the family Epitonidae (Churchill *et al.* 2011a, b; Beu 2017). In fact, the jantinids are an evolutionary member of the Epitonidae being adapted to pelagic life (Beu 2017).

Pelagic gastropods being food for many organisms from zooplankton to fish, cephalopods, mammals and sea turtles in the food chain, it is important to know their distribution due to the fact that they are bioindicator organisms in monitoring environmental variables. They are also important organisms for the biochemical cycles in the oceans (Lalli and Gilmer 1989; Beu 2017; Moreno-Alcántara *et al.* 2017; León *et al.* 2020).

In present study, the material was sampled at depths between 625m (FKI-1) and 3399m (PKI-10), and the highest number of pelagic gastropods (four species) was found at the station PKI-6, followed by the stations PKI-10 with three identified species. Except for the stations FKI-4, FKII-1, PKII-4 and BT-2, where two species were identified, one species was found at the rest of the stations.

Janthina globosa and C. inflexa were collected from the stations where the material was sampled with a plankton net only. Atlanta peronii, C. gibbosa and S. subula were sampled from the stations where both plankton and pelagic nets were applied. Cavolinia gibbosa and C. pyramidata were also sampled in the station BT-2 at 1800m depth, where beam trawl sampling was applied. Among the pelagic gastropods, C. pyramidata was the most abundant species known to have distribution in deeper waters (Janssen et al. 2018). Hyalocylis striata was collected from a single station where a pelagic net was used.

Janthina globosa is one of the well-known species in the Mediterranean Sea (Coll *et al.* 2012), but no detailed information on its distributional depths along the Turkish coasts, from where its presence was reported only (Demir 2003; Öztürk *et al.* 2014), except for the study carried out by Teker *et al.* (2017) in which study the species was sampled in Antalya Bay at depths between 20-30m.

Among *Atlanta* species, *A. peronii* is the most abundant and cosmopolitan species distributed in epilelagic and mesopelagic zones of tropical and subtropical waters (Wall-Palmer *et al.* 2014; Moreno-Alcántara 2019). The species is one of the well-known pelagic gastropod species from the Turkish coast. It is known to be distributed in the Levantine Sea (Çevik *et al.* 2006; Öztürk *et al.* 2014), Aegean Sea (van Aartsen and Kinzelbach 1990; Demir 2003; Öztürk *et al.* 2014) and Sea of Marmara (Ostroumoff 1896; Öztürk *et al.* 2014). There is no information, however, on its distribution in terms of depth.

Out of four *Cavolinia* species known from the Turkish coasts, *C. inflexa* is one of the commonest pteropod species worldwide (van der Spoel 1967). Both species of the genus *Cavolinia* identified in the present study are known from seamounts (OBIS 2022). Along the Turkish coasts, *C. gibbosa* and *C. inflexa* were reported from the Aegean Sea (Aker *et al.* 2007) and the Levantine Sea (Forbes 1844). *Cavolinia tridentata* is distributed in the Sea of Marmara (Ostroumoff 1896) and Levantine Sea (Forbes 1844; Çevik *et al.* 2006), and *C. uncinata* was reported from the Levantine Sea only (Yokeş 2009).

Although there have been reports of pelagic gastropods along the Turkish coasts, lack of detailed information especially on their depth range distribution is evident. In this study as well, closing nets were not used, thus the information on the depth where the specimens were collected was not available. Therefore, it would be very important to use closing nets by which it would be possible to sample materials from certain depths only, which will contribute to determine the distributional depth range of pelagic gastropods.

Acknowledgements

The authors are indebted to Prof. Dr. Bayram Öztürk and Assoc. Prof. Dr. Onur Gönülal for providing the materials which were sampled within the project "Cetacean Diversity in the Finike Seamounts Special Environment Protection Area" supported by the project Turkish Ministry of Environment, Urbanisation and Climate Change.

Doğu Akdeniz'deki Finike Denizaltı Dağları'nın pelajik gastropodları

Öz

Bu çalışmada, Özel Çevre Koruma bölgesi olan Finike Denizaltı Dağları'nın pelajik gastropodları araştırılmıştır. 12 istasyonun farklı derinliklerinden alınan materyalin incelenmesi sonucu, 6 familyaya ait 7 tür *Janthina globosa* Swainson, 1822; *Atlanta peronii* Lesueur, 1817; *Cavolinia gibbosa* (d'Orbigny, 1835); *Cavolinia inflexa* (Lesueur, 1813); *Clio pyramidata* Linnaeus, 1767; *Styliola subula* (Quoy & Gaimard, 1827) and *Hyalocylis striata* (Rang, 1828) tespit edilmiştir. Çalışmada, tespit edilen türlerin ekolojik ve dağılım özelliklerinin yanı sıra, fotoğraflarına da yer verilmiştir.

Anahtar kelimeler: Finike, denizaltı dağları, pelajik Gastropoda, Türkiye

References

Aker, V., Özel, İ., Pulat, İ. (2007) Some pelagic Gastropoda species determined on the Aegean Sea coasts. *Turkish Journal of Aquatic Life* 3-5(5-8): 1 (in Turkish).

Aksu, A.E., Hall, J., Yaltırak, C. (2009) Miocene-recent evolution of Anaximander Mountains and Finike Basin at the junction of Hellenic and Cyprus Arcs, eastern Mediterranean. *Marine Geology* 258: 24-47.

Beu, A.G. (2017) Evolution of *Janthina* and *Recluzia* (Mollusca: Gastropoda: Epitoniidae). *Records of the Australian Museum* 69(3): 119-222.

Bouchet, P. (2006) The Magnitude of Marine Biodiversity. In: The Exploration of Marine Biodiversity: Scientific and Technological Challenges, (ed., Duarte, C.M.) Fundación BBVA, Bilbao, pp. 31-62.

Buzzurro, G., Greppi, E. (1996) The Lessepsian molluscs of Tasucu (South-East Turkey). *La Conchiglia* 3-22.

Churchill, C.K.C., Foighil, D.Ó., Strong, E.E., Gittenberger, A. (2011a) Females floated first in bubble-rafting snails. *Current Biology* 21: 802-803.

Churchill, C.K.C., Strong, E., Foighil, D.Ó. (2011b) Hitchhiking juveniles in the rare neustonic gastropod *Recluzia* cf. *jehennei* (Janthinidae). *Journal of Molluscan Studies* 77: 441-444.

Cita, M.B., Ryan, W.B.F., Paggi, L. (1981) Prometheus mud breccia. An example of shale diapirism in the western Mediterranean Ridge. *Annales Géologique des Pays Helléniques* 3: 543-570.

Coll, M., Piroddi, C., Steenbeek, J., Kaschner, K., Ben Rais Lasram, F., Aguzzi, J., Ballesteros, E., Bianchi, C.N., Corbera, J., Dailianis, T., Danovaro, R., Estrada, M., Froglia, C., Galil, B.S., Gasol, J.M., Gertwagen, R., Gil, J., Guilhaumon, F., Kesner-Reyes, K., Kitsos, M.S., *et al.* (2010) The biodiversity of the Mediterranean Sea: Estimates, patterns, and threats. *PLoS One* 5(8): e11842.

Çevik, C., Kıdeyş, A., Toklu, B., Ergüden, D., Sarıhan, E. (2006) New pelagic Gastropoda species encountered on the Turkish coast on the Levant Sea. *Turkish Journal of Veterinary & Animal Science* 30: 151-157.

Demir, M. (2003) Shells of mollusca collected from the seas of Turkey. *Turkish Journal of Zoology* 27: 101-140.

Forbes, E. (1844) Report on the Mollusca and Radiata of the Aegean Sea, and on their distribution, considered as bearing on geology. In: Report of the Thirteenth Meeting of the British Association for the Advancement of Science Held at Cork in August 1843, London, pp. 130-193.

Georgieva, M.N., Little, C.T.S., Maslennikov, V.V., Glover, A.G., Ayupova, N.R., Herrington, R.J. (2021) The history of life at hydrothermal vents. *Earth-Science Reviews* 217: 103602.

Janssen, A.W. (2012) Late quaternary to recent holoplanktonic mollusca (Gastropoda) from bottom samples of the eastern Mediterranean Sea: systematics, morphology. *Bollettino Malacologico* 48(9): 1-105.

Janssen, A.W., Burridge, A.K., Mekkes, L., Peijnenburg, K.T.C.A. (2018) History of the *Clio pyramidata*-complex (Mollusca, Gastropoda, Euthecosomata, Cliidae) in the Atlantic Ocean, restoring its original concept. *Basteria* 82(4-6): 83-102.

Lalli, C.M., Gilmer, R.W. (1989) Pelagic Snails: the Biology of Holoplanktonic Gastropod Mollusks. Stanford University Press, Stanford.

León, P., Bednaršek, N., Walsham, P., Cook, K., Hartman, S.E., Wall-Palmer, D., Hindson, J., Mackenzie, K., Webster, L., Bresnan, E. (2020) Relationship between shell integrity of pelagic gastropods and carbonate chemistry parameters at a Scottish Coastal Observatory monitoring site. *ICES Journal of Marine Science* 77(1): 436-450.

Lonsdale, P. (1977) Clustering of suspension-feeding macrobenthos near abyssal hydrothermal vents at oceanic spreading centers. *Deep-Sea Research* 24: 857-863.

Moreno-Alcántara, M. (2019) Atlantidae (Pterotracheoidea) of the northeast Pacific. *Zoosymposia* 13: 139-146.

Moreno-Alcántara, M., Giraldo, A., Aceves-Medina, G. (2017) Heteropods (*Gastropoda: Pterotracheoidea*) identified along a coastal-oceanic transect in the Columbian Pacific. *Bulletin of Marine and Coastal Research* 46(2): 175-181.

OBIS (2022) Ocean Biodiversity Information System. Available at: https://obis.org/ (accessed 18 Aug 2022).

Olu-Le Roy, K., Sibuet, S., Fiala-Medioni, A., Gofas, S., Salas, C., Mariotti, A., Foucher, J.P., Woodside, J. (2004) Cold seep communities in the deep eastern Mediterranean Sea: Composition, symbiosis and spatial distribution on mud volcanoes. *Deep Sea Research* Part 1 51: 1915-1936.

Ostroumoff, A. (1896) Dredging and plankton reports from the "Thessaloniki" Expedition. *Bulletin de l'Academie Imperiale des Sciences de St. Petersbourg* 5: 33-92 (in Russian).

Öztürk, B. (2009) Marine protected areas in the high seas of the Aegean and Eastern Mediterranean Seas, some proposals. *Journal of the Black Sea/Mediterranean Environment* 15: 69-82.

Öztürk, B., Doğan, A., Bitlis-Bakir, B., Salman, A. (2014) Marine molluscs of the Turkish coasts: An updated checklist. *Turkish Journal of Zoology* 38: 832-879.

Öztürk, B., Topcu, N.E., Topaloglu, B. (2010) A preliminary study on two seamounts in the eastern Mediterranean Sea. *Rapport de la Commission International pour l'Exploration Scientifique de la Mer Méditerranée* 39: 620.

Öztürk, B., Topçu, E., Topaloglu, B. (2012) The Submarine Canyons of the Rhodes Basin and the Mediterranean Coast of Turkey. In: Mediterranean Submarine Canyons: Ecology and Governance, (ed., Wurtz, M.), IUCN, Gland and Malaga, pp. 65-71.

Paull, C.K., Hecker, B., Commeau, R., Freeman-Lynde, R.P., Neumann, C., Corso, W.P., Golubic, S., Hook, J.E., Sikes, E., Curray, J. (1984) Biological communities at the Florida escarpment resemble hydrothermal vent taxa. *Science* 226: 965-967.

Ponder, W.F., Lindberg, D.R. (eds.) (2008) Phylogeny and Evolution of the Mollusca. University of California Press, Berkeley.

Raineault, N.A., Ramey-Balci, P.A., Shank, T.M., Bors, E., Duman, M., Ürkmez, D., Tüzün, S. (2013) Exploration of the Anaximander Mountains: Mud volcanoes, cold-seep communities, and cold water corals. *Oceanography* Supplement 26(1): 30-35.

Rampal, J. (2011) Clés de détermination des Thecosomata (Pteropoda) (Mollusca Opisthobranchia Holoplanctoniques) de Méditerranée et de l'Atlantique Eurafricain. *Revue des Travaux de l'Institut des Pêches maritimes* 37: 369-389.

Ritt, B., Desbruyères, D., Caprais, J.C., Gauthier, O., Ruffine, L., Buscail, R., Olu-Le Roy, K., Sarrazin, J. (2012) Seep communities from two mud volcanoes in the deep eastern Mediterranean Sea: Faunal composition spatial patterns and environmental control. *Marine Ecology Progress Series* 466: 93-119.

Salas, C., Woodside, J. (2002) *Lucinoma kazani* n.sp. (Mollusca: Bivalvia): evidence of a living benthic community associated with a cold seep in the Eastern Mediterranean Sea. *Deep-Sea Research I* 49: 991-1005.

Shank, T.M., Herrera, S., Cho, W., Roman, C.N., Croff Bell, K.L. (2011) Exploration of the Anaximander mud volcanoes. *Oceanography* 24 (Suppl): 22-23.

Sibuet, M., Olu, K. (1998) Biogeography, biodiversity and fluid dependence of deep-sea cold-seep communities at active and pasive margins. *Deep-Sea Research II* 45: 517-567.

Suárez-Morales, E., Gasca, R., Castellanos, I. (2009) Pelagic Gastropods. In: Marine Biodiversity of Costa Rica, Central America, (eds., Wehrtmann, L.S., Cortés, J.), Springer, Dordrecht, pp. 357-369.

Teker, S., Gökoğlu, M., Julian, D. (2017) First record of *Janthina globosa* Swainson, 1822 (Mollusca, Gastropoda) and *Prostheceraeus giesbrechtii* Lang, 1884 (Platyhelminthes) in the Gulf of Antalya. *Natural and Engineering Science* 2(I): 6-10.

Ürkmez, D. (2021) Finike (Anaximander) Seamounts: A View Meiobenthic Assemblages in the Cold Leak Areas of the E/V Nautilus Expedition. In: Extreme Marine Environments of Turkey, (eds., Öztürk, H., Alkan, G.), Turkish Marine Research Foundation, Publication no: 61, İstanbul, Türkiye, pp. 40-51 (in Turkish).

Van Aartsen, J.J., Kinzelbach, R. (1990) Marine molluscs from the Iztuzu beach near Dalyan (Mediterranean coast of Turkey). *Zoology in the Middle East* 4: 103-112.

Van der Spoel, S. (1967) Euthecosomata, a Group with Remarkable Developmental Stages (Gastropoda, Pteropoda). J. Noorduijn, Gorinchem.

Vanreusel, A., Andersen, A.C., Boetius, A., Connelly, D., Cunha, M.R., Decker, C., Hilario, A., Kormas, K.A., Maignien, L., Olu, K., Pachiadaki, M., Ritt, B., Rodrigues, C., Sarrazin, J., Tyler, P., Van Gaever, S., Vanneste, H. (2009) Biodiversity of cold seep ecosystems along the European Margins. *Oceanography* 22(1): 110-127.

Wall-Palmer, D., Smart, C.W., Hart, M.B., Leng, M.J., Borghini, M., Manini, E., Aliani, S., Conversi A. (2014) Late Pleistocene pteropods, heteropods and planktonic foraminifera from the Caribbean Sea, Mediterranean Sea and Indian Ocean. *Micropaleontology* 60(6): 557-578.

Würtz, M. (2012) Mediterranean Submarine Canyons: Ecology and Governance. IUCN, Gland, Switzerland and Málaga, Spain.

Yokeş, M.B. (2009) Addition to the knowledge of Opisthobranchia from Turkey. *Triton* 20: 5-19.

Zitter, T.A.C., Huguen, C., ten Veen, J., Woodside, J.M. (2006) Tectonic control on mud volcanoes and fluid seeps in the Anaximander Mountains, eastern Mediterranean Sea. *Geological Society of America Special Paper* 409: 615-631.

Zitter, T.A.C., Woodside, J.M., Mascle, J. (2003) The Anaximander Mountains: a clue to the tectonics of soutwest Anatolia. *Geological Journal* 38: 375-394.