
## Bulletin of the British Ornithologists' Club



Volume 139 No. 4 (Online) December 2019

### Bulletin of the British Ornithologists' Club ISSN 2513-9894 (Online) Edited by Guy M. Kirwan Associate Editors: Frank D. Steinheimer; Robert Prŷs-Jones; Lincoln Fishpool Volume 139 Number 4, pages 307–388

#### **CONTENTS**

Club Announcements	307
DECICCO, L. H., BRADY, S. S., HAMILTON, S., HAVIMANA, A., MAPEL, X. M., MCCULLOUGH, J. M., OLSON, K. V., TIGULU, I. G., TRAVERS, S. L., TUGU, A., ANDERSEN, M. J. & MOYLE, R. G. Notes on the birds of Isabel, Solomon Islands, including the first record since 1927 of Island Leaf Warbler <i>Phylloscopus maforensis</i>	311
GOMES, A. M. & LEITE, G. A. A nest of Yellow-margined Flatbill Tolmomyias assimilis	320
ALABAI, M., ESAU, T., KEKEUBATA, E., WANEAGEA, J., MACLAREN, D., MAJOR, R. E. & CALLAGHAN, C. T. First record of Solomons Nightjar <i>Eurostopodus nigripennis</i> for Malaita, with a description of its nest site	325
CHEKE, R.A., BARLOW, C.R. & MANN, C.F. Nesting dark-bibbed female Beautiful Long-tailed Sunbirds <i>Cinnyris pulchellus</i> and occurrence of dark bibs in both sexes of Beautiful Long-tailed and Gorgeous Sunbirds <i>C. melanogastrus</i>	328
SILVA E SILVA, R. & CARLOS, C. J. A Great Frigatebird <i>Fregata minor</i> at Fernando de Noronha archipelago, equatorial Atlantic Ocean	333
LIMA, J. M., GUIMARÃES, D. P. & GUILHERME, E. Notes on bird breeding activity in a lowland forest in south-west Brazilian Amazonia	338
ARNDT, T., COLLAR, N. J. & WINK, M. The taxonomy of <i>Tanygnathus sumatranus</i>	346
VAN GROUW, H. & DEKKERS, W. Various <i>Gallus varius</i> hybrids: variation in junglefowl hybrids and Darwin's interest in them	355
Index to Volume 139 (2019)	372

#### EDITORIAL BOARD

Bruce M. Beehler, Murray Bruce, R. T. Chesser, Edward C. Dickinson, Françoise Dowsett-Lemaire, Steven M. S. Gregory, José Fernando Pacheco, Robert B. Payne, Pamela C. Rasmussen, Cees Roselaar, Thomas S. Schulenberg, Lars Svensson

BOC Office c/o Natural History Museum at Tring, Akeman Street, Tring, Herts. HP23 6AP, UK E-mail: info@boc-online.org Tel. +44 (0)208 8764728 / 07919174898

Registered Charity No. 1169733

#### www.boc-online.org

# Bulletin of the BRITISH ORNITHOLOGISTS' CLUB

Vol. 139 No. 4

Published 16 December 2019

## **CLUB ANNOUNCEMENTS**

The 995th meeting of the Club was held on Monday 16 September 2019 in the upstairs room at the Barley Mow, 104 Horseferry Road, London, SW1P 2EE.

Twenty-eight people were present: Miss H. Baker, Ms. A. H. Belman, Mr P. J. Belman, Mr R. Bray, Mr S. Chapman, Dr R. Cheke, Mr G. de Silva Wijeyeratne, Mr D. J. Fisher, Mr G. M. Kirwan, Mr R. Langley, Mr R. Malin, Dr C. F. Mann, Mr D. J. Montier, Mrs M. Montier, Dr P. Morris (*Speaker*), Ms E. Pilanen, Mr A. Pittman, Dr R. Prŷs-Jones, Mr R. Prytherch, Mr N. J. Redman, Dr P. Rudge, Dr D. G. D. Russell, Mr S. A. H. Statham, Mr C. W. R. Storey (*Chairman*), Ms. Z. Varley, Ms. J. White, Mr P. Wilkinson, Ms. A. Wilson.

Pat Morris gave a talk entitled *The Hastings Rarities—taking the long view*. He explained that is now more than 50 years since hundreds of bird records were dismissed as potentially fraudulent on the grounds that it was unlikely that so many rare species would turn up within a short period of time and a limited area around Hastings, in south-east England. Statistical analysis confirmed a significant difference between the number of records within that area and time compared to other areas of Kent / Sussex, and with later periods. In ornithological terms, it makes limited difference, as many of the suspect species have been found subsequently in the same area. It has long been widely accepted that fraud occurred and that a local taxidermist, George Bristow, was responsible for perpetrating this. Bristow was unable to defend himself, having died, and the taxidermy profession was besmirched. Although protests were made at the time the issue appears closed. However, there remain worrying doubts when the evidence is examined closely. At the same time, in retrospect there may be further evidence to confirm Bristow's guilt. A lively debate followed Pat's talk.

The 996th meeting of the Club was held on Monday 18 November 2019 in the upstairs room at the Barley Mow, 104 Horseferry Road, London SW1P 2EE.

Thirty-four people were present: Dr Tim Birkhead (*Speaker*), Ms. C. Boutle, Mr R. Bray, Cdr. M. B. Casement, RN, Mr S. Chapman, Ms C. Coull, Mr G. de Silva Wijeyeratne, Mr R. Dickey, Ms R. Dunne, Mr D. J. Fisher, Mr M. Grigson, Mr P. Harris, Mr M. Howard, Ms. J. James, Dr C. F. Mann, Mr A. Merritt, Mr G. Micali, Mr D. J. Montier, Mr A. Morgan, Mrs R. Morgan, Ms. A. Nixon, Mr C. Ozog, Dr D. Prŷs-Jones, Dr R. Prŷs-Jones, Dr A. Richford, Dr P. Rudge, Dr D. G. D. Russell, Mr J. Salmon, Mr S. A. H. Statham, Mr C. W. R. Storey (*Chairman*), Dr J. Verhelst, Mr P. Ward, Ms. J. White, Mr P. Wilkinson.

Prof. Tim Birkhead gave a talk entitled *The wonderful Mr Willughby—the start of scientific ornithology*. The first scientific bird book was *The ornithology of Francis Willughby*, named in Willughby's honour by his friend John Ray after Willughby's death at the age of just 36 in 1672. These two men were pioneers of the scientific revolution and changed the way we think about birds. Until recently it was widely assumed that Ray was the brains and Willughby a mere 'talented amateur', but after a decade of research Tim has been able to show that Willughby was every bit as brilliant as his co-author and friend John Ray. In his talk he told the story of Willughby's short but spectacularly productive life—a story every ornithologist should know. Those wishing to learn more can consult the following two books on the topic that Tim has produced: Birkhead, T. R. (ed.) 2016. *Virtuoso by nature: the scientific worlds of Francis Willughby*. Brill, Leiden (contributions by specialists on different aspects of Willughby's life and work); and Birkhead, T. 2018. *The wonderful Mr Willughby: the first true ornithologist*. Bloomsbury Publishing, London.

## Report on the joint meeting on *Neotropical birds* with the Neotropical Bird Club and Natural History Museum, in the Flett Theatre, NHM, London, 26 October 2019

For the third time in nine years, these three organisations came together to spend a day reflecting on the biology and conservation of the astonishingly diverse Neotropical avifauna. Whereas the morning session focused on critical conservation needs in three diverse areas of South America, the afternoon comprised three more wide-ranging talks on avian biology, encompassing mimicry, behavioural physiology, and discoveries, including new species, feats of vagrancy, remarkable behaviour, etc. We were particularly fortunate to have one of Brazil's foremost ornithologists, Luís Fábio Silveira, to open the event by delivering an outstanding plenary lecture on a key threatened area, the Pernambuco Centre of Endemism, in relation to which he currently holds a major grant to research conservation requirements. This was followed by a succession of

© 2019 The Authors; This is an open-access article distributed under the terms of the Creative Commons Attribution-NonCommercial Licence, which permits unrestricted use, distribution, and reproduction in any medium, provided the original author and source are credited.

## Luis Fábio Silveira (University of São Paulo, Brazil)

Avoiding extinctions in the most threatened area in the Neotropics: the Pernambuco Centre of Endemism, Brazil

The Brazilian Atlantic Forest is a hotspot with very rich biodiversity but also a high level of deforestation and degradation. The Pernambuco Centre of Endemism (PCE), originally distributed to the north of the São Francisco River in the states of Paraíba, Alagoas and Pernambuco, is today the most endangered Atlantic Forest region and one of the most threatened ecosystems in the world, as only tiny and isolated habitat fragments remain (c.3% of its original distribution). Moreover, this is also the least studied Atlantic Forest region. Whereas in recent years four bird species there have been recognised as extinct, new bird and mammal species are still being described. Our lack of knowledge concerns not only the composition of the biodiversity, but also 'where' and 'why' it is concentrated. It is therefore essential to not only research the taxonomy and systematics of birds and mammals in the PCE, much of which is at risk of being lost before scientific recordings can be made, but also to use this knowledge to propose and apply conservation management practices, and to communicate the results of this research and the importance of the PCE to the general public.

## Christian Devenish (Manchester Metropolitan University)

## Conservation of dry-forest endemic birds in north-west Peru

Conservation ecologists face the dual challenge of working with difficult-to-study species and providing ecological metrics to support both global conservation efforts and local conservation management prescriptions. Christian presented metrics identifying distributions, site-level and global abundance, site-contextualised habitat requirements, and threat analyses for dry-forest endemic birds in the globally important Tumbes region of Peru. Results from his field studies revealed extreme variation in abundance within species across the study area, although species' broad distributions were generally congruent. From this, Christian has been able to recommend key sites for the conservation of threatened Tumbes endemics, including extensions of existing protected areas and unprotected sites, especially in the south of their ranges. Threats and opportunities were discussed within the local economic context, especially export agriculture and farming communities. His research has recently been published as a policy document by the Peruvian National Parks authority, and is available at: http://sis.sernanp.gob.pe/biblioteca/?publicacion=1917.

## Martin Schaefer (Fundación Jocotoco: www.joctoco.org)

## Using science to protect Ecuador's most threatened birds

Private reserves are effective in protecting threatened biodiversity, yet their owners rarely use science to direct their conservation activities. Martin's talk presented 13 years of ecological work on the globally threatened El Oro Parakeet Pyrrhura orcesi and Pale-headed Brush Finch Atlapetes pallidiceps in Ecuador. Via targeted conservation actions, Fundación Jocotoco has quadrupled the population of Pale-headed Brush Finch within nine years. Their work has also elucidated the truly cooperative breeding system of El Oro Parakeet, mirroring other Pyrrhura species. Cooperative breeding is characterised by delayed nesting and the effective population size is low, with only 42% of adults reproducing in any given season. Moreover, the distributional range of this species has shifted a dramatic 300 m elevationally within just 30 years. Genetic data show that even forested valleys can become dispersal barriers. These data have permitted Fundación Jocotoco to adjust reserve design in order to protect this endangered species and many other endemics in Ecuador.

## Alexander Lees (Manchester Metropolitan University)

## Diversity in avian mimicry

Apparent cases of visual mimicry—where the plumage of one species converges on that of another unrelated species, are surprisingly common in birds and especially prevalent in the Neotropics. Alex's talk gave an overview of the different forms of mimicry, such as Müllerian, aggressive and Batesian mimicry, which are suspected to occur in birds, and highlighted the cutting-edge science being used to uncover these patterns.

## Samuel Jones (Royal Holloway London)

### The physiology / behaviour nexus in a Central American cloud forest songbird, the Black-headed Nightingale-Thrush Catharus mexicanus

Very little is known concerning how energy usage relates to season and behaviour in tropical species. Tropical birds are known, however, to have lower metabolisms than temperate species, suggested to be a product of 'slower' lifestyles (such as smaller clutch sizes and greater adult survival). Using a variety of behavioural and physiological techniques, Samuel has explored seasonal shifts in territorial behaviour and physiology in Black-headed Nightingale-Thrushes Catharus mexicanus, a Central American cloud forest endemic. His study has offered an intriguing insight into the energy costs of long periods (often 5-6 months) of intense territorial defence, and how energy usage may shift with season in other tropical forest songbirds.



#### Joseph Tobias (Imperial College London)

Frontiers of knowledge: a quarter-century of Neotropical discovery

The launch of the Neotropical Bird Club coincided with a period of intense ornithological exploration by field ornithologists, birders and sound-recordists. Unsurprisingly, the 25-year period since has witnessed some dramatic discoveries, from new species to staggering range extensions and unexpected taxonomic changes. Joe's talk showcased the most spectacular of these discoveries from around the Neotropical region, and made some predictions as to what we might expect from the next quarter century.

Robert Prŷs-Jones

#### Changes among Associate Editors

After eight years as an Associate Editor of Bull. Brit. Orn. Cl., with this issue we bid farewell to Frank Steinheimer. Frank now heads one of the largest natural history collections in Germany, based at Martin Luther University Halle-Wittenberg. This university institute has been managed by Frank for 11 years, but his duties have increased tremendously in recent years due to engagement with several large third-partyfunded projects, the planning of a public museum and new magazine spaces, as well as his political engagements (Frank is a member of Halle's environmental council). We thank Frank most warmly for his considerable contributions to the Bulletin, especially his knowledge of zoological nomenclature.

In his stead, the Club has been fortunate to engage the assistance of Lincoln Fishpool as a new Associate Editor, and he has already been involved with the Bulletin's workload since June 2019. Fishpool began his professional life as an entomologist, working on a number of agricultural pest problems in different parts of Africa, during which time his interest in Afrotropical ornithology steadily grew. In 1993 he joined BirdLife International to coordinate their then Important Bird Areas (IBA) programme for Africa and was lead editor of the resulting directory of sites, published in 2001. Part of his subsequent role for BirdLife included membership of their taxonomic working group, in which capacity he contributed to the HBW and BirdLife International illustrated checklist of the birds of the world (2014, 2016). With a particular interest in African bulbuls, he co-authored the account of the Pycnonotidae for HBW and has published several papers on the group. Now retired, he maintains an interest in the taxonomy of Afrotropical birds and in birding in the region.

#### Errata and Addenda

In Bull. Brit. Orn. Cl. 139(3): 215–227, as a result of an inadvertent substitution by the lead author, the version of Sydenham Edwards' picture of the Harlequin Hummingbird that appears in Fig. 6 of the published paper (p. 221) is in fact not that from Audebert & Vieillot (1802), but rather the very similar one from Lesson (1829, pl. 72). This has no wider implications for any argument presented in the text.

In Bull. Brit. Orn. Cl. 139(3): 272, the legend to Fig. 2 should read: Figure 2. (a) Red-legged Brushturkey Talegalla jobiensis and (b) Thick-billed Ground Pigeon Trugon terrestris, camera trapped in the Lake Kutubu WMA. (c) New Guinea Vulturine Parrot Psittrichas fulgidus, photographed on the Agogo Range. (d) Greater Melampitta Megalampitta gigantea, camera trapped on the Agogo Range. In addition, since publication, Brown Quail Coturnix ypsilophora (August 2019) and Golden-backed Whistler Pachycephala aurea (December 2019) have been recorded in disturbed habitats at Moro, bringing the Lake Kutubu WMA tally to 218 species.

#### REFEREES

I am grateful to the following, who have reviewed manuscripts submitted to the Bulletin during the last year (those who refereed more than one manuscript are denoted by an asterisk in parentheses): Juan Ignacio Areta, Bruce M. Beehler (\*), Tim Birkhead, K. David Bishop, Walter Boles, Vincent Bretagnolle, Michael Brooker, Rod Cassidy, Alice Cibois, Nigel Cleere, Nigel J. Collar, Marco Aurélio Crozariol, Nicholas Daudt, Ron Demey (\*), Edward C. Dickinson, Paul Donald, Simon Dowell, R. J. Dowsett (\*), Guy Dutson, Chris Filardi (\*), Brian Finch, Clemency Fisher, L. D. C. Fishpool, Harold F. Greeney, Floyd Hayes, David Holyoak, Colin Jackson, David James, Justin Jansen, Flemming Pagh Jensen, Leo Joseph, Peter Lack, Łukasz Ławicki, Mary LeCroy, Yang Liu, Wayne Longmore, Jeff Marks, R. McGowan, Michael Mills, Mark O'Brien, Jente Ottenburghs, Michael Patten, Manuel Plenge, Thane Pratt (\*), Robert Prŷs-Jones (\*), Roger Safford, Richard Schodde (\*), Manuel Schweizer, Frank Steinheimer (\*), Bert Theunissen, Magnus Ullman and André Weller. – The Hon. Editor

#### FORTHCOMING MEETINGS

#### See also BOC website: http://www.boc-online.org

BOC MEETINGS are open to all, not just BOC members, and are free.

© 2019 The Authors; This is an open-access article distributed under the terms of the (cc) Creative Commons Attribution-NonCommercial Licence, which permits unrestricted use, distribution, and reproduction in any medium, provided the original author and source are credited.



Evening meetings are in an upstairs room at The Barley Mow, 104 Horseferry Road, Westminster, London SW1P 2EE. The nearest Tube stations are Victoria and St James's Park; and the 507 bus, which runs from Victoria to Waterloo, stops nearby. For maps, see http://www.markettaverns.co.uk/the barley mow.html or ask the Chairman for directions.

The cash bar opens at 6.00 pm and those who wish to eat after the meeting can place an order. Talks start at 6.30 pm and, with questions, last c.1 hour.

#### Monday 23 March 2020–6.30 pm–Beth Okamura–How birds shape freshwater biodiversity.

Abstract. – Ever wondered how volcanic islands, garden ponds and gravel pits develop a rich biota? Or why rowan trees grow near pines? The answers in part involve patterns of bird visitations. Darwin appreciated that avian activities might help to explain the widespread distributions of taxa that live in disjunct habitats. This conundrum famously led him to examine the attachment and survival of recently hatched snails on ducks' feet. This talk will consider how our understanding of dispersal of freshwater invertebrates has improved since Darwin's era. I will particularly focus on evidence for waterbird-mediated dispersal of freshwater animals that are poorly known but that have substantial ecological and practical impactscolonial invertebrates called bryozoans (or 'moss animals') and their myxozoan parasites ('slime animals'). I will illustrate how these unappealingly-named animals serve as 'model systems' that demonstrate the profound effect of waterbird movements on the development and dynamics of freshwater communities, and consequent impacts on water supply and emerging fish diseases.

Biography.—Beth Okamura is a Merit Researcher at the Natural History Museum, London. Prior to this she held positions at the Univ. of Oxford and Bristol, before becoming a Prof. in Aquatic Biology at the Univ. of Reading. Her Ph.D. from the Univ. of California, Berkeley, focused on the ecology and evolution of marine invertebrates, but her move to Oxford led to her long-term interests in how animals that live in isolated lakes and ponds manage to disperse and persist across the landscape. She has particular interests in the role of waterbirds as vectors of dispersal-a question that she is now beginning address in new ways by analysing DNA contained in faeces of ducks, geese and godwits (Limosa spp.).

#### Monday 18 May 2020-6.30 pm-Speaker and title to be announced.

#### Friends of the BOC

The BOC has from 2017 become an online organisation without a paying membership, but instead one that aspires to a supportive network of Friends who share its vision of ornithology-see: http://boc-online.org/. Anyone wishing to become a Friend of the BOC and support its development should pay UK£25.00 by standing order or online payment to the BOC bank account:

Barclays Bank, 16 High Street, Holt, NR25 6BQ, Norfolk Sort Code: 20-45-45 Account number: 53092003 Account name: The British Ornithologists' Club

Friends receive regular updates about Club events and are also eligible for discounts on the Club's Occasional Publications. It would assist our Treasurer, Richard Malin (e-mail: rmalin21@gmail.com), if you would kindly inform him if you intend becoming a Friend of the BOC.

#### The Bulletin and other BOC publications

Since volume 137 (2017), the Bulletin of the BOC has been an online journal, published quarterly, that is available to all readers without charge. Furthermore, it does not levy any publication charges (including for colour plates) on authors of papers and has a median publication time from receipt to publication of five to six months. Prospective authors are invited to contact the Bulletin editor, Guy Kirwan (GMKirwan@ aol.com), to discuss future submissions or look at http://boc-online.org/bulletin/bulletin-contributions. Back numbers up to volume 136 (2016) are available via the Biodiversity Heritage Library website: www. biodiversitylibrary.org/bibliography/46639#/summary; vols. 132–136 are also available on the BOC website: http://boc-online.org/

BOC Occasional Publications are available from the BOC Office or online at info@boc-online.org. Future BOC-published checklists will be available from NHBS and as advised on the BOC website. As its online repository, the BOC uses the British Library Online Archive (in accordance with IZCN 1999, Art. 8.5.3.1).

© 2019 The Authors; This is an open-access article distributed under the terms of the Creative Commons Attribution-NonCommercial Licence, which permits unrestricted use, distribution, and reproduction in any medium, provided the original author and source are credited.



## Notes on the birds of Isabel, Solomon Islands, including the first record since 1927 of Island Leaf Warbler Phylloscopus maforensis

by Lucas H. DeCicco, Serina S. Brady, Sati Hamilton, Adrian Havimana, Xena M. Mapel, Jenna M. McCullough, Karen V. Olson, Ikuo G. Tigulu, Scott L. Travers, Albert Tugu, Michael J. Andersen & Robert G. Moyle

Received 19 February 2019; revised 26 August 2019; published 16 December 2019 http://zoobank.org/urn:lsid:zoobank.org:pub:3C229B98-F44A-47C1-BEFD-9975639A0304

SUMMARY.-The birds of the Solomon Islands have received ample historical attention by explorers, collectors and researchers. Despite this, knowledge of the region's avifauna is categorised by BirdLife International as 'poor' and multiple new populations of birds have been found in recent years, highlighting our incomplete knowledge of the region's avifauna. Here, we present new information on the elevational occurrence, abundance and natural history for ten bird species we observed on Isabel Island. The data we present are based on three weeks of field work at three field sites that included the restricted montane forests above 1,000 m elevation on the Kubonitu-Sasari massif. In this poorly known montane area we observed multiple Island Leaf Warblers Phylloscopus maforensis for the first time since it was discovered on Isabel in 1927.

Archipelagos in the South Pacific are high in inter-island species diversity and endemicity. They have contributed to the development of influential theories of evolution, including speciation dynamics and island biogeography (e.g. Mayr 1942, MacArthur & Wilson 1967, Mayr & Diamond 2001). Yet our knowledge of the South Pacific avifauna is incomplete, exemplified by recent discoveries of new populations of birds (DeCicco et al. in review, Univ. of Kansas unpubl.) and our understanding of the regional avifauna was categorised as 'poor' by BirdLife International (2015).

The Solomon Islands have a complex and varied geological history that has resulted in a diverse and highly endemic fauna. This archipelago, spanning nearly 1,500 km from north-west to south-east, is oceanic in origin, having never been connected to a continental landmass (Petterson et al. 1999). At times of lower sea levels during the last glacial maximum (e.g. Wickler & Spriggs 1988) some of the major islands were joined to form larger landmasses-e.g., Buka, Bougainville, Choiseul, and Isabel were connected, producing a single landmass termed 'Greater Bukida' (Mayr & Diamond 2001). Connectivity among these islands manifests itself in patterns of shared biodiversity. Isabel shares most of its avifauna at the species and subspecies levels with nearby Choiseul and Bougainville (Kaestner 1987, Mayr & Diamond 2001, Dutson 2011). These patterns contrast starkly with the much higher levels of single-island endemism found on those parts of the Solomon archipelago that do not have a history of connectivity (e.g. Makira Island).

Isabel Island (also known as Santa Isabel, Santa Ysabel, Ysabel, or Bugotu) is the fourth largest island in the Solomon archipelago encompassing 4,095 km<sup>2</sup> (Mayr & Diamond 2001). Isabel comprises primarily low-elevation tropical forest with a small area of distinct mossy, montane forest above 1,000 m in the south, on the Kubonitu-Sasari massif (nomenclature follows Whitmore 1969, but spelling changed to Kubonitu to reflect common local usage;

© 2019 The Authors; This is an open-access article distributed under the terms of the Creative Commons Attribution-NonCommercial Licence, which permits unrestricted use, distribution, and reproduction in any medium, provided the original author and source are credited.



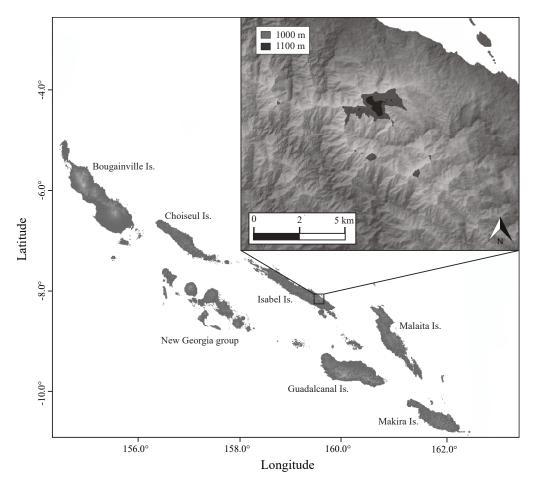


Figure 1. Map of the Kubonitu-Sasari massif (inset), Isabel Island, Solomon Islands, highlighting areas above 1,000 m (4.2 km<sup>2</sup>) and above 1,100 m (0.7 km<sup>2</sup>). Mossy montane forests occur above 1,000 m and Island Leaf Warbler *Phylloscopus maforensis* appears to be restricted to this elevation on Isabel Island.

Fig. 1). This massif is the highest elevation on Isabel at 1,186 m. The first bird specimens from Isabel were collected in 1838 (Mayr & Diamond 2001) and further collections of its birds were made in the late 1800s (summarised by Tristram 1892, 1894, 1895). In 1900, A. S. Meek made a thorough collection of 58 bird species from Isabel (Rothschild & Hartert 1902). Members of the American Museum of Natural History's (AMNH) Whitney South Sea Expedition visited Isabel in September 1927 and were the first to collect birds in the highlands (Beck 1927, Drowne 1927, Mayr 1935, Mayr & Diamond 2001). More recently, Webb (1992) and Kratter et al. (2001) summarised and updated information on the avifauna of Isabel-Webb (1992) focused on new information from his field observations across the island in 1986–88 and Kratter et al. (2001) on lowland coastal forests in 1997–98. The mossy montane forests of the Kubonitu-Sasari massif were visited by ornithologists only twice previously, first by the Whitney Expedition and later by Webb (1992). Dutson (2011) summarised much of this information in his field guide, Birds of Melanesia.

Here, we present information that adds to our knowledge of occurrence and elevational abundance of select bird species on Isabel. These data stem from field work on Isabel during a survey of the land vertebrates of the Solomon Islands led by the Univ. of Kansas, the

© 2019 The Authors; This is an open-access article distributed under the terms of the Creative Commons Attribution-NonCommercial Licence, which permits unrestricted use, distribution, and reproduction in any medium, provided the original author and source are credited.





Figure 2. Examples of mossy montane forest on the Kubonitu-Sasari massif, Isabel Island, Solomon Islands (Lucas H. DeCicco)

Univ. of New Mexico, and Ecological Solutions Solomon Islands in 2018. The information we present improves our knowledge of distribution, abundance and ecology of birds in the region, and on Isabel.

## Methods

We spent three weeks on Isabel at three sites: the headwaters of the Kolosita River (7–15 June; 08.159°S, 159.546°E, 550–650 m elevation), Gnulahage and Kolomola villages (6 June and 15-20 June; 08.129°S, 159.538°E, 0-30 m), and the Kubonitu-Sasari massif (12 June and 22-26 June 2018; 10.564°S, 161.905°E, 1,050-1,160 m). These sites permitted us to survey three general habitats: lowland riparian and gardens / coconut plantations (Gnulahage and Kolomola villages), mid-elevation primary hill forest (headwaters of the Kolosita River), and mossy montane forest (above 1,000 m on the Kubonitu-Sasari massif). We accessed the Kubonitu-Sasari massif via Kolomola village, 5.5 km north-northwest of the massif. Our surveys consisted of daily field observations, audio recordings and daily mist-netting using up to 25 12-m nets per site.

We reference audio recordings made during our field work and archived at the Cornell Lab of Ornithology's Macaulay Library (www.macaulaylibrary.org). Specimens and their associated genetic material and parasites taken during this work are deposited at the Univ. of Kansas Natural History Museum, Lawrence, and the Museum of Southwestern Biology, Univ. of New Mexico, Albuquerque. These specimen vouchers provide a manifold record of the avifauna and will be used in ongoing work on the systematics and evolutionary biology of avifauna of the Solomon Islands. We follow the nomenclature and taxonomy of Gill & Donsker (2019).

© 2019 The Authors; This is an open-access article distributed under the terms of the Creative Commons Attribution-NonCommercial Licence, which permits unrestricted use, distribution, and reproduction in any medium, provided the original author and source are credited.



## Results

Our observations over three weeks of field work recorded 64 species of birds on Isabel Island, from coastal and disturbed lowland habitats to mature mid-montane forest and mossy montane forest above 1,000 m. Our observations from the highlands are of particular note because they provide (1) a modern assessment of the avifauna of this poorly known area and (2) comparison to our observations of the avifauna of mature mid-elevation hill forests. Contradictory reports in the literature claim the highest point on Isabel is either Mt. Sasari or Mt. Kubonitu (e.g. Whitmore 1969, cf. Webb 1992). To limit further confusion, we follow Whitmore (1969) and refer to the highest single area as the Kubonitu-Sasari massif and the highest elevation as 1,186 m based on SRTM elevation raster data (USGS) accessed using the R (R Core Team 2014) package 'elevatr' (Hollister & Shah 2017). On Isabel, approximately 4.2 km<sup>2</sup> of land lies above 1,000 m and just 0.7 km<sup>2</sup> of land is above 1,100 m in a single area centred on the Kubonitu-Sasari massif (calculated using a custom script in R; Fig. 1). We noted distinct habitat transitions around 1,000 m at which point the forest structure changed, with smaller trees and dense moss growing on tree trunks and branches. Above 1,000 m, moss and epiphytic growth thickened and trees were shorter and the canopy more open. At c.1,100 m habitat transitioned to stunted mossy montane forest including large ferns with a dense contiguous layer of moss covering all surfaces from outer tree branches to the forest floor (Fig. 2). Dense native scrambling bamboo tangles (see Whitmore 1969) were common in openings at this elevation and there was thick understorey growth. Topographically this area was extremely steep, a characteristic also noted by Drowne (1927: 196): 'All this country consists of knife-like ridges and deep canyons...'. The one exception was around the summit itself where there was a small plateau no more than 50 m wide in any direction.

## Species accounts

## **IMITATOR GOSHAWK** Accipiter imitator

LHD observed a single pied morph on 25 June 2018 at 1,100 m in mossy montane forest on a ridge leading to the summit of the Kubonitu-Sasari massif. He obtained good views using binoculars and recorded >5 minutes of its vocalisations, a series of high-pitched keek notes typical of the genus (ML117225041). This rare and elusive species is reported to occur to 1,000 m (e.g. Ferguson-Lees & Christie 2001, Dutson 2011, Debus et al. 2019), making ours the highest-elevation report available. Kratter et al. (2001) considered the species uncommon in the lowlands of Isabel, and Webb (1992) reported two sightings between Bara and Kologaru villages in July 1988 (but see Debus 1995). A. imitator, which occurs on Isabel, Choiseul and Bougainville, is listed as Vulnerable (BirdLife International 2018) and both Dutson (2011) and Gregory (2017) considered it rare and poorly known. Vocalisations were described by Webb (1992) but his identification was questioned by Debus (1995; see also Webb 1995). Kratter et al. (2001) also described the vocalisations based on observations from lowland Isabel and audio recordings archived at the Univ. of Florida bioacoustic collection. However, Dutson (2011: 266) still considered the voice of the species 'poorly known', presumably due to discussion and contradictions in the literature. The field identification of A. imitator vs. Pied Goshawk A. albogularis is not straightforward and the two occur in sympatry on some islands, but A. albogularis has not been confirmed on Isabel (see LeCroy et al. 2001 for a full discussion on the status of A. imitator and A. albogularis, plumage morphs of both species, and summary of vocalisations). The pied-morph A. imitator that LHD observed in 2018 had white underparts with a black back, head and bib. Although both A.

© 2019 The Authors; This is an open-access article distributed under the terms of the Creative Commons Attribution-NonCommercial Licence, which permits unrestricted use, distribution, and reproduction in any medium, provided the original author and source are credited.



*imitator* and *A. albogularis* are polymorphic, only *A. imitator* is known to have a pied morph with a black bib; other pied morphs of both species possess a white throat. Our observation of *A. imitator* at 1,100 m is the highest documented for the species and our audio recordings should clarify some of the confusion regarding the species' vocalisations.

## **CRESTED CUCKOO-DOVE** Reinwardtoena crassirostris

We detected a single vocalising individual (ML118125161) on 26 June 2018 at 1,050 m on a ridge leading to the summit of the Kubonitu-Sasari massif. We did not find the species at lower elevations. On Isabel, Webb (1992) reported the species to occur from the lowlands to 400 m and Kratter *et al.* (2001) considered the species to be uncommon in lowland forest. Our record at 1,050 m provides evidence that it occurs at nearly all elevations on Isabel. This is unsurprising as the species is known at similar, or higher, elevations on other islands throughout its range (e.g. Dutson 2011, Gregory 2017) and was considered to be a bird of hill and montane forests by Mayr (1945).

## WHITE-RUMPED SWIFTLET Aerodramus spodiopygius reichenowi

We observed this species uncommonly around the villages of Kolomola and Gnulahage at *c*.40 m elevation, generally associated with flocks of Uniform *A. vanikorensis* and Glossy Swiftlets *Collocalia esculenta* foraging over open coconut plantations and gardens. Webb (1992) reported the species to be confined to elevations above 700 m on Isabel, but others have also reported it in the lowlands (e.g. Kratter *et al.* 2001) and elsewhere *A. spodiopygius* occurs at all elevations (Dutson 2001, Gregory 2017) making our observations expected.

## FINSCH'S PYGMY PARROT Micropsitta finschii nanina

*M. finschii* was observed from *c*.40 m to at least 650 m in the Kolosita River drainage, but nowhere was it numerous. Our observations agree with those of Kratter *et al.* (2001), who found the species in lowland forests of Isabel, but not with previous suggestions that the species is confined to montane habitat above 900 m (e.g. Webb 1992, Mayr 1945). SH described the species nesting in arboreal termitaria, corroborating Forshaw & Cooper (1989) and Kratter *et al.* (2001). We observed *M. finschii* vocalising near an arboreal termitarium that contained a cavity, but did not observe individuals visiting this termitarium.

## BLACK-FACED PITTA Pitta anerythra anerythra

Uncommon at the Kolosita River site around 600 m, where we estimated up to five individuals daily. During our visit (7–15 June 2018) the species was very vocal both morning and evening (ML11848441, ML118478931) and was strongly associated with dense leafy undergrowth—typically ginger thickets on gentle slopes of drainage bottoms. Endemic to Buka, Bougainville, Choiseul and Isabel, Black-faced Pitta is rare throughout its range (Dutson 2011) and treated as Vulnerable (IUCN). On Isabel, it has been found regularly near Tirotonga village (Dutson 2011); however, Kratter *et al.* (2001) stated that the species is rare in the lowlands and Webb (1992) did not mention it. On Bougainville, *P. anerythra* is thought to be possibly extirpated (Hadden 2004: 180).

## **RED-CAPPED MYZOMELA** Myzomela lafargei

Rare in hill forests along the Kolosita River at 500–700 m where we detected three individuals during nine days of field work. We did not observe the species in the lowlands around Gnulahage and Kolomola villages. In stark contrast, it was one of the most numerous species above 1,000 m on the Kubonitu-Sasari massif where we estimated up to 20 individuals daily. Nearly a century ago, Drowne reported a similar pattern of elevational



abundance: 'the honeysucker [Myzomela] being much more common at above 3,000 feet than below it' (Drowne 1927: 196–197). Kratter et al. (2001) reported the species to vary from rare to common depending on year in the lowlands of Isabel, Webb (1992) thought it ubiquitous and common, primarily in mid-elevation and lowland areas, and Dutson (2011) reported the species as rare on the island. Given this inconsistency in the literature, we suggest that *M. lafargei* is numerous in montane habitat above 1,000 m with possible seasonal or irruptive movements to lower elevations. These potential movements into the lowlands could have been in response to mature flowering trees, which may no longer exist due to recent, largescale logging across lower and middle elevations on Isabel.

## **ORIOLE WHISTLER** Pachycephala orioloides orioloides

Common in mid-elevation forests of the Kolosita River drainage at c.600 m and present to 1,160 m on the Kubonitu-Sasari massif, where it was less numerous than at lower elevations. We did not find the species in disturbed lowland forests around the villages of Kolomola and Gnulahage. Kratter et al. (2001) reported P. orioloides to be uncommon in the lowlands and Webb (1992) asserted that it is confined to above 900 m. Our observations corroborate Kratter et al. (2001), who suggested that the species is uncommon to common at all elevations on Isabel but is probably restricted to intact forest.

## **RUFOUS FANTAIL** Rhipidura rufifrons commoda

We detected just one during nine days of field work along the Kolosita River around 600 m, suggesting that the species is rare in mature hill forest. We did not find it in disturbed coconut plantations and gardens around the villages of Kolomola and Gnulahage. Above 1,000 m along ridges leading to the Kubonitu-Sasari massif the species was common and we estimated up to five individuals daily. Kratter et al. (2001) described R. rufifrons as rare in the lowlands of Isabel, but Webb (1992) considered it common in lowland forests. Drowne (1927) did not note any change in abundance between the lowlands and highlands of Isabel. These conflicting reports suggest that the species is patchily distributed or has vacated lower elevations in recent years.

## **STEEL-BLUE FLYCATCHER** Myiagra ferrocyanea ferrocyanea

Rare in mid-elevation hill forests of the Kolosita River drainage with singles recorded twice during our nine days at this site. It was much more regular on ridges leading to the Kubonitu-Sasari massif at 1,050-1,160 m, where up to three were detected daily. Our observations suggest the species is commoner at higher elevations on Isabel. Webb (1992) and Kratter et al. (2001) considered the species to be uncommon in lowland and montane forests.

## ISLAND LEAF WARBLER Phylloscopus maforensis becki

We found up to four in mossy montane forest around the Kubonitu-Sasari massif between 1,080 and 1,186 m on 12 and 22–26 June 2018. Three of the four were seen only above 1,100 m and were encountered daily during 22-26 June; all were singing and not associated with one another. These three appeared territorial as they were well spaced and only two could be heard at any one time, they were not seen paired, and were present in the same general areas on a daily basis. Non-vocal *Phylloscopus* were not detected. Based on these observations, we estimated at least four territorial, presumably male, P. maforensis within the surveyed area (a single ridge leading to the summit, and the summit of the Kubonitu-Sasari massif). LHD obtained nine audio recordings of the birds' songs (ML118513481, ML118354981, ML118354401, ML118256811, ML118256401, ML118152721, ML118152641,

© 2019 The Authors; This is an open-access article distributed under the terms of the Creative Commons Attribution-NonCommercial Licence, which permits unrestricted use, distribution, and reproduction in any medium, provided the original author and source are credited.



ML118126171, ML118125311). These are the first recordings for the species on Isabel, but no vocal comparison to populations on other islands has been made. None was mist-netted, despite effort. Based on LHD's observations of four individuals over six days, P. maforensis is restricted to mossy montane forest above 1,000 m on Isabel, and primarily above 1,100 m. Surveys at lower elevation (7-15 June, c.600 m) did not detect the species. The species was previously known on Isabel from a single specimen (AMNH 218146) collected by R. H. Beck on 19 August 1927 on or near the summit of the Kubonitu-Sasari massif (Beck 1927, Drowne 1927). Despite surveys of the Kubonitu-Sasari massif by the Whitney South Sea Expedition six days after Beck's visit (e.g. Drowne 1927) and by Webb (1992) the species was not observed (see Mayr 1945, Webb 1992, Kratter et al. 2001, Mayr & Diamond 2001, Dutson 2011). Clement et al. (2018) and Dutson (2011) stated that no recent records are available from Isabel. Our records are the second on Isabel and suggest that it is restricted to mossy montane forest above 1,000 m, an area of less than 5 km<sup>2</sup> around the Kubonitu-Sasari massif (Fig. 1). Hartert (1929) described, based on plumage differences, the subspecies becki from specimens collected on Guadalcanal in July 1927 and restricted this taxon's distribution to Guadalcanal; he did not mention the Isabel specimen, also collected in 1927. Mayr (1935) described, again based on plumage, three additional subspecies of what was then P. trivirgatus in the Solomon Islands, still without mentioning its presence on Isabel. A decade later, Mayr was the first to note the species' occurrence on Isabel, when he extended the range of P. m. becki to include Guadalcanal, Malaita and Isabel (Mayr 1945: 253). Due to a paucity of specimen material, a thorough taxonomic review of the species in the Solomon Islands is lacking. We refer to the species as P. maforensis following Gill & Donsker (2019), although other authorities have split the taxon into multiple species resulting in the Solomons' populations taking the name P. poliocephalus (Pratt & Beehler 2015). Clarity in nomeclature and systematics of this complex demands further study.

## Discussion

Our data increases our understanding of some rare and poorly known bird species in the Solomon Islands, particularly on Isabel. Our observations from the highlands of Isabel (above 1,000 m) provide a modern perspective on elevational abundance of species in this under-studied and remote region. We found some interesting parallels with Drowne's (1927) observations, patterns that have been largely unrecorded in the literature (e.g., greater abundance of Myzomela lafargei in the highlands). Our observations of Phylloscopus maforensis provide the first documentation of the species on Isabel since its discovery in 1927. The lack of information concerning this species is symptomatic of our poor understanding of Isabel's montane avifauna.

Mossy montane forest on Isabel is restricted to an area of c.4.2 km<sup>2</sup> and an elevational envelope of <200 vertical metres. These montane habitats are a product of atmospheric conditions, especially lower temperatures and consistent immersion in the cloud layer (e.g. Still et al. 1999, Foster 2001, Hermes et al. 2018), and are highly susceptible to the effects of climate change. Given the specialised fauna we documented (Univ. of Kansas unpubl. data), the small area, and threat of habitat reduction from climate change, the Kubonitu-Sasari massif should be of special conservation concern. Future surveys of montane fauna in the Solomon Islands, particularly on Isabel, are required to adequately describe the biodiversity in this unique habitat. Modelling and measuring changes in habitat, and habitat association of species, are needed to determine how species distributions may shift in response to climatological factors.

It is important to continue updating our basic knowledge of the distribution and abundance of birds in the Solomon Islands as this provides the building blocks for ongoing

© 2019 The Authors; This is an open-access article distributed under the terms of the Creative Commons Attribution-NonCommercial Licence, which permits unrestricted use, distribution, and reproduction in any medium, provided the original author and source are credited.

 $\odot$   $\odot$ 

and future research in the region. Contributions like the present publication provide a record of change in the status and distribution of the archipelago's avifauna and can inform local conservation work aimed to protect critical habitat. Pressure from logging and mining continues to threaten natural habitats across the Solomons, with a dramatic increase in logging licenses and activities since 2000 (Katovai et al. 2015) and proposals for nickel mines on Isabel starting in 2016 (Allen & Porter 2016). Much of our knowledge of the Solomons avifauna is restricted to species presence or absence on islands, with few data on elevational abundance, ecology, or more detailed aspects of a species' natural history (Diamond 1975, Mayr & Diamond 2001). Additional documentation of basic natural history information is needed, not only on Isabel, but also for the Solomon Islands and Melanesia as a whole.

#### Acknowledgements

We thank members of the communities of Gnulahage and Kolomola for their assistance in the field, guidance, hospitality, and willingness to share their invaluable knowledge of their communal lands, namely: Japhet Tofa, Zephanial Kokili, Eward Fonea, Garoldine Teiara, Alfon Chanal and Donald Kotimana. We thank Agatha Pogha and Leonard Sati for allowing access to communal Veranitu land including the Kubonitu-Sasari massif. We thank Anne Pogha and Delma Ragoso for general assistance of our work on Isabel. Bryce Robinson, Jonathan Hruska and Emily Ostrow kindly provided editorial comments on this note, for which it is much improved. Reviews and edits by Bruce M. Beehler, an annonymous reviewer, and Guy Kirwan were appreciated and greatly improved this manuscript. This work was supported by National Science Foundation grants to RGM (DEB-1557053) and MJA (DEB-1557051) and conducted under research permit RP/2017/001 issued by the Solomon Islands government.

#### References

- Allen, M. G. & Porter, D. J. 2016. Managing the transition from logging to mining in post-conflict Solomon Islands. Extractive Industries & Soc. 3: 350–358.
- Beck, R. H. 1927. Whitney South Sea Expedition of the American Museum of Natural History. Letters and journal of Rollo H. Beck, 1923-1928. Unpublished.
- BirdLife International. 2015. Endemic Bird Area factsheet: Solomon group. http://www.birdlife.org (accessed 9 January 2019).
- BirdLife International. 2018. Accipiter imitator. http://datazone.birdlife.org/species/factsheet/22695553 (accessed 31 December 2018).
- Clement, P., Christie, D. A. & Kirwan, G. M. 2018. Island Leaf-warbler (Phylloscopus poliocephalus). In del Hoyo, J., Elliott, A., Sargatal, J., Christie, D. A. & de Juana, E. (eds.) Handbook of the birds of the world Alive. Lynx Edicions, Barcelona (retrieved from https://www.hbw.com/node/58908 on 22 August 2018).
- Debus, S. J. S. 1995. The morphs of Solomon Islands Accipiter spp. -a comment on Webb (1992). Emu 95: 71-72.
- Debus, S., Kirwan, G. M. & Christie, D. A. 2019. Imitator Goshawk (Accipiter imitator). In del Hoyo, J., Elliott, A., Sargatal, J., Christie, D.A. & de Juana, E. (eds.). Handbook of the birds of the world Alive. Lynx Edicions, Barcelona (retrieved from https://www.hbw.com/node/53061 on 4 January 2019).
- DeCicco, L. H., Klicka, L. B., Campillo, L. C., Tigulu, I. G., Waihuru, J., Tako, R., Sirikolo, A., Mapel, X. M., McCullough J. M., Andersen, M. J. & Moyle, R. G. in review. New distributional records of the Bluefaced Parrotfinch (Erythrura trichroa) in the Solomon Islands. Wilson J. Orn.
- Diamond, J. M. 1975. Distributional ecology and habits of some Bougainville birds (Solomon Islands). Condor 77:14-23.
- Drowne, F. P. 1927. Whitney South Sea Expedition of the American Museum of Natural History. Letters and journal of Frederick P. Drowne, M. D. Oct. 22, 1926-Nov. 4, 1927. Unpublished.
- Dutson, G. 2011. Birds of Melanesia: the Bismarcks, Solomons, Vanuatu and New Caledonia. Christopher Helm, London.

Ferguson-Lees, J. & Christie, D. A. 2001. Raptors of the world. Houghton Mifflin Harcourt, Boston.

Forshaw, J. M. & Cooper, W. T. 1989. Parrots of the world. Blandford, London.

Foster, P. 2001. The potential negative impacts of global climate change on tropical montane cloud forests. Earth Sci. Rev. 55: 73-106.

- Gill, F. & Donsker D. (eds.) 2019. IOC world bird list (v. 9.2). doi:10.14344/IOC.ML.9.2.
- Gregory, P. 2017. Birds of New Guinea: including Bismarck Archipelago and Bougainville. Lynx Edicions, Barcelona.
- Hadden, D. 2004. Birds and bird lore of Bougainville and the north Solomons. Dove Publications, Alderley.
- Hartert, E. 1929. Birds collected during the Whitney South Sea Expedition. VIII. Notes on birds from the Solomon Islands. Amer. Mus. Novit. 364: 1-19.

© 2019 The Authors; This is an open-access article distributed under the terms of the Creative Commons Attribution-NonCommercial Licence, which permits unrestricted use, distribution, and reproduction in any medium, provided the original author and source are credited.



- Hermes, C., Keller, K., Nicholas, R. E., Segelbacher, G. & Schaefer, H. M. 2018. Projected impacts of climate change on habitat availability for an endangered parakeet. PLoS ONE 13: e0191773.
- Hollister, J. W. & Shah T. 2017. elevatr: access elevation data from various APIs. https://github.com/usepa/ elevatr (accessed 9 January 2019).
- Katovai, E., Edwards, W. & Laurance, W. F. 2015. Dynamics of logging in Solomon Islands: the need for restoration and conservation alternatives. Trop. Conserv. Sci. 8: 718–731.
- Kratter, A. W., Steadman, D. W., Smith, C. E., Filardi, C. E. & Webb, H. P. 2001. Avifauna of a lowland forest site on Isabel, Solomon Islands. Auk 118: 472-483.
- Kaestner, P. 1987. Some observations from lowland swamp forest in south Bougainville. Muruk 2: 34–38.
- LeCroy, M., Kratter, A. W., Steadman, D. W. & Webb, H. P. 2001. Accipiter imitator on Isabel Island, Solomon Islands. Emu 101: 151–155.

MacArthur, R. H. & Wilson, E. O. 1967. The theory of island biogeography. Princeton Univ. Press.

- Mayr, E. 1935. Birds collected during the Whitney South Sea Expedition. Descriptions of twenty-five new species and subspecies. Amer. Mus. Novit. 820: 1-6.
- Mayr, E. 1942. Systematics and the origin of species. Columbia Univ. Press, New York.
- Mayr, E. 1945. Birds of the southwest Pacific. Macmillan, New York.
- Mayr, E. & Diamond, J. 2001. The birds of northern Melanesia: speciation, ecology & biogeography. Oxford Univ. Press, New York.
- Petterson, M. G., Babbs, T., Neal, C. R., Mahoney, J. J., Saunders, A. D., Duncan, R. A., Tolia, D., Magu, R., Qopoto, C., Mahoa, H. & Natogga, D. 1999. Geological-tectonic framework of Solomon Islands, SW Pacific: crustal accretion and growth within an intra-oceanic setting. Tectonophysics 301: 35-60.

Pratt, T. K. & Beehler, B. M. 2015. Birds of New Guinea. Second edn. Princeton Univ. Press.

- R Development Core Team. 2014. A language for statistical computing. R Foundation for Statistical Computing, Vienna.
- Rothschild, W. & Hartert, E. 1902. List of a collection of birds made on Ysabel Island in the Solomon group by Mr. A. S. Meek. Novit. Zool. 9: 581-594.
- Still, C. J., Foster, P. N. & Schneider, S. H. 1999. Simulating the effects of climate change on tropical montane cloud forests. Nature 398: 608-610.
- Tristram, C. H. B. 1892. On two small collections of birds from Bugotu and Florida, two of the smallest Solomon Islands. Ibis 6: 293-297.
- Tristram, C. H. B. 1894. On some birds from Bugotu, Solomon Islands, and Santa Cruz. Ibis 6: 29-31.
- Tristram, C. H. B. 1895. Further notes on birds from Bugotu, Solomon Islands, with description of a new species. Ibis 4: 373-376.
- Webb, H. P. 1992. Field observations of the birds of Santa Isabel, Solomon Islands. Emu 92: 52–57.

Webb, H. P. 1995. Reply to Debus. Emu 95: 73.

- Whitmore, T. C. 1969. The vegetation of the Solomon Islands. Phil. Trans. Roy. Soc. B 255: 259–270.
- Wickler, S. & Spriggs, M. 1988. Pleistocene human occupation of the Solomon Islands, Melanesia. Antiquity 62:703-706.
- Addresses: Lucas H. DeCicco, Dept. of Ecology and Evolutionary Biology, Biodiversity Institute, Univ. of Kansas, Lawrence, Kansas 66045, USA, e-mail: lucas decicco@ku.edu. Serina S. Brady, Dept. of Biology and Museum of Southwestern Biology, Univ. of New Mexico, Albuquerque, New Mexico 87131, USA, e-mail: ssbrady3@unm.edu. Sati Hamilton and Albert Tugu, Kolomola village, Isabel Island, Solomon Islands. Adrian Havimana, Gnulahage village, Isabel Island, Solomon Islands. Xena M. Mapel, Dept. of Biology and Museum of Southwestern Biology, Univ. of New Mexico, Albuquerque, New Mexico 87131, USA, e-mail: xmapel@unm.edu. Jenna M. McCullough, Dept. of Biology and Museum of Southwestern Biology, Univ. of New Mexico, Albuquerque, New Mexico 87131, USA, e-mail: mcculloughj@unm.edu. Karen V. Olson, Dept. of Ecology and Evolutionary Biology, Biodiversity Institute, Univ. of Kansas, Lawrence, Kansas 66045, USA, e-mail: olson@ku.edu. Ikuo G. Tigulu, Ecological Solutions Solomon Islands (ESSI), P.O. Box 180, Gizo, Western Province, Solomon Islands, e-mail: itigulu@gmail.com. Scott L. Travers, Dept. of Ecology and Evolutionary Biology, Biodiversity Institute, Univ. of Kansas, Lawrence, Kansas 66045, USA, e-mail: stravers@ku.edu. Michael J. Andersen, Dept. of Biology and Museum of Southwestern Biology, Univ. of New Mexico, Albuquerque, New Mexico 87131, USA, e-mail: mjandersen@unm.edu. Robert G. Moyle, Dept. of Ecology and Evolutionary Biology, Biodiversity Institute, Univ. of Kansas, Lawrence, Kansas 66045, USA, e-mail: moyle@ku.edu



## A nest of Yellow-margined Flatbill Tolmomyias assimilis

## by Arthur Monteiro Gomes & Gabriel Augusto Leite

Received 7 May 2019; revised 4 October 2019; published 16 December 2019 http://zoobank.org/urn:lsid:zoobank.org:pub:4EF0631F-4644-4B10-A8C7-FDA5E8939E4A

SUMMARY.—Although it is a common species, almost nothing is known concerning the breeding biology of Yellow-margined Flatbill *Tolmomyias assimilis*. We present the first formal description of the species' nest. It was found in an open area near Manaus, Amazonas state, Brazil, and was, like the nests of other *Tolmomyias* species whose nests have been described, a closed structure, suspended from a branch, with an entrance tunnel.

With eight recognised subspecies, Yellow-margined Flatbill Tolmomyias assimilis is widely distributed across much of Amazonia, in terra firme and várzea forests, including anthropogenically disturbed areas. It forages alone or in pairs in the midstorey and subcanopy, searching for arthropods (Caballero & Kirwan 2019). Currently the species is considered Least Concern (BirdLife International 2019). Despite being a common species, there are no descriptions of its nest, eggs or breeding behaviour (Crozariol 2016, Caballero & Kirwan 2019). Here, we present here the first formal description of its nest, which relates to the subspecies T. a. examinatus.

On 12 January 2019, in an open area along Ramal do Italiano (02°49'30"S, 60°03'20"W), in the municipality of Manaus, Amazonas state, we observed two adult T. assimilis vocalising and, subsequently, building a nest. On this occasion, the nest consisted of a small quantity of material 2.8 m above ground among the leaves and small fruits near a drooping branch of a Vismia cayennensis (Hypericaceae) that was approximately 7 m tall (Fig. 1). Material collected by the birds was carried to the site and woven together around a trifurcation near the tip of the branch. Despite a fairly dense understorey elsewhere in the vicinity of the nest site, the area below the nest was clear of vegetation. Seven days later, nest construction had advanced considerably (it was now 160 mm tall and 80 mm wide), but the nest still lacked an entrance tunnel or egg chamber (Fig. 2). Although nests of Tolmomyias spp. often co-occur alongside nests of social insects (Menezes et al. 2014), we did not observe any in the vicinity.

On 2 February 2019, the nest had a near-vertical entrance tunnel (35 mm long with an entrance 60 mm in diameter), and a well-formed egg chamber. Its external size had also increased to 230 mm tall and 115 mm wide (Fig. 3). The main materials used to construct the nest were dark vegetable and fungal fibres, as well as tiny twigs and small dry leaves, bound together using spider's web. Our final visit was on 5 March 2019, when the nest had a total height of 260 mm, an external width of 115 mm, a tunnel 75 mm long and 56 mm in diameter at its entrance, and an egg chamber of 62.5 × 80.0 mm, measured externally (Fig. 4). No further observations were possible.

According to the classification scheme devised by Simon & Pacheco (2005), nests of the genus Tolmomyias are expected to be of the 'closed / retort / pensile' type. The nest of T. assimilis reported here fits this description closely. The nest appeared ready for use by early February, but by the date of our last observation it had not yet been used for breeding, despite that the birds were observed nearby on all of our visits. It is possible that the nest described here was a dormitory, used by the adults only for roosting (Skutch 1956, 1961), or

© 2019 The Authors; This is an open-access article distributed under the terms of the Creative Commons Attribution-NonCommercial Licence, which permits unrestricted use, distribution, and reproduction in any medium, provided the original author and source are credited.





Figure 1. One of the pair of Yellow-margined Flatbill Tolmomyias assimilis, carrying material to the nest, Ramal do Italiano, municipality of Manaus, Amazonas state, Brazil, January 2019 (Gabriel Augusto Leite)



Figure 2. Nest of Yellow-margined Flatbill Tolmomyias assimilis with the egg chamber in formation, Ramal do Italiano, municipality of Manaus, Amazonas state, Brazil, January 2019 (Arthur Monteiro Gomes)

© 2019 The Authors; This is an open-access article distributed under the terms of the Creative Commons Attribution-NonCommercial Licence, which permits unrestricted use, distribution, and reproduction in any medium, provided the original author and source are credited.





Figure 3. Nest of Yellow-margined Flatbill Tolmomyias assimilis, still incomplete but with egg chamber and entrance tunnel under construction, Ramal do Italiano, municipality of Manaus, Amazonas state, Brazil, February 2019 (Arthur Monteiro Gomes)

that the pair was delaying clutch initiation, waiting for more conducive weather conditions or a better food supply (Stouffer et al. 2013). The nestbuilding period was characterised by heavy rainfall.

There are two previous photographic records of this species carrying nest material. The first was in March 2009, in the municipality of Laranjal do Jari, Amapá state, Brazil (K. M. Aguiar; http://www.wikiaves.com/615884), and the second was in August 2018 (K. F. Costa; http://www.wikiaves.com/3084595), in the same area as we made our observations. In addition, there is a photograph of a purported *T. assimilis* nest, also from Manaus (M. R. Omena; http://www.wikiaves.com/218244), but without further information proving the species involved. In addition, there are two observations of breeding behaviour pertaining to the formerly conspecific Yellow-winged Flatbill T. flavotectus. In central Panama, on Barro Colorado Island, in April 1948, Wetmore (1972) observed an individual carrying nesting material, but did not locate the nest site, while a pair was in breeding condition in May in Colombia (Hilty & Brown 1986). In Costa Rica, at the northernmost edge of its range, the latter species breeds in April–June, building a retort-like pear-shaped bag of fine black fibres and fungal rhizomorphs, 9-21 m above ground, often near wasp nests (Stiles & Skutch 1989).

We still know surprisingly little concerning the reproduction of many Neotropical bird species, even basic data such as the structure of nests, size and colour of eggs, breeding season, and clutch size being unknown. Such information aids our understanding of species dynamics and how anthropogenic factors can affect breeding. Moreover, nests can be used to better understand phylogenetic relationships between species (Zyskowski & Prum 1999).

© 2019 The Authors; This is an open-access article distributed under the terms of the Creative Commons Attribution-NonCommercial Licence, which permits unrestricted use, distribution, and reproduction in any medium, provided the original author and source are credited.





Figure 4. Nest of Yellow-margined Flatbill Tolmomyias assimilis in an advanced stage, Ramal do Italiano, municipality of Manaus, Amazonas state, Brazil, February 2019 (Arthur Monteiro Gomes)

It is therefore important that new descriptions of nests be made available, thereby providing basic knowledge about the natural history of species and generating data that can guide their conservation.

#### Acknowledgements

We thank Marco Crozariol and Jeffrey Podos for their reviews of the manuscript, and Izaias Miranda, Stefano Avilla and Marina Maximiano for their help in the field.

References:

- BirdLife International. 2019. Species factsheet: Tolmomyias assimilis. http://datazone.birdlife.org/species/ factsheet/103680514 (accessed 30 October 2019).
- Caballero, I. & Kirwan, G. M. 2019. Yellow-margined Flatbill (Tolmomyias assimilis). In del Hoyo, J., Elliott, A., Sargatal, J., Christie, D. A. & de Juana, E. (eds.) Handbook of the birds of the world Alive. Lynx Edicions, Barcelona (retrieved from https://www.hbw.com/node/57312 on 2 March 2019).
- Crozariol, M. A. 2016. Espécies de aves com ninhos não descritos ou pouco conhecidos das famílias Tityridae, Platyrinchidae, Pipritidae, Pipromorphidae e Tyrannidae: um pedido de auxílio aos observadores de aves! Atualidades Orn. 189: 18-28.

Hilty, S. L. & Brown, W. L. 1986. A guide to the birds of Colombia. Princeton Univ. Press.

- Menezes, J. C. T., Barbosa, B. C. & Prezoto, F. 2014. Previously unreported nesting associations of the Yellowolive Flycatcher (Tolmomyias sulphurescens) (Aves: Tyrannidae) with social wasps and bees. Orn. Neotrop. 25: 363-368.
- Simon, J. E. & Pacheco, S. 2005. On the standardization of nest descriptions of Neotropical birds. Rev. Bras. Orn. 13: 143-154.

Stouffer, P. C., Johnson, E. I. & Bierregard, R. O. 2013. Breeding seasonality in central Amazonian rainforest birds. Auk 130: 529-540.

Skutch, A. F. 1956. The bird's nest as a dormitory. Anim. Kingd. 59: 50-55.

Skutch, A. F. 1961. The nest as a dormitory. Ibis 103: 50-70.

© 2019 The Authors; This is an open-access article distributed under the terms of the Creative Commons Attribution-NonCommercial Licence, which permits unrestricted use, distribution, and reproduction in any medium, provided the original author and source are credited.



Stiles, F. G. & Skutch, A. F. 1989. A guide to the birds of Costa Rica. Christopher Helm, London.

- Wetmore, A. 1972. The birds of the Republic of Panamá, vol. 3. Smiths. Misc. Coll. 150(3).
- Zyskowski, K. & Prum, R. O. 1999. Phylogenetic analysis of the nest architecture of Neotropical ovenbirds (Furnariidae). Auk 116: 891–911.
- Addresses: Arthur Monteiro Gomes, Universidade Estadual Paulista 'Júlio de Mesquita Filho', Dpto. de Zoologia, Av. 24-A, 1515, CEP 13506-900, Bela Vista, Rio Claro, SP, Brazil, e-mail: mg\_arthur@outlook. com. Gabriel Augusto Leite, Universidade Federal de Roraima, Programa de Pós-graduação em Recursos Naturais, Av. Ene Garcez, 2413, CEP 69.304-000, Aeroporto, Boa Vista, RR, Brazil, e-mail: gabrielzoobio@hotmail.com

© 2019 The Authors; This is an open-access article distributed under the terms of the Creative Commons Attribution-NonCommercial Licence, which permits unrestricted use, distribution, and reproduction in any medium, provided the original author and source are credited.



## First record of Solomons Nightjar Eurostopodus nigripennis for Malaita, with a description of its nest site

by Maasafi Alabai, Tommy Esau, Esau Kekeubata, Jackson Waneagea, David MacLaren, Richard E. Major & Corey T. Callaghan

Received 3 June 2019; revised 7 September 2019; published 16 December 2019 http://zoobank.org/urn:lsid:zoobank.org:pub:3442FABE-4433-43D2-BCC2-E0DC25A32A69

SUMMARY.—Solomons Nightjar Eurostopodus nigripennis, listed as Vulnerable by BirdLife International, has previously been recorded only from the north and central Solomon Islands. Even within the species' known range there are few records, limiting knowledge of its ecology. We provide photographic evidence of a Solomons Nightjar nest in a streambed on the island of Malaita at an altitude of c.270 m—the first record on this large island. This observation, combined with traditional local knowledge, suggests that the species may have a wider range of nesting habitat than previously documented, and that further surveys in collaboration with local tribespeople could be important for conservation efforts.

Nightjars are generally crepuscular or nocturnal, and this, combined with their cryptic plumage, results in many gaps in our knowledge of the family as a whole (Holyoak 2001, Hadden 2004). One of the least-known species is Solomons Nightjar Eurostopodus nigripennis (Cleere 2010, Dutson 2011). Here, we report the first record of the species for the island of Malaita, in the Solomon Islands, précis the available literature, and summarise what is known by local tribespeople.

On the afternoon of 5 September 2018, while searching for study sites for a collaborative bird survey of East Kwaio, Malaita (Callaghan et al. 2019), MA found an unidentified egg (Fig. 1a.) on the ground at 08°59'43.7994"S, 160°58'58.0794"E. MA installed a camera trap in the vicinity (Fig. 1b). When the footage was reviewed, it was discovered that the egg belonged to Solomons Nightjar (Fig. 1c), known as baababa in the local Kwaio language. The adult, photographed on 6 September 2018, was identified by the lack of white markings on the wing and tail, and a pale collar extending to the nape (Fig. 1c-e). According to Dutson (2011), the only other potential caprimulgid in this region (based on nearest known range) is Large-tailed Nightjar Caprimulgus macrurus, which has white patches in the tail. Whitethroated Nightjar Eurostopodus mystacalis was also excluded based on wing pattern (Dutson 2011). Local tribal people stated there was only one type (species) of baababa in the vicinity. The habitat consisted of a streambed, c.270 m above sea level (Fig. 1f), surrounded by secondary forest. The bird abandoned the nest, and the egg remained *in situ* one week postabandonment before disappearing. A nightjar was subsequently seen in December 2018 and January 2019 in the vicinity. Local tribal leaders stated that the baababa is not found any higher in the valley than the September 2018 sighting, and is only occasionally seen along the riverbed and in adjacent abandoned gardens.

This represents the first documentation of the species for the island of Malaita, and one of only a handful of records throughout its global distribution (Hadden 2004). Even within its previously documented range (north and central Solomon Islands; Cleere 2010), its status is poorly known. Solomons Nightjar is classified as Vulnerable by the IUCN, based on its 'very small, declining population, within which all subpopulations are likely to be very small' (BirdLife International 2019). Local people in the vicinity described the baababa

© 2019 The Authors; This is an open-access article distributed under the terms of the Creative Commons Attribution-NonCommercial Licence, which permits unrestricted use, distribution, and reproduction in any medium, provided the original author and source are credited.






Figure 1. Solomons Nightjar Eurostopodus nigripennis, East Kwaio, Malaita, September 2018, showing (a) egg when initially discovered (Maasafi Alabai), (b) egg on camera trap, (c) adult standing over egg, (d) adult showing white throat and lack of white in tail, (e) adult showing pale collar extending to nape, and (f) riverbed where the nest was located (Maasafi Alabai)

as very rare, wary of people, well camouflaged by day and only seen at night. Consistent with this, there are currently only four records in the global database eBird (https://ebird. org/species/solnig1). Read (2013) also noted a paucity of records of Solomons Nightjar in the literature, with an apparent hotspot on Tetepare Island which has a long-standing conservation programme. That just one egg is laid matches both traditional and scientific knowledge of this species' behaviour (Cleere 2010). Solomons Nightjar is most commonly found nesting on beaches (Mayr 1945, Coates 1985, Read 2013), but this individual was nesting in a dry streambed, following the seasonal floods. The streambeds are relatively clear areas on sandy / pebble islands within rivers or on the banks of rivers. These small islands are usually vegetated with small shrubs. Local people stated that baababa do not venture into gardens with regular human activity or into rainforest. This record suggests that Solomons Nightjar may have a wider range of nesting habitats than previously documented, and that at least on Malaita, the birds adapt their egg-laying schedule based on the wet and dry seasons.

The species is of conservation concern, largely due to the lack of data (BirdLife International 2019). Potentially, this is at least in part because its vocalisations are very poorly known-with two descriptions (Gregory 2017) and no recordings-leading to a potential reduction in records (Mayr 1945). Even local people are unfamiliar with the calls / songs of the species, however they have heard baababa chicks uttering a hiss. Interestingly, *baababa* is a 'tabu' bird in Kwaio culture, so this species is not hunted and its eggs cannot be

© 2019 The Authors; This is an open-access article distributed under the terms of the Creative Commons Attribution-NonCommercial Licence, which permits unrestricted use, distribution, and reproduction in any medium, provided the original author and source are credited.



eaten, meaning that less about its behaviour is known than for other species. Furthermore, the word baababa describes the characteristic of the bird that crouches over to 'hide'. Indeed, the Kwaio word for hide is 'baba'. Because of this, this bird is poorly known and only observed when it lays eggs and in the immediate environs of its nest.

In addition to the first record and nesting of Solomons Nightjar on Malaita to be reported in the scientific literature, we also highlight the low detection probability of this species throughout most of its potential range on Malaita because of its elusive behaviour, and the relative lack of scientific visits to the island in search of birds (Callaghan et al. 2019). We recommend dedicated surveys for Solomons Nightjar in collaboration with local tribal groups, which could ultimately better elucidate the species' conservation status on Malaita and throughout the Solomons Islands.

#### Acknowledgements

We thank Nigel Cleere, Guy Dutson and Walter Boles for comments that improved the manuscript. For their hospitality and hard work in the field we are indebted to Bukele, Taawa'i, Dorothy, Etalamo, Faaisia, Fifanabe'u, Fotageni, Fou'asua, Jimsan, John, Kotoringi, Laete'esafi, Laminae'a, Lengari'i, Loni, Lo'ubata, Mageni, Naata, Nabe, Rubeamae, Sale, Susufia, Tagwa, Telegeni and Wedi. Funding for our field work was provided by the Australian Museum Foundation, to whom we are extremely grateful.

References:

- BirdLife International. 2019. Species factsheet: Eurostopodus nigripennis. http://datazone.birdlife.org/species/ factsheet/22725672 (accessed 16 April 2019).
- Callaghan, C. T., Major, R. E. & Kekeubata, E. 2019. Birding trip report from Malaita, Solomon Islands. https://australianmuseum.net.au/blog/amri-news/birding-trip-report-from-malaita-solomon-islands/.
- Cleere, N. 2010. Nightjars of the world. Princeton Univ. Press.

Coates, B. J. 1985. The birds of Papua New Guinea. Dove Publications, Alderley.

- Dutson, G. 2011. Birds of Melanesia: Bismarcks, Solomons, Vanuatu and New Caledonia. Christopher Helm, London.
- Gregory, P. 2017. Birds of New Guinea. Including Bismarck Archipelago and Bougainville. Lynx Edicions, Barcelona.
- Hadden, D. 2004. Birds and bird lore of Bougainville and the north Solomons. Dove Publications, Alderley.

Holyoak, D. T. 2001. Nightjars and their allies: the Caprimulgiformes. Oxford Univ. Press.

Mayr, E. 1945. Birds of the southwest Pacific. MacMillan Co., New York.

- Read, J. L. 2013. The birds of Tetepare Island, Solomon Islands. Austr. Field Orn. 30: 67–68.
- Addresses: Maasafi Alabai, Kwainaa'isi Cultural Centre, Atoifi Postal Agency, East Kwaio, Malaita Province, Solomon Islands, e-mail: raymondmaasafi@gmail.com. Tommy Esau, Kwainaa'isi Cultural Centre, Atoifi Postal Agency, East Kwaio, Malaita Province, Solomon İslands, e-mail: fataiaman@gmail.com. Esau Kekeubata, Kwainaa'isi Cultural Centre, Atoifi Postal Agency, East Kwaio, Malaita Province, Solomon Islands, e-mail: esaukekeubata@gmail.com. Jackson Waneagea, Kwainaa'isi Cultural Centre, Atoifi Postal Agency, East Kwaio, Malaita Province, Solomon Islands. David MacLaren, College of Medicine and Dentistry, James Cook University, Cairns, Qld, Australia, e-mail: david.maclaren@jcu. edu.au. Richard E. Major, Australian Museum Research Institute, Australian Museum, Sydney, NSW, Australia, e-mail: richard.major@austmus.gov.au. Corey T. Callaghan, Centre for Ecosystem Science, School of Biological, Earth and Environmental Sciences, University of New South Wales Sydney, Sydney, NSW, Australia, e-mail: c.callaghan@unsw.edu.au

© 2019 The Authors; This is an open-access article distributed under the terms of the Creative Commons Attribution-NonCommercial Licence, which permits unrestricted use, distribution, and reproduction in any medium, provided the original author and source are credited.



## Nesting by dark-bibbed female Beautiful Long-tailed Sunbirds Cinnyris pulchellus and occurrence of dark bibs in both sexes of Beautiful Long-tailed and Gorgeous Sunbirds C. melanogastrus

by Robert A. Cheke, Clive R. Barlow & Clive F. Mann

Received 2 July 2019; revised 28 September 2019; published 16 December 2019 http://zoobank.org/urn:lsid:zoobank.org:pub:BCCBC595-1DAF-4572-A976-8F3DA2581AAD

SUMMARY.—Observations on nesting Beautiful Long-tailed Sunbirds Cinnyris pulchellus in The Gambia revealed that some females have dark or partially dark bibs, contrary to most accounts in the literature. Furthermore, all fledglings seen in The Gambia also had dark bibs and some males in eclipse plumage or lacking tail-streamers engaged in breeding activity. The conclusion that some adult female C. pulchellus have dark bibs and that some, probably all, juveniles have dark bibs was confirmed from museum specimens. It is further demonstrated, based on specimens, that some adult females and juveniles of Gorgeous Sunbird C. melanogastrus also have dark bibs.

Beautiful Long-tailed Sunbird Cinnyris pulchellus is a widespread species occurring in savanna and Sahelian habitats from Senegal in West Africa to Eritrea in the east, reaching south into parts of Kenya, Uganda and Democratic Republic of the Congo. A close relative, formerly considered a subspecies of C. pulchellus, is Gorgeous Sunbird C. melanogastrus found in west and central Kenya and parts of Tanzania. Most textbooks describe the black bib on the throats of Beautiful and Gorgeous Sunbirds as characteristic of juvenile and immature males (e.g. Bannerman 1948, the text but not the plates [Figs 10b and 10c of Pl. 42] are transposed] in Barlow et al. 1997, Cheke & Mann, 2001, 2008), with females lacking such markings being plain-throated, but sometimes having a yellow wash. An exception is Fry et al. (2000) who stated 'juvenile like adult female but with chin and throat dusky grey', but this account did not make it explicit that the remark applied to both sexes. It was therefore of interest that between 2010 and 2019 CRB observed that all fledglings from many successful nests of C. pulchellus in his garden and vicinity at Brusubi (13.3925°N, 16.7545°W), in the coastal Western Region of The Gambia, were dark-bibbed, this being the standard feature on pulli and fledglings, and apparently also the case at other sites in The Gambia.

In February 2014 CRB observed a dark-bibbed female, accompanied by a male lacking any tail-streamers but otherwise in full breeding plumage, feeding and attending a fledgling. Then on 15 March 2018 he observed and photographed a dark-bibbed female, albeit with a pale-centred throat, carrying nesting material. When this was reported to CFM & RAC they initially surmised that helpers of various ages were involved. CRB's rejection of this possibility prompted RAC & CFM to examine specimens of both C. pulchellus and C. melanogastrus at the Natural History Museum, Tring (NHMUK), to re-examine the occurrence of dark-bibbed plumages in these species. Here we describe some breeding observations and the results of our specimen examination, and conclude that (1) some or all of both sexes of fledglings / juveniles of C. pulchellus and C. melanogastrus have dark bibs; (2) some adult females of *C. pulchellus* retain the bib even when nestbuilding, incubating

© 2019 The Authors; This is an open-access article distributed under the terms of the Creative Commons Attribution-NonCommercial Licence, which permits unrestricted use, distribution, and reproduction in any medium, provided the original author and source are credited.



and feeding young, and (3) male C. pulchellus in breeding plumage without streamers or in eclipse plumage are sometimes involved in breeding activities.

## Nesting by Cinnyris pulchellus at Brusubi

On 26 February 2014 CRB noted a very recently fledged C. pulchellus being fed by a pair of colour-ringed, apparently adult, birds in a *Bougainvillea* hedgerow bordering a road. The adult male (colour-ringed with a single yellow 7, when it had full-grown streamers, on 22 October 2013; Fig. 1.) was in full breeding plumage but lacked tail-streamers and the female had a dark bib, which it also had when initially trapped almost one year earlier (colour-ringed single green on 11 April 2013; Fig. 2). Observations were made for a week and, as both presumed adults were colour-ringed, it was possible to confirm that these were the only birds feeding the single fledgling, which also had a dark bib, thus the possibility of attendant helpers in juvenile plumage was eliminated. Fig. 3 illustrates the dark bib on another recently fledged juvenile but of unknown sex.

On 15 March 2018, during a nesting effort in the same garden an apparently adult female with a black bib, but with a pale-centred throat, was photographed collecting nesting material during multiple visits to leaf litter in a flower pot (Fig. 4). On 12 January 2019 CRB observed a female with a dark bib collecting and carrying away bark fibres from an Acacia sp. on a number of visits to the tree's bole at Bantakunku Beach (13.3405°N, 16.8123°W) coastal Gambia, but no nest was located.

Although the bird in Fig. 1 may have simply just lost its streamers, there is other circumstantial evidence that males that are not in full breeding plumage engage in breeding activity. For example, on 27 June 2019 CRB observed a male in almost full eclipse plumage without tail-streamers that was in full song, and he has also seen a male in three-quarters eclipse plumage visiting a nest and displaying to a female.

## **Museum specimens**

Adult female C. pulchellus and C. melanogastrus.-Fig. 5 shows specimens of adult female C. pulchellus from which it is clear that although some females have unmarked throats, the two in the centre of the image have narrow and broad expanses of black on their throats, respectively. All are labelled as females, with NHMUK 1930.3.4.220 reported as containing eggs and having a brood patch. Fig. 6 illustrates two additional black-throated females. There are similar specimens of female C. melanogastrus, including one collected by R. E. Moreau (Fig. 7). However, presumably in the belief that all birds with black throats must be males, someone has annotated the label of this bird 'young male'. A similar annotation is present on the labels of black-throated birds claimed as being female by their collectors, including on that of NHMUK 1911.10.16.189 (collected by G. Blaine) and a '?' has been inserted in blue ink ahead of the female symbol on NHMUK 1964.15.1 (collected by C. H. Fry, apparently the only author to suggest that both sexes could have dark throats). This raises the issue of whether some or all of the black-throated birds, claimed as being female by their collectors, were perhaps incorrectly sexed. However, NHMUK 1940.12.4.27 (Fig. 8), collected on 24 June 1939 south-west of Sokoto, Nigeria, which has some black on the throat, but not an extensive amount, was collected at its nest by W. Serle who reported that it had enlarged ovaries. A similar specimen (NHMUK 1926.8.8.350) with a slightly darker throat was collected by G. L. Bates north of Rei Buba, Cameroon, at an altitude of c.400 m on 6 April 1925, and labelled as having small eggs (Fig. 8).

Juvenile C. pulchellus and C. melanogastrus.-Confirmation that some juvenile females of both species have black throats is provided by the specimens illustrated in Fig. 9.

© 2019 The Authors; This is an open-access article distributed under the terms of the Creative Commons Attribution-NonCommercial Licence, which permits unrestricted use, distribution, and reproduction in any medium, provided the original author and source are credited.





Figure 1. Breeding male Beautiful Long-tailed Sunbird Cinnyris pulchellus without tail-streamers, Brusubi, The Gambia, 11 March 2014 (Dave Montreuil)

Figure 2. Black-bibbed female Beautiful Long-tailed Sunbird Cinnyris pulchellus seen nesting, Brusubi, The Gambia, 11 March 2014 (Dave Montreuil)

Figure 3. A very recently fledged black-bibbed Beautiful Long-tailed Sunbird Cinnyris pulchellus, Brusubi, The Gambia, 14 February 2016 (C. R. Barlow)

Figure 4. Black-bibbed, but with pale centre to the throat, female Beautiful Long-tailed Sunbird Cinnyris pulchellus with nest material, Brusubi, The Gambia, 15 March 2018 (C. R. Barlow).

The label for NHMUK 1930.3.4.219, collected by G. L. Bates, includes the note 'ovary small'. Many similar specimens labelled as juveniles or immatures of both sexes with extensive black throats are also present in the NHMUK collection.

## Discussion

As only female C. pulchellus are involved in nestbuilding, there is no doubt from the above observations made by CRB (see Figs. 2 and 4) that some females possess dark feathers on their throats. The bird in Fig. 2 was undoubtedly more than one year old, being probably at least 15 months old, and, given that it is unlikely that immatures would build nests, we consider that there is little doubt that some adult females have dark bibs or streaks on their

© 2019 The Authors; This is an open-access article distributed under the terms of the Creative Commons Attribution-NonCommercial Licence, which permits unrestricted use, distribution, and reproduction in any medium, provided the original author and source are credited.





Figure 5. Female Beautiful Long-tailed Sunbird Cinnyris pulchellus specimens, left to right: (1) NHMUK 1929.2.18.377, Bakkendik, North Bank Division, The Gambia, 22 December 1928, coll. W. P. Lowe; (2) NHMUK 1939.12.9.3176, near Thiès, northern Senegal, 29 June 1907, coll. F. W. Riggenbach; (3) NHMUK 1930.3.4.221, Say, River Niger ('Upper Volta' but now in Niger), 21 April 1928, coll. G. L. Bates; (4) NHMUK 1878.10.26.86, Daranka (? = Daranka Island, south-west of Banjul), The Gambia; (5) NHMUK 1913.7.6.24. George Valley, Freetown, Sierra Leone, 12 April 1911, coll. Major Kelsall; (6) NHMUK 1930.3.4.220, east of Kulikoro, French Sudan (now Mali), 18 June 1928, coll. G. L. Bates (R. A. Cheke, © Natural History Museum, London)

Figure 6. Two black-throated female Beautiful Long-tailed Sunbirds Cinnyris pulchellus, left: NHMUK 1902.1.20.218, Darella Aila, southern Abyssinia (Ethiopia), 10 December 1900, coll. A. E. Pease; right: NHMUK 1912.10.15.1219, Mensi Wandu, southern Abyssinia (Ethiopia), 18 August 1905, coll. W. N. McMillan / P. C. Zaphiro (R. A. Cheke, © Natural History Museum, London)

Figure 7. Female Gorgeous Sunbird Cinnyris melanogastrus, NHMUK 1936.7.2.247, Manyara Plain, north end of Lake Manyara, Tanzania, 2 August 1936, coll. R. E. Moreau (R. A. Cheke, © Natural History Museum, London)

Figure 8. Female Beautiful Long-tailed Sunbirds Cinnyris pulchellus, above: NHMUK 1940.12.4.27, shot at nest with enlarged ovaries, south-west of Sokoto, Nigeria, 24 June 1939, coll. W. Serle; below: NHMUK 1926.8.8.350, female with small eggs, north of Rei Buba, Cameroon, 6 April 1925, coll. G. L. Bates (R. A. Cheke, © Natural History Museum, London)

throats. This conclusion is supported by museum specimens (Figs. 5, 6 and 8) and is also the case for C. melanogastrus (Fig. 7). However, some females do have completely pale throats, sometimes washed yellow. There is also evidence that males that are not in full breeding plumage may breed or perform activities associated with breeding such as singing, displaying or visiting nests. It is also clear that some juveniles of both sexes and both species may have dark throats but, as yet, we are unsure if this is always true.

Our findings contradict most accounts in the literature. Bannerman (1948) stated of C. pulchellus that the 'adult female differs in every particular from the male and lacks any

© 2019 The Authors; This is an open-access article distributed under the terms of the Creative Commons Attribution-NonCommercial Licence, which permits unrestricted use, distribution, and reproduction in any medium, provided the original author and source are credited.





Figure 9. Specimens claimed as female and described as immature, left: Gorgeous Sunbird Cinnyris melanogastrus, NHMUK 1935.10.16, Rusinga Island, Kenya, 14 February 1935, Leakey / Bell coll., or juvenile, middle: Beautiful Long-tailed Sunbird C. pulchellus, NHMUK 1930.3.4.219, above Yelwa, River Niger, Nigeria, 1 April 1928, coll. G. L. Bates, and right: NHMUK 1922.12.8.1319, Zalingei, Darfur, Sudan, 29 October 1921, coll. Admiral H. Lynes (R. A. Cheke, © Natural History Museum, London)

metallic colour, the whole plumage being dull' and continues subsequently 'Chin and throat whitish, the rest of the undersurface washed more or less strongly with yellow'. He described immature males as resembling 'the adult female in having upperparts brown but have the throat blackish...' and that immature females are distinguished from immature males 'by not having any dusky black on the chin and throat which is white'. It is probable that these descriptions led to the widespread assumption that only males ever have dark throats. Indeed, it is possible that the female-labelled specimens at NHMUK that were 'corrected' to being assigned to the male sex were so re-labelled by Bannerman. Given this salutary lesson in the dangers of following the literature uncritically (although the account in Fry et al. 2000 is an exception, implicitly but not explicitly), we now wish to re-examine the situation in other sunbirds, such as other species of Cinnyris with dark throats and *Chalcomitra* spp. that are similarly endowed, and to follow-up whether all or only some juvenile C. pulchellus have dark throats, with The Gambia being an ideal location for further such field work.

#### Acknowledgements

We are grateful to Alex Bond and Mark Adams, at NHMUK, for permission to examine specimens and to the referees for their comments. The Dept. of Parks & Wildlife Management (DPWM) gave permission for colour ringing of the sunbirds and Dave Montreuil supplied Figs. 1–2.

References:

Bannerman, D. A. 1948. The birds of tropical West Africa, vol. 6. The Crown Agents, London.

Barlow, C., Wacher, T. & Disley, T. 1997. A field guide to birds of The Gambia and Senegal. Pica Press, Robertsbridge.

Cheke, R. A. & Mann, C. F. 2001. Sunbirds. A guide to the sunbirds, flowerpeckers, spiderhunters and sugarbirds of the world. Christopher Helm, London.

Cheke, R. A. & Mann, C. F. 2008. Family Nectariniidae (sunbirds). Pp. 196-321 in del Hoyo, J., Elliott, A. & Christie, D. A. (eds.) (2008) Handbook of the birds of the world, vol. 13. Lynx Edicions, Barcelona.

Fry, C. H., Keith, S. & Urban, E. K. (eds.) 2000. The birds of Africa, vol. 6. Academic Press, London.

Addresses: Prof. Robert A. Cheke, Natural Resources Institute, University of Greenwich at Medway, Central Avenue, Chatham Maritime, Kent ME4 4TB, UK, e-mail: r.a.cheke@greenwich.ac.uk. Clive R. Barlow, Birds of The Gambia, Brusubi Gardens, Western Region, The Gambia, e-mail: birdsofthegambia@ hotmail.com. Dr Clive F. Mann, 53 Sutton Lane South, London W4 3JR, UK, e-mail: clivefmann@gmail. com

© 2019 The Authors; This is an open-access article distributed under the terms of the Creative Commons Attribution-NonCommercial Licence, which permits unrestricted use, distribution, and reproduction in any medium, provided the original author and source are credited.



## A Great Frigatebird Fregata minor at Fernando de Noronha archipelago, equatorial Atlantic Ocean

by Robson Silva e Silva & Caio J. Carlos

Received 10 July 2019; revised 18 October 2019; published 16 December 2019 http://zoobank.org/urn:lsid:zoobank.org:pub:F85CD6B5-2BF8-4608-A1C9-9805DB833509

SUMMARY.-We report a documented record of a Great Frigatebird Fregata minor at Fernando de Noronha, 360 km off the coast of northeast Brazil in the equatorial Atlantic. We presume that the bird at Fernando de Noronha originated from Trindade Island, c.1,800 km to the south, since it is the species' nearest breeding site, and we hypothesise that it moved with the south-east trade winds towards the north-east Brazilian coast.

Four frigatebird species nest on Atlantic Ocean islands: Ascension Frigatebird Fregata aquila, Magnificent Frigatebird F. magnificens, Great Frigatebird F. minor and Lesser Frigatebird F. ariel. Whereas Magnificent Frigatebird has a broad breeding distribution, in the Atlantic each of the other species nests on a single island / archipelago (Orta et al. 2019a,b,c). The Atlantic populations of Great and Lesser Frigatebirds, respectively referred to as F. m. nicolli and F. a. trinitatis, are currently restricted to Trindade (Carlos 2009, Mancini et al. 2016, Olson 2017), an island of volcanic origin 1,140 km off south-east Brazil (Alves

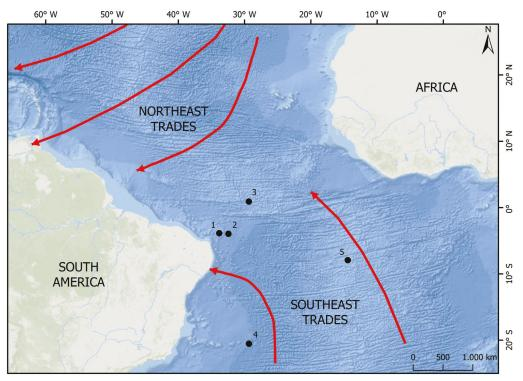


Figure 1. Tropical oceanic islands in the South Atlantic: (1) Rocas Atoll, (2) Fernando de Noronha archipelago, (3) São Pedro e São Paulo archipelago, (4) Trindade and Martim Vaz archipelago, and (5) Ascension Island.

© 2019 The Authors; This is an open-access article distributed under the terms of the Creative Commons Attribution-NonCommercial Licence, which permits unrestricted use, distribution, and reproduction in any medium, provided the original author and source are credited.



1998; Fig. 1). However, fossil remains attributed to both taxa have been found on St Helena (Olson 1975, 2017), 1,580 km east of Trindade. Elsewhere, Great and Lesser Frigatebirds breed on tropical and subtropical islands in the Indian and Pacific Oceans (Orta et al. 2019b,c).

The at-sea ranges of frigatebirds breeding on Trindade are poorly understood. Available observations are from around Trindade itself and nearby Martim Vaz archipelago (e.g. Murphy 1915, Olson 1981, Antas 1991, Fonseca-Neto 2004, Mancini et al. 2016, Port et al. 2016). There is a possible sighting of an adult female Great Frigatebird from Mar del Plata, Argentina, in January 2007 (López-Lanús & López-Lanús 2011), c.3,300 km southwest of Trindade, perhaps indicating that the species may wander far from its only Atlantic breeding site.

Juvenile and immature Great Frigatebirds exhibit a series of plumages with rusty and white on head and breast, and white underparts, decreasing progressively before they achieve adult coloration. Adult males are mostly brownish black, whereas females have some white below (Harrison 1983, Valle et al. 2006, Orta et al. 2019c).

Here, we present a documented record of a Great Frigatebird at Fernando de Noronha, a volcanic archipelago 360 km off north-east Brazil in the equatorial Atlantic (Fig. 1). The archipelago consists of a main island, and 20 islands and islets (Silva e Silva 2008).

Between 1999 and 2008, RSS visited Fernando de Noronha almost annually to study its birds. Visits lasted 10-23 days and smaller islands were accessed by motorboat (Silva e Silva 2008). On 7 March 2008, RSS & P. T. Felipe, an inspector with the Brazilian federal protected areas agency (ICMBio), disembarked at 'Pontal da Macaxeira' (03°48'30"S, 32°22'49"W), on Ilha da Rata to ring the seabirds nesting there: Magnificent Frigatebird, Masked Booby Sula dactylatra and Red-footed Booby S. sula (Silva e Silva 2008). The next day, near a colony of Magnificent Frigatebirds on the island's east side, a juvenile, rusty-headed frigatebird was observed being chased and grasped by other frigatebirds (Fig. 2).

The frigatebird in question had a pale blue bill with yellowish tip, white head and neck with tawny-washed throat, cheeks, forehead and nape, blackish-brown upperparts with pale-barred wing-coverts, a complete, blackish-brown breast-band, a white, egg-shaped belly patch with its narrow end turned rearwards, and blackish underwings (Fig. 2). This plumage is like that described for first-year Great Frigatebird (Harrison 1983, Walbridge et al. 2003, James 2004).

The most useful characters for distinguishing frigatebird species are the presence of any tawny or rufous on head and neck and the extent and shape of white markings below (Harrison 1983, James 2004). Juvenile Greater and Lesser Frigatebirds have a rusty or cinnamon head that fades to whitish with age, whereas juvenile Ascension and Magnificent Frigatebirds both possess an all-white head (Harrison 1983, Walbridge et al. 2003, James 2004). The white belly patch of juvenile Great Frigatebird is rounded anteriorly, so that the posterior margin of the dark breast-band is concave. In juvenile Lesser Frigatebird, the white belly patch is triangular with a rounded, narrow tip pointing towards the tail and straight base bordering the dark breast-band. Furthermore, juvenile Lesser Frigatebird always has axillary spurs, which are long, narrow, and originate from the anterior corners of the triangular belly patch. Great Frigatebird occasionally has small axillary spurs, but these distinctly originate behind the anterior margin of the belly patch and breast-band (James 2004).

In contrast to the limited published information on the at-sea distribution of Atlantic Great Frigatebirds, their counterparts in the Indian Ocean are better studied. For example, satellite-tracked Great Frigatebirds from Europa Island in the Mozambique Channel make





Figure 2. First-year juvenile Great Frigatebird Fregata minor, Fernando de Noronha archipelago, Brazil, 7 March 2008, below being chased by a juvenile Magnificent Frigatebird F. magnificens; note the tawny wash to the head and neck, complete dark breast-band, and the egg-shaped white belly patch (Robson Silva e Silva)

© 2019 The Authors; This is an open-access article distributed under the terms of the Creative Commons Attribution-NonCommercial Licence, which permits unrestricted use, distribution, and reproduction in any medium, provided the original author and source are credited.



long-distance, clockwise loops around the Indian Ocean, taking advantage of the trade winds (Weimerskirch et al. 2016).

In the Atlantic, the north-east trade winds blow from subtropical latitudes (c.30°N) towards the north-east coast of South America and the Caribbean. South-east trade winds blow from  $c.30^{\circ}$ S, along the coast of Africa, then across the Atlantic to the equatorial South American coast (Longhurst & Pauly 1987; Fig. 1). We presume that the juvenile Great Frigatebird at Fernando de Noronha originated from Trindade, c.1,800 km to the south, as it is the nearest breeding site. Then, we hypothesise that it moved downwind in the southeast trades to the north-east Brazilian coast. Recently, a satellite-tracked juvenile Ascension Frigatebird from Boatswainbird islet, moved north-west to Brazilian waters within less than 100 nautical miles (190 km) of Fernando de Noronha and the São Pedro e São Paulo archipelago (Williams *et al.* 2017). Ascension lies at  $c.8^{\circ}$ S, in the path of the south-east trade winds; therefore, we interpret the record reported by Williams et al. (2017) as indirect evidence for our hypothesis.

The Great Frigatebird population on Trindade has undergone severe decline and is estimated at just a few individuals (Mancini et al. 2016). It is difficult know whether Trindade Great Frigatebirds regularly move to equatorial latitudes. Nevertheless, the possible sighting in Argentina (López-Lanús & López-Lanús 2011), as well as the record reported herein, indicate that Trindade Great Frigatebirds possibly undertake long-distance movements, as their counterparts do in the Indian Ocean. Therefore, observers should pay attention to frigatebirds in equatorial and subtropical Atlantic waters to eliminate the possibility of wandering by this species.

#### Acknowledgements

We thank the personnel of the Fernando de Noronha National Park, especially Josivan Rabelo da Silva and Policarpo Tertuliano Felipe, for their unwavering support during field work. CJC is supported by a postdoctoral fellowship from the Coordenação de Aperfeiçoamento de Pessoal de Nível Superior (CAPES), Brazil.

References:

- Alves, R. J. V. 1998. Ilha da Trindade & Arquipélago Martin Vaz: um ensaio geobotânico. Serviço de Documentação da Marinha, Rio de Janeiro.
- Antas, P. T. Z. 1991. Status and conservation of seabirds breeding in Brazilian waters. Pp. 141–158 in Croxall, J. P. (ed.) Seabird status and conservation: a supplement. International Council for Bird Preservation, Cambridge, UK.
- Carlos, C. J. 2009. Seabird diversity in Brazil: a review. Sea Swallow 58: 17-46.
- Fonseca-Neto, P. 2004. Aves marinhas da ilha Trindade. Pp. 119-146 in Branco, J. O. (ed.) Aves marinhas insulares brasileiras: bioecologia e conservação. Ed. UNIVALI, Itajaí.
- Harrison, P. 1983. Seabirds: an identification guide. Houghton Mifflin, Boston.
- James, D. J. 2004. Identification of Christmas Island, Great, and Lesser Frigatebirds. BirdingASIA 1: 22-38.

Longhurst, A. R. & Pauly, D. 1987. *Ecology of tropical oceans*. Academic Press, San Diego. López-Lanús, B. & López-Lanús, M. B. 2011. Revisión de registros del género *Fregata* en Uruguay y la Argentina y posible observación de Fregata minor em la costa bonaerense. Nótulas Faunísticas 73: 1–7.

- Mancini, P. L., Serafini, P. P. & Bugoni, L. 2016. Breeding seabird populations in Brazilian oceanic islands: historical review, update and a call for census standardization. Rev. Bras. Orn. 24: 94–115.
- Murphy, R. C. 1915. The bird life of Trinidad [sic] Islet. Auk 32: 332-348.
- Olson, S. L. 1975. Paleornithology of St. Helena Island, South Atlantic Ocean. Smiths. Contrib. Paleobiol. 23: 1-49.
- Olson, S. L. 1981. Natural history of vertebrates on the Brazilian islands of the mid South Atlantic. Natl. Geogr. Soc. Res. Rep. 13: 481-492.
- Olson, S. L. 2017 Species rank for the Critically Endangered Atlantic Lesser Frigatebird (Fregata trinitatis). Wilson J. Orn. 129: 661-675.
- Orta, J., Christie, D. A., Garcia, E. F. J. & Boesman, P. 2019a. Magnificent Frigatebird (Fregata magnificens). In del Hoyo, J., Elliott, A., Sargatal, J., Christie, D. A. & de Juana, E. (eds.) Handbook of the birds of the world Alive. Lynx Edicions, Barcelona (retrieved from https://www.hbw.com/node/52669 on 8 October 2019).

© 2019 The Authors; This is an open-access article distributed under the terms of the Creative Commons Attribution-NonCommercial Licence, which permits unrestricted use, distribution, and reproduction in any medium, provided the original author and source are credited.



- Orta, J., Garcia, E. F. J., Kirwan, G. M., Boesman, P. & Sharpe, C. J. 2019b. Lesser Frigatebird (Fregata ariel). In del Hoyo, J., Elliott, A., Sargatal, J., Christie, D. A. & de Juana, E. (eds.) Handbook of the birds of the world Alive. Lynx Edicions, Barcelona (retrieved from https://www.hbw.com/node/52671 on 8 October 2019).
- Orta, J., Kirwan, G. M., Garcia, E. F. J. & Boesman, P. 2019c. Great Frigatebird (Fregata minor). In del Hoyo, J., Elliott, A., Sargatal, J., Christie, D. A. & de Juana, E. (eds.) Handbook of the birds of the world Alive. Lynx Edicions, Barcelona (retrieved from https://www.hbw.com/node/52670 on 8 October 2019).
- Port, D., Branco, J. O., Alvarez, C. E. & Fisch, F. 2016. Observations on endangered frigatebirds (Fregata ariel trinitatis and F. minor nicolli, Suliformes: Fregatidae) at Trindade Island, Brazil. Pan-Amer. J. Aquatic Sci. 11: 87-92.
- Silva e Silva, R. 2008. Aves de Fernando de Noronha. Avis Brasilis, Vinhedo.
- Valle, C. A., De Vries, T. & Hernandez, C. 2006. Plumage and sexual maturation in the Great Frigatebird Fregata minor in the Galapagos Islands. Mar. Orn. 34: 51-59
- Walbridge, G., Small, B. & McGowan, R. 2003. From the Rarities Committee's files: Ascension Frigatebird on Tiree - new to the Western Palearctic. Brit. Birds 96: 58-63.
- Weimerskirch, H., Bishop, C., Jeanniard-du-Dot, T., Prudor, A. & Sachs, G. 2016. Frigatebirds track atmospheric conditions over months-long transoceanic flights. Nature 353: 74-77.
- Williams, S. M., Weber, S. B., Oppel, S., Leat, E. H. K., Sommerfeld, J., Godley, B. J., Weber, N. & Broderick, A. C. 2017. Satellite telemetry reveals the first record of the Ascension Frigatebird (Fregata aquila) for the Americas. Wilson J. Orn. 129: 600-604.
- Addresses: Robson Silva e Silva, Rua Amaral Gurgel, 63/51, CEP 11035-120, Santos, SP, Brazil, e-mail: rsilvaesilva@uol.com.br. Caio J. Carlos, Universidade Federal do Rio Grande do Sul, Instituto de Biociências, Departamento de Zoologia, Av. Bento Gonçalves, 9500, CEP 91501-970, Porto Alegre, RS, Brazil, e-mail: macronectes1@yahoo.co.uk

© 2019 The Authors; This is an open-access article distributed under the terms of the Creative Commons Attribution-NonCommercial Licence, which permits unrestricted use, distribution, and reproduction in any medium, provided the original author and source are credited.



## Notes on bird breeding activity in a lowland forest in south-west Brazilian Amazonia

by Jônatas M. Lima, David P. Guimarães & Edson Guilherme

Received 29 July 2019; revised 11 October 2019; published 16 December 2019 http://zoobank.org/urn:lsid:zoobank.org:pub:ECD6203A-8729-4750-9AFC-A79F370A8155

SUMMARY.-We present data pertaining to the nesting of 12 species of forest birds, based on opportunistic observations made between April and November 2018 in Humaitá Forest Reserve, Acre, in south-west Brazilian Amazonia. For some of these species, knowledge of their reproduction is still little known, e.g. Bluetailed Emerald Chlorostilbon mellisugus, White-shouldered Antshrike Thamnophilus aethiops, Black-spotted Bare-eye Phlegopsis nigromaculata and Pink-throated Becard Pachyramphus minor. The data presented here help to fill gaps in the reproductive biology of these species in an ornithologically poorly known region.

Understanding of the breeding biology of birds is necessary to inform successful conservation programmes, as well as to guide studies of ecology and evolution (Martin 2004). Although study of the biology of Neotropical birds has been increasing, there is still a great gap of knowledge, especially for species in Amazonia (del Hoyo et al. 2019). For many bird species in Amazonian Brazil, especially those with restricted geographic ranges or that are specialists of a specific habitat type, basic information concerning their reproduction is still unknown (del Hoyo et al. 2019). Here, we contribute novel data regarding the breeding of several Amazonian birds based on opportunistic observations made in a forest fragment in eastern Acre, Brazil.

## Methods

Study area.-Humaitá Forest Reserve (HFR) (09°45'19"S, 67°40'18"W) is a forest fragment of approximately 2,000 ha administered by the Federal University of Acre, in the municipality of Porto Acre, south-west Brazilian Amazonia. The fragment comprises relatively open terra firme forest containing patches dominated by Guadua bamboos, and alluvial várzea forest (Acre 2010, IBGE 2012). Mean annual minimum and max. temperatures are c.24 to 26°C, respectively (Alvares et al. 2013). Mean annual rainfall is c.1,900 mm. The wet season extends from October to April, and the dry period from May to September (Duarte 2006).

*Field work.*—We made opportunistic observations of bird breeding behaviour between April and November 2018 usually using binoculars and, in some cases, documenting it photographically. Some of the nests found under construction, or with eggs or nestlings, were revisited to observe if they were still active. Estimates of height of nests above ground was made visually. When nests became inactive we collected the most accessible ones and took the following measurements: external height, depth of cup, external and internal diameter, wall thickness and mass, using digital callipers (accurate to 0.01 mm) and a digital scale (0.05 g), and these tools were also used to assess the size of some eggs. Nests collected were deposited in the collection of the Laboratory of Ornithology at the Federal University of Acre. We follow the species-level taxonomy and nomenclature of Gill & Donsker (2019). The description of types of nests follows the proposals for standardisation made by Simon & Pacheco (2005).

© 2019 The Authors; This is an open-access article distributed under the terms of the Creative Commons Attribution-NonCommercial Licence, which permits unrestricted use, distribution, and reproduction in any medium, provided the original author and source are credited.



## **Species accounts**

During the eight-month period, we observed 16 breeding events pertaining to 12 different species in HFR. Details follow.

## **RUDDY QUAIL-DOVE** Geotrygon montana

On 21 April we found a nest with an adult incubating. It was constructed of dry leaves and some sticks. The nest was of the simple / platform type and was sited in the fork of a plant c.1.5 m above ground. The nest contained two all-white eggs (Fig. 1A). We did not revisit this nest subsequently. Another nest of this species in eastern Acre was found in Chico Mendes Extractive Reserve on 29 October 2011 by M. A. Freitas (http://www.wikiaves.com/800524). Our record coincides with the period in which the species is nestbuilding in the understorey of primary forest in southern Costa Rica (Skutch 1949). In central Amazonia, Stouffer & Bierregaard (1993) demonstrated that this species' abundance around Manaus is correlated to rainfall (annual peak in January-April) during the breeding season. Our nest was similar to those found by Skutch (1949) in Costa Rica, Stratford (2004) in central Amazonia, Greeney et al. (2004) and Cadena-Ortiz & Buitrón-Jurado (2015) in Ecuador, and Raine (2007) in south-east Peru.

## **OCELLATED POORWILL** Nyctiphrynus ocellatus

On 22 August JML observed a female (Fig. 1B) and a nestling (Fig. 1C) on dry leaves beside a trail. As he approached the nestling, the female performed a distraction display, walking on the ground with its wings lowered and uttering an alarm vocalisation. Other nest records in Acre are in August-September (T. N. Melo, http://www.wikiaves.com/1456885; R. A. Plácido, http://www.wikiaves.com/2260246; E. Guilherme, http://www.wikiaves. com/2693387; D. P. Guimarães, http://www.wikiaves.com/2862455). Kirwan (2009) found a nest of this species in August in Mato Grosso. For South America as a whole, Robbins & Ridgely (1992) suggested that breeding is likely to occur in July–September. However, Raine (2007) reported finding an egg in September and a nestling in November, in Madre de Dios, south-east Peru. Anderson (2000) found that Ocellated Poorwill prefers to nest close to trails in the forest and in open areas, as was also true of the observation reported here.

## **PAURAQUE** Nyctidromus albicollis

On 7 June and 1 August we found two nests on the forest floor. One had two eggs laid at the edge of a trail, while the other involved a single egg laid on dry leaves at the edge of the forest near the reserve buildings (Fig. 1D). The latter was predated a few days later and the first nest was not visited subsequently. The eggs were coloured beige with pale pink spots (Fig. 1E). In Acre, nest records of this species are in August–October (E. Guilherme; http://www.wikiaves.com/1434453, http://www.wikiaves.com/2332636). Oniki & Willis (1982) reported that the species breeds between May and December in central Amazonia. Kirwan (2009) recorded a nest with eggs in north-east Peru at the end of September and in the Atlantic Forest he found eggs and nestlings between September and February. Further, Alvarenga (1999) reported nesting in October and November in the Taubaté region of São Paulo state, also in the Atlantic Forest.

## **BLUE-TAILED EMERALD** Chlorostilbon mellisugus

On 1 June JML found an incomplete nest (Fig. 1F) c.4 m above ground, over a small dry watercourse. He observed a female carrying material to the nest, which was constructed of tiny twigs, dry leaves and fibres on the outside. On the day of the observation he noticed

© 2019 The Authors; This is an open-access article distributed under the terms of the Creative Commons Attribution-NonCommercial Licence, which permits unrestricted use, distribution, and reproduction in any medium, provided the original author and source are credited.





Figure 1. Breeding records of birds in Humaitá Forest Reserve, Porto Acre, Acre state, south-west Amazonian Brazil: (A) eggs of Ruddy Quail-dove Geotrygon montana; (B-C) female Ocellated Poorwill Nyctiphrynus ocellatus and nestling; (D-E) adult Pauraque Nyctidromus albicollis and egg; (F) female Blue-tailed Emerald Chlorostilbon mellisugus on nest; (G) female Little Woodpecker Veniliornis passerinus nestbuilding; and (H) nest and eggs of Plain-throated Antwren Isleria hauxwelli (A-C and F: Jônatas M. Lima; D, E, G and H: David P. Guimarães)

© 2019 The Authors; This is an open-access article distributed under the terms of the (cc) Creative Commons Attribution-NonCommercial Licence, which permits unrestricted use, distribution, and reproduction in any medium, provided the original author and source are credited.



that the female was completing the nest. The nest was of the high cup / side type and was attached to a vertical branch (Fig. 1F). In northern Amazonia, F. D. Oliveira (http://www. wikiaves.com/3134129) found an active nest on 5 September 2018, differing only in that the external material lacked any dry leaves in the wall. In Venezuela, Thomas (1994) observed a cup-shaped nest with two eggs on 23 December 1982. It too was constructed by the female alone. Use of dry leaves on the outside of the nest has also been observed for Glitteringbellied Emerald C. lucidus in the Atlantic Forest of Minas Gerais (Lopes et al. 2013).

# **LITTLE WOODPECKER** Veniliornis passerinus

On 26 April DPG observed a female building in a dead branch of a tree in forest dominated by Guadua bamboo, for >5 minutes (Fig. 1G). The female remained pecking at the edges of the opening and seemed to increase the size of the entrance to the nest. This species' breeding biology is still little known. Gussoni et al. (2009), found an active nest in the cavity of a Chinaberry tree Melia azedarach (Meliaceae) on 5 May in south-east Brazil. That nest had a vertical tunnel, apparently in the same form as the nest reported here.

# PLAIN-THROATED ANTWREN Isleria hauxwelli

On 29 October DPG found a nest c.0.5 m above ground on a small shrub in forest (Fig. 1H). The nest was the low cup / fork form, constructed entirely of dry and thin malleable twigs. It contained two eggs, which were pale brown and covered with spots concentrated at the larger end (Fig. 1H). On the day of discovery, the male was incubating. When we revisited the nest a few days later, the eggs were no longer present. The nest was collected and measured as follows: external height and depth of cup 40 and 30 mm, respectively; external and internal diameter 68 and 40 mm, respectively; wall thickness 12.05 mm; and mass 3.54 g. The nest size, composition and support resembled nests of Leaden Antwren Myrmotherula assimilis in central-west Amazonia (Leite et al. 2016), and those of other Myrmotherula such as Amazonian Streaked Antwren M. multostriata and Cherrie's Antwren M. cherriei (Sick 1997, Chaparro-Herrera & Ruiz-Ovalle 2014).

# WHITE-SHOULDERED ANTSHRIKE Thamnophilus aethiops

On 23 April we recorded two active nests both containing two eggs. They were constructed of fine twigs, small dry leaves, moss and rhizomorphic fungi on the outside (Fig. 2A). The nests were of the low cup / fork type and were inserted into the fork of support plants. Both nests were c.0.5 m above ground. One was at the edge of a trail 3 m from a treefall gap. The eggs were white with brown spots concentrated at the larger end (Fig. 2C). We sporadically followed one of these nests. Both sexes incubated (Fig. 2B). On 27 April at 08.45 h, the female was incubating and at c.12.40 h the male was doing so. On 12 May at 13.15 h, the male was again incubating and two hours later the female took over. After 12 May, we did not notice the pair at the nest and we verified that it had been abandoned. Both nests were collected and their mean measurements were as follows: external height and depth of cup 56 and 53.5 mm (SD = 0.14 and 0.77), respectively; external and internal diameter 72 and 55 mm (SD = 0.72 and 1.41), respectively; wall thickness 14.97 mm (SD = 0.10) and mass 6.68 g (SD = 0.16). The species' breeding biology is poorly known. In Brazil, nests of T. a. incertus have been found in October, November and February, a nest of T. a. punctuliger in July and one of T. a. polionotus in September (Zimmer & Isler 2019). On 10 September 2014, T. N. Melo (http:// www.wikiaves.com/1462017) documented a female incubating two eggs at the edge of a track in HFR. The characteristics of the nest, colour and shape of the eggs, and parental care by both sexes are similar to those of other species of *Thamnophilus*, not only in Amazonia

© 2019 The Authors; This is an open-access article distributed under the terms of the Creative Commons Attribution-NonCommercial Licence, which permits unrestricted use, distribution, and reproduction in any medium, provided the original author and source are credited.





Figure 2. Breeding records of birds in Humaitá Forest Reserve, Porto Acre, Acre state, south-west Amazonian Brazil: (A-C) nest, male and eggs of White-shouldered Antshrike Thamnophilus aethiops; (D-F) nest, eggs and nestling of Black-spotted Bare-eye Phlegopsis nigromaculata; (G-H) nest of Ruddy-tailed Flycatcher Terenotriccus erythrurus and adult carrying nesting material; (I) female Pink-throated Becard Pachyramphus minor perched above nest; (J) nest of Olive Oropendola Psarocolius bifasciatus; (K) female Silver-beaked Tanager Ramphocelus carbo with nesting material (B, C, G, H and J: Jônatas M. Lima; A, D-F, I and K: David P. Guimarães)

but also in the Atlantic Forest and Panama (Skutch 1984, Raine 2007, Zyskowski 2008, Silva & Carmo 2015).

© 2019 The Authors; This is an open-access article distributed under the terms of the (cc) Creative Commons Attribution-NonCommercial Licence, which permits unrestricted use, distribution, and reproduction in any medium, provided the original author and source are credited.



## **BLACK-SPOTTED BARE-EYE** Phlegopsis nigromaculata

On 11 November JML found an active nest with two eggs in the cavity of a dead tree trunk with an opening c.1 m above ground (Fig. 2D). The base of the nest was 13 cm wide and 20 cm from the entrance. The nest had the shape of a small shallow 'basket' of dried bamboo leaves (Guadua sp.) and fine twigs. The eggs were stained dark pink with predominantly purple linear markings (Fig. 2E) and the following dimensions: 25.4 × 20.05 mm and 25.4 × 20.5 mm, mass 5.2 and 5.6 g, respectively. After 15 days, we observed just one nestling c.2 days old (Fig. 2F). The nestling, still with its eyes closed, had completely dark naked skin and whitish labial commissures. After four days we found the nestling dead in the nest and covered by ants. Also in Acre, on 30 May 2007 E. Guilherme (http://www.wikiaves. com/802797) documented a nest with two eggs in a cavity at the base of a dead palm (cf. Attalea sp.) with the same characteristics as that we found in HFR, that reported by Leite et al. (2018) in eastern Amazonia, in late January, and the nest found in a bamboo stalk by Raine (2007) at Tambopata, Peru, on 20 March 2001. Our nest is also similar to those found in northern Amazonia (Cadena et al. 2000, Hill & Greeney 2000) and the eggs resembled those reported by Cadena et al. (2000) in Colombia, by Hill & Greeney (2000) in Ecuador, and by Leite et al. (2018). The dark skin and whitish labial commissure of the nestling match the report by Cadena et al. (2000).

# **RUDDY-TAILED FLYCATCHER** Terenotriccus erythrurus

On 7 August JML found a nest being completed beside a trail (Fig. 2G). Nearby, he observed an individual with material in its bill (Fig. 2H). The nest was closed, constructed of soft fibres, and suspended from the branch of a supporting plant c.1.7 m above ground. We did not collect or subsequently follow the nest's progress. Also in eastern Acre, T. N. Melo (http://www.wikiaves.com/1821127) photographed an adult carrying nesting material on 26 August 2015. The nest was spherical and was sited on a palm frond *c*.1.5 m above ground. Ruddy-tailed Flycatcher nest records date from September and November in Pará and Rondônia, respectively (Kirwan 2009). In Costa Rica, the species' breeding season extends from March to May (Stiles & Skutch 1989). Our record in HFR coincides with the season reported by Hilty & Brown (1986) in north-west Colombia, from February to August. The nest in HFR was similar to Skutch's (1960) description from Panama, where he found nests 1.5–4.0 m above ground between March and May.

# **PINK-THROATED BECARD** Pachyramphus minor

On 18 October DPG found an active nest constructed at the tip of a branch 10 m above ground (Fig. 2I). The nest was bound with fibres at the attachment with the supporting tree, constructed of coarser fibres and was of the closed / retort / pensile type (Fig. 2I). The pair was constantly visiting the nest, possibly feeding young. In central Amazonia, on 3 March 2014, R. E. Czaban (http://www.wikiaves.com/1276432) recorded a pair constructing a nest c.10 m above ground in an isolated tree.

# **OLIVE OROPENDOLA** Psarocolius bifasciatus

On May 26 JML observed an adult feeding a young. At the site, there were at least three closed / retort / pensile nests suspended from branches c.25 m above ground (Fig. 2J) on an emergent tree, in forest dominated by bamboos. In Acre, L. M. Brito (http://www.wikiaves. com/2280810) recorded a male building a nest on 10 September 2016. The nests of Olive Oropendola can reach 2 m long (Sick 1997). According to Baksh (2012), nesting in the canopy and colony organisation increase security in the breeding season.



### SILVER-BEAKED TANAGER Ramphocelus carbo

On 28 September DPG photographed a female carrying material (Fig. 2K) to a nest concealed in bushes c.1.5 m above ground in an open area with human activity near the reserve buildings. E. P. Lima (http://www.wikiaves.com/228509) and A. Machado (http:// www.wikiaves.com/2398499) recorded nests each with two eggs on 8 September 2010 and 15 December 2015, in Acre and Rondônia, respectively. Lopes et al. (2013) found nests on 20 and 22 September in eastern Amazonia. Sick (1997) reported that the female builds in dense shrubs as we observed in HFR. The height of the nest in HFR accords with the reports by Osuna (2017) and Lopes et al. (2013) who found nests between 0.6 and 2.5 m above ground. This species is well adapted to open environments and human activity, and will nest in urban areas and use non-native plants (Almeida et al. 2012).

The available records are still insufficient to accurately determine the seasonality and duration of the breeding period of the species listed. However, they are represent initial data that help to fill gaps in our knowledge for these species in Amazonia.

#### Acknowledgements

We thank the Federal University of Acre and its Programa de Pós-Graduação em Ecologia e Manejo de Recursos Naturais (Meco) for permission to conduct, and for providing logistical support during, the field work in HFR. JML and DPG are grateful to the Coordenação de Aperfeiçoamento de Pessoal de Nível Superior (Capes) for granting scholarships that were essential to fund the work.

References:

- Acre. 2010. Zoneamento ecológico-econômico do Acre fase II. Secretaria Estadual do Meio Ambiente, Rio Branco. Almeida, S. M., Evangelista, M. M. & Silva, E. J. A. 2012. Biologia da nidificação de aves no município de
- Porto Esperidião, Mato Grosso. Atualidades Orn. 167: 51-56.
- Alvarenga, H. 1999. Os hábitos de reprodução do curiango Nyctidromus albicollis (Gmelin, 1789). Ararajuba 7:39-40.
- Alvares, C. A., Stape, J. L., Sentelhas, P. C., Gonçalves, J. L. M. & Sparovek, G. 2013. Köppen's climate classification map for Brazil. Meteorol. Zeitschrift 22: 711–728.
- Anderson, D. L. 2000. Notes on the breeding, distribution, and taxonomy of the Ocellated Poorwill (Nyctiphrynus ocellatus) in Honduras. Orn. Neotrop. 11: 233-238.
- Baksh, S. 2012. The online guide to the animals of Trinidad and Tobago. https://sta.uwi.edu/fst/lifesciences/ sites/default/files/lifesciences/documents/ogatt/Psarocolius\_decumanus%20-%20Crested%20 Oropendola%20or%20Cornbird.pdf (accessed May 2019).
- Cadena, C. D., Londoño, G. A. & Parra, J. L. 2000. Nesting records of five antbird species from the Colombian Amazon. Wilson Bull. 112: 313-317.
- Cadena-Ortiz, H. & Buitrón-Jurado, G. 2015. Notes on breeding birds from the Villano River, Pastaza, Ecuador. Cotinga 37: 38-42.
- Chaparro-Herrera, S. & Ruiz-Ovalle J. M. 2014. Anidación del Hormiguerito de Cherrie (Myrmotherula cherriei) en Colombia, con una revisión de los nidos y huevos en Myrmotherula. Orn. Colombiana 14: 136-144.
- Duarte, A. F. 2006. Aspectos da climatologia do Acre, Brasil, com base no intervalo 1971-2000. Rev. Bras. Meteorol. 21: 308-317.
- Gill, F. & Donsker, D. (eds.) 2019. IOC World bird names (v9.1). http://www.worldbirdnames.org/.
- Gussoni, C. O. A., Guaraldo, A. C. & Lopes, I. T. 2009. Nest description and parental care of Scaled Piculet (Picumnus albosquamatus) and Little Woodpecker (Veniliornis passerinus). Rev. Bras. Orn. 17: 141-143.
- Greeney, H. F., Gelis, R. A. & White, R. 2004. Notes on breeding birds from an Ecuadorian lowland forest. Bull. Brit. Orn. Cl. 124: 28-37.
- Greeney, H. F., Gualingua, D., Read, M., Puertas, C., Evans, L., Baihua, O. & Killackey, R. P. 2018. Rapid inventory, preliminary annotated checklist, and breeding records of the birds (Aves) of the Boanamo indigenous community, Orellana Province, Ecuador. Neotrop. Biodivers. 4: 10-44.
- Hill, R. I. & Greeney, H. F. 2000. Ecuadorian birds: nesting records and egg descriptions from a lowland rainforest. Avicult. Mag. 106: 49-53.
- Hilty, S. L. & Brown, W. L. 1986. A guide to the birds of Colombia. Princeton Univ. Press.
- del Hoyo, J., Elliott, A., Sargatal, J., Christie, D. A. & de Juana, E. 2019. Handbook of the birds of the world Alive. Lynx Edicions, Barcelona. Available at http://www.hbw.com/ (accessed 25 June 2019).

© 2019 The Authors; This is an open-access article distributed under the terms of the Creative Commons Attribution-NonCommercial Licence, which permits unrestricted use, distribution, and reproduction in any medium, provided the original author and source are credited.



- Instituto Brasileiro de Geografia e Estatística (IBGE). 2012. Manual técnico da vegetação brasileira. IBGE, Rio de Janeiro.
- Kirwan, G. M. 2009. Notes on the breeding ecology and seasonality of some Brazilian birds. Rev. Bras. Orn. 17:121-136.
- Leite, G. A., Barreiros, M. H. M., Farias, I. P. & Peres, C. A. 2016. Description of the nest of two Thamnophilidae species in Brazilian Amazon. Rev. Bras. Orn. 24: 83-85.
- Leite, G. A., Corrêa, A. G., Maximiano, M. & Buainain, N. 2018. Descrição dos ninhos e ovos de Hylophylax naevius e Phlegopsis nigromaculata (Passeriformes: Thamnophilidae) na Amazônia brasileira. Atualidades Orn. 204: 27-28.
- Lopes, E. L., Peixoto, H. J. C. & Hoffmann, D. 2013. Notas sobre a biologia reprodutiva de aves brasileiras. Atualidades Orn. 171: 33-49.
- Marini, M. Â., Aguilar, T. M., Andrade, R. D., Leite, L. O., Anciães, M., Carvalho, C. E. A., Duca, C., Maldonado-Coelho, M., Sebaio, F. & Gonçalves, J. 2007. Biologia da nidificação de aves no sudeste de Minas Gerais, Brasil. Rev. Bras. Orn. 15: 367-376.
- Marini, M. Â., Borges, F. J. A., Lopes, L. E., Sousa, N. O. M., Gressler, D. T., Santos, L. R., Paiva, L. V., Duca, C., Manica, L. T., Rodrigues, S. S., França, L. F., Costa, P. M., França, L. C., Heming, N. M., Silveira, M. B., Pereira, Z. P., Lobo, Y., Medeiros, R. C. S. & Hoper, J. J. 2012. Breeding biology of birds in the Cerrado of central Brazil. Orn. Neotrop. 23: 385-405.
- Martin, T. E. 2004. Avian life-history evolution has an eminent past: does it have a bright future? Auk 121: 289-301.
- Oniki, Y. & Willis, E. O. 1982. Breeding records of birds from Manaus, Brazil: I. Accipitridae to Caprimulgidae. Rev. Bras. Biol. 42: 733-740.
- Osuna, A. 2017. The online guide to the animals of Trinidad and Tobago. https://sta.uwi.edu/fst/lifesciences/  $sites/default/files/lifesciences/documents/ogatt/Ramphocelus\_carbo\%20-\%20Silver-beaked\%20Tanager.$ pdf (accessed May 2019).
- Raine, A. F. 2007. Breeding bird records from the Tambopata-Candamo Reserve Zone, Madre de Dios, southeast Peru. Cotinga 28: 53-58.
- Robbins, M. B. & Ridgely, R. S. 1992. Taxonomy and natural history of Nyctiphrynus rosenbergi (Caprimulgidae). Condor 94: 984-987.
- Sick, H. 1997. Ornitologia brasileira. Ed. Nova Fronteira, Rio de Janeiro.
- Silva, C. & Carmo, R. S. 2015. Descrição do ninho, ovo e ninhego da choca-do-planalto Thamnophilus pelzelni Hellmayr, 1924 (Passeriformes: Thamnophilidae) no Parque Nacional Serra de Itabaina, Sergipe, Brasil. Atualidades Orn. 185: 4-6.
- Simon, J. E. & Pacheco, S. 2005. On the standardization of nest descriptions of Neotropical birds. Rev. Bras. Orn. 13: 143-154.
- Skutch, A. F. 1949. Life history of Ruddy Quail-Dove. Condor 51: 3–19.
- Skutch, A. F. 1960. Life histories of Central American birds, pt. 2. Pacific Coast Avifauna 34. Cooper Orn. Soc., Berkeley, CA.
- Skutch, A. F. 1984. A nesting of the Slaty Antshrike (Thamnophilus punctatus) on Barro Colorado Island. Auk 51: 8-16.
- Stiles, F. G. & Skutch, A. F. 1989. A guide to the birds of Costa Rica. Christopher Helm, London.
- Stouffer, P. C. & Bierregaard, R. O. 1993. Spatial and temporal abundance patterns of Ruddy Quail-Dove (Geotrygon montana) near Manaus, Brazil. Condor 95: 896–903.
- Stratford, J. A. 2004. Notes on nests of Ruddy Quail-doves (Geotrygon montana), Lesser Swallow-tailed Swifts (Panyptila cayennensis), Mouse-colored Antshrikes (Thamnophilus murinus), and Scale-backed Antbirds (Hylophylax poecilinotus) from central Amazonas, Brazil. Orn. Neotrop. 15: 265–267.
- Thomas, B. T. 1994. Blue-tailed emerald hummingbird Chlorostilbon mellisugus nesting and nestling development. Orn. Neotrop. 5: 57-60.
- Zimmer, K. J. & Isler, M. L. 2019. White-shouldered Antshrike (Thamnophilus aethiops). In del Hoyo, J., Elliott, A., Sargatal, J., Christie, D. A. & de Juana, E. (eds.) Handbook of the birds of the world Alive. Lynx Edicions, Barcelona (retrieved from https://www.hhb.com/node/56674 on 7 May 2019).
- Adresses: Jônatas M. Lima and David P. Guimarães, Programa de Pós-Graduação em Ecologia e Manejo de Recursos Naturais, Universidade Federal do Acre, Rodovia BR 364, km 4, Distrito Industrial, 69915-900, Rio Branco, AC, Brazil; and Laboratório de Ornitologia, Centro de Ciências Biológicas e da Natureza, Universidade Federal do Acre, e-mails: jonatasornito@gmail.com and david.biologia17@hotmail. com. Edson Guilherme, Laboratório de Ornitologia, Centro de Ciências Biológicas e da Natureza, Universidade Federal do Acre, Rio Branco, AC, Brazil, e-mail: guilherme.edson@gmail.com



# The taxonomy of *Tanygnathus sumatranus*

by T. Arndt, N. J. Collar & M. Wink

Received 6 August 2019; revised 18 October 2019; published 16 December 2019 http://zoobank.org/urn:lsid:zoobank.org:pub:94C9C8BF-5D8A-46BB-B040-6BF90E80205B

SUMMARY.-Philippine taxa currently assigned to Blue-backed, Azure-rumped or Müller's Parrot Tanygnathus sumatranus are distinctive both morphologically (larger bill, red vs. pale yellow iris, royal blue vs. glossy turquoise-blue rump, paler green head and duller green underparts; and males having darker green mantles and no blue on the carpals and scapulars) and genetically (as distinct from Indonesian T. sumatranus as T. lucionensis is from T. megalorhynchos). We therefore propose T. everetti (with subspecies burbidgii and freeri; race duponti synonymised with nominate) to be elevated to species rank with the name Bluebacked Parrot, leaving Indonesian T. sumatranus (with subspecies sangirensis) as Azure-rumped Parrot. The taxonomic status of T. e. burbidgii (Sulu Islands) and T. s. sangirensis (Talaud Islands), both notably larger than their respective nominates, deserves study.

Blue-backed, Azure-rumped or Müller's Parrot Tanygnathus sumatranus is distributed in five or six subspecies across multiple islands in the Philippines and Sulawesi (plus adjacent archipelagos), Indonesia. These break down as (in the Philippines): T. s. duponti on Luzon, T. s. freeri on Polillo, T. s. everetti on Panay, Negros, Samar, Leyte and Mindanao, T. s. burbidgii on the Sulu Islands, and (in Indonesia) T. s. sangirensis (Talaud Islands) and T. s. sumatranus (Sulawesi and its immediate satellites, the Togian Islands, Banggai Islands and Sula Islands) (Forshaw 1973, Dickinson et al. 1991, del Hoyo & Collar 2014, Clements et al. 2018); however, some authorities consider sangirensis to be a synonym of sumatranus (White & Bruce 1986, Dickinson & Remsen 2013, Gill & Donsker 2018).

The distinctiveness of the Philippine taxa from the Indonesian taxa appears to have gone largely unnoticed. Forshaw (1973) illustrated only nominate sumatranus, while the portraits of nominate sumatranus and everetti in Collar (1997) and del Hoyo & Collar (2014) miss some key differences. Those in Juniper & Parr (1997) are rather better but not wholly accurate; the best indication is in Forshaw & Knight (2010). Given that there appears to be a suite of consistent characters separating duponti, freeri, everetti and burbidgii from sangirensis and sumatranus, a more detailed consideration of the evidence is warranted.

# Methods

Morphological study.-NJC examined and measured a total of 61 male specimens representing five of the six taxa preserved in the American Museum of Natural History, New York (AMNH), Muséum National d'Histoire Naturelle, Paris (MNHN), Museum für Tierkunde, Dresden (MTD), Natural History Museum, Tring (NHMUK), National Museum of Natural History, Washington DC (USNM) and Zoologisches Museum Berlin (ZMB). The sample involved two duponti (both in AMNH), eight everetti (four in AMNH, two in NHMUK, one in USNM, one in ZMB), 15 burbidgii (four in AMNH, one in MNHN, one in MTD, five in NHMUK, two in USNM, two in ZMB), nine sangirensis (two in AMNH, three in MTD, three in NHMUK, one in USNM), 22 sumatranus from Sulawesi (all in USNM), plus



four from the Peleng and Banggai Islands (two in AMNH, two in MTD) and four from the Sula Islands (all in AMNH).

The differences by which the subspecies *duponti* was established were not apparent (even though one of the AMNH specimens examined was its type), and we doubt the validity of this taxon; so the two birds from Luzon are lumped in the sample for everetti. We were unable to examine specimens representing the insular form *freeri*, but do not regard this as an obstacle to the analysis (four specimens of *freeri* held in the Philippines National Museum, Manila, probably the only museum material available, proved much larger than six specimens of everetti but differed only slightly in three plumage characters: Salomonsen 1952). Mensural data were taken from males in mm, using digital callipers accurate to two decimal points for bill from edge of nareal skin to tip, and long rulers for wing (curved) and tail (from point of insertion to tip). The Peleng / Banggai and Sula birds proved mensurally to be mildly untypical and are hence shown independently in Table 2 for interest, but they were included in the sample of sumatranus in the analysis of relationships between Indonesian and Philippine taxa.

Iris colour proved to be a significant issue in this case. The potential relevance of this was first noted by TA in 2006 when visiting a private collection of parrots, and he continued to gather evidence both in the field and from photographs and local testimony for as many taxa as possible (sumatranus, sangirensis, 'duponti' and everetti). For the preparation of this manuscript we put out a call for more photographs from the field (notably for *burbidgii*) and in captivity, and made use of the material supplied in the analysis which follows.

To gauge the degree of difference between taxa in voice, plumage and dimensions we made use of the system of scoring proposed by Tobias et al. (2010), in which an exceptional character (radically different coloration, pattern, size or sound) scores 4, a major character (pronounced difference in body part colour or pattern, measurement or sound) 3, medium character (clear difference, e.g. a distinct hue rather than different colour) 2, and minor character (weak difference, e.g. a change in shade) 1; a threshold of 7 is set to allow species status, species status cannot be triggered by minor characters alone, and only three plumage characters, two vocal characters, two biometric characters (assessed for effect size using Cohen's d where 0.2-2.0 is minor, 2-5 medium and 5-10 major) and one behavioural or ecological character (allowed 1) may be counted. The notation 'ns' with a score in square brackets equates to 'no score' because of the restriction on the number of characters, but the disallowed score is provided to indicate the further degree of difference.

Molecular study.-Blood samples were obtained from 14 specimens representing three species of Tanygnathus, eight from Loro Parque Foundation (LPF; Tenerife, Spain), two from Weltvogelpark Walsrode (Germany), one from Talarak Foundation (Philippines), one from Louisiana State University Museum of Natural Science, Baton Rouge (USA), and one from the Institute of Pharmacy and Molecular Biotechnology, Heidelberg University (Germany), supplemented by a GenBank sample of a specimen held in the Indonesian Institute of Sciences, Bogor. These samples consisted of five T. lucionensis, three T. megalorhynchos and six T. sumatranus (two from the Philippines, four from Indonesia; all origins are indicated in Table 1). Some of these were already available on GenBank, having been obtained from LPF for a thesis (Braun 2014), but they involved no T. sumatranus material from the Philippines and were in any case inadequate on their own. For the samples from two living T. s. everetti at LPF and the Talarak Foundation respectively we verified their taxonomic identity through photographs and confirmed the former by reference to its CITES documentation.

DNA was isolated from blood samples (stored in a modified EDTA buffer at -20°C, in 80% ethanol, or dried on filter paper). Total DNA was isolated using standard proteinase K (Merck, Darmstadt) and phenol / chloroform procedures (Wink & Sauer-Gürth 2004, Wink

© 2019 The Authors; This is an open-access article distributed under the terms of the Creative Commons Attribution-NonCommercial Licence, which permits unrestricted use, distribution, and reproduction in any medium, provided the original author and source are credited.



#### T. Arndt et al.

#### 348

#### TABLE 1

Samples used in the molecular analysis in this paper, with scientific names, GenBank accession numbers, original voucher numbers and origins (LPF: Loro Parque Foundation, Tenerife, Spain; WVPW: Weltvogelpark Walsrode, Germany; TF: Talarak Foundation, Philippines; LSUMZ: Louisiana State University Museum of Natural Science, Baton Rouge, USA; LIPI: Indonesian Institute of Sciences, Bogor, Indonesia; IPMB: Institute of Pharmacy and Molecular Biotechnology, Department of Biology, Heidelberg Univ., Germany; PH = Philippines; ID = Indonesia; capt., o.u. = captivity, origin unknown). The specimen number in column 3 corresponds to the specimen number in Table 4. <sup>1</sup> Specimen from Tanahjampea. <sup>2</sup> Specimen from Sulawesi. Sample numbers correspond to those in Tables 3 and 4.

Scientific name	GenBank no.	No.	Voucher no.	Source of sample
Tanygnathus lucionensis	MK689343	1	35185	LPF (PH)
Tanygnathus lucionensis	MK689344	2	35188	LPF (PH)
Tanygnathus lucionensis	KM611480	3	36539	LSUMZ (capt., o.u.)
Tanygnathus lucionensis	MK689348	4	53885	WVPW (capt., o.u.)
Tanygnathus lucionensis	MK689349	5	53890	WVPW (capt., o.u.)
Tanygnathus megalorhynchos	KM372555	6	35186	LPF (ID)
Tanygnathus megalorhynchos	KM372556	7	35187	LPF (ID)
Tanygnathus megalorhynchos	MK689351	8	85365	IPMB (ID <sup>1</sup> )
Tanygnathus sumatranus	KM372557	9	35189	LPF (ID)
Tanygnathus sumatranus	MK689345	10	35190	LPF (ID)
Tanygnathus sumatranus	MK689346	11	35191	LPF (ID)
Tanygnathus sumatranus	AB177972	12	_	LIPI (ID <sup>2</sup> )
Tanygnathus sumatranus	not yet available	13	78067-20190515n	LPF (PH)
Tanygnathus sumatranus	not yet available	14	96205	TF (PH)

#### TABLE 2

Measurements of males of four taxa in the *Tanygnathus sumatranus* complex, with the doubtfully valid *duponti* combined with *everetti*. Data for the Banggai and Sula Islands are kept separate simply to illustrate their slightly anomalous measurements, but they were included in the sample for *sumatranus* in the analysis.

	п	bill	wing	tail
everetti	10	$33.3 \pm 1.24$	$196.1 \pm 6.97$	$137.3 \pm 10.12$
burbidgii	14	$35.1 \pm 2.04$	$215.6 \pm 4.53$	$154.2\pm9.46$
sangirensis	9	$31.8 \pm 1.71$	$213.5 \pm 6.64$	$136.7\pm2.94$
sumatranus (Sulawesi)	22	$31.6 \pm 1.3$	$199.4 \pm 4.94$	$123.4\pm4.19$
sumatranus (Peleng / Banggai)	4	$31.4 \pm 0.98$	$190.5 \pm 5.97$	$118.5 \pm 2.89$
sumatranus (Sula Islands)	4	$33.1 \pm 1.01$	$194.0 \pm 9.76$	$120.8 \pm 6.75$

*et al.* 2009). The mitochondrial cytochrome *b* gene (> 900 nucleotides; nt) was selected and amplified as an informative marker gene. It has been used by MW before for a phylogenetic reconstruction of many other bird taxa, including parrots (Kraus & Wink 2015). The PCR (polymerase chain reaction) amplifications were performed in 50 µl reaction volumes containing 1 × PCR buffer (Bioron, Ludwigshafen), 100 µM dNTPs, 0.2 units of *Taq* DNA polymerase (Bioron, Ludwigshafen), 200 ng of DNA and 5 pmol of primers for cytochrome b (as described in Arndt & Wink 2017). Thermal cycling involved five minutes at 94°C, followed by 35 cycles of 40 seconds at 94°C, 40 seconds at 52°C, one minute at 72°C and a final extension at 72°C for ten minutes. Products were precipitated with 4 M NH<sub>4</sub>Ac and ethanol and centrifuged for 15 minutes (13,000 rpm). For sequencing, the ABI 3730



automated capillary sequencer (Applied Biosystems, CA, USA) with the ABI Prism Big Dye Terminator Cycle Sequencing Ready Reaction Kit 3.1 (carried out by STARSEQ GmbH, Mainz, Germany) was employed. The same primers were used as for the initial PCR amplifications.

For phylogenetic reconstructions, the nucleotide sequences were aligned manually with BioEdit version 7.0.9.0. No internal stop codons or frame-shifts were observed in the sequences, which were translated entirely by using the chicken Gallus mitochondrial code. Phylogenetic trees were reconstructed using the Maximum Likelihood (ML) algorithm in MEGA version 7 (Kumar et al. 2016) with related parrot species (three Eclectus Parrot Eclectus roratus, one Western Corella Cacatua pastinator, one Yellow-crested Cockatoo C. sulphurea) as outgroups. Initial tree(s) for the heuristic search were obtained automatically by applying Neighbor-Join and BioNJ algorithms to a matrix of pairwise distances estimated using the Maximum Composite Likelihood (MCL) approach, and then selecting the topology with superior log likelihood value. A discrete Gamma distribution was used to model evolutionary rate differences among sites (five categories [+G, parameter = 7.5450]). The rate variation model allowed for some sites to be evolutionarily invariable ([+I], 52.49% sites). The tree is drawn to scale, with branch lengths measured in the number of substitutions per site. The analysis involved 19 nucleotide sequences (14 ingroup and five outgroup taxa). Codon positions included were 1st+2nd+3rd. There were altogether 1,140 positions in the final dataset.

Sequence data have been submitted to GenBank (accession numbers listed in Table 1).

# Results

Morphological evidence.-Photographs from the field, including from the Sulu Islands (taxon burbidgii) repeatedly confirmed that Philippine birds possess red irides and Indonesian birds yellowish-white irides. We were impressed to note that two engravings made in the 19th century by J. G. Keulemans to illustrate Salvadori (1891)-both currently viewable on the Wikipedia online entry for Blue-backed Parrot-depict everetti and burbidgii with red eyes, presumably because live specimens were in London Zoo at the time. We were unable, however, to find photographs from the Banggai Islands, from which the subspecies incognitus was described by Eck (1976) on the basis of its brown or grey-brown irides. This form was not admitted by White & Bruce (1986) because of the collector's unreliable practices in relation to iris colour annotation.

Accepting that iris colour is a consistent difference, we find that the Philippine forms everetti (with 'duponti') and burbidgii differ from Indonesian nominate sumatranus and sangirensis in at least seven phenotypic characters, which we list here followed by our 'Tobias' score for their perceived degree of difference. In both sexes Philippine forms differ by their larger bills (see Table 2; effect size of everetti vs. sangirensis 1.62 and vs. sumatranus 1.15; effect size of burbidgii vs. sangirensis 1.75 and vs. sumatranus 2.02; as burbidgii is here treated as conspecific with everetti, the lower values for everetti must be considered, hence score 1); blood-red or orange-red vs. yellowish-white irides (3); pale matt royal blue in place of slightly glossy turquoise-blue lower back and rump (2); paler green head (ns[1]); and duller green underparts (ns[1]). Moreover, in males the Philippine forms further differ by their absence of blue in the carpal feathers and scapulars (2); and much darker green mantle (ns[2]). Philippine birds thus reach a total of 8 under the Tobias criteria, and achieve species rank as a consequence.

The difference in wing length between *everetti* and *burbidgii* (Table 2) yields an effect size of 3.32. The difference in tail length between nominate sumatranus and sangirensis (Table 2) yields an effect size of 3.70. Both these findings point to the distinctness and validity of the

© 2019 The Authors; This is an open-access article distributed under the terms of the Creative Commons Attribution-NonCommercial Licence, which permits unrestricted use, distribution, and reproduction in any medium, provided the original author and source are credited.



	ţ
	tical
	iden
	<u>.</u>
Э	that the base is identical
ΓE	the
TABLE	that

that in the first line. This table only includes the sites which were sequenced in all individuals; six informative sites were excluded here, because of missing data in a few sequences. Tanygnathus parrots: informative sites in the nucleotide dataset. Dots indicate that the

CTCAA		G		:	Τ.G	Τ.G.	Τ.G.	T.AG.	T.AG.	T.AG.	T.AG.	TCG	TCG	
GGTCCGGGAAA					A.G.	A. G	A.G.	.ACTTA.G.G	.ACTTA.G.G	.ACTTA.G.G	CACTTA.G.G	.ACTTG.G	.ACTTG.G	
GTACAAAACC		••••••			GT	GT	GT	.cg	.cg	G	AC.G.G	.CTGT.	.CTGGT.	
CGCTCTCAAA		••••••	. T.		CT	CT	CT	.A.C.CTG.G	.A.C.CTG.G	.A.C.CTG.G	TA.C.CTG.G	.A. TCTGGG	.ATCTGGG	
TCGCATTTCC TCCCCATACT CGTTCAGTGT CGCTCTCAAA GTACAAACC GGTCCGGAAA CTCAA	C	A.C	A.C.	A.C	A.CCT. CTGCCA.ACTGTA.G. T.G	A.CCT. CTGCCA.ACTGTA.G. T.G.	A.CCT. CTGCC.A.ACTGTA.G. T.G.	ATCC CTTGC AACCTGAA.C.CTG.G .CGACTTA.G.G T.AG.	A.CC CTTGC AACCTGAA.C.CTG.G .CGACTTA.G.G T.AG.	NTCC CTTGC AACCTGA A.C.CTG.G .CG ACTTA.G.G T.AG.	ATCCC CTTGCCTC AACCTGAC TA.C.CTG.G AC.G.G CACTTA.G.G T.AG.	A.CTGT C.TTC AACCACATCTGGG .CTGTACTTG.G TCG	A.CTGT C.TTC AACCACATCTGGG .CTGGTACTTG.G TCG	
TCCCCATACT					C TGC	C TGC	C TGC	CTTGC	CTTGC	CTTGC	CTTGCCTC	C.TTC	C.TTC	
TCGCATTTCC		A. C.	A. C.	A. C.	A.CCT.	A.CCT.	A.CCT.	ATCC	A.CC	ATCC.	ATCCC	A.CTGT	A.CTGT	
#Tanygnathus_lucionensis_35185_MK689343_CAPT	#Tanygnathus_lucionensis_35188_MK689344_CAPT	#Tanygnathus lucionensis 36539 KM611480 CAPT	#Tanygnathus lucionensis 53885 MK689348 CAPT	#Tanygnathus_lucionensis_53890_MK689349_CAPT	#Tanygnathus_megalorhynchos_35186_KM372555_CAPT	#Tanygnathus megalorhynchos 35187 KM372556 CAPT	#Tanygnathus megalorhynchos 85365 MK689351 TAN IND	#Tanygnathus sumatranus 35189 KM372557 CAPT	#Tanygnathus_sumatranus_35190_MK689345_CAPT	#Tanygnathus sumatranus 35191 MK689346 CAPT	#Tanygnathus sumatranus AB177962 SUL IND	#Tanygnathus sumatranus 78067-20190515n	#Tanygnathus_sumatranus_96205	

# TABLE 4

shown. The analysis involved 14 nucleotide sequences. Codon positions included were 1st+2nd+3rd+Noncoding. All ambiguous positions were removed for each sequence pair. There were a total of 1,140 positions in the final dataset. Specimen number (across top and left column) corresponds to specimen number in Table 3. Tanygnathus parrots: estimates of evolutionary divergence (p distance) between sequences. The number of base differences per site from between sequences are

ocharice pairs three were a roun of syste positions in an animoli specifical nations (all observation) corresponds to specifical native of		144400	operation		n (an o	a cop an		in the second	ndon to	d' o' o' o' o			TI TRUTA	
	1	2	e	4	2	9	7	00	6	10	11	12	13	14
[ 1] #Tanygnathus lucionensis 35185 MK689343 CAPT	Ĩ													
<pre>[ 2] #Tanygnathus lucionensis 35188 MK689344 CAPT</pre>	0.002	I												
<pre>[ 3] #Tanygnathus lucionensis 36539 KM611480 CAPT</pre>	0.005	0.003	Ţ											
<pre>[ 4] #Tanygnathus lucionensis 53885 MK689348 CAPT</pre>	0.005	0.003	0.003	T										
<pre>[ 5] #Tanygnathus lucionensis 53890 MK689349 CAPT</pre>	0.005	0.003	0.003	0.000	I									
<pre>[ 6] #Tanygnathus megalorhynchos 35186 KM372555 CAPT</pre>	0.033	0.031	0.031	0.031	0.031	I								
<pre>[ 7] #Tanygnathus_megalorhynchos_35187_KM372556_CAPT</pre>	0.033	0.031	0.031	0.031	0.031	0.000	1							
[8] #Tanygnathus megalorhynchos 85365 MK689351 TAN IND 0.033	0.033	0.031	0.031	0.031	0.031	0.000	0.000	I						
<pre>[ 9] #Tanygnathus_sumatranus_35189_KM372557_CAPT</pre>	0.058	0.057	0.057	0.057	0.057	0.055	0.055	0.055	1					
<pre>[10] #Tanygnathus sumatranus 35190 MK689345 CAPT</pre>	0.057	0.055	0.055	0.055	0.055	0.053	0.053	0.053	0.002	1				
<pre>[11] #Tanygnathus sumatranus 35191 MK689346 CAPT</pre>	0.058	0.057	0.057	0.057	0.057	0.055	0.055	0.055	0.000	0.002	T			
<pre>[12] #Tanygnathus sumatranus AB177962 SUL IND</pre>	0.074	0.072	0.072	0.072	0.072	0.067	0.067	0.067	0.015	0.017	0.015	ı		
<pre>[13] #Tanygnathus sumatranus 78067-20190515n</pre>	0.060	0.058	0.058	0.058	0.058	0.062	0.062	0.062	0.041	0.039	0.041	0.057	1	
<pre>[14] #Tanygnathus_sumatranus_96205</pre>	0.062	0.060	0.060	0.060	0.060	0.063	0.063	0.063	0.043	0.041	0.043	0.058	0.002	ī.

ISSN-2513-9894

(Online)

© 2019 The Authors; This is an open-access article distributed under the terms of the  $\odot$   $\odot$ Creative Commons Attribution-NonCommercial Licence, which permits unrestricted use, distribution, and reproduction in any medium, provided the original author and source are credited.

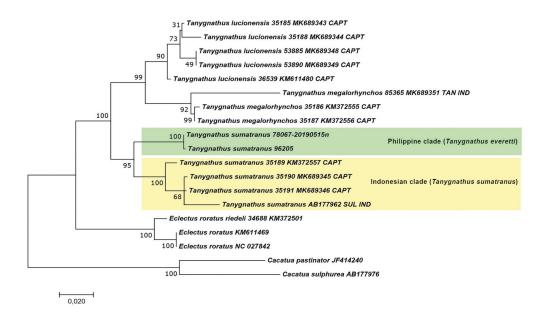


Figure 1. *Tanygnathus* parrots phylogenetic tree. CAPT = captive live bird. IND = Indonesia as the known source. TAN = Tanahjampea. SUL = Sulawesi. Evolutionary history was inferred by using the Maximum Likelihood method based on the General Time Reversible model (Nei & Kumar 2000). The tree with the highest log likelihood (–3897.11) is shown. The percentage of trees in which the associated taxa clustered together is shown next to the branches. Numbers at the branches are bootstrap values (in %) from 500 replications.

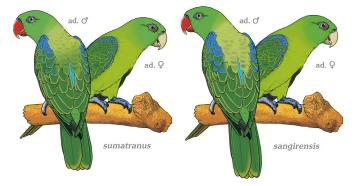
forms *burbidgii* and *sangirensis; burbidgii* is larger in all dimensions than any other taxon except the little-known *freeri* (see below), while *sangirensis* almost matches it for wing length and almost matches *everetti* for tail length while exactly matching nominate *sumatranus* for bill length. It is also worth noting that the four Peleng and Banggai birds proved to have shorter wings and tails than any other taxa, and that the four Sula birds had larger bills than either *sumatranus* or *sangirensis* (Table 2).

*Molecular evidence.*—The dataset consisting of all 14 samples of the genus *Tanygnathus* had 224 variable and 106 phylogenetically informative sites (all latter in Table 3). Genetic distances (*p* distance) are tabulated in Table 4. The phylogeny was reconstructed using Maximum Likelihood (Fig. 1). Birds identified as *T. lucionensis*, *T. megalorhynchos* and Indonesian *T. sumatranus* formed separate clusters within a monophyletic *Tanygnathus* clade (bootstrap support 99% and 95%). The position of the two Philippine birds within the *T. sumatranus* cluster clearly indicates their genetic distinctiveness (as great as that between *T. lucionensis* and *T. megalorhynchos*) and is consistent with evidence above that populations representing *T. sumatranus* in the Philippines in reality constitute a distinct species.

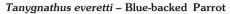
# Discussion

On the basis of these results, in which phenotypic and genetic evidence point independently to the same conclusion, we judge that Philippine taxa group together as one species under the name *T. everetti* and Indonesian taxa as another under the name *T. sumatranus* (Fig. 2). Because 'Azure-rumped Parrot' *roughly* reflects the colour of





#### Tanygnathus sumatranus – Azure-rumped Parrot



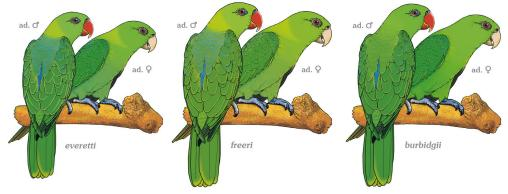


Figure 2. Overview of the plumage patterns of all taxa of the Tanygnathus sumatranus and Tanygnathus everetti complex (Thomas Arndt)

the Sulawesi populations and 'Blue-backed Parrot' roughly reflects that of those in the Philippines, we suggest that these two names, which hitherto have been used as alternatives for the broader species, be exclusively assigned henceforth to T. everetti (Blue-backed Parrot) and T. sumatranus (Azure-rumped Parrot).

The distinction between the two species would be more clear-cut were it not for the fact that the two forms with the largest ranges, T. e. everetti and T. s. sumatranus, each have considerably larger subspecies on small outlying island groups. Consequently the longer wing of T. s. sangirensis comes close to matching that of T. e. burbidgii, while its longer tail is almost exactly the same as that of T. e. everetti. The greater size of sangirensis than nominate sumatranus (which should ensure its reinstatement as a valid taxon by those who have synonymised it—see Introduction, and Table 2) and of burbidgii than nominate everetti even raises the issue of whether they might qualify for species rank themselves. However, in plumage sangirensis is very close to sumatranus, and its classification as a species would seem only to be likely under a fairly extreme application of the phylogenetic species concept. On the other hand, burbidgii differs, as noted in its original description, by its slightly yellower green head (Tobias score 1) and lack of blue edges to the mantle feathers (1) (Sharpe 1879), plus a rather weaker pale yellowish edging to the wing-coverts, which thus appear less 'scaled' (perhaps 1; greater sample needed); with an effect size of 3.32 for wing length (score 2) these characters accumulate a Tobias score of 5, which indicates a

© 2019 The Authors; This is an open-access article distributed under the terms of the Creative Commons Attribution-NonCommercial Licence, which permits unrestricted use, distribution, and reproduction in any medium, provided the original author and source are credited.



considerable degree of differentiation. It is also worth noting that the form *freeri* appears to be even larger than burbidgii, with Salomonsen (1952) reporting two males and two females having wing 227, 237, 217, 228 mm and tail 157, 174, 159, 165 mm (means 227.3 and 163.8 mm respectively vs. 215.6 and 154.2 mm in burbidgii in Table 2). Certainly all three smallisland forms merit further taxonomic study-tissue sampling from museum material for additional genetic work is clearly called for—and conservation in their own right; and the differences between burbidgii and everetti particularly need to be remembered if, as seems likely, ex situ endeavours commence in the light of growing evidence, being gathered and reviewed elsewhere, of the newly split species' extreme rarity.

The sample of Peleng / Banggai and Sula birds is far too small for interpretation, but the relatively short wings and tails of the former and the relatively large bills of the latter are worth recalling if the opportunity ever arises to review their taxonomic status. However, any move to reinstate incognitus for Peleng / Banggai birds would need to take into account the improbability of the leapfrog pattern in which Sula birds remain with nominate sumatranus. Some individuals from all these islands and from Sangihe had the turquoise rump showing touches of the blue found in Philippine taxa, but in other respects their plumages aligned with Sulawesi birds.

The biogeographic affinities between the Philippines and Sulawesi (with or without varying parts of western Wallacea) are indicated in ornithology by the genus Prioniturus (involving two dispersal events: Schweizer et al. 2012) and by the species Purple Needletail Hirundapus celebensis and Citrine Canary-flycatcher Culicicapa helianthea. More broadly, Philippine Scrubfowl Megapodius cumingii also reaches the islands off northern Borneo while Barred Rail Hypotaenidia torquata leapfrogs the Moluccas to the West Papuan islands and north-west New Guinea. Further such correspondence is found in the species pairs Pink-bellied Ducula poliocephala and White-bellied Imperial Pigeons D. forsteni and the recently split Philippine Pernis steerei and Sulawesi Honey-buzzards P. celebensis (differences under the Tobias criteria scored in del Hoyo & Collar 2014). The split here of Tanygnathus sumatranus everetti may suggest that a fresh consideration of the taxonomic standing of the needletail (usually regarded as monotypic), scrubfowl, rail and canary-flycatcher might result in new arrangements.

#### Acknowledgements

We thank the staff of AMNH (Paul Sweet, Tom Trombone), MNHN (Patrick Boussès, Jérôme Fuchs), MTD (Martin Päckert), NHMUK (Mark Adams, Hein van Grouw), USNM (Chris Milensky, Brian Schmidt) and ZMB (Sylke Frahnert, Pascal Eckhoff), who kindly allowed access to specimens in their care. Dino Gutierrez, Rob Hutchinson, Ivan Sarenas, Antonin Vaidl and Roland Wirth generously provided (or found) photographs for us to study. Special thanks go to W. Kiessling, M. Reinschmidt, R. Zamora Padrón and D. R. Waugh (Loro Parque Foundation), to S. Jansen and A. Frei (Weltvogelpark Walsrode), to Fernando Gutierrez (Talarak Foundation) and J. V. Remsen, S. Cardiff and D. L. Dittmann (Louisiana State University Museum of Natural Science) for their generous provision of tissue material for molecular analysis. Heidi Sauer-Gürth (IPMB) kindly carried out the DNA isolation, amplification and sequencing. Some sequences were obtained by Michael Braun for his Ph.D. (Braun 2014). TA thanks Naturalis, Leiden, and AMNH, New York, for access to their collections to prepare Fig. 1. Manuel Schweizer and Dario Zuccon provided important comments on a first submission of this paper elsewhere, and the former made further most helpful points for the final revision.

#### References

- Arndt, T. & Wink, M. 2017. Molecular systematics, taxonomy and distribution of the Pyrrhura picta-leucotis complex. Open Orn. J. 10: 53-91.
- Braun, M. 2014. Parrots (Aves: Psittaciformes): evolutionary history, phylogeography, and breeding biology. Ph.D. thesis. Heidelberg Univ.
- Clements, J. F., Schulenberg, T. S., Iliff, M. J., Roberson, D., Fredericks, T. A., Sullivan, B. L. & Wood, C. L. 2018. The eBird / Clements checklist of birds of the world: v2018. http://www.birds.cornell.edu/ clementschecklist/download/.

© 2019 The Authors; This is an open-access article distributed under the terms of the Creative Commons Attribution-NonCommercial Licence, which permits unrestricted use, distribution, and reproduction in any medium, provided the original author and source are credited.



- Collar, N. J. 1997. Family Psittacidae (parrots). Pp. 280-477 in del Hoyo, J., Elliott, A. & Sargatal, J. (eds.) Handbook of the birds of the world, vol. 4. Lynx Edicions, Barcelona.
- Dickinson, E. C. & Remsen, J. V. (eds.) 2013. The Howard and Moore complete checklist of the birds of the world, vol. 1. Fourth edn. Aves Press, Eastbourne.
- Dickinson, E. C., Kennedy, R. S. & Parkes, K. C. 1991. The birds of the Philippines: an annotated check-list. BOU Check-list No. 12. British Ornithologists' Union, Tring.
- Eck, S. 1976. Die Vögel der Banggai-Inseln, insbesondere Pelengs. Zool. Abh. Staatl. Mus. Tierk. Dresden 34: 127-133.
- Forshaw, J. M. 1973. Parrots of the world. Lansdowne Editions, Melbourne.
- Forshaw, J. M. & Knight, F. 2010. Parrots of the world. Christopher Helm, London.
- Gill, F. B. & Donsker, D. (eds.) 2018. IOC World Bird List (v8.2). http://www.worldbirdnames.org/.
- del Hoyo, J. & Collar, N. J. 2014. The HBW and BirdLife International illustrated checklist of the birds of the world, vol. 1. Lynx Edicions, Barcelona.
- Juniper, T. & Parr, M. 1998. Parrots: a guide to the parrots of the world. Pica Press, Robertsbridge.
- Kraus, R. H. S. & Wink, M. 2015. Avian genomics-fledging into the wild! J. Orn. 156: 851-865.
- Kumar, S., Stecher, G. & Tamura, K. 2016. MEGA7: Molecular Evolutionary Genetics Analysis version 7.0 for bigger datasets. Mol. Biol. Evol. 33: 1870-1874.
- Nei, M. & Kumar, S. 2000. Molecular evolution and phylogenetics. Oxford Univ. Press, New York.
- Salomonsen, F. 1952. Systematic notes on some Philippine birds. Vidensk. Medd. fra Dansk naturh. Fore. 114: 341-364.
- Salvadori, T. 1891. Catalogue of the birds in the British Museum, vol. 20. Trustees of the Brit. Mus., London.
- Schweizer, M., Güntert, M. & Hertwig, S. T. 2012. Phylogeny and biogeography of the parrot genus Prioniturus (Aves: Psittaciformes). J. Zool. Syst. Evol. Res. 50: 145-156.
- Sharpe, R. B. 1879. A contribution to the avifauna of the Sooloo Islands. Proc. Zool. Soc. Lond. 1879: 311–317.
- Tobias, J. A., Seddon, N., Spottiswoode, C. N., Pilgrim, J. D., Fishpool, L. D. C. & Collar, N. J. 2010. Quantitative criteria for species delimitation. Ibis 152: 724-746.
- White, C. M. N. & Bruce, M. D. 1986. The birds of Wallacea (Sulawesi, the Moluccas and Lesser Sunda Islands, Indonesia): an annotated check-list. BOU Check-list No. 7. British Ornithologists' Union, London.
- Wink, M. & Sauer-Gürth, H. 2004. Phylogenetic relationships in diurnal raptors based on nucleotide sequences of mitochondrial and nuclear marker genes. Pp. 483-498 in Chancellor, R. D. & Meyburg, B.-U. (eds.) Raptors worldwide. World Working Group on Birds of Prey, Berlin.
- Wink, M., El-Sayed, A.-A., Sauer-Gürth, H. & Gonzalez, J. 2009. Molecular phylogeny of owls (Strigiformes) inferred from DNA sequences of the mitochondrial cytochrome b and the nuclear RAG-1 gene. Ardea 97:581-591.
- Addresses: T. Arndt, Brueckenfeldstr. 28, 75015 Bretten, Germany, e-mail: thoarndt@aol.com. N. J. Collar, BirdLife International, Pembroke Street, Cambridge CB2 3QZ, UK, and Bird Group, Department of Life Sciences, Natural History Museum, Tring, Herts. HP23 6AP, UK. M. Wink, Institute of Pharmacy and Molecular Biotechnology, Heidelberg University, Heidelberg, Germany

© 2019 The Authors; This is an open-access article distributed under the terms of the Creative Commons Attribution-NonCommercial Licence, which permits unrestricted use, distribution, and reproduction in any medium, provided the original author and source are credited.



# Various Gallus varius hybrids: variation in junglefowl hybrids and Darwin's interest in them

by Hein van Grouw & Wim Dekkers

Received 28 August 2019; revised 22 October 2019; published 16 December 2019 http://zoobank.org/urn:lsid:zoobank.org:pub:3C87476B-79B4-443D-AAE2-2AF37CB8AC8F

SUMMARY.-Hybrids between Green Junglefowl Gallus varius and domestic fowl G. gallus domesticus confused several 19th-century ornithologists. The plumage of these hybrids is so unlike the colours and patterns of either of the parent species that they were considered to be distinct species: G. aeneus Temminck, 1825; G. temminckii Gray, 1849; and G. violaceus Kelsall, 1891. Darwin wanted to understand if G. aeneus and G. temminckii were hybrids or species, as part of his research on the origin of the domestic chicken. His view was that all domesticated fowl have a single wild ancestor, Red Junglefowl G. gallus (formerly G. bankiva). A hybrid specimen now present in the bird collection of the Natural History Museum at Tring played an important role in Darwin's reasoning and, although the conclusions he drew from this specimen were incorrect, his single-ancestor origin theory for domesticated fowl stands.

'These hybrids were at one time thought to be specifically distinct, and were named G. aeneus. Mr. Blyth and others believe that the G. Temminckii is a similar hybrid' (Darwin 1868a: 234–235).

In general, junglefowl species of the genus Gallus have a rather confused nomenclatural history. Ceylon Junglefowl G. lafayettii, for example, was named three times due both to its sexual dimorphism (males and females were each described as separate species) and to natural variation within the species (van Grouw et al. 2017). Other reasons why species were named more than once was that, historically, scientists were less likely to be aware of one another's work or might simply ignore prior descriptions and rename species.

George Kearsley Shaw (1751–1813) was the first to describe and name Green Junglefowl G. varius (Fig. 1), which is endemic to Indonesia. The origin of the species, which he called Variegated Pheasant Phasianus varius, was unknown to Shaw, but he thought it was probably an Indian bird (Shaw 1798). Whether Coenraad Jacob Temminck (1778–1858), the first director of the State Museum of Natural History (now Naturalis Biodiversity Centre in Leiden, was aware of Shaw's work is unknown, but he subsequently named and described the species both from specimens he had seen in the Paris museum, collected on Java by the French botanist and ornithologist Jean-Baptiste Leschenault de La Tour (1773–1826), and from those in his private collection which he received from the governor of Java (Temminck's own collection helped found the Leiden museum). Temminck named the species G. furcatus (from Latin furca: two-pronged fork), 'Cock with the forked tail' (Temminck 1807: 1807, 1813: 261-266, see Fig. 2). Thomas Horsfield (1773-1859) in turn named the species G. Javanicus, based on a specimen at that time in the Museum of the Honourable East India Company in London (Fig. 3), despite referring to Shaw's varius (Horsfield 1822). Although vols. 1-2 of the Manuel d'ornithologie (Temminck 1820a,b) had been Horsfield's guide to most of the genera in his 1822 publication, it nevertheless appears that he was unaware of the

© 2019 The Authors; This is an open-access article distributed under the terms of the Creative Commons Attribution-NonCommercial Licence, which permits unrestricted use, distribution, and reproduction in any medium, provided the original author and source are credited.





Figure 1. Pl. 353, Variegated Pheasant Phasianus varius in Shaw 1798 (Harry Taylor, © Natural History Museum, London)



Figure 2. Lithograph of Gallus furcatus, 'ayam-alas', pl. 483 in Temminck's Planches coloriées (1829); the lithograph was after a drawing by the French natural history illustrator Nicolas Huet le Jeune (1770–1830) (Harry Taylor, © Natural History Museum, London)

© 2019 The Authors; This is an open-access article distributed under the terms of the Creative Commons Attribution-NonCommercial Licence, which permits unrestricted use, distribution, and reproduction in any medium, provided the original author and source are credited.







Figure 3 (above). Type specimen of Gallus javanicus Horsfield, 1822 (NHMUK Vel.Cat. 34.2a), collected in Java by Horsfield between 1811 and 1817, during which period Java formed part of British possessions in Indonesia (Harry Taylor, © Natural History Museum, London)

Figure 4 (left). Bekisar; a hybrid between a Green Junglefowl cock and a domestic chicken hen; the single throat wattle of Green Junglefowl is dominant in inheritance over the double wattles in chickens and therefore present in hybrids (© Cemani Farms, Subang, West Java, Indonesia)

© 2019 The Authors; This is an open-access article distributed under the terms of the Creative Commons Attribution-NonCommercial Licence, which permits unrestricted use, distribution, and reproduction in any medium, provided the original author and source are credited.



name furcatus for this species mentioned by Temminck (1820a: xc). So overall this junglefowl species was scientifically named three times.

Besides the synonymy in the different pure species, hybrids between Green Junglefowl and domesticated fowl G. gallus domesticus added to the nomenclatural chaos in the genus Gallus. In Indonesia, especially on Java, these hybrids were deliberately bred. Because of their beautiful, but wholly different plumage, ornithologists believed that they were distinct species and, again, these hybrids were scientifically named three times as distinct taxa: G. aeneus Temminck, 1825; G. temminckii Gray, 1849; and G. violaceus Kelsall, 1891. Here we review these names and present additional information on extant hybrid specimens, including the three different types, of which some were known to Darwin.

# Gallus varius hybrids

The first-generation hybrid offspring of a G. varius cock and a domesticated chicken hen is called Bekisar in Indonesia (Beebe 1921: 249). The practice of hybridisation to produce Bekisar is ancient and probably commenced on the Kangean Islands in the Java Sea. Only the male hybrids are valued for their peculiar voice while the female hybrids were killed, at least formerly. Their call consists of the prolonged notes of Green Junglefowls combined with the volume of domestic fowl. Each cock has his own unique voice which carries long distances. They were prized by the boat cultures of Indonesia, which placed them in bamboo cages in their canoes and used them to maintain communication with other boats, even in the roughest seas.

While on Java, William Beebe (1877–1962), an American ornithologist, noticed the large diversity in these birds: 'some of these hybrids are huge creatures, with enormous pendant combs and beautiful plumage, whilst others are small and bantam-like with absurdly short legs' (Beebe 1921: 249). The large diversity in Bekisar, both in size and colour, is caused predominantly by the domestic fowl parent, depending on the inheritable features present in the breed of chicken used for the cross with Green Junglefowl. All dominant features present in the domestic hen will be present in the hybrid. What all Bekisar have in common, however, is their single throat wattle (Fig. 4), which is also present in varius and is dominant in inheritance over the double wattles of Red Junglefowl and its domestic varieties.

Another feature of all Bekisar cocks is their peculiar voice which lacks cadence or definiteness. Their calls are loud prolonged screams which can carry for at least 1 km. In Beebe's time the value of the bird was usually in the loudness and the piercing quality of its crow, which also needed to be drawn-out and monosyllabic. Among the poorer classes, however, another standard of vocal excellence was common: birds with a short, abrupt crow; more like that of the wild varius, but with a persistence which, according to Beebe (1921: 261), 'would drive a white person insane', were valued over other individuals.

Besides their use among boat cultures, by others their vocal characters were then mainly used for gambling purpose. Breeding and keeping Bekisar is still common and popular on Java for the latter reason-to match them in vocal competition-and 'good singing birds' are highly priced. To gain an impression of the diversity in colour, shape and size of these hybrids, search on the internet for images of 'bekisar' or 'ayam bekisar'.

# Bronzed Cock Gallus aeneus Temminck, 1825

Temminck (in Temminck & Laugier de Chartrouse 1825) described a 'new species' of junglefowl, based on a specimen (Fig. 5) he had seen in the 'Muséum d'Histoire naturelle de Paris'. He named it G. aeneus, the bronzed cock (French: coq bronzé), a name originally linked to this specimen by Georges Cuvier (1769-1832) who, however, never described it





Figure 5. Holotype of Gallus aeneus Temminck, 1825 (MNHN.ZO.2013.42), collected by Pierre-Médard Diard between December 1818 and August 1819 on Sumatra (© Muséum National d'Histoire Naturelle, Paris)

as such (Voisin et al. 2015). The specimen was first figured, together with his description, in Temminck's Planches coloriées (1825, pt. 63, pl. 374; see Fig. 6).

The type specimen of G. aeneus was sent to the Paris museum by Pierre-Médard Diard (1794–1863), a French naturalist and explorer, who collected it at Pitat-Lanoago in Bencoolen (Lesson 1836: 378). Bencoolen was then a British possession (1685-1824) on the west coast of Sumatra (modern Bengkulu Province, Indonesia). Together with Alfred Duvaucel (1793–1824), another French explorer and a stepson of Cuvier, Diard was invited by Thomas Stamford Raffles (1781–1826), then Governor-General of Bencoolen (1817–22), to accompany him to the Malay Peninsula, Singapore and Sumatra to collect animals. Their first collecting trip started in December 1818, but in March 1820 Diard and Duvaucel fell out with Raffles over the division of the material, effectively terminating their cooperation! The reason for their conflict is explained differently by French and British sources. According to the French (Cuvier 1821) there was an agreement that half of the material collected would be sent to Paris, but Raffles nevertheless requisitioned most of it for the East Indian Company

© 2019 The Authors; This is an open-access article distributed under the terms of the Creative Commons Attribution-NonCommercial Licence, which permits unrestricted use, distribution, and reproduction in any medium, provided the original author and source are credited.





Figure 6. Lithograph of Gallus aeneus, 'the Bronzed Cock', pl. 374 in Temminck's Planches coloriées (1825); the lithograph was after a drawing by the French natural history illustrator Nicolas Huet le Jeune (Harry Taylor, © Natural History Museum, London)

Museum. The English explanation (Raffles 1822, Raffles 1830: 372–373, 702–723), however, was that all the collected material belonged to the East Indian Company as the latter paid the collectors a monthly salary for their work, but that nevertheless the French had secretly sent many objects to Cuvier in Paris, including their notes and drawings. Whatever the truth, Diard and Duvaucel did send specimens to France, including this cock supplied to the Paris museum by Diard during his stay in Bangkok (Voisin *et al.* 2015).

Salomon Müller (1804–63), a member of the governmental Natural Sciences Commission for the Dutch East Indies (1820-50), was the first to recognise that Temminck's G. aeneus was not a species (Müller 1843: 210). In December 1825 Müller was sent to Java, in the role of taxidermist, to collect and prepare specimens for the Leiden museum. He was the longestserving member of the Commission and remained in Indonesia collecting specimens until



late 1836, when he was summoned by the government to return to the Netherlands to begin describing the material he and his colleagues had collected during the previous 16 years. Müller became one of the most important ornithologists of his era, and from the material he collected personally (c.6,500 bird skins) and that of his colleagues of the Commission he described and named more than 90 new species, of which at least 65 are still valid taxa (HvG pers. research). While describing and cataloguing the Galliformes, together with Herman Schlegel (1804-84) who was at that time still Temminck's assistant at the Leiden museum, Müller discovered that G. aeneus was merely a hybrid between G. varius and a domestic chicken (Müller 1843: 210).

# Batavian Cock Gallus temminckii G. R. Gray, 1849

George Robert Gray (1808–72) also described a new species of junglefowl (Figs. 7–8), based on a specimen purchased by the British Museum in 1849 from the dealer Gustav Adolph Frank (1809-80). The specimen was said to be from Batavia (modern-day Jakarta), but its true provenance was unknown. According to Gray, presumably based on the similarities with G. aeneus, 'it has been thought right to name it provisionally Gallus temminckii, until it may be proved otherwise than a species' (Gray 1849). In the description, Gray also mentioned a living example in the London Zoological Gardens (Fig. 9) which in some respects agreed with the description of G. temminckii, but bore a closer resemblance to G. aeneus of Temminck. It is not at all clear if at that point Gray was aware of Müller's (1843) publication and that *aeneus* is a hybrid, as he ends his description: '...that people who have the means of studying these birds [G. temminckii and G. aeneus] in their native places may be induced to determine whether these examples may justly be considered species, or only hybrids of others that are already known to naturalists.'

Nearly 20 years later, based on the entry in the museum's catalogue ('GALLUS TEMMINCKII. The Batavian Cock. a. Batavia, male.'), it appears Gray (1867: 39) still considered his temminckii to be a full species. At some point, however, he must have recognised his mistake as on the back of the original label of the type specimen is written '?? Hybrid between G. varius & G. Bankiva G. R. G'.

# Gallus violaceus Kelsall, 1891

In 1891, Harry Joseph Kelsall (1867–1950), a Lieutenant with the Royal Engineers in Singapore, described a new species of junglefowl based on a live bird held in confinement in the botanic gardens of Singapore (Fig. 10). It was obtained in 1890 from a Malay dealer who had at that time two, both males, for sale. According to the dealer, they came from Borneo, but their provenance was uncertain. Based on the conspicuous violet gloss on the hackles and tail feathers, which according to Kelsall was the most distinguishing feature of the bird, he named this 'species' G. violaceus. Kelsall further noted that his bird resembled G. varius in having only a single throat wattle, and in the hackles being round-tipped, rather than lanceshaped as in other members of the genus. It, however, differed from G. varius in its colouring and by having a serrated comb (Kelsall 1891). A few years later, two additional specimens, both males, came to his attention in the possession of an animal dealer in Singapore who thought they came from Java, but again provenance was uncertain (Kelsall 1894).

# Darwin's interest in Gallus varius hybrids

Charles Darwin (1809–82) was of the opinion that the domesticated chicken descended solely from one ancestor (monophyletic origin), namely Red Junglefowl G. gallus (formerly G. bankiva, Temminck). He used artificial selection applied by breeders of domestic animals

© 2019 The Authors; This is an open-access article distributed under the terms of the Creative Commons Attribution-NonCommercial Licence, which permits unrestricted use, distribution, and reproduction in any medium, provided the original author and source are credited.



Figure 7. Holotype of Gallus temminckii G. R. Gray, 1849 (NHMUK 1849.3.2.67), provenance unknown, but said to be from Batavia (modern-day Jakarta) (Harry Taylor, © Natural History Museum, London)

Figure 8. Engraving by Joseph Wolf (1820–99) of the holotype of *Gallus* temminckii, in Gray 1849 (Hein van Grouw, © Natural History Museum, London)

© 2019 The Authors; This is an open-access article distributed under the terms of the Creative Commons Attribution-NonCommercial Licence, which permits unrestricted use, distribution, and reproduction in any medium, provided the original author and source are credited.







Figure 9 (left). Engraving by Joseph Wolf of a hybrid junglefowl similar to Gallus aeneus, which was present in the London Zoological Gardens at the time, in Gray 1849 (Hein van Grouw, © Natural History Museum, London)

Figure 10 (below). Holotype of Gallus violaceus Kelsall, 1891 (ZRC 3.30131); at the time of description, 1891, this bird was still alive in the Singapore Botanic Gardens, but after it died was donated to the, then, Raffles Museum (© Kelvin Lim Kok Peng, Lee Kong Chian Natural History Museum at the National University of Singapore)



© 2019 The Authors; This is an open-access article distributed under the terms of the Creative Commons Attribution-NonCommercial Licence, which permits unrestricted use, distribution, and reproduction in any medium, provided the original author and source are credited.

<u>© ()</u> (S)

as an important analogy to illustrate the mechanism of variation and selection in nature. The diversity of domesticated breeds all descended from a common ancestor, in this case Red Junglefowl, showed, in Darwin's opinion, how selection could modify a species. And, if artificial selection can be so powerful over a short time, what might natural selection achieve working over much longer periods?

Darwin very briefly mentioned the above poultry example in On the origin of species by means of natural selection (1859: 18-19), but described it in more detail in The variation of animals and plants under domestication (1868a: 225-275). As part of his poultry research, Darwin was interested as to whether G. aeneus and G. temminckii were species rather than hybrids (Darwin 1868a: 233-236). If the former, he needed to find arguments to eliminate them as possible ancestors of the domestic chicken in favour of Red Junglefowl. He had already rejected G. varius as ancestor, 'which differs in so many characters – green plumage, unserrated comb, and single median wattle - that no one supposes it to have been the parent of any of our breeds' (Darwin 1868a: 234). Regarding the true identity of G. aeneus and G. temminckii, he correctly relied on others, quoting Crawfurd (1856: 112): 'These hybrids [between G. varius and domestic fowl] were at one time thought to be specially distinct, and were named G. aeneus. Mr. Blyth and others believe that the G. Temminckii (of which the history is not known) is a similar hybrid' (Darwin 1868a: 234–235).

Darwin may, however, have found his first evidence for *aeneus* being a hybrid in Wagner (1847), as in his unpublished manuscript Natural selection, under footnote 13 (Chapter IX; hybridism), Darwin refers to Wagner's statement there that 'S. Müller and Schlegel have remarked that Gallus aeneus (pl. col. 374) is merely a hybrid of G. furcatus [varius] and a tame Hen.' Natural selection was the manuscript Darwin had originally intended to publish as the formal presentation of his views on evolution. It was, however, never completed because, prompted by Wallace's letter to him concerning the principles of evolution, Darwin hurriedly wrote and published On the origin of species, which was literally only an abstract of the manuscript. Compared to the Origin, the original long manuscript has more abundant examples and illustrations of Darwin's argument, plus an extensive citation of sources. Natural selection was transcribed after Darwin's death, and first published by Stauffer (1975).

Darwin was also in contact with Edward Blyth (1810-73), curator of the museum of the Asiatic Society of Bengal in Calcutta, about G. aeneus and G. temminckii. Blyth (1855b) wrote to Darwin that 'The G. aeneus, Temminck, is now known to be a hybrid raised in confinement between G. furcatus & a common hen.' In following letters he wrote: 'The Gallus aeneus of Temminck is a hybrid between Gallus varius (vel furcatus) & a common hen, often raised in captivity in Java' (Blyth 1856a), and, 'I have just received a large batch of the Proceedings of the Zoological Society; and find a Gallus Temminckii described by Gray (& it would seem also *figured*). I have no faith in it; suspecting it *very strongly* to be a hybrid of some kind, probably a cross between male varius (v. furcatus) and hen of the large Malayan breed of domestic fowls; while G. aeneus, Temminck, as we are assured by Schlegel, is mixed varius & (small?) common hen' (Blyth 1856b).

William Bernhardt Tegetmeier (1816-1912), Darwin's advisor on domesticated pigeons and fowl, wrote to Darwin: 'Did you ever see a half bred Gallus Varius? or Eneus [sic]? with common fowl. – He was some years since in the Zoological Gardens. He was remarkable as having transverse bright blue bands on his tail coverts like a so called "cuckoo cock". I have some of the feathers if you would like to see them' (Tegetmeier 1866a). Darwin (1866a) did like to see them, so Tegetmeier (1866b) sent them to Darwin who, when he returned the feathers by post, commented: 'they are extremely curious' (Darwin 1866b). In his Variation under domestication, Darwin briefly discussed 'cuckoo' markings in fowl as cases of analogous or parallel variation: 'the plumage of these birds is slaty-blue or grey, with each

© 2019 The Authors; This is an open-access article distributed under the terms of the Creative Commons Attribution-NonCommercial Licence, which permits unrestricted use, distribution, and reproduction in any medium, provided the original author and source are credited.





Figure 11. Male hybrid between Green Junglefowl cock and domestic chicken hen, bred and kept in the London Zoological Gardens in the 1850s and after its death donated to the British Museum (Natural History) (NHMUK 1857.11.9.1); the remarkable dark and pale barring on the feathers (the cuckoo pattern) is the result of a colour aberration known as 'sex-linked barring' which was inherited from the domestic hen; compare this specimen with the bird in Fig. 13 (Harry Taylor, © Natural History Museum, London)

feather transversely barred with darker lines, so as to resemble in some degree the plumage of the cuckoo' (Darwin 1868a: 244). By the term 'analogous or parallel variation' Darwin meant that similar characters occasionally occur in different varieties or races descended from the same species or, more rarely, in widely distinct species and was implying that these markings signified a reversion to an ancestral character.

The same hybrid bird from the London Zoological Gardens is discussed in chapter 13, 'Reversion or Atavism', in Variation (Darwin 1868b: 39-40). Again he used the term 'reversion' to describe situations where a character previously observed in a taxon disappears in crosses and then resurfaces in later generations. Reversion was for him a form of ancestral inheritance; the return of characteristics of a distant ancestor; 'I owe to the kindness of this same excellent observer [Tegetmeier] the inspection of some neck-hackles and tail-feathers from a hybrid between the common fowl and a very distinct species, the Gallus varius; and these feathers are transversely striped in a conspicuous manner with dark metallic blue and grey, a character which could not have been derived from either immediate parent' (Darwin 1868b: 40). Tegetmeier, when asked his opinion about the latter statement, agreed (Darwin 1861, 1865). So both Darwin and Tegetmeier considered these blue tranverse bars on the hackles and tail feathers of this varius hybrid to be an ancesteral trait expressed by crossing, or by analogous variation. The hybrid which caused this discussion, or a very similar bird, was received by the British Museum in November 1857

© 2019 The Authors; This is an open-access article distributed under the terms of the Creative Commons Attribution-NonCommercial Licence, which permits unrestricted use, distribution, and reproduction in any medium, provided the original author and source are credited.

<u>© 08</u>

from the London Zoological Gardens and is currently still in the Natural History Museum's (NHMUK) collection at Tring (Fig. 11).

Both men drew the same conclusions about some additional specimens-skins of domesticated chickens from Borneo-sent to Darwin by James Brooke (1803-68), Rajah of Sarawak, in 1857. 'Sir J. Brooke sent me some skins of domestic fowls from Borneo', Darwin (1868a: 235) wrote, 'and across the tail of one of these, as Mr. Tegetmeier observed, there were transverse blue bands like those which he had seen on the tail-feathers of hybrids from G. varius, reared in the London Zoological Gardens. This fact apparently indicates that some of the fowls of Borneo have been slightly affected by crosses with *G. varius*, but the case may possibly be one of analogous variation.' Although we were unable to check this specimen, it is more likely that it was not a hybrid and that the transverse bars were caused by the cuckoo mutation which was, and still is, present in many domestic chicken populations. Cuckoo pattern in chickens is a dominant and sex-linked mutation, known as 'sex-linked barring' among poultry geneticists. This common heritable mutation rhythmically switches the production of melanin on and off during feather growth, resulting in alternating pale and coloured transverse bars over the total length of each feather (Crawford 1990: 126–128; see Figs. 12-13).

These Bornean skins were probably those that Darwin encouraged Tegetmeier to exhibit, together with those of other Asiatic domestic fowl, at a meeting of the Zoological



Figure 12. German Cuckoo, a breed of domestic chicken, male, in the traditional cuckoo pattern, commonly referred to as 'barred' by chicken fanciers, which is the combination of two different mutations; Black (gene symbol E), a dominant mutation which turns the wild type colour solid black, and sex-linked barring (gene symbol B) which switches the production of melanin on and off during feather growth, resulting in alternating pale and coloured transverse bars over the length of each feather (© Aad Rijs)

<u>© ()</u> (S) © 2019 The Authors; This is an open-access article distributed under the terms of the Creative Commons Attribution-NonCommercial Licence, which permits unrestricted use, distribution, and reproduction in any medium, provided the original author and source are credited.





Figure 13. Leghorn, a breed of domesticated chicken, male, in the variety 'gold barred', which is the result of the effect of sex-linked barring alone, without any other mutation; as sex-linked barring affects eumelanin (black) more than phaeomelanin (reddish brown), the alternating pale and coloured transverse bars are less conspicious in the 'golden' parts of the plumage; compare this bird with the specimen in Fig. 11 (© Aad Rijs)

Society (Anon. 1857, Darwin 1857, Tegetmeier 1857). Their current whereabouts, if they still exist, are unknown to us.

# Discussion

One of the reasons why Darwin considered Red Junglefowl to be the sole ancestor of domestic fowl was that crosses between domesticated fowl and Red Junglefowl are fertile, while, according to the evidence available to Darwin, crosses with G. varius, G. sonneratii and G. lafayettii are rarely so. 'As I am informed by Mr. Crawfurd', Darwin (1868a: 234) wrote, 'hybrids are commonly raised between the male G. varius and the common hen, and kept for their great beauty, but are invariably sterile; this, however, was not the case with some bred in the Zoological Gardens.' Darwin also referred to Samuel James Augustus Salter (1825-97), who conducted crossing experiments with varius hybrids at the London Zoological Gardens during 1861–62, and reported low fertility among them (Salter 1863).

Hybridisation experiments in the London Zoological Gardens during 1884, however, revealed that all four Gallus species can produce fertile hybrids with domesticated fowl.



These results persuaded Tegetmeier to repeal his earlier belief in a monophyletic origin of domestic fowl. In an open letter to The Field, Tegetmeier (1885, see Appendix) acknowledged that most poultry breeds indeed descended from Red Junglefowl, but suggested that a few large and distinct Asian chicken breeds were descended from some other species of wild junglefowl, now extinct.

So, less than four years after Darwin's death, his advisor Tegetmeier dismissed the single-species origin based on 'new' evidence which had not been available to Darwin. Although Darwin was correct as to the monophyletic origin of domesticated fowl, some of the evidence he used to corroborate his opinion was incorrect. For much of his hypothesis he had to rely on the accounts and observations of others, e.g. Blyth (1855a, 1856a), Crawfurd (1856: 112) and Salter (1863) regarding the fertility of hybrids, without knowing whether these were true.

Darwin's theory of evolution by natural selection rests on the premise of the heritability of variation, yet Darwin lacked knowledge of the mechanisms for this. Two views on inheritance were commonly embraced at that time: the inheritance of characteristics acquired during the lifetime of an individual (usually referred to as 'Lamarckian inheritance') and blending inheritance, in which the offspring is intermediate between the two parents. Both were at direct odds with natural selection as the mechanism for evolution. Darwin therefore formulated his own 'provisional hypothesis': pangenesis, a modified combination of the inheritance of acquired characteristics and the blending theory (Darwin 1868b: 357-404). In short, according to Darwin, minute particules called gemmules, produced by every cell, circulate around the body and can be modified throughout life. It is these gemmules, he maintained, that are passed to future offspring, subtly changing the information that is inherited. Depending on the number of gemmules received from both parents, the offspring may be more similar to one, or the other, parent. To explain 'reversion' and 'analogous variation', according to Darwin, gemmules could lie in dormancy then re-emerge to be manifest as ancestral forms.

As the transverse blue bars found in the hybrid are not present in G. varius and, according to Tegetmeier (Darwin 1861, 1865), neither in the domestic fowl parent, Darwin assumed they represented an ancestral form. The 'laws of inheritance' and the fact that genes are constantly passed from one generation to the next were unknown to Darwin. Whether the domestic hen indeed did not show any sign of 'barring' or Tegetmeier simply had not noticed it, we do not know; in some gene combinations the cuckoo phenotypic barring trait is hardly visible in female plumage, while in others it is completely masked. What we do know is that the plumage colour of the varius hybrid male in the London Zoological Gardens was not the result of reversion or analogous variation, but the result of the gene that codes for barring, present in the domesticated hen, being passed to her hybrid son.

While Darwin was still struggling to make pangenesis work, a monk experimenting with inheritance in pea plants in Brno had just discovered that each individual trait is inherited independently; sometimes visibly, sometimes not, depending on the combination of parental types, but remaining unchanged as each passes inexorably through the generations.

#### Acknowledgements

We thank our referees Robert Prŷs-Jones, Bert Theunissen and Jente Ottenburghs for their helpful comments. Further, we are grateful to Cemani Farms, West Java, Jérôme Fuchs of Muséum National d'Histoire Naturelle, Paris, and Kelvin Lim Kok Peng, Lee Kong Chian Natural History Museum at the National University of Singapore, for information and photographs. We also thank Alison Harding, libarian of the ornithological library at the Natural History Museum at Tring, for making old literature accessible to us, Harry Taylor (NHMUK, London) for taking digital images of specimens and old illustrations, and Aad Rijs for providing

Creative Commons Attribution-NonCommercial Licence, which permits unrestricted use, distribution, and reproduction in any medium, provided the original author and source are credited.



photographs of chicken breeds. We are indebted to Kees Rookmaker and Katrina van Grouw for their constructive suggestions that improved the submitted manuscript considerably.

References:

- Anon. 7 March 1857. Zoological Feb 24. Athenaeum J. Lit., Sci. & Fine Arts 1857: 313.
- Beebe, W. 1921. A monograph of the pheasants, vol. 2. H. F. & G. Witherby, London.
- Blyth, E. 1855a. Letter to C. R. Darwin, 21 April 1855. Darwin Correspondence Project, letter no. 1670.
- Blyth, E. 1855b. Letter to C. R. Darwin, 30 September or 7 October 1855. Darwin Correspondence Project, letter no. 1761.
- Blyth, E. 1856a. Letter to C. R. Darwin, 23 February 1856. Darwin Correspondence Project, letter no. 1832.
- Blyth, E. 1856b. Letter to C. R. Darwin, *c*.22 March 1856. Darwin Correspondence Project, letter no. 1845.
- Crawford, R. D. ed. 1990. *Poultry breeding and genetics; developments in animal and veterinary sciences*, vol. 22. Elsevier, Amsterdam.
- Crawfurd, J. 1856. A descriptive dictionary of the Indian islands & adjacent countries. Bradbury & Evans, London.
- Cuvier, G. 1821. Notice sur les voyages de MM Diard et Duvaucel, naturalistes français, dans les Indes orientales et dans les îles de la Sonde. *Rev. Encyclopédique* 10: 473–482.
- Darwin, C. R. 1857. Letter to W. B. Tegetmeier, 18 February 1857. Darwin Correspondence Project, letter no. 2054.
- Darwin, C. R. 1859. On the origin of species by means of natural selection. First edn. John Murray, London.
- Darwin, C. R. 1861. Letter to W. B. Tegetmeier, 22 March 1861. Darwin Correspondence Project, letter no. 3095.
- Darwin, C. R. 1865. Letter to W. B. Tegetmeier, 7 April 1865. Darwin Correspondence Project, letter no. 4806.
- Darwin, C. R. 1866a. Letter to W. B. Tegetmeier, 4 August 1866. Darwin Correspondence Project, letter no. 5176.
- Darwin, C. R. 1866b. Letter to W. B. Tegetmeier, 10 August 1866. Darwin Correspondence Project, letter no. 5187.
- Darwin, C. R. 1868a. The variation of animals and plants under domestication, vol. 1. John Murray, London.
- Darwin, C. R. 1868b. The variation of animals and plants under domestication, vol. 2. John Murray, London.
- Gray, G. R. 1849. Notice of two examples of the genus Gallus. Proc. Zool. Soc. Lond. 1849: 62-63.
- Gray, G. R. 1867. List of the specimens of birds in the collection of the British Museum, pt. 5. London.
- van Grouw, H., Dekkers, W. & Rookmaaker, K. 2017. On Temminck's tailless Ceylon Junglefowl, and how Darwin denied their existence. *Bull. Brit. Orn. Cl.* 137: 261–271.
- Horsfield, T. 1822. Systematic arrangement and description of birds from the island of Java. *Trans. Linn. Soc. Lond.* 13: 133–185.
- Kelsall, H. J. 1891. Description of a new species of jungle fowl, said to come from Borneo. J. Straits Branch Roy. Asiatic Soc. 24: 167–168.
- Kelsall, H. J. 1894. Notes on Gallus violaceus. J. Straits Branch Roy. Asiatic Soc. 25: 173.
- Lesson, R. P. 1836. Compléments des oeuvres de Buffon. Oiseaux, vol. 7. Pourrat Frères, Paris.
- Müller, S. 1843. Bijdragen tot de kennis van Timor en eenige andere naburige eilanden. Pp. 131–310 in Temminck, C. J. 1840–47. Land- en Volkenkunde. Verhandelingen over de Natuurlijke Geschiedenis der Nederlandsche overzeesche bezittingen, door de Leden der Natuurkundige commissie in Indië en andere Schrijvers. S. en J. Luchtmans & C. C. van der Hoek, Leiden.
- Raffles, S. 1830. Memoir of the life and public services of Sir Thomas Stamford Raffles, F.R.S. &c., particularly in the government of Java, 1811–1816, and in Bencoolen and its dependencies, 1817–1824; with details of the commerce and resources of the Eastern Archipelago and selections from his correspondence. John Murray, London.
- Raffles, T. S. 1822. Descriptive catalogue of a zoological collection, made on account of the Honourable East India Company, in the island of Sumatra and its vicinity. *Trans. Linn. Soc. Lond.* 13: 239–274.
- Salter, S. J. A. 1863. Note on the fertility, inter se, of hybrids of different species of the genus *Gallus*. *Nat*. *Hist*. *Rev*. n. ser. 3: 276–279.
- Shaw, G. 1798. The naturalist's miscellany or Coloured figures of natural objects, vol. 10. Nodder & Co., London.
- Stauffer, R. C. ed. 1975. Charles Darwin's Natural selection; being the second part of his big species book written from 1856 to 1858. Cambridge Univ. Press, Cambridge, UK.
- Tegetmeier, W. B. 1857. [Mr. Tegetmeier exhibited a collection of skins of new varieties of domestic fowls, the property of Mr. C. Darwin]. *Proc. Zool. Soc. Lond.* 1857: 46.
- Tegetmeier, W. B. 1866a. Letter to C. R. Darwin, 2 August 1866. Darwin Correspondence Project, letter no. 5171.
- Tegetmeier, W. B. 1866b. Letter to C. R. Darwin, after 4 August 1866. Darwin Correspondence Project, letter no. 5180.
- Tegetmeier, W. B. 1885. The origin of the domestic fowl. The Field 26 September 1885: 467.
- Temminck, C. J. 1807. Catalogue systématique du cabinet d'ornithologie et de la collection de quadrumanes, avec une courte description des oiseaux non-décrits. C. Sepp Jansz, Amsterdam.
- Temminck, C. J. 1813. *Histoire naturelle générale des pigeons et des gallinacés,* vol. 2. J. C. Sepp & fils, Amsterdam & G. Dufour, Paris.

© 2019 The Authors; This is an open-access article distributed under the terms of the Creative Commons Attribution-NonCommercial Licence, which permits unrestricted use,



distribution, and reproduction in any medium, provided the original author and source are credited.

- Temminck, C. J. 1820a. Manuel d'ornithologie, ou, Tableau systématique des oiseaux qui se trouvent en Europe, vol. 1. Second edn. H. Cousin, Paris.
- Temminck, C. J. 1820b. Manuel d'ornithologie, ou, Tableau systématique des oiseaux qui se trouvent en Europe, vol. 2. Second edn. H. Cousin, Paris.
- Temminck, C. J. & Laugier de Chartrouse, G. M. J. 1825. Nouveau recueil des planches coloriées d'oiseaux, pl. 374, pt. 63. Paris.
- Temminck, C. J. & Laugier de Chartrouse, G. M. J. 1829. Nouveau recueil des planches coloriées d'oiseaux, pl. 483, pt. 81. Paris.
- Voisin, C., Hennache, A. & Voisin, J.-F. 2015. List of type specimens of birds in the collections of the Muséum National d'Histoire Naturelle (Paris, France). 24. Cracidae, Odontophoridae, Phasianidae and Numididae. J. Natl. Mus. (Prague), Nat. Hist. Ser. 184: 1-42.
- Wagner, J. A. 1847. Gallinaceae, Ornithology, Progress of Zoology in 1843. P. 80 in Reports on Zoology for 1843, 1844. The Ray Society, London.
- Addresses: Hein van Grouw, Bird Group, Dept. of Life Sciences, Natural History Museum, Akeman Street, Tring, Herts. HP23 6AP, UK, e-mail: h.van-grouw@nhm.ac.uk. Wim Dekkers, Jan van Eyckstraat 20, 5831 BN Boxmeer, the Netherlands, e-mail: wim.dekkers@kpnmail.nl

#### Appendix

Letter of W. B. Tegetmeier, The Field 26 September 1885, p. 467

#### THE ORIGIN OF THE DOMESTIC FOWL.

SIR,-The origin of all the different varieties or breeds of the domestic fowl is usually believed to be the common wild Indian jungle cock, the Gallus ferrugineus of modern naturalists, but known also as the Bankiva fowl (G. bankiva in the older books). This bird may be readily described as closely resembling a small black-breasted red game-cock, with a tail carried more horizontally than usual.

It may be regarded as most presumptuous in me to dare to contest the conclusions arrived at by the honoured master Darwin, with whom and for whom it was for some years my privilege to work; but a careful and extended consideration of the facts has led me to a different conclusion to that arrived at by him.

There are now existing four distinct and well-marked species of the genus Gallus, namely: (1) The common G. ferrugineus [G. gallus]; (2) the Sonnerat jungle cock (G. sonnerati of naturalists), so readily distinguished by the flattened shafts of the feathers in the male; (3) the jungle cock of Ceylon (G. stanleyi), which is confined to the island (this was admirably figured by the late T. W. Wood in illustration of a descriptive article of mine in The Field of Nov. 29, 1873); and (4) the fork-tailed or single-wattled cock of Java (G. furcatus).

That the domesticated fowl in India is derived from the first species is evident from the fact that sportsmen occasionally confound the wild and tame birds. This, taken into conjunction with the fact that hybrids with the other species bred in confinement have not been remarkably fertile, has led probably to the conclusion which has been arrived at; but this want of fertility has been due to the unnatural conditions under which the birds have been placed. Everyone at all conversant with poultry keeping knows that eggs laid by fowls in confined runs are mostly sterile, and it could hardly be expected that cross-breeding with distinct species would, under these conditions, conduce to greater fertility.

The hybrids between the different species of Gallus are, in many cases, perfectly fertile. Some years since, I saw at Clumber numerous game bantams roosting in the trees, that had for several generations been bred from a Sonnerat cock and domestic hens.

Last season [1884], at the Zoological Gardens, numerous half-bred birds were reared from G. stanleyi [G. lafayettii], and in former years many were bred from a single specimen of G. furcatus [G. varius]. There is no doubt that the several wild Galli will interbreed and produce fertile offspring as readily as do the corresponding and closely allied pheasants, in which the three species, the Chinese, the versicolor, and the Colchican, have become so mixed, that pure birds are rarer than mongrels.

I have no doubt in my own mind that the wild Galli have intermixed in not a few instances, and perhaps through not a few centuries, in producing our domesticated breeds.

But it is with regard to the eastern Asiatic type of fowl (absurdly known as Cochins and Brahmas) that my doubts as to the descent from the G. ferrugineus [G. gallus] are strongest.

We have in the Cochin a fowl so different from the ordinary domestic birds that, when first introduced, the most ridiculous legends were current respecting it. Putting these on one side, we have a bird with many structural peculiarities that could hardly have been induced by domestication. Thus the long axis of the occipital foramen in the Cochin is perpendicular, in our old breeds horizontal, a difference that could never have been bred for, and which it is difficult to see could be co-relative with any other change. The same may be said respecting the deep sulcus or groove up the centre of the frontal bone. The extraordinary diminution in the size of the flight feathers and that of the pectoral muscles could hardly have been the result of human selection and careful breeding, as the value of the birds as articles of food is considerably lessened by the absence of flesh on the breast. Nor is the extreme abundance of fluffy soft body feathers a character likely

© 2019 The Authors; This is an open-access article distributed under the terms of the Creative Commons Attribution-NonCommercial Licence, which permits unrestricted use, distribution, and reproduction in any medium, provided the original author and source are credited.



to be desiderated in a fowl. The vastly increased size may have been a matter of selection, although, as the inhabitants of Shanghai feed their poultry but scantily, and, according to Mr. Fortune, mainly on paddy or unhusked rice, it is not easy to see how the size of the breed was obtained if, as generally surmised, it arose from the little jungle fowl [G. gallus].


Taking all these facts into consideration, I am induced to believe that the birds of the Cochin type did not descend from the same species as our game fowl. It may be asked what bird I would suggest as the origin of these eastern Asiatic breeds. In reply I would suggest the possibility, or even probability, of their being descended from some easily captured and readily domesticated short-winged species, that may have entirely passed into a state of domestication, as has the camel and the horse. I can see no inherent improbability in this suggestion, nor any fatal objection to the theory I have advanced. W.B. Tegetmeier.

© 2019 The Authors; This is an open-access article distributed under the terms of the Creative Commons Attribution-NonCommercial Licence, which permits unrestricted use, distribution, and reproduction in any medium, provided the original author and source are credited.



# Bulletin of the British Ornithologists' Club

Edited by Guy M. Kirwan



Index for Volume 139 (2019)

### LIST OF AUTHORS AND CONTENTS

AIMASSI, G. See GHIRALDI, L.
ALABAI, M., ESAU, T., KEKEUBATA, E., WANEAGEA, J., MACLAREN, D., MAJOR, R. E. & CALLAGHAN, C. T. First record of Solomons Nightjar Eurostopodus nigripennis for Malaita, with a description of its nest site
AMARAL, B. R., LARANJEIRAS, T. O., COHN-HAFT, M., LEITE, G. A., CZABAN, R. & RUTT, C. L. Major range extension for Orange-fronted Plushcrown <i>Metopothrix aurantiaca</i> in the central Amazon of Brazil
ANDERSEN, M. J. See DECICCO, L. H.
ARNDT, T., COLLAR, N. J. & WINK, M. The taxonomy of <i>Tanygnathus sumatranus</i>
BARLOW, C. R. See CHEKE, R. A.
BATES, J. M. See CORDEIRO, N. J.
BISHOP, K. D. See WOXVOLD, I. A.
BLACK, A. A new subspecies of White-eared Honeyeater Nesoptilotis leucotis (Meliphagidae)
BLACK, A. B., JANSEN, J. J. F. J., FRAHNERT, S. & JOHANSSON, U. S. Provisional identification of historical grasswren ( <i>Amytornis</i> : Maluridae) specimens in European collections draws attention to the incomplete phylogeny of the group
BLEISCH, W. V. See BROOKS, D. M.
BOESMAN, P. & COLLAR, N. J. Two undescribed species of bird from West Africa
BOESMAN, P. See MILLS, M. S. L.
BOONE, A. T. See JONES, A. W.
BOUSSÈS, P. See DICKINSON, E. C.
BRADY, S. S. See DECICCO, L. H.
BRENNAN, C. L. See JONES, A. W.
BROOKS, D. M., BUZZARD, P. J., LI, X. & BLEISCH, W. V. Galliform diversity in south-west Yunnan, China, with notes on Blood Pheasant <i>Ithaginis cruentus</i> and White Eared Pheasant <i>Crossoptilon crossoptilon</i> biology
BUTCHER, B. G. See VAN DOREN, B. M.
BUZZARD, P. J. See BROOKS, D. M.
CALLAGHAN, C. T. See ALABAI, M.
CARLOS, C. J. See SILVA E SILVA, R.
CHEKE, R.A., BARLOW, C.R. & MANN, C.F. Nesting dark-bibbed female Beautiful Long-tailed Sunbirds <i>Cinnyris pulchellus</i> and occurrence of dark bibs in both sexes of Beautiful Long-tailed and Gorgeous Sunbirds <i>C. melanogastrus</i>
CIBOIS, A. See DICKINSON, E. C.
CIBOIS, A. See LEE, M.
COHN-HAFT, M. See AMARAL, B. R.
COLLAR, N. J. See ARNDT, T.
COLLAR, N. J. See BOESMAN, P.
COLLAR, N. J. See MILLS, M. S. L.
CORDEIRO, N. J., MOYER, D. C., STUART, S. N., BATES, J. M. & TURNER, D. A. Clarifying the distributions of Abyssinian Crimsonwing <i>Cryptospiza salvadorii</i> and Red-faced Crimsonwing <i>C. reichenovii</i> in Tanzania
CZABAN, R. See AMARAL, B. R.
DA SILVA, J. P. F. See WHITTAKER, A.
DAVIES, G. B. P. See DOWSETT, R. J.

DE CASTRO, R. See FERREIRA, E. A.

DECICCO, L. H., BRADY, S. S., HAMILTON, S., HAVIMANA, A., MAPEL, X. M., MCCULLOUGH, J. M., OLSON, K. V., TIGULU, I. G., TRAVERS, S. L., TUGU, A., ANDERSEN, M. J. & MOYLE, R. G. Notes on the birds of Isabel, Solomon Islands, including the first record since 1927 of Island Leaf Warbler <i>Phylloscopus maforensis</i>	311
DEKKERS, W. See VAN GROUW, H.	
DE LIMA, R. F. See FLOOD, R. L.	
DIAMOND, J. M. See WOXVOLD, I. A.	
DICKINSON, E. C., LEE, M., CIBOIS, A., BOUSSÈS, P. & FUCHS, J. Clarifying the nomenclature of <i>Pomarea</i> species (Monarchidae) from the Society Islands	65
DOWSETT, R. J. & DAVIES, G. B. P. Some additions to the avifauna of Central African Republic	303
DZIELSKI, S. A. See VAN DOREN, B. M.	
ENGLAND, J. Nesting behaviour of Natewa Silktail Lamprolia klinesmithi	293
ESAU, T. See ALABAI, M.	
FERNANDES, R. See FERREIRA, E. A.	
FERREIRA, E. A., DE CASTRO, R., FERNANDES, R. & WHITTAKER, A. Two Palearctic herons on Fernando de Noronha, Brazil	160
FLOOD, R. L., DE LIMA, R. F., MELO, M., VERBELEN, P. & WAGSTAFF, W. H. What is known about the enigmatic Gulf of Guinea band-rumped storm petrels <i>Hydrobates</i> cf. <i>castro</i> ?	173
FRAHNERT, S. See BLACK, A. B.	
FUCHS, J. See DICKINSON, E. C.	
GHIRALDI, L. & AIMASSI, G. Extinct and endangered ('E&E') birds in the ornithological collection of the Museum of Zoology of Torino University, Italy	28
GOMES, A. M. & LEITE, G. A. A nest of Yellow-margined Flatbill Tolmomyias assimilis	320
GREENEY, H. F. See MELO, T. N.	
GREIG, E. I. See GULSON-CASTILLO, E. R.	
GUILHERME, E. See LIMA, J. M.	
GUIMARÃES, D. P. See LIMA, J. M.	
GULSON-CASTILLO, E. R., PEGAN, T. M., GREIG, E. I., HITE, J. M., HRUSKA, J. P., KAPOOR, J. A., ORZECHOWSKI, S. C., SHIPLEY, J. R. & WINKLER, D. W. Notes on nesting, territoriality and behaviour of broadbills (Eurylaimidae, Calyptomenidae) and pittas (Pittidae) in Tawau Hills Park, Sabah, Malaysian Borneo	8
HALLEY, M. R. The misidentification of <i>Turdus ustulatus</i> Nuttall, and the names of the nightingale- thrushes (Turdidae: <i>Catharus</i> )	238
HAMILTON, S. See DECICCO, L. H.	
HAVIMANA, A. See DECICCO, L. H.	
HITE, J. M. See GULSON-CASTILLO, E. R.	
HRUSKA, J. P. See GULSON-CASTILLO, E. R.	
HRUSKA, J. P. See VAN DOREN, B. M.	
JANSEN, J. J. F. J. See BLACK, A. B.	
JOHANSSON, U. S. See BLACK, A. B.	
JONES, A. W., BOONE, A. T., BRENNAN, C. L., RODEWALD, P. G. & KISTLER, E. Documentation of a hybrid <i>Spizella</i> sparrow using spectographic and genetic analysis	105
KAPOOR, J. A. See GULSON-CASTILLO, E. R.	
KEDDY-HECTOR, D. P. The history of Aplomado Falcon Falco femoralis subspecies diagnoses	111
KEKEUBATA, E. See ALABAI, M.	
KIRWAN, G. M. See WHITTAKER, A.	
KISTLER, E. See JONES, A. W.	

LAKIM, M. See SHAKYA, S. B.

LARANJEIRAS, T. O. See AMARAL, B. R.
LEGRA, L. See WOXVOLD, I. A.
LEE, M. See DICKINSON, E. C.
LEE, M. & CIBOIS, A. The earliest record of Raiatea or Leeward Society Islands Fruit Dove <i>Ptilinopus chrysogaster</i>
LEGRA, L. A. See WOXVOLD, I. A.
LEITE, G. A. See AMARAL, B. R.
LEITE, G. A. See GOMES, A. M.
LI, X. See BROOKS, D. M.
LIM, H. C. See SHAKYA, S. B.
LIMA, J. M., GUIMARÃES, D. P. & GUILHERME, E. Notes on bird breeding activity in a lowland forest in south-west Brazilian Amazonia
LUCIO, B. See WHITTAKER, A.
MACLAREN, D. See ALABAI, M.
MAJOR, R. E. See ALABAI, M.
MANN, C. F. See CHEKE, R. A.
MAPEL, X. M. See DECICCO, L. H.
MCCULLOUGH, J. M. See DECICCO, L. H.
MELO, T. N. & GREENEY, H. F. Notes on the breeding biology of birds in riverine floodplains of western Amazonia
MILLS, M. S. L., BOESMAN, P. & COLLAR, N. J. Species limits in the African Palm Swift Cypsiurus parous
MOYER, D. C. See CORDEIRO, N. J.
MOYLE, R. G. See DECICCO, L. H.
MOYLE, R. G. See SHAKYA, S. B.
O'HAGAN, M. P. & WILLIAMS, M. D. Breeding data on Peruvian Thick-knee <i>Burhinus</i> superciliaris accumulated by R. A. Hughes in the vicinity of Mollendo, Peru
OLSON, K. V. See DECICCO, L. H.
ORZECHOWSKI,S. C. See GULSON-CASTILLO, E. R.
PEGAN, T. M. See GULSON-CASTILLO, E. R.
PRŶS-JONES, R. Adding value to collections: improving the data associated with Crested Ibis <i>Nipponia nippon</i> specimens held in the Natural History Museum, Tring
PRŶS-JONES, R. & WRIGHT, R. Rise and fall of the Harlequin Hummingbird ' <i>Trochilus multicolor</i> ': a species that never was
RAHMAN, M. A. See SHAKYA, S. B.
RODEWALD, P. G. See JONES, A. W.
RUTT, C. L. See AMARAL, B. R.
SHAKYA, S. B., LIM, H. C., MOYLE, R. G., RAHMAN, M. A., LAKIM, M. & SHELDON, F. H. A cryptic new species of bulbul from Borneo
SHELDON, F. H. See SHAKYA, S. B.
SHIPLEY, J. R. See GULSON-CASTILLO, E. R.
SILVA E SILVA, R. & CARLOS, C. J. A Great Frigatebird <i>Fregata minor</i> at Fernando de Noronha archipelago, equatorial Atlantic Ocean
STUART, S. N. See CORDEIRO, N. J.
TIGULU, I. G. See DECICCO, L. H.
TRAVERS, S. L. See DECICCO, L. H.
TUGU, A. See DECICCO, L. H.

TURNER, D. A. See CORDEIRO, N. J.
VAN DOREN, B. M., HRUSKA, J. P., DZIELSKI, S. A. & BUTCHER, B. G. Helpers at a Sapayoa nest are kin
VAN GROUW, H. & DEKKERS, W. Various <i>Gallus varius</i> hybrids: variation in junglefowl hybrids and Darwin's interest in them
VERBELEN, P. See FLOOD, R. L.
WAGSTAFF, W. H. See FLOOD, R. L.
WANEAGEA, J. See ALABAI, M.
WHITTAKER, A. See FERREIRA, E. A.
WHITTAKER, A., DA SILVA, J. P. F., LUCIO, B. & KIRWAN, G. M. Old World vagrants on Fernando de Noronha, including two additions to the Brazilian avifauna, and predictions for potential future Palearctic vagrants
WILLIAMS, M. D. See O'HAGAN, M. P.
WINK, M. See ARNDT, T.
WINKLER, D. W. See GULSON-CASTILLO, E. R.
WOXVOLD, I. A., DIAMOND, J. M., BISHOP, K. D. & LEGRA, L. Avifauna of the Lake Kutubu Wildlife Management Area, Papua New Guinea
WOXVOLD, I. A. & LEGRA, L. A population of Greater Ground Robin <i>Amalocichla sclateriana</i> (Petroicidae) from central New Guinea
WRIGHT, R. See PRŶS-JONES, R.

## INDEX TO SCIENTIFIC NAMES

All generic and specific names (of birds only) are indexed. New specific and subspecific names are indexed in bold print under generic, specific and subspecific names. Illustrations and figures are numbered in italics.

Æstrelata arminjoniana 35 Æstrelata defilippiana 35 Æstrelata magentae 35, 36 Æstrelata trinitatis 35 Accipiter albogularis 314, 315 Accipiter cirrocephalus 285, 291 Accipiter hiogaster 285 Accipiter imitator 314, 315 Accipiter meyerianus 291 Accipiter poliocephalus 285 Acridotheres melanopterus 42 Acrocephalus australis 278, 289 Acrocephalus caffer 29, 41 Actitis hypoleucos 270, 278, 279, 284 Actitis hypoleucus 198 acuminata, Calidris 197, 270, 278, 279, 284 acuta, Anas 162 acutirostris, Heteralocha 33 acutirostris, Neomorpha 33 adalberti, Aquila 38 adolphinae, Myzomela 291 Aegotheles albertisi 291 Aegotheles insignis 291 Aegotheles sp. 284 aeneus, Gallus 355, 358, 359, 360, 361, 363, 364 aenigma, Sapayoa 94-98 Aepypodius arfakianus 86, 270, 282 Aepypodius arfakiensis 276 Aerodramus hirundinaceus 270, 284, 291 Aerodramus spodiopygius 315 Aerodramus vanikorensis 270, 284, 291, 315 aeruginosus, Circus 199 aethiops, Thamnophilus 338, 341, 342 affinis, Apus 77 affinis, Veniliornis 101 Ailuroedus buccoides 286 Ailuroedus melanotis 291 Akialoa stejnegeri 33 alba, Ardea 278, 283 alba, Motacilla 200 albertisi, Aegotheles 291 albertisi, Drepanornis 277, 292 albertisii, Gymnophaps 283 albicollis, Nyctidromus 339, 340 albicollis, Zonotrichia 109 albifacies, Athene 31 albifacies, Sceloglaux 31 albifrons, Henicophaps 291 albogularis, Accipiter 314, 315 albonotata, Meliphaga 287 alboscapulatus, Malurus 286 Alca impennis 31 alcinus, Macheiramphus 18, 273, 285 alecto, Myiagra 289 Alectroenas 260 aliciae, Turdus 244, 251 Alisterus chloropterus 286

alleni, Porphyrio 189 Alopecoenas beccarii 291 Alopecoenas jobiensis 283 amabilis, Charmosyna 40 amabilis, Trichoglossus (Glossopsitta) 40 Amalocichla incerta 87 Amalocichla sclateriana 85-87, 85, 86 Amaurornis cinerea 278, 284 Amaurornis marginalis 197 Amaurornis moluccana 284 Amazona vittata 39 amboinensis, Macropygia 266, 272, 283 amherstiae, Chrysolophus 207, 209, 213 amictus, Nyctyornis 18 amurensis, Falco 198 Amytis striata 235 Amytis textilis 233 Amytornis 228-237 Amytornis goyderi 231 Amytornis macrourus 229 Amytornis merrotsyi 233, 234 Amytornis modestus 228-235, 230, 232, 233 Amytornis oweni 228 Amytornis purnelli 229 Amytornis striatus 228, 229, 231-236 Amytornis textilis 228, 229, 230, 231, 232, 234, 235 analoga, Meliphaga 287 Anas acuta 162 Anas crecca 199 Anas querquedula 198 Anas superciliosa 270, 278, 282 andrewsi, Fregata 36 anerythra, Pitta 315 angolensis, Pitta 22 angulata, Gallinula 163 Anhinga novaehollandiae 278, 283 Anthus cervinus 200 aonalaschkae, Hylocichla 259 aonalaschkae, Turdus 257, 259 apiaster, Merops 199 Aplonis metallica 289 approximans, Circus 285 Apus affinis 77 apus, Apus 197 Apus apus 197 Aquila adalberti 38 aquila, Fregata 36, 333 Aquila gurneyi 266, 273, 279, 285 archboldi, Eurostopodus 290 Ardea alba 278, 283 Ardea cinerea 191, 196 Ardea cocoi 192 Ardea herodias 191, 192 Ardea ibis 278, 283 Ardea intermedia 278, 283 Ardea purpurea 160-163, 160, 161, 189, 196 Ardeola ralloides 161, 189, 190

Ardeotis nigriceps 35 arfakiana, Melanocharis 292 arfakianus, Aepypodius 86, 270, 282 arfakianus, Sericornis 292 arfakiensis, Aepypodius 276 argentina, Columba 34 ariel, Fregata 333 armatus, Vanellus 197 arminjoniana, Æstrelata 35 arminjoniana, Pterodroma 29, 35 arquata, Erythropitta 8, 22, 23 arquata, Numenius 199 Arses telescopthalmus 289 Artamus maximus 287 aruensis, Meliphaga 287 aspasia, Leptocoma 289 assimilis, Myrmotherula 62, 341 assimilis, Tolmomyias 320-324, 321-323 ater, Dromaius 30 aterrimus, Probosciger 285 Athene albifacies 31 atra, Muscicapa 65 atra, Rhipidura 276, 288 atricapillus, Poecile 254 atrifrons, Zosterops 289 audouinii, Larus 199 audubonii, Turdus 259 auduboni, Turdus 259 aurantiaca, Metopothrix 99-104, 99, 100, 102 aurantia, Euphema 40 aurantiifrons, Loriculus 286 aurantiirostris, Catharus 253 aurifrons, Picumnus 101, 103 auritum, Crossoptilon 211 australis, Acrocephalus 278, 289 australis, Ceuthmochares 155 australis, Cryptospiza 130 Aviceda subcristata 284 axillaris, Symposiachrus 292 Aythya ferina 198 Aythya fuligula 198 azureocapilla, Myiagra 299 azureus, Ceyx 278, 285 balasiensis, Cypsiurus 75, 80 bankiva, Gallus 355 baudii, Hydrornis 8, 23, 24 baudinianus, Dromaius 30 beccarii, Alopecoenas 291 beccarii, Drymodes 289 beccarii, Sericornis 274, 275, 287 bellus, Ptilinopus 291 bennetti, Casuarius 282, 290, 291 berigora, Falco 291 bicknelli, Catharus 238, 253, 254 bifasciatus, Psarocolius 342, 343 bimaculata, Peneothello 276, 289 blainvillii, Peltops 277, 287 blanfordi, Pycnonotus 54 Blythipicus rubiginosus 18 Bonasa sewerzowi 207, 209, 211, 212 borealis, Numenius 37 borealis, Scolopax 37

boveri, Coracina 287 bracteatus, Dicrurus 288 brevipes, Tringa 270, 273, 278, 279, 284 brevirostris, Melithreptus 168 breweri, Spizella 106, 107 bruijnii, Micropsitta 276, 286 brunneus, Pycnonotus 47, 49, 50, 52-54 Bubulcus ibis 191 Buccanodon dowsetti sp. nov. 156 Buccanodon duchaillui 147-159, 153, 154 Bucco 101 buccoides, Ailuroedus 286 buceroides, Philemon 286 Burhinus superciliaris 83, 84 Buteo ventralis 38 Cacatua galerita 285 Cacatua pastinator 349, 351 Cacatua sulphurea 349, 351 Cacomantis castaneiventris 284 Cacomantis flabelliformis 270, 290 Cacomantis variolosus 284 caeruleogrisea, Coracina 287 caffer, Acrocephalus 29, 41 caffra, Sitta 41 caledonicus, Nycticorax 278, 283 Calidris acuminata 197, 270, 278, 279, 284 Calidris minuta 197 Calidris ruficollis 200, 270, 273, 278, 279, 284 Caliechthrus leucolophus 284 Caligavis obscura 287 Callaeas cinereus 41 Calyptomena viridis 8, 10 Calyptura cristata 40 Campochaera sloetii 288 canorus, Cuculus 193, 194, 195 capensis, Tanagra 32 capensis, Turnagra 31, 32 caprata, Saxicola 289 Caprimulgus europaeus 197 Caprimulgus kwalensis 156 Caprimulgus macrurus 157, 284, 325 Caprimulgus meesi 156 carbo, Ramphocelus 342, 344 carolae, Parotia 277, 292 carolinensis, Conuropsis 32 carolinensis, Psittacus 32 Carpophaga grisea 34 Carterornis chrysomela 289 cassicus, Cracticus 287 castaneigularis, Myiagra 299 castaneiventris, Cacomantis 284 castaneus, Pachyramphus 101 castanonota, Ptilorrhoa 287 castro, Hydrobates 173-186, 178, 179 castro, Hydrobates cf. 174, 176, 178-183 Casuarius bennetti 282, 290, 291 casuarius, Casuarius 270, 290 Casuarius casuarius 270, 290 Casuarius novaehollandiae 30 Catharus 238, 240, 241 Catharus aurantiirostris 253 Catharus bicknelli 238, 253, 254

## Scientific Names Index

379

Catharus dryas 253 Catharus frantzii 253, 254 Catharus fuscater 253 Catharus fuscescens 238, 253, 254 Catharus gracilirostris 253, 254 Catharus guttatus 238, 242, 245-250, 248, 253, 254, 257-259 Catharus maculatus 253 Catharus mexicanus 253 Catharus minimus 238, 251, 253, 254 Catharus occidentalis 253, 254 Catharus oedicus 257 Catharus swainsoni 238, 239, 246, 247, 250, 251, 253, 254, 257, 258 Catharus ustulatus 238, 239, 242, 245, 246, 247, 249, 250, 253, 254, 257, 258 cauta, Hylacola 168 celebensis, Hirundapus 353 celebensis, Pernis 353 cenchroides, Falco 270, 285 Centropus menbeki 284 Centropus sp. 18 Cercococcyx lemaireae sp. nov. 155 Cercococcyx mechowi 147-159, 150-152, 303 Cercococcyx montanus 157 Cercotrichas hartlaubi 305 Cercotrichas leucophrys 305 cervinus, Anthus 200 Ceuthmochares australis 155 Ceyx azureus 278, 285 Ceyx solitarius 285 Chaetorhynchus 293 Chaetorhynchus papuensis 276, 288 Chalcites meyerii 284 Chalcites minutillus 276, 284 Chalcomitra spp. 332 chalconota, Ducula 272, 283 Chalcophaps stephani 283 Chalcopsitta scintillata 276, 286 chalybatus, Manucodia 276, 288 chalybea, Dyaphorophyia 304 Charadrius dubius 199, 278, 284 Charadrius hiaticula 197, 200 Charadrius leschenaultii 197 Charadrius mongolus 198, 199 charlottae, Iole 48, 49 Charmosyna amabilis 40 Charmosyna josefinae 30, 291 Charmosyna multistriata 266, 273, 279, 286 Charmosyna placentis 286 Charmosyna pulchella 286 Charmosyna wilhelminae 276, 286 cherriei, Myrmotherula 341 Chlidonias hybrida 199 Chloridops kona 33 chloronota, Gerygone 287 chlorophaea, Rhinortha 18 chloropterus, Alisterus 286 chloropus, Gallinula 197 Chlorostilbon mellisugus 338, 339, 340 Chrysoena 260

chrysogaster, Gerygone 287

chrysogaster, Neophema 40 chrysogaster, Psittacus 40 chrysogaster, Ptilinopus 260, 260-265, 263 Chrysolophus amherstiae 207, 209, 213 chrysomela, Carterornis 289 Chrysophlegma mentale 18 Cicinnurus magnificus 288 Cicinnurus regius 277, 288 ciconia, Ciconia 197 Ciconia ciconia 197 cincta, Meliphaga 41 cincta, Notiomystis 29, 41 cinerea, Amaurornis 278, 284 cinerea, Ardea 191, 196 cinerea, Glaucopis 41 cinereifrons, Pycnonotus 46, 48-50, 52, 53 cinereus, Callaeas 41 Cinnyris melanogastrus 328, 328-332, 331, 332 Cinnyris pulchellus 328-332, 330, 331 Circus aeruginosus 199 Circus approximans 285 cirrocephalus, Accipiter 285, 291 Cissa thalassina 41 cocoi, Ardea 192 Collocalia esculenta 284, 315 Colluricincla megarhyncha 288 collurio, Lanius 198 Columba argentina 34 Columba grisea 34 concretus, Hemicircus 18 Conirostrum 101 Conirostrum speciosum 101 Conuropsis carolinensis 32 Conurus icterotis 40 Coracias garrulus 198 Coracina boyeri 287 Coracina caeruleogrisea 287 Coracina papuensis 287 Corvus enca 18 Corvus tristis 289 Corydon sumatranus 8, 18, 19 Cracticus cassicus 287 Cracticus quoyi 287 Cranioleuca gutturata 60, 61 Cranioleuca muelleri 101 crassirostris, Reinwardtoena 315 Crateroscelis murina 287 crecca, Anas 199 cristata, Calyptura 40 cristatus, Ornorectes 288 cristatus, Pardalotus 40 Crossoptilon auritum 211 crossoptilon, Crossoptilon 205-214, 210 Crossoptilon crossoptilon 205-214, 210 cruentata, Myzomela 291 cruentus, Ithaginis 205-214, 210 Cryptospiza australis 130 Cryptospiza jacksoni 129 Cryptospiza reichenovii 127-136, 128, 131-133 Cryptospiza salvadorii 127-136, 128, 131-133 Cryptospiza shelleyi 129 Cuculus canorus 193, 194, 195

Cuculus lepidus 148 Cuculus micropterus 15 Cuculus optatus 193, 270, 284 Cuculus poliocephalus 303, 304 Cuculus rochii 303, 304 Culicicapa helianthea 353 cumingii, Megapodius 353 curvirostris, Phaenicophaeus 18 cyanocephalus, Malurus 286 Cyanopsitta spixii 39 Cyclopsitta diophthalma 266, 273, 274, 286 Cyclopsitta gulielmitertii 274, 286 Cymbirhynchus macrorhynchos 17 Cypsiurus balasiensis 75, 80 Cypsiurus gracilis 75 Cypsiurus parvus 75-82, 76, 77, 79, 80 Dacelo gaudichaud 285 Dacnis 101 dactylatra, Sula 334 decollatus, Megapodius 271, 282, 291 defilippiana, Æstrelata 35 defilippiana, Pterodroma 29 deiroleucus, Falco 115 Delichon urbicum 198 desmarestii, Psittaculirostris 286 Dicaeum geelvinkianum 289 dichrous, Pitohui 288 Dicrurus bracteatus 288 Dicrurus paradiseus 18 Didunculus strigirostris 34 dimidiata, Pomarea 73, 74 diophthalma, Cyclopsitta 266, 273, 274, 286 dixoni, Zoothera 209 dolei, Himatione 42 dolei, Palmeria 42 doreya, Macropygia 272 doriae, Megatriorchis 291 dowsetti sp. nov., Buccanodon 156 Drepanoptila 260 Drepanornis albertisi 277, 292 Dromæus minor 30 Dromaius ater 30 Dromaius baudinianus 30 Dromaius minor 30 dryas, Catharus 253 Drymodes beccarii 289 dubius, Charadrius 199, 278, 284 duchaillui, Buccanodon 147-159, 153, 154 Ducula chalconota 272, 283 Ducula forsteni 353 Ducula pinon 283 Ducula poliocephala 353 Ducula rufigaster 283 Ducula zoeae 283 dumontii, Mino 289 Dyaphorophyia chalybea 304 Eclectus roratus 286, 349, 351 Ectopistes migratorius 30 Edolisoma incertum 276, 288 Edolisoma melas 288 Edolisoma montanum 292 Edolisoma schisticeps 288

Edolisoma tenuirostre 288 Egretta garzetta 160, 160-163, 162, 191, 278, 283 Egretta gularis 161, 162, 189, 196 Egretta novaehollandiae 278, 283 Egretta picata 278, 283 Egretta thula 191 eisentrauti, Melignomon 157 Elaenia ridlevana 189 ellioti, Tanysiptera 38 enca, Corvus 18 eques, Myzomela 286 eremita, Geronticus 36 eremita, Upupa 36 Eriocnemis nigrivestis 34 erythrogaster, Erythropitta 286 Erythropitta arquata 8, 22, 23 Erythropitta erythrogaster 286 Erythropitta granatina 8, 21 Erythropitta ussheri 8, 9, 19, 20, 21, 23 Erythropitta ussheri × Erythropitta granatina 21 erythropthalmos, Pycnonotus 47-49, 50, 52, 53 erythropus, Tringa 199 Erythrura trichroa 289 erythrurus, Terenotriccus 342, 343 esculenta, Collocalia 284, 315 Eudynamys orientalis 270, 284 euleri, Lathrotriccus 61, 62 Euphema aurantia 40 europaeus, Caprimulgus 197 Eurostopodus 270 Eurostopodus archboldi 290 Eurostopodus mystacalis 270, 290, 291, 325 Eurostopodus mysticalis 284 Eurostopodus nigripennis 325-327, 326 Eurostopodus papuensis 270, 284, 290, 291 Eurylaimus 19 Eurylaimus javanicus 8, 9, 12, 15, 16, 17 Eurylaimus ochromalus 8, 9, 11, 12-14 Eurystomus orientalis 270, 285 everetti, Tanygnathus 346, 351, 352 exilis, Picumnus 103 falcinellus, Plegadis 198, 199 Falco amurensis 198 Falco berigora 291 Falco cenchroides 270, 285 Falco deiroleucus 115 Falco femoralis 111-126, 115, 116 Falco fusco-coerulescens 114 Falco novaeseelandiae 31 Falco peregrinus 285 Falco severus 285 Falco tinnunculus 163, 196 fallax, Glycichaera 286 fasciolata, Locustella 270, 276, 289 femoralis, Falco 111-126, 115, 116 ferina, Aythya 198 fernandensis, Sephanoides 34 fernandensis, Trochilus 34 ferrocyanea, Myiagra 316 ferrugineus, Gallus 370 ferrugineus, Pseudorectes 288 finschii, Micropsitta 315

flabelliformis, Cacomantis 270, 290 flammea, Loxops 33 flammea, Paroreomyza 33 flaviventer, Machaerirhynchus 287 flaviventer, Xanthotis 286 flavogriseum, Pachycare 276, 287 flavovirescens, Kempiella 289 Forpus xanthops 39 forsteni, Ducula 353 frantzii, Catharus 253, 254 frater, Monarcha 276, 289 Fregata and rewsi 36 Fregata aquila 36, 333 Fregata ariel 333 Fregata magnificens 333, 335 Fregata minor 333-337, 335 Fregetta tropica 177 freycinet, Megapodius 271 fulgidus, Psittrichas 266, 272, 273, 279, 286 fuligula, Aythya 198 furcatus, Gallus 355, 356, 364, 370 fuscata, Pseudeos 286 fuscater, Catharus 253 fuscescens, Catharus 238, 253, 254 fuscirostris, Talegalla 270, 290 fusco-coerulescens, Falco 114 fusco-coerulescens, Rhynchofalco 115 galbula, Galbula 101 Galbula galbula 101 Galbula tridactyla 39 galerita, Cacatua 285 Gallicolumba rufigula 270, 283 Gallinula angulata 163 Gallinula chloropus 197 Gallinula tenebrosa 278, 284 Gallus aeneus 355, 358, 359, 360, 361, 363, 364 Gallus bankiva 355 Gallus ferrugineus 370 Gallus furcatus 355, 356, 364, 370 gallus, Gallus 213, 355, 358, 370, 371 Gallus gallus 213, 355, 358, 370, 371 Gallus javanicus 355, 357 Gallus lafavettii 355, 367, 370 Gallus sonneratii 367 Gallus stanleyi 370 Gallus temminckii 355, 358, 361, 362, 364 Gallus varius 355-371 Gallus violaceus 355, 358, 361, 363 Garrulax maximus 209 garrulus, Coracias 198 garzetta, Egretta 160, 160-163, 162, 191, 278, 283 gaudichaud, Dacelo 285 geelvinkianum, Dicaeum 289 genei, Larus 199 Gennaeodryas placens 266, 275, 279, 289 geoffroyi, Geoffroyus 286 Geoffroyus geoffroyi 286 Geoffroyus simplex 286 Geokichla princei 305, 306 Geotrygon montana 339, 340 Geronticus eremita 36 Gerygone 275

Gerygone chloronota 287 Gerygone chrysogaster 287 Gerygone magnirostris 277, 287 Gerygone palpebrosa 287 gigantea, Megalampitta 266, 270, 272, 275, 276, 279, 288 glareola, Tringa 192, 193, 195 Glaucopis cinerea 41 Glycichaera fallax 286 Gnathodon strigirostris 34 Gnathosittaca heinei 40 goldiei, Psitteuteles 276, 286 Goura scheepmakeri 290 Goura sp. 270 goyderi, Amytornis 231 gracilirostris, Catharus 253, 254 gracilirostris, Vireo 189 gracilis, Cypsiurus 75 Gracula melanoptera 42 gramineus, Pooecetes 109 granatina, Erythropitta 8, 21 grisea, Carpophaga 34 grisea, Columba 34 griseipectus, Pyrrhura 29, 39 griseoceps, Kempiella 292 gujanensis, Synallaxis 102 gularis, Egretta 161, 162, 189, 196 gulielmitertii, Cyclopsitta 274, 286 gurneyi, Aquila 266, 273, 279, 285 gurneyi, Hydrornis 22 guttata, Hylocichla 259 guttata, Muscicapa 259 guttatus, Catharus 238, 242, 245-247, 248, 249, 250, 253, 254, 257-259 guttatus, Turdus 259 guttula, Symposiachrus 289 gutturata, Cranioleuca 60, 61 Gymnocrex plumbeiventris 291 Gymnophaps albertisii 283 habroptila, Strigops 29, 39 haematodus, Trichoglossus 286 Haematopus ostralegus 197 Haliaeetus leucogaster 273, 278, 279, 285 Haliastur indus 285 Harpactes kasumba 18 Harpyopsis novaeguineae 266, 273, 279, 285 hartlaubi, Cercotrichas 305 hauxwelli, Isleria 340, 341 heinei, Gnathosittaca 40 heinei, Zoothera 292 helianthea, Culicicapa 353 Hemicircus concretus 18 Hemignathus procerus 33 Hemignathus stejnegeri 33 Hemignathus wilsoni 29, 42 Hemiphaga novaeseelandiae 31 Hemiprocne mystacea 284 Henicopernis longicauda 284 Henicophaps albifrons 291 herodias, Ardea 191, 192 Heteralocha acutirostris 33 Heterorhynchus wilsoni 42

hiaticula, Charadrius 197, 200 Hieraaetus weiskei 285 Hierococcyx hyperythrus 148 Hierococcyx nisicolor 148, 155 himantopus, Himantopus 199 Himantopus himantopus 199 Himantopus novaezelandiae 37 Himatione dolei 42 hiogaster, Accipiter 285 hirsuta, Tricholaema 147 Hirundapus celebensis 353 hirundinaceus, Aerodramus 270, 284, 291 Hirundo tahitica 289, 299 hispidus, Phaethornis 56, 57, 58, 61 hodgsoniae, Perdix 211 hudsonicus, Poecile 254 hybrida, Chlidonias 199 Hydrobates castro 173-186, 178, 179 Hydrobates cf. castro 173-186, 174, 176, 178-183 Hydrobates jabejabe 183 Hydrobates leucorhoa 177 Hydrobates pelagicus 177 Hydrornis baudii 8, 23, 24 Hydrornis gurneyi 22 Hydrornis phayrei 22 Hydrornis schwaneri 22, 23 hyemalis, Junco 109 Hylacola cauta 168 Hylocichla aonalaschkae 259 Hylocichla guttata 259 Hylocichla mustelina 249 Hylocichla ustulata 258 hyperythra, Pachycephala 288 hyperythra, Rhipidura 288 hyperythrus, Hierococcyx 148 hypoleuca, Poecilodryas 277, 289 hypoleucos, Actitis 270, 278, 279, 284 hypoleucus, Actitis 198 Hypotaenidia philippensis 270, 283 Hypotaenidia torquata 353 Hypotriorchis 115 H[ypsipetes]. olivacea 42 Hypsipetes olivaceus 42 ibis, Ardea 278, 283 ibis, Bubulcus 191 icterotis, Conurus 40 icterotis, Ognorhynchus 40 icterotis, Psittacara 40 iliacus, Turdus 200 iliolophus, Oedistoma 287 imitator, Accipiter 314, 315 impennis, Alca 31 impennis, Pinguinus 31 incerta, Amalocichla 87 incertum, Edolisoma 276, 288 indus, Haliastur 285 insignis, Aegotheles 291 intermedia, Ardea 278, 283 Iole charlottae 48, 49 iozonus, Ptilinopus 283 iphis, Pomarea 73 iris, Pitta 21

isabella, Stiltia 284 Isleria hauxwelli 340, 341 Ithaginis cruentus 205-214, 210 Ixobrychus sturmii 197 ixoides, Pycnopygius 287 jabejabe, Hydrobates 183 Jacamaralcyon tridactyla 39 jacksoni, Cryptospiza 129 javanicus, Eurylaimus 8, 9, 12, 15, 16, 17 javanicus, Gallus 355, 357 javanicus, Zanclostomus 18 jobiensis, Alopecoenas 283 jobiensis, Talegalla 271, 272, 282, 290 josefinae, Charmosyna 30, 291 Junco hyemalis 109 kasumba, Harpactes 18 keiensis, Micropsitta 274, 286 Kempiella flavovirescens 289 Kempiella griseoceps 292 Kitta thalassina 41 klinesmithi, Lamprolia 293-302, 296, 298 kona, Chloridops 33 kwalensis, Caprimulgus 156 lafargei, Myzomela 315, 317 lafayettii, Gallus 355, 367, 370 Lalage leucomela 288 Lampornis 253 Lamprolia klinesmithi 293-302, 296, 298 Lamprolia victoriae 293 Lanius collurio 198 lapponica, Limosa 189 Larus audouinii 199 Larus genei 199 Lathrotriccus euleri 61, 62 lemaireae sp. nov., Cercococcyx 155 lepidus, Cuculus 148 Leptocoma aspasia 289 leschenaultii, Charadrius 197 leucogaster, Haliaeetus 273, 278, 279, 285 leucolophus, Caliechthrus 284 leucomela, Lalage 288 leucophrys, Cercotrichas 305 leucophrys, Rhipidura 288 leucops, Tregellasia 292 leucopterus, Platysmurus 18 leucorhoa, Hydrobates 177 leucorodia, Platalea 163, 189, 196 leucosticta, Lonchura 276, 290 leucostigma, Rhagologus 276, 287 leucothorax, Rhipidura 288 leucotis, Nesoptilotis 164-172, 165-170 leucotis schoddei subsp. nov., Nesoptilotis 170 Limosa lapponica 189 Limosa limosa 199 limosa, Limosa 199 Locustella fasciolata 270, 276, 289 Lonchura 266 Lonchura leucosticta 276, 290 Lonchura tristissima 276, 290 longicauda, Henicopernis 284 longicauda, Melanocharis 292 Lophophorus sclateri 207

Lophorina superba 277, 292 Lophura nycthemera 213 Loriculus aurantiifrons 286 Lorius lory 286 lory, Lorius 286 Loxops flammea 33 lucionensis, Tanygnathus 346–348, 350, 351 lugubris, Melampitta 86 Luscinia svecica 200 lutea, Muscicapa 65, 66, 70 Lymnocryptes minimus 199 Machaerirhynchus flaviventer 287 Macheiramphus alcinus 18, 273, 285 macleavii, Todiramphus 285 macrolopha, Pucrasia 207, 209, 213 Macropygia amboinensis 266, 272, 283 Macropygia doreya 272 Macropygia nigrirostris 283 macrorhynchos, Cymbirhynchus 17 macrorrhina, Melidora 285 macrourus, Amytornis 229 macrurus, Caprimulgus 157, 284, 325 macrurus, Megalurus 289 maculatum, Todirostrum 61, 61 maculatus, Catharus 253 maculipectus, Rhipidura 275, 288 madagascariensis, Porphyrio 197 maforensis, Phylloscopus 311-319 magentae, Æstrelata 35, 36 magentae, Pterodroma 29, 36 magnifica, Megaloprepia 283 magnificens, Fregata 333, 335 magnificus, Cicinnurus 288 magnificus, Ptiloris 288 magnirostris, Gerygone 277, 287 major, Taraba 102 Malurus alboscapulatus 286 Malurus cyanocephalus 286 manadensis, Turacoena 157 Manucodia 293 Manucodia chalybatus 276, 288 Mareca penelope 199 marginalis, Amaurornis 197 marina, Pelagodroma 180 maupitiensis, Muscicapa 65, 69, 71, 72 maupitiensis, Pomarea 65, 73, 74 maximus, Artamus 287 maximus, Garrulax 209 Mazaria propingua 56, 58, 59 mechowi, Cercococcyx 147-159, 150-152, 303 meesi, Caprimulgus 156 Megalampitta gigantea 266, 270, 272, 275, 276, 279, 288 Megaloprepia magnifica 283 megalorhynchos, Tanygnathus 346-348, 350, 351 Megalurus macrurus 289 Megapodius 266 Megapodius cumingii 353 Megapodius decollatus 271, 282, 291 Megapodius freycinet 271 Megapodius reinwardt 271 megarhyncha, Colluricincla 288

megarhyncha, Syma 270, 285, 291 megarhynchus, Melilestes 287 Megatriorchis doriae 291 Meiglyptes tristis 18 Meiglyptes tukki 18 Melampitta lugubris 86 Melanocharis arfakiana 292 Melanocharis longicauda 292 Melanocharis nigra 287 melanogastrus, Cinnyris 328-332, 331, 332 melanoleuca, Seleucidis 275 melanoleucos, Microcarbo 278, 279, 283 melanoleucus, Seleucidis 277, 288 melanoptera, Gracula 42 melanopterus, Acridotheres 42 melanotis, Ailuroedus 291 melanotus, Sarkidiornis 197 melas, Edolisoma 288 melba, Tachymarptis 199 Melidora macrorrhina 285 Melignomon eisentrauti 157 Melilestes megarhynchus 287 Meliphaga albonotata 287 Meliphaga analoga 287 Meliphaga aruensis 287 Meliphaga cincta 41 Meliphaga mimikae 270, 287 Meliphaga orientalis 292 Meliphaga sp. 287 Melithreptus brevirostris 168 mellisugus, Chlorostilbon 338, 339, 340 menbeki, Centropus 284 mendozae, Pomarea 73 mentale, Chrysophlegma 18 mentalis, Merops 157 meridionalis, Nestor 31 Merops apiaster 199 Merops mentalis 157 Merops muelleri 157 Merops ornatus 285 merrotsyi, Amytornis 233, 234 Merula olivacea 258 Merula silens 243 Merula wilsonii 251, 252 Metabolus rugensis 72 metallica, Aplonis 289 Metopothrix aurantiaca 99, 99-104, 100, 102 mexicanus, Catharus 253 meyerianus, Accipiter 291 meyerii, Chalcites 284 meyeri, Philemon 286 Microcarbo melanoleucos 278, 279, 283 Microdynamis parva 284 Micropsitta 266 Micropsitta bruijnii 276, 286 Micropsitta finschii 315 Micropsitta keiensis 274, 286 Micropsitta pusio 274, 286 micropterus, Cuculus 15 Microtarsus olivaceus 48 migrans, Milvus 163, 196 migratorius, Ectopistes 30

Milvus migrans 163, 196 mimikae, Meliphaga 270, 287 minimus, Catharus 238, 251, 253, 254 minimus, Lymnocryptes 199 Mino dumontii 289 minor, Dromæus 30 minor, Dromaius 30 minor, Fregata 333-337, 335 minor, Pachyramphus 338, 342, 343 minor, Turdus 238, 240, 257 minuta, Calidris 197 minutillus, Chalcites 276, 284 minutus, Numenius 37 modestus, Amytornis 228-235, 230, 232, 233 moluccana, Amaurornis 284 Monachella muelleriana 278, 279, 289 Monarcha 65 Monarcha frater 276, 289 mongolus, Charadrius 198, 199 montana, Geotrygon 339, 340 montanum, Edolisoma 292 montanus, Cercococcyx 157 montanus, Passer 270, 289 montanus, Peltops 287 Motacilla alba 200 Motacilla tschutschensis 200 muelleriana, Monachella 278, 279, 289 muelleri, Cranioleuca 101 muelleri, Merops 157 multicolor, Trochilus 215-227, 217-222 multistriata, Charmosyna 266, 273, 279, 286 multostriata, Myrmotherula 341 murina, Crateroscelis 287 Muscicapa atra 65 Muscicapa guttata 259 Muscicapa lutea 65, 66, 70 Muscicapa maupitiensis 65, 69, 71, 72 Muscicapa nigra 40, 65, 68, 69 Muscicapa pomarea 65, 66, 68-70, 71, 72 Muscicapa sibirica 200 mustelina, Hylocichla 249 mustelinus, Turdus 238, 248, 249 Myiagra alecto 289 Myiagra azureocapilla 299 Myiagra castaneigularis 299 Myiagra ferrocyanea 316 Myrmotherula assimilis 62, 341 Myrmotherula cherriei 341 Myrmotherula multostriata 341 mystacalis, Eurostopodus 270, 290, 291, 325 mystacea, Hemiprocne 284 mysticalis, Eurostopodus 284 Myzomela 316 Myzomela adolphinae 291 Myzomela cruentata 291 Myzomela eques 286 Myzomela lafargei 315, 317 Myzomela nigrita 291 nainus, Ptilinopus 283 nanus, Turdus 259 nebularia, Tringa 198 Nemosia pileata 101, 103

Neomorpha acutirostris 33 Neophema chrysogaster 40 Nesoptilotis leucotis 164-172, 165-167, 169, 170 Nesoptilotis leucotis schoddei subsp. nov. 170 Nestor meridionalis 31 Nettapus pulchellus 270, 271, 278, 282 nigra, Melanocharis 287 nigra, Muscicapa 40, 65, 68, 69 nigra, Pomarea 32, 40, 65, 73, 74 nigricans, Petrochelidon 292 nigriceps, Ardeotis 35 nigriceps, Otis 35 nigripennis, Eurostopodus 325-327, 326 nigrirostris, Macropygia 283 nigrita, Myzomela 291 nigrivestis, Eriocnemis 34 nigrivestis, Trochilus 34 nigromaculata, Phlegopsis 338, 342, 343 Ninox novaeseelandiae 31 Ninox theomacha 285 Nipponia nippon 137-146 nippon, Nipponia 137-146 nisicolor, Hierococcyx 148, 155 nobilis, Otidiphaps 283, 290 Notiomystis cincta 29, 41 nouhuysi, Sericornis 274, 275 novaeguineae, Harpyopsis 266, 273, 279, 285 novaehollandiae, Anhinga 278, 283 novaehollandiae, Casuarius 30 novaehollandiae, Egretta 278, 283 novaehollandiae, Tachybaptus 270, 278, 283 novaeseelandiae, Falco 31 novaeseelandiae, Hemiphaga 31 novaeseelandiae, Ninox 31 novaezelandiae, Himantopus 37 nukuhivae, Pomarea 32 Numenius arquata 199 Numenius borealis 37 Numenius minutus 37 Numenius phaeopus 189 Numenius tenuirostris 37 nycthemera, Lophura 213 Nycticorax caledonicus 278, 283 Nycticorax nycticorax 191, 197 nycticorax, Nycticorax 191, 197 Nyctidromus albicollis 339, 340 Nyctiphrynus ocellatus 339, 340 Nyctyornis amictus 18 obscura, Caligavis 287 obscurus, Tetraophasis 211 occidentalis, Catharus 253, 254 oceanicus, Oceanites 177 Oceanites oceanicus 177 Oceanodroma cf. castro 175 ocellatus, Nyctiphrynus 339, 340 ocellatus, Podargus 284 ochromalus, Eurylaimus 8, 9, 11, 12-14 ochropus, Tringa 198 oedicus, Catharus 257 Oedistoma iliolophus 287 Oedistoma pygmaeum 287 oenanthe, Oenanthe 198, 200

Oenanthe oenanthe 198, 200 Ognorhynchus icterotis 40 olivacea, H[ypsipetes]. 42 olivacea, Merula 258 olivaceus, Hypsipetes 42 olivaceus, Microtarsus 48 olivaceus, Pycnonotus 48 olivaceus, Turdus 258 optatus, Cuculus 193, 270, 284 orientalis, Eudynamys 270, 284 orientalis, Eurystomus 270, 285 orientalis, Meliphaga 292 orioloides, Pachycephala 316 Oriolus szalayi 288 ornata, Ptilotula 168 ornatus, Merops 285 ornatus, Ptilinopus 283 Ornorectes cristatus 288 ostralegus, Haematopus 197 Otidiphaps nobilis 283, 290 Otis nigriceps 35 oweni, Amytornis 228 Pachycare flavogriseum 276, 287 Pachycephala hyperythra 288 Pachycephala orioloides 316 Pachycephala simplex 288 Pachycephalopsis poliosoma 276, 289 Pachyramphus castaneus 101 Pachyramphus minor 338, 342, 343 Pachyramphus polychopterus 101 pallasii, Turdus 259 pallasi, Turdus 259 pallida, Spizella 105, 108 pallida, Spizella × pusilla, Spizella 108 Palmeria dolei 42 palpebrosa, Gerygone 287 papuensis, Chaetorhynchus 276, 288 papuensis, Coracina 287 papuensis, Eurostopodus 270, 284, 290, 291 papuensis, Podargus 284 Paradisaea raggiana 288 paradiseus, Dicrurus 18 Pardalotus cristatus 40 Paroreomyza flammea 33 Parotia carolae 277, 292 parva, Microdynamis 284 parvus, Cypsiurus 75-82, 76, 77, 79, 80 passerina, Spizella 106, 107 passerinus, Veniliornis 340, 341 Passer montanus 270, 289 pastinator, Cacatua 349, 351 pelagicus, Hydrobates 177 Pelagodroma marina 180 Peltops blainvillii 277, 287 Peltops montanus 287 penelope, Mareca 199 Peneothello bimaculata 276, 289 Perdix hodgsoniae 211 peregrinus, Falco 285 perlatus, Ptilinopus 283 Pernis celebensis 353 Pernis steerei 353

Petrochelidon nigricans 292 Phaenicophaeus curvirostris 18 phaeopus, Numenius 189 Phaethornis hispidus 56, 57, 58, 61 Phalacrocorax sulcirostris 278, 283 Phasianus varius 355, 356 phayrei, Hydrornis 22 Philemon buceroides 286 Philemon meyeri 286 Philentoma velata 18 philippensis, Hypotaenidia 270, 283 Phlegopsis nigromaculata 338, 342, 343 Phylloscopus maforensis 311-319 Phylloscopus trochilus 198 picata, Egretta 278, 283 Picumnus 101 Picumnus aurifrons 101, 103 Picumnus exilis 103 Picus puniceus 18 pileata, Nemosia 101, 103 Pinguinus impennis 31 pinon, Ducula 283 Pitohui dichrous 288 Pitohui uropygialis 288 Pitta anerythra 315 Pitta angolensis 22 Pitta iris 21 Pitta reichenowi 22 Pitta sordida 23, 286 placens, Gennaeodryas 266, 275, 279, 289 placentis, Charmosyna 286 Platalea leucorodia 163, 189, 196 Platycercus pulcherrimus 32 Platysmurus leucopterus 18 Plegadis falcinellus 198, 199 plicatus, Rhyticeros 285 plumbeiventris, Gymnocrex 291 plumosus, Pycnonotus 48, 49, 50, 53 Podargus ocellatus 284 Podargus papuensis 284 Poecile atricapillus 254 Poecile hudsonicus 254 Poecilodryas hypoleuca 277, 289 poliocephala, Ducula 353 poliocephalus, Accipiter 285 poliocephalus, Cuculus 303, 304 poliocephalus, Seicercus 292 poliopterus, Toxorhamphus 287 poliosoma, Pachycephalopsis 276, 289 polychopterus, Pachyramphus 101 polygrammus, Xanthotis 276, 286 Pomarea 65-74 Pomarea dimidiata 73, 74 Pomarea iphis 73 Pomarea maupitiensis 65, 73, 74 Pomarea mendozae 73 pomarea, Muscicapa 65, 66, 68-70, 71, 72 Pomarea nigra 32, 40, 65, 73, 74 Pomarea nukuhivae 32 pomarea, Pomarea 74 Pomarea pomarea 74 Pomarea whitneyi 73

Pooecetes gramineus 109 Porphyrio alleni 189 Porphyrio madagascariensis 197 porzana, Porzana 199 Porzana porzana 199 prillwitzi, Pycnonotus 48 princei, Geokichla 305, 306 Prioniturus 353 Probosciger aterrimus 285 procerus, Hemignathus 33 propinqua, Mazaria 56, 58, 59 Psarocolius bifasciatus 342, 343 Psephotellus pulcherrimus 32 Pseudeos fuscata 286 Pseudobulweria rostrata 36 Pseudorectes ferrugineus 288 pseudosimplex, sp. nov., Pycnonotus 49, 52-54, 53 Psittacara icterotis 40 Psittacula xanthops 39 Psittaculirostris desmarestii 286 Psittacus carolinensis 32 Psittacus chrysogaster 40 Psittacus vittatus 39 Psitteuteles goldiei 276, 286 Psittrichas fulgidus 266, 272, 273, 279, 286 Pterodroma arminjoniana 29, 35 Pterodroma defilippiana 29, 35 Pterodroma magentae 29, 35, 36 Ptilinopus bellus 291 Ptilinopus chrysogaster 260, 260-265, 263 Ptilinopus iozonus 283 Ptilinopus nainus 283 Ptilinopus ornatus 283 Ptilinopus perlatus 283 Ptilinopus pulchellus 283 Ptilinopus purpuratus 260 Ptilinopus rarotongensis 264 Ptilinopus superbus 283 Ptiloris 293 Ptiloris magnificus 288 Ptilorrhoa castanonota 287 Ptilotula ornata 168 Pucrasia macrolopha 207, 209, 213 pulchella, Charmosyna 286 pulchellus, Cinnyris 328-332, 330, 331 pulchellus, Nettapus 270, 271, 278, 282 pulchellus, Ptilinopus 283 pulcherrimus, Platycercus 32 pulcherrimus, Psephotellus 32 puniceus, Picus 18 purnelli, Amytornis 229 purpuratus, Ptilinopus 260 purpurea, Ardea 160, 160-163, 161, 189, 196 pusilla, Spizella 105-110, 108 pusilla, Spizella × pallida, Spizella 107 pusio, Micropsitta 274, 286 Pycnonotus blanfordi 54 Pycnonotus brunneus 47, 49, 50, 52-54 Pycnonotus cinereifrons 46, 48-50, 52, 53 Pycnonotus erythropthalmos 47-49, 50, 52, 53 Pycnonotus olivaceus 48 Pycnonotus plumosus 48, 49, 50, 53

Pycnonotus prillwitzi 48 Pycnonotus pseudosimplex, sp. nov. 49, 52-54, 53 Pycnonotus simplex 46, 47, 48, 49, 50, 51, 52, 53, 54 Pycnonotus zeylanicus 48, 49, 50 Pycnopygius ixoides 287 Pycnopygius stictocephalus 276, 287 pygmaeum, Oedistoma 287 Pyrrhura griseipectus 29, 39 querquedula, Anas 198 quoyi, Cracticus 287 raggiana, Paradisaea 288 Rallina tricolor 283 ralloides, Ardeola 161, 189, 190 Ramphocelus carbo 342, 344 rarotongensis, Ptilinopus 264 regius, Cicinnurus 277, 288 reichenovii, Cryptospiza 127-136, 128, 131-133 reichenowi, Pitta 22 reinwardtii, Reinwardtoena 283 Reinwardtipicus validus 18 reinwardt, Megapodius 271 Reinwardtoena crassirostris 315 Reinwardtoena reinwardtii 283 Rhagologus leucostigma 276, 287 Rhinortha chlorophaea 18 Rhipidura atra 276, 288 Rhipidura hyperythra 288 Rhipidura leucophrys 288 Rhipidura leucothorax 288 Rhipidura maculipectus 275, 288 Rhipidura rufidorsa 288 Rhipidura rufifrons 316 Rhipidura rufiventris 288 Rhipidura threnothorax 288 Rhynchofalco 115 Rhynchofalco fusco-coerulescens 115 Rhyticeros plicatus 285 ridleyana, Elaenia 189 rochii, Cuculus 303, 304 roratus, Eclectus 286, 349, 351 rosenbergii, Scolopax 86 rostrata, Pseudobulweria 36 rubiensis, Symposiachrus 275, 277, 289 rubiginosus, Blythipicus 18 ruficollis, Calidris 200, 270, 273, 278, 279, 284 rufidorsa, Rhipidura 288 rufifrons, Rhipidura 316 rufigaster, Ducula 283 rufigula, Gallicolumba 270, 283 rufiventris, Rhipidura 288 rugensis, Metabolus 72 salvadorii, Cryptospiza 127-136, 128, 131-133 sanctus, Todiramphus 285 Sapayoa aenigma 94-98 Sarkidiornis melanotus 197 Saxicola caprata 289 Sceloglaux albifacies 31 scheepmakeri, Goura 290 schistaceus, Thamnophilus 58, 58 schisticeps, Edolisoma 288 schwaneri, Hydrornis 22, 23 scintillata, Chalcopsitta 276, 286

sclateriana, Amalocichla 85, 85-87, 86 sclateri, Lophophorus 207 Scolopax borealis 37 Scolopax rosenbergii 86 Seicercus poliocephalus 292 Seleucidis melanoleuca 275 Seleucidis melanoleucus 277, 288 Sephanoides fernandensis 34 sequoiensis, Turdus 259 Sericornis arfakianus 292 Sericornis beccarii 274, 275, 287 Sericornis nouhuysi 274, 275 Sericornis spilodera 292 Sericornis virgatus 274, 275 severus, Falco 285 sewerzowi, Bonasa 207, 209, 211, 212 shelleyi, Cryptospiza 129 sibirica, Muscicapa 200 silens, Merula 243 silens, Turdus 259 simplex, Geoffroyus 286 simplex, Pachycephala 288 simplex, Pycnonotus 46-54, 47, 50, 53 Sipodotus wallacii 286 Sitta caffra 41 Sittace spixii 39 sloetii, Campochaera 288 solitaria, Tringa 192 solitarius, Ceyx 285 solitarius, Turdus 238, 242, 247 sonneratii, Gallus 367 sordida, Pitta 23, 286 speciosum, Conirostrum 101 spilodera, Sericornis 292 spixii, Cyanopsitta 39 spixii, Sittace 39 Spizella breweri 106, 107 Spizella pallida 105, 108 Spizella pallida × Spizella pusilla 108 Spizella passerina 106, 107 Spizella pusilla 105–110, 108 Spizella pusilla × Spizella pallida 107 spodiopygius, Aerodramus 315 stanleyi, Gallus 370 steerei, Pernis 353 stejnegeri, Akialoa 33 stejnegeri, Hemignathus 33 stephani, Chalcophaps 283 stictocephalus, Pycnopygius 276, 287 Stiltia isabella 284 striata, Amytis 235 striatus, Amytornis 228, 229, 231-236 strigirostris, Didunculus 34 strigirostris, Gnathodon 34 Strigops habroptila 29, 39 sturmii, Ixobrychus 197 subcristata, Aviceda 284 Sula dactylatra 334 sulaensis, Turacoena 157 sula, Sula 334 Sula sula 334 sulcirostris, Phalacrocorax 278, 283

sulphurea, Cacatua 349, 351 sulphurescens, Tolmomyias 101 sumatranus, Corydon 8, 18, 19 sumatranus, Tanygnathus 346-354, 351, 352 superba, Lophorina 277, 292 superbus, Ptilinopus 283 superciliaris, Burhinus 83, 84 superciliosa, Anas 270, 278, 282 svecica, Luscinia 200 swainsoni, Catharus 238, 239, 246, 247, 250, 251, 253, 254, 257, 258 swainsonii, Turdus 258 swainsoni, Turdus 238, 250, 251, 252, 258 sylvia, Tanysiptera 291 Syma megarhyncha 270, 285, 291 Syma torotoro 270, 285 Symposiachrus axillaris 292 Symposiachrus guttula 289 Symposiachrus rubiensis 275, 277, 289 Synallaxis gujanensis 102 szalayi, Oriolus 288 szechenyii, Tetraophasis 207, 209 Tachybaptus novaehollandiae 270, 278, 283 Tachymarptis melba 199 tadorna, Tadorna 198 Tadorna tadorna 198 tahitica, Hirundo 289, 299 Talegalla 266 Talegalla fuscirostris 270, 290 Talegalla jobiensis 271, 272, 282, 290 Tanagra capensis 32 Tanygnathus everetti 346, 351, 352 Tanygnathus lucionensis 346-348, 350, 351 Tanygnathus megalorhynchos 346–348, 350, 351 Tanygnathus sumatranus 346-354, 351, 352 Tanysiptera ellioti 38 Tanysiptera sylvia 291 Taraba major 102 telescopthalmus, Arses 289 temminckii, Gallus 355, 358, 361, 362, 364 temminckii, Tragopan 205, 207, 209, 211, 213 tenebricosa, Tyto 270, 285 tenebrosa, Gallinula 278, 284 tenuirostre, Edolisoma 288 tenuirostris, Numenius 37 Terenotriccus erythrurus 342, 343 terrestris, Trugon 270, 272, 276, 283, 290 Tetraogallus tibetanus 207, 209, 211, 213 Tetraophasis obscurus 211 Tetraophasis szechenyii 207, 209 textilis, Amytis 233 textilis, Amytornis 228, 229, 230, 231, 232, 234, 235 thalassina, Cissa 41 thalassina, Kitta 41 Thamnophilus aethiops 338, 341, 342 Thamnophilus schistaceus 58, 58 theomacha, Ninox 285 threnothorax, Rhipidura 288 thula, Egretta 191 tibetanus, Tetraogallus 207, 209, 211, 213 tinnunculus, Falco 163, 196 Tityra 101

Todiramphus macleavii 285 Todiramphus sanctus 285 Todirostrum maculatum 61, 61 Tolmomyias assimilis 320-324, 321-323 Tolmomyias sulphurescens 101 torotoro, Syma 270, 285 torquata, Hypotaenidia 353 totanus, Tringa 198 Toxorhamphus poliopterus 287 Tragopan temminckii 205, 207, 209, 211, 213 Tregellasia leucops 292 Trichoglossus (Glossopsitta) amabilis 40 Trichoglossus haematodus 286 Tricholaema hirsuta 147 trichroa, Erythrura 289 tricolor, Rallina 283 tridactyla, Galbula 39 tridactyla, Jacamaralcyon 39 Tringa brevipes 270, 273, 278, 279, 284 Tringa erythropus 199 Tringa glareola 192, 193, 195 Tringa nebularia 198 Tringa ochropus 198 Tringa solitaria 192 Tringa totanus 198 trinitatis, Æstrelata 35 tristis, Corvus 289 tristis, Meiglyptes 18 tristissima, Lonchura 276, 290 Trochilus fernandensis 34 Trochilus multicolor 215-227, 217-222 Trochilus nigrivestis 34 trochilus, Phylloscopus 198 tropica, Fregetta 177 Trugon terrestris 270, 272, 276, 283, 290 tschutschensis, Motacilla 200 tukki, Meiglyptes 18 Turacoena manadensis 157 Turacoena sulaensis 157 Turdus aliciae 244, 251 Turdus aonalaschkae 257, 259 Turdus auduboni 259 Turdus audubonii 259 Turdus guttatus 259 Turdus iliacus 200 Turdus minor 238, 240, 257 Turdus mustelinus 238, 248, 249 Turdus nanus 259 Turdus olivaceus 258 Turdus pallasi 259 Turdus pallasii 259 Turdus sequoiensis 259 Turdus silens 259 Turdus solitarius 238, 242, 247 Turdus swainsoni 238, 250, 251, 252, 258

Turdus swainsonii 258 Turdus ustulatus 238-259, 239, 244 Turdus wilsoni 241 Turdus Wilsoni 241 Turdus wilsonii 240, 243, 249 Turnagra capensis 31, 32 Tyto tenebricosa 270, 285 Upupa eremita 36 urbicum, Delichon 198 uropygialis, Pitohui 288 ussheri, Erythropitta 8, 9, 19, 20, 21, 23 ustulata, Hylocichla 258 ustulatus, Catharus 238, 239, 242, 245, 246, 247, 249, 250, 253, 254, 257, 258 ustulatus, Turdus 238-259, 239, 244 validus, Reinwardtipicus 18 Vanellus armatus 197 vanellus, Vanellus 199 Vanellus vanellus 199 vanikorensis, Aerodramus 270, 284, 291, 315 variolosus, Cacomantis 284 varius, Gallus 355-371 varius, Phasianus 355, 356 velata, Philentoma 18 Veniliornis affinis 101 Veniliornis passerinus 340, 341 ventralis, Buteo 38 victoriae, Lamprolia 293 violaceus, Gallus 355, 358, 361, 363 Vireo gracilirostris 189 virgatus, Sericornis 274, 275 viridis, Calyptomena 8, 10 vittata, Amazona 39 vittatus, Psittacus 39 wallacii, Sipodotus 286 weiskei, Hieraaetus 285 whitneyi, Pomarea 73 wilhelminae, Charmosyna 276, 286 wilsoni, Hemignathus 29, 42 wilsoni, Heterorhynchus 42 wilsonii, Merula 251, 252 wilsonii, Turdus 240, 243, 249 wilsoni, Turdus 241 xanthops, Forpus 39 xanthops, Psittacula 39 Xanthotis flaviventer 286 Xanthotis polygrammus 276, 286 Zanclostomus javanicus 18 zeylanicus, Pycnonotus 48, 49, 50 zoeae, Ducula 283 Zonotrichia albicollis 109 Zoothera dixoni 209 Zoothera heinei 292 Zoothera sp. 209 Zosterops atrifrons 289