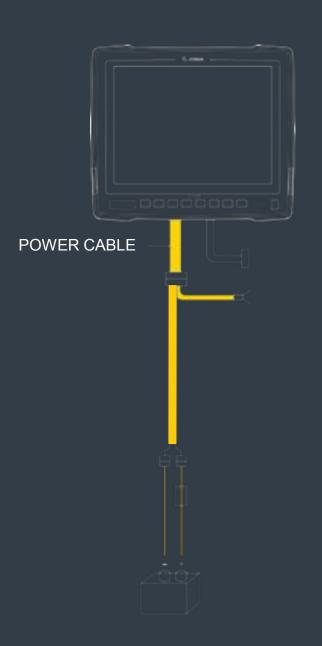


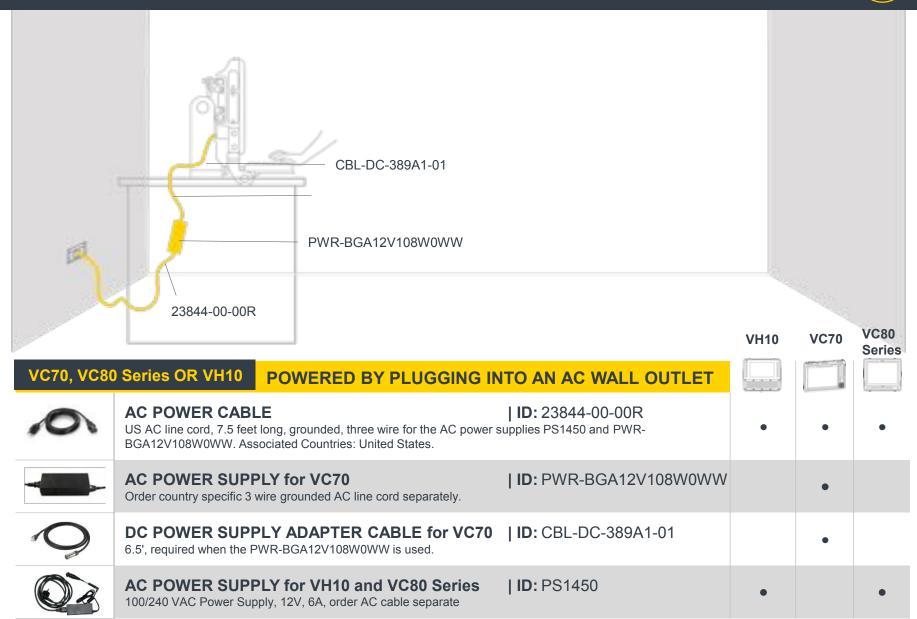
# STEP 1: POWER SUPPLIES AND CABLES (♥)

### CHOOSE FROM MULTIPLE INSTALLATION CASES:

- PLUG INTO AN AC WALL OUTLET
  - VC70, VC80 Series OR VH10 SLIDE 6
- PLUG INTO THE VEHICLE'S DC POWER
  - vc70 SLIDE 7-9









**VEHICLE MOUNT (DC POWER SUPPLY MOUNTED ON THE VC70)** 

Buy both



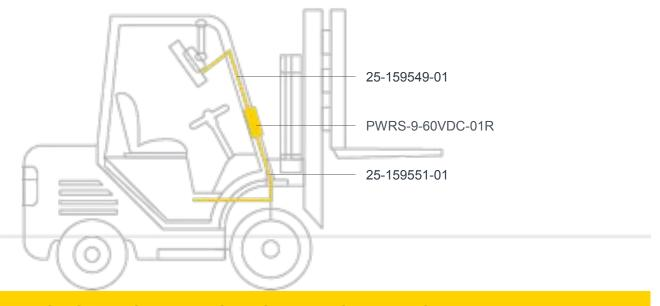
DC POWER SUPPLY | ID: PWRS-9-60VDC-01R

External DC Power supply, VC70, 9-60VDC Requires 25-159551-01 fused DC power cable to vehicle battery

0

**DC POWER CABLE** | **ID**: 25-159551-01

Cable, external 9-60V DC power supply to vehicle battery, 10', includes fuse, VC70. Required for the PWRS-9-60VDC-R



## **VEHICLE MOUNT (DC POWER SUPPLY NOT MOUNTED ON THE VC70)**



## **EXTENSION CABLE | ID: 25-159549-01**

Cable, external power supply to VC70 extender. 6.5', VC70. Required when the PWRS-9-60VDC-01R is not mounted on the back of the VC70.



## DC POWER SUPPLY | ID: PWRS-9-60VDC-01R

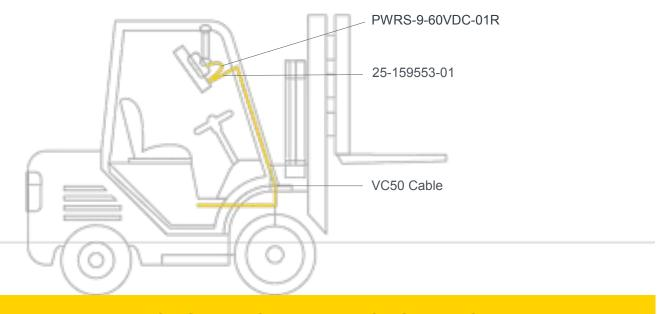
External DC Power supply, VC70, 9-60VDC Requires 25-159551-01 fused DC power cable to vehicle battery



### **DC POWER CABLE** | **ID**: 25-159551-01

Cable, external 9-60V DC power supply to vehicle battery, 10', includes fuse, VC70. Required for the PWRS-9-60VDC-R

Buy all of these



VEHICLE MOUNT (WHEN REPLACING THE VC50 AND REUSING THE VC50 DC POWER CABLE)

Buy both



DC POWER SUPPLY

| **ID**: PWRS-9-60VDC-01R

External DC Power supply, VC70, 9-60VDC Requires 25-159551-01 fused DC power cable to vehicle battery



POWER ADAPTER CABLE | ID: 25-159553-01

Cable, external power supply to existing VC5090 power cable (25-71919-03R or 25-71919-04R), includes fuses, 2', VC70



**VEHICLE MOUNT (POWER SUPPLY IS INSIDE THE COMPUTER)** 

Pick one



DC POWER CABLE | ID: CA1210

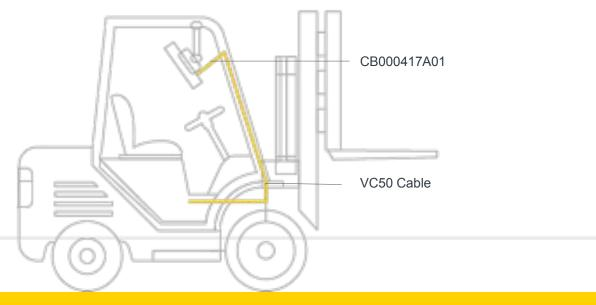
Power Extension Cable, DC, 6', waterproof



DC POWER CABLE | ID: CA1220

Power Extension Cable DC, 6', waterproof - Includes Screen Blanking feature





VEHICLE MOUNT (WHEN REPLACING VC50 AND REUSING THE VC50 DC POWER CABLE)



POWER ADAPTER CABLE | ID: CB000417A01

DC Power Adapter to VC50



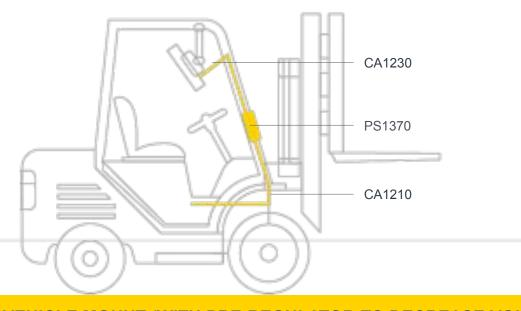


VEHICLE MOUNT (WHEN REPLACING VC70 AND REUSING THE VC70 DC POWER CABLE)



POWER ADAPTER CABLE | ID: CB000416A01

DC Power Adapter to VC70



VEHICLE MOUNT (WITH PRE-REGULATOR TO DECREASE VOLTAGE - FOR TRUCKS WITH BATTERIES GREATER THAN 48V)



DC POWER CABLE | ID: CA1230

DC Power Adapter to VC70



PRE-REGULATOR | ID: PS1370

Pre-Regulator, 19 - 90 VDC in, 15 VDC out, 90 W



DC POWER CABLE | ID: CA1210

Power Extension Cable, DC, 6', waterproof

Buy all three





VEHICLE MOUNT (WHEN REPLACING A HONEYWELL/LXE VC AND REUSING THE DC POWER CABLE)



**POWER ADAPTER CABLE | ID:** A9169798

Adapter CPC to LXE/Honeywell VX8, VX9, VM1, VM2 AND VM3 DC Power Extension Cable



POWER AND SCREEN BLANKING ADAPTER CABLE | ID: A9169801

Adapter CPC and serial to LXE VX8 and VX9 DC Power Extension and Screen Blanking Cable



## STEP 2: MOUNTS (1)

YOUR MOUNTING OPTIONS DEPEND ON YOUR COMPUTER.

FOR THE VH10 AND VC80 Series
CHOOSE BETWEEN THE FOLLOWING:

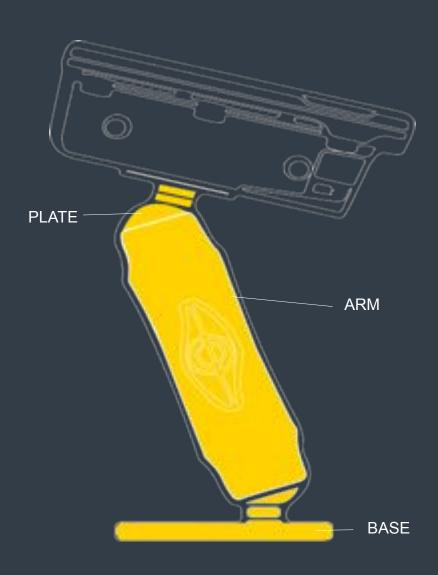
SLIDES 16 AND 17

- RAM MOUNT
- QUICK-RELEASE MOUNT
- ADAPTER BRACKET FOR 82XX MOUNTS
- ADAPTER BRACKETS FOR LEGACY VCs

FOR THE VC70, CHOOSE ONE: ——— SLIDE 18

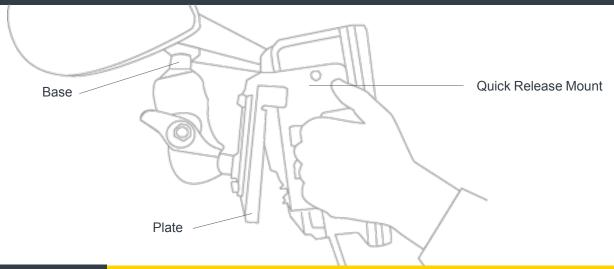
- RAM MOUNT
- U MOUNT
- ADAPTER BRACKET FOR VC50 MOUNT

YOU CAN ALSO SELECT A RAM FIXED ———— SLIDE 19 MOUNT BASED ON YOUR VEHICLE THAT WORKS WITH THE VH10, VC70, VC80 AND VC80x.









FOR THE VH10 OR VC80 Series

DO YOU NEED A RAM MOUNT, A QUICK RELEASE MOUNT, OR ADAPTERS TO OLD 82XX MOUNTS?



QUICK RELEASE MOUNT | ID: MT4200

Quick release mount. Attaches to the side of the computer and includes Mounting Plate (MT4205) that attaches to forklift.



PLATE | ID: MT4205

Mounting plate for MT4200, Quick Release Mount, needed if you have one computer for multiple trucks



ADAPTER BRACKET | ID: MT4210

Adapter bracket kit for the older 82XX mounts



PLATE | ID: MT3501

VESA plate (for 4" or 12" RAM arm), Can also be attached to Quick Release Mount Plate (MT4205)



**BASE** | **ID**: MT4510

RAM 2"x3" rectangular base with 2.25" rubber ball. Can be attached directly to VH10, VC80 and VC80x









### FOR THE VH10 OR VC80 Series

DO YOU REPLACE A LEGACY ZEBRA OR HONEYWELL/LXE VC?



### **ADAPTER FOR VC50 U-MOUNT**

ID: MNT-VC80-ADPA1-1

The adapter brackets for the VC50 U-Mount can be used to replace a VC50 by a VH10, VC80 or a VC80x and reuse the existing U-Mount.



### U-MOUNT, WITH VC70 U-MOUNT HOLE PATTERN

ID: KT-U-MOUNT-VC80-R

The VC80 Series U-Mount is smaller than the one for the VC50 and has several mounting holes which allow drop-in replacements of VC70, and DLoG U-Mounts. It provides step less tilting of the VC and comes with the VC50 adapters.



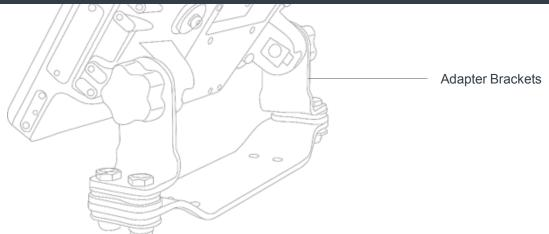
#### ADAPTER FOR HONEYWELL U-MOUNT

IID: MNT-VC80-ADPB1-1

The adapter brackets for the Honeywell U-Mount can be used to replace a Honeywell/LXE VC by a VH10, VC80 or a VC80x and reuse the existing U-Mount (Honeywell part number VM1010BRKTKIT).







FOR THE VC70

DO YOU NEED A RAM MOUNT, AN U MOUNT, OR ADAPTER BRACKETS TO THE VC50 U MOUNT?



RAM MOUNT | ID: RAM-D-2461U-MOTO7

RAM bridge with RAM-D-2461U RAM MOUNT, D (2.25"") size ball with screws. Including screws to mount the PWRS-9-60VDC-01R External DC Power Supply. Used when replacing equipment already mounted with RAM mounts



RAM MOUNT | ID: RAM-D-2461U-MOTO7B

RAM-D-2461U RAM MOUNT, D (2.25") size ball with screws. Used when the PWRS-9-60VDC-01R External DC Power Supply has to be mounted away or when AC power supply is used. Used when replacing equipment already mounted with RAM mounts



**U MOUNT** | **ID**: KT-U-MOUNT-VC70-R

U mount, VC70, with mounting hardware



ADAPTER BRACKET | ID: KT-VC50ARM3-VC70-R

2 mount adapter arms for VC50 bracket, 3.5", with bolts



ADAPTER BRACKET | ID: KT-VC50ARM7-VC70-R

2 mount adapter arms for VC50 bracket, 7", with bolts





### **VC70, VC80 Series & VH10**

DEPENDING ON THE VEHICLE, BELOW ARE THE RAM FIXED MOUNTING OPTIONS TO THE COMPUTER AND/OR THE VEHICLE.



**ARM** | **ID**: MT4301 RAM mount, 4" arm



**ARM** | **ID**: MT4302

RAM mount, 12" arm



**PLATE | ID: MT3501** 

VESA plate (for 4" or 12" RAM arm), Can also be attached to Quick Release Mount Plate (MT4205)



**PLATE | ID:** MT3502

Round plate (for 4" or 12" RAM arm), Uses smaller footprint than MT3501 VESA Plate



**BASE** | **ID**: MT3505

Clamp base (for 4" or 12" RAM arm), 2" max. width



**BASE** | **ID**: MT3507

Clamp base (for 4" or 12" RAM arm), 3" max. width



**BASE** | **ID**: MT3509

Rail base (for 4" or 12" RAM arm), 1-1/4" to 1-7/8"



**BASE** | **ID**: MT3510

Rail base (for 4" or 12" RAM arm), 2" to 2 1/2"



**BASE | ID:** MT4510

RAM 2"x3" rectangular base with 2.25" rubber ball



## STEP 3: SCANNERS (F)



WHEN SHOPPING FOR SCANNER CABLES, CHOOSE BETWEEN COILED OR STRAIGHT FOR YOUR SCANNER AND BETWEEN A RS232 OR USB PLUG.

SCANNER CABLES FOR **DS36XX** 

SLIDE 21

SCANNER CABLES FOR LS/DS 34XX/35XX

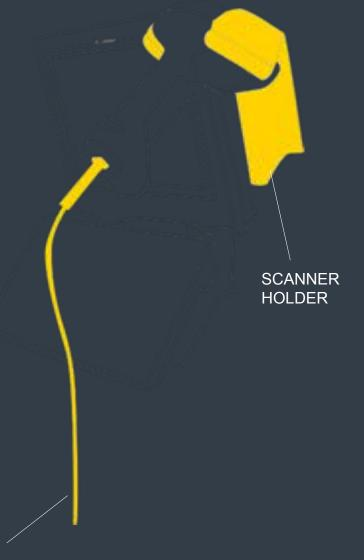
SLIDE 22

SCANNER HOLDERS INCLUDE

SLIDE 23

- UNIVERSAL OPTIONS
- SOLUTIONS FOR LS34X8ER AND LS35X8ER
- THERMOTRAZ HEATED

**SCANNER CABLE** 



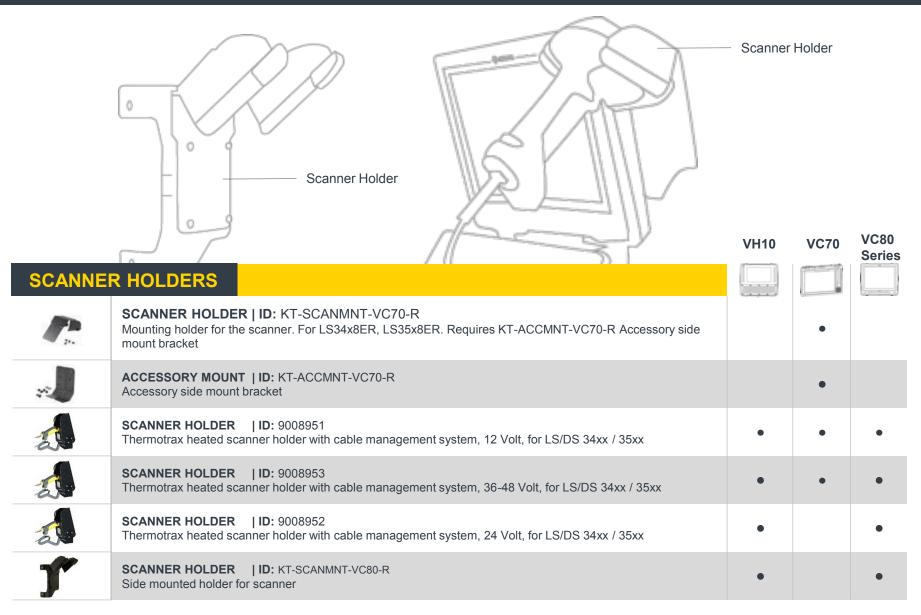




		VH10	VC70	VC80 Series
DS36XX	SCANNER CABLES			
	RS232   ID: CBA-RF3-C09ZAR Cable - RS232: DB9 Female Connector, 9ft. (2.8m) Coiled, Power Pin 9, TxD on 2, True Converter, -30C		•	
	SHIELDED USB   ID: CBA-UF2-C12ZAR Cable - Shielded USB: Series A Locking Connector for VC70, 12', Coiled, -30C		•	
	RS232   ID: CBA-R71-C09ZAR Cable - RS232: DB9 Female Connector, 9ft (2.8m) Coiled, Power Pin 9	•		•
	RS232   ID: CBA-RF2-C09ZAR Cable - RS232: DB9 Female Connector, 9ft (2.8m) Coiled, Power Pin 9, -30C	•		•
0	SHIELDED USB   ID: CBA-U46-S07ZAR Cable - Shielded USB: Series A Connector, 7ft. (2m), Straight, BC 1.2	•		•
	SHIELDED USB   ID: CBA-U47-S15ZAR Cable - Shielded USB: Series A Connector, 15ft. (4.6m), Straight, BC 1.2	•		•
	SHIELDED USB   ID: CBA-UF1-S07ZAR Cable - Shielded USB: Series A Connector, 7ft. (2m), Straight, BC 1.2, -30C	•		•
LS/DS 34	XX/35XX SCANNER CABLES			
	SHIELDED USB   ID: 25-159548-01 Cable - Shielded USB: Series A Locking Connector for VC70, 12', Coiled, -30C		•	
	RS232   ID: CBA-R46-C09ZBR Cable - RS232: DB9 Female Connector, 9ft. (2.8m) Coiled, Power Pin 9, TxD on 2, True Converter		•	
	RS232   ID: CBA-R49-C09ZAR Cable - RS232: DB9 Female Connector, 9ft. (2.8m) Coiled, Power Pin 9, TxD on 2, True Converter, Low Temp -30C		•	
	RS232   ID: CBA-R37-C09ZAR Cable - RS232: DB9 Female Connector, 9ft (2.8m) Coiled, Power Pin 9	•		•
	USB   ID: CBA-U09-C15ZAR Cable - USB: Series A Connector, 15ft. (4.6m) Coiled	•		•
	SHIELDED USB   ID: CBA-U01-S07ZAR Cable - Shielded USB: Series A Connector, 7ft. (2m), Straight, BC 1.2	•		•
	SHIELDED USB   ID: CBA-U10-S15ZAR Cable - Shielded USB: Series A Connector, 15ft. (4.6m), Straight, BC 1.2	•		•









## STEP 4: KEYBOARDS

WHILE THE VH10 HAS A BUILT-IN KEYBOARD, THE VC70 AND VC80 Series GIVE YOU MULTIPLE OPTIONS.

 VC80 Series
 KEYBOARDS

 VC70 KEYBOARDS
 SLIDE 25

 IKey KEYBOARDS
 SLIDE 26





## VC80 Series

## **KEYBOARDS, CABLES AND MOUNTING OPTIONS**



KEYBOARD | ID: KYBD-AZ-VC-01

VC USB Keyboard AZERTY



KEYBOARD | ID: KYBD-QW-VC80-S-1

USB Keyboard QWERTY with 22 cm cable for VC80/VC80x



KEYBOARD | ID: KYBD-QW-VC80-L-1

USB Keyboard QWERTY with 300 cm cable for VC80/VC80x



**KEYBOARD CABLE | ID:** CBL-VC80-KBUS1-01 22 cm VC80 Series USB cable for heated Keyboard



**KEYBOARD CABLE | ID:** CBL-VC80-KBUS2-01 300 cm VC80 Series USB cable for heated Keyboard



KEYBOARD | ID: KYBD-NU-VC70-03R

USB Keyboard QWERTY with 300 cm y-cable for VC70 Freezer



KEYBOARD TRAY | ID: KT-KYBDTRAY-VC70-3

QWERTY/AZERTY Keyboard mounting tray. Includes tilting arms, knobs and screws.



KEYBOARD SIDE MOUNT BRACKET | ID: KT-KYBDMNT-VC70-R

Function/Numeric keypad side mount bracket





## **KEYBOARDS, CABLES AND MOUNTING OPTIONS**



KEYBOARD | ID: KYBD-AZ-VC-01

**VC USB Keyboard AZERTY** 



KEYBOARD | ID: KYBD-QW-VC70-S-1

USB Keyboard QWERTY with 18 cm cable for VC70



KEYBOARD | ID: KYBD-QW-VC70-L-1

USB Keyboard QWERTY with 300 cm cable for VC70



KEYBOARD | ID: KYBD-QW-VC70F-S-1

USB Keyboard QWERTY with 37 cm y-cable for VC70 Freezer



KEYBOARD | ID: KYBD-QW-VC70F-L-1

USB Keyboard QWERTY with 300 cm y-cable for VC70 Freezer




KEYBOARD CABLE | ID: CBL-VC70-KBUS1-01

18 cm VC70 USB cable for heated Keyboard



KEYBOARD CABLE | ID: CBL-VC70-KBUS2-01 300 cm VC70 USB cable for heated Keyboard





KEYBOARD CABLE | ID: CBL-VC70-KBUS4-01 37 cm VC70 USB & RS232 Y-cable for heated Keyboard



KEYBOARD CABLE | ID: CBL-VC70-KBUS4-01

300 cm VC70 USB & RS232 Y-cable for heated Keyboard



KEYBOARD | ID: KYBD-NU-VC70-03R

USB Keyboard QWERTY with 300 cm y-cable for VC70 Freezer



KEYBOARD TRAY | ID: KT-KYBDTRAY-VC70-3

QWERTY/AZERTY Keyboard mounting tray. Includes tilting arms, knobs and screws.




KEYBOARD SIDE MOUNT BRACKET | ID: KT-KYBDMNT-VC70-R

Function/Numeric keypad side mount bracket







VC70 & VC80 Series	iKey KEYBOARDS
	KEYBOARD   ID: 9010376 iKey Keyboard, English, backlight, USBCable - RS232: DB9 Female Connector, 9ft. (2.8m) Coiled, Power Pin 9, TxD
	KEYBOARD   ID: 9010377 iKey Keyboard, English, color, USB
 	KEYBOARD   ID: SLK-101-M-USB-3F

iKey Keyboard, 101 keys (12 Function keys), large numeric pad, backlight, USB

Zebra Confidential: For Internal Use Only

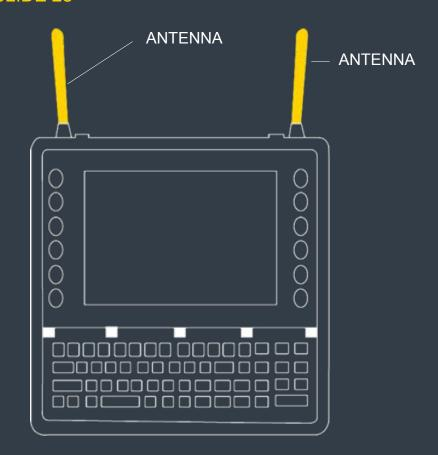


## **STEP 5: ANTENNAS** (\$\sigma\$)

## YOUR OPTIONS OF ANTENNAS ARE WIDE: —— SLIDE 28

- WIFI VC70, VC80 Series & VH10
- NARROWBAND VH10 ONLY
- GPS VC80 Series ONLY
- RIGHT-ANGLE ADAPTER FOR INSTALLATIONS WITH LITTLE OVERHEAD SPACE – VC70, VC80 Series & VH10





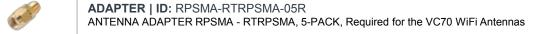




## HERE'S A LIST OF ANTENNAS AND CONNECTIVITY FOR YOU TO CHOOSE FROM

ALL VCS	ANTENNAS & CONNECTIVITY FOR WIFI
I IL	ANTENNA   ID: 20667-002 Whip antenna (stubby), 802.11 b/g - dipole 2 dBi reverse polarity SMA connector Antenna, dual band, 802.11 a/b/g/n, 2 dBi, RPSMA connector, magnetic mount, 2.9m, WiFi
8+	ANTENNA   ID: AN2010 Antenna, dual band, 802.11 a/b/g/n, 2 dBi, RPSMA connector, magnetic mount, 2.9m, WiFi
1	ANTENNA   ID: AN2020 Antenna, 2.4 GHz, 802.11 b/g, 5 dBi, RPSMA connector, magnetic mount, 2.9m
	ANTENNA   ID: AN2030 Whip antenna (stubby), dual band, 802.11 a/b/g/n, 2.4GHz 2dBi, 5GHz 3.7 dBi, RPSMA connector, WiFi
VC70	ADAPTERS FOR VC70 TO ATTACH EXTERNAL WIFLANTENNAS WITH RPSMA CONNECTOR

## ADAPTERS FOR VC70 TO ATTACH EXTERNAL WIFI ANTENNAS WITH RPSMA CONNECTOR



ANTENNIAS & CONNECTIVITY FOR WIEL

ADAPTER | ID: RPSMA-RTRPSMA-10R
ANTENNA ADAPTER RPSMA - RTRPSMA, 10-PACK, Required for the VC70 WiFi Antennas





**VH10** 

### **ANTENNAS & CONNECTIVITY FOR NARROWBAND**



**ANTENNA | ID:** 9009801

Antenna, Narrow Band 1/4 wave, 406-512 MHz 6" NB



**MOUNT** | **ID**: 9009792

Mount, Magnetic, for Narrowband, antenna, SMA, 12' cable

VC80 / VC80x

### **ANTENNA FOR GPS**



**ANTENNA | ID:** RPSMA-RTRPSMA-05R GNSS antenna, magnetic mount, 2.9 m cable

**ALL VCS** 

## RIGHT ANGLE ADAPTER FOR INSTALLATIONS WITH LITTLE SPACE OVERHEAD, ALL VCS



RIGHT ANGLE ADAPTER | ID: AR1000 Right Angle SMA reverse polarity plug-jack Adapter



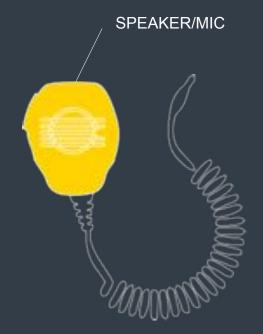
## STEP 6: VOICE



SELECT FROM TURNKEY KITS OR VOICE ACCESSORIES À LA CARTE.

YOUR VOICE OPTIONS — SLIDE 31

VOICE







		VH10	VC70	VC80 Series
VOIC	E CONTRACTOR OF THE CONTRACTOR			
	MICROPHONE KIT   ID: KT-MIC-01R This bundle includes the VC70 External PTT mic, the Motorola HMN1089B Water-resistant Palm Microphone or equivalent and the KT-ACCMNT-VC70-R Accessory Side mount bracket.		•	
ي	MICROPHONE   ID: HMN1089B Push-To-Talk Hand Microphone, GCAI connector, Water Resistant		•	
	SIDE MOUNT   ID: KT-ACCMNT-VC70-R Accessory Side mount bracket		•	
	SPEAKER KIT   ID: KT-SPKR-01R This bundle includes the External speaker, the Motorola HSN4039A 13 Watt water-resistant loudspeaker and the 25-159552-01 VC70 external speaker adapter cable.		•	
	SPEAKER   ID: HSN4040A External speaker, Motorola HSN4040A 13 Watt water-resistant loudspeaker. Requires 25-159552-01		•	
	INTERFACE CABLE   ID: 25-159552-01 Speaker cable adapter, for HSN4040A, VC70. Required to connect the HSN4040A external speaker.		•	
	SPEAKER/MIC   ID: M1000 Speaker/Mic with push-to-talk function	•		•



## STEP 7: MISCELLANEOUS (#)

DON'T FORGET TO CONSIDER THESE: —— SLIDE 33

- STYLUS
- SCREEN PROTECTOR
- CAN BUS CABLE
- USB TO ETHERNET ADAPTER







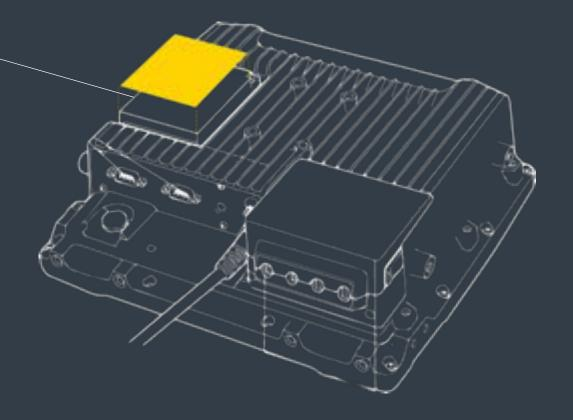
		VH10	VC70	VC80 Series
MISCELLANEOUS				
	ID: SL0001 Stylus and Stylus Holder	•	•	•
	ID: VA6200 Screen Protector Pack of 3	•		
	ID: KT-SPRTCT-VC70-05R Screen Protector Pack of 5		•	•
0	ID: CA1300 Screen blanking cable (DB9 to open wires)	•		•
O.	ID: CB-000433-01 CAN Bus Cable (RJ45 to Deutsch)			•
- Res	ID: WA4070 USB to Ethernet Adapter	•		
	ID: 25-159547-01 Cable DB15M to DB9M, for COM2		•	
	ID: SG-VC70-VISR1-01 VC70 Sun Visor mountable with cut out wing.		•	



## STEP 8: SERVICE PARTS

STOCK UP ON THESE ESSENTIAL SPARE PARTS: —— SLIDE 35

- TOOL KIT
- KEYPADS
- TOUCH SCREENS
- SPARE BATTERY





		VH10	VC70	VC80 Series
SERVICE PAR	RTS			
	ID: AL1001 QWERTY Keypad	•		
	ID: AL1002 AZERTY Keypad	•		
	ID: AL2002 Front with standard touch screen and function keys	•		
	ID: AL2002 Front with heated touch screen and function keys	•		
	ID: ST2000 Modular Services Kit	•		•
	ID: KT-VC80-BTRY1-01 Spare Battery			•
	ID: KT-VC80-SCRH1-01 Front with Touch Screen (heated)			•
	ID: KT-VC80-SCRN1-01 Front with Touch Screen (non-heated)			•
D.//	ID: BTRY-VC70IAB00 Spare Battery		•	
	ID: KYBD-QW-VC-01 QWERTY Spare Elastomer for VC USB Keyboard		•	•
	ID: KYBD-AZ-VC-01 AZERTY Spare Elastomer for VC USB Keyboard		•	•