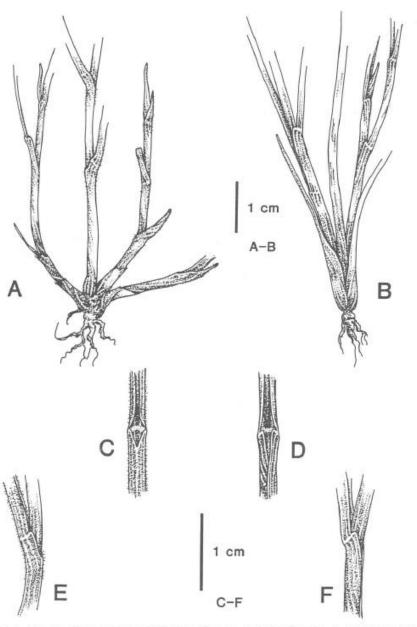
A Study of Festuca ovina agg. In Ireland

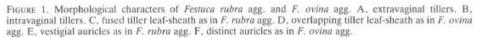


Introduction

- Festuca ovina agg. (Sheep's-fescue).
- Evolutionarily, ecologically and economically important group.
- c. 100 species in Europe, 9 in Britain, 5 in Ireland (more than half of the c. 170 species of *Festuca* in Europe) (Kerguélen & Plonka 1989, Markgraf-Dannenberg 1980).
- Within subgenus *Festuca*, the group comprises species with characteristic intravaginally branching tillers (Fuente *et al.* 2001).

Stace *et al.* (1992)





Polyploidy

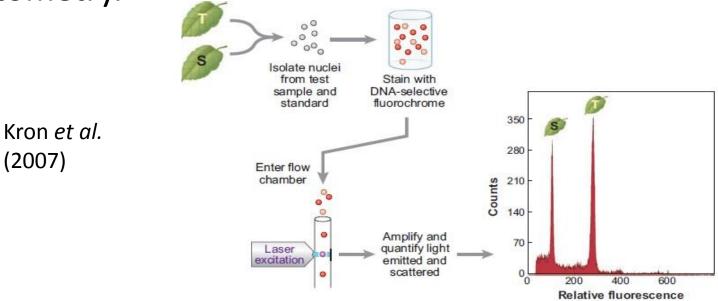
- Polyploid complex group.
- A "complex of intergrading cytological and ecological races for which suitable discriminating morphological characters are not readily available" Cope and Gray (2009).
- Base chromosome number = 7
- Wilkinson and Stace (1991) stated that "about 33% of the species in the aggregate counted are diploid, 38% tetraploid, 25% hexaploid and 4% octoploid".
- A decaploid has since been discovered, *Festuca summilusitana* Franco & Rocha Afonso, in the Serra da Estrela in central Portugal and in the northeastern ranges of the Iberian Peninsula (Fuente *et al.* 2001).

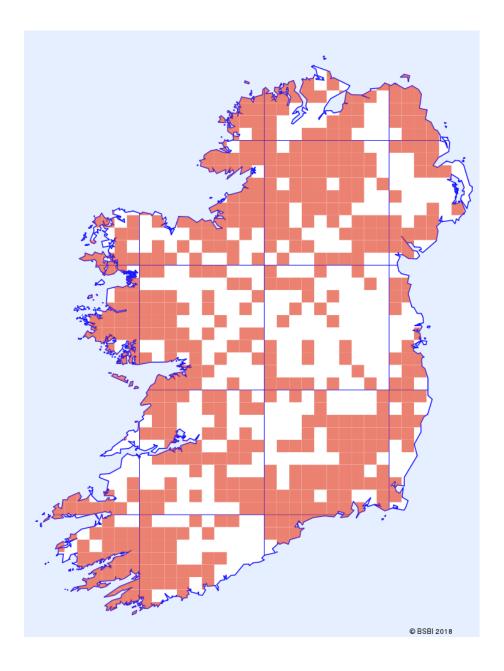
THE PROJECT

- Broad-scale collection and screening approach 40 samples collected across Ireland.
- Followed by morphological and cytological analysis chromosome counting and flow cytometry.

(2007)

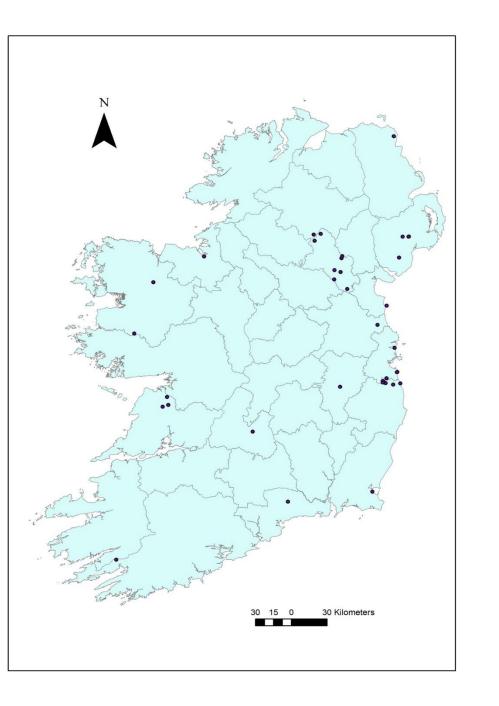
• DNA barcoding.

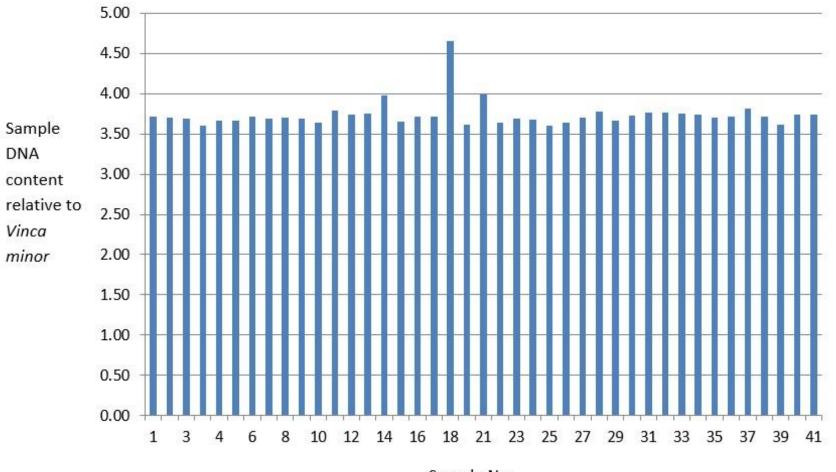




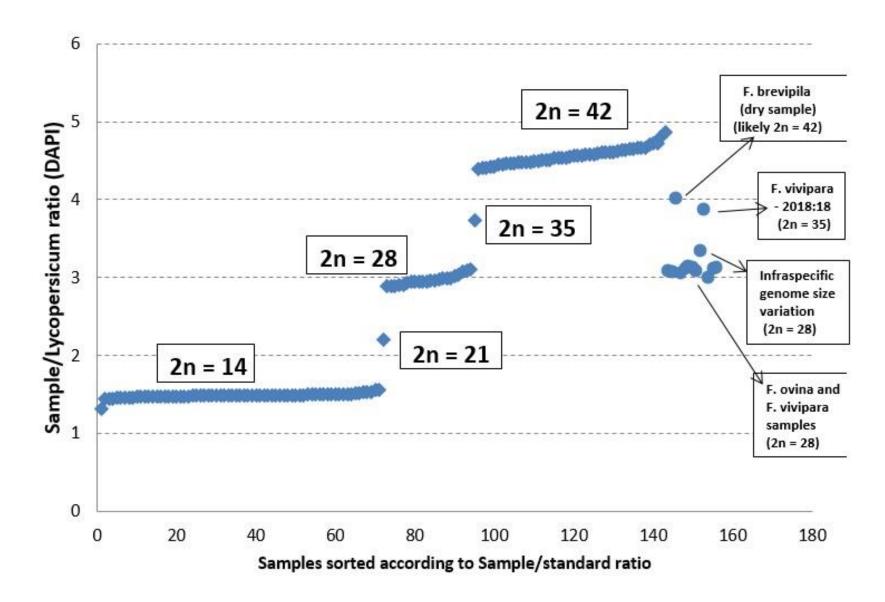
RESULTS

Thanks in particular go to Ralph Sheppard, Stephen Ward, David McNeill, Clare Heardman, Declan Doogue and David Nash, for collecting fresh material for me from across the island.

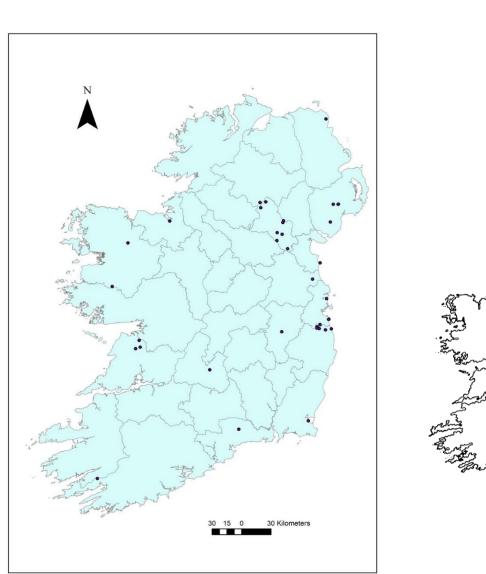


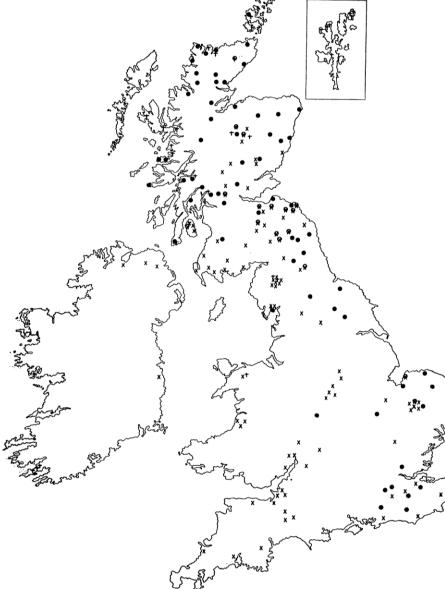


Sample No.



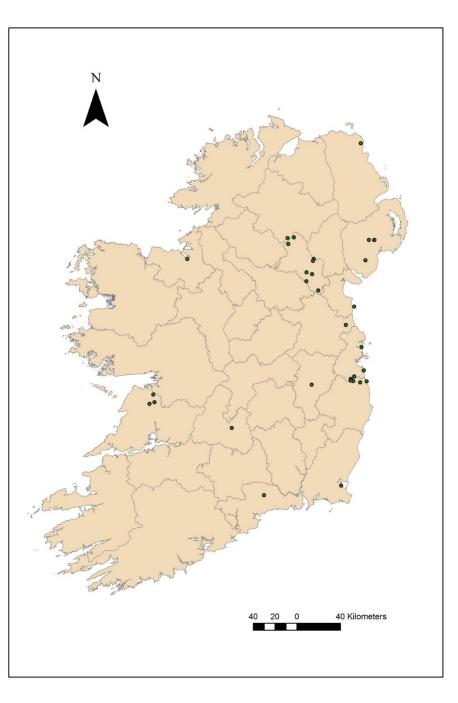
Ratios of different ploidy levels of Festuca valesiaca s.l. (blue squares) compared with a subset (13 samples) of Irish Festuca ovina agg. samples (blue circles), relative to the internal standard Lycopersicum esculentum. Festuca valesiaca s.l. and Festuca ovina s.l. are very closely related and have more or less identical genetic content, so they can be compared with one another in terms of ploidy evaluation. Festuca valesiaca s.l. counts were analysed by Petr Šmarda for a study of the Festuca ovina agg. as part of an upcoming Flora of Ukraine, data from Bednarska & Šmarda, unpublished; figure and data reproduced with permission of Petr Šmarda.





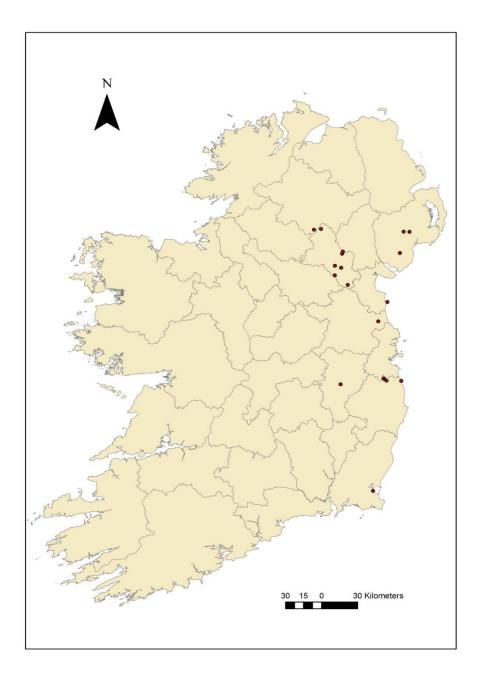
Watson (1958) – black circles are diploids, x symbols are tetraploids, + symbols are viviparous, circles with an arrow at base are mixed diploids and tetraploids

- *Festuca ovina* s.s. tetraploid (2n = 28).
- 2 or 3 subspecies known in Ireland,
- subsp. *hirtula* and subsp. *ophioliticola*.
- The diploid (2n = 14) subsp. *ovina* remains enigma – likely rare.




Festuca ovina subsp. hirtula

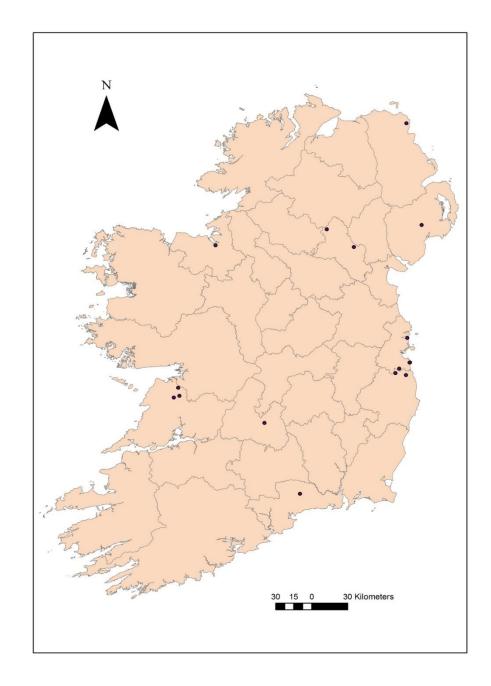


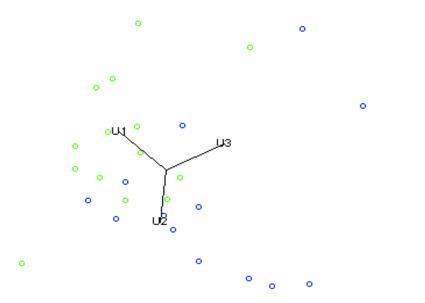


Festuca ovina subsp. *ophioliticola*

var. ophioliticola and var. hibernica

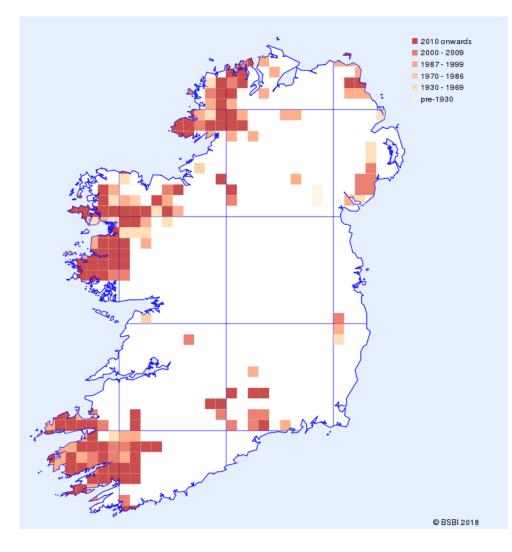






Rotating plot of the 3 most significant axes of variance in the *Festuca ovina* s.s. morphological data. Blue dots indicate those samples which were determined morphologically as *Festuca ovina* subsp. *ophioliticola* and green for subsp. *hirtula*. There is clearly some overlap between the two subspp.

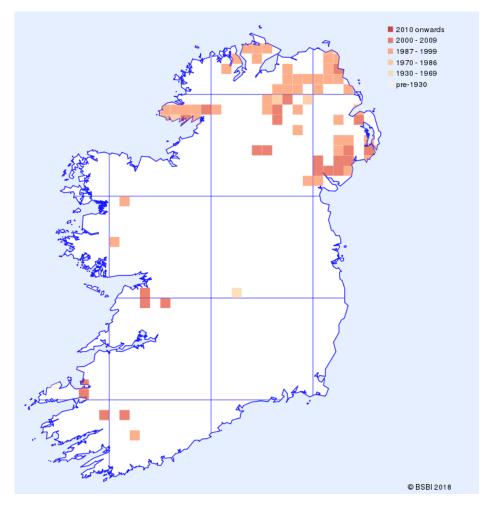
- Festuca vivipara
- Strongly favours areas of high rainfall and low sunshine – Atlantic & Arctic coast of Europe, and mountainous areas, e.g. the Alps (Wilkinson & Stace 1991).
- Triploid (2n = 21) and tetraploid (2n = 28).
- New pentaploid (2n = 35) population discovered in Mayo – only otherwise known in Tatra Mountains of Poland/Slovakia!



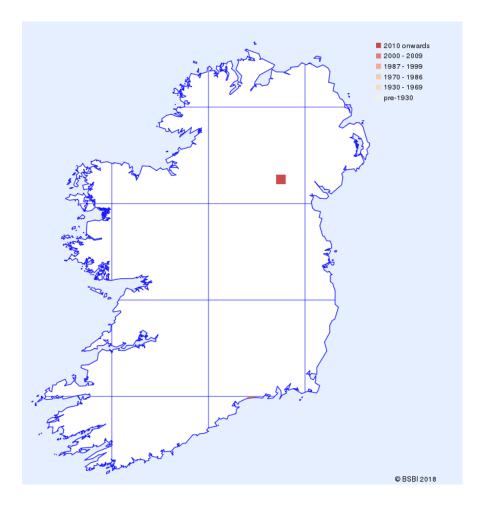


Pontoon, W Mayo (H27)

- Festuca filiformis
- Diploid (2n = 14).
- Largely distributed in the north and west of Ireland – very likely over-recorded for *Festuca ovina* subsp. *hirtula* and perhaps also subsp. *ovina*.

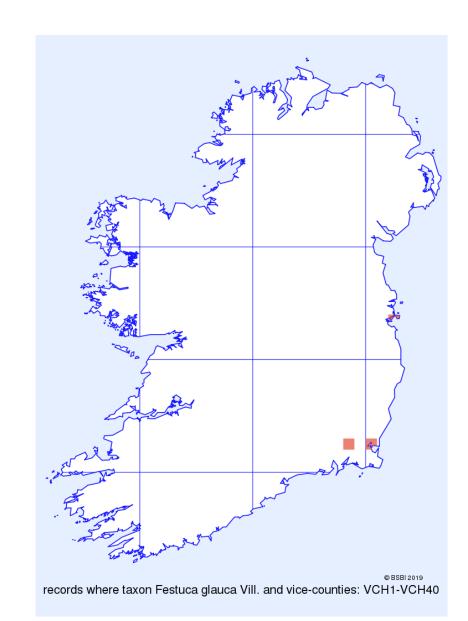


- Festuca brevipila
- Hexaploid (2n = 42)
- Neophyte
- Currently very rare in Ireland –
 Monaghan (H32) and Waterford (H6)
- May well be under-recorded





- Festuca glauca
- Hexaploid (2n = 42)
- Neophyte
- Currently very rare in Ireland
- Possibly under-recorded



• DNA barcoding still ongoing...

1. Awns usually more than 1.2 mm and often more than 1.6 mm; leaves sometimes strongly pruinose, with 5-9(10) veins, with 4(-6) grooves on adaxial surface, usually with bulliform cells; up to 84% of stomata and prickles with accompanying silica cells 2
 Awns usually less than 1.2 mm and rarely more than 1.6 mm; leaves subpruinose or not pruinose, with 5-7 veins, with 2(-4) grooves on adaxial surface, rarely with bulliform cells; less than 30% of stomata and prickles with accompanying silica cells
2. Pedicels 1.2-2.8mm; spikelets 6.1-8.5mm; lemmas with awns 1.2-2.6mm; leaves not or slightly glaucous, with abaxial sclerenchyma in 3 main islets; 2n = 42
2. Pedicels 0.3-0.5(0.8)mm; spikelets 5.4-7mm; lemmas with awns 0.5-1.5mm; leaves usually very glaucous, with abaxial sclerenchyma ± continuous; 2n = 42
3. Spikelets proliferating; sexual florets usually absent but if present with lemmas 3.4-4.2 mm and lacking awns or with awns up to 0.2 mm; 2n = 21,28,35
 Spikelets not proliferating, only rarely containing some pseudoviviparous bulbils; sexual florets with lemmas 2.5-4.9 mm and with awns 0-1 mm
4. Spikelets up to 5.2(5.5) mm; lemmas up to 3.2(3.5) mm; awns 0-0.3(0.6) mm; leaves glabrous; 2n = 14
 4. Spikelets more than 5.2 mm; lemmas more than 3.2 mm; awns (0)0.2-1(1.6) mm; leaves hairy at base or glabrous (<i>F. ovina</i> s.s.)
 Spikelets 5.3-6(6.3) mm; lemmas 3.3-3.9 mm; 5-7 veins in leafblades; principally of acidic substrates
 Spikelets (5.5)5.9-7(7.5) mm; lemmas (3.6)3.8-4.6(4.9) mm; (5-) 7 veins in leaf-blades; principally of calcareous substrates
6. Awns (0)0.2-0.6(0.8) mm; leaf-blades usually hairy at base; lemmas usually hairy; stomata (30)31.5-34(37) μm; 2n = 28 F. ovina subsp. hirtula
 6. Awns (0)0.4-1(1.2) mm; leaf-blades and lemmas usually glabrous or scabrid; stomata (25)27.5-31.5(35) μm; 2n = 14
7. Awns (0)0.5-1(1.6) mm; leaf-blade diameter (0.45)0.5-0.7; 2n = 28 F. ovina subsp. ophioliticola var. ophioliticola
7. Awns 0-0.3(0.4) mm; leaf-blade diameter 0.39-0.59 mm; 2n = 28 F. ovina subsp. ophioliticola var. hibernica

Key to Irish Taxa – adapted from the keys in Stace (2019) and Wilkinson & Stace (1991)

alexisfitzgerald434@gmail.com

References

- Euro+Med (2018). Festuca ovina. Published online, Botanic Garden and Botanical Museum Berlin-Dahlem. Available at: <u>http://ww2.bgbm.org/EuroPlusMed/PTaxonDetail.asp?NameCache=Festuca%20ovina</u>. Searched on: 18/07/2018.
- Fuente, V. de la, Ferrero, L.M. & Ortúñez, E. (2001). Chromosome counts in the genus *Festuca* L. section *Festuca* (Poaceae) in the Iberian Peninsula. *Botanical Journal of the Linnean Society* **137**: 385-398.
- Kerguélen, M. & Plonka, F. (1989). Les *Festuca* de la flore de France. *Bulletin de la Societe Botanique du Centre-ouest, Nouvelle Serie, num. spec.* **10**: 1-368.
- Kron, P. Suda, J. & Husband, B.C. (2007). Applications of flow cytometry to evolutionary and population biology. *Annual Review of Ecology, Evolution, and Systematics* **38**: 847-76.
- Markgraf-Dannenberg, I. (1980). *Festuca*, in: Tutin, T.G., Heywood, V.H., Burges, N.A., Valentine, D.H., Walters, S.M. & Webb, D.A. *Flora Europaea*. 5 volumes. Cambridge University Press, Cambridge.
- Stace, C.A., Al-Bermani, A.-K.K.A. & Wilkinson, M.J. (1992). The distinction between the *Festuca ovina* L. and *Festuca rubra* L. aggregates in the British Isles. *Watsonia* 19: 107-112.
- Stace, C.A. (2019). *New Flora of the British Isles*. 4rd edition. C & M Floristics, Suffolk.
- Watson, P.J. (1958). The distribution in Britain of diploid and tetraploid races within the *Festuca ovina* group. *The New Phytologist* **57**: 11-18.
- Wilkinson, M.J. & Stace, C.A. (1991). A new taxonomic treatment of the *Festuca ovina* L. aggregate (Poaceae) in the British Isles. *Botanical Journal of the Linnaean Society* **106**: 347-397.