2001 Catalyst Census of Women Board Directors of Canada



What gets measured gets done.

ABOUT CATALYST

Catalyst is the premier nonprofit research and advisory organization working to advance women in business, with offices in New York, San Jose, and Toronto. The leading source of information on women in business for the past four decades, Catalyst has the knowledge and tools that help companies and women maximize their potential. Our solutions-oriented approach—through research, Advisory Services, Corporate Board Placement, and the Catalyst Award—has earned the confidence of global business leaders.

2001 Catalyst Census of Women Board Directors of Canada



Sponsored by:

- Bank of Montreal Bell Canada Bombardier Inc.
 - Deloitte & Touche LLP McKinsey & Company
 - NOVA Chemicals
 Scotiabank

© 2002 by Catalyst, NEW YORK 120 Wall Street, 5th Floor, New York, NY 10005-3904; (212) 514-7600; (212) 514-8470 fax SAN JOSE 2825 North First Street, Suite 200, San Jose, CA 95134-2047; westernregion@catalystwomen.org

TORONTO 110 Yonge Street, 11th Floor, Toronto, Ontario M5C 1T4; (416) 815-7600; (416) 815-7601 fax

e-mail: info@catalystwomen.org; www.catalystwomen.org

Unauthorized reproduction of this publication or any part thereof is prohibited by federal law.

Catalyst Publication Code D41; ISBN#0-89584-203-3

CATALYST BLUE RIBBON BOARD National Post FP500 Companies with Multiple Women Directors, 2001: 110

Ainsworth Lumber Co. Ltd. Eli Lilly Canada Inc. Ontario Lottery Corp. Aliments Breton (Canada) Inc. Emera Inc. Palliser Furniture Ltd. Paramount Resources Ltd. Alliance Forest Products Inc. Export Development Corp.

Allstate Insurance Co. of Canada Farm Credit Corp. Petro-Canada

AstraZeneca Canada Inc. Federated Co-operatives Ltd. Pharmasave Drugs (National) Ltd.

Fonds de solidarité des travailleurs du Québec Bank of Canada Power Corp. of Canada Bank of Montreal G.T.C. Transcontinental Group Ltd. PricewaterhouseCoopers LLP

BCE Inc. General Motors Acceptance Corp. of Canada, Ltd. Royal Bank of Canada

General Motors of Canada Ltd. Brascan Corp. Royal Canadian Mint British Columbia Buildings Corp. George Weston Ltd. Saputo Group Inc.

British Columbia Hydro and Power Authority **Greater Toronto Airports Authority** Saskatchewan Auto Fund

British Columbia Lottery Corp. Hewlett-Packard (Canada) Ltd. Saskatchewan Power Corp.

Business Development Bank of Canada Hollinger Inc. Sears Canada Inc. SNC-Lavalin Group Inc. Calgary Co-operative Association Ltd. Honeywell Ltd.

Campbell Soup Co. Ltd **HSBC Bank Canada** Société des alcools du Québec

Canada Life Financial Corp. Hudson's Bay Co. SSQ Vie

Canada Mortgage and Housing Corp. Husky Energy Inc. State Farm Group Canada Post Corp. Hydro One Inc. Stelco Inc.

Hydro-Quebec Sun Life Financial Services of Canada Inc. Canadian Broadcasting Corp.

Canadian Imperial Bank of Commerce Inco Ltd. The Bank of Nova Scotia Industrial-Alliance Life Insurance Co. Canadian National Railway Co. The Canam Manac Group Inc.

Canadian Oil Sands Trust Insurance Corp. of British Columbia The Independent Order of Foresters Canadian Pacific Ltd. James Richardson & Sons, Ltd. The Jean Coutu Group (PJC) Inc.

Canadian Tire Corp., Ltd. KPMG LLP The Maritime Life Assurance Co.

Canfor Corp. The Seagram Co. Ltd. CanWest Global Communications Corp. Laurentian Bank of Canada The Toronto-Dominion Bank

Laidlaw Inc.

Cara Operations Ltd. Le Mouvement des caisses Desjardins The Wawanesa Mutual Insurance Co.

Liquor Control Board of Ontario **Thrifty Foods** CGI Group Inc.

Chubb Insurance Co. of Canada Loto-Québec Torstar Corp.

CHUM Ltd. Manitoba Telecom Services Inc. Vancouver City Savings Credit Union

Clarica Life Insurance Co. Manulife Financial Corp. VIA Rail Canada Inc.

MDS Inc. Co-operators General Insurance Co. W.G. Thompson & Sons Ltd. METRO INC. Co-operators Life Insurance Co. Westcoast Energy Inc.

Deloitte & Touche LLP National Bank of Canada Workers' Compensation Board of Alberta

NAV CANADA Workplace Safety & Insurance Board Dofasco Inc.

Domtar Inc. Nexfor Inc. Xerox Canada Inc. Dylex Ltd. Ontario Casino Corp.

FOREWORD



Catalyst measures the number of women board directors because in business, what gets measured gets done. In 1998, we published the *Catalyst Census of Women Board Directors of Canada*, the first systematic counting of women directors in Canada, to provide a marker for women's representation in Canadian boardrooms. Since that initial count, we've established an office in Toronto and focused on helping Canadian companies and firms recruit, retain, and advance women.

This follow-up publication, the 2001 Catalyst Census of Women Board Directors of Canada, enables us to track women's progress over time. The succeeding pages reveal the representation levels of women on FP500 boards in 2001 and compare these results to the findings of Catalyst's 1998 census. In absolute terms, women are still represented in small numbers on Canadian boards. I'm pleased to report, however, that women are making strides—as illustrated by the increase in almost all census indicators since 1998.

In 2001, women hold 9.8 per cent of all board seats among the FP500 companies, up from 6.2 per cent in 1998. Additionally, 48.6 per cent of the FP500 companies have at least one woman director, and 52 FP500 companies have 25 per cent or more women directors.

While progress is evident, so is opportunity for improvement. Catalyst looks forward to further increases and will continue to report and analyze women's representation in the Canadian boardroom as part of our commitment to the advancement of both women and business.

Sheila W. Wellington

Sheela W. Wellington

President

Catalyst

TABLE OF CONTENTS

Introduction and Key Findings	1
Per Cent of Board Seats Held by Women	2
FP500 Companies with Women Directors	3
Crown Corporations, Financial Institutions, and Insurance Companies	5
Canadian and Foreign-Owned FP500 Companies	6
Individual Board Directors and Additional Analyses	8
FP500 Rank, Board Size, and Companies with Zero Women	8
Industry Analysis	9
Geography	9
Canada and United States Comparison	10
Methodology	11
Appendix 1: Number and Per Cent of Women Board Directors Ranked by Company Revenue	12
Appendix 2: Names of Women Board Directors by Company (with Rank)	17
Appendix 3: Number and Per Cent of Women Board Directors by Industry and Company	21
Appendix 4: Number and Per Cent of Women Board Directors by Province and Company	25
Appendix 5: Figures and Tables	28
Acknowledgments and Canadian Advisory Board	29

INTRODUCTION AND KEY FINDINGS

In this 2001 Catalyst Census of Women Board Directors of Canada, Catalyst produces findings relating to all the companies in the National Post's FP500 because that list, similar to the Fortune 500 in the United States, includes the largest Canadian companies and is widely recognized in Canada.

In 2001, the *National Post* slightly modified its methodology by including crown corporations, financial institutions, and insurance companies in its top 500 listing. In 1998, the magazine had excluded these companies from the top 500 and published separate lists for each of the company groupings. Thus, Catalyst added the top 20 financial institutions, the top 20 life insurance companies, and the top 20 crown corporations (as ranked by the *Financial Post*) to our database, in order to have information about all the major sectors of the Canadian economy. This change of methodology in the FP500 affects comparisons between the 2001 Catalyst census and the 1998 census because women tend to have a larger representation on the boards of crown corporations, insurance companies, and financial institutions. To account for this change in the FP500 2001, the report includes multiple comparisons with and without these three types of companies.

2001 KEY FINDINGS

Fortune 1 to 500:

- ◆ Women hold 9.8 per cent of all board seats among the FP500 companies, up from 6.2 per cent in 1998.
- ◆ Women have a higher representation in crown corporations (23.6 per cent), financial institutions (16.1 per cent), and insurance companies (15.3 per cent) than they do in the remainder of the FP500 companies (7.4 per cent).
- ◆ 48.6 per cent (243) of the FP500 companies have at least one woman board director.
- Canadian-owned FP500 companies have a significantly higher representation of women directors (10.5 per cent) compared to foreign-owned FP500 companies (7.6 per cent).
- ◆ 52 FP500 companies (10.4 per cent) have 25 per cent or more women directors.

PER CENT OF BOARD SEATS HELD BY WOMEN

As of June 1, 2001, women hold 9.8 per cent of all boards seats in the FP500 companies, up from 6.2 per cent in 1998. Part of this sizable increase can be explained by the change in the FP500 list in 2001 to include crown corporations, financial institutions, and insurance companies. The inclusion of these companies in the 2001 FP500 list makes a difference because women have a significantly higher board representation among these types of companies. When companies in these three categories (which number 90) are excluded from the FP500, the overall per cent of seats held by women drops to 7.4 per cent.

Notwithstanding the impact of the change in the composition of the FP500, a 1.2 percentage point increase in the presence of women on Canadian boards is significant (see Figure 1). Catalyst's census research on the Fortune companies in the US, underway since 1993, has shown that women's advancement on corporate boards generally comes in steady but small increments. Comparatively, the per cent of board seats held by women in the US has increased by 1.3 percentage points during this same period, from 1998 to 2001.¹

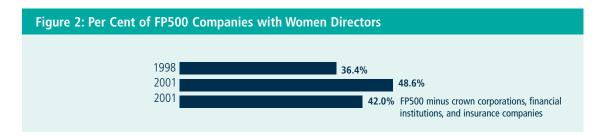


¹ 2001 Catalyst Census of Women Board Directors

FP500 COMPANIES WITH WOMEN DIRECTORS

There are more boards with at least one woman director and with multiple women directors in 2001 than there were in 1998.

In 2001, almost one-half of FP500 companies have at least one woman board director (48.6 per cent), up from 36.4 per cent in 1998.



The percentage of FP500 companies with three or more women directors has grown since 1998. In 2001, 8.6 per cent of the companies have three or more women directors, compared to only 2.6 per cent in 1998.



There has also been a noticeable increase in the number of boards that have sizable female representation. In 2001, 10.4 per cent of the FP500 companies have 25 per cent or more women on their boards, up from 5.4 per cent in 1998. Twenty-seven of the 52 companies with 25 per cent or more women fall in the categories of crown corporations, financial institutions, or insurance companies.

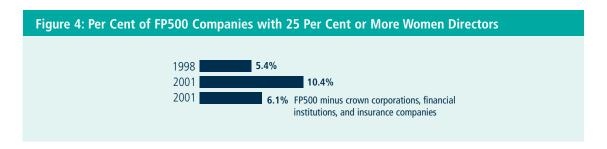


Table 1: FP500 Companies with 25	Per Cent or I	More Women Directors	
Company Per (52 companies)	Cent Women Directors	Company (52 companies)	Per Cent Women Directors
Vancouver City Savings Credit Union	66.7%	Schlumberger Canada Ltd.	33.3
Xerox Canada Inc.	66.7	British Columbia Buildings Corp.	28.6
British Columbia Lottery Corp.	62.5	Loto-Québec	28.6
Calgary Co-operative Association Ltd.	. 55.6	James Richardson & Sons, Ltd.	28.6
Farm Credit Corp.	50.0	Saputo Group Inc.	28.6
British Columbia Hydro and Power Aut	hority 46.2	Workplace Safety & Insurance Boar	d 28.6
AstraZeneca Canada Inc.	44.4	Liquor Control Board of Ontario	28.6
Canadian Broadcasting Corp.	40.0	VIA Rail Canada Inc.	28.6
Saskatchewan Auto Fund	40.0	Canada Post Corp.	27.3
W.G. Thompson & Sons Ltd.	40.0	Emera Inc.	27.3
Honeywell Ltd.	40.0	Saskatchewan Power Corp.	27.3
Thrifty Foods	40.0	Bank of Canada	26.7
Business Development Bank of Canad	da 35.7	Laurentian Bank of Canada	26.7
Hewlett-Packard (Canada) Ltd.	33.3	The Jean Coutu Group (PJC) Inc.	25.0
General Motors Acceptance		Glaxo Wellcome Inc.	25.0
Corp. of Canada, Ltd.	33.3	Ontario Lottery Corp.	25.0
Canada Mortgage and Housing Corp.	33.3	Charlwood Pacific Group	25.0
Baxter Corp.	33.3	Ainsworth Lumber Co. Ltd.	25.0
Insurance Corp. of British Columbia	33.3	Co-operators General Insurance Co	. 25.0
Hydro One Inc.	33.3	Canadian Oil Sands Trust	25.0
Sears Canada Inc.	33.3	Barry Callebaut Canada Inc.	25.0
Pepsi-Cola Canada Ltd.	33.3	Chubb Insurance Co. of Canada	25.0
Nova Scotia Liquor Commission	33.3	General Motors of Canada Ltd.	25.0
Eli Lilly Canada Inc.	33.3	National Bank of Canada	25.0
Aliments Breton (Canada) Inc.	33.3	Co-operators Life Insurance Co.	25.0
Royal Canadian Mint	33.3	Ontario Casino Corp.	25.0
Mitchell's Gourmet Foods Inc.	33.3%		

Crown Corporations, Financial Institutions, and Insurance Companies

As noted throughout the report, crown corporations, financial institutions, and insurance companies have high representation of women board directors. The addition of these types of companies to the FP500 boosts women's representation on the list. However, these types of companies, themselves, have increased their representation of women board directors since Catalyst first counted in 1998 (see Table 2).

The following findings also highlight the extent to which crown corporations are exemplary with regards to the gender diversity of their boards. Almost all crown corporations, in 1998 and 2001, had at least one woman board director (see Table 3). Moreover, the percentage of women directors in crown corporations in 2001, 23.6 per cent, is far greater than that of the FP500 list as a whole (9.8 per cent).

Table 2: Per Cent Women Directors for Crown Corporations, Financial Institutions, and Insurance Companies					
	1998		2001		
Company Type	Number of Companies	% Women	Number of Companies	% Women	
Crown Corporations	20	21.4%	39	23.6%	
Financial Institutions	20	12.1	33	16.1	
Insurance Companies	20	11.7	28	15.3	
Crown, Financial, and Insurance	60	14.2	90	17.6	
FP500 with Crown, Financial, Insura	ance 560	7.5	500	9.8	
FP500 minus Crown, Financial, Insu	rance 500	6.2	410	7.4	

The data presented for these groups in 1998 is based on the *National Post* top 20 listings for crown corporations, financial institutions, and insurance companies (respectively), whereas the data for 2001 is based on the crown corporations, financial institutions, and insurance companies now incorporated in the FP500 list. In 2001, companies belonging to these three groups are thus part of the list solely based on their revenues. A total of 90 companies of these types made the list in 2001.²

Although there has been a decrease in the percentage of companies with women directors for financial institutions and insurance companies, all three groups have a significantly higher number of companies with 25 per cent or more women directors in 2001 (see Table 4).

² Categories are not mutually exclusive. Some crown corporations also happen to be financial institutions or insurance companies.

Table 3: Per Cent of Crown Corporations, Financial Institutions, and Insurance Companies with **Women Directors** Per Cent of Companies **Company Type** 1998 2001 95% **Crown Corporations** 97% **Financial Institutions** 80 70 **Insurance Companies** 85 71 Crown, Financial, and Insurance 87 79 FP500 with Crown, Financial, Insurance 49 42 FP500 minus Crown, Financial, Insurance 36 42

Table 4: Companies with 25 Per Cent or More Women Directors			
	Number of Companies 1998 2001		
Crown Corporations	6/20 (30%)	21/36 (58%)	
Financial Institutions	1/20 (5)	7/32 (22)	
Insurance Companies	2/20 (10)	5/28 (18)	
Crown, Financial, and Insurance	9/60 (15)	27/90 (30)	
FP500 with Crown, Financial, Insurance	36/560 (6)	52/500 (10)	
FP500 minus Crown, Financial, Insurance	27/500 (5)	25/410 (6)	

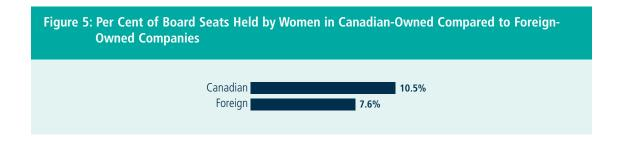
Canadian and Foreign-Owned FP500 Companies

Many large FP500 companies operating in Canada are not majority Canadian-owned.³ It is important to analyze representation of women on these boards separately because they tend to be different than Canadian-owned companies. Some foreign-owned companies, whether private or public, establish their boards of directors with the goal of meeting the minimum regulatory requirement of the relevant federal and provincial corporate laws.⁴ Consequently, they tend to be smaller and are often comprised of insiders. Such companies tend to have fewer women directors.

As Figure 5 indicates, women hold 10.5 per cent of board seats in Canadian-owned companies, compared to 7.6 per cent for foreign-owned companies in 2001.

³ For the purpose of the 2001 census, Catalyst defined company-ownership using the *National Post's* online documentation about the percentage of foreign stockholders by company. Catalyst categorized companies with 50 per cent or more foreign stockholders as foreign-owned.

⁴ Canadian Business Corporations Act (federal and provincial).



The size of a corporate board tends to correlate with the presence of women directors. Smaller boards are more likely to have zero women than are larger boards. Consistent with that hypothesis, this census finds that Canadian-owned companies have a much higher average board size—10.1 directors—compared to foreign-owned companies—6.7 directors. Therefore, it is no surprise to find that 64.7 per cent of foreign-owned companies lack women on their boards, compared to only 43.8 per cent of Canadian-owned companies.

Table 5: Canadian and Foreign-Owned Companies, by Board Size and Percent Women Directors								
Ownership Number of Average Per Cent of Women Per Cent of Compan Companies Board Size Directors with No Women								
Canadian	330 (66%)	10.1	10.5%	43.8%				
Foreign	170 (34)	6.7	7.6	64.7				

INDIVIDUAL BOARD DIRECTORS AND ADDITIONAL ANALYSES

In 2001, 353 individual women hold a total of 431 board seats in the FP500 companies, an average of 1.2 seats per woman. The average was the same for men; 3,218 individual men hold 3,990 seats, for an average of 1.2 seats per man. The vast majority of both men and women sit on only one board. These figures remain similar to those from the 1998 Catalyst census.

Table 6: Number of Board Seats Held by Individual Directors									
Number of Individuals Number of Board Seats Held Per Cent of Individuals									
Men	2,735	1	85%						
	483	2+	15						
Women	303	1	86						
	50	2+	14						

Board directors occupying executive positions at the companies for which they also serve as directors are called inside directors. In 2001, women represent a smaller percentage of inside directors (19 per cent) than do men (30 per cent) in the companies that provided data on inside directors. This finding is not surprising given that the 1999 Catalyst Census of Women Corporate Officers of Canada found that women made up only 10.5 per cent⁵ of the corporate officers of the FP500 in 1999.

FP500 Rank, Board Size, and Companies with Zero Women

FP500 companies with higher revenues tend to have larger boards. As stated previously, company size tends to correlate with the presence of women directors. This may be a factor in explaining why the lower ranks of the FP500 listing include many more companies with zero women directors. Smaller boards have fewer seats that might be filled by women. The 1998 Catalyst Census of Women Board Directors of Canada revealed the same type of relationship between board size and representation of women board directors.

Table 7: Number of FP500 Companies with Zero Women Directors, by Company Rank, and Average Board Size						
FP Rank	Number of Companies with Zero Women	Average Board Size				
1-100	21	11.8				
101-200	48	9.4				
201-300	56	9.0				
301-400	67	7.4				
401-500	65	7.2				
Total	257	9.0				

⁵ Note that the *1999 Catalyst Census of Women Corporate Officers of Canada* reported on women's representation using two samples, the FP500 and the FP560 (adding the top 20 crown corporations, top 20 financial institutions, and the top 20 insurance companies). The per cent of women directors for the FP560 was 12 per cent and was 10.5 per cent for the FP500.

Industry Analysis

Based on the *National Post's* industry listing, Catalyst finds that women have the highest representation in the following industries:

Table 8: Industries with a High Representation of Women Board Directors						
Industry	Number of Companies	Per Cent Women Directors				
Credit Unions	2	26%				
Food & Drugstores	10	19				
Publishing & Printing	3	18				
Banks	13	16				
Life & Health Insurance	11	16				
Gas/Electrical Utilities, Pipelines	18	16				
Diversified Financial Services	20	15				
General Merchandisers	9	15				

Women have a low representation on boards of directors in the following industries:

Industry	Number of Companies	Per Cent Women Directo
Breweries, Beverages, Distillers	2	0%
Environmental Services	1	0
Engineering/Construction	14	3
Mining, Metals, & Minerals	19	4
mport/Export	6	4
Real Estate	10	4
Healthcare	4	5

Geography

The 2001 census finds that Saskatchewan and Nova Scotia have the highest percentages of FP500 women directors and that New Brunswick and Newfoundland have the lowest percentages. However, few companies are actually headquartered in these provinces. Sixty-six per cent of the FP500 companies have their headquarters in either Ontario or Quebec. The percentages of FP500 women directors in Ontario and Quebec, 10.0 per cent and 9.7 per cent respectively, are representative of the national figure of 9.8 per cent.

Province	Number of Companies	Per Cent Women Directo
Saskatchewan	11	19%
Nova Scotia	5	13
British Columbia	49	11
Ontario	232	10
Quebec	101	10
Manitoba	17	9
Alberta	59	8
New Brunswick	3	7
Newfoundland	4	3

Canada and United States Comparison

In 2001, Catalyst published a census of women board directors in the US based on *Fortune* magazine's list of companies. When comparing the U.S. statistics with the Canadian ones, we see that women directors in Canada generally have a smaller representation than do those in the US. One aspect of the census in which Canada fares better is the number of companies with 25 per cent or more of women directors. The FP500 has 52 such companies compared to 30 in the Fortune 500.

However, one has to exercise caution in making comparisons. FP500 companies tend to have smaller boards than those of Fortune 500 companies, presumably because they are smaller companies. They are therefore more likely to have zero women directors (based on the previous findings regarding board size). In addition, 34 per cent of the FP500 listing is composed of foreign-owned companies, with low representations of women, whereas the *Fortune* list contains only companies headquartered in the US.

When looking only at the Canadian-owned FP500 companies, Catalyst finds that differences between the US and Canada become smaller.

Table 11: Women Directors, by Nation						
	FP500	Canadian-Owned FP500	F500 US			
Per Cent of Women Directors	9.8%	10.5%	12.4%			
Per Cent of Companies with Women Directors	48.6%	56.2%	87%			
Number of Companies with 25% or more Women	52	38	30			
Number of Individual Women Directors	353	N/A	527			
Average Number of Seats per Woman	1.2	N/A	1.4			
Average Board Size	9.0	10.1	11.8			

METHODOLOGY

In July 2001, Catalyst sent a letter to the human resources or corporate secretary's office of each of the FP500 companies (as published in June 2001). The letter sought:

- 1. To verify the company's total number of board directors as of June 1, 2001
- 2. To confirm the name, gender, and profession of each board director
- 3. To verify which directors are inside versus outside directors

One week after the mailing of the first company letter, the Catalyst staff made follow-up phone calls to all non-responding companies. If we still had not heard from a company after the follow-up calls, two letters were sent out over several weeks—one by mail from Catalyst's vice president and the other by fax from Catalyst's president—to the company's chief executive officer. The purpose of these letters was to inform the non-responding companies that we had not received their company-verified data for this census, and that we would publish data gathered from public records if the company did not provide such verification. Our verification rate in 2001 was 90 per cent.

The Catalyst research team made a total of 826 follow-up calls and sent out 268 letters to non-responding companies. For those companies who did not verify the data, Catalyst reports the unverified data taken from public records.

Once Catalyst received verification forms, additions and revisions were incorporated into our census database. The research team audited the data multiple times to ensure accuracy, comparing printouts from our database with the verification from companies and/or public records.

The 2001 Catalyst Census of Women Board Directors of Canada represents the gender diversity of corporate governance at FP500 companies as of June 1, 2001. Catalyst continues to monitor the progress of companies in appointing women to their boards.

APPENDIX 1: NUMBER AND PER CENT OF WOMEN BOARD DIRECTORS RANKED BY COMPANY REVENUE

Ran	k Company	Total	Total	Per Cent	Rank	Company	Total	Total	Per Cent
		Women	Directors	Women			Women	Directors	Women
		Directors		Directors			Directors		Directors
1	NORTEL NETWORKS CORP.	1	10	10.00%	51	CANADA SAFEWAY LTD.	0	3	0.00%
2	GENERAL MOTORS OF CANADA LTD.	3	12	25.00%	52	HUSKY ENERGY INC.	2	15	13.33%
3	FORD MOTOR CO. OF CANADA, LTD.	0	3	0.00%	53	JIM PATTISON GROUP	0	8	0.00%
4	ONEX CORP.	0	9	0.00%	54	METRO INC.	3	15	20.00%
5	CANADIAN IMPERIAL BANK OF COMMERCE	4	20	20.00%	55	THE CANADIAN WHEAT BOARD	1	14	7.14%
6	THE SEAGRAM CO. LTD. †	2	19	10.53%	56	LAIDLAW INC.	2	11	18.18%
7	ROYAL BANK OF CANADA	3	21	14.29%	57	INCO LTD.	2	12	16.67%
8	GEORGE WESTON LTD.	2	12	16.67%	58	SHOPPERS DRUG MART INC.	1	9	11.11%
9	DAIMLERCHRYSLER CANADA INC.	1	9	11.11%	59	MEDIS HEALTH & PHARMACEUTICAL SERVICES	1	6	16.67%
10	TRANSCANADA PIPELINES LTD.	1	12	8.33%	60	MAPLE LEAF FOODS INC.	0	12	0.00%
11	THE TORONTO-DOMINION BANK	3	16	18.75%	61	CAISSE DE DÉPÔT ET PLACEMENT DU QUÉBEC	1	13	7.69%
12	THE BANK OF NOVA SCOTIA	4	24	16.67%	62	TALISMAN ENERGY INC.	1	9	11.11%
13	BANK OF MONTREAL	3	15	20.00%	63	MITSUI & CO. (CANADA) LTD.	0	7	0.00%
14	BCE INC.	2	11	18.18%	64	DOMTAR INC.	2	16	12.50%
15	POWER CORP. OF CANADA	2	22	9.09%	65	CARGILL LTD.	0	5	0.00%
16	IMPERIAL OIL LTD.	1	9	11.11%	66	UNITED DOMINION INDUSTRIES LTD. †	0	12	0.00%
17	SUN LIFE FINANCIAL SERVICES OF CANADA INC.	2	14	14.29%	67	ROGERS COMMUNICATIONS INC.	1	16	6.25%
18	CANADIAN PACIFIC LTD.	2	11	18.18%	68	BRITISH COLUMBIA HYDRO AND POWER AUTHORITY	6	13	46.15%
19	BOMBARDIER INC.	1	15	6.67%	69	LOTO-QUÉBEC	2	7	28.57%
20	MAGNA INTERNATIONAL INC.	1	13	7.69%	70	COSTCO CANADA INC.	1	7	14.29%
21	MANULIFE FINANCIAL CORP.	2	14	14.29%	71	SUNCOR ENERGY INC.	1	11	9.09%
22	ALCAN ALUMINIUM LTD. †	0	9	0.00%	72	MOORE CORP. LTD.	1	9	11.11%
23	HYDRO-QUEBEC	3	17	17.65%	73	SASKATCHEWAN WHEAT POOL	1	12	8.33%
24	EMPIRE CO. LTD	1	16	6.25%	74	POTASH CORP. OF SASKATCHEWAN INC.	1	12	8.33%
25	QUEBECOR INC.	1	11	9.09%	75	HOLLINGER INC.	2	16	12.50%
	•	1	15						
26	THE THOMSON CORP.	-		6.67%	76	THE GREAT ATLANTIC & PACIFIC CO. OF CANADA, LTD.		12	8.33%
27	PETRO-CANADA	2	11	18.18%	77	DOFASCO INC.	2	14	14.29%
28	AIR CANADA	1	13	7.69%	78	TOYOTA CANADA INC.	0	5	0.00%
29	WESTCOAST ENERGY INC.	2	13	15.38%	79	GENERAL ELECTRIC CANADA INC.	0	5	0.00%
30	HONDA CANADA INC.	0	6	0.00%	80	ATCO LTD.	1	11	9.09%
31	LE MOUVEMENT DES CAISSES DESJARDINS	2	22	9.09%	81	BROOKFIELD PROPERTIES CORP.	0	15	0.00%
32	SHELL CANADA LTD.	1	11	9.09%	82	FEDERATED CO-OPERATIVES LTD.	4	19	21.05%
33	HUDSON'S BAY CO.	2	11	18.18%	83	CASCADES INC.	1	14	7.14%
34	CANADA LIFE FINANCIAL CORP.	2	16	12.50%	84	HYDRO ONE INC.	4	12	33.33%
35	NORANDA INC.	1	14	7.14%	85	REXEL CANADA INC.	0	3	0.00%
36	TELUS CORP.	1	15	6.67%	86	ENBRIDGE INC.	1	12	8.33%
37	CANADIAN ULTRAMAR CO.	1	12	8.33%	87	AGRICORE CO-OPERATIVE LTD.	0	12	0.00%
38	SEARS CANADA INC.	3	9	33.33%	88	INDUSTRIAL-ALLIANCE LIFE INSURANCE CO.	2	15	13.33%
39	FAIRFAX FINANCIAL HOLDINGS LTD.	0	5	0.00%	89	STELCO INC.	2	12	16.67%
40	ONTARIO POWER GENERATION INC.	1	12	8.33%	90	INSURANCE CORP. OF BRITISH COLUMBIA	4	12	33.33%
41	CLARICA LIFE INSURANCE CO.	4	17	23.53%	91	PCL CONSTRUCTION GROUP INC.	0	11	0.00%
42	NOVA CHEMICALS CORP.	1	11	9.09%	92	AGRIUM INC.	0	11	0.00%
43	NATIONAL BANK OF CANADA	5	20	25.00%	93	WORKPLACE SAFETY & INSURANCE BOARD	2	7	28.57%
44	IBM CANADA LTD.	0	1	0.00%	94	CHEVRON CANADA RESOURCES †	1	5	20.00%
45	ABITIBI-CONSOLIDATED INC.	1	11	9.09%	95	CANADIAN NATURAL RESOURCES LTD.	0	7	0.00%
46	CANADA POST CORP.	3	11	27.27%	96	CHARLWOOD PACIFIC GROUP †	1	4	25.00%
47	ALBERTA ENERGY CO. LTD.	1	10	10.00%	97	NEXEN INC.	0	9	0.00%
48	CANADIAN NATIONAL RAILWAY CO.	2	15	13.33%	98	ONTARIO LOTTERY CORP. †	3	12	25.00%
49	MCCAIN FOODS LTD.	1	9	11.11%	99	TEMBEC INC.	1	11	9.09%
50	CANADIAN TIRE CORP., LTD.	3	16	18.75%		C-MAC INDUSTRIES INC.	1	8	12.50%
50	S. S. Shift Time Contr., Elb.	,	.0	10.7570	100	C.I C HOOSTILES ITC.	,	3	12.50 /0

APPENDIX 1: NUMBER AND PER CENT OF WOMEN BOARD DIRECTORS RANKED BY COMPANY REVENUE

	Ran	c Company	Total	Total	Per Cent	Ran	k Company	Total	Total	Per Cent
101 INCUROR CONTROR ROBOR DE FORTARIO 2 7 28.37% 151 COMPAN CANADA INC 0 1 0.09% 102 ENRING INTERNATIONAL INC 1 1 2 8.32% 152 GAZ MÉTIROPOLTIAN AND CO. LP. 1 1 7.14% 103 111 103				Directors					Directors	
1912 FIRE PART COURT GROUP (PIC) INC.										
1815 RIL HEAN COUNT GROUP PICK, INC.										
100 WEST FRASER TIMBER CO. LIT. 1 9 11.11% 156 ALIMINETY CANADA CORP. 1 10 10.00%										
105 PRATT & NORTHEY CANADA CORP. 0 3 0.00% 155 METHANEX CORP. 1 10 10.00% 100			•							
100 DUPONT CANADA INC.			•					-		
107 CANFOR CORP. 2 12 16,67% 157 MESTLE CANADA NINC. 1 5 20,00% 108 MINCIEN INC. 0 9 0,00% 158 BIRASCAN CORP. 2 181 11,11% 11,11% 11,11% 158 11,11% 11,			-					-		
108 KRUIGER INC.			•					•		
109 H58C BANK CAMADA								-		
110 SIEMEIS GROUP OF COS 0 5 0.00% 160 AGROPUR, COOPÉRATIVE 1 15 6.67%			-							
111 ONTARIO CASINO CORP. † 3 12 25.00% 161 BAYER INC. 0 5 0.00%										
112 CANADA MONTIGAGE AND HOUSING CORP. 3 9 33.33% 162 RUSSEL METALS INC. 1 8 12.50%			-					-		
113 NEXFOR INC. 2 12 16.67% 163 AT & T CANADA INC. 0 12 0.00%			_							
114 LEAR CANADA LTD. 0 5 0.00% 164 CO-OPERATORS GENERAL INSURANCE CO. 5 20 25.00% 115 BANK OF CANADA 4 15 26.67% 165 ROYAL & SUNHALLIANCE CANADA 0 7 0.00% 116 IDSURINA SCORP. 0 9 0.00% 167 COTT CORP. 0 11 0.00% 118 THE KATZ GROUP 0 1 0.00% 168 ST. LAURENT PAFERBOARD INC. † 0 10 0.00% 118 THE KATZ GROUP 0 1 0.00% 168 ST. LAURENT PAFERBOARD INC. † 0 10 0.00% 119 PIACER DOME INC. 2 3 66.67% 120 REAFT CANADA INC. 2 13 15.38% 121 GENERAL MOTORS ACCEPTANCE CORP OF CANADA, LTD. 2 6 33.33% 171 MOS INC. 2 11 18.18% 121 24.24% 24.24% 121 24.24%			_					-		
115 BANK OF CANADA 4 15 26.67% 165 ROYAL & SUNALLIANCE CANADA 0 7 0.00% 116 DIS UNIPHASE CORP. 0 9 0.00% 166 UNILEVER CANADA ITD. 0 6 0.00% 117 100 CANADA INC. 1 5 20.00% 168 ST. LAURENT PAPERBOARD INC. 0 11 0.00% 189 PLACER DOME INC. 1 12 8.33% 169 EKROX CANADA INC. 2 3 66.67% 170 100	113					163				
116 IDS UNIPHASE CORP. 0 9 0.00% 166 UNILEVER CANADA ITD. 0 6 0.00% 117 INIG CANADA INC. 1 5 20.00% 167 COTT CORP. 0 11 0.00% 119 PLACER DOME INC. 1 12 8.33% 169 XEROX CANADA INC. 2 3 66.67% 120 KRAFT CANADA INC. 2 13 18.18% 122 CELORAL MOTORS ACCEPTANCE CORP OF CANADA LID. 2 63.33% 169 XEROX CANADA INC. 2 11 18.18% 122 CELORAL MOTORS ACCEPTANCE CORP OF CANADA LID. 5 20.00% 172 IDSCO INC. 2 11 18.18% 123 CELOROUP CANADA ITD. 0 11 0.00% 173 IDSCO INC. 0 12 0.00% 123 IDSCO INC. 0 12 0.00% 125 IDSCO INC. 0 12 0.00% 125 IDSCO INC. 0 12 0.00% 125 IDSCO INC. 0 12 0.00% 126 IDSCO INC. 0 13 0.00% 127 IDSCO INC. 0 13 0.00% 128 IDSCO INC. 0 13 0.00% 128 IDSCO INC. 0 14 0.00% 128 IDSCO INC. 0 15			_			164				
117 INIG CANADA INC.	115		•			165				
THE KATZ GROUP	116		0			166				
PLACER DOME INC.	117	ING CANADA INC.	•			167				
120 KRAFT CANADA INC.	118	THE KATZ GROUP	0	1	0.00%	168	ST. LAURENT PAPERBOARD INC. †	0	10	0.00%
121 GENERAL MOTORS ACCEPTANCE CORP. OF CANADA, LTD. 2 6 33.33% 171 MDS INC. 2 11 18.18% 122 ALBERTA GAMINIG AND LIQUOR COMMISSION 1 5 20.00% 172 CGI GROUP INC. 2 13 15.38% 123 CGU GROUP CANADA LTD. 0 11 0.00% 173 IPSCO INC. 0 12 0.00% 124 ATI TECHNOLOGIES INC. 0 4 0.00% 174 SOCIETÉ DES ALCOOLS DU QUÉBEC 2 10 20.00% 125 COOPÉRATIVE FÉDÉRÉE DE QUÉBEC 1 15 6.67% 175 BRITISH COLUMBIA LOTTERY CORP. 5 8 62.50% 126 MCDONALD'S RESTAURANTS OF CANADA LTD. 1 13 7.69% 176 MITEL CORP. 0 13 0.00% 127 BARRICK GOLD CORP. 0 12 0.00% 177 MANITOBA HYDRO 1 1 11 9.09% 128 EXPORT DEVELOPMENT CORP. 2 12 16.67% 178 CONSUMERS PACKAGING INC. 0 9 0.00% 129 TRAINSAT A.T. INC. 1 1 13 7.69% 179 PEPSI-COLA CANADA LTD. 1 3 33.33% 130 PREMDOR INC. 0 9 0.00% 180 PRECISION DRILLING CORP. 0 7 0.00% 131 TORONTO HYDRO CORP. 1 1 1 9.09% 181 LINAMAR CORP. 1 7 14.29% 14.29% 24.29%	119	PLACER DOME INC.	1	12	8.33%	169	XEROX CANADA INC.	2	3	66.67%
122 ALBERTA GAMING AND LIQUOR COMMISSION 1 5 20.00% 172 CGI GROUP INC. 2 13 15.38% 123 CGU GROUP CANADA LITD. 0 11 0.00% 173 IPSCO INC. 0 12 0.00% 124 AT ITECHNOLOGIES INC. 0 4 0.00% 173 IPSCO INC. 0 12 0.00% 125 COOPÉRATIVE FÉDÉRÉ DE QUÉBEC 1 15 6.67% 175 BRITISH COLUMBIA LOTTERY CORP. 5 8 62.50% 126 MCDONALD'S RESTAURANTS OF CANADA LID. 1 13 7.69% 176 MITEL CORP. 0 13 0.00% 127 BARRICK GOLD CORP. 0 12 0.00% 177 MANITOBA HYDRO 1 11 1 9.09% 128 EXPORT DEVELOPMENT CORP. 2 12 16.67% 178 CONSUMERS PACKAGING INC. 0 9 0.00% 131 TORONTO HYDRO CORP. 1 11 9.09% 180 PRECISION DRILLIN	120	KRAFT CANADA INC.	0	3	0.00%	170	TORSTAR CORP.	3	14	21.43%
123 CGU GROUP CANADA LITO. 0	121	GENERAL MOTORS ACCEPTANCE CORP. OF CANADA, L	TD. 2	6	33.33%	171	MDS INC.	2	11	18.18%
ATT TECHNOLOGIES INC. 0	122	ALBERTA GAMING AND LIQUOR COMMISSION	1	5	20.00%	172	CGI GROUP INC.	2	13	15.38%
125 COOPÉRATIVE FÉDÉRÉE DE QUÉBEC 1 15 6.67% 175 BRITISH COLUMBIA LOTTERY CORP. 5 8 62.50% 126 MCDONALD'S RESTAURANTS OF CANADA LITD. 1 13 7.69% 176 MITEL CORP. 0 13 0.00% 127 BARRICK GOLD CORP. 0 12 0.00% 177 MANITOBA HYDRO 1 11 9.09% 128 EXPORT DEVELOPMENT CORP. 2 12 16.67% 178 CONSUMERS PACKAGING INC. 0 9 0.00% 129 TRANSAT AT. INC. 1 13 7.69% 179 PEPSI-COLA CANADA LITD. 1 3 33.33% 130 PREMDOR INC. 0 9 0.00% 180 PRECISION DRILLING CORP. 0 7 0.00% 131 TORONTO HYDRO CORP. 1 11 9.09% 181 LINAMAR CORP. 1 7 14.29% 132 PROCTER & GAMBLE CANADA INC. 0 3 0.00% 182 VOLKSWAGEN CANADA INC. 0 3 0.00% 133 MOLSON INC. 0 12 0.00% 183 THE LOEWEN GROUP INC. 1 8 12.50% 134 COMINCO LITD. † 0 5 0.00% 184 RONA INC. 0 15 0.00% 135 SAPUTO GROUP INC. 2 7 28.57% 185 LAFARGE CANADA INC. 1 16 6.25% 136 JAMES RICHARDSON & SONS, LITD. 2 7 28.57% 186 BC GAS INC. 1 13 7.69% 137 EXTENDICARE INC. 0 10 0.00% 188 RONA INC. 0 10 0.00% 138 RIO ALGOM LITD. † 0 10 0.00% 188 CO-STEEL INC. 0 10 0.00% 139 HEWLETT-PACKARD (CANADA) LITD. 2 6 33.33% 189 NISSAN CANADA INC. 0 6 0.00% 140 G.T.C. TRANSCONTINENTAL GROUP LITD. 1 14 7.14% 141 GUIF CANADA RESOURCES ITD. 1 2 8.33% 189 NISSAN CANADA INC. 0 7 0.00% 142 THE MARITIME LIFE ASSURANCE CO. 3 18 16.67% 192 DOW CHEMICAL CANADA INC. 0 9 0.00% 144 TRIZECHAHN CORP. 0 12 0.00% 194 BRACKNELL CORP. 0 9 0.00% 145 JOHN DEERE LITD. 1 8 12.50% 195 CALL-NET ENTERPRISES INC. 0 9 0.00% 146 SNC-LAVALIN GROUP INC. 2 12 16.67% 196 NEW BRUNSWICK POWER CORP. 1 11 9.09% 147 BOULDEN ITD. 0 5 0.00% 199 TECK CORP. 1 11 9.09% 148 IMPERIAL TOBACCO CANADA LITD.	123	CGU GROUP CANADA LTD.	0	11	0.00%	173	IPSCO INC.	0	12	0.00%
126 MCDONALD'S RESTAURANTS OF CANADA LITD. 1 13 7.69% 176 MITEL CORP. 0 13 0.00% 127 BARRICK GOLD CORP. 0 12 0.00% 177 MANITOBA HYDRO 1 11 9.09% 128 EXPORT DEVELOPMENT CORP. 2 12 16.67% 178 CONSUMERS PACKAGING INC. 0 9 0.00% 130 PREMDOR INC. 1 1 3 7.69% 179 PEPSI-COLA CANADA ID. 1 3 33.33% 130 PREMDOR INC. 0 9 0.00% 180 PRECISION DRILLING CORP. 0 7 0.00% 131 TORONTO HYDRO CORP. 1 11 9.09% 181 LINAMAR CORP. 1 7 14.29% 132 PROCTER & GAMBLE CANADA INC. 0 12 0.00% 183 THE LOEWEN GROUP INC. 1 8 12.50% 134 COMINCO LID. † 0 5 0.00% 183 THE LOEWEN GROUP INC. 1	124	ATI TECHNOLOGIES INC.	0	4	0.00%	174	SOCIÉTÉ DES ALCOOLS DU QUÉBEC	2	10	20.00%
127 BARRICK GOLD CORP. 0 12 0.00% 177 MANITOBA HYDRO 1 11 9.09% 128 EXPORT DEVELOPMENT CORP. 2 12 16.67% 178 CONSUMERS PACKAGING INC. 0 9 0.00% 129 TRANSAT A.T. INC. 1 13 7.69% 179 PEPSI-COLA CANADA LTD. 1 3 33.33% 130 PREMDOR INC. 0 9 0.00% 180 PRECISION DRILLING CORP. 0 7 0.00% 131 TORONTO HYDRO CORP. 1 11 9.09% 181 LINAMAR CORP. 1 7 14.29% 132 PROCTER & GAMBLE CANADA INC. 0 3 0.00% 182 VOLKSWAGEN CANADA INC. 0 3 0.00% 133 MOLSON INC. 0 12 0.00% 183 THE LOEWEN GROUP INC. 1 8 12.50% 134 COMINCO LTD. † 0 5 0.00% 184 RONA INC. 0 15 0.00% 135 SAPUTO GROUP INC. 2 7 28.57% 185 LAFARGE CANADA INC. 1 16 6.25% 136 JAMES RICHARDSON & SONS, LTD. 2 7 28.57% 186 BC GAS INC. 1 13 7.69% 137 EXTENDICARE INC. 0 13 0.00% 187 DAIMLERCHHYSLER FINANCIAL SERVICES (DEBIS) CDA. INC. 5 0.00% 138 RIO ALGOM LTD. † 0 10 0.00% 188 CO-STEEL INC. 0 6 0.00% 140 G.T.C. TRANSCONTINENTIAL GROUP LTD. 2 6 33.33% 189 NISSAN CANADA INC. 0 6 0.00% 141 GUIF CANADA RESOURCES LTD. 1 12 8.33% 19 E-L FINANCIAL CORP. LTD. 1 14 7.14% 141 HE MARITIME LIFE ASSURANCE CO. 3 18 16.67% 19 0.00% 194 BRACKNELL CORP. 0 9 0.00% 144 TRIZECHAHN CORP. 0 12 0.00% 194 BRACKNELL CORP. 0 9 0.00% 145 JOHN DEERE LTD. 1 8 12.50% 195 CALI-NET ENTERPRISES INC. 0 9 0.00% 146 SINCLAVALDIN GROUP INC. 2 12 16.67% 195 CALI-NET ENTERPRISES INC. 0 9 0.00% 147 BOLDOEN LTD. 0 7 0.00% 198 HONEYWELL LTD. 0 7 0.00% 148 IMPERIAL TOBACCO CANADA LTD. 0 7 0.00% 149 FUTURE SHOP LTD. 0 7 0.00% 199 HEWCOLTD. 0 7 0.00% 149 FUTURE SHOP LTD. 0 7 0.00% 199 HECK CORP. 1 11 9.09% 140 LTD. 10 LTD. 0 7 0.00% 199 HEWCOLTD. 0 7 0.00% 149 FUTURE SHOP LTD. 0 7 0.00% 199 HEWCOLTD. 0 7 0.00%	125	COOPÉRATIVE FÉDÉRÉE DE QUÉBEC	1	15	6.67%	175	BRITISH COLUMBIA LOTTERY CORP.	5	8	62.50%
128 EXPORT DEVELOPMENT CORP. 2 12 16.67% 178 CONSUMERS PACKAGING INC. 0 9 0.00% 129 TRANSAT A.T. INC. 1 13 7.69% 179 PEPSI-COLA CANADA LTD. 1 3 33.33% 130 PREMDOR INC. 0 9 0.00% 180 PRECISION DRILLING CORP. 0 7 0.00% 131 TORONTO HYDRO CORP. 1 11 9.09% 181 LINAMAR CORP. 1 7 14.29% 132 PROCTER & GAMBLE CANADA INC. 0 3 0.00% 182 VOLKSWAGEN CANADA INC. 0 3 0.00% 133 MOLSON INC. 0 12 0.00% 183 THE LOEWEN GROUP INC. 1 8 12.50% 134 COMINCO LTD. † 0 5 0.00% 184 RONA INC. 0 15 0.00% 135 SAPUTO GROUP INC. 2 7 28.57% 185 LAFARGE CANADA INC. 1 16 6.25%<	126	MCDONALD'S RESTAURANTS OF CANADA LTD.	1	13	7.69%	176	MITEL CORP.	0	13	0.00%
129 TRANSAT A.T. INC.	127	BARRICK GOLD CORP.	0	12	0.00%	177	MANITOBA HYDRO	1	11	9.09%
130 PREMDOR INC. 0 9 0.00% 180 PRECISION DRILLING CORP. 0 7 0.00% 131 TORONTO HYDRO CORP. 1 11 9.09% 181 LINAMAR CORP. 1 7 14.29% 132 PROCTER & GAMBLE CANADA INC. 0 3 0.00% 182 VOLKSWAGEN CANADA INC. 0 3 0.00% 133 MOLSON INC. 0 12 0.00% 183 THE LOEWEN GROUP INC. 1 8 12.50% 134 COMINCO LID.† 0 5 0.00% 184 RONA INC. 0 15 0.00% 135 SAPUTO GROUP INC. 1 16 6.25% 135 SAPUTO GROUP INC. 2 7 28.57% 185 LAFAGE CANADA INC. 1 16 6.25% 136 JAMES RICHARDSON & SONS, LTD. 2 7 28.57% 186 BC GAS INC. 1 13 7.69% 137 EXTENDICARE INC. 0 13 0.00% 187 DAIMLERCHRYSLER FINANCIAL SERVICES (DEBIS) CDA. INC.0 5 0.00% 138 RIO ALGOM LTD.† 0 10 0.00% 188 CO-STEEL INC. 0 10 0.00% 139 HEWLETT-PACKARD (CANADA) LTD. 2 6 33.33% 189 NISSAN CANADA INC. 0 6 0.00% 141 GULF CANADA RESOURCES ITD. 1 12 8.33% 191 E-L FINANCIAL CORP, LTD. 1 14 7.14% 142 THE MARITIME LIFE ASSURANCE CO. 3 18 16.67% 192 DOW CHEMICAL CANADA INC. 0 3 0.00% 144 UNITED GRAIN GROWERS LTD. 1 8 12.50% 194 BRACKNELL CORP. 0 9 0.00% 145 JOHN DEERE LTD. 1 8 12.50% 195 CALL-NET ENTERPRISES INC. 0 9 0.00% 146 SNC-LAVAJUN GROUP INC. 2 12 16.67% 195 CALL-NET ENTERPRISES INC. 0 9 0.00% 148 IMPERIAL TOBACCO CANADA LTD. 0 7 0.00% 198 HONEYWELL LTD. 2 5 40.00% 149 IMPERIAL TOBACCO CANADA LTD. 0 7 0.00% 149 IMPERIAL TOBACCO CANADA LTD. 0	128	EXPORT DEVELOPMENT CORP.	2	12	16.67%	178	CONSUMERS PACKAGING INC.	0	9	0.00%
131 TORONTO HYDRO CORP. 1 1 11 9.09% 181 LINAMAR CORP. 1 7 14.29% 132 PROCTER & GAMBLE CANADA INC. 0 3 0.00% 133 MOLSON INC. 0 12 0.00% 183 THE LOEWEN GROUP INC. 1 8 12.50% 134 COMINCO LTD.† 0 5 0.00% 184 RONA INC. 0 15 0.00% 135 SAPUTO GROUP INC. 2 7 28.57% 185 LAFARGE CANADA INC. 1 16 6.25% 136 JAMES RICHARDSON & SONS, LTD. 2 7 28.57% 186 BC GAS INC. 1 13 7.69% 137 EXTENDICARE INC. 0 13 0.00% 187 DAIMLERCHRYSLER FINANCIAL SERVICES (DEBIS) CDA. INC. 0 5 0.00% 138 RIO ALGOM LTD.† 0 10 0.00% 188 CO-STEEL INC. 0 10 0.00% 139 HEWLETT-PACKARD (CANADA) LTD. 2 6 33.33% 189 NISSAN CANADA INC. 0 6 0.00% 140 G.T.C. TRANSCONTINENTAL GROUP LTD. 2 10 20.00% 190 NORSKE SKOG CANADA LTD. 0 7 0.00% 141 GUIF CANADA RESOURCES LTD. 1 12 8.33% 191 E-L FINANCIAL CORP. LTD. 1 14 7.14% 142 THE MARITIME LIFE ASSURANCE CO. 3 18 16.67% 192 DOWOM 144 TRIZECHAHN CORP. 0 12 0.00% 193 MURPHY OIL CO. LTD. 0 7 0.00% 144 TRIZECHAHN CORP. 0 12 0.00% 194 BRACKNELL CORP. 0 9 0.00% 145 JOHN DEERE LTD. 1 8 12.50% 195 CALL-NET ENTERPRISES INC. 0 9 0.00% 146 SNC-LAVALIN GROUP INC. 2 12 16.67% 196 NEW BRUNSWICK POWER CORP. 1 11 9.09% 147 BOLIDEN LTD. 0 7 0.00% 148 IMPERIAL TOBACCO CANADA LTD. 0 7 0.00% 149 FUTURE SHOP LTD. 0 7 0.00% 149 FUTURE SHOP LTD. 0 7 0.00%	129	TRANSAT A.T. INC.	1	13	7.69%	179	PEPSI-COLA CANADA LTD.	1	3	33.33%
132 PROCTER & GAMBLE CANADA INC. 0 3 0.00% 182 VOLKSWAGEN CANADA INC. 0 3 0.00% 133 MOLSON INC. 0 12 0.00% 183 THE LOEWEN GROUP INC. 1 8 12.50% 134 COMINCO LTD. † 0 5 0.00% 184 RONA INC. 0 15 0.00% 135 SAPUTO GROUP INC. 2 7 28.57% 185 LAFARGE CANADA INC. 1 16 6.25% 136 JAMES RICHARDSON & SONS, LTD. 2 7 28.57% 186 BC GAS INC. 1 13 7.69% 137 EXTENDICARE INC. 0 13 0.00% 187 DAIMLERCHRYSLER FINANCIAL SERVICES (DEBIS) CDA. INC. 5 0.00% 138 RIO ALGOM ITD. † 0 10 0.00% 188 CO-STEEL INC. 0 10 0.00% 139 HEWLETT-PACKARD (CANADA) LTD. 2 6 33.33% 189 NISSAN CANADA INC. 0 6 0.00% 140 G.T.C. TRANSCONTINENTAL GROUP LTD. 2 10 20.00% 190 NORSKE SKOG CANADA LTD. 0 7 0.00% 141 GULF CANADA RESOURCES LTD. 1 12 8.33% 191 E-L FINANCIAL CORP. LTD. 1 14 7.14% 142 THE MARITIME LIFE ASSURANCE CO. 3 18 16.67% 192 DOW CHEMICAL CANADA INC. 0 3 0.00% 144 TRIZECHAHN CORP. 0 12 0.00% 194 BRACKNELL CORP. 0 9 0.00% 145 JOHN DEERE LTD. 1 8 12.50% 195 CALL-NET ENTERPRISES INC. 0 9 0.00% 146 SNC-LAVALIN GROUP INC. 2 12 16.67% 196 NEW BRUNSWICK POWER CORP. 1 11 9.09% 148 IMPERIAL TOBACCO CANADA LTD. 0 7 0.00% 149 IMPERIAL TOBACCO CANADA LTD.	130	PREMDOR INC.	0	9	0.00%	180	PRECISION DRILLING CORP.	0	7	0.00%
133 MOLSON INC. 0 12 0.00% 183 THE LOEWEN GROUP INC. 1 8 12.50% 134 COMINCO LTD. † 0 5 0.00% 184 RONA INC. 0 15 0.00% 135 SAPUTO GROUP INC. 2 7 28.57% 185 LAFARGE CANADA INC. 1 16 6.25% 136 JAMES RICHARDSON & SONS, LTD. 2 7 28.57% 186 BC GAS INC. 1 13 7.69% 137 EXTENDICARE INC. 0 13 0.00% 187 DAIMLERCHRYSLER FINANCIAL SERVICES (DEBIS) CDA. INC. 5 0.00% 138 RIO ALGOM LTD. † 0 10 0.00% 188 CO-STEEL INC. 0 10 0.00% 139 HEWLETT-PACKARD (CANADA) LTD. 2 6 33.33% 189 NISSAN CANADA INC. 0 6 0.00% 140 G.T.C. TRANSCONTINENTAL GROUP LTD. 2 10 20.00% 190 NORSKE SKOG CANADA LTD. 0 7	131	TORONTO HYDRO CORP.	1	11	9.09%	181	LINAMAR CORP.	1	7	14.29%
134 COMINCO LTD. † 0 5 0.00% 184 RONA INC. 0 15 0.00% 135 SAPUTO GROUP INC. 2 7 28.57% 185 LAFARGE CANADA INC. 1 16 6.25% 136 JAMES RICHARDSON & SONS, LTD. 2 7 28.57% 186 BC GAS INC. 1 13 7.69% 137 EXTENDICARE INC. 0 13 0.00% 187 DAIMLERCHRYSLER FINANCIAL SERVICES (DEBIS) CDA. INC.0 5 0.00% 138 RIO ALGOM LTD. † 0 10 0.00% 188 CO-STEEL INC. 0 10 0.00% 139 HEWLETT-PACKARD (CANADA) LTD. 2 6 33.33% 189 NISSAN CANADA INC. 0 6 0.00% 140 G.T.C. TRANSCONTINENTAL GROUP LTD. 2 10 20.00% 190 NORSKE SKOG CANADA LTD. 0 7 0.00% 141 GULF CANADA RESOURCES LTD. 1 12 8.33% 191 E-L FINANCIAL CORP. LTD. 0	132	PROCTER & GAMBLE CANADA INC.	0	3	0.00%	182	VOLKSWAGEN CANADA INC.	0	3	0.00%
135 SAPUTO GROUP INC. 2 7 28.57% 185 LAFARGE CANADA INC. 1 16 6.25% 136 JAMES RICHARDSON & SONS, LTD. 2 7 28.57% 186 BC GAS INC. 1 13 7.69% 137 EXTENDICARE INC. 0 13 0.00% 188 CO-STEEL INC. 0 10 0.00% 188 RIO ALGOM LTD. † 0 10 0.00% 188 CO-STEEL INC. 0 10 0.00% 140 G.T.C. TRANSCONTINENTAL GROUP LTD. 2 10 20.00% 190 NORSKE SKOG CANADA LTD. 0 7 0.00% 141 GULF CANADA RESOURCES LTD. 1 12 8.33% 191 E-L FINANCIAL CORP. LTD. 1 14 7.14% 142 THE MARITIME LIFE ASSURANCE CO. 3 18 16.67% 192 DOW CHEMICAL CANADA INC. 0 3 0.00% 144 TRIZECHAHN CORP. 0 12 0.00% 194 BRACKNELL CORP. 10 9 0.00% 145 JOHN DEERE LTD. 1 8 12.50% 195 CALL-NET ENTERPRISES INC. 0 9 0.00% 146 SNC-LAVALIN GROUP INC. 2 12 16.67% 196 NEW BRUNSWICK POWER CORP. 1 11 9.09% 147 BOLIDEN LTD. 0 7 0.00% 197 EMCOLID. 0 7 0.00% 148 IMPERIAL TOBACCO CANADA LTD. 0 7 0.00% 197 EMCOLID. 0 7 0.00% 148 IMPERIAL TOBACCO CANADA LTD. 0 7 0.00% 197 EMCOLID. 0 7 0.00% 198 HONEYWELL LTD. 0 7 0.00% 198 HONEYWELL LTD. 0 7 0.00% 199 TECK CORP. 1 11 9.09% 149 FUTURE SHOP LTD. 0 7 0.00% 199 TECK CORP. 1 10 0.00% 190 NORS EXCEPTED NOT THE CORP. 1 10 0.00% 190 NORS EXCEPTED NOT THE CORP. 1 11 9.09% 140 SNC-LAVALIN GROUP INC. 2 12 16.67% 196 NEW BRUNSWICK POWER CORP. 1 11 9.09% 140 SNC-LAVALIN GROUP INC. 2 12 16.67% 196 NEW BRUNSWICK POWER CORP. 1 11 9.09% 140 IMPERIAL TOBACCO CANADA LTD. 0 7 0.00% 199 TECK CORP. 1 0 16 0.00% 190 TECK CORP. 1 0 16 0.00%	133	MOLSON INC.	0	12	0.00%	183	THE LOEWEN GROUP INC.	1	8	12.50%
136 JAMES RICHARDSON & SONS, LTD. 2 7 28.57% 186 BC GAS INC. 1 13 7.69% 137 EXTENDICARE INC. 0 13 0.00% 187 DAIMLERCHRYSLER FINANCIAL SERVICES (DEBIS) CDA. INC.0 5 0.00% 138 RIO ALGOM LTD. † 0 10 0.00% 188 CO-STEEL INC. 0 10 0.00% 139 HEWLETT-PACKARD (CANADA) LTD. 2 6 33.33% 189 NISSAN CANADA INC. 0 6 0.00% 140 G.T.C. TRANSCONTINENTAL GROUP LTD. 2 10 20.00% 190 NORSKE SKOG CANADA LTD. 0 7 0.00% 141 GULF CANADA RESOURCES LTD. 1 12 8.33% 191 E-L FINANCIAL CORP. LTD. 1 14 7.14% 142 THE MARITIME LIFE ASSURANCE CO. 3 18 16.67% 192 DOW CHEMICAL CANADA INC. 0 3 0.00% 143 UNITED GRAIN GROWERS LTD. 0 14 0.00% 193 MUR	134	COMINCO LTD. †	0	5	0.00%	184	RONA INC.	0	15	0.00%
137 EXTENDICARE INC. 0 13 0.00% 187 DAIMLERCHRYSLER FINANCIAL SERVICES (DEBIS) CDA. INC.0 5 0.00% 138 RIO ALGOM LTD. † 0 10 0.00% 188 CO-STEEL INC. 0 10 0.00% 139 HEWLETT-PACKARD (CANADA) LTD. 2 6 33.33% 189 NISSAN CANADA INC. 0 6 0.00% 140 G.T.C. TRANSCONTINENTAL GROUP LTD. 2 10 20.00% 190 NORSKE SKOG CANADA LTD. 0 7 0.00% 141 GULF CANADA RESOURCES LTD. 1 12 8.33% 191 E-L FINANCIAL CORP. LTD. 1 14 7.14% 142 THE MARITIME LIFE ASSURANCE CO. 3 18 16.67% 192 DOW CHEMICAL CANADA INC. 0 3 0.00% 143 UNITED GRAIN GROWERS LTD. 0 14 0.00% 193 MURPHY OIL CO. LTD. 0 7 0.00% 144 TRIZECHAHN CORP. 0 1 8 12.50% 195	135	SAPUTO GROUP INC.	2	7	28.57%	185	LAFARGE CANADA INC.	1	16	6.25%
138 RIO ALGOM LITD. † 0 10 0.00% 188 CO-STEEL INC. 0 10 0.00% 139 HEWLETT-PACKARD (CANADA) LITD. 2 6 33.33% 189 NISSAN CANADA INC. 0 6 0.00% 140 G.T.C. TRANSCONTINENTAL GROUP LITD. 2 10 20.00% 190 NORSKE SKOG CANADA LITD. 0 7 0.00% 141 GULF CANADA RESOURCES LITD. 1 12 8.33% 191 E-L FINANCIAL CORP. LITD. 1 14 7.14% 142 THE MARITIME LIFE ASSURANCE CO. 3 18 16.67% 192 DOW CHEMICAL CANADA INC. 0 3 0.00% 143 UNITED GRAIN GROWERS LITD. 0 14 0.00% 193 MURPHY OIL CO. LITD. 0 7 0.00% 144 TRIZECHAHN CORP. 0 12 0.00% 194 BRACKNELL CORP. 0 9 0.00% 145 JOHN DEERE LITD. 1 8 12.50% 195 CALL-NET ENTERPRISES INC. 0 9 0.00% 146 SNC-LAVALIN GROUP INC.	136	JAMES RICHARDSON & SONS, LTD.	2	7	28.57%	186	BC GAS INC.	1	13	7.69%
139 HEWLETT-PACKARD (CANADA) LTD. 2 6 33.33% 189 NISSAN CANADA INC. 0 6 0.00% 140 G.T.C. TRANSCONTINENTAL GROUP LTD. 2 10 20.00% 190 NORSKE SKOG CANADA LTD. 0 7 0.00% 141 GULF CANADA RESOURCES LTD. 1 12 8.33% 191 E-L FINANCIAL CORP. LTD. 1 14 7.14% 142 THE MARITIME LIFE ASSURANCE CO. 3 18 16.67% 192 DOW CHEMICAL CANADA INC. 0 3 0.00% 143 UNITED GRAIN GROWERS LTD. 0 14 0.00% 193 MURPHY OIL CO. LTD. 0 7 0.00% 144 TRIZECHAHN CORP. 0 12 0.00% 194 BRACKNELL CORP. 0 9 0.00% 145 JOHN DEERE LTD. 1 8 12.50% 195 CALL-NET ENTERPRISES INC. 0 9 0.00% 146 SNC-LAVALIN GROUP INC. 2 12 16.67% 196 NEW BRUNSWICK POWER CORP. 1 11 9.09% 147 BOLIDEN LTD. 0 5 0.00% 197 EMCO LTD. 0 7 0.00% 148 IMPERIAL TOBACCO CANADA LTD. 0 7 0.00% </td <td>137</td> <td>EXTENDICARE INC.</td> <td>0</td> <td>13</td> <td>0.00%</td> <td>187</td> <td>DAIMLERCHRYSLER FINANCIAL SERVICES (DEBIS) CDA</td> <td>A. INC.0</td> <td>5</td> <td>0.00%</td>	137	EXTENDICARE INC.	0	13	0.00%	187	DAIMLERCHRYSLER FINANCIAL SERVICES (DEBIS) CDA	A. INC.0	5	0.00%
140 G.T.C. TRANSCONTINENTAL GROUP LTD. 2 10 20.00% 190 NORSKE SKOG CANADA LTD. 0 7 0.00% 141 GULF CANADA RESOURCES LTD. 1 12 8.33% 191 E-L FINANCIAL CORP. LTD. 1 14 7.14% 142 THE MARITIME LIFE ASSURANCE CO. 3 18 16.67% 192 DOW CHEMICAL CANADA INC. 0 3 0.00% 143 UNITED GRAIN GROWERS LTD. 0 14 0.00% 193 MURPHY OIL CO. LTD. 0 7 0.00% 144 TRIZECHAHN CORP. 0 12 0.00% 194 BRACKNELL CORP. 0 9 0.00% 145 JOHN DEERE LTD. 1 8 12.50% 195 CALL-NET ENTERPRISES INC. 0 9 0.00% 146 SNC-LAVALIN GROUP INC. 2 12 16.67% 196 NEW BRUNSWICK POWER CORP. 1 11 9.09% 147 BOLIDEN LTD. 0 5 0.00% 197 EMCO LTD. 0 7 0.00% 148 IMPERIAL TOBACCO CANADA LTD. 0 </td <td>138</td> <td>RIO ALGOM LTD. †</td> <td>0</td> <td>10</td> <td>0.00%</td> <td>188</td> <td>CO-STEEL INC.</td> <td>0</td> <td>10</td> <td>0.00%</td>	138	RIO ALGOM LTD. †	0	10	0.00%	188	CO-STEEL INC.	0	10	0.00%
141 GULF CANADA RESOURCES LTD. 1 12 8.33% 191 E-L FINANCIAL CORP. LTD. 1 14 7.14% 142 THE MARITIME LIFE ASSURANCE CO. 3 18 16.67% 192 DOW CHEMICAL CANADA INC. 0 3 0.00% 143 UNITED GRAIN GROWERS LTD. 0 14 0.00% 193 MURPHY OIL CO. LTD. 0 7 0.00% 144 TRIZECHAHN CORP. 0 12 0.00% 194 BRACKNELL CORP. 0 9 0.00% 145 JOHN DEERE LTD. 1 8 12.50% 195 CALL-NET ENTERPRISES INC. 0 9 0.00% 146 SNC-LAVALIN GROUP INC. 2 12 16.67% 196 NEW BRUNSWICK POWER CORP. 1 11 9.09% 147 BOLIDEN LTD. 0 5 0.00% 197 EMCO LTD. 0 7 0.00% 148 IMPERIAL TOBACCO CANADA LTD. 0 8 0.00% 198 HONEYWELL LTD. 2 5 40.00% 149 FUTURE SHOP LTD. 0 7 <	139	HEWLETT-PACKARD (CANADA) LTD.	2	6	33.33%	189	NISSAN CANADA INC.	0	6	0.00%
142 THE MARITIME LIFE ASSURANCE CO. 3 18 16.67% 192 DOW CHEMICAL CANADA INC. 0 3 0.00% 143 UNITED GRAIN GROWERS LTD. 0 14 0.00% 193 MURPHY OIL CO. LTD. 0 7 0.00% 144 TRIZECHAHN CORP. 0 12 0.00% 194 BRACKNELL CORP. 0 9 0.00% 145 JOHN DEERE LTD. 1 8 12.50% 195 CALL-NET ENTERPRISES INC. 0 9 0.00% 146 SNC-LAVALIN GROUP INC. 2 12 16.67% 196 NEW BRUNSWICK POWER CORP. 1 11 9.09% 147 BOLIDEN LTD. 0 5 0.00% 197 EMCO LTD. 0 7 0.00% 148 IMPERIAL TOBACCO CANADA LTD. 0 8 0.00% 198 HONEYWELL LTD. 2 5 40.00% 149 FUTURE SHOP LTD. 0 7 0.00% 199 TECK CORP. † 0 16 0.00%	140	G.T.C. TRANSCONTINENTAL GROUP LTD.	2	10	20.00%	190	NORSKE SKOG CANADA LTD.	0	7	0.00%
143 UNITED GRAIN GROWERS LTD. 0 14 0.00% 193 MURPHY OIL CO. LTD. 0 7 0.00% 144 TRIZECHAHN CORP. 0 12 0.00% 194 BRACKNELL CORP. 0 9 0.00% 145 JOHN DEERE LTD. 1 8 12.50% 195 CALL-NET ENTERPRISES INC. 0 9 0.00% 146 SNC-LAVALIN GROUP INC. 2 12 16.67% 196 NEW BRUNSWICK POWER CORP. 1 11 9.09% 147 BOLIDEN LTD. 0 5 0.00% 197 EMCO LTD. 0 7 0.00% 148 IMPERIAL TOBACCO CANADA LTD. 0 8 0.00% 198 HONEYWELL LTD. 2 5 40.00% 149 FUTURE SHOP LTD. 0 7 0.00% 199 TECK CORP. † 0 16 0.00%	141	GULF CANADA RESOURCES LTD.	1	12	8.33%	191	E-L FINANCIAL CORP. LTD.	1	14	7.14%
144 TRIZECHAHN CORP. 0 12 0.00% 194 BRACKNELL CORP. 0 9 0.00% 145 JOHN DEERE LTD. 1 8 12.50% 195 CALL-NET ENTERPRISES INC. 0 9 0.00% 146 SNC-LAVALIN GROUP INC. 2 12 16.67% 196 NEW BRUNSWICK POWER CORP. 1 11 9.09% 147 BOLIDEN LTD. 0 5 0.00% 197 EMCO LTD. 0 7 0.00% 148 IMPERIAL TOBACCO CANADA LTD. 0 8 0.00% 198 HONEYWELL LTD. 2 5 40.00% 149 FUTURE SHOP LTD. 0 7 0.00% 199 TECK CORP. † 0 16 0.00%	142	THE MARITIME LIFE ASSURANCE CO.	3	18	16.67%	192	DOW CHEMICAL CANADA INC.	0	3	0.00%
145 JOHN DEERE LTD. 1 8 12.50% 195 CALL-NET ENTERPRISES INC. 0 9 0.00% 146 SNC-LAVALIN GROUP INC. 2 12 16.67% 196 NEW BRUNSWICK POWER CORP. 1 11 11 9.09% 147 BOLIDEN LTD. 0 5 0.00% 197 EMCO LTD. 0 7 0.00% 148 IMPERIAL TOBACCO CANADA LTD. 0 8 0.00% 198 HONEYWELL LTD. 2 5 40.00% 149 FUTURE SHOP LTD. 0 7 0.00% 199 TECK CORP. † 0 16 0.00%	143	UNITED GRAIN GROWERS LTD.	0	14	0.00%	193	MURPHY OIL CO. LTD.	0	7	0.00%
145 JOHN DEERE LTD. 1 8 12.50% 195 CALL-NET ENTERPRISES INC. 0 9 0.00% 146 SNC-LAVALIN GROUP INC. 2 12 16.67% 196 NEW BRUNSWICK POWER CORP. 1 11 9.09% 147 BOLIDEN LTD. 0 5 0.00% 197 EMCO LTD. 0 7 0.00% 148 IMPERIAL TOBACCO CANADA LTD. 0 8 0.00% 198 HONEYWELL LTD. 2 5 40.00% 149 FUTURE SHOP LTD. 0 7 0.00% 199 TECK CORP. † 0 16 0.00%	144	TRIZECHAHN CORP.	0	12	0.00%	194	BRACKNELL CORP.	0	9	0.00%
146 SNC-LAVALIN GROUP INC. 2 12 16.67% 196 NEW BRUNSWICK POWER CORP. 1 11 9.09% 147 BOLIDEN LTD. 0 5 0.00% 197 EMCO LTD. 0 7 0.00% 148 IMPERIAL TOBACCO CANADA LTD. 0 8 0.00% 198 HONEYWELL LTD. 2 5 40.00% 149 FUTURE SHOP LTD. 0 7 0.00% 199 TECK CORP.† 0 16 0.00%	145		1			195		0	9	
147 BOLIDEN LTD. 0 5 0.00% 197 EMCO LTD. 0 7 0.00% 148 IMPERIAL TOBACCO CANADA LTD. 0 8 0.00% 198 HONEYWELL LTD. 2 5 40.00% 149 FUTURE SHOP LTD. 0 7 0.00% 199 TECK CORP. † 0 16 0.00%	146		2			196		1	11	
148 IMPERIAL TOBACCO CANADA LTD. 0 8 0.00% 198 HONEYWELL LTD. 2 5 40.00% 149 FUTURE SHOP LTD. 0 7 0.00% 199 TECK CORP. † 0 16 0.00%	147		0			197		0	7	
149 FUTURE SHOP LTD. 0 7 0.00% 199 TECK CORP. † 0 16 0.00%			0					2		
			0							
				3	0.00%				12	0.00%

[†] See addendum notes on page 28

APPENDIX 1: NUMBER AND PER CENT OF WOMEN BOARD DIRECTORS RANKED BY COMPANY REVENUE

Rank	c Company	Total	Total	Per Cent	Rank	c Company	Total	Total	Per Cent
	. Company	Women	Directors	Women		. Jonipunj	Women	Directors	Women
		Directors		Directors			Directors		Directors
201	TELESYSTEM INTERNATIONAL WIRELESS INC.	1	15	6.67%	251	EMERA INC.	3	11	27.27%
202	DMR CONSULTING GROUP INC.	1	5	20.00%	252	RIO ALTO EXPLORATION LTD.	0	5	0.00%
203	MDC CORP. INC.	0	12	0.00%	253	HALLIBURTON GROUP CANADA INC.	0	6	0.00%
204	CAE INC.	0	11	0.00%	254	STATE FARM GROUP †	8	51	15.69%
205	CISCO SYSTEMS CANADA CO.	0	3	0.00%	255	BASF CANADA INC.	1	6	16.67%
206	WAJAX LTD.	1	9	11.11%	256	INTERNATIONAL TRUCK AND ENGINE CORP. CDA.	0	5	0.00%
207	NABISCO LTD	1	6	16.67%	257	ATLANTIC LOTTERY CORP.	0	8	0.00%
208	ANDERSON EXPLORATION LTD.	1	9	11.11%	258	MACKENZIE FINANCIAL CORP.	1	10	10.00%
209	DOREL INDUSTRIES INC.	0	7	0.00%	259	VENTRA GROUP INC.	0	7	0.00%
210	LAURENTIAN BANK OF CANADA	4	15	26.70%	260	MERCK FROSST CANADA & CO.	1	10	10.00%
211	THE CANAM MANAC GROUP INC.	2	11	18.18%	261	PACIFICA PAPERS INC.	1	7	14.29%
212	ALGOMA STEEL INC.	0	13	0.00%	262	MANITOBA TELECOM SERVICES INC.	2	14	14.29%
213	SASKATCHEWAN POWER CORP.	3	11	27.27%	263	DELOITTE & TOUCHE LLP	2	19	10.53%
214	CANPOTEX LTD.	0	7	0.00%	264	THE INDEPENDENT ORDER OF FORESTERS	3	15	20.00%
215	WELDWOOD OF CANADA LTD.	0	1	0.00%	265	SAMUEL MANU-TECH INC.	1	7	14.29%
216	MOTOROLA CANADA LTD.	0	3	0.00%	266	TOROMONT INDUSTRIES LTD.	0	8	0.00%
217	CARA OPERATIONS LTD.	2	10	20.00%	267	QIT-FER ET TITANE INC.	0	5	0.00%
218	MAZDA CANADA INC.	1	8	12.50%	268	ALBERTA TREASURY BRANCHES	1	12	8.33%
219	ALLIANCE FOREST PRODUCTS INC.	2	11	18.18%	269	MARUBENI CANADA LTD.	0	5	0.00%
220	DYLEX LTD.	2	9	22.22%	270	ALLIANCE ATLANTIS COMMUNICATIONS INC.	1	19	5.26%
221	THE WAWANESA MUTUAL INSURANCE CO.	2	11	18.18%	271	CITIBANK CANADA	1	8	12.50%
222	ST. LAWRENCE CEMENT INC.	0	12	0.00%	272	HURRICANE HYDROCARBONS LTD.	0	7	0.00%
223	HUSKY INJECTION MOLDING SYSTEMS LTD.	1	6	16.67%	273	UNITED FARMERS OF ALBERTA CO-OPERATIVE LTD.		8	0.00%
224	PMC-SIERRA, INC.	0	5	0.00%	274	IVANHOE INC.	0	10	0.00%
225	JOHNSON CONTROLS LTD.	1	12	8.33%	275	360NETWORKS INC.	0	14	0.00%
226	CHEVRON CANADA LTD. †	1	5	20.00%	276	ELLIS DON INC.	0	8	0.00%
227	PRÉVOST CAR INC.	0	9	0.00%	277	FLUOR CANADA LTD.	0	1	0.00%
228	MERISEL CANADA INC.	0	2	0.00%	278	CANADA 3000 INC.	0	10	0.00%
229	PARRISH & HEIMBECKER LTD.	0	8	0.00%	279	INTERNATIONAL FOREST PRODUCTS LTD.	0	13	0.00%
230	ARMBRO ENTERPRISES INC.	0	8	0.00%	280	ASTRAZENECA CANADA INC.	4	9	44.44%
231	MICROSOFT CANADA INC.	0	2	0.00%	281	CANWEST GLOBAL COMMUNICATIONS CORP.	2	10	20.00%
232	SONY OF CANADA LTD.	0	5	0.00%	282	FPI LTD.	0	13	0.00%
233	GEAC COMPUTER CORP. LTD.	0	8	0.00%	283	COGNOS INC.	1	8	12.50%
234	XCAN GRAIN POOL LTD.	0	4	0.00%	284	SLATER STEEL INC.	0	7	0.00%
235	MERCEDES-BENZ CANADA INC.	0	5	0.00%	285	INTERTAN INC.	0	8	0.00%
236	INTERTAPE POLYMER GROUP INC.	0	7	0.00%	286	TRANSAMERICA LIFE CANADA	1	13	7.69%
237	SHAW COMMUNICATIONS INC.	0	14	0.00%	287	LLOYD'S UNDERWRITERS	1	18	5.56%
238	IVACO INC.	0	8	0.00%	288	CROWN CORK & SEAL CANADA INC.	0	7	0.00%
239	ISPAT SIDBEC INC.	0	4	0.00%	289	ALLIANZ CANADA	0	7	0.00%
240	DOMAN INDUSTRIES LTD.	0	8	0.00%	290	CANADIAN HUNTER EXPLORATION LTD.	0	8	0.00%
241	PENN WEST PETROLEUM LTD.	0	6	0.00%	291	NOVAMERICAN STEEL INC.	0	6	0.00%
242	AXA CANADA INC.	0	4	0.00%	292	DEUTSCHE BANK CANADA	0	8	0.00%
242	CADILLAC FAIRVIEW CORP.	0	7	0.00%	292	ZURICH CANADA	1	12	8.33%
243	PPG CANADA INC.	0	1	0.00%	293	GLAXO WELLCOME INC.	1	4	25.00%
244	PRICEWATERHOUSECOOPERS LLP	2	18	11.11%	295	CAMECO CORP.	1	12	8.33%
245	SLOCAN FOREST PRODUCTS LTD.	0	11	0.00%	295	CANON CANADA INC.	1	5	20.00%
246	TEKNION CORP.	1	8	12.50%	290	LEROUX STEEL INC.	0	7	0.00%
247	NAV CANADA	2	15	13.33%	297	CANADIAN WASTE SERVICES INC.	0	2	0.00%
248	TAIGA FOREST PRODUCTS LTD.	0	10	0.00%	298		2	15	13.33%
			7			SSQ VIE	1		
250	CANADIAN COMMERCIAL CORP.	1	1	14.29%	300	HARTCO CORP.		6	16.67%

APPENDIX 1: NUMBER AND PER CENT OF WOMEN BOARD DIRECTORS RANKED BY COMPANY REVENUE

Rank	Company	Total	Total	Per Cent	Rank	Company	Total	Total	Per Cent
		Women	Directors	Women			Women	Directors	Women
		Directors		Directors			Directors		Directors
301	ANGLO-CANADIAN TELEPHONE CO.	0	6	0.00%	351	FARM CREDIT CORP.	6	12	50.00%
302	VAN WATERS & ROGERS LTD. †	0	5	0.00%	352	ROBIN HOOD MULTIFOODS INC.	0	5	0.00%
303	ENSIGN RESOURCE SERVICE GROUP INC.	0	8	0.00%	353	ATS AUTOMATION TOOLING SYSTEMS INC.	0	7	0.00%
304	MONSANTO CANADA INC. †	0	4	0.00%	354	UNIVERSAL STUDIOS CANADA	0	3	0.00%
305	SUPERIOR PROPANE INCOME FUND	0	3	0.00%	355	DYNACARE INC.	0	9	0.00%
306	CREO PRODUCTS INC.	0	9	0.00%	356	PROVIDENT LIFE AND ACCIDENT INSURANCE CO.	0	5	0.00%
307	MITSUBISHI CANADA LTD.	0	6	0.00%	357	SCHNEIDER CORP.	0	5	0.00%
308	CHAPTERS INC.	1	8	12.50%	358	MOSAIC GROUP INC.	0	7	0.00%
309	NORTH WEST CO. FUND	1	12	8.33%	359	REITMANS (CANADA) LTD.	0	7	0.00%
310	KPMG LLP	2	18	11.11%	360	RIVERSIDE FOREST PRODUCTS LTD.	0	5	0.00%
311	DOMCO TARKETT INC.	0	11	0.00%	361	ROLLS-ROYCE CANADA LTD.	0	2	0.00%
312	LUSCAR COAL LTD.	0	7	0.00%	362	PÉTROMONT & CO., LIMITED PARTNERSHIP	1	9	11.11%
313	CINRAM INTERNATIONAL INC.	1	8	12.50%	363	VANCOUVER CITY SAVINGS CREDIT UNION	6	9	66.67%
314	PHARMASAVE DRUGS (NATIONAL) LTD.	2	11	18.18%	364	AGF MANAGEMENT LTD.	0	8	0.00%
315	KOMATSU CANADA LTD.	0	5	0.00%	365	VITRAN CORP. INC.	0	7	0.00%
316	GRAND & TOY LTD.	0	2	0.00%	366	PFIZER CANADA INC.	0	5	0.00%
317	HYUNDAI AUTO CANADA INC.	0	4	0.00%	367	ALTAGAS SERVICES INC.	1	8	12.50%
318	MCDERMOTT ENGINEERS & CONSTRUCTORS (CANADA) LTD.0	3	0.00%	368	RIDLEY INC.	0	5	0.00%
319	CALGARY CO-OPERATIVE ASSOCIATION LTD.	5	9	55.56%	369	CO-OPERATORS LIFE INSURANCE CO.	5	20	25.00%
320	IRON ORE CO. OF CANADA	0	10	0.00%	370	HARRIS STEEL GROUP INC.	0	9	0.00%
321	MAGELLAN AEROSPACE CORP.	0	9	0.00%	371	CANADIAN BROADCASTING CORP.	4	10	40.00%
322	EXPORT PACKERS CO. INC.	0	2	0.00%	372	LEGACY HOTELS REAL ESTATE INVESTMENT TRUST	0	7	0.00%
323	FEDNAV LTD.	0	8	0.00%	373	CPL LONG TERM CARE REAL ESTATE INVEST. TRUST	0	7	0.00%
324	LIBERTY MUTUAL GROUP	0	3	0.00%	374	FIRSTSERVICE CORP.	0	9	0.00%
325	TOSHIBA OF CANADA LTD.	0	19	0.00%	375	LILYDALE CO-OPERATIVE LTD.	0	8	0.00%
326	OXFORD PROPERTIES GROUP INC.	1	11	9.09%	376	ALLSTATE INSURANCE CO. OF CANADA	2	9	22.22%
327	APOTEX INC.	0	3	0.00%	377	AGRICULTURE FINANCIAL SERVICES CORP.	1	8	12.50%
328	NEW HOLLAND CANADA, LTD.	0	2	0.00%	378	BIOVAIL CORP.	0	8	0.00%
329	KINGSWAY FINANCIAL SERVICES INC.	0	7	0.00%	379	SONEPAR DISTRIBUTION INC.	0	3	0.00%
330	ACKLANDS GRAINGER INC.	0	1	0.00%	380	TIMBERWEST FOREST CORP.	0	6	0.00%
331	HARROWSTON INC. †	0	9	0.00%	381	L'OREAL CANADA INC.	0	5	0.00%
332	LEHIGH PORTLAND CEMENT LTD.	0	9	0.00%	382	SHERRITT INTERNATIONAL CORP.	0	5	0.00%
333	GROUPE BMTC INC.	0	9	0.00%	383	CO-OP ATLANTIC	1	10	10.00%
334	RÉNO-DÉPÔT INC.	1	13	7.69%	384	BUDD CANADA INC.	0	11	0.00%
335	BUSINESS DEVELOPMENT BANK OF CANADA	5	14	35.71%	385	UNICAN SECURITY SYSTEMS LTD. †	0	9	0.00%
336	VISTEON CANADA INC.	0	5	0.00%	386	SASKATCHEWAN AUTO FUND	4	10	40.00%
337	FORTIS INC.	1	9	11.11%	387	ITOCHU CANADA LTD.	0	3	0.00%
338	BEAMSCOPE CANADA INC.	0	5	0.00%	388	FAHNESTOCK VINER HOLDINGS INC.	1	7	14.29%
339	CFM MAJESTIC INC.	1	7	14.29%	389	SHAW INDUSTRIES LTD. †	1	9	11.11%
340	UNI-SELECT INC.	1	10	10.00%	390	BRITISH COLUMBIA BUILDINGS CORP.	2	7	28.57%
341	CAMPBELL SOUP CO. LTD	2	9	22.22%	391	HEWITT EQUIPMENT LTD.	0	2	0.00%
342	GROUPE BROCHU-LAFLEUR †	0	3	0.00%	392	GILDAN ACTIVEWEAR INC.	0	8	0.00%
343	LEDCOR INDUSTRIES LTD.	0	8	0.00%	393	C.I. FUND MANAGEMENT INC.	0	6	0.00%
344	THE FORZANI GROUP LTD.	0	7	0.00%	394	UNIBOARD CANADA INC.	0	7	0.00%
345	GSI LUMONICS INC.	1	7	14.29%	395	COMMONWEALTH PLYWOOD CO. LTD.	0	3	0.00%
346	CHC HELICOPTER CORP.	0	9	0.00%	396	SUBARU CANADA, INC.	0	3	0.00%
347	ATOMIC ENERGY OF CANADA LTD.	1	11	9.09%	397	GOODFELLOW INC.	0	6	0.00%
348	SCHLUMBERGER CANADA LTD.	1	3	33.33%	398	STRONGCO INC.	0	9	0.00%
349	AMEX BANK OF CANADA	1	8	12.50%	399	MFP FINANCIAL SERVICES LTD.	1	9	11.11%
350	ROTHMANS INC.	1	9	11.11%	400	PALLISER FURNITURE LTD.	2	10	20.00%

[†] See addendum notes on page 28

APPENDIX 1: NUMBER AND PER CENT OF WOMEN BOARD DIRECTORS RANKED BY COMPANY REVENUE

Rank	Company	Total	Total	Per Cent	Rai	nk Company	Total	Total	Per Cent
		Women	Directors	Women			Women	Directors	Women
		Directors		Directors			Directors		Directors
401	MAAX INC.	1	9	11.11%	451	AMCOR TWINPAK - NORTH AMERICA	0	7	0.00%
402	NCR CANADA LTD.	0	1	0.00%	452	2 HIGHLAND VALLEY COPPER	0	6	0.00%
403	PILOT INSURANCE CO.	0	8	0.00%	453	B HUMMINGBIRD COMMUNICATIONS LTD.	0	6	0.00%
404	BARRY CALLEBAUT CANADA INC.	1	4	25.00%	454	FOUR SEASONS HOTELS INC.	1	13	7.69%
405	MICROCELL TELECOMMUNICATIONS INC.	1	13	7.69%	455	5 ENERMARK INCOME FUND †	0	7	0.00%
406	WINPAK LTD.	1	6	16.67%	456	5 THRIFTY FOODS	2	5	40.00%
407	SODISCO-HOWDEN GROUP INC.	0	8	0.00%	457	MULLEN TRANSPORTATION INC.	0	8	0.00%
408	PENGROWTH ENERGY TRUST	0	5	0.00%	458	3 COLLIERS INTERNATIONAL	0	10	0.00%
409	RAND A TECHNOLOGY CORP. †	0	8	0.00%	459	WESTJET AIRLINES LTD.	0	8	0.00%
410	ECHO BAY MINES, LTD.	1	8	12.50%	460	AINSWORTH LUMBER CO. LTD.	2	8	25.00%
411	BANK OF AMERICA CANADA	0	8	0.00%	461	RESEARCH IN MOTION	0	6	0.00%
412	GREATER TORONTO AIRPORTS AUTHORITY	2	15	13.33%	462	2 IMAX CORP.	0	11	0.00%
413	COGECO INC.	1	13	7.69%	463	GOLDER ASSOCIATES LTD.	0	7	0.00%
414	ASSANTE CORP.	0	9	0.00%	464	PHILIPS CANADA LTD.	0	3	0.00%
415	NISSHO IWAI CANADA LTD.	0	3	0.00%	465	5 VELAN INC.	0	6	0.00%
416	KINROSS GOLD CORP.	0	7	0.00%	466	6 ROYAL AVIATION INC. †	0	5	0.00%
417	LEON'S FURNITURE LTD.	0	6	0.00%	467	7 AT PLASTICS INC.	0	9	0.00%
418	OLCO PETROLEUM GROUP INC.	0	5	0.00%	468	THE GOLDFARB CORP.	1	10	10.00%
419	WESCAST INDUSTRIES INC.	0	12	0.00%	469	BREAKWATER RESOURCES LTD.	0	7	0.00%
420	MACDONALD, DETTWILER AND ASSOCIATES LTD.	0	9	0.00%	470	ARC ENERGY TRUST	0	7	0.00%
421	VIA RAIL CANADA INC.	4	14	28.57%	471	ACETEX CORP.	0	5	0.00%
422	OPTIMUM GROUP INC.	0	10	0.00%	472	PITNEY BOWES OF CANADA LTD.	0	5	0.00%
423	MERIDIAN TECHNOLOGIES INC.	0	6	0.00%	473	3 SAP CANADA INC.	0	2	0.00%
424	PREMETALCO INC.	0	7	0.00%	474	THE CHURCHILL CORP.	0	8	0.00%
425	WORKERS' COMPENSATION BOARD OF ALBERTA	2	11	18.18%	475	HIGH LINER FOODS INC.	0	13	0.00%
426	IKON OFFICE SOLUTIONS, INC.	0	3	0.00%	476	5 CAMBIOR INC.	0	9	0.00%
427	ENCAL ENERGY LTD. †	0	6	0.00%	477	MULTI-MARQUES INC.	1	11	9.09%
428	PARAMOUNT RESOURCES LTD.	2	11	18.18%	478	ROYAL CANADIAN MINT	3	9	33.33%
429	OWENS CORNING CANADA	0	1	0.00%	479	RIOCAN REAL ESTATE INVESTMENT TRUST	1	8	12.50%
430	FONDS DE SOLIDARITÉ DES TRAVAILLEURS DU QUÉE	BEC 3	17	17.65%	480) INGERSOLL-RAND CANADA INC.	0	5	0.00%
431	THE QUAKER OATS CO. OF CANADA	0	3	0.00%	48	1 ALIMENTS BRETON (CANADA) INC.	2	6	33.33%
432	A&W FOOD SERVICES OF CANADA INC.	0	5	0.00%	482	P HOUSEHOLD FINANCIAL CORP. LTD.	0	7	0.00%
433	ALSTOM CANADA INC.	0	4	0.00%	483	3 VECTOR AEROSPACE CORP.	0	6	0.00%
434	SUMITOMO CANADA LTD.	0	3	0.00%	484	HOMESTAKE CANADA INC.	0	3	0.00%
435	W.G. THOMPSON & SONS LTD.	4	10	40.00%	485	5 CANADIAN OIL SANDS TRUST	2	8	25.00%
436	PARKLAND INDUSTRIES LTD.	1	9	11.11%	486	5 TLC LASER EYE CENTERS INC.	0	7	0.00%
437	BRITISH COLUMBIA FERRY CORP.	1	6	16.67%	487	7 BIOCHEM PHARMA INC. †	0	12	0.00%
438	CHUM LTD.	2	10	20.00%	488	B AVENTIS PHARMA INC.	1	5	20.00%
439	THYSSEN CANADA LTD.	1	5	20.00%	489	HATCH ASSOCIATES LTD.	0	11	0.00%
440	PRUDENTIAL STEEL LTD. †	0	8	0.00%	490) SOCIÉTÉ GÉNÉRALE (CANADA)	0	7	0.00%
441	NOVA SCOTIA LIQUOR COMMISSION	1	3	33.33%	491	BEAULIEU CANADA CO.	0	1	0.00%
442	BALL PACKAGING PRODUCTS CANADA INC.	0	2	0.00%	492	2 CHUBB INSURANCE CO. OF CANADA	2	8	25.00%
443	ORACLE CORP. CANADA INC.	0	1	0.00%	493	NORTERRA INC.	1	8	12.50%
444	SUZY SHIER LTD. †	1	9	11.11%	494	MITCHELL'S GOURMET FOODS INC.	1	3	33.33%
445	CE FRANKLIN LTD.	0	6	0.00%	495	5 ENERFLEX SYSTEMS LTD.	1	8	12.50%
446	GENDIS INC.	0	5	0.00%	496	BAYTEX ENERGY LTD.	0	6	0.00%
447	MARK'S WORK WEARHOUSE LTD.	0	8	0.00%	497	7 SASKENERGY INC.	1	8	12.50%
448	ROHM AND HAAS CANADA INC.	0	4	0.00%	498	BAE SYSTEMS CANADA INC. †	0	10	0.00%
449	BIRD CONSTRUCTION CO. LTD.	0	6	0.00%	499	ALGOMA CENTRAL CORP.	0	11	0.00%
450	ELI LILLY CANADA INC.	2	6	33.33%	500	BAXTER CORP.	1	3	33.33%

APPENDIX 2: NAMES OF WOMEN BOARD DIRECTORS BY COMPANY (WITH RANK)

ABITIBI-CONSOLIDATED INC. (45) Isabelle Eysseric Janice Cochrane **BASF CANADA INC. (255)** Marlene Davidge Grace Kwok **AGRICULTURE FINANCIAL SERVICES CORP. (377)** Robin Manastersky Rose Marie MacDonald Lvnn Dechant BAXTER CORP. (500) CANADA POST CORP. (46) **AGROPUR, COOPÉRATIVE (160)** Mary F. Parniak Vivian G. Albo Lorna Jean Neveu **BC GAS INC. (186)** Terri M. Lemke AINSWORTH LUMBER CO. LTD. (460) Marilyn E. Cassady Anne Smith Susan Ainsworth **BCE INC. (14)** CANADIAN BROADCASTING CORP. (371) Catherine Ainsworth Donna S. Kaufman Kim Bell Judith Maxwell Michelle Courchesne AIR CANADA (28) Eva Lee Kwok **BOMBARDIER INC. (19)** Jane Heffelfinger **ALBERTA ENERGY CO. LTD. (47)** Janine Bombardier **Carole Taylor** Valerie A. A. Nielsen **BRASCAN CORP. (158) CANADIAN COMMERCIAL CORP. (250) ALBERTA GAMING AND LIQUOR COMMISSION (122)** Julia E. Foster Wendy Morris **Patricia Whiting** Lynda C. Hamilton **ALBERTA TREASURY BRANCHES (268) BRITISH COLUMBIA BUILDINGS CORP. (390)** Jalynn H. Bennett Gail D. Surkan Cathy Flikweert Pat M. Delbridge **ALIMENTATION COUCHE-TARD INC. (156)** Carole Gillis Margot A. Franssen **BRITISH COLUMBIA FERRY CORP. (437)** Josée Goulet Marie-Josée Kravis **ALIMENTS BRETON (CANADA) INC. (481)** Patricia McKim Magella Breton **BRITISH COLUMBIA HYDRO AND POWER** Edith E. Holiday **AUTHORITY (68)** Line Breton **ALLIANCE ATLANTIS COMMUNICATIONS INC. (270) CANADIAN OIL SANDS TRUST (485)** Shirley Chan Phyllis Yaffe Maureen Headley E. Susan Evans **ALLIANCE FOREST PRODUCTS INC. (219) Gwen Johansson** Nancy M. Laird **CANADIAN PACIFIC LTD. (18)** Claire Derome Anne Martin Jeanne Wojas Sophie Pierre Dian Cohen **ALLSTATE INSURANCE CO. OF CANADA (376)** Erda Walsh **Carole Taylor** Myrna Francis **BRITISH COLUMBIA LOTTERY CORP. (175) CANADIAN TIRE CORP., LTD. (50)** Kelly McDougald Jann Bailey Martha G. Billes **ALTAGAS SERVICES INC. (367)** Lilia C. Clemente Jaswinder Bathe Bonnie D. DuPont Marylou Curtis Maureen J. Sabia Diane Ferleyko CANADIAN ULTRAMAR CO. (37) AMEX BANK OF CANADA (349) Wendy Smitka Name(s) Unavailable Christiane Germain **BUSINESS DEVELOPMENT BANK OF CANADA (335) CANFOR CORP. (107) ANDERSON EXPLORATION LTD. (208)** E. Susan Evans Jennifer Corson M.E. Hurst **ASTRAZENECA CANADA INC. (280)** Ann Cheryl Denny C. Taylor Karen Feltmate Roslyn Kunin **CANON CANADA INC. (296)** Sheila Frame Oryssia Lennie Maria Tesla Toni Garro **Cindy Sprague** CAISSE DE DÉPÔT ET PLACEMENT DU QUÉBEC (61) Judy Gordon Gail S. Asper ATCO LTD. (80) Jalynn H. Bennett Nicole Trudeau **CARA OPERATIONS LTD. (217)** Nancy C. Southern

ATOMIC ENERGY OF CANADA LTD. (347)

Marnie Paikin **AVENTIS PHARMA INC. (488)** Name(s) Unavailable

BANK OF CANADA (115)

Kit Chan Barbara Hislop Aldea Landry Barbara Stevenson **BANK OF MONTREAL (13)**

Eva Lee Kwok **Guylaine Saucier** Nancy C. Southern

BARRY CALLEBAUT CANADA INC. (404)

CALGARY CO-OPERATIVE ASSOCIATION LTD. (319)

Johanna Bates Alice Brown Hazel Corcoran Terry Geib Connie Rosenstein

Nancy E. Hopkins

CAMECO CORP. (295)

CAMPBELL SOUP CO. LTD (341)

Lori Hansford Susan Saideman

CANADA LIFE FINANCIAL CORP. (34)

Monique Jérôme-Forget Diane E. McGarry

CANADA MORTGAGE AND HOUSING CORP. (112)

CANADIAN IMPERIAL BANK OF COMMERCE (5)

CANADIAN NATIONAL RAILWAY CO. (48)

V. Maureen Kempston Darkes

CANWEST GLOBAL COMMUNICATIONS CORP. (281)

H. Gail Regan Beverly L. Topping CASCADES INC. (83)

Sylvie Lemaire

CFM MAJESTIC INC. (339) Sheila O'Brien

CGI GROUP INC. (172)

Paule Doré Eileen A. Mercier

CHAPTERS INC. (308)

Heather Reisman

CHARLWOOD PACIFIC GROUP (96) †

Tracy Bartram

CHEVRON CANADA LTD. (226) †

17 † See addendum notes on page 28

APPENDIX 2: NAMES OF WOMEN BOARD DIRECTORS BY COMPANY (WITH RANK)

GENERAL MOTORS OF CANADA LTD. (2) Corinna K. Rowe DYLEX LTD. (220) CHEVRON CANADA RESOURCES (94) † Maureen Farrow V. Maureen Kempston Darkes Corinna K. Rowe Susan A. Murray Sharon Y. Pentz CHUBB INSURANCE CO. OF CANADA (492) ECHO BAY MINES, LTD, (410) Tayce Ann Wakefield Diane Baxter Monica E. Sloan **GEORGE WESTON LTD. (8)** Janice M. Tomlinson E-L FINANCIAL CORP. LTD. (191) Anne L. Fraser **CHUM LTD. (438)** Manon R. Vennat M. D. Wendy Rebanks Shervl V. Bourne **ELI LILLY CANADA INC. (450) GLAXO WELLCOME INC. (294) Marjorie Waters** Karen McKay Anne Phillips **CINRAM INTERNATIONAL INC. (313)** Elizabeth O'Farrell **GREATER TORONTO AIRPORTS AUTHORITY (412)** Helen Murphy **EMERA INC. (251)** Christine E. Hart **CITIBANK CANADA (271)** R. Irene d'Entremont Sharon T. Moss Brenda J. Gaines Elizabeth Parr-Johnston **GSI LUMONICS INC. (345) CLARICA LIFE INSURANCE CO. (41)** Rosemary Scanlon Eileen Casal Germaine Gibara EMPIRE CO. LTD (24) **GULF CANADA RESOURCES LTD. (141)** Elizabeth Parr-Johnston Krystyna T. Hoeg Maureen J. Sabia Idalene F. Kesner **ENBRIDGE INC. (86)** HARTCO CORP. (300) Judith B.J. Maxwell E. Susan Evans Nina Hart **C-MAC INDUSTRIES INC. (100) ENERFLEX SYSTEMS LTD. (495) HEWLETT-PACKARD (CANADA) LTD. (139)** Barbara J. Sparrow Brenda A. Norris Lynda Kitamura COGECO INC. (413) **EXPORT DEVELOPMENT CORP. (128)** Georgia Hastings Sievwright **HOLLINGER INC. (75)** Jacqueline L. Boutet Dorothy E. Byrne Barbara Amiel Black COGNOS INC. (283) **Dominique Vachon** Candy M. Obourn **FAHNESTOCK VINER HOLDINGS INC. (388)** Maureen Joanne Sabia **HONEYWELL LTD. (198)** CO-OP ATLANTIC (383) Elaine K. Roberts Norma Tomiczek **FARM CREDIT CORP. (351)** Charlene Arje COOPÉRATIVE FÉDÉRÉE DE QUÉBEC (125) Rosemary Davis Deborah Van Damme Francine Ferland Donna Graham **HSBC BANK CANADA (109) CO-OPERATORS GENERAL INSURANCE CO. (164)** Eleanor M. Hart Jacqueline Boutet Jaroslawa Andrijiw Marie Andrée Mallette Carole Taylor HUDSON'S BAY CO. (33) Connie Doucette Joan Meyer Sheena Lucas Marilyn Scott Barbara R. Hislop FEDERATED CO-OPERATIVES LTD. (82) Donna S. Kaufman Dona Stewardson **HUSKY ENERGY INC. (52)** Alexandra Wilson Johanna Bates **CO-OPERATORS LIFE INSURANCE CO. (369)** Fern Hansen Poh Chan Koh Jaroslawa Andrijiw Marilyn McKee Eva Lee Kwok **HUSKY INJECTION MOLDING SYSTEMS LTD. (223)** Connie Doucette Laura M. Vance **FINNING INTERNATIONAL INC. (102)** Sheena Lucas Elizabeth Schad Monica E. Sloan **HYDRO ONE INC. (84)** Dona Stewardson Alexandra Wilson FONDS DE SOLIDARITÉ DES TRAVAILLEURS DU Eleanor R. Clitheroe **COSTCO CANADA INC. (70)** Dona J. Harvey QUÉBEC (430) Denise Martin Stephanie Kushner **Louise Wendling** DAIMLERCHRYSLER CANADA INC. (9) Monique Richard Roslyn M. Watson Laura E. Bennet Louise St-Cyr **HYDRO-QUEBEC (23)** FORTIS INC. (337) **DELOITTE & TOUCHE LLP (263)** Francine Harel-Giasson Francine Ruest-Jutras Karen Cramm Linda L. Inkpen **FOUR SEASONS HOTELS INC. (454)** Nathalie H. Tremblay Hélène Simard **DMR CONSULTING GROUP INC. (202) IMPERIAL OIL LTD. (16)** Nan de Gaspé Beaubien Irene Sacharuk G.T.C. TRANSCONTINENTAL GROUP LTD. (140) Sheelagh D. Whittaker DOFASCO INC. (77) Gail Cook-Bennett INCO LTD. (57) Sylvia D. Chrominska Eleanor R. Clitheroe Monique Lefebvre GAZ MÉTROPOLITAIN AND CO., L.P. (152) Eleanor R. Clitheroe Judith A. Erola **DOMTAR INC. (64) INDUSTRIAL-ALLIANCE LIFE INSURANCE CO. (88)** Nicolle Forget

GENERAL MOTORS ACCEPTANCE CORP. OF

Mary C. Cunningham

Wende M. Rapson

CANADA, LTD. (121)

Louiselle Paquin

Wendy K. Dobson

Louise Roy
DUPONT CANADA INC. (106)

Anne Dutil

ING CANADA INC. (117)

Lise Lachapelle

Françoise Guénette

APPENDIX 2: NAMES OF WOMEN BOARD DIRECTORS BY COMPANY (WITH RANK)

INSURANCE CORP. OF BRITISH COLUMBIA (90) MCDONALD'S RESTAURANTS OF CANADA LTD. (126) Joanne DeLaurentiis Diana C. Cabott Christine Magee **Sharon Paul** Joy McPhail **MDS INC. (171)** ONTARIO LOTTERY CORP. (98) † Miriam Olnev Wendy K. Dobson Chervl Byrne Rosalie L. Tung Mary Mogford Joanne DeLaurentiis **JAMES RICHARDSON & SONS, LTD. (136) MEDIS HEALTH & PHARMACEUTICAL SERVICES (59)** Sharon Paul Carolyn A. Hursh Kristina Veaco **ONTARIO POWER GENERATION INC. (40)** Kathleen M. Ramsav **MERCK FROSST CANADA & CO. (260)** Jalynn H. Bennett **JOHN DEERE LTD. (145)** Judy C. Lewent **OXFORD PROPERTIES GROUP INC. (326)** Darla M. Youldon **METHANEX CORP. (155)** Rosanna M.W. Chau **JOHNSON CONTROLS LTD. (225)** Anne Wexler **PACIFICA PAPERS INC. (261)** Natalie A. Black METRO INC. (54) Joyce Johnson-Miller **KPMG LLP (310)** PALLISER FURNITURE LTD. (400) Paule Gauthier Elizabeth Culligan Maryse Labonté Leona DeFehr V. Ann Davis Marie-José Nadeau Irene Loewen Deborah J. Taylor MFP FINANCIAL SERVICES LTD. (399) PARAMOUNT RESOURCES LTD. (428) **LAFARGE CANADA INC. (185)** Catherine (Kelly) Butt V. S.A. Riddell **MICROCELL TELECOMMUNICATIONS INC. (405)** Susan L. Riddell Rose Claudine Malone LAIDLAW INC. (56) PARKLAND INDUSTRIES LTD. (436) Monique F. Leroux Martha O. Hesse MITCHELL'S GOURMET FOODS INC. (494) Joan M. Donald Stella M. Thompson LuAn Mitchell PEPSI-COLA CANADA LTD. (179) **LAURENTIAN BANK OF CANADA (210) MOORE CORP. LTD. (72)** Colleen Eugenia Newell Jill Bodkin PETRO-CANADA (27) Shirley A. Dawe Christiane Germain **MULTI-MARQUES INC. (477)** Gail Cook-Bennett Veronica S. Maidman Michelle Samson-Doel **Guylaine Saucier** NABISCO LTD (207) PÉTROMONT & CO., LIMITED PARTNERSHIP (362) Margot Northey LE MOUVEMENT DES CAISSES DESJARDINS (31) Angela F. Holtham Jacinthe Dauphin Madeleine Lapierre NATIONAL BANK OF CANADA (43) PHARMASAVE DRUGS (NATIONAL) LTD. (314) Suzanne Maisonneuve-Benoit Shirley A. Dawe Kathryn Corcoran LINAMAR CORP. (181) Nicole Diamond-Gélinas Kim Giesbrecht **PLACER DOME INC. (119)** Linda S. Hasenfratz Suzanne Leclair LIQUOR CONTROL BOARD OF ONTARIO (101) E.A. Parkinson-Marcoux Edythe A. Parkinson-Marcoux POTASH CORP. OF SASKATCHEWAN INC. (74) **Gayle Christie** Rosann Runte NAV CANADA (248) Merle A. Jacobs Mary Mogford **LLOYD'S UNDERWRITERS (287) POWER CORP. OF CANADA (15)** Katherine A. Cotton **Judith Hanratty** Charlotte A. Robb Sylvia Ostry LOTO-OUÉBEC (69) **NESTLÉ CANADA INC. (157)** Emoke J.E. Szathmary **Christiane Bois** Marilyn H. Knox PRICEWATERHOUSECOOPERS LLP (245) Francine de Montigny-La-Haye **NEW BRUNSWICK POWER CORP. (196)** Serena H. Kraayeveld **MAAX INC. (401)** Barbara S. Bender Elaine S. Sibson **NEXFOR INC. (113) QUEBECOR INC. (25)** Marie-France Poulin **MACKENZIE FINANCIAL CORP. (258)** Dian Cohen Claire Léger Margot Northey **RÉNO-DÉPÔT INC. (334)** Gail C.A. Cook-Bennett **MAGNA INTERNATIONAL INC. (20)** NORANDA INC. (35) Christiane Jodoin **RIOCAN REAL ESTATE INVESTMENT TRUST (479)** Belinda Stronach V. Maureen Kempston Darkes **MANITOBA HYDRO (177) NORTEL NETWORKS CORP. (1)** Sharon Sallows **ROGERS COMMUNICATIONS INC. (67)** Maria den Oudsten **Guylaine Saucier MANITOBA TELECOM SERVICES INC. (262) NORTERRA INC. (493)** Loretta A. Rogers Jocelyne M. Côté-O'Hara Melinda Tatty **ROTHMANS INC. (350)**

MAZDA CANADA INC. (218)

Mova Scotia Liquor Commission (441)

Maria Skitch

Michele McKenzie

MCCAIN FOODS LTD. (49)

Allison D. McCain

Nova Scotia Liquor Commission (441)

Michele McKenzie

ROYAL CANADIAN MINT (478)

ONTARIO CASINO CORP. (111) †

Judith A. Kavanagh

Diane Marleau

NORTH WEST CO. FUND (309)

NOVA CHEMICALS CORP. (42)

Nellie Cournoyea

Janice G. Rennie

† See addendum notes on page 28

Paule Gauthier

Paule Gauthier

Charlotte R. Otto

ROYAL BANK OF CANADA (7)

N. Ashleigh Everett

Lorna R. Marsden

Gail C.A. Cook-Bennett

MANULIFE FINANCIAL CORP. (21)

APPENDIX 2: NAMES OF WOMEN BOARD DIRECTORS BY COMPANY (WITH RANK)

THRIFTY FOODS (456) Danielle Wetherup SUNCOR ENERGY INC. (71) RUSSEL METALS INC. (162) M. Ann McCaig Josephine B. Campbell Lise Lachapelle SUZY SHIER LTD. (444) † Bonnie A. Campbell **SAMUEL MANU-TECH INC. (265)** Maryse Bertrand THYSSEN CANADA LTD. (439) Elizabeth J. Samuel **TALISMAN ENERGY INC. (62)** Miriam C. Kavanagh **SAPUTO GROUP INC. (135)** Stella M. Thompson **TORONTO HYDRO CORP. (131)** Caterina Monticciolo **TEKNION CORP. (247)** Ruth M. Corbin Patricia Saputo Christi L. Strauss TORSTAR CORP. (170) **SASKATCHEWAN AUTO FUND (386) TELESYSTEM INTERNATIONAL WIRELESS INC. (201)** Christina A. Gold Joan F.D. Baldwin Diana Lady Dougan Catherine Atkinson Murray Joan D. Bellegarde TELUS CORP. (36) **Ruth Anne Winter** Nancy E. Hopkins Gerri Sinclair TRANSALTA CORP. (154) Dana C. Stutsky TEMBEC INC. (99) Donna Soble Kaufman **SASKATCHEWAN POWER CORP. (213) Guylaine Saucier** TRANSAMERICA LIFE CANADA (286) Colleen Bailey THE BANK OF NOVA SCOTIA (12) Karen L. Gavan V. Lynne Pearson N. Ashleigh Everett TRANSAT A.T. INC. (129) Patricia Quaroni Barbara J. McDougall Lina De Cesare **SASKATCHEWAN WHEAT POOL (73)** TRANSCANADA PIPELINES LTD. (10) Helen A. Parker Ferne Nielsen Elizabeth Parr-Johnston Wendy K. Dobson **SASKENERGY INC. (497)** THE CANADIAN WHEAT BOARD (55) **UNI-SELECT INC. (340)** Susan Milburn Betty-Ann Heggie **SCHLUMBERGER CANADA LTD. (348)** THE CANAM MANAC GROUP INC. (211) **Catherine Hughes** Elaine Beaudoin **SEARS CANADA INC. (38)** Anne-Marie D. Blatchford Reva Dexter Jalynn H. Bennett THE GOLDFARB CORP. (468) Elain Duvall Micheline Bouchard Alonna Goldfarb Kay Leong Mary Mogford THE GREAT ATLANTIC & PACIFIC CO. OF CANADA, SHAW INDUSTRIES LTD. (389) † LTD. (76) Virginia L. Shaw Elizabeth Culligan THE INDEPENDENT ORDER OF FORESTERS (264) **SHELL CANADA LTD. (32)** Nancy C. Southern Barbara Jean McDougall **SHOPPERS DRUG MART INC. (58)** Lily Maureen Morrison Wendy Kelly Susan C. Schnabel Helen Ruth Sullivan THE JEAN COUTU GROUP (PJC) INC. (103) **SNC-LAVALIN GROUP INC. (146)** Jacqueline L. Boutet Marie Josée Coutu Edythe A. Parkinson-Marcoux Sylvie Coutu **WAJAX LTD. (206) SOCIÉTÉ DES ALCOOLS DU QUÉBEC (174)** Nicolle Forget Marie-Josée Gagnon Claire Léger THE LOEWEN GROUP INC. (183) Suzanne Paquin **SSQ VIE (299)** Donna R. Moore THE MARITIME LIFE ASSURANCE CO. (142) Louise Jolicoeur Lucille Poirier Ruth M. Grant STATE FARM GROUP (254) † WINPAK LTD. (406) Jocelyne Pelchat Barbara Cowden Anna Porter Wendy L. Gramm THE SEAGRAM CO. LTD. (6) † Janet Johnson Michele J. Hooper (425)Hanne M. Merriman Marie-Josée Kravis Susan M. Phillips THE THOMSON CORP. (26)

V. Maureen Kempston Darkes

THE WAWANESA MUTUAL INSURANCE CO. (221)

THE TORONTO-DOMINION BANK (11)

Eleanor R. Clitheroe

Wendy K. Dobson

Margot E. Northey

Susan M. Van De Velde

Helen K. Sinclair

Jeanne Wojas **VANCOUVER CITY SAVINGS CREDIT UNION (363)** Doreen Braverman Catherine McCreary Sylvia Pritchard VIA RAIL CANADA INC. (421) Jacqueline L. Boutet Mary Barbara Kane Marlene McGraw W.G. THOMPSON & SONS LTD. (435) Name(s) Unavailable Valerie A. A. Nielsen WEST FRASER TIMBER CO. LTD. (104) Janet W. Ketcham **WESTCOAST ENERGY INC. (29)** Lorna R. Marsden Marnie Paikin Eileen A. Mercier **WORKERS' COMPENSATION BOARD OF ALBERTA** Mary J. Cameron **Gerrie Dakers WORKPLACE SAFETY & INSURANCE BOARD (93)** Fileen Mercier **Dorothy Pringle** XEROX CANADA INC. (169) Jocelyne Côté-O'Hara Eunice M. Filter **ZURICH CANADA (293)** Jacqueline L. Boutet † See addendum notes on page 28

Laura Sullivan

Carla Temple

STELCO INC. (89)

Susan M. Watkins

Helen K. Sinclair

Dian N. Cohen

Barbara J. McDougall

Madeleine M. Paquin

SUN LIFE FINANCIAL SERVICES OF CANADA INC. (17)

APPENDIX 3: NUMBER AND PER CENT OF WOMEN BOARD DIRECTORS BY INDUSTRY AND COMPANY

ACCOUNTING (6/55) 11%

DELOITTE & TOUCHE LLP (2/19)

KPMG LLP (2/18)

PRICEWATERHOUSECOOPERS LLP (2/18)

AGRICULTURE (7/99) 7%

AGRICORE CO-OPERATIVE LTD. (0/12)

CARGILL LTD. (0/5)

COOPÉRATIVE FÉDÉRÉE DE OUÉBEC (1/15)

PARRISH & HEIMBECKER LTD. (0/8)

RIDLEY INC. (0/5)

SASKATCHEWAN WHEAT POOL (1/12)

THE CANADIAN WHEAT BOARD (1/14)

UNITED GRAIN GROWERS LTD. (0/14)

W.G. THOMPSON & SONS LTD. (4/10)

XCAN GRAIN POOL LTD. (0/4)

BANKS (32/189) 16%

ALBERTA TREASURY BRANCHES (1/12)

AMEX BANK OF CANADA (1/8)

BANK OF AMERICA CANADA (0/8)

BANK OF MONTREAL (3/15)

CANADIAN IMPERIAL BANK OF COMMERCE (4/20)

CITIBANK CANADA (1/8)

DEUTSCHE BANK CANADA (0/8)

HSBC BANK CANADA (2/14)

LAURENTIAN BANK OF CANADA (4/15)

NATIONAL BANK OF CANADA (5/20)

ROYAL BANK OF CANADA (3/21)

THE BANK OF NOVA SCOTIA (4/24)

THE TORONTO-DOMINION BANK (3/16)

BIOTECHNOLOGY/PHARMACEUTICALS (12/81) 15%

APOTEX INC. (0/3)

ASTRAZENECA CANADA INC. (4/9)

AVENTIS PHARMA INC. (1/5)

BAXTER CORP. (1/3)

BAYER INC. (0/5)

† BIOCHEM PHARMA INC. (0/12)

BIOVAIL CORP. (0/8)

ELI LILLY CANADA INC. (2/6)

GLAXO WELLCOME INC. (1/4)

MDS INC. (2/11)

MERCK FROSST CANADA & CO. (1/10)

PFIZER CANADA INC. (0/5)

BREWERIES, BEVERAGES, DISTILLERS (0/23) 0%

COTT CORP. (0/11)

MOLSON INC. (0/12)

CHEMICALS & FERTILIZERS (5/82) 6%

ACETEX CORP. (0/5)

AGRIUM INC. (0/11)

BASF CANADA INC. (1/6)

CANPOTEX LTD. (0/7)

DOW CHEMICAL CANADA INC. (0/3)

METHANEX CORP. (1/10)

† MONSANTO CANADA INC. (0/4)

NOVA CHEMICALS CORP. (1/11)

PÉTROMONT & CO., LIMITED PARTNERSHIP (1/9)

POTASH CORP. OF SASKATCHEWAN INC. (1/12)

ROHM AND HAAS CANADA INC. (0/4)

CONGLOMERATES (15/178) 8%

ATCO LTD. (1/11)

BRASCAN CORP. (2/18)

CANADIAN PACIFIC LTD. (2/11)

FORTIS INC. (1/9)

GENDIS INC. (0/5)

GEORGE WESTON LTD. (2/12)

† HARROWSTON INC. (0/9)

JAMES RICHARDSON & SONS, LTD. (2/7)

JIM PATTISON GROUP (0/8)

MDC CORP. INC. (0/12)

ONEX CORP. (0/9)

POWER CORP. OF CANADA (2/22)

SHERRITT INTERNATIONAL CORP. (0/5)

SIEMENS GROUP OF COS. (0/5)

THE GOLDFARB CORP. (1/10)

† THE SEAGRAM CO. LTD. (2/19)

UNILEVER CANADA LTD. (0/6)

CREDIT UNIONS (8/31) 26%

LE MOUVEMENT DES CAISSES DESJARDINS (2/22)

VANCOUVER CITY SAVINGS CREDIT UNION (6/9)

DIVERSIFIED FINANCIAL SERVICES (30/196) 15%

AGF MANAGEMENT LTD. (0/8)

AGRICULTURE FINANCIAL SERVICES CORP. (1/8)

ASSANTE CORP. (0/9)

BANK OF CANADA (4/15)

BUSINESS DEVELOPMENT BANK OF CANADA (5/14)

C.I. FUND MANAGEMENT INC. (0/6)

CAISSE DE DÉPÔT ET PLACEMENT DU QUÉBEC (1/13)

CANADA MORTGAGE AND HOUSING CORP. (3/9)

DAIMLERCHRYSLER FINANCIAL SERVICES (DEBIS)

CDA. INC. (0/5)

E-L FINANCIAL CORP. LTD. (1/14)

EXPORT DEVELOPMENT CORP. (2/12)

FAIRFAX FINANCIAL HOLDINGS LTD. (0/5)

FARM CREDIT CORP. (6/12)

FONDS DE SOLIDARITÉ DES TRAVAILLEURS DU

QUÉBEC (3/17)

GENERAL MOTORS ACCEPTANCE CORP. OF

CANADA, LTD. (2/6)

HOUSEHOLD FINANCIAL CORP. LTD. (0/7)

MACKENZIE FINANCIAL CORP. (1/10)

MFP FINANCIAL SERVICES LTD. (1/9)

OPTIMUM GROUP INC. (0/10)

SOCIÉTÉ GÉNÉRALE (CANADA) (0/7)

ENGINEERING/CONSTRUCTION (3/115) 3%

ARMBRO ENTERPRISES INC. (0/8)

ATOMIC ENERGY OF CANADA LTD. (1/11)

BIRD CONSTRUCTION CO. LTD. (0/6)

BRACKNELL CORP. (0/9)

ELLIS DON INC. (0/8)

FLUOR CANADA LTD. (0/1)

GOLDER ASSOCIATES LTD. (0/7)

HATCH ASSOCIATES LTD. (0/11)

LEDCOR INDUSTRIES LTD. (0/8)

MCDERMOTT ENGINEERS & CONSTRUCTORS

(CANADA) LTD. (0/3)

PCL CONSTRUCTION GROUP INC. (0/11)

SNC-LAVALIN GROUP INC. (2/12)

ST. LAWRENCE CEMENT INC. (0/12)

THE CHURCHILL CORP. (0/8)

ENTERTAINMENT (9/64) 14%

ALLIANCE ATLANTIS COMMUNICATIONS INC. (1/19)

IMAX CORP. (0/11)

LOTO-QUÉBEC (2/7)

† ONTARIO CASINO CORP. (3/12)

† ONTARIO LOTTERY CORP. (3/12)

UNIVERSAL STUDIOS CANADA (0/3)

ENVIRONMENTAL SERVICES (0/2) 0%

CANADIAN WASTE SERVICES INC. (0/2)

FOOD & DRUGSTORES (20/106) 19%

ALIMENTATION COUCHE-TARD INC. (1/10)

CALGARY CO-OPERATIVE ASSOCIATION LTD. (5/9)

CANADA SAFEWAY LTD. (0/3)

EMPIRE CO. LTD (1/16)

METRO INC. (3/15)

PHARMASAVE DRUGS (NATIONAL) LTD. (2/11)

21

SHOPPERS DRUG MART INC. (1/9)

THE GREAT ATLANTIC & PACIFIC CO. OF

CANADA, LTD. (1/12)

APPENDIX 3: NUMBER AND PER CENT OF WOMEN BOARD DIRECTORS BY INDUSTRY AND COMPANY

THE JEAN COUTU GROUP (PJC) INC. (4/16)

THRIFTY FOODS (2/5)

FOOD DISTRIBUTORS (1/10) 10%

CO-OP ATLANTIC (1/10)

FOOD MANUFACTURING/PROCESSING

(14/143) 10%

AGROPUR, COOPÉRATIVE (1/15)

ALIMENTS BRETON (CANADA) INC. (2/6)

BARRY CALLEBAUT CANADA INC. (1/4)

CAMPBELL SOUP CO. LTD (2/9)

FPI LTD. (0/13)

† GROUPE BROCHU-LAFLEUR (0/3)

HIGH LINER FOODS INC. (0/13)

KRAFT CANADA INC. (0/3)

LILYDALE CO-OPERATIVE LTD. (0/8)

MAPLE LEAF FOODS INC. (0/12)

MCCAIN FOODS LTD. (1/9)

MITCHELL'S GOURMET FOODS INC. (1/3)

MULTI-MARQUES INC. (1/11)

NABISCO LTD (1/6)

NESTLÉ CANADA INC. (1/5)

PEPSI-COLA CANADA LTD. (1/3)

ROBIN HOOD MULTIFOODS INC. (0/5)

SAPUTO GROUP INC. (2/7)

SCHNEIDER CORP. (0/5)

THE QUAKER OATS CO. OF CANADA (0/3)

GAS/ELECTRICAL UTILITIES, PIPELINES (32/204) 16%

ALTAGAS SERVICES INC. (1/8)

BC GAS INC. (1/13)

BRITISH COLUMBIA HYDRO AND POWER AUTHORITY

(6/13)

EMERA INC. (3/11)

ENBRIDGE INC. (1/12)

GAZ MÉTROPOLITAIN AND CO., L.P. (1/14)

HYDRO ONE INC. (4/12)

HYDRO-QUEBEC (3/17)

MANITOBA HYDRO (1/11)

NEW BRUNSWICK POWER CORP. (1/11)

ONTARIO POWER GENERATION INC. (1/12)

SASKATCHEWAN POWER CORP. (3/11)

SASKENERGY INC. (1/8)

SUPERIOR PROPANE INCOME FUND (0/3)

TORONTO HYDRO CORP. (1/11)

TRANSALTA CORP. (1/12)

TRANSCANADA PIPELINES LTD. (1/12)

WESTCOAST ENERGY INC. (2/13)

GENERAL MANUFACTURING (15/280) 5%

ALSTOM CANADA INC. (0/4)

AMCOR TWINPAK - NORTH AMERICA (0/7)

AT PLASTICS INC. (0/9)

ATS AUTOMATION TOOLING SYSTEMS INC. (0/7)

BALL PACKAGING PRODUCTS CANADA INC. (0/2)

BEAULIEU CANADA CO. (0/1)

CCL INDUSTRIES INC. (0/10)

CFM MAJESTIC INC. (1/7)

CONSUMERS PACKAGING INC. (0/9)

CROWN CORK & SEAL CANADA INC. (0/7)

DOMCO TARKETT INC. (0/11)

DOREL INDUSTRIES INC. (0/7)

GENERAL ELECTRIC CANADA INC. (0/5)

GILDAN ACTIVEWEAR INC. (0/8)

HUSKY INJECTION MOLDING SYSTEMS LTD. (1/6)

IMPERIAL TOBACCO CANADA LTD. (0/8)
INGERSOLL-RAND CANADA INC. (0/5)

INTERTAPE POLYMER GROUP INC. (0/7)

LAFARGE CANADA INC. (1/16)

LEHIGH PORTLAND CEMENT LTD. (0/9)

MAAX INC. (1/9)

OWENS CORNING CANADA (0/1)

PALLISER FURNITURE LTD. (2/10)

PHILIPS CANADA LTD. (0/3)

PPG CANADA INC. (0/1)

PRATT & WHITNEY CANADA CORP. (0/3)

PREMDOR INC. (0/9)

PROCTER & GAMBLE CANADA INC. (0/3)

† PRUDENTIAL STEEL LTD. (0/8)

ROLLS-ROYCE CANADA LTD. (0/2)

ROTHMANS INC. (1/9)

ROYAL CANADIAN MINT (3/9)

ROYAL GROUP TECHNOLOGIES LTD. (0/9)

SAMUEL MANU-TECH INC. (1/7)

TEKNION CORP. (1/8)

THE CANAM MANAC GROUP INC. (2/11)

† UNICAN SECURITY SYSTEMS LTD. (0/9)

† UNITED DOMINION INDUSTRIES LTD. (0/12)

VELAN INC. (0/6)

WINPAK LTD. (1/6)

GENERAL MERCHANDISERS (12/79) 15%

CANADIAN TIRE CORP., LTD. (3/16)

COSTCO CANADA INC. (1/7)

DYLEX LTD. (2/9)

HUDSON'S BAY CO. (2/11)

LEON'S FURNITURE LTD. (0/6)

NORTH WEST CO. FUND (1/12)

SEARS CANADA INC. (3/9)

THE KATZ GROUP (0/1)

UNITED FARMERS OF ALBERTA CO-OPERATIVE LTD. (0/8)

HEALTHCARE (2/40) 5%

DYNACARE INC. (0/9)

EXTENDICARE INC. (0/13)

TLC LASER EYE CENTERS INC. (0/7)

WORKERS' COMPENSATION BOARD OF ALBERTA (2/11)

HIGH-TECH MANUFACTURING (10/142) 7%

360NETWORKS INC. (0/14)

† BAE SYSTEMS CANADA INC. (0/10)

BOMBARDIER INC. (1/15)

CAE INC. (0/11)

CISCO SYSTEMS CANADA CO. (0/3)

C-MAC INDUSTRIES INC. (1/8)

CREO PRODUCTS INC. (0/9)

GSI LUMONICS INC. (1/7)

HEWLETT-PACKARD (CANADA) LTD. (2/6)

HONEYWELL LTD. (2/5)

IBM CANADA LTD. (0/1)

IKON OFFICE SOLUTIONS, INC. (0/3)

JDS UNIPHASE CORP. (0/9)

MAGELLAN AEROSPACE CORP. (0/9)

NCR CANADA LTD. (0/1)

NORTEL NETWORKS CORP. (1/10)

PMC-SIERRA, INC. (0/5)

RESEARCH IN MOTION (0/6)

SAP CANADA INC. (0/2)

VISTEON CANADA INC. (0/5)

XEROX CANADA INC. (2/3)

HOLDING COMPANY (1/14) 7%

ANGLO-CANADIAN TELEPHONE CO. (0/6)

NORTERRA INC. (1/8)

IMPORT/EXPORT (1/27) 4%

CANADIAN COMMERCIAL CORP. (1/7)

ITOCHU CANADA LTD. (0/3)

MARUBENI CANADA LTD. (0/5)

MITSUBISHI CANADA LTD. (0/6)

NISSHO IWAI CANADA LTD. (0/3) SUMITOMO CANADA LTD. (0/3)

INFORMATION TECHNOLOGY (4/60) 7%

ATI TECHNOLOGIES INC. (0/4)

CGI GROUP INC. (2/13)

COGNOS INC. (1/8)

COMPAQ CANADA INC. (0/1)

DMR CONSULTING GROUP INC. (1/5)

APPENDIX 3: NUMBER AND PER CENT OF WOMEN BOARD DIRECTORS BY INDUSTRY AND COMPANY

EDS CANADA INC. (0/3)

GEAC COMPUTER CORP. LTD. (0/8)

HUMMINGBIRD COMMUNICATIONS LTD. (0/6)

MACDONALD, DETTWILER AND ASSOCIATES LTD. (0/9)

MICROSOFT CANADA INC. (0/2)

ORACLE CORP. CANADA INC. (0/1)

INVESTMENT DEALERS (1/7) 14%

FAHNESTOCK VINER HOLDINGS INC. (1/7)

LIFE & HEALTH INSURANCE (26/162) 16%

CANADA LIFE FINANCIAL CORP. (2/16)

CLARICA LIFE INSURANCE CO. (4/17)

CO-OPERATORS LIFE INSURANCE CO. (5/20)

INDUSTRIAL-ALLIANCE LIFE INSURANCE CO. (2/15)

MANULIFE FINANCIAL CORP. (2/14)

PROVIDENT LIFE AND ACCIDENT INSURANCE CO. (0/5)

SO VIE (2/15)

SUN LIFE FINANCIAL SERVICES OF CANADA INC. (2/14)

THE INDEPENDENT ORDER OF FORESTERS (3/15)

THE MARITIME LIFE ASSURANCE CO. (3/18)

TRANSAMERICA LIFE CANADA (1/13)

MINING, METALS & MINERALS (6/169) 4%

† ALCAN ALUMINIUM LTD. (0/9)

BARRICK GOLD CORP. (0/12)

BOLIDEN LTD. (0/5)

BREAKWATER RESOURCES LTD. (0/7)

CAMBIOR INC. (0/9)

CAMECO CORP. (1/12)

† COMINCO LTD. (0/5)

ECHO BAY MINES, LTD. (1/8)

HIGHLAND VALLEY COPPER (0/6)

HOMESTAKE CANADA INC. (0/3)

INCO LTD. (2/12)

IRON ORE CO. OF CANADA (0/10)

KINROSS GOLD CORP. (0/7)

LUSCAR COAL LTD. (0/7)

NORANDA INC. (1/14)

PLACER DOME INC. (1/12)

QIT-FER ET TITANE INC. (0/5)

† RIO ALGOM LTD. (0/10)

† TECK CORP. (0/16)

MOTOR VEHICLES & PARTS (8/153) 5%

BUDD CANADA INC. (0/11)

DAIMLERCHRYSLER CANADA INC. (1/9) FORD MOTOR CO. OF CANADA, LTD. (0/3)

GENERAL MOTORS OF CANADA LTD. (3/12)

HONDA CANADA INC. (0/6)

HYUNDAI AUTO CANADA INC. (0/4)

INTERNATIONAL TRUCK AND ENGINE CORP. CDA. (0/5)

JOHNSON CONTROLS LTD. (1/12)

LEAR CANADA LTD. (0/5)

LINAMAR CORP. (1/7)

MAGNA INTERNATIONAL INC. (1/13)

MAZDA CANADA INC. (1/8)

MERCEDES-BENZ CANADA INC. (0/5)

MERIDIAN TECHNOLOGIES INC. (0/6)

NEW HOLLAND CANADA, LTD. (0/2)

NISSAN CANADA INC. (0/6)

PRÉVOST CAR INC. (0/9)

SUBARU CANADA, INC. (0/3)

TOYOTA CANADA INC. (0/5)

VENTRA GROUP INC. (0/7)

VOLKSWAGEN CANADA INC. (0/3)

WESCAST INDUSTRIES INC. (0/12)

MULTIMEDIA (15/123) 12%

CANADIAN BROADCASTING CORP. (4/10)

CANWEST GLOBAL COMMUNICATIONS CORP. (2/10)

CHUM LTD. (2/10)

CINRAM INTERNATIONAL INC. (1/8)

COGECO INC. (1/13)

HOLLINGER INC. (2/16)

QUEBECOR INC. (1/11)

ROGERS COMMUNICATIONS INC. (1/16)

SHAW COMMUNICATIONS INC. (0/14)

THE THOMSON CORP. (1/15)

OIL & GAS FIELD SERVICES (3/47) 6%

CE FRANKLIN LTD. (0/6)

ENERFLEX SYSTEMS LTD. (1/8)

ENSIGN RESOURCE SERVICE GROUP INC. (0/8)

HALLIBURTON GROUP CANADA INC. (0/6)

PRECISION DRILLING CORP. (0/7)

SCHLUMBERGER CANADA LTD. (1/3)

† SHAW INDUSTRIES LTD. (1/9)

OIL & GAS PRODUCTION (18/218) 8%

ALBERTA ENERGY CO. LTD. (1/10)

ANDERSON EXPLORATION LTD. (1/9)

ARC ENERGY TRUST (0/7)

BAYTEX ENERGY LTD. (0/6)

CANADIAN HUNTER EXPLORATION LTD. (0/8)

CANADIAN NATURAL RESOURCES LTD. (0/7)

CANADIAN OIL SANDS TRUST (2/8)

CANADIAN ULTRAMAR CO. (1/12) † CHEVRON CANADA LTD. (1/5)

† CHEVRON CANADA RESOURCES (1/5)

† ENCAL ENERGY LTD. (0/6)

† ENERMARK INCOME FUND (0/7)

GULF CANADA RESOURCES LTD. (1/12)

HURRICANE HYDROCARBONS LTD. (0/7)

HUSKY ENERGY INC. (2/15)

IMPERIAL OIL LTD. (1/9)

MURPHY OIL CO. LTD. (0/7)

NEXEN INC. (0/9)

PARAMOUNT RESOURCES LTD. (2/11)

PENGROWTH ENERGY TRUST (0/5)

PENN WEST PETROLEUM LTD. (0/6)

PETRO-CANADA (2/11)

RIO ALTO EXPLORATION LTD. (0/5)

SHELL CANADA LTD. (1/11)

SUNCOR ENERGY INC. (1/11)

TALISMAN ENERGY INC. (1/9)

PAPER & FOREST PRODUCTS (15/191) 8%

ABITIBI-CONSOLIDATED INC. (1/11)

AINSWORTH LUMBER CO. LTD. (2/8)
ALLIANCE FOREST PRODUCTS INC. (2/11)

CANFOR CORP. (2/12)

CASCADES INC. (1/14)

COMMONWEALTH PLYWOOD CO. LTD. (0/3)

DOMAN INDUSTRIES LTD. (0/8)

DOMTAR INC. (2/16)

INTERNATIONAL FOREST PRODUCTS LTD. (0/13)

KRUGER INC. (0/9)

NEXFOR INC. (2/12)

NORSKE SKOG CANADA LTD. (0/7)

PACIFICA PAPERS INC. (1/7)

RIVERSIDE FOREST PRODUCTS LTD. (0/5)

SLOCAN FOREST PRODUCTS LTD. (0/11)

† ST. LAURENT PAPERBOARD INC. (0/10)

TEMBEC INC. (1/11)

TIMBERWEST FOREST CORP. (0/6)

UNIBOARD CANADA INC. (0/7)

WELDWOOD OF CANADA LTD. (0/1) WEST FRASER TIMBER CO. LTD. (1/9)

PROPERTY & CASUALTY INSURANCE (30/203) 15% ALLIANZ CANADA (0/7)

ALLSTATE INSURANCE CO. OF CANADA (2/9)

AXA CANADA INC. (0/4)

CGU GROUP CANADA LTD. (0/11)

CHUBB INSURANCE CO. OF CANADA (2/8)

CO-OPERATORS GENERAL INSURANCE CO. (5/20)

ING CANADA INC. (1/5)

INSURANCE CORP. OF BRITISH COLUMBIA (4/12)

KINGSWAY FINANCIAL SERVICES INC. (0/7)

APPENDIX 3: NUMBER AND PER CENT OF WOMEN BOARD DIRECTORS BY INDUSTRY AND COMPANY

LIBERTY MUTUAL GROUP (0/3)

LLOYD'S UNDERWRITERS (1/18)

PILOT INSURANCE CO. (0/8)

ROYAL & SUNALLIANCE CANADA (0/7)

SASKATCHEWAN AUTO FUND (4/10)

† STATE FARM GROUP (8/51)

THE WAWANESA MUTUAL INSURANCE CO. (2/11)

ZURICH CANADA (1/12)

PUBLISHING & PRINTING (6/33) 18%

G.T.C. TRANSCONTINENTAL GROUP LTD. (2/10)

MOORE CORP. LTD. (1/9) TORSTAR CORP. (3/14)

REAL ESTATE (4/96) 4%

BRITISH COLUMBIA BUILDINGS CORP. (2/7)

BROOKFIELD PROPERTIES CORP. (0/15)

CADILLAC FAIRVIEW CORP. (0/7)

CPL LONG TERM CARE REAL ESTATE INVEST. TRUST

(0/7)

INTRAWEST CORP. (0/12)

IVANHOE INC. (0/10)

LEGACY HOTELS REAL ESTATE INVESTMENT TRUST

(0/7)

OXFORD PROPERTIES GROUP INC. (1/11)

RIOCAN REAL ESTATE INVESTMENT TRUST (1/8)

TRIZECHAHN CORP. (0/12)

SERVICES (GENERAL) (11/127) 9%

A&W FOOD SERVICES OF CANADA INC. (0/5)

ALBERTA GAMING AND LIQUOR COMMISSION (1/5)

CARA OPERATIONS LTD. (2/10)

† CHARLWOOD PACIFIC GROUP (1/4)

COLLIERS INTERNATIONAL (0/10)

FIRSTSERVICE CORP. (0/9)

FOUR SEASONS HOTELS INC. (1/13)

HARTCO CORP. (1/6)

MCDONALD'S RESTAURANTS OF CANADA LTD. (1/13)

MOSAIC GROUP INC. (0/7)

NOVAMERICAN STEEL INC. (0/6)

PITNEY BOWES OF CANADA LTD. (0/5)

THE LOEWEN GROUP INC. (1/8)

TRANSAT A.T. INC. (1/13)

VECTOR AEROSPACE CORP. (0/6)

WORKPLACE SAFETY & INSURANCE BOARD (2/7)

SPECIALTY RETAILERS (14/128) 11%

ATLANTIC LOTTERY CORP. (0/8)

BRITISH COLUMBIA LOTTERY CORP. (5/8)

CHAPTERS INC. (1/8)

FUTURE SHOP LTD. (0/7)

GRAND & TOY LTD. (0/2)

GROUPE BMTC INC. (0/9)

INTERTAN INC. (0/8)

LIQUOR CONTROL BOARD OF ONTARIO (2/7)

MARK'S WORK WEARHOUSE LTD. (0/8)

NOVA SCOTIA LIQUOR COMMISSION (1/3)

OLCO PETROLEUM GROUP INC. (0/5)

PARKLAND INDUSTRIES LTD. (1/9)

REITMANS (CANADA) LTD. (0/7)

RÉNO-DÉPÔT INC. (1/13)

SOCIÉTÉ DES ALCOOLS DU QUÉBEC (2/10)

† SUZY SHIER LTD. (1/9)

THE FORZANI GROUP LTD. (0/7)

STEEL PRODUCTION (5/97) 5%

ALGOMA STEEL INC. (0/13)

CO-STEEL INC. (0/10)

DOFASCO INC. (2/14)

HARRIS STEEL GROUP INC. (0/9)

IPSCO INC. (0/12)

ISPAT SIDBEC INC. (0/4)

IVACO INC. (0/8)

RUSSEL METALS INC. (1/8)

SLATER STEEL INC. (0/7)

STELCO INC. (2/12)

TELECOMMUNICATION (7/105) 7%

AT&T CANADA INC. (0/12)

BCE INC. (2/11)

CALL-NET ENTERPRISES INC. (0/9)

MANITOBA TELECOM SERVICES INC. (2/14)

MICROCELL TELECOMMUNICATIONS INC. (1/13)

MITEL CORP. (0/13)

MOTOROLA CANADA LTD. (0/3)

TELESYSTEM INTERNATIONAL WIRELESS INC. (1/15)

TELUS CORP. (1/15)

TRANSPORTATION/COURIERS (17/166) 10%

AIR CANADA (1/13)

ALGOMA CENTRAL CORP. (0/11)

BRITISH COLUMBIA FERRY CORP. (1/6)

CANADA 3000 INC. (0/10)

CANADA POST CORP. (3/11)

CANADIAN NATIONAL RAILWAY CO. (2/15)

CHC HELICOPTER CORP. (0/9)

FEDNAV LTD. (0/8)

GREATER TORONTO AIRPORTS AUTHORITY (2/15)

LAIDLAW INC. (2/11)

MULLEN TRANSPORTATION INC. (0/8)

NAV CANADA (2/15)

† ROYAL AVIATION INC. (0/5)

VIA RAIL CANADA INC. (4/14)

VITRAN CORP. INC. (0/7)

WESTJET AIRLINES LTD. (0/8)

WHOLESALERS/DISTRIBUTORS (12/232) 5%

ACKLANDS GRAINGER INC. (0/1)

BEAMSCOPE CANADA INC. (0/5)

CANON CANADA INC. (1/5)

DUPONT CANADA INC. (1/9)

EMCO LTD. (0/7)

EXPORT PACKERS CO. INC. (0/2)

FEDERATED CO-OPERATIVES LTD. (4/19)

FINNING INTERNATIONAL INC. (1/12)

GOODFELLOW INC. (0/6)

HEWITT EQUIPMENT LTD. (0/2)

JOHN DEERE LTD. (1/8)

KOMATSU CANADA LTD. (0/5)

LEROUX STEEL INC. (0/7)

L'OREAL CANADA INC. (0/5)

MEDIS HEALTH & PHARMACEUTICAL SERVICES (1/6)

MERISEL CANADA INC. (0/2)

MITSUI & CO. (CANADA) LTD. (0/7)

PREMETALCO INC. (0/7)

† RAND A TECHNOLOGY CORP. (0/8)

REXEL CANADA INC. (0/3)

RONA INC. (0/15)

SODISCO-HOWDEN GROUP INC. (0/8)

SONEPAR DISTRIBUTION INC. (0/3)

SONY OF CANADA LTD. (0/5)

STRONGCO INC. (0/9)

TAIGA FOREST PRODUCTS LTD. (0/10)

THYSSEN CANADA LTD. (1/5)

TOROMONT INDUSTRIES LTD. (0/8)

TOSHIBA OF CANADA LTD. (0/19)

UNI-SELECT INC. (1/10)

† VAN WATERS & ROGERS LTD. (0/5)

WAJAX LTD. (1/9)

APPENDIX 4: NUMBER AND PER CENT OF WOMEN BOARD DIRECTORS BY PROVINCE AND COMPANY

Provinces Ranked by Percentage of Board Seats Held by Women

Saskatchewan 19%

Nova Scotia 13%

British Columbia 11%

Ontario 10%

Ouébec 10%

Manitoba 9%

Alberta 8%

New Brunswick 7%

Newfoundland 3%

ALBERTA (36/472) 8%

AGRICULTURE FINANCIAL SERVICES CORP. (1/8)

AGRIUM INC. (0/11)

ALBERTA ENERGY CO. LTD. (1/10)

ALBERTA GAMING AND LIQUOR COMMISSION (1/5)

ALBERTA TREASURY BRANCHES (1/12)

ALTAGAS SERVICES INC. (1/8)

ANDERSON EXPLORATION LTD. (1/9)

ARC ENERGY TRUST (0/7)

ATCO LTD. (1/11)

BAYTEX ENERGY LTD. (0/6)

CALGARY CO-OPERATIVE ASSOCIATION LTD. (5/9)

CANADA SAFEWAY LTD. (0/3)

CANADIAN HUNTER EXPLORATION LTD. (0/8)

CANADIAN NATURAL RESOURCES LTD. (0/7)

CANADIAN OIL SANDS TRUST (2/8)

CANADIAN PACIFIC LTD. (2/11)

CE FRANKLIN LTD. (0/6)

† CHEVRON CANADA RESOURCES (1/5)

DOW CHEMICAL CANADA INC. (0/3)

ENBRIDGE INC. (1/12)

† ENCAL ENERGY LTD. (0/6)

ENERFLEX SYSTEMS LTD. (1/8)

† ENERMARK INCOME FUND (0/7)

ENSIGN RESOURCE SERVICE GROUP INC. (0/8)

FLUOR CANADA LTD. (0/1)

GULF CANADA RESOURCES LTD. (1/12)

HALLIBURTON GROUP CANADA INC. (0/6)

HUSKY ENERGY INC. (2/15)

LILYDALE CO-OPERATIVE LTD. (0/8)

LUSCAR COAL LTD. (0/7)

MAGELLAN AEROSPACE CORP. (0/9)

MARK'S WORK WEARHOUSE LTD. (0/8)

MCDERMOTT ENGINEERS & CONSTRUCTORS (CANADA)

LTD. (0/3)

MULLEN TRANSPORTATION INC. (0/8)

MURPHY OIL CO. LTD. (0/7)

NEXEN INC. (0/9)

NORTERRA INC. (1/8)

PARAMOUNT RESOURCES LTD. (2/11)

PARKLAND INDUSTRIES LTD. (1/9)

PCL CONSTRUCTION GROUP INC. (0/11)

PENGROWTH ENERGY TRUST (0/5)

PENN WEST PETROLEUM LTD. (0/6)

PETRO-CANADA (2/11)

PRECISION DRILLING CORP. (0/7)

RIO ALTO EXPLORATION LTD. (0/5)

SCHLUMBERGER CANADA LTD. (1/3)

SHAW COMMUNICATIONS INC. (0/14)

SHELL CANADA LTD. (1/11)

SUNCOR ENERGY INC. (1/11)

SUPERIOR PROPANE INCOME FUND (0/3)

TALISMAN ENERGY INC. (1/9)

THE CHURCHILL CORP. (0/8)

THE FORZANI GROUP LTD. (0/7)

THE KATZ GROUP (0/1)

TRANSALTA CORP. (1/12)

TRANSCANADA PIPELINES LTD. (1/12)

UNITED FARMERS OF ALBERTA CO-OPERATIVE LTD. (0/8)

WESTJET AIRLINES LTD. (0/8)

WORKERS' COMPENSATION BOARD OF ALBERTA (2/11)

BRITISH COLUMBIA (45/412) 11%

360NETWORKS INC. (0/14)

A&W FOOD SERVICES OF CANADA INC. (0/5)

ACETEX CORP. (0/5)

AINSWORTH LUMBER CO. LTD. (2/8)

BC GAS INC. (1/13)

BRITISH COLUMBIA BUILDINGS CORP. (2/7)

BRITISH COLUMBIA FERRY CORP. (1/6)

BRITISH COLUMBIA HYDRO AND POWER AUTHORITY

(6/13)

BRITISH COLUMBIA LOTTERY CORP. (5/8)

CANFOR CORP. (2/12)

† CHARLWOOD PACIFIC GROUP (1/4)

† CHEVRON CANADA LTD. (1/5)

COLLIERS INTERNATIONAL (0/10)

† COMINCO LTD. (0/5)

CREO PRODUCTS INC. (0/9)

DOMAN INDUSTRIES LTD. (0/8)

FINNING INTERNATIONAL INC. (1/12)

FUTURE SHOP LTD. (0/7)

GOLDER ASSOCIATES LTD. (0/7) HIGHLAND VALLEY COPPER (0/6)

HOMESTAKE CANADA INC. (0/3)

HSBC BANK CANADA (2/14)

HSBC BANK CANADA (2/14

INSURANCE CORP. OF BRITISH COLUMBIA (4/12)

INTERNATIONAL FOREST PRODUCTS LTD. (0/13)

INTRAWEST CORP. (0/12)

ITOCHU CANADA LTD. (0/3)

JIM PATTISON GROUP (0/8)

LEDCOR INDUSTRIES LTD. (0/8)

MACDONALD, DETTWILER AND ASSOCIATES LTD. (0/9)

METHANEX CORP. (1/10)

MITSUBISHI CANADA LTD. (0/6)

NORSKE SKOG CANADA LTD. (0/7)

PACIFICA PAPERS INC. (1/7)
PHARMASAVE DRUGS (NATIONAL) LTD. (2/11)

PLACER DOME INC. (1/12)

PMC-SIERRA, INC. (0/5)
RIVERSIDE FOREST PRODUCTS LTD. (0/5)

SLOCAN FOREST PRODUCTS LTD. (0/11)

SUMITOMO CANADA LTD. (0/3)

TAIGA FOREST PRODUCTS LTD. (0/10)

† TECK CORP. (0/16)

TELUS CORP. (1/15)

THRIFTY FOODS (2/5)

TIMBERWEST FOREST CORP. (0/6)

† VAN WATERS & ROGERS LTD. (0/5)

VANCOUVER CITY SAVINGS CREDIT UNION (6/9)

WELDWOOD OF CANADA LTD. (0/1)

WEST FRASER TIMBER CO. LTD. (1/9)

WESTCOAST ENERGY INC. (2/13)

MANITOBA (14/154) 9%

AGRICORE CO-OPERATIVE LTD. (0/12)

ASSANTE CORP. (0/9)

CANWEST GLOBAL COMMUNICATIONS CORP. (2/10)

CARGILL LTD. (0/5)

GENDIS INC. (0/5)

JAMES RICHARDSON & SONS, LTD. (2/7)

MANITOBA HYDRO (1/11)

MANITOBA TELECOM SERVICES INC. (2/14)

NEW HOLLAND CANADA, LTD. (0/2)

NORTH WEST CO. FUND (1/12)

PALLISER FURNITURE LTD. (2/10)

PARRISH & HEIMBECKER LTD. (0/8) THE CANADIAN WHEAT BOARD (1/14)

THE WAWANESA MUTUAL INSURANCE CO. (2/11)

UNITED GRAIN GROWERS LTD. (0/14)

WINPAK LTD. (1/6)

XCAN GRAIN POOL LTD. (0/4)

NEW BRUNSWICK (2/29) 7%

ATLANTIC LOTTERY CORP. (0/8)

CO-OP ATLANTIC (1/10)

NEW BRUNSWICK POWER CORP. (1/11)

NEWFOUNDLAND (1/37) 3%

CHC HELICOPTER CORP. (0/9)

FORTIS INC. (1/9)

FPI LTD. (0/13)

VECTOR AEROSPACE CORP. (0/6)

NOVA SCOTIA (8/61) 13%

EMERA INC. (3/11)

EMPIRE CO. LTD (1/16)

HIGH LINER FOODS INC. (0/13)

NOVA SCOTIA LIQUOR COMMISSION (1/3)

THE MARITIME LIFE ASSURANCE CO. (3/18)

ONTARIO (204/2033) 10%

ACKLANDS GRAINGER INC. (0/1)

AGF MANAGEMENT LTD. (0/8)

ALGOMA CENTRAL CORP. (0/11)

ALGOMA STEEL INC. (0/13)
ALLIANCE ATLANTIS COMMUNICATIONS INC. (1/19)

ALLIANZ CANADA (0/7)

ALLSTATE INSURANCE CO. OF CANADA (2/9)

† See addendum notes on page 28 Catalyst Census of Women Board Directors of Canada, as of June 1, 2001

APPENDIX 4: NUMBER AND PER CENT OF WOMEN BOARD DIRECTORS BY PROVINCE AND COMPANY

AMEX BANK OF CANADA (1/8)

APOTEX INC. (0/3)

ARMBRO ENTERPRISES INC. (0/8)
ASTRAZENECA CANADA INC. (4/9)

AT&T CANADA INC. (0/12) AT PLASTICS INC. (0/9) ATI TECHNOLOGIES INC. (0/4)

ATOMIC ENERGY OF CANADA LTD. (1/11)
ATS AUTOMATION TOOLING SYSTEMS INC. (0/7)

BANK OF AMERICA CANADA (0/8)
BANK OF CANADA (4/15)
BANK OF MONTREAL (3/15)
BARRICK GOLD CORP. (0/12)
BASF CANADA INC. (1/6)
BAXTER CORP. (1/3)
BAYER INC. (0/5)

BEAMSCOPE CANADA INC. (0/5)

BIOVAIL CORP. (0/8)

BIRD CONSTRUCTION CO. LTD. (0/6)

BOLIDEN LTD. (0/5) BRASCAN CORP. (2/18)

BREAKWATER RESOURCES LTD. (0/7) BROOKFIELD PROPERTIES CORP. (0/15)

BUDD CANADA INC. (0/11) C.I. FUND MANAGEMENT INC. (0/6) CADILLAC FAIRVIEW CORP. (0/7)

CAE INC. (0/11)

CALL-NET ENTERPRISES INC. (0/9) CAMPBELL SOUP CO. LTD (2/9) CANADA 3000 INC. (0/10)

CANADA LIFE FINANCIAL CORP. (2/16)
CANADA MORTGAGE AND HOUSING CORP. (3/9)

CANADA POST CORP. (3/11)

CANADIAN BROADCASTING CORP. (4/10)
CANADIAN COMMERCIAL CORP. (1/7)

CANADIAN IMPERIAL BANK OF COMMERCE (4/20)

CANADIAN TIRE CORP., LTD. (3/16) CANADIAN WASTE SERVICES INC. (0/2) CANON CANADA INC. (1/5)

CANON CANADA INC. (173)
CARA OPERATIONS LTD. (2/10)
CCL INDUSTRIES INC. (0/10)
CFM MAJESTIC INC. (1/7)
CGU GROUP CANADA LTD. (0/11)

CHAPTERS INC. (1/8)

CHUBB INSURANCE CO. OF CANADA (2/8)

CHUM LTD. (2/10)

CINRAM INTERNATIONAL INC. (1/8) CISCO SYSTEMS CANADA CO. (0/3)

CITIBANK CANADA (1/8)

CLARICA LIFE INSURANCE CO. (4/17)

COGNOS INC. (1/8) COMPAQ CANADA INC. (0/1) CONSUMERS PACKAGING INC. (0/9)

CO-OPERATORS GENERAL INSURANCE CO. (5/20)

CO-OPERATORS LIFE INSURANCE CO. (5/20)

COSTCO CANADA INC. (1/7) CO-STEEL INC. (0/10) COTT CORP. (0/11) CPL LONG TERM CARE REAL ESTATE INVEST. TRUST (0/7)

CROWN CORK & SEAL CANADA INC. (0/7)
DAIMLERCHRYSLER CANADA INC. (1/9)

DAIMLERCHRYSLER FINANCIAL SERVICES (DEBIS)

CDA. INC. (0/5)

DELOITTE & TOUCHE LLP (2/19)
DEUTSCHE BANK CANADA (0/8)

DOFASCO INC. (2/14) DUPONT CANADA INC. (1/9)

DYLEX LTD. (2/9)
DYNACARE INC. (0/9)
EDS CANADA INC. (0/3)
E-L FINANCIAL CORP. LTD. (1/14)
ELI LILLY CANADA INC. (2/6)
ELLIS DON INC. (0/8)
EMCO LTD. (0/7)

EXPORT DEVELOPMENT CORP. (2/12) EXPORT PACKERS CO. INC. (0/2) EXTENDICARE INC. (0/13)

FAHNESTOCK VINER HOLDINGS INC. (1/7) FAIRFAX FINANCIAL HOLDINGS LTD. (0/5)

FIRSTSERVICE CORP. (0/9)

FORD MOTOR CO. OF CANADA, LTD. (0/3)
FOUR SEASONS HOTELS INC. (1/13)
GEAC COMPUTER CORP. LTD. (0/8)
GENERAL ELECTRIC CANADA INC. (0/5)
GENERAL MOTORS ACCEPTANCE CORP. OF

CANADA, LTD. (2/6)

GENERAL MOTORS OF CANADA LTD. (3/12)

GEORGE WESTON LTD. (2/12) GLAXO WELLCOME INC. (1/4) GRAND & TOY LTD. (0/2)

GREATER TORONTO AIRPORTS AUTHORITY (2/15)

† HARROWSTON INC. (0/9) † HARROWSTON INC. (0/9) HATCH ASSOCIATES LTD. (0/11)

HEWLETT-PACKARD (CANADA) LTD. (2/6)

HOLLINGER INC. (2/16) HONDA CANADA INC. (0/6) HONEYWELL LTD. (2/5)

HOUSEHOLD FINANCIAL CORP. LTD. (0/7)

HUDSON'S BAY CO. (2/11)

HUMMINGBIRD COMMUNICATIONS LTD. (0/6)
HUSKY INJECTION MOLDING SYSTEMS LTD. (1/6)

HYDRO ONE INC. (4/12)

HYUNDAI AUTO CANADA INC. (0/4)

IBM CANADA LTD. (0/1)

IKON OFFICE SOLUTIONS, INC. (0/3)

IMAX CORP. (0/11) IMPERIAL OIL LTD. (1/9) INCO LTD. (2/12) ING CANADA INC. (1/5)

INGERSOLL-RAND CANADA INC. (0/5)

INTERNATIONAL TRUCK AND ENGINE CORP. CDA. (0/5)

INTERTAN INC. (0/8)
JOHN DEERE LTD. (1/8)
JOHNSON CONTROLS LTD. (1/12)
KINGSWAY FINANCIAL SERVICES INC. (0/7)

KINROSS GOLD CORP. (0/7) KOMATSU CANADA LTD. (0/5)

KPMG LLP (2/18) KRAFT CANADA INC. (0/3) LAIDLAW INC. (2/11)

LEAR CANADA LTD. (0/5)

LEGACY HOTELS REAL ESTATE INVESTMENT TRUST (0/7)

LEON'S FURNITURE LTD. (0/6) LIBERTY MUTUAL GROUP (0/3) LINAMAR CORP. (1/7)

LIQUOR CONTROL BOARD OF ONTARIO (2/7)
MACKENZIE FINANCIAL CORP. (1/10)
MAGNA INTERNATIONAL INC. (1/13)
MANULIFE FINANCIAL CORP. (2/14)
MAPLE LEAF FOODS INC. (0/12)
MARUBENI CANADA LTD. (0/5)
MAZDA CANADA INC. (1/8)

MCDONALD'S RESTAURANTS OF CANADA LTD. (1/13)

MDC CORP. INC. (0/12) MDS INC. (2/11)

MCCAIN FOODS LTD. (1/9)

MERCEDES-BENZ CANADA INC. (0/5)
MERIDIAN TECHNOLOGIES INC. (0/6)
MERISEL CANADA INC. (0/2)
MFP FINANCIAL SERVICES LTD. (1/9)
MICROSOFT CANADA INC. (0/2)

MITEL CORP. (0/13)

MITSUI & CO. (CANADA) LTD. (0/7) † MONSANTO CANADA INC. (0/4) MOSAIC GROUP INC. (0/7) MOTOROLA CANADA LTD. (0/3)

NABISCO LTD (1/6) NAV CANADA (2/15) NCR CANADA LTD. (0/1) NESTLÉ CANADA INC. (1/5) NEXFOR INC. (2/12) NISSAN CANADA INC. (0/6) NISSHO IWAI CANADA LTD. (0/3)

NORANDA INC. (1/14)

NORTEL NETWORKS CORP. (1/10)

ONEX CORP. (0/9)

† ONTARIO CASINO CORP. (3/12) † ONTARIO LOTTERY CORP. (3/12) ONTARIO POWER GENERATION INC. (1/12) ORACLE CORP. CANADA INC. (0/1) OXFORD PROPERTIES GROUP INC. (1/11)

PEPSI-COLA CANADA LTD. (1/3) PHILIPS CANADA LTD. (0/3) PILOT INSURANCE CO. (0/8)

PITNEY BOWES OF CANADA LTD. (0/5)

PPG CANADA INC. (0/1) PREMDOR INC. (0/9)

PRICEWATERHOUSECOOPERS LLP (2/18) PROCTER & GAMBLE CANADA INC. (0/3)

PROVIDENT LIFE AND ACCIDENT INSURANCE CO. (0/5)

† RAND A TECHNOLOGY CORP. (0/8) RESEARCH IN MOTION (0/6) † RIO ALGOM LTD. (0/10)

APPENDIX 4: NUMBER AND PER CENT OF WOMEN BOARD DIRECTORS BY PROVINCE AND COMPANY

RIOCAN REAL ESTATE INVESTMENT TRUST (1/8)

ROBIN HOOD MULTIFOODS INC. (0/5) ROGERS COMMUNICATIONS INC. (1/16)

ROHM AND HAAS CANADA INC. (0/4)

ROTHMANS INC. (1/9)

ROYAL & SUNALLIANCE CANADA (0/7) ROYAL BANK OF CANADA (3/21) ROYAL GROUP TECHNOLOGIES LTD. (0/9)

RUSSEL METALS INC. (1/8)

SAMUEL MANU-TECH INC. (1/7)

SAP CANADA INC. (0/2)

SCHNEIDER CORP. (0/5)

SEARS CANADA INC. (3/9)
† SHAW INDUSTRIES LTD. (1/9)

SHERRITT INTERNATIONAL CORP. (0/5)

SHOPPERS DRUG MART INC. (1/9)

SIEMENS GROUP OF COS. (0/5)

SLATER STEEL INC. (0/7)

SONY OF CANADA LTD. (0/5)
† STATE FARM GROUP (8/51)

STELCO INC. (2/12) STRONGCO INC. (0/9) SUBARU CANADA, INC. (0/3)

SUN LIFE FINANCIAL SERVICES OF CANADA INC. (2/14)

TEKNION CORP. (1/8)

THE BANK OF NOVA SCOTIA (4/24) THE GOLDFARB CORP. (1/10)

THE GREAT ATLANTIC & PACIFIC CO. OF

CANADA, LTD. (1/12)

THE INDEPENDENT ORDER OF FORESTERS (3/15)

THE LOEWEN GROUP INC. (1/8)
THE QUAKER OATS CO. OF CANADA (0/3)
THE TORONTO-DOMINION BANK (3/16)

THYSSEN CANADA LTD. (1/5)
TLC LASER EYE CENTERS INC. (0/7)
TOROMONT INDUSTRIES LTD. (0/8)
TORONTO HYDRO CORP. (1/11)
TORSTAR CORP. (3/14)
TOSHIBA OF CANADA LTD. (0/19)

TOYOTA CANADA INC. (0/5)
TRANSAMERICA LIFE CANADA (1/13)

TRANSAMERICA LIFE CANADA (1/13) TRIZECHAHN CORP. (0/12)

UNILEVER CANADA LTD. (0/6)
UNIVERSAL STUDIOS CANADA (0/3)
VENTRA GROUP INC. (0/7)
VISTEON CANADA INC. (0/5)
VITRAN CORP. INC. (0/7)
VOLKSWAGEN CANADA INC. (0/3)
W.G. THOMPSON & SONS LTD. (4/10)

WAJAX LTD. (1/9)

WESCAST INDUSTRIES INC. (0/12)

WORKPLACE SAFETY & INSURANCE BOARD (2/7)

XEROX CANADA INC. (2/3) ZURICH CANADA (1/12)

QUÉBEC (96/993) 10%

ABITIBI-CONSOLIDATED INC. (1/11)

AGROPUR, COOPÉRATIVE (1/15)

AIR CANADA (1/13)

† ALCAN ALUMINIUM LTD. (0/9)

ALIMENTATION COUCHE-TARD INC. (1/10)
ALIMENTS BRETON (CANADA) INC. (2/6)
ALLIANCE FOREST PRODUCTS INC. (2/11)

ALSTOM CANADA INC. (0/4)

AMCOR TWINPAK - NORTH AMERICA (0/7) ANGLO-CANADIAN TELEPHONE CO. (0/6)

AVENTIS PHARMA INC. (1/5) AXA CANADA INC. (0/4)

† BAE SYSTEMS CANADA INC. (0/10) BARRY CALLEBAUT CANADA INC. (1/4)

BCE INC. (2/11)

BEAULIEU CANADA CO. (0/1) † BIOCHEM PHARMA INC. (0/12) BOMBARDIER INC. (1/15)

BUSINESS DEVELOPMENT BANK OF CANADA (5/14) CAISSE DE DÉPÔT ET PLACEMENT DU QUÉBEC (1/13)

CAMBIOR INC. (0/9)

CANADIAN NATIONAL RAILWAY CO. (2/15)

CASCADES INC. (1/14)
CGI GROUP INC. (2/13)
C-MAC INDUSTRIES INC. (1/8)

COGECO INC. (1/13)

COMMONWEALTH PLYWOOD CO. LTD. (0/3) COOPÉRATIVE FÉDÉRÉE DE QUÉBEC (1/15) DMR CONSULTING GROUP INC. (1/5) DOMCO TARKETT INC. (0/11)

DOMTAR INC. (2/16)
DOREL INDUSTRIES INC. (0/7)

FEDNAV LTD. (0/8)

FONDS DE SOLIDARITÉ DES TRAVAILLEURS DU

QUÉBEC (3/17)

G.T.C. TRANSCONTINENTAL GROUP LTD. (2/10) GAZ MÉTROPOLITAIN AND CO., L.P. (1/14)

GILDAN ACTIVEWEAR INC. (0/8)
GOODFELLOW INC. (0/6)
GROUPE BMTC INC. (0/9)
† GROUPE BROCHU-LAFLEUR (0/3)

HARTCO CORP. (1/6)
HEWITT EQUIPMENT LTD. (0/2)

HYDRO-QUEBEC (3/17)

IMPERIAL TOBACCO CANADA LTD. (0/8)
INDUSTRIAL-ALLIANCE LIFE INSURANCE CO. (2/15)

IRON ORE CO. OF CANADA (0/10) ISPAT SIDBEC INC. (0/4) IVACO INC. (0/8) IVANHOE INC. (0/10) KRUGER INC. (0/9)

LAURENTIAN BANK OF CANADA (4/15)

INTERTAPE POLYMER GROUP INC. (0/7)

LE MOUVEMENT DES CAISSES DESJARDINS (2/22)

LEROUX STEEL INC. (0/7) LLOYD'S UNDERWRITERS (1/18) L'OREAL CANADA INC. (0/5) LOTO-QUÉBEC (2/7)

MAAX INC. (1/9)

MEDIS HEALTH & PHARMACEUTICAL SERVICES (1/6)

MERCK FROSST CANADA & CO. (1/10)

METRO INC. (3/15)

MICROCELL TELECOMMUNICATIONS INC. (1/13)

MOLSON INC. (0/12)
MULTI-MARQUES INC. (1/11)
NATIONAL BANK OF CANADA (5/20)
NOVAMERICAN STEEL INC. (0/6)
OLCO PETROLEUM GROUP INC. (0/5)
OPTIMUM GROUP INC. (0/10)

PÉTROMONT & CO., LIMITED PARTNERSHIP (1/9)

PFIZER CANADA INC. (0/5)
POWER CORP. OF CANADA (2/22)
PRATT & WHITNEY CANADA CORP. (0/3)

PRÉVOST CAR INC. (0/9)
QIT-FER ET TITANE INC. (0/5)
QUEBECOR INC. (1/11)
REITMANS (CANADA) LTD. (0/7)
RÉNO-DÉPÔT INC. (1/13)
REXEL CANADA INC. (0/3)
RONA INC. (0/15)

RONA INC. (0/15)
† ROYAL AVIATION INC. (0/5)
ROYAL CANADIAN MINT (3/9)
SAPUTO GROUP INC. (2/7)
SNC-LAVALIN GROUP INC. (2/12)
SOCIÉTÉ DES ALCOOLS DU QUIÉR

SOCIÉTÉ DES ALCOOLS DU QUÉBEC (2/10) SOCIÉTÉ GÉNÉRALE (CANADA) (0/7) SODISCO-HOWDEN GROUP INC. (0/8) SONEPAR DISTRIBUTION INC. (0/3)

SSQ VIE (2/15)

† ST. LAURENT PAPERBOARD INC. (0/10) ST. LAWRENCE CEMENT INC. (0/12)

† SUZY SHIER LTD. (1/9)

TELESYSTEM INTERNATIONAL WIRELESS INC. (1/15)

TEMBEC INC. (1/11)

THE CANAM MANAC GROUP INC. (2/11)
THE JEAN COUTU GROUP (PJC) INC. (4/16)

TRANSAT A.T. INC. (1/13)
UNIBOARD CANADA INC. (0/7)
† UNICAN SECURITY SYSTEMS LTD. (0/9)

UNI-SELECT INC. (1/10) VELAN INC. (0/6)

VIA RAIL CANADA INC. (4/14)

SASKATCHEWAN (22/118) 19%

CAMECO CORP. (1/12) CANPOTEX LTD. (0/7) FARM CREDIT CORP. (6/12)

FEDERATED CO-OPERATIVES LTD. (4/19)

IPSCO INC. (0/12)

MITCHELL'S GOURMET FOODS INC. (1/3)
POTASH CORP. OF SASKATCHEWAN INC. (1/12)

27

SASKATCHEWAN AUTO FUND (4/10) SASKATCHEWAN POWER CORP. (3/11) SASKATCHEWAN WHEAT POOL (1/12)

SASKENERGY INC. (1/8)

† See addendum notes on page 28

APPENDIX 5: FIGURES AND TABLES

Figure 1:	Per Cent of Board Seats Held by Women in FP500 Companies	2
Figure 2:	Per Cent of FP500 Companies with Women Directors	3
Figure 3:	Per Cent of FP500 Companies with Three or More Women Directors	3
Figure 4:	Per Cent of FP500 Companies with 25 Per Cent or More Women Directors	3
Figure 5:	Per Cent of Board Seats Held by Women in Canadian-Owned Compared to	7
	Foreign-Owned Comapnies	
Table 1:	FP500 Companies with 25 Per Cent or More Women Directors	4
Table 2:	Per Cent Women Directors for Crown Corporations, Financial Institutions,	
	and Insurance Companies	5
Table 3:	Per Cent of Crown Corporations, Financial Institutions, and Insurance Companies	
	with Women Directors	6
Table 4:	Companies with 25 Per Cent or More Women Directors	6
Table 5:	Canadian and Foreign-Owned Companies, by Board Size and Per Cent Women Directors	7
Table 6:	Number of Board Seats Held by Individual Directors	8
Table 7:	Number of FP500 Companies with Zero Women Directors, by Company Rank,	
	and Average Board Size	8
Table 8:	Industries with a High Representation of Women Board Directors	9
Table 9:	Industries with a Low Representation of Women Board Directors	9
Table 10:	Percentage of Board Seats Held by Women, by Province	10
Table 11:	Women Directors, by Nation	10

Addendum Notes

Alcan Aluminium Ltd. changed their name to Alcan Inc. in March, 2001.

BAE System Canada Inc. changed its name to CMC Electronics Inc. in April, 2001.

BioChem Pharma Inc. was acquired by Shire Pharmaceuticals Group plc on May 25, 2001.

Charlwood Pacific Group changed its name to Uniglobe Travel International.

Chevron Canada Resources merged with Chevron Canada Ltd. to form Chevron Canada Ltd. on December 1, 2000.

Chevron Canada Resources merged with Chevron Canada Ltd. to form Chevron Canada Ltd. on December 1, 2000.

Cominco Ltd. merged with Teck Corp. to form Teck Cominco Ltd. on July 20, 2001. Encal Energy Ltd. was acquired by Calpine Corp. on April 19, 2001. EnerMark Income Fund merged with Enerplus Resources Fund on June 21, 2001. Groupe Brochu-Lafleur changed its name to Groupe Brochu on June 29, 2001. Harrowston Inc. was acquired by TD Capital in July, 2001.

Monsanto Canada Inc. merged with Pharmacia & Upjohn to form Pharmacia Corp. on March 31, 2000.

Ontario Casino Corp. merged with Ontario Lottery Corp. to form Ontario Lottery and Gaming Corp. in April 2000.

Ontario Lottery Corp. merged with Ontario Casino Corp. to form Ontario Lottery and Gaming Corp. in April 2000.

Prudential Steel Ltd. was acquired by Maverick Tube Corp. on Sept. 22, 2000. Rand A Techonology has changed its name to Rand Worldwide.

Rio Algom Ltd. was acquired by Billiton plc in November 2000. Subsequently, Billiton plc merged with BHP Ltd. to form BHP Billiton Ltd. on June 29, 2001.

Royal Aviation Inc. was acquired by Canada 3000 on March 29, 2001.

Seagram Co. Ltd. was acquired on by Vivendi Universal on December 8, 2000.

Shaw Industries Ltd. changed its name to ShawCor Ltd. on May 4, 2001.

St. Laurent Paperboard Inc. was acquired by Smurfit-Stone C.C. on June 1, 2000.

State Farm Group operates in Canada under an extra-provincial license. Under the terms of that license, State Farm Group does not have a board of directors for Canada specifically. The company verified with Catalyst that their United States board of directors

shall be considered for the census in lieu of a Canadian-specific board.

Suzy Shier Ltd. changed its name to La Senza Corp. on June 18, 2001.

Teck Corp. merged with Cominco Ltd. to form Teck Cominco Ltd. on July 20, 2001. Unican Security Systems Ltd. was acquired by Kaba Holding AG in April, 2001.

United Dominion Industries Ltd. was acquired by SPX Corp. on May 24, 2001.

 $Van\ Waters\ \&\ Rogers\ Ltd.\ changed\ its\ name\ to\ Vopak\ Canada\ Ltd.\ on\ April\ 1,\ 2001.$

ACKNOWLEDGMENTS AND CANADIAN ADVISORY BOARD

Catalyst thanks the many individuals in the FP500 corporations who undertook the task of verifying their companies' data. We greatly appreciate their time, willingness to answer questions, as well as the patience it took to prepare data for our analysis.

The staff of Catalyst conceived and executed this study under the guidance of President Sheila W. Wellington, Vice President of Canada Susan Black, Ph.D., and Vice President of Research and Information Services Marcia Kropf, Ph.D. Mathieu Bélanger, Ph.D., managed the research, developed the database needed to support the project, and wrote this report. Adrienne Palmer and Keren Fyman were responsible for communicating with companies and for tabulating the data. Natalia Lee Soy provided guidance to the census team regarding company communications.

Elizabeth McCormick directed the editorial and production efforts with the guidance of Nancy Guida, Vice President of Marketing and Strategy. The report was designed and formatted by Regina Chung. Andrea Juncos copyedited the report and managed the production process.

Finally, Catalyst thanks Bank of Montreal, Bell Canada, Bombardier Inc., Deloitte & Touche LLP, McKinsey & Company, NOVA Chemicals, and Scotiabank for sponsoring this census.

Catalyst Canadian Advisory Board

ChairJohn GraingerBruce B. Simpson

F. Anthony Comper President & CEO Managing Director, Canada Chairman & CEO Laidlaw Inc. McKinsey & Company

Bank of Montreal

Jeff M. Lipton Carol Stephenson
Charles Baillie President & CEO President

Chairman & CEO Nova Chemicals Corporation Lucent Technologies

TD Bank Financial Group

Niels Ortved Barbara Stymiest
Alain Batty Managing Partner President & CEO

President & CEO McCarthy Tetrault Toronto Stock Exchange

Irene B. Rosenfeld Sheila W. Wellington

David H. Laidley President President
Chairman Kraft Canada Catalyst

Deloitte & Touche LLP

Ford Motor of Canada, Limited

CATALYST CAN HELP

Catalyst, a nonprofit membership organization, offers a variety of services and resources for companies and firms:

Each year, the **Catalyst Member Benchmarking Service**—a complementary benefit available to members only—provides the information companies and firms need to assess their progress on diversity.

Catalyst's **Advisory Services**, a strategic consulting practice available to members only, supports Catalyst's mission by helping companies and firms develop effective strategies to capitalize on the talents of all employees. Our services include strategy development, turnover studies, and workshops on women's networks, mentoring, and flexibility.

Companies retain Catalyst's Corporate Board Placement to conduct searches specifically for women board directors.

Catalyst Research—supported by an active **Speakers' Bureau** and a variety of publications—provides the knowledge and insight employers need on all aspects of women's advancement.

Catalyst **Publications**, including the most recent Catalyst *Making Change* series, written by the experts at Catalyst, extend the organization's knowledge to a wide range of audiences. Upcoming titles include: *Assessing Your Work Environment*, *Becoming a Diversity Champion*, *Creating a Flexible Workplace*, *Developing a Diversity Recruitment Strategy*, and *Moving Women of Color up the Ladder*.

To find out more about Catalyst's membership, services, and publications, visit us at www.catalystwomen.org.

CATALYST BOARD OF DIRECTORS

Chair

John F. Smith, Jr. Chairman

General Motors Corporation

Treasurer

Barbara Paul Robinson, Esq.

Partner

Debevoise & Plimpton

Secretary

Thomas J. Engibous Chairman, President & CEO Texas Instruments Inc.

Lord Browne of Madingley Group Chief Executive

BP p.l.c.

F. Anthony Comper Chairman & CEO Bank of Montreal

Michael J. Critelli Chairman & CEO Pitney Bowes, Inc.

Douglas N. Daft Chairman & CEO The Coca-Cola Company

Carleton S. Fiorina Chairman, President & CEO Hewlett-Packard Company

Ann M. Fudge

Christopher B. Galvin Chairman & CEO Motorola, Inc.

Jack M. Greenberg Chairman & CEO McDonald's Corporation

William B. Harrison, Jr. President & CEO J.P. Morgan Chase & Co. Charles O. Holliday, Jr. Chairman & CEO DuPont

Jeffrey R. Immelt Chairman & CEO General Electric Company

Ann Dibble Jordan Consultant

Andrea Jung Chairman & CEO Avon Products, Inc.

Karen Katen

President, Global Pharmaceuticals

Pfizer Inc.

Ann D. McLaughlin Korologos Chairman Emeritus

Marie-Josée Kravis Senior Fellow Hudson Institute

The Aspen Institute

Dawn G. Lepore Vice Chairman

Charles Schwab & Co., Inc.

Edward M. Liddy Chairman, President & CEO

The Allstate Corporation

Reuben Mark Chairman & CEO

Colgate-Palmolive Company

C. Steven McMillan Chairman, President & CEO Sara Lee Corporation

Anne M. Mulcahy Chairman & CEO Xerox Corporation

Joseph Neubauer Chairman & CEO ARAMARK E. Stanley O'Neal President & COO Merrill Lynch & Co., Inc.

Katherine Ortega

Former Treasurer of the United States

Henry M. Paulson, Jr. Chairman & CEO

The Goldman Sachs Group, Inc.

Joseph A. Pichler Chairman & CEO The Kroger Company

Judith Rodin President

University of Pennsylvania

Stephen W. Sanger Chairman & CEO General Mills, Inc.

Martha R. Seger

Former Member—Board of Governors of the Federal Reserve System

Cam Starrett

Executive Vice President Nestlé USA, Inc.

James S. Turley Chairman & CEO Ernst & Young LLP

Lawrence A. Weinbach Chairman, President & CEO UNISYS Corporation

Sheila W. Wellington

President Catalyst

John D. Zeglis Chairman & CEO AT&T Wireless Group

Chairmen Emeriti, Catalyst Board of Directors

John H. Bryan Chairman

Sara Lee Corporation

J. Michael Cook Former Chairman Deloitte & Touche LLP Reuben Mark Chairman & CEO

Colgate-Palmolive Company

Advancing women in business.

NEW YORK

120 Wall Street, 5th Floor New York, NY 10005-3904 tel/ 212-514-7600 fax/ 212-514-8470

SAN JOSE

2825 North First Street, Suite 200 San Jose, CA 95134-2047 westernregion@catalystwomen.org

TORONTO

110 Yonge Street, 11th Floor Toronto, Ontario M5C 1T4 tel/ 416-815-7600 fax/ 416-815-7601

www.catalystwomen.org

