



# Journey to Asset-Based Data The Kellogg Story

## Presenter

John Gothberg IT & Control Systems Manager Kellogg Battle Creek Plant





The Engineer and the PhD

- What gets measured gets done.
- If you don't measure results, you can't tell success from ulletfailure.
- If you can't see success, you can't reward it.
- If you can't reward success, you're probably rewarding • failure.
- If you can't see success, you can't learn from it.
- If you can't recognize failure, you can't correct it.
- If you can demonstrate results, you can win public support.

(Osborne and Gaebler)





# The Miracle of Historical Data

- 1999-2000 Kellogg creates OAE (Operational Asset Effectiveness) group
- 2000 OSI PI is selected as the data historian
- Developed tag naming/creation standards Based loosely on BOM number of equipment
- Performance targets established
- The link to SQL The power of the daily report linked to a data historian.
- Plant increases operational efficiency of process and packing from 65 80%
- The Dashboard is born





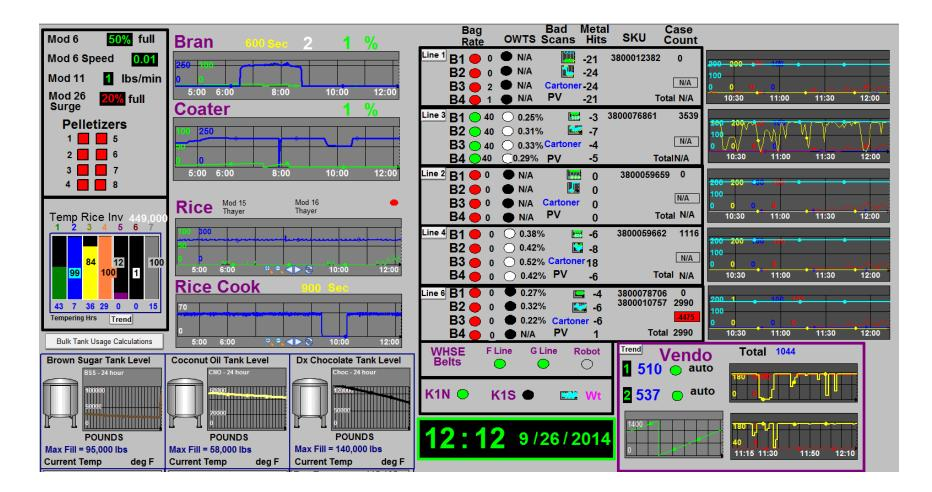
### The Daily Report

Date	Shift	Line	CaseCode	Desc	Act Cases	Sch Cases	Per Adh	Act Pkgs	Sch Pkgs	Avg Owt	Per Owt	Ibs Owt	OOF
	1	101-0001			4,992	5,226	96	0	52,260	0.07	0.63	215	9,289
	1	101-0003			3,348	3,103	108	0	37,236	0.11	0.68	266	10,546
	1	101-0004			608	0	0	0	0	0.12	0.32	62	19,990
	1	101-0006			388	108	359	0	1,512	0.10	0.28	34	8,733
	1	102-0005			2,220	2,697	82	0	32,364	0.08	0.58	135	336
	1	102-0006			72	0	0	0	0	0.30	1.42	16	393
SubTotal					11,628	11,134	645		123,372			729	49,287
	2	101-0001			2,880	5,226	55	0	52,260	0.05	0.48	95	9,305
	2	101-0002			452	0	0	0	0	0.21	1.10	70	13,681
	2	101-0003			3,861	1,554	248	0	18,648	0.04	0.25	110	10,642
	2	101-0004			124	0	0	0	0	0.10	0.56	10	20,393
	2	102-0005			660	0	0	0	0	0.08	0.55	38	433
	2	102-0006			1,008	1,312	77	0	15,744	0.21	1.01	161	418
SubTotal					8,985	8,092	380		86,652			484	54,871
	3	101-0001			5,328	5,226	102	0	52,260	0.06	0.51	186	9,306
	3	101-0002			3,015	2,275	133	0	27,300	0.17	0.94	396	13,716
	3	101-0003			4,428	3,103	143	0	37,236	0.07	0.47	242	10,658
	3	101-0004			45	0	0	0	0	0.00	0.00	0	20,817
	3	101-0006			2,760	12,500	22	0	12,500	0.13	2.66	22	9,022
	3	102-0005			660	0	0	0	0	0.05	0.36	25	484
	3	102-0006			1,296	1,312	99	0	15,744	0.61	2.88	591	253
SubTotal					17,532	24,416	498		145,040			1,463	64,255
Grand Total					38,145	43,642	1,523		355,064			2,675	168,414





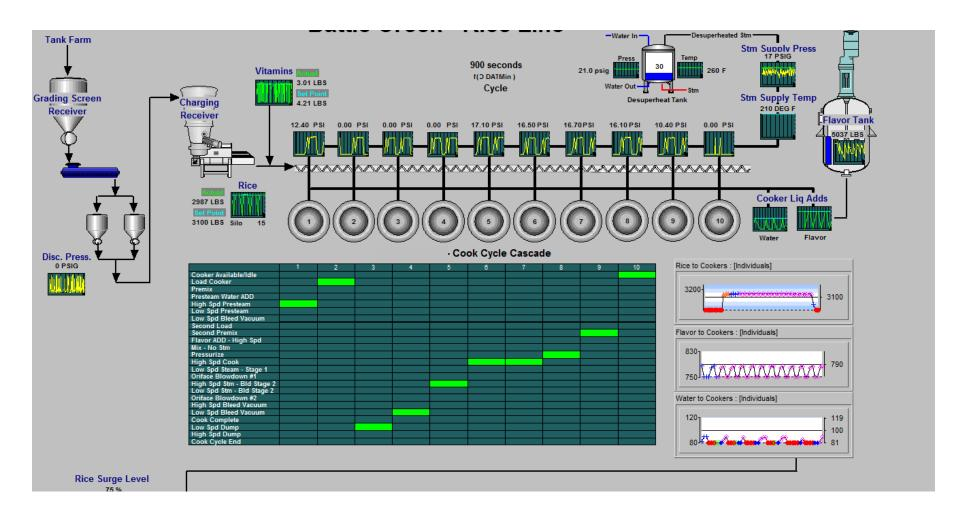
#### The Dashboard







#### The Process Flow

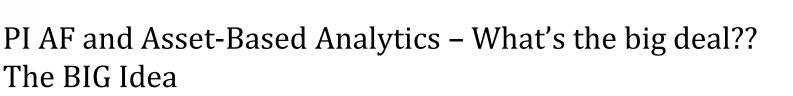






- Small group of PI super users
- Thousands of individual tags created to standards
- Can you look up this? Can you build me that?
- Difficult for PIWorld to link a tag to the floor
- The link to SQL The power of the daily report linked to a data historian.
- 2010 Responded to maintenance requests to track run time hours on certain assets for predictive maintenance.
- Built maintenance dashboard for monitoring a small group of "high value" assets





- The AF door
- The SAP opportunity
- Both are strong asset based tracking systems
- Can we leverage the countless hours of learning SAP structure when we develop the AF model and standards?
- Cool idea but how??
- Enter Jason Prosser (Stone Technologies) "The PI Prof"
- Developed custom IH01(Functional Location Structure) SAP > AF
- Truly linked a real SAP asset to a data historian





#### SAP – If you can learn this PI will be a piece of cake

Functional Location	Structure:	Structure List						
🥂 🛐 🖪 🖪 🖪 🔯	Expand whole	🖙 🛗 Mat. classes	B					
Functional loc. 0390			Valid From	09/26	5/2014			
escription Battle	Creek Plant							
<ul> <li>3390</li> <li>240000000049782</li> <li>240000000049783</li> <li>240000000049783</li> <li>2300000000226166</li> <li>2300000000226165</li> <li>300000000226165</li> </ul>	Bat	tle Creek Plant		345680390 PM	PROMT 001 🚾	<b>9</b> <b>1</b>		
240000000049782	0390 MECHANI	CAL DOCUMENTATION	I	1.000	ea 🕺 😽			
• 👜 240000000049783	0390 ELECTRI	CAL DOCUMENTATION	I	1.000	EA			
· 📾	nonstock bom	test	N	12.000	EA			
• 🔄 230000000226166	GLOVE, WORK, X-	-LARGE, LEATHER	L	1.000	EA			
• 🔤 230000000226165	GLOVE, WORK, L	ARGE, LEATHER	L	1.000	EA			
<ul> <li> <ul> <li></li></ul></li></ul>	1	BLDG 100 NORTH PLAN	IT FACILITIES	345680390	PM_PROMT 001	₽₹		
• d 0390-FACB-BUILD	G	BLDG 100 FACILIT	IES	3456803	90 PM_PROMT 00	)2 🚾 🔐 😽		
• 🔐 0390-FACB-ELECT	R	ELECTRICAL SUBST	ATIONS	9661703	90 PM_PROET 00	1 🗐 🤟		
• 🔐 0390-FACB-ENVIR	N	BLDG 100 FAC ENV	IORNMENTAL	9661703	90 PM_PKGMT 00			
D US90-LACD-LN	VIRN-I U PACK	ING ENVIRONMENTAL	1.0 PKG M99	9001	/0390 PM_PRGMI	003 🔤 🗸 🗸		
• 🔐 0390-FACB-EN	VIRN-1 0 PROC	DOCK ENVIRONMENTAL	1.0 PROC DOCK 1	2/13/14 9661	70390 PM_PKGMT	003 🛄 💝		
O390-FACB-EN	VIRN-1 0 REC 1	ENVIR ENVIRONMENTAL	1.0 REC M30	9661	70390 PM_PKGMT	003 🛄 👳		
O390-FACB-EN	VIRN-1 3 PROC	NORT ENVIRONMENTAL	1.3 PROC NOR	9661	70390 PM_PKGMT	003 🛄 👳		
• @ 0390-FACB-EN	VIRN-1 3 PROC	SOUT ENVIRONMENTAL	1.3 PROC SOU	9661	70390 PM_PKGMT			
• @ 0390-FACB-EN	VIRN-1 5 PROC	NORT ENVIRONMENTAL	1.5 PROC NOR	9661	70390 PM_PRGMT	002 🛄 🧇	<b>a</b> 8	
	KD N	PROC AREA ACUUUIG	1.5-6/	9661/0390 00/	CO/COOC PM_PROM		■ ♥	
	KD Z	PROC AREA REDUUIG	1.5-69	966170390 00/	00/0000 PM_PROM	11 PT	₩ ₩ ₩	
	KD N	DDOC AREA ACOUUSE	1 5 610-619	966170390 00/	CO/COCC PM_PROM	11 PT	a &	
► 🛄 10014899	KB 1	5 FACILITY MCC 10	0-F14-27	966170390 00	00/0000 PM_PKGE	н Т	a š	
• 🗐 10014901	KB M	OD 99 F1772082 0-F	-14/15	966170390 00	00/0000 PM_PROM	TT IT	<b>a</b> ~	
► <b>□</b> 10014902	KB F	RN&RCE PROC FA7721	R1.5-G2	966170390 00	00/0000 PM PROM	T	<b>5</b>	
International State S	KB F	RN&RCE PROC HV7700	@1.5-G4	966170390 00	00/0000 PM PROM	T	āš	
<ul> <li> <sup>2</sup> <sup>2</sup> <sup>2</sup> <sup>3</sup> <sup>3</sup></li></ul>	10 1						Ì	
Interpretation 10014905	KB E	RN&RCE PROC HV7701	@1.5-G7	966170390 00/	00/0000 PM PROM	т	J 4	
I 10014906	KB E	RN&RCE PROC HV7702	@1.5-G11	966170390 00/	00/0000 PM PROM	т	ā 😽	
10014907	KB E	RN&RCE PROC HV7701 RN&RCE PROC HV7702 RN&RCE PROC FA7723	01.5-G12	966170390 00/	00/0000 PM PROM	Т	ā 😽	
I 10014909	KB C	:OM CENTR HV7705@1. IOD 03 FA7715@1.5-F	5-D.920	966170390 00,	00/0000 PM_PROM	т	🥶 🌫	
I 10014910	KB M	IOD 03 FA7715@1.5-F	10	966170390 00,	00/0000 PM_PROM	п	🧧 🌫	
I0019755	KB E	R M27 COATING BUIL	DING HVAC UNIT	966170390 00,	00/0000 PM_PROM	T	🧧 🌫	
• 🔐 0390-FACB-EN								
• 🔐 0390-FACB-EN	VIRN-2 0 PKG	ENVIR ENVIRONMENTAL	2.0 PKG M30	9661	70390 PM_PKGMT	001 🛄 😽		
• 🔐 0390-FACB-EN	VIRN-2 0 PR E	NVIR ENVIRONMENTAL	2.0 PROC M30	9661	70390 PM_PKGMT	001 🗐 😽		
• 🔐 0390-FACB-EN	VIRN-2 5 PROC	ENVR ENVIRONMENTAL	2.5 PROC ENVR	9661	70390 PM_PKGMT	001		
• 🔐 0390-FACB-EN	VIRN-MECH ROOM	SOUT ENVIRONMENTAL ENVIR ENVIRONMENTAL ENVR ENVIRONMENTAL M ENVIRONMENTAL M30 ENVIRONMENTAL	MECH RM M30	9661	70390 PM_PKGMT	001		
• 🔐 0390-FACB-EN	VIRN-NON PROC	M30 ENVIRONMENTAL	NON-PROC M30	9661	70390 PM_PKGMT	001 🛄 🤝		
- 200 0300-FACB-FINES - 200 0390-FACB-FINES - 200 0390-FACB-ROLLI - 200 0390-FACB-SHOPS - 200 0390-FACB-TOOLR		FINES COLLECTION		3456803	90 PM_PKGMT 00			
• @ 0390-FACB-FIRE	5	BC N PLANT FIRE	SYSTEMS	9661703	90 PM_PKGMT 00			
• GP 0390-FACE-ROLLI	N	NORTH PLANT ROLL	ING STOCK	3456903	90 PM_PKGMT 00	₩ <b>67</b> \\$ ₩ <b>61 4</b> \\$		
• GP 0390-FACE-SHOPS		NORTH PLANT SHOP	LUUIP	3260703	90 PM_PKGMT 00			
<ul> <li>O390-FACE-TOOLR</li> </ul>	M	MECHANICAL DEPAR	IMENT TOOL ROOM	3260703	90 PM_PROMI 00	и 🛅 🚕		





#### PI AF – Same Look and Feel

	KB BR	N&RCE I	PROC HV7702@1.5-G11		
Elements	<ul> <li>Gene</li> </ul>	ral Child	Elements Attributes Ports	Analyses Version	
□ 0390 □ □ FACB					
\USBATPWSQL001\0390-BattleCreekPlant\0390	Filter				+ م
im → ILECTR		∕!: ⊡ €	Name	△ Value	٩
	Ð	T	🗉 IntID	0	
1 0 PROC DOCK		I	SAP Asset Number	10014906	
	Ð	T	SAP Description	KB BRN&RCE PROC HV7702@1.5-G11	
1 3 PROC SOUT			SAP Name	KB BRN&RCE PROC HV7702@1.5-G11	
	լլլ		CEL SAF INdille	KD DRIVARCE PROC 117702@1.5-311	





### PI and SAP – The tie between the asset and analysis





# PI AF – The Power of the Template

- Standards are paramount
- Tag naming driven out of the AF Template
- Template based analysis drives availability and consistency of available data
- Reduces workload on the "super user" group
- Saves rollout time
- Get help!!

Library	Tempe	rature Controller_DEGF					
😭 0390-BattleCreekPlant	Genera	al Attribute Templates Ports	Analysis Templa	tes			
🚊 🗀 Categories							Group by: 📃 Category 📃 Template
🖷 💽 Analysis Categories	Filter					٦.,	PV
🖻 Attribute Categories	Filter				<mark>ب</mark> م	Name:	rv
🙆 Element Categories	/ i 🗧	Name	△ Description	Default Value	٢	Description:	
🔄 Reference Type Categories					~~~	Configuration Item:	Indexed:
Table Categories		🖷 Prefix		PIC		comgaradon racin.	— — —
🖕 🚾 Templates		A PV	1	0 %		Categories:	
🖶 🖷 🛱 Element Templates		L <del></del>				Default UOM:	degree Fahrenheit 🔹
🗄 🚮 Buffer Node		Kana SP		0 %			
🖃 🔤 🔂 Component						Value Type:	Double
🖮 🔂 Controller						Default Value:	0 °F
🔂 Pressure Controller_WC							
Temperature Controller_DEGF						Data Reference:	PI Point 🔻
🖻 🔂 Loop Elements							Settings
🖻 🚰 Analog StatusOnly							•
Temperature Probe						\\%Server%\%Ele	ment%.%Attribute%
Control Valve							
i⊟ 🚰 Digital StatusOnly i⊒ 🚰 Motor							
GircPump							
Fan							
🗄 🖓 🚰 Generic Area							
PI System							
PLC							
Event Frame Templates							
🗄 📽 Model Templates							
🗄 🙀 Notification Templates							
E···· Tâ Transfer Templates							





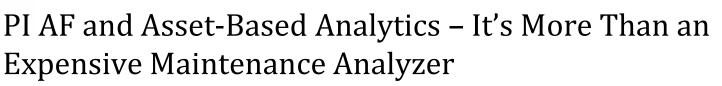
# PI – Allen Bradley ControlLogix

- AOI(Add On Instructions) template driven naming and programming
- Perfect Fit for PI AF and standard tag creation.

Ceneral	Child Elements Attributes Por	ts Analyses Version								
General	Child Elements interiorteo Pol	ts Analyses Version								
Filter										
∕ : ⊡ ∢	Name 🛆	Value								
T	0 CV	-0.40000005960464 %								
/ 🗉	🗉 Loop Number	7702A								
	🍼 Mode	MANUAL								
	🗉 Prefix	PC								
	Ø PV	-0.313750267028809 inH2O								
T	I SAP Asset Number	10014906								
	🍼 SP	55 inH2O								
	I Tag Name	PC7702A								

-	=≘[∆   Val	kun <b>6</b>	Force Mask 🔶	Style	D	Re	turn Damper (N.O.)	
Name PC7702A	Va			style	PI		-	
PC7702A PC7702A.EnableIn		{}	{}	Decimal	B		PIDLoop	
PC7702A.EnableOut		1		Decimal	B(	PID Loop	. In Frank	
PC7702A.EnableOut		0		Decimal	B(	PIDLoop	PC7702A	-(LO)
		0		Decimal Decimal	B(	OVMD	0 €	(10)
PC7702A.CASEN		0		Decimal	B		•	cuis.
		0		Decimal	B	CASEN	0 ←	-(HIA
		0		Decimal	B	RATEN	0 ←	
PC7702A.CV_FLT		-			B	PV_FLT	0 ←	-(10
PC7702A.LOALM		0		Decimal	BC	CV_FLT	0 ←	
-PC7702A.HIALM		0		Decimal	BL	ALEN	1 €	-(нр
PC7702A.LODEV		0		Decimal		PV	-0.3675003 🗲	
-PC7702A.HIDEV		0		Decimal	B	CV	100.0 🗲	-(AL
-PC7702A.ALM		0		Decimal	BC	CVEU	PC7702A_OUT	
-PC7702A.MNMD		1		Decimal	B	<r10 ae<="" td=""><td>NT:6:0.Ch1Data&gt;</td><td>(MN</td></r10>	NT:6:0.Ch1Data>	(MN
-PC7702A.REMD		0		Decimal	BC	-	4000 🗲	
-PC7702A.AUMD		0		Decimal	BC	ovso	100.0 +	-(REI
PC7702A.ALEN		1		Decimal	B	so	100.0 €	(
PC7702A.HI_CLASS		0		Decimal	B	REMSP	-0.4 €	-CAU
PC7702A.LO_CLASS	51	0		Decimal	B	MNSP	-0.4 €	1.00
-PC7702A.SIM_FB		0		Decimal	B			
-PC7702A.PV		-0.3675003		Float	BI	CRSP	0.0 ←	
-PC7702A.CV		100.0		Float	RI	SP	-0.4 ←	
-PC7702A.CVEU		4000.0		Float	RI	RAT	1.0 🗲	
-PC7702A.0VS0		100.0		Float	RI	SP_MIN	-1.0 🗲	
PC7702A.SO		100.0		Float	RI	SP_MAX	0.0 🗲	
-PC7702A.REMSP		-0.4		Float	BI	CV_MIN	20.0 🗲	
PC7702A.MNSP		-0.4		Float	BI	CV_MAX	100.0 🗲	
PC7702A.CRSP		0.0		Float	BI	CVEU_MIN	20000.0 🗲	
PC7702A.SP		-0.4		Float	BI		< 4000.0 <del>&lt;</del>	
PC7702A.RAT		1.0		Float	BI	ALEN TIME		
PC7702A.SP_MIN		-1.0		Float	BI	LODEV PC		
-PC7702A.SP_MAX		0.0		Float	BI	HIDEV_PCT		
-PC7702A.CV_MIN		20.0		Float	BI	PVD	PIT7702A	
-PC7702A.CV_MAX		100.0		Float	BI	PIDE	PC7702A PIDE	
- PC7702A.CVEU_MIN	4	20000.0		Float	BI		-	
- PC7702A.CVEU_MA	×	4000.0		Float	BI	AUTN	PIDE_Autotune	
-PC7702A.ALEN_TIM	IE	30.0		Float	BI	SUBMOD	SUBMOD	
-PC7702A.SIM_PV		0.0		Float	BI		<h7702></h7702>	
-PC7702A.Ratio_Low	_Limit	0.0		Float	BI	MODULE	MODULE	
PC7702A.Ratio_High	_Limit	1.0		Float	BI			





- Production Rates
- Packing Efficiencies
- Downtime analytics
- Capital investment justification
- The link to SQL reporting services

	/ : 🗉	♦ Name	△ Value
	ø 🗉	🍼 Cook Product ID	109000505
	ø 🗉	🍼 Finish Product ID	10900055
+	ø 🗉	🕈 🍼 Rate Trigger	Good
Ŧ	T	SAP Description	PROCESSING RICE LINE
	T	SAP Name	RICE
	T	Arror Thruput	225 lbs/min

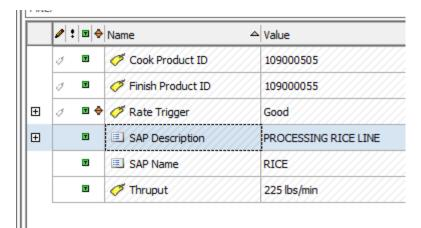
	/: <b> </b>	Name	△ Value
	ø 🗉	🍼 Cook Product ID	10900008
	I 🗉	🍼 Finish Product ID	10900008
Ŧ	ø 🗉 🕯	🕨 🍼 Rate Trigger	Loss
Ŧ		SAP Description	PROCESSING BRAN LINE
		SAP Name	BRAN
		🍼 Thruput	2 lbs/min





# So What Now

- Empower users The answer is "No but I'll show you how"
- Uncover savings
- Move towards run time based maintenance vs. calendar
- Use the power of PI Notifications
- Simplify the SQL link



	<b>/</b> :	•	Name	△ Value
	4	•	🍼 Cook Product ID	10900008
	4	•	🎺 Finish Product ID	10900008
Ð	4	•	🍼 Rate Trigger	Loss
Ð			SAP Description	PROCESSING BRAN LINE
		T	SAP Name	BRAN
		•	A Thruput	2 lbs/min





#### Agenda 07:30 - 08:30 a.m. **Registration and Continental Breakfast** Welcome: Industry Trends & Manufacturing Operational Excellence - OSIsoft 08:30 – 09:00 a.m. Jason Kurdziel, Account Manager 09:00 - 09:30 a.m. The Journey to Real Time Operational Intelligence - OSIsoft Marc Gallant, Regional Manager Journey to Asset-Based Data – The Kellogg Story 09:30 - 10:15 a.m. John Gothberg, IT & Control Systems Manager Break / Demo Pods 10:15 - 10:30 a.m. 10:30 - 11:15 a.m. Integrating your Plant Information Management System: Strategies for Success Kirt Anderson, Senior MES Project Manager – Stone Technologies 11:15 - 12:00 p.m. Rapid Insights with Data Analytics - Tate & Lyle Mark Massey, Process Control Software Manager: Global Manufacturing 12:00 - 01:30 p.m. Lunch / Demo Prods 01:30 – 02:15 p.m. Analyzing Location for the Most Profitable Supply Chain – Esri Ryan Schacht, Account Executive 02:15 – 03:00 p.m. Chocolate PI - The Hershey Company Russell Gregg, Sr. Project Manager: IS Global Supply Chain/Manufacturing Systems 03:00 – 03:45 p.m. Evolution of OSIsoft PI to an Enterprise Agreement - Abbott Nutrition Rich Colvin, Area IT Manager: ANSC Asia & Ireland **Roundtable Review** 03:45 - 04:15 p.m. 04:15 - 04:30 p.m. Wrap-up/Seminar Conclusion – Jason Kurdziel, Account Manager, OSIsoft 04:30 - 06:00 p.m. Networking Reception / Demo Pods