

Victorian Cichlid Society Incorporated

Compliance of the componentian C Anni Province

37:02, March 2003 — \$110



PRESIDENT: John McCormick 5944 3502 johnmcc@hotmail.com VICE-PRESIDENT: Secretary: hotrowe@hotmail.com TREASURER: Tony Ferguson0408 533 552 EDITOR: Daryl Hutchins 9870 3556 darylhutchins@hotmail.com SOCIAL SECRETARY: TRADING TABLE: I IBRARIAN: SHOW SECRETARY: James Pringle 9830 4023 Sub-Committee Chairpersons: BAA: Peter Robinson. Constitution: Daryl Hutchins. Handbook: Daryl Hutchins. Mailing: Peter Robinson. Species Maintenance: vacant.




Graham Rowe, Heinz Staude, Kevin Archibald, Keith Patford, Danny Genovese, Daryl Hutchins and John McCormick.

HONORARY MEMBER: Max Davenport.

FELLOW OF THE SOCIETY: Graham Rowe.

PUBLIC OFFICER: David Green.



THE NEXT MEETING of the Society, sponsored by Fishy Business, will be held on the first Wednesday of the month at 8 pm sharp (the Trading Table opens earlier) in the Mitcham Scout Hall, Brunswick Road, Mitcham.

Visitors are very heartily encouraged to come along and join in.

Fish of the Day: Uaru's.

MAIN TALK: Ad Konings tour epilogue and Auction preparation.

DOOR PRIZES: Aqualife.
DRAW PRIZES:

- 1. \$60 Fishy Business Voucher.
- 2. \$30 Fishy Business Voucher.
- 3. Bottle of wine.

TABLE SHOWS: Details see page 6.

MEMBERSHIP FEES 2008

Ordinary		. \$30.00
Family		
Junior/Concession Car	d Holder.	. \$15.00
Overseas		. \$35.00
(New memberships add \$	8 Joining Fe	ee.)



COVER PICTURE:

Cynotilapia afra Cobwe -- David Green.

Meeting Details
Rowemin' 'rounD - G Rowe
Table Show Calendar
VCS Calendar
Aquarium Plants: Java Moss - A Jesson
Those Were the Days - D Hutchins
Solution to Last Month's Cunningly Constructed Cichlid Crossword
Question: My Convict Cichlid's Name Is? A New Monograph May Change Everything — Part I - WS Liebel 12-24
Minutes of the Previous Meeting
Cunningly Constructed Cichlid Crossword - D Hutchins
The Last Word

Aims of the Society:

The Victorian Cichlid Society was formed by cichlidophiles in March 1972, thus becoming the first specialist aguarist group in Victoria. Its main aims are:

- 1. To promote the keeping of cichlids:
- 2. To gain and disseminate knowledge of cichlids, their habits and attributes through the use of slides, films, books, lectures, practical demonstrations, local and overseas magazines, articles by members and discussions with fellow members or experts in the field:
- 3. To assist, in any way possible, the establishment and/ or maintenance of approved public aquaria:
- 4. To be involved in the education of the general public with regard to the benefits of fishkeeping (particularly cichlids), and the potentially harmful effects of animal mismanagement;
- 5. To promote fellowship between members;
- 6. To further the conservation of species and their natural habitats:
- 7. To further the identification, distribution, breeding, maintenance and enjoyment of species in the Family Cichlidae.



NB: Please note that the opinions expressed in this publication are those of the authors, and are not necessarily those of the Editor of TCM or the Committee of the Victorian Cichlid Society Inc. You are encouraged to write to, or e-mail the Editor on any subject raised herein.

© Copyright, Victorian Cichlid © Society Inc 2008

Any non-profit group wishing to reprint material from this magazine for non-commercial purposes, may do so (unless it is copyright by the author) provided due credit is given to the author and 'TCM' and a copy of the relevant publication (pdf is fine) is forwarded to the author, care of the Secretary. Enquiries re the use of material in other publications may be directed to victoriancichlidsociety@hotmail.com.

REMINDER:

Please give some serious consideration to participating in this year's Home Show

which will be

judged on

Sundayi

25 May



ALL AQUARIUM & PET SUPPLIES

SPECIALISING IN CICHLIDS, NATIVES & OTHER RARE SPECIES

8 Dunoon Court, Mulgrave, Vic 3170, Australia Fax: (03) 9546 1011 Phone: (03) 9546 1025



80 Hampstead Rd, Maidstone - 9317 5088 Fax: 9318 8322 www.aquaticescape.com.au



AOUARIUM SOCIETY OF VICTORIA

Meets on the last Thursday of the month at 29 Grant Street, Clifton Hill. Call Val Bradley: 9478 6028 for information.

REGENCY AOUARIUM

488 Dorset Road, Croydon

Expert advice given on a wide range of products to keep your aquarium attractive and healthy.

Extensive range of fish and plants.

9723 1202

Present your current VCS Membership Card and receive a 10% discount

Rowemin' 'round

Welcome back on board. I have been restricting flights due to increased mothball prices. However, I have finally negotiated a favourable deal with Moreteen, so this flight is the Moreteen Magic Carpet Ride and the slogan is "No frills, no spills, more fun. Moreteen".

Whilst we have been grounded there has not been an increase in invitations. Maybe due to authors going green from too many mothballs and preserving their reserves of ink cartridges. I do not believe they have been doing a Kev07 and composing an apology to their Editors for their inability to do the right thing and protect these forgotten people.

Our only stopover is in response to a triple invitation from Sunshine Coast AS through their June, July and August issues of `Sunfish'. Stu Wools-Cobb has asked members how long is it since they kept and bred "The Kribensis". He explains how he keeps and breeds them and is the proud owner of a headache after attempting to count the 92 fry they produced.

We did receive some non-cichlid invitations but MoreTeen would not subsidise trips to dangerous territory (à la Cricket Australia and Pakistan):

`Finchat'	Aquarium Soc of Victoria	July, Sept, Oct and Nov;
`Fishtales'	Eastern Districts AS	July, Sept, Oct and Jan;
`Sunfish'	Sunshine Coast AS	Apr, Sept, Oct, Nov and Feb;
`Aguarium World'	Fed of New Zealand AS	Aug and Nov.

The one area that was worthwhile was the Must-Read In-Flight Literature, or MRIFL for our regulars. There was so much of this that not even the speediest reader of our clientèle could have digested all the valuable information contained therein on such a brief journey.

MRIFL:

`Cichlid Evening Post' Great Lakes CS	June, Aug, Sept, Oct and Jan;
`Perth CS Newsletter' Perth CS	July, Aug, Sept, Oct, Dec and Jan;
`Cichlid Circular' New South Wales CS	Aug and Nov;
`Superfish' Queensland CG	July-Sept and Oct-Dec;
`All Cichlids' Michigan CA	July, Aug, Sept, Oct, Nov and Dec.

I trust that all authors will put into practice what those apologies were meant to convev.

Until our next Magic Carpet Ride ... may the Angel and Devil and their cronies be with you. Graham

JUDGING OF THE

MAY NOT

BE UNTIL

SEPTEMBER.

BUT YOU CAN

TAKE THE VIDEO

ANY TIME.

TAKE AS MANY AS YOU LIKE AND JUBMIT THE BEAT ONE.

www.boroniaaquarium.com.au

- ★ Goldfish ★ Tropicals ★ Cichlids ★ Natives
- * Plants * Aquariums * Furniture * Live Foods
- Reptile Accessories * Eheim * Fluval * Tetra
- Sacem Sacem Donds Lighting Books * Test Kits * Advice

9762 2044

Fax: 9762 2144

E-mail: retail@boroniaaguarium.com.au

262 Dorset Road, Boronia, Victoria 3155 (Opposite Police Station)

OPEN 7 DAYS

ALL MAIOR CARDS ACCEPTED

Need to fill a gap in your knowledge?

Read the latest on your favorite fish written by Ad Konings and other cichlid experts in

from your local aquarium.

For in-depth information ask your local aquarium shop for

CICHLID PRESS Publications 5429 1516



Proud Sponsor of the March 2008 VCS General Meeting

> RAFFLE PRIZES: \$60 Voucher and \$30 Voucher

Table Show Calendar 2008

	K Archibald Show	K Patford Show
- January -	n/a	n/a
February 	Any American	Any African
March	Any American	Any African
April	Any American	Any African
May	Any American	Any African
June	Dwarf Americans	Dwarf Africans
July	Any American	Any African
August	Pairs (American)	Pairs (African)
September	Any American	Any African
October	Any American	Any African
November	Any American	Any African
December	Any American	Any African

NOTE: Asian and Madagascan Cichlids may be entered any time, but must meet the special requirements in June (dwarfs) and August (pairs).

2008 VCS Calendar

	Meeting	Committee	Home Show	Auction	Art & Photo	Dinner
January	No meeting	TBA				
February	6	15				
March	5	14				
April	21 (Sat)	11		21		
May	7	16	25 (Sun)			
June	4	13				
July	2	11				
August	6	15				?
September	3	12 v H	S Deadline (12t	h)	3	
October	4 (Sat)	10	*	4		
November	5*	14				
December	3	Jan 09 (TBA)		<< <i>I</i>	AGN	1 >>>
* Video Home Show results announced.						

Elaine Turner Memorial Ort & Photographic Competition

(3 SEPTEMBER)



FISHES ASSOCIATION

Meets bi-monthly at the Field Naturalist Club 1 Gardenia Street, Blackburn.

> Call John Cousins: 9844 1245 (AH) for information.

O.S.I.

It's not every fish that is lucky enough to eat OSI foods ... only those with caring owners.

0.S.I.

Cranbourne Aquarium

For the right advice and all your aquarium needs

14 Cooper Crt, Cranbourne 3977

Tel: 5995 5066

Fax: 5995 5044

cranbourneaquarium@iprimus.com.au



Freshwater Fish and Cichlid **Specialist**

3 OLSEN STREET. FRANKSTON


Phone: 9783 2204

Over 80 tanks dedicated to cichlids. Our pledge is to provide the best service and competitive prices on all fish and accessories.

alpays@aapt.net.au

www.evalifeaguarium.cjb.net

Trading hours: 10:30 AM-5:30 PM, 7 days a week.



A thick mat of Java Moss growing from a waterlily pot in the photographer's pond. Note emerging plants at the top which are firmly attached to the vertical surface.

Java Moss is a very popular aquarium plant since it will adapt to most conditions and require a minimal amount of maintenance. Its scientific name is Vesicularia dubayana and it comes from the waters of Java. Malaysia and India, Java Moss is a so-called sleeper moss and can be found in

forms very small green leaves that rarely grow bigger than 4 millimetres. The leaves grow in pairs on each side of the stem.

Many fish species from all over the world like to spawn among Java Moss plants in the aquarium even when Java Moss can not be found in their the family Hypnaceae. It native habitat. Java Moss

will also provide fry with an ideal hiding place where they can avoid being eaten by adult fish. Since infusoria appreciate Java Moss as a home. really small fry will have access to tiny food that they can feed on until they are large enough to eat bigger food types.

Java Moss does not have to be planted in the

substrate; vou can simply tie it to a piece of aguarium decoration or leave it floating around in the aquarium. A freefloating piece of Java Moss can however be sucked into the filter, so most aquarists prefer to attach the Java Moss to something or plant it in the substrate. Java Moss can actually do well even above surface as long as the air is moist. It is therefore a great plant for open aquariums and paludariums.

When you attach the Java Moss to rock, wood or any other type of aguarium decoration vou can for instance use fishing wire. Be careful not to use materials that can pollute the water, eg: copper wire. The Java Moss will start growing small roots (so-called rhizoids) and try to attach itself to the surface. After a while. the fishing wire is no longer needed since the plant will be secured by the rhizoids.

Java Moss is a very fast

growing plant, and when

vou have purchased one plant you can easily use it to create new plants for other parts of the aquarium. Java Moss can be propagated by simply splitting the plant and moving one of the parts to another place. The Java Moss will often propagate itself in the aquarium since small pieces will fall of the main plant and drift around in the water until they find a new place where they can attach themselves. The Java Moss will also form red-brown sporocarps.

Java Moss will endure a wide range of different water conditions and temperatures. It is native to warm waters and the preferred temperature range is therefore 18°-30°C. It will also appreciate a pH between 5.8 and 8.0 but can sometimes adapt to more acidic conditions. Unlike many other tropical plants, Java Moss does not require strong light and it will actually do best in low or medium strong light. Algae can be a problem for the Java Moss since excessive algae growth on the leaves can harm and even kill the plant.

Article source - www. articles-hub.com.

About the Author:

Allen Jesson writes for several sites including two sites that specialise in saltwater and freshwater aguariums (www.saltwaterfreshwateraquarium. com) and the aquarium site (www.theaguariumsite.com) and Seapets.



Mitcham Scout Hall. Brunswick Road, Mitcham



in members' homes. Contact:

Emma Jenkin 9442 3408.

Those Were The Days

By Daryl Hutchins

In the Mini Auction at the February meeting I was the lucky bidder on a February 1944 copy of `The Aguarium'. It makes fascinating reading 64 vears on.

I was so impressed of some the advertisements, I just had to share them here.

Check out this guy on the right ... he will fix your heater for a dollar and pay the return freight!

When I read the lower one, I even attempted to see if the Innes Publishing stands where Twelfth



it does, it has not left a forwarding address ... and the Philadelphia Convention Centre now

Company still exists. If Street used to cross Cherry.

> Aaaah yes ... those certainly were the days my friends!

COLOR PICTURES of FISHES

In RESPONSE to years of persistent requests we have decided to sell sets of prints of the color subjects appearing on the covers of THE AQUARIUM.

They have half-inch white margins, suitable for framing, or will make swell "pin-ups" for the fish room, or "Aquairy" as some call it.

There are 45 different subjects, divided into 3 sets of 15 each. For convenience we name the sets A. B and C.

The price . . . \$1.00 for each set of 15 prints

INNES PUBLISHING COMPANY, PHILADELPHIA 7, PA.

Solution to Last Month's Crossword

Across

- 1. ACID
- 4. AULONOCARA NYASSAE
- 9. DORSAL
- 10. EGYPTIAN **MOUTHBROODER**
- 12. SCALES
- 13. GUAPOTE
- 16. FULU
- 19. PCS
- 20. TOP
- 21. DOLPHIN
- 22. ICH
- 23. HEATER
- 27. FLAKE
- 32. ANAL
- 33. LAETACARA **CURVICEPS**
- 35. FIN
- 36. HYBRID
- **38. TAIL**
- 39. MIDAS
- 40. SHELL
- 41. SCAT **47. FINS**
- 48. OIL
- 49. NSWCS
- 50. CYCLOPS
- 53. TEXAS **54. KRIB**
- 55. SAND
- 58. DISCUS
- 59. ANGELFISH
- 63. HORNET 65. MBUNA
- 66. MALAWI
- 67. FILTER 69. CONVICT
- 73. HEMICHROMIS
- 74. TILAPIA
- 80. JAGUAR
- 81. NANDOPSIS FACETUS
- 85. BAY SNOOK
- 88. PUMP
- 89. FLY
- 92. AMAZON 93. CATFISH
- 94. ELECTRIC BLUE

- 95. CENTRAL
- 96. CYRTOCARA MOORII

Down

- 2. DIATOM
- 3. MULM
- 5. CAUDAL
- 6. SNAIL
- 7. BLACKBELT
- 8. CHROMIDE
- 11. GILLS
- 14. BUNTBARSCHE
- 15. SPIRULINA
- **17. UARU**
- 18. METRIACLIMA ESTHERAE
- 24. MELANOCHROMIS DIALEPTOS
- **25. ALGA**
- 26. PELVICACHROMIS PULCHER
- 28. RED
- 29. NAUPLII
- 30. TUBIFEX
- 31. TELEOGRAMMA BRICHARDI
- 34. ALGAE
- 37. CICHLID
- **42. POND**
- 43. CONGO
- 44. DWARF

- 45. OSCAR
- 46. VCS
- **47. FLAG**
- 51. CHAMELEON
- **52. PIKE**
- 56. TERROR
- 57. CICHLIDAE
- 60. GH
- 61. PERCH
- 62. BLACKWORMS
- 64. DAPHNIA
- 68. QCG
- 70. NET
- 71. RIO
- 72. PH
- 75. ACA
- 76. PTEROPHYLLUM
- 77. BUMBLEBEE
- 78. TRIANGLE
- 79. BARBELS
- 82. UTAKA
- 83. AUFWUCHS
- 84. KEYHOLE
- 86. GRAVEL
- 87. VENTRAL
- 90. TANK
- **91. NILE**



Ph: 9873 0022 Fax: 9873 7725 info@fishrus.com.au

8 Boronia Road Vermont 3133 www.fishrus.com.au

Question: My Convict Cichlid's Name Is? A New Monograph May Change Everything — Part I By Wayne S. Leibel Department of Biology, Lafayette College, Easton, PA 18042 • leibelw@mail.lafayette.edu Photographs by Rusty Wessel

Answer: The short answer to the title's question – *Amatitlania nigrofasciatus*. Maybe. Say what? (And if you are keeping Jack Dempseys, try – *Rocio octofasciata!* Huh? Say why?)

In a nutshell, a newly published monograph by Juan Schmitter-Soto (2007) suggests, among other things, the creation of new genera for each of these fish. If you do not want to read the complete, long (-winded) explanation, please skip immediately to the overview of these suggested nomenclatural/taxonomic changes at the end. But if you do, here is the long answer – at least the first part of it.

A Short History of the Genus *Cichlasoma* and its Current Status

Once upon a time in our great hobby (and science), they were ALL known as Cichlasoma ... including everyone's favourite, the Convict Cichlid (now ex-Cichlasoma nigrofasciatum). But in 1983, 25 five years ago, ichthyologist Sven Kullander restricted usage of the genus name Cichlasoma to a suite of 12 cichlids, the "Port" cichlids. Some of them – includingTHEPortCichlid (portalegrensis), had been formerly placed in the genus *Acara* Heckel, 1840 by the original spe-

cies describer Hensel (1870), and later moved into the genus Aequidens Eigenmann and Bray 1894 when Acara was sunk. The type species for the genus Cichlasoma designated by its describer, Swainson, in 1839, had been Labrus bimaculatus, the :Black Acara", described initially by Linnaeus in 1758. The diagnostic differences between this fish, and Acara (Aequidens) portalegrensis Hensel. 1870, the "Port Cichlid", were minor, in particular four versus three spiny rays in the anal fin. Kullander (1983) correctly lumped these two and 10 other "Port" Cichlids, both already



Thorichthys, like Archocentrus, was one of Miller's eight sections of "Cichlasoma".

known and several newly described, together. Since the description of Cichlasoma (Labrus) bimaculatum (Linnaeus. 1758) had historical precedence over Aequidens (Acara) portalegrensis (Hensel, 1870), the Port Cichlids all became Cichlasoma species. In so doing, Kullander redefined the genus Cichlasoma and restricted its usage only to the "Port" Cichlids. The fallout from this systematic and taxonomic rearrangement was that the rest of the very many species previously classified in the genus Cichlasoma Swainson, 1839 became nomenclatural orphans pending review of their systematic relationships. However, this was slow to come (and still coming) and created some havoc in how we referred to these fish.

Initially, several noted cichlid ichthyologists, including Kullander himself and Melanie Stiassny at the American Museum of Natural History, advocated usage of the genus name "Cichlasoma" in quotes to designate their current unresolved and pending status. Others suggested usage of what subsequently became "oldest available" genus names like *Heros* Heckel. 1840 first, and then Herichthys Baird & Girard, 1854 and, for a while, many aguarists and

ichthyologists alike did so (see Loiselle, 1985, `The Cichlid Aquarium', first edition, where he uses Heros). That is, until Kullander (1986) subsequently restricted the genus Heros to the South American "severums" and began describing and resurrecting or creating other genera for the South American ex-Cichlasoma (eg: Caquetaia, Hoplarchus, Hypselecara, Mesonauta, more recently Australoheros, etc). `TFH Magazine' issues and cichlid books of this period (eg: H. Axelrod, `Lexicon of Cichlids') instead used Herichthys, the next "available" genus name. Still oth-

victoriancichiidsociety.yuku.com



The Jack Dempsey, whose taxonomic history has been one of continued reclassification at the genus level, finally gets its own genus Rocio (octofasciata) in Schmitter-Soto's revision.

ers advocated suggestions made previously by, among others, ichthyologists C. Tate Regan (1905) and later Robert Rush Miller (1966). that acknowledged the inadequacy and artificiality of the original genus Cichlasoma. They had advocated. pre-Kullander (1983), breaking Cichlasoma up into natural subgenera or "sections": respectively (eg: Miller's 8 Sections: Amphilophus, Archocentrus, Herichthys, Nandopsis, Paraneetroplus, Theraps, Thorichthys, and C. incertae sedis ["of uncertain position"]). (The second edition of Loiselle's book (1994) rightly abandoned *Heros*,

after Kullander (1986),

for these more correct thus, subgenera.) The original genus Cichlasoma Swainson 1839 had been based on a relatively small number of superficial and evolutionarily uninformative morphological characters (eg: more than three spiny anal fin rays for one, conical or cylindrical teeth for another) and as a result was a "catch all" for a diverse and relatively heterogeneous group of cichlids.

Most recently, Kullander (2003) incorporated many of these suggested "natural groups" into his checklist of cichlids. He recognises as distinct genera in the tribe Heroini (after Heros): Amphilophus, Archocentrus, Herich-

Herotilavia. Hypsophrys, Nandopsis. Neetroplus. Parachromis. Paraneetroplus, Petenia, Theraps, Thorichthys, Tomocichla, Vieja, and 'Cichlasoma' sp incertae sedis. Of these, the Firemouths, Thorichthys species, and to a lesser extent the Convict Cichlids, Archocentrus species, were among the better-defined "natural" groups. Our Convict Cichlid (nigrofasciatum) was quickly moved from Cichlasoma to Archocentrus. Our poor Jack Dempsey (octofasciatum or biocellatum depending on who you read), on the other hand, was of uncertain affinity and moved from group to group depending



This Convict Cichlid (female) has been placed in its own genus, Amatitlania, by Schmitter-Soto (2007).

on interpretation (eg: Nandopsis, Parapetenia, Archocentrus, and, of course, "Cichlasoma" incertae sedis).

So What Does This All Mean?

It is all us humans attempt to confer order on our world, to name and compartmentalise things, in this case, living things, more specifically, cichlid fish. So how is this done? Imagine vou are a Martian visitor who lands on the shores of Lake Nicaragua and wonders what might be living in that vast lake-sea. You take out vour seine and cast net. or the Martian equivalent of them, and, with another green, cat-eyed partner, start scooping

out all the living things you can catch and piling them on shore. What do you have? Well, among the many diverse organisms wriggling in the pile, you notice many of them have "blade-like" appendages and are scaly, so you pull all of those out and put them in their own pile because of these two shared features. You notice that among these finned and scaled organisms, they sort into ones with elongate bodies and ones with round bodies, so you put them into two distinct piles. The pile with the elongate organisms has individuals that are red or blue or vellow. and so you make three more sub-piles. You do the same with the roundbodied ones, so now we have six piles.

What we have done is to sort this group of unknown organisms (fish) into groups based on visible characters that we have decided constitute important differences. Our choices of diagnostic characters defining the piles may or may not be good ones, and the finned, scaled organisms may not really be "related" in a way that reflects our subjective choice, but, nevertheless, we have conferred some order to this group we call "fish". We might even label the piles, giving the organisms within each pile a "name" (eg: elongate, finny, scaly things that are blue; round, finny, scaly things



This Cryptoheros nanoluteus from Panama is placed in the subgenus Bussingius by Schmitter-Soto (2007).

that are red, etc.) What we Martians have just done is to *classify* these organisms and to name them. In other words. we have practiced what biologists call *systematics* (ordering) and taxonomy (naming), both of which constitute classification. Among other things, this activity allows us to communicate with each other about particular organisms, assuming we can agree upon a unique name, and, if we have done our job correctly, our classification scheme (piles and names) reflect actual biological (perhaps evolutionary) relatedness, and suggest how this group of organisms might have come to be so diverse and specialised over time from a single or few ancestors.

In the early days of ichthyological taxonomy and systematics, "species" could be described as distinct and accepted as such on the basis of one or few diagnostic characters, usually some aspect of their morphology, that made them different from all other species that had been previously "described". These defining characters could be minimal and even not particularly accurate or helpful.

For example, Louis Agassiz described four new genera of cichlids from Lake Nicaragua orally at the 6 October, 1858 meeting of the Boston Society of Natural History and the minutes of that meeting were published in a two-page summary that appeared in the Proceedings of the Society (1859). The Society's secretary wrote:

"Of the four genera from Nicaragua, one, were it not for the interrupted lateral line, would resemble very closely Dentex; Prof Agassiz proposed to call it Parachromis gulosus. A second, resembling Chrysophrys, he called Hypsophrys unimaculatus. A third resembling Boops, he named Bajodon fas-




Cryptoheros septemfasciatus is found along with Convict Cichlids in the Atlantic slope of Costa Rica.

ciatus. The last he called Amphilophus froebelii, which is peculiar in not having the ordinary fleshy lips, but a large triangular lobe projecting above the upper and below the lower jaw like the nasal appendages of some bats. Though the form of these Chromids varies from the elongated shape of the Pickerel to the roundness of the Bream, there is one character common to all - the second dorsal fin and the anal fin are pointed backward, extending over the caudal. Though coming from the same lake, and belonging to the

same family, the distribution of the colours varies considerably; yet it is derived from one pattern. Prof. A. showed how from the simple vertical bands, and its fading above and below; and how in the H. *uni*-

maculatus a single spot was developed to the exclusion of the rest."

According to Sven Kullander and Karsten Hartel (1997), who reviewed these descriptions and Agassiz's "type" specimens (they could



Keysborough A Q U A R I U M

214 Cheltenham Rd, Keysborough 3173 Phone: 9798 3668

Online sales available: www.keysboroughaquarium.com.au Open 9:30-6:30 Tue-Fri, 9:30-5:30 Sat-Sun.

Specialists in Marines, Discus, African and American Cichlids, Exotic Goldfish, Custom-made Aquarium Units, Corporate Hire and Service.

find only the one for *P*. qulosus), three of these (except Baiodon) are senior synonyms of valid species (P. qulosus = Pmanaguensis, H. unimaculatus = H. nicaraguensis, A. froebelii = A. labiatus) and the descriptions are adequate. (However, given the obscurity of the Agassiz publication and the fact that subsequent ichthyologists seemed to have ignored these descriptions. Kullander and Hartel recommended suppressing the Agassiz names in favor of their more familiar and used junior synonyms.)

But simply naming

a fish and providing a usable and distinctive diagnosis for it is not enough these days the characters chosen for species diagnosis should be meaningful in an evolutionary sense. Classification should convey, if possible, a reasonable hypothetical evolutionary history (phylogeny). Modern systematists attempt to deduce relatedness based on what they believe are shared, derived evolutionary advanced characters (called sunapomorphies), while avoiding the pitfalls of evolutionary convergence that can mislead (called hoinoplasies). That is, rejecting those shared characters that are more likely the result of similar morphological solutions to similar environmental problems (eg: a particular tooth shape that has evolved several times independently in unrelated fish that all scrape algae from rocks - the design is optimal for this niche and is selection driven) and focusing on those which clearly indicate relatedness (ie: descent with modification from a common ancestor). This is much harder than it sounds! But this modem cladistic approach has become widely accepted amongst biologists as the way to diagnose and describe species, and to test the hypothetical (evolutionary) relationships among them.

Kullander (2003) and even others who have come before him (eg: Regan 1905, Miller 1966, etc) revisited Swainson's (1839) original description of the pile he called "Cichlasoma" and found that the species which had been sorted into it (about 100+) had been placed there based on a number of fairly superfi-

cial characters (eg: more than three anal fin spines, conical or cylindrical jaw teeth, less than 17 soft dorsal and anal fin rays, short ascending premaxillary processes, short and relatively few (6-15) gillrakers on the first gill arch (Kullander 1983)). In particular, anal fin spine number, the most important character used to define Cichlasoma pre-Kullander (versus three in Aeguidens, Apistogramma, etc), is variable between individuals (there is a normal range), particularly in a geographic sense. So, while providing a distinct basis for sorting New World cichlids, it is a bad choice of character whose evolutionary significance is essentially naught. Likewise tooth shape, since this is driven more by trophic (feeding) niche and subject to evolutionary convergence (otherwise unrelated cichlids which scrape algae have remarkably similar teeth as a result of convergence, not common ancestry).

So, carving up of the Cichlasoma orphans (all the non-"Ports" from the original genus Cichlasoma pre-Kullander) into distinct "piles"

or groups or genera on the basis of other, more important and diagnostic characters has strong support. Our ex-Cichlasoma Convict Cichlid was placed with other similar mid-sized "Convictlike" species into the genus Archocentrus. and more recently the newly-described genus Cryptoheros by Allgayer (2001) (see Part II for a more complete discussion). Our ex-Cichlasoma Jack Dempsey,



in contrast, has been repeatedly placed into, and moved from, several genera including Nandopsis, Parapetenia, Archocentrus, and even "Cichlasoma" incertae sedis, in recognition of the difficulty of assigning it unambiguously to any one "pile".

Juan Schmitter-Soto

(2007), in his newly released monograph, sees the "piles" a bit differently, based on a cladistic reinterpretation of the classical diagnostic criteria, along with some new characters (eg: gut coiling, life coloration). Among other conclusions, he restricts the genus Archocentrus to the species centrarchus (the type) and spinosissimus, and moves multispinosa here. thus sinking the monotypic genus Herotilapia. He redefines the genus Cryptoheros Allgaver 2001, establishing three subgenera (Cruptoheros, Bussingius, and Panamius), and moves the species panamensis (formerly in the genus Neetroplus, then Archocentrus) into it. The hobby convict cichlid is moved to its own new genus Amatitlania, and three new "Convict"

species are described and added to it. The genus Rocio is created for the hobby Jack Dempsey, and two new species are described and added to it in addition to octofasciata. Neetroplus nemato*pus* is moved to the genus Hypsophrys, which contains the species nicaraquensis (whose name is retained instead of the earlier unimaculatus), and the genus *Neetroplus* is abandoned. Some prettv drastic revisions!

So, is he right?

Should we now call the Convict Cichlid Amatitlania nigrofasciata and the Jack Dempsey octofasciata? Rocio Does formal publication of these changes mean acceptance and usage of these new names? We will attempt an answer to that in Part II of this article. Meanwhile, a more conservative approach is recommended for the time being. Your pick – *Archocentrus* nigrofasciatus (according to Kullander (2003)) or Cryptoheros nigro-(according fasciata to Allgayer (2001) but rejected by Kullander). And maybe Amatitlania nigrofasciata.

Please stay tuned! →



is abandoned.

Overview:

In his new revision. Schmitter-Soto (2007) restricts Archocentrus to the species centrarchus (type) and spinosissimus and moves multispinosa here, thus sinking the monotypic Herotilapia. genus He redefines the genus Cryptoheros Allgayer 2001, establishing three subgenera (Cryptoheros, Bussingius, Panamius) and moving the species panamensis (formerly in the genus Neetroplus, then Archo*centrus*) into it. The Hobby Convict cichlid is moved to its own new genus herein described, Amatitlania, and three new species are described and added. The genus Rocio is created for the hobby Jack Dempsey (octofasciata), and two new species are described and added to it. Neetroplus nematopus is moved to the genus Hypsophrys, which contains the species nicaraquensis (whose name is retained instead of the earlier unimaculatus), and the genus Neetroplus

Detailed Account

Genus: Archocentrus Gill (in Gill & Bransford 1877)

Type: Heros (Archocentrus) centrarchus Gill, 1877

Species (3):

•centrarchus (Gill, 1877)

Distribution: Pacific slope in tributaries of the Golfo de Fonseca, Honduras, and Nicaragua; Atlantic slope from Rio Matina of Costa Rica to Rio San Juan and associated drainages of Nicaragua, including the Great Lakes.

• multispinosus (Günther, 1867)

Distribution: Atlantic slope from Costa Rica (Rio Marina) through Great Lakes of Nicaragua to Honduras (Rio Patuca); Pacific slope from Costa Rica (Rio Tempisque) to Nicaragua (Rio Guasaule).

Note: The species multispinosus was originally placed in its own genus, Herotilapia, by Pellegrin in 1904 because of its novel, tricuspid teeth. This novelty is judged here

as insufficient to warrant retention of this monotypic genus.

• spinosissimus (Vaillant & Pellegrin, 1902)

Distribution: Rios Polochic, Dulce, and other rivers in Lago Izabal drainage, Caribbean versant of Guatemala.

Genus: *Cryptoheros*Allgayer 2001 (with three subgenera)

Type: *Heros spilurus* **Günther, 1862** by designation

Diagnosis: One strict synapomorphy defines the genus: one to five short, acute interdigitations in the sutural connection between halves of the lower pharvngeal jaw. Seven of nine species have a twisted median loop in adult gut (except myrnae and sajica). Schmitter-Soto creates three new subgenera, and inserts Archocentrus (formerly *Neetroplus*) panamensis into one of them.

Subgenus: *Panamius* Schmitter-Soto 2007 Species (1):

Type: Neetroplus panamensis Meek & Hildebrand, 1913

Distribution: Atlantic drainages of Panama,

Lake Gatun, rivers Mandinga, Chagres, lpeti, and others.

Note: The resemblance of *Cr panamensis* to *Neetroplus is* judged to be a convergence (homoplasy). *Cr panamensis has* a low anal fin spine count which is atypical.

Etymology: Named for its country of origin, Panama.

Subgenus: Cryptoheros
Allgayer 2001

Note: No strict synapornorphies discovered linking all.

Species (3):

•spilurus (Günther, 1862)

Distribution: Endemic to rivers flowing into Lake Izabal. Not present in Mexico!

• chetumalensis Schmitter-Soto, 2007 (new species)

Distribution: Belize
(Belize River) and
Guatemalan Peten
north to Quintana Roo,
Mexico. Etymology:
Type locality is circa
10 km upstream from
the river mouth (Arroyo
Aguadulce) near the
city of Chetumal,
Quintana Roo Mexico.

•cutteri (Fowler, 1932)

Note: Here resurrected from synonymy with *spilurus* (Miller 1966).

Distribution: Atlantic Honduras north to Guatemala.

Diagnosis: Bars on sides of body with alternating intensity, second much lighter than first and third.

Subgenus: *Bussingius* Schmitter-Soto 2007

Type: Cichlasoma septemfasciatum Regan, 1908

Etymology: Named after Costa Rican ichthyologist William Bussing.

Species (5):

• altoflavus Allgayer, 2001.

Distribution: Rio Canaveral, Panama, westward to Rio Cricamola at Konlllntu, Panama.

•myrnae (Loiselle, 1997)

Distribution: Atlantic Central America from Rio Guarumo Panama to Rio Estrella, Costa Rica.

Note: *Cr myrnae* replaced by *Cr septem-fasciatus* north of Rio Estrella, Costa Rica.

•nanoluteus (Allgayer, 1994)

Distribution: Rios Guarumo and Pejebobo, Atlantic Panama.

• sajica (Bussing, 1974)

Distribution: Rio Parrita to Rio Coloradito, Pacific slope (versant) of Costa Rica.

Note: "maybe basal in *Bussingius*" (most primitive). Only species in this subgenus found on the



Present your current VCS Membership Card and receive a 10% discount.

Pacific slope. All the rest are Atlantic slope species.

•septemfasciatus (Regan, 1908)

Distribution: Atlantic Costa Rica, Rio Banano to Rio San Juan at the Nicaraguan border.

New Genus: Amatitlania Schmitter-Soto 2007

Type: *Heros* nigrofasciatus Günther, 1867

Distribution: From Panama Atlantic to Guatemala Atlantic and Pacific.

Diagnosis: Three strict synapomorphies (all colourational) – first bar on side of body, Y-shaped, well-marked, caudal arm discontinuous; bars from sides of body extending fully to the edge of dorsal and anal fins; medial intensifications on second and third bars, sometimes also on the first.

Etymology: Genus name derived from type locality of the type species, Lake Amatitlan, Guatemala, one of a series caught by Salvin. "Amatitlan" means a place abundant in amate (in Nahuatla, amate being a kind of rustic paper made

from the bark of *Ficus* trees.)

Species (4):

•nigrofasciata (Günther, 1867)

Distribution: Pacific slope from Rio Sucio, El Salvador to Rio Suchiate, Guatemala, and the Atlantic slope from Rio Patuca, Honduras to Rio Jutiapa, Guatemala.

Note: It does NOT get down to Panama, Costa Rica, or Nicaragua on either slope. Those found here are two of the three new species of *Amatitlania* newly described in this monograph.

•coatepeque n. sp.

Distribution: Known only from its type locality, the north shore of island in Lake Coatepeque, El Salvador.

Etymology: *Coatepeque* is the name of the lake where it occurs.

Diagnosis: Am. coatepeque has much more intense bars on side of body than other Amatitlania species.

•kanna n. sp.

Note: Found in Atlantic Panama (Rios Canaveral, Cricamola, Sixaola, and others). Etymology: "kanna" meaning "a reed", Rio Canaveral (- reed bed), the first locality where the species was detected. First recognised as distinct by Allgayer 2001 who called them Cryptoheros cf nigrofasciatus.

Diagnosis: Deepest bodied *Amatitlania* species.

• siquia n. sp.

Distribution: Both coasts of Costa Rica to Nicaragua, including the Great Lakes; also north to Atlantic Honduras. Etymology: "Siquia" is the name of the river chosen as type locality (means "avocado").

Diagnosis: Caudal blotch about 2/3 on peduncle and 1/3 on fin, versus completely on fin. Deep-bodied, but less so than *canna*.

New Genus: *Rocio* Schmitter-Soto 2007

Note: The taxonomic status of the "Jack Dempsey" has been one of relative confusion, including suggestions of a close relationship with the Convict Cichlids broadly defined (Regan 1908).

Type: Heros octofasciatus Regan, 1903

Diagnosis: Body oval in young, almost *Archocentrus-like*, more elongate in adults, almost *Parachromis-like*.

Etymology: Rocio is Schmitter-Soto's wife's name, in Spanish meaning "morning dew", an image evoked by "the resplendent spots on cheek and sides of some species."

Species (3):

• octofasciata (Regan, 1903)

Distribution: Rio
Ulua, Honduras to
tributaries of Rio
Actopan, Veracruz,
Mexico. The description
of Cichlosoma (sic)
biocellatum, Regan,
1909 was based on an
aquarium specimen
and is a synonym, type
locality "Rio Negro at
Manaos (sic: Manaus),
Brazil" in error.

•ocotal n. sp.

Distribution: Endemic to Laguna Ocotal, an isolated highland water body in the Lacantun-Usumacinta drainage, Chiapas, Mexico.

Etymology: From the Spanish "ocotal" meaning "an ocote forest", ocote being a

species of *Pinus*, the name of the lake where the species lives.

Diagnosis: Distinguished from other *Rocio* species by abdomen reddish in life (versus whitish-greyish), spots on scales of body absent (versus present).

• gemmata Contreras-Balderas & Schmitter-Soto, n. sp.

Distribution: Endemic to cenotes and small inland lakes in northern Quintana Roo, eastern Yucatan Peninsula, Mexico.

Etymology: "gemmata"
Latin for "bejeweled"
in reference to large,
bright green and blue
cheek and opercle spots
in life.

Diagnosis: Spots on sides, larger than scales and not clearly aligned (versus smaller than scales and rather well aligned): stripe from snout to eve interrupted (versus continuous): caudal ocellus blue in life (versus white). Large, iridescent, metallic green-blue speckles on cheek in life, six unordered rows of spots on sides, larger than scales, breast bronze blackish with bluegreen tinge in life.

Dots on fins large, dark blue. Smallest species of the genus, largest examined was 70 mm SL.

Note: Joint authorship with S. Contreras-Balderas who independently collected and recognised it as distinct.

Genus: *Hypsophrys*Agassiz 1859

Type: H. unimaculatus Agassiz, 1859 = Heros nicaraguensis Günther, 1864

Note: Synonymisation of genus *Neetroplus* Günther 1867 with *Hypsophrys* supported by additional morphological study by Chakrabarty and Sparks (2007) and molecular phylogenies of Martin & Bermingham (1998), Hulsey et al. (2004), and Concheiro Peres et al. (2007).

Species (2):

• nicaraguensis (Günther, 1859)

Distribution: Rios Sapoa, Pisote, and Chirripo-Matina, Costa Rica, north to Lakes Managua and Nicaragua and Rio Coco, Nicaragua.

Diagnosis: strongly convex head and conspicuous rounded lateral blotch.

Note: For status of genus Copora Fernandez-Yepes, 1969, see Kullander and Hartel (1997) and Chakrabarty and Sparks (2007). Following Kullander and Hartel (1997) but contra Chakrabarty and Sparks (2007). Schmitter-Soto recommends usage of the junior synonym nicaraquensis over the senior synonym unimaculatus Agassiz, 1859, since no types exist for unimaculatus, and this name has been unused after 1899 (ICZN). He is petitioning International Conference on Zoological Nomenclature (IZCN) to conserve the younger species name, nicaraquensis.

•nematopus (Günther. 1867)

Distribution: Rio Santa Clara, Costa Rica, north to Lakes Nicaragua and Jiloa, Nicaragua.

Diagnosis: Incisor-like teeth, abrupt steep head profile, midlateral bar.

References:

Agassizi, L 1859, "Remarks On New Fishes from Lake Nicaragua." *Proc.* Boston. Soc. Nat. Hist. v. 6 (1856-1859): 407-408.

Allgayer, R 2001. "Description d'un genre nouveau, Cruptoheros, d'Amerique

Centrale et d'une Espece Nouvelle du Panama. (Pisces: Cichlidae)" L'An Cichlide (Association Français Cichlidae), v. 1: 13-20,

Chakrabarty, P and JS Sparks. 2006. "Relationships of the New World Cichlid Genus Hupsophurus Agassix 1859 (Teleostei: Cichlidae) With Diagnoses for the Genus and its Species." Zootaxa. 1523: 59-64.

Concheiro Perez, G. O Rican. G Orti, E Bermingham, I Doadrio, and R Zardova. 2007. "Phylogeny and Biogeography of 91 Species of Heroine Cichlids (Teleostei: Cichlidae) Based on Sequences of the Cytochrome b Gene." Mol. Phylogen. Evol. 43: 91-110.

Hulsey, CD, EJ Garcia de Leon, Y Sanchez Johnson, DA Hendrickson, and TJ Near. 2004. "Temporal Diversification of the Mesoamerican Cichlid Fishes Across a Major Biogeographic Boundary." Mol. Phylogen. Evol. 31: 754-764.

Kullander, SO, 1983, "A Revision of the South American Cichlid Genus Cichlasoma." Swedish Mus. Nat. Hist. Stockholm, 296 pp.

Kullander, SO. 1986. "Cichlid Fishes of the Amazon River Drainage of Peru." Swedish Mus. Nat. Hist. Stockholm. 431 pp.

Kullander, SO. 2003. "Family Cichlidae (Cichlids)." In: Reis, R.E., Kullander, S.O. & Ferraris, C.J., Jr (eds.). Check List of the Freshwater Fishes of South and Central America. Edipucurs, Porto Alegre. pp. 605-654.

Kullander, SO and K Hartel. 1997. "The Systematic Status of Cichlid Genera Described by Louis Agassiz in 1859: Amphilophus. Baiodon, Hypsophrys and Parachromis (Teleostei:

Cichlidae)." Ichthuol. Explor Freshwaters. 7 (3): 193-202.

Martin. AP and E Bermingham, 1998.

"Systematics and Evolution of Lower Central American Cichlids Inferred from Analysis of Cytochrome b Gene Sequences." Mol. Phulogen, Evol. 9 (2):192-203.

Miller, RR. 1966. "Geographical Distribution of Central American Freshwater Fishes." Copeia. 773-802.

Regan, CT. 1905. "A Revision of the Fishes of the American Cichlid Genus Cichlasoma and Allied Genera." Ann. Mag. Nat. Hist. (Ser. 7) 16: 60-77, 225-243, 316-340, 433-445.

Schmitter-Soto, JJ. 2007.

"A Systematic Revision of the Genus Archocentrus (Perciformes: Cichlidae). with the Description of Two New Genera and Six New Species." Zootaxa. 1603: 1-76.

Reprinted from Buntbarsche Bulletin'. (#243) official publication of the American Cichlid Association, Inc (ACA). To join the ACA contact Marty Ruthkosky, ACA Membership, 43081 Bond Court, Sterling Heights M148313 USA, or visit the ACA website www.cichlid.org.

Previously ... at a YCS Meeting

The February 2008 meeting opened at 8:20 pm with the newly re-elected President in the chair. He welcomed everyone to the first meeting of the year.

The members present had all received their copy of 'The Cichlid Monthly', therefore David Green moved and Dave Thorn seconded the motion that the Minutes of the December General Meeting be taken as read. This was accepted.

The President then presented new member Chris Johnson with his badge and Handbook as he welcomed him to the society. The membership assembled indicated their approval by acclamation.

The Treasurer then presented the 2007 Annual Report.

We have a balance of \$4160.02.

December-January transactions were as follows:

Payments:	yments: TCM Printing and Postage	
	Raffle Prizes	\$133.15
Receipts:	Library	\$7.00
	Membership Renewals	\$90.00
	Trading Table	\$385.00
	Mini Raffle	\$30.00
	Main Raffle	\$76.00

Received on a motion moved by Peter Robinson and seconded by Jeff Staude.

Correspondence: December and January statements: Bank Perth Cichlid Society Christmas card.

Accepted in a motion moved by Aussie Magnussen and seconded by Dave Thorn.

Dave Thorn asked that as the 2006 AGM minutes were unavailable at the 2007 AGM, they should be made available to members in March.

Tonight was the final date to register for the Ad Konings extravaganza and receive the \$20 VCS subsidy. Accordingly, the Treasurer found himself quite busy.

John McCormick then led a discussion on the African Lionhead Cichlid. Steatocranus casuarius and its close relatives. John thanked David Green for bringing in his pair and Davyl Hutchins for assembling the visual presentation. The members then moved a vote of thanks to John, David and Daryl by acclamation.

After a short break a brief mini auction was held. Thanks to donors John McCormick, Darvl Hutchins and Graham Rowe and the bidders for their support.

A brief summary was then given of the latest developments by Federal and State Government agencies in their attempts to update the Noxious Fish legislation.

Thanks to our February sponsors, Cranbourne Aquarium, John McCormick won the Otto PF 200 Filter and Peter Robinson won the Sun Sun HJ1102 Pond Filter. Jeff Staude happily accepted the box of Chocolates.

Jeff Staude, David Green, Peter Robinson, Vien Nguyen, Kristy Paterson and Tony Ferguson took home White Crane foods, courtesy of Absolute Aguarium Products.

The President thanked everyone for attending and invited them to join him as he adjourned the meeting for supper at 10:28 pm.



ome.vicnet.net.au/~cichlid

Cunningly Constructed Cichlid Crossword

Across

- 4. Small cichlid (5).
- 7. Nanostomus beckfordi (10).
- 11. Temperature controller (6).
- 12. Doryrhamphus dactyliophorus (8).
- 13. Mystery (5).
- 14. Whitespot (3).
- 15. Top fin (6).
- 20. Rooseveltiella nattereri (7).
- 21. Protein remover (7).
- 22. Cyathopharynx furcifer (10).
- 24. An Asian Cichlid (8).
- 25. Coarse substrate (6).
- 29. Small animals and plants that encrust hard substrates (8).
- 31. After, among, distal to, beyond, behind (prefix) (4).
- 32. African Rift Lake (6).
- 33. Triangle Cichlid (4).
- 34. Green (6).
- 37. Aequidens portalegrensis (4).
- 39. Home for small Tanganvikan (4).
- 40. The other bottom fin (4).
- 42. Tool for capturing fish (3).
- 46. Rhodeus sericeus amerus (10).
- 48. Astronotus ocellatus (5).
- 49. Low Ph (4).
- 50. Aerating device (4).
- 51. Half, partly (prefix) (4).
- 52. Myleus rubripinnis rubripinnis (4).
- 56. Betta splendens (7).
- 57. Dolphin Cichlid (9,6).
- 58. Hardness (2).
- 59. Water cleaner (6).
- 61. Unicellular marine or freshwater colonial alga
- 63. Fish type; or where birds sit (5).
- 64. Composed of spines (7).
- 66. A southern constellation (6).

- 67. Chiefly aquatic, eukaryotic, photosynthetic organisms (4).
- 68. Cichlasoma salvini (8).
- 69. Carbonate hardness (2).
- 71. Undesirable cross between two species (6).
- 74. Crenicichla lepidota (4).
- 77. Cichlid group north of the border (5).
- 80. Pseudosphromenus cupanus (9).
- 81. Xiphophorus maculatus (5).
- 83. High pH (8).
- 87. Parambassis ranga (9).
- 88. The eggs of fishes (5).
- 89. Tilapia buttikoferi (6).

Down

- 1. Ecsenius australianus (6).
- 2. Median ..(3).
- 3. Poecilia reticulata (5).
- 5. Parachromis dovii (4).
- 6. Aequidens itanyi Cichlid (7).
- 8. Outside, beyond (prefix) (5).
- 9. Current, flowing (prefix) (4).
- 10. Loricaria parva (8).
- 15. Cichlasoma biocellatum (7).
- 16. Fish with circular, suctorial mouth with horny teeth (7).
- 17. Home of Jurassic Cichlids (10).
- 18. Logarithm of the reciprocal of hydrogen ion concentration (2).
- 19. Guppies and Swortails are (11).
- 23. Long fish (3).
- 24. Tail fin (6).
- 26. Lake Victorian Haplo-chomines (4).
- 27. Fish food (5).
- 28. Brineshrimp's freeswimming first stage (7).
- 30. Steatocranus casuarius (8).

- 35. River (Spanish) (3).
- 36. Hypostomus plecostomus (5).
- 38. ... fisherman (3).
- 40. Antennarius coccineus (10).
- 41. Theraps maculicauda (9).
- 43. Brachydanio rerio (5).
- 44. Simple living aquatic organisms (5).
- 45. Parapetenia managuense (6).
- 47. Dorsal (3).
- 53. Toxotes jaculator (10).
- 54. Carassius auratus (8).
- 55. Pelvicachromis pulcher (9).
- 60. ... Devil (3).
- 62. Without oxygen (9).
- 65. Paracheirodon axelrodi (8).
- 66. Western cichlid group (3).
- 69. Small, shrimp-like crustaceans (5).
- 70. Rasbora heteromorpha (9).
- 72. Middle, intermediate (prefix) (4).
- 73. A fin that cichlids don't have (7).
- 75. North American Cichlid (5).
- 76. Archocentrus nigrofasciatus (7).
- 78. Hard, thin, overlapping structures (6).
- 79. Light fish (4).
- 82. Container for fish (4).
- 83. American Cichlid Group (3).
- 84. Pelvicachromis pulcher (4).
- 85. Northern cichlid group (3).
- 86. Maccullochella peelii (3).



Daryl Hutchins..

Pages 12-24 feature a very interesting article from the ACA's magazine, `Buntbarsche Bulletin', about the latest brand new names for some of our favourite New World cichlids. Surprise, surprise, even scientists disagree sometimes.

It seems to me that there is an inordinate amount of "excitement" whenever a fish is reclassified. I have never really understood what all the fuss is about. Everything has to have a name, and if the name is found to be wrong, it should be changed.

I watched a little video on the internet (www.



planetbob. asu. edu/) just recently.

Absolutely explains everything ... whatever you do, don't miss it!

Cichlid keepers are anti-social, right? They must be. The VCS used to organise social occasions of all sorts: cricket matches, bowling competitions, volleyball tournaments, fish house nights, shop crawls and annual dinners.

All have fallen by the wayside due to lack of participation. The last to drop off was the dinners. Annual dinners have had more goodbyes than Dame Nellie Melba.

Last year, I believe the committee decided to just ignore it and see if anyone notices. Did you notice? If you did, and feel the event should be revived, you should speak up and let the committee know that their time would not be wasted organising it.

I don't think the fact that it is usually only

the committee plus two or three others that attend is reason enough to cancel. If no-one else can fit a dinner into their busy schedules ... it's their loss.

Maybe the club could look at a small subsidy for the dinner. At least that way there would be some small advantage to being on the committee. Anysay, the subject is up there for discussion.



EASTERN DISTRICTS AQUARIUM SOCIETY

Meets on the 4th Friday of the month at Nunawading Civic Centre, Whitehorse Road, Nunawading.

Write to PO Box 3005, Nunawading 3131.

Victorian Cichlid Society Incorporated

MEMBERSHIP APPLICATIONS

or other enquiries may be directed to:
The Secretary, Graham Rowe
23 Mangana Drive, Mulgrave Vic 3170
Phone/lax: 9560 7472
victoriancichlidsociety@hotmail.com

Or go to our website:

home.vicnet.net.au/~cichlid

Join the e-mail list ... and enjoy your magazine in



Financial members, simply e-mail requests to: victoriancichlidsociety@hotmail.com

Non-members, fill in the form at:

home.vicnet.net.au/~cichlid/MagList.htm

Note the capital M and L.1

(NB: We do NOT sell our list or use your e-mail address for any purpose other than e-mailing TCM.)





YOUR SMART CHOICE

Pro's Choice®



Distributed by:

NIJIMI PTY LTD

139-141 Bonds Road, Riverwood NSW (02) 9533 9388 Fax: (02) 9533 9422

Victorian Sales Rep: Jason Taylor, 0403 597 295