

The genus *Lycium* as food and medicine: A botanical, ethnobotanical

and historical review

Ruyu Yao^{a*}, Michael Heinrich^b, Caroline S. Weckerle^a

^a Department of Systematic and Evolutionary Botany, University of Zurich, Zollikerstrasse 107, Zurich 8008, Switzerland

^b Research Cluster Biodiversity and Medicine / Centre for Pharmacognosy and Phytotherapy, UCL School of Pharmacy, University of London, 29-39 Brunswick Square, London, WC1N1AX, United Kingdom

*Corresponding author.

E-mail addresses: ruyu.yao@uzh.ch, yry0255@126.com (R. Yao), m.heinrich@ucl.ac.uk (M. Heinrich), caroline.weckerle@systbot.uzh.ch (C. S. Weckerle)

Abstract

Ethnopharmacological relevance: Lycium is widely distributed in the arid to semi-arid environments of North and South America, Africa, and Eurasia. In recent years, *Lycium barbarum* and *L. chinense* have been advertised as "superfood" with healthy properties. Despite of its popularity, there is a lack of an integrated and critical appraisal of the existing evidence for the use of *Lycium*.

Aim of the study: There is a need to understand: 1) Which species were used and how the uses of *Lycium* developed spatially and over time, 2) how uses differ among regions with different culture backgrounds, and 3) how traditional and current therapeutic and preventive health claims correlate with pharmacological findings.

Methods: Information was retrieved from floras, taxonomic, botanical, and ethnobotanical databases, research articles, recent editions of historical Chinese herbals over the last 2000 years, and pharmacopoeias.

Results: Of totally 97 species, 31 have recorded uses as food and/or medicine worldwide. Usually the fruits are used. While 85 % of the *Lycium* species occur in the Americas and Africa, 26 % of them are used, but 9 out of 14 species in Eurasia. In China, seven species and two varieties of the genus *Lycium* occur, of which four species have been used by different ethnic groups. Only *L. barbarum* and *L. chinense* have been transformed into globally traded commodities. In China, based on the name "枸杞", their use can be traced back over the last two millennia. *Lycium* fruits for anti-aging, improving eyesight and nourishment were documented already in 500 C.E. (*Mingyi Bielu*). Recent findings explain the pharmacological foundations of the traditional uses. Especially polysaccharides, zeaxanthin dipalmitate, vitamins, betaine, and mixed extracts were reported to be responsible for anti-aging, improving eyesight, and antifatigue effects.

Conclusions: The integration of historical, ethnobotanical, botanical, phytochemical and pharmacological data has enabled a detailed understanding of *Lycium* and its wider potential. It highlights that the focus so far has only been on two

species and that the genus can potentially yield a wide range of other products with different properties.

Keywords: *Lycium*, Taxonomy, Traditional medicine, Ethnobotany, Chinese medicine, TCM, Pharmacopoeia

Contents:

<u>ABSTRACT1</u>
<u>CONTENTS:2</u>
1 INTRODUCTION
<u>2 METHODS3</u>
<u>3 RESULTS</u>
3.1 BOTANY
3.2 TRADITIONAL USES
3.2.1 TRADITIONAL USES WORLDWIDE
3.2.2 Use of <i>Lycium</i> in China over time
3.2.3 TRADITIONAL USES BY CHINESE ETHNIC MINORITIES
3.2.4 COMPARISON OF TRADITIONAL USES WITH RECENT PHARMACOLOGICAL STUDIES
3.3 LYCIUM IN CURRENT PHARMACOPOEIAS
3.3.1 <i>LYCIUM</i> IN RECENT PHARMACOPOEIAS OF THE WORLD
3.3.2 LYCIUM IN CHINESE PHARMACOPOEIAS
3.3.3 COMPARISON OF <i>LYCIUM</i> RECORDS AMONG PHARMACOPOEIAS
<u>4 DISCUSSION</u>
5 CONCLUSIONS
AUTHOR CONTRIBUTIONS
ACKNOWLEDGEMENTS
REFERENCES

1 Introduction

Plant-based products are important sources of both food and medicine. Whether a plant is used as food or medicine depends on a wide range of factors, but is not necessarily intrinsic to its pharmacological or nutritional properties (Leonti, 2011; Jennings, et al., 2015). In the last decades the variety of consumed crops has increased globally, especially of local agricultural varieties and species collected from the wild. These are becoming more important for human nutrition and for medicinal uses (Heywood, 2011). This increase is often based on traditional knowledge, which is defined as knowledge innovations and practices of indigenous and local communities embodying traditional lifestyles relevant for the conservation and sustainable use of biological diversity (Xue, 2011). Traditional knowledge on plants can be used as a starting point to develop new medicines, e.g., the discovery of artemisinin (Tu, 2015), while it should be protected subject to the Nagoya Protocol (Ngo, et al., 2013; Buch and Hamilton, 2011). Therefore, traditional knowledge on plants continues to play an important role in human lives for both food and medical purposes.

The fruit, leaf, root bark, and young shoot of many species of the genus *Lycium* L. have long been used as local foods and/or medicines. Recently, *Lycium* fruits, known as goji or wolfberry, have become increasingly popular in the western world because of their nutritional properties (Qian, et al., 2017; Amagase, 2010; Potterat, 2010; Amagase and Farnsworth, 2011); they are even advertised as "superfood" in Europe and North America (Wolfe, 2010; Chang and So, 2015). Phytochemical studies indicate that the richness in numerous constitutions of different classes, such as polysaccharides, carotenoids, flavonoids, alkaloids, amides, terpenoids, and so on, endows *Lycium* species with a variety of biological activities (Qian, et al., 2017; Yao et al., 2011). Also, pharmacopoeias adopted the most popular species, *L. barbarum* and/or *L. chinense*, as herbal medicines (Wagner, et al., 2011).

Thus, species of the genus *Lycium* serve as widely used source of food and medicine. Despite of its popularity, there is a lack of an integrated and critical appraisal of the existing evidence for the use of *Lycium*. From a botanical and ethnopharmacological perspective, there is a need to understand: 1) Which species were used and how the uses of *Lycium* developed spatially and over time, 2) how uses differ among regions with different culture backgrounds, and 3) how traditional and current therapeutic and preventive health claims correlate with pharmacological findings.

To answer these questions we started with a botanical overview of the genus and its accepted species, and did a comprehensive study and analysis of a large body of literature and databases.

2 Methods

Overall, information was obtained from floras, taxonomic, botanical, and ethnobotanical databases, research articles, recent editions of historical Chinese herbals, and pharmacopoeias. All sources used to extract information as well as the applied keywords are given in Tab 1.

Themes	Data sources	Key words
Taxonomy &	The Plant List, 2013, http://www.theplantlist.org/; GBIF (Global Biodiversity	Lycium, and the
Systematics	Information Facility), 2017, https://demo.gbif.org/; IPNI (The International Plant Names	specific species
	Index), 2015, http://www.ipni.org/; LycieaeWeb, 2017,	names.
	http://jsmiller.people.amherst.edu/LycieaeWeb/Project_Lycieae.html; African Plant	
	Database (version 3.4.0), 2017. http://www.ville-ge.ch/musinfo/bd/cjb/africa/;	
	EuroPlusMed PlantBase, 2011, http://ww2.bgbm.org/; eFloras, 2017.	
	http://www.efloras.org; Flora of China (Vol. 17), 1994. http://foc.eflora.cn/; Flora of	
	China (Vol. 67), 1994; Flora of Victoria, 2015, https://vicflora.rbg.vic.gov.au/;	
	Neotropical Flora, 2017, http://hasbrouck.asu.edu/neotrop/plantae/index.php; Flora of	
	Israel, 2017, http://flora.org.il/plants/; Flora of Pakistan, 1980; Flora of the great	
	plains, 1986; Flora of North America, 2009, http://luirig.altervista.org/flora/taxa/north-	
	america.php; NPGS (National Plant Germplasm System), 2016. https://npgsweb.ars-	
	grin.gov/; Flora of Argentina, 1992. http://www.floraargentina.edu.ar/; and scientific	
	articles of Google scholar, science direct, web of science, NCBI (National Center for	
	Biotechnology Information), and NEBIS (Network of Libraries and Information Centers	
	in Switzerland).	
Traditional uses	Dr. Duke's Phytochemical and Ethnobotanical Databases, 1992-2016,	Lycium, the
globally	http://phytochem.nal.usda.gov/; NPGS (National Plant Germplasm System), 2016.	specific species
	https://npgsweb.ars-grin.gov/; FEIS (Fire Effects Information System), 2016,	names,
	http://www.feis-crs.org/feis/NAEB (Native American Ethnobotany Database), 2003.	Traditional use,
	http://naeb.brit.org/; PFAF (Plants for a Future), 2016, http://www.pfaf.org/;	food, medicine,
	ETHMEDmmm (The Data Base of Ethno-medicines in the world), 2016,	ethnobotanical
	http://ethmed.u-toyama.ac.jp; Medicinal Plant Names Services ,2017	survey.
	(http://mpns.kew.org); and scientific articles of Google scholar, science direct, web of	
	science, NCBI (National Center for Biotechnology Information), and NEBIS (Network	
	of Libraries and Information Centers in Switzerland).	
Use history in	Chinese herbals and agronomy monographs (from ca. C.E. 100 to 2006; see S1); regional	"杞","地骨皮"
Chinese	books of ethnobotany and herbal medicine in China. (Search with "nationality + 医药"	
medicine	in google book (<u>https://books.google.com/</u>).	
Pharmacopoeias	Chinese Pharmacopoeia (2015, vol. 1), European Pharmacopoeia (9.0), Japanese	Lycium
	Pharmacopoeia (16th), Korean Pharmacopoeia (9th), Taiwan TCM Pharmacopoeia	
	(2013), Vietnam Pharmacopoeia (4th), Ayurveda API (Vol. 6); all editions of Chinese	
	Pharmacopoeia (1953-2015) British Pharmacopoeia (2017).	

Tab 1 Data sources used

For species names and synonyms we relied on The Plant List (2013) and local floras. Distribution data and biogeographic information were obtained from IPNI (2015), GBIF (2017), LycieaeWeb (2017) and research articles. Morphological characters were extracted from the regional floras and type specimens in the Chinese National Herbarium (PE) were consulted for verification.

To gather information about the use of *Lycium* species at a global level, the following strategy was used: 1) "*Lycium*" was used as key word to search within the

ethnobotanical databases (table 1). 2) In google scholar, "*Lycium*" and "traditional" or "ethnobotany" or "medicine" or "food" or "herb" were searched. 3) The validated species names were searched within the ethnobotanical databases and google scholar. And 4) the words "ethnobotanical suvery" were searched, then "*Lycium*" was searched in the texts. 5) "*Lycium*" was also searched in regional ethnobotanical and herbal medicine monographs. Results were integrated with species data.

For the history of *Lycium*'s use we focused on China, both because a continuous documentation over the last two millennia is available, and the current boom of goji use originated in China. We relied on modern translations of classical Chinese herbals. At least one herbal per dynasty was included. If several contemporary herbals existed, the most comprehensive one and herbals adding new information were used. In total, 32 herbals from ca. C.E. 100 to 2006 were considered.

In order to find scientific evidence for traditional uses, we did a literature search on the phytochemistry and pharmacology of *Lycium* species. The main bioactivities and the related compounds or extracts were listed in one table.

To compare *Lycium* records in pharmacopoeias of different regions, "*Lycium*" was searched in the pharmacopoeias listed in the Index of the World Pharmacopoeias and Pharmacopoeial Authorities (document QAS/11.453/ Rev.6) published by WHO in 2016. *Lycium* was only found in the pharmacopoeias of seven Asian countries and regions.

In order to study the change of the records over time, all editions (from 1953 to 2015) of the Chinese pharmacopoeia were consulted.

Additionally, all the parameters for *Lycium* fruit and *Lycium* root included in the pharmacopoeias were extracted and analyzed with a cluster analysis to understand the relationships among pharmacopoeias. R and the package "ape" was employed (R Core Team, 2017; Paradis, et al., 2004) for cluster analysis.

3 Results

3.1 Botany

The genus *Lycium* (Solanaceae) widely grows in arid to semi-arid environments of the temperate zones (Fukuda, et al., 2001; Miller, et al., 2011; Levin, et al., 2011; GBIF, 2017). It was first published by Linnaeus, and three species (viz. *L. europaeum, L. barbarum*, and *L. afrum*) were described in Species Plantarum (Linnaeus, 1753). In 1932, Hitchcock published a systematic taxonomic study on 43 *Lycium* species from the western hemisphere based on morphology (Hitchcock, 1932). Recently, molecular markers of different genome parts were used to elaborate the phylogenetic relationship within the genus as well as biogeographic events: *Lycium* originated from the Americas, and then dispersed to Africa and Eurasia; the diversity centers are the Americas and Africa (Olmstead, et al., 1999; Fukuda, et al., 2001; Miller, 2002; Yin, et al., 2005; Levin, et al., 2009a; Levin, et al., 2009b; Miller, 2011; Levin, et al., 2011).

Species name	Distribution	Food use	Medicine use	References ^a for plant uses
<i>L. acutifolium</i> E. Mey. ex Dunal	South Africa, Madagascar, Lesotho	Starch of root recommended as famine food for extending bread flour; bark as condiment.	Pounded bark to keep a person in good health	USDA, 1992-2016; Dhar, et al., 2011; Watt & Warmelo, 1930; Lev & Amar, 2006; MPNS,2017
L. afrum L.	South Africa, France, Tunisia, Sweden, Germany, Netherlands, medieval Cairo	Fruit: food	Leaves, fruits, roots for eye diseases, cough	USDA, 1992-2016; PFAF, 2016; Middleditch, 2012; Lev & Amar, 2006; MPNS,2017
L. ameghinoi Speg.	Argentina	NM (not mentioned)	NM	-
<i>L. americanum</i> Jacq.	Bahamas; Cuba; Haiti; Dominican Republic; Islas de Barlovento; Venezuela; Colombia; Costa Rica; Ecuador; Peru; Bolivia; Paraguay; Argentina	fruit as food	NM	Arenas & Scarpa, 2007
L. amoenum Dammer	South Africa, Namibia	NM	NM	-
<i>L. anatolicum</i> A.Baytop & R.R.Mill	Turkey, Armenia	NM	NM	-
L. andersonii A. Gray	US, Mexico	Fruit as food	NM	NAEB, 2003; PFAF, 2016; Saunders, 1920; Crosswhite, 1981; Hodgson, 2001; Newton, 2013
L. andersonii var. deserticola (C.L. Hitchc.) Jeps.	US, Mexico	NM	NM	-

Tab 2. The distribution of *Lycium* species and their uses as food and medicine

L. arenicolum Miers	South Africa, Lesotho, Botswana, United	NM	NM	-
L. arenicolum Miers	States			
L. athium Bernardello	Argentina	NM	NM	-
L. australe F.Muell.	Australia	Fruit as food	NM	PFAF, 2016; Jeanes, 1999; Clarke, 1998
	Widely distributed in Asia, Europe, North		Fruit, root, leaf, calyx, bark, and	USDA, 1992-2016; PFAF, 2016; Lim, 2012; Liu, et al., 2004; Li, et al., 2001; Ali, 1964;
L. barbarum L.	America, and Austria; also appears in Africa	Fruit, shoot, leaf as food	whole plant as medicines for a	ETHMEDmm, 2016; ; Koleva, et al., 2015;
	and South America		variety of diseases	Deeb, et al., 2013; MPNS,2017; Quattrocchi, 2012
<i>L. berberioides</i> Corre	US	NM	NM	-
<i>L. berlandieri</i> Dunal	US, Mexico, Germany	Fruit as food	Plant as medicine	FEIS, 2016; PFAF, 2016; Kearney, et al., 1960; Powell, A.M., 1988; Newton, 2013
L. berlandieri var. pa rviflorum (A. Gray) A. Terracc.	US, Mexico	Fruit as food	Plant as medicine	Hodgson, 2001
<i>L. bosciifolium</i> Schin z	Namibia, South Africa, Botswana, Angola, Zimbabwe	Leaf as food	NM	Dithi & Perrin, 2006
L. brevipes Benth.	US, Mexico	NM	NM	-
<i>L. californicum</i> A. Gray	US, Mexico, Jamaica	NM	NM	-
<i>L. carinatum</i> S. Watson	Mexico, Jamaica	NM	NM	-
<i>L. carolinianum</i> Walt er	US, Mexico, Cuba, Easter Island, West Indies	fruit as food	NM	PFAF, 2016

L. carolinianum var.		NM	NM	
quadrifidum (Moc. &				
Sessé ex Dunal) C.L.				-
Hitchc.				
L. cestroides Schltdl.	Argentina, Bolivia, Uruguay, Brazil, Australia, Germany, UK	NM	Analgesic	Rondina, et al., 2008; MPNS,2017
L. chanar Phil.	Argentina, Bolivia, Chile	NM	NM	-
L. chilense Bertero	Argentina, Chile, Paraguay, Bolivia, UK, Brazil, Switzerland, Ecuador, France	NM	Fruit as medicine	NPGS, 2016; USDA, 1992-2016
L. chinense Mill.	Widely distributed in Asia, Europe, North America, and Austria	Fruit, leaf and young shoot as food; seed for coffee; leaf as tea	Fruit, root, leaf, bark, and whole plant as medicines	NPGS, 2016; PFAF, 2016; USDA, 1992-2016; Lim, 2012; ETHMEDmm, 2016; MPNS,2017; Quattrocchi, 2012
<i>L. chinense</i> var. <i>potan</i> inii (Pojark.) A.M.Lu	China	NM	Root bark as medicine	Li et al., 2001
L. ciliatum Schltdl.	Argentina, Brazil, Bolivia	NM	Leaf as medicine for digestive and stomach inflammations	Trillo, 2010; Toledo, 2014

L. cinereum Thunb.	South Africa, Botswana, Namibia, Lesotho	Fruit as food	Treat headache and rheumatism; root: anodyne, kidney disease, perfume	Iwu, 2014; Dhar, et al., 2011; Van Damme, 1998; MPNS,2017
L. cooperi A. Gray	Mexico, US	NM	NM	-
L. cuneatum Dammer	Argentina, Paraguay, Bolivia	NM	NM	-
<i>L. cyathiformum</i> C.L. Hitchc.	Bolivia, Argentina	NM	NM	-
L. cylindricum Kuang & A. M. Lu	China	NM	NM	-
<i>L. dasystemum</i> Pojark	China, Iran	Fruit as food	Fruit as medicine	Ali, 1980; Azadi, 2007; Li, et al., 2001;
<i>L. decumbens</i> Welw. ex Hiern	South Africa, Namibia, Angola	NM	NM	-
<i>L. densifolium</i> Wiggi ns	Mexico	NM	NM	
L. depressum Stocks	Iran, Russia, Israel, Turkmenistan, Iraq, Palestinian Territory, Afghanistan, Turkey, Pakistan, Jordan	NM	Leaf and fruit for kidney problems	Tabaraki, et al., 2013; Ghasemi, et al., 2013
L. deserti Phil.	Chile	NM	NM	-
<i>L. dispermum</i> Wiggin s	Mexico	NM	NM	-
L. distichum Meyen	Peru, Bolivia, Chile	NM	NM	-
L. divaricatum Rusby	Peru, Bolivia	NM	NM	-
L. edgeworthii Miers	India, Pakistan, Iran	NM	NM	-

L. eenii S. Moore	Namibia	NM	NM	-
L. elongatum Miers	Argentina	NM	Leaf for digestive	Toledo, et al., 2010; Trillo, et al., 2014.
L. europaeum L.	Spain, France, Israel, Palestinian Territory, Algeria, Portugal, India, Tunisia, Egypt	Fruit and young shoot as food	Fruit, leaf, bark, and whole plant are used for a variety of treatments	PFAF, 2016; Fratkin, 1996; Dafni & Yaniv, 1994; Said et al., 2002; El Hamrouni, 2001; Boullard, 2001; Pieroni, et al., 2002; Al- Quran, 2007; El-Mokasabi, 2014; Turker, 2012; Leporatti, et al., 2009; Licata et al., 2016; MPNS,2017
L. exsertum A. Gray	US, Mexico	Fruit as food	NM	NAEB, 2003; Hodgson, 2001; Newton, 2013; Nabhan, et al., 1982
<i>L. ferocissimum</i> Mier s	Australia, South Africa, New Zealand, Morocco, Namibia, US, Lesotho, Spain, Norfolk Island, Tunisia	Fruit as food	Plant for detoxication of narcotic poisoning	Watt & Breyer-Brandwijk, 1962; Arnold, et al., 2002; ; MPNS,2017
L. fremontii A. Gray	US, Mexico	Fruit as food	NM	NAEB, 2003; PFAF, 2016; Watt & Breyer- Brandwijk, 1962; MPNS,2017
L. fuscum Miers	Argentina	NM	NM	-
<i>L. gariepense</i> A.M.V enter	South Africa, Namibia	NM	NM	-
L. gilliesianum Miers	Argentina, Chile	NM	NM	-
<i>L. glomeratum</i> Sendt n.	Argentina, Paraguay, Bolivia, Brazil, China	NM	NM	-
<i>L. grandicalyx</i> Joubert & Venter	South Africa, Namibia	NM	NM	-
<i>L. hantamense</i> A.M.Venter	South Africa	NM	NM	-

L. hassei Greene	US	NM	NM	-
L. hirsutum Dunal	South Africa, Namibia, Botswana	NM	NM	-
	South Africa, Namibia, Madagascar,	NM	NM	-
L. horridum Thunb.	Botswana, Lesotho, Angola, Iran,			
	Mauritius, Turkey			
L. humile Phil.	Chile, Argentina	NM	NM	-
	Argentina, Colombia, Bolivia, Ecuador,	NM	NM	-
L. infaustum Miers	Dominican, Turks And Caicos Islands,			
	Jamaica, Peru, Portugal, Paraguay			
	Spain, Morocco, Portugal, Mauritania,		Carda halminshinain diarasiana	Abouri, et al., 2012; Ouhaddou, et al,. 2014;
L. intricatum Boiss.	Algeria, Egypt, Saudi Arabia, Tunisia,	NM	Seed: helminthiasis, digestive;	Boulila et al., 2015; Abdennacer et al., 2015;
	Tunisia, Italy		fruit: eye diseases	MPNS,2017
L. isthmense F.	Mexico	NM	NM	-
Chiang	MCARO			
L. leiostemum Wedd.	Chile, Peru, Mexico	NM	NM	-
L. macrodon A. Gray	US, Mexico	NM	NM	-
L. makranicum Schon		NM	NM	-
ebeck-Temesy	Pakistan			
L. martii Sendtn.	Brazil, Cuba	NM	NM	-
L. mascarenense A.M	Mauritius, Madagascar, South Africa,	NM	NM	-
. Venter & A.J. Scott	Mozambique, Reunion			
L. megacarpum Wigg	Mexico	NM	NM	-
ins				
L. minimum C.L.	Ecuador	NM	NM	-

Hitchc.				
L. minutifolium Remy	Chile, Argentina, Mauritius	NM	NM	-
L. morongii Britton	Argentina, Paraguay, Bolivia	NM	NM	-
L. nodosum Miers	Argentina, Mexico, Paraguay, Ecuador, Venezuela, Bolivia, Peru	NM	NM	-
L. oxycarpum Dunal	South Africa, Namibia, Angola, US	NM	Used as medicine, no details	Arnold, et al., 2002; MPNS,2017
L. pallidum Miers	US, Mexico	Fruit as food	Plant and root as medicine, for toothache and chickenpox	 NAEB, 2003; FEIS, 2016; PFAF, 2016; Kindscher, et al., 2012; Saunders, 1920; McClendon, 1921; Powell, 1988; Vines, 1960; Hodgson, 2001; Middleditch, 2012; MPNS,2017; Quattrocchi, 2012
L. parishii A. Gray	US, Mexico	Fruit as food	NM	Nabhan,et al., 1982; Hodgson, 2001
L. parishii var. modes tum (I.M. Johnst.) F. Chiang	Mexico	NM	NM	-
L. petraeum Feinbrun	Italy, Jordan; EuroPlusMed PlantBase	NM	NM	-
<i>L. pilifolium</i> C.H. Wright	South Africa, Namibia, Botswana	NM	NM	-
L. prunus- spinosa Dunal	South Africa, Namibia	NM	Used as medicine, no details	Arnold, et al., 2002; MPNS,2017
L. puberulum A. Gray	US, Mexico	NM	NM	-
<i>L. pubitubum</i> C.L.Hitchc.	US, Mexico	NM	NM	-
L. pumilum Dammer	South Africa, Namibia	NM	NM	-
L. rachidocladum Du	Chile	NM	NM	-

nal				
L. repens Speg.	Argentina, US	NM	NM	-
L. richii A. Gray	US, Mexico	Fruit as food	NM	Watson, 1888; Hodgson, 2001
<i>L. ruthenicum</i> Murra y	China, Iran, Afghanistan, India, Mexico, Pakistan, Russian, Turkmenistan, Georgia	Fruit as food	Fruit: ophthalmic, blindness (veterinary); leaf: remove blocked urine; diuretic	USDA, 1996-2016; PFAF, 2016; Ballabh, et al., 2008; Gairola et al., 2014; MPNS,2017
L. sandwicense A. Gray	Islands across the Pacific (Easter Island, Hawaiian Islands, Ogasawara Islands and Daitou Island)	Fruit as food	NM	PFAF, 2016; Middleditch, 2012
<i>L. schizocalyx</i> C.H. Wright	South Africa, Botswana, Namibia, Mozambique	NM	NM	-
L. schreiteri F.A.Barkley	Argentina	NM	NM	-
<i>L. schweinfurthii</i> Da mmer	Spain, Israel, Morocco, Greece, Portugal, Algeria, Egypt, Tunisia, Mauritania, Cyprus	NM	Leaf and fruit are used for stomach ulcer	PFAF, 2016; Auda, 2011; Jamous, et al., 2015
<i>L. shawii</i> Roem. & Schult.	Israel, Palestinian Territory, Saudi Arabia, Ethiopia, Oman, Egypt, Jordan, South Africa, Botswana, Yemen	Fruit and young shoot as food	Leaf, fruit, aerial part, and stem are used for a variety of treatments	Seifu, 2004; Soltan, et al., 2009; Cherouana et al., 2013; Ghazanfar, 1994; Hassan-Abdallah, et al., 2013; Trabsa et al., 2015; Chermat et al., 2015; Sher et al., 2011; Gaweesh et al., 2015; Iwu, 2014; MPNS,2017; El-Ghazali, et al., 2010; Molla, 2011; Dahech et al., 2013
L. shockleyi A. Gray	US, Mexico	NM	NM	-
<i>L. stenophyllum</i> J. Rémy	Chile, Peru, Argentina	NM	NM	-
<i>L. strandveldense</i> A. M. Venter	South Africa	NM	NM	-

<i>L. tenuispinosum</i> S.B. Jones & W.Z. Faust	Argentina, Chile, Paraguay	NM	NM	-
<i>L. tenuispinosum</i> var. <i>friesii</i> (Dammer) C.H. Hitchc.	Argentina	NM	NM	-
L. tetrandrum Thunb.	Namibia, South Africa, Angola	Fruit as food	NM	Watt & Breyer-Brandwijk, 1962; MPNS,2017
L. texanum Correll	US, Mexico	NM	NM	-
L. torreyi A. Gray	US, Mexico	Fruit as food	Whole plant and root as medicine, for chickenpox and toothache	NAEB, 2003; FEIS, 2016; Kearney, et al., 1960; Powell, 1988; Vines, 1960; Hodgson, 2001; MPNS,2017; Quattrocchi, 2012
<i>L. truncatum</i> Y.C. Wang	China	NM	Root bark as medicine digupi	Li, et al., 2001
<i>L. tweedianum</i> Griseb	Colombia, Ecuador, Dominican, Tuks And Caicos Islands, Jamaica, Bolivia, Bahamas, Cuba, Paraguay, Virgin Island	Fruit as food	NM	Roth & Lindorf, 2002
L. verrucosum Eastw.	US	NM	NM	-
L. villosum Schinz	South Africa, Namibia, Botswana	NM	NM	-
L. vimineum Miers	Argentina, Uruguay	NM	NM	-
<i>L. yunnanense</i> Kuang & A.M. Lu	China	NM	NM	-

^a Species distribution and valid plant name information sources are not included, which are extracted from: The plant list(2013); IPNI(2015); GBIF(2017); eFloras (2017); African Plant Database (Conservatory and Botanical Garden of Geneva and South African National Biodiversity Institute, 2017); EuroPlusMed PlantBase (2011); Flora of North America (2009); VicFlora (2015); Flora of Argentina (1992); Flora of Israel(2017); Flora of China(1994). If no sources are given, no references for this species' food or medicine uses.

According to our findings, at present ninety seven species and six varieties are recognized (Tab 2). Among them, 32 are native to South America, 24 to North America, 24 to Africa, and 12 to Eurasia; two occur in Eurasia as well as Africa. *Lycium australe* is the only species endemic to Australia, and *L. sandwicense* is native to the Pacific islands. *L. carolinianum* occurs in North America as well as the Pacific islands.

Lycium species are shrubs or small trees, often with thorns on the stem and simple, entire leaves. Usually they are differentiated through the thorn on the stem, the shape and size of leaves, the corolla length, the length of stamen, colour of the fruit, the taste of the fruits, and the size and number of seeds. Morphological characters of the typical frequently used species of different continents are summarized in Tab 3. However, the commercial *Lycium* products are always without these characteristic traits as they are only few parts of the plant, e.g., fruit, root bark and leaf, therefore, morphological techniques solely were not sufficient for the authentication of *Lycium* products. For example, fruits of *L. barbarum* and *L. chinense*, the two most commonly used goji, are difficult to distinguish by eye (Xin, et al., 2013), which is a challenge for quality assessment in trading.

Species	Berry	Flower	Stem and leaf
L. ruthenicum Murray	Purple-black, globose, or emarginate. Seeds brown.	Pedicel 5-10 mm. Calyx narrowly campanulate, 4-5 mm, regularly 2-4- lobed, lobes sparsely ciliate. Corolla pale purple, funnel form, ca. 1.2 cm; lobes oblong ovate, 1/3-1/2 as long as corolla tube, not ciliate.	0.2-1 m tall. Stems much branched. Leaves subsessile, solitary on young branches, leaf blade grayish, succulent, linear or sub-cylindric, rarely linear-oblanceolate,
L. truncatum Y.C. Wang	Red or orange-yellow. Oblong or oblong-ovoid, mucronated. Seeds orange.	Pedicel 1-1.5cm. Calyx campanulate, $3-4 \times 3$ mm, 2- or 3- lobed or truncate, sometimes circumscissile and only base persistent. Corolla purple or reddish purple, tube ca. 8 mm; lobes ca. 4 mm, not ciliate.	1-1.5 m tall, sparingly armed. Branches flexible. Leaves solitary on long shoots, clustered on short shoots; leaf blade linear-lanceolate or lanceolate.
L. dasystemum Pojark.	Red, ovoid, or oblong. Seeds more than 20.	Pedicel 1-1.8 cm. Calyx campanulate, ca. 4 mm, often 2- or 3-divided halfway. Corolla purple, funnelform, 0.9-1.3 cm; tube sparingly villous inside; lobes ovate, half as long as corolla tube, ciliolate.	ca. 1.5 m tall. Stems much branched; branches grayish white, yellowish, or rarely brown-red, stout, young branches slender, elongate. Leaf blade lanceolate, oblanceolate, or broadly lanceolate.
L. barbarum L.	Red or orange-yellow, oblong or ovoid,. Seeds usually 4-20, brown-yellow, ca. 2 mm.	Pedicel 1-2 cm. Calyx campanulate, 4-5 mm, usually 2-lobed, lobes 2- or 3-toothed at apex. Corolla purple, funnelform; tube8-10 mm, obviously longer than limb and lobes; lobes 5-6 mm, spreading, margin glabrescent.	0.8-2 m tall. Stems and branches glabrous, branches thorny. Leaves solitary or fasciculate, lanceolate or long elliptic
L. cylindricum Kuang & A. M. Lu	Berry ovoid. Seeds few.	Pedicel ca.1 cm. Calyx campanulate, ca.3×3 mm, usually (2-or) 3- divided to halfway, lobes sometimes with irregular teeth. Corolla tube cylindric, obviously longer than lobes, 5- 6mm, ca. 2.5 mm in diam.; lobes broadly ovate, ca. 4 mm, margin pubescent.	Branches inflexed, with thoms 1-3 cm. Leaves solitary or in clusters of 2 or 3 on short shoots; leaf blade lanceolate, base cuneate, apex obtuse.
L. chinense Mill.	Red, ovoid or oblong. Seeds numerous, yellow, 2.5-3 mm.	Pedicel 1-2 cm. Calyx campanulate, 3-4 mm, 3-5-divided to halfway, lobes densely ciliate. Corolla pale purple, 0.9-1.2 cm; tube funnel-form, shorter than or subequaling lobes, lobes pubescent at margin.	0.5-2 m tall. Stems much branched; branches pale gray, slender, curved or pendulous, with thorns 0.5- 2 cm. Leaves solitaryor in clusters of 2-4; leaf blade ovate, rhombic, lanceolate, or linear-lanceolate.
L. yunnanense Kuang & A.M. Lu	Globose, yellow-red when ripe, with an obvious longitudinal furrow on drying. Seeds ca. 20, pale yellow, orbicular, pitted.	Pedicel 4-6 mm. Calyx campanulate, ca. 2 mm, usually 3-lobed or 3- or 4-dentate, tomentose at apex. Corolla pale blue-purple, purple, or occasionally white, funnel form, 5-7 mm; tube 3-4 mm; lobes 2-3 mm, glabrescent.	ca. 0.5 m tall. Branch lets yellow-brown, thorny at apex. Leaves solitary on long shoots, sometimes on thorns or fasciculate on tubercular short shoots; petiole short; leaf blade narrowly ovate to lanceolate, base narrowly cuneate, apex acute.

Tab 3 Main morphological characters of commonly used *Lycium* species of all continents

L. europaeum L.	Reddish	Flowers solitary or in clusters of 2(-3). Calyx 2-3 mm, 5-dentate or 2-lipped. Corol1a 11-13 mm, narrowly infundibuliform, pink or white; lobes 3-4 mm. Stamens usually exserted; filaments glabrous, somewhat unequal.	1-4 m tall; branches rigid, very spiny; spines stout. Leaves 20-50×3-10 mm, usually oblanceolate.
L. intricatum Boiss.	Orangc-red or black	Plant Flowers solitary or in c1usters of 2-3. Calyx 1.5-2 mm, shallowly 5-dentate. Corolla 13-18 mm, narrowly infundibuliform, blue-violet, purple, lilac, pink or white; lobes 2-3 mm. Stamens included; filaments glabrous.	0.3-2 m, much-branched, very spiny; spines stout, rigid. Leaves 3-15×1-6 mm, oblanceolate.
L. afrum L.	Purplish	Calyx 5-7 mm, deeply 5-dentate. Corolla 20-22 mm, subcylindrical, purplish-brown; lobes ca. 2 mm. Stamens included; filaments with dense tuft of hairs at base.	1-2 m; branches rigid, very spiny; spines stout. Leaves 10-23 ×1-2 mm, very narrowly oblanceolate.
L. berlandieri Dunal	Red, globose to ovoid, glabrous.	Solitary or in pairs, pedicels 3-20 mm long; calyx cup- shaped, 1-2 mm long, (3)4- or 5-1obed, the lobes usually shorter than the tube, glabrous except for a tuft of hair at the tip of each lobe; corolla blue, pale lavender, or ochroleucous, campanulate-funnelform, 6-7 mm long, the limb 4- or 5-1obed.	Erect shrub to 2.5 m tall, armed with needlelike spines on the younger shoots or nearly unarmed; branches somewhat crooked, glabrous. Leaves 1-3 in a fascicle, linear to elliptic-spatulate, glabrous, apex rounded to acute, margins entire, base attenuate to a short petiole or subsessile.
L. pallidum Miers	Red (drying blackish or purplish), glaucous, subglobose to ovoid, glabrous. Seeds yellowish, widely ovate to subreniform, minutely pitted.	Solitary or occasionally in pairs, pedicel 8-18 mm long; calyx campanulate, 5-9 mm long, 5-1 obed, the lobes about equaling or slightly longer than the tube, glabrous; corolla greenish-white, sometimes tinged with purple, funnelform, 15-20 mm long, the limb 5-1 obed.	Upright-spreading, much-branched shrubs to 20 dm tall, branches lightly pubescent to glabrous, sparingly armed with stout spines. Leaves mostly fascicled, except on young growth; blade oblanceolate or spatulate, 1-4 cm long, (3)5-15 mm wide, glabrous, apex acute to obtuse, margins entire, base attenuate; petiole 5-10 mm long.
L. shawii Roem. & Schult.	Orange-red, 4 mm broad. Seeds ca. 1.5 mm broad, reniform, brown.	Solitary or paired, white or purple-suffused. Pedicel 3-4 mm long, pilose. Calyx narrow tubular, pilose; lobes 0.5-1 mm long, acute, pubescent. Corolla tube 10-12 mm long; lobes 2.0 mm long, acute, minutely pubescent. Filaments glabrous at the base, subexserted.	A spiny branched shrub 100-180 cm tall, shoots white-tomentose. Spines tomentose towards the base. Leaves 4-25 (-30) x 2.5-6 mm, elliptic-oblong to narrow oblong, cuneate, obtuse or acute, pilose to tomentose.

(Flora of China Editorial Committee, 1994; Tutin, 1972; McGregor, et al., 1986; Ali, 1980)

3.2 Traditional uses

3.2.1 Traditional uses worldwide

Of all 97 species, 35species and 2 varieties were found to be used as food and/or medicine (Tab 2). The number of native species of the different continents used as food and medicine are shown in Fig. 1.

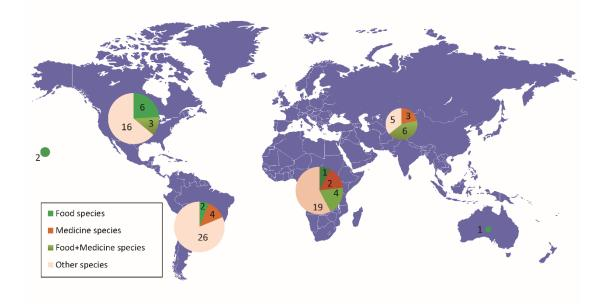


Fig. 1 Lycium species used as food and/or medicine on the different continents

Although the richness of *Lycium* species differs in South America, North America, Africa and Eurasia, the numbers of species used are similar. Therefore, the species use ratios are dramatically different. In Eurasia, nine (64 %) of the 14 species, and one variety, are used. While 86 % of the *Lycium* species occur in the Americas and Africa, only 31 % (26 species) of them are used as food and/or medicine. The Australian species as well as the two Pacific Island species are all used as food.

Of 28 species the plant parts used are the fruits, both for food and medicine, indicating that the fruit is worldwide the most commonly used plant part; of the other species also the leaves and root bark are used, and in some cases the whole plant. Leaves and root bark are usually used as medicine, while young shoots may also be prepared as food. *Lycium barbarum, L. chinense,* and *L. ruthenicum* are the most often reported species in the literature for China, *L. europeaum, L. intricatum,* and *L. shawii* for the Mediterranean and Middle East, *L. pallidum* for North America, and *L. afrum* for Africa. Usually the fresh or dried fruits are consumed, and the fresh leaves are cooked as food or used as tea. Of them, *L. barbarum* and *L. chinense* have been introduced as "superfood" from China to Europe, the Americas, and Australia. They are typically consumed as food supplement.

3.2.2 Use of Lycium in China over time

Today, the dried fruits and the root bark of *L. chinense* and *L. barbarum*, called *Gouqi Zi* and *Digu Pi*, are commonly used in Chinese medicine and diet (Wagner, et al., 2011; Chang & So, 2015; Tan, et al., 2017). Whether the same or different species have been used in the past is not easy to deduce from the historical herbals, as the species concept did not exist in earlier times; and in the older herbals, even the plant parts used were not recorded. Therefore, information has to be inferred from the Chinese characters and the plant figures in the historical herbals.

The Chinese characters "枸杞" (gǒu qǐ) means Lycium, although sometimes the word means the fruit of Lycium only. However, in the ancient literature the character "杞" alone was often referring to Lycium. "杞" was also present in the oracle bone script, a script which was used in Shang Dynasty (B.C.E. 1400s to B.C.E. 1100s), indicating that the use of Lycium has a long history in China. It also appeared in later scripts, like bronze inscription and seal script. The earliest record of using Lycium in China was found in the Book of Songs (诗经, shī jīng), which consisted of poems written in the Zhou Dynasty (B.C.E. 1100s to B.C.E. 300s) (Gao, 1980). In the 74 poems of the chapter Xiaoya (小雅, xiǎo yǎ), "杞" was mentioned six times. The sentences, "南山 有杞 (nán shān yǒu qǐ)" and "言采其杞 (yán cǎi qí qǐ)", describe people harvesting Lycium plants growing in the mountains.

Records of *Lycium* in the Chinese herbals over time are listed in S1, while Fig. 2 shows *Lycium* illustrations. The earliest record of *Lycium* as medicine was in *Shennong's* Herbal (ca. C.E. 100) (Shang, 2008). The original herbal does not exist anymore, and the present edition was compiled from later citations. The text mentions the flavour, effects, common names, and habitat of *Lycium* briefly, but not the plant parts used (Li, 1954). Deduced from the given flavour, it might be the root; from the effects, it could be both fruits and roots; from the recorded common name "枸杞", it might be both fruits and roots, as some later herbals also used the same name for root and/or fruit.

In the *Jin* Dynasty (C.E. 266 - 420), *Ge Hong* (284 - 364) published two herbals, *Baopuzi* (Ge, 1995) and *Zhouhou Beiji Fang* (Ge, 1999), both of which included *Lycium*. The later was the first herbal with formulas, and *Lycium* fruit, root, and juice were recorded separately in different formulas. *Leigong Paozhi Lun* (ca. 420 - 479) (Lei, 1985), the first monograph on processing of *materia medica*, recorded the manufacture of the root bark, while the fruit decoction was used for processing another drug. *Mingyi Bielu* (Tao, 1986), published around C.E. 500, is commonly regarded as the first herbal describing the use of *Lycium* fruits; however, according to our research, *Lycium* fruits and root had already been used separately in earlier times (*Jin* Dynasty by *Ge Hong*).

Lycium was first recorded as food in *Bencaojing Jizhu* (ca. C.E. 500) (Tao, 1994). In *Xinxiu Bencao* (659) (Su, 1981) and *Shiliao Bencao* (ca. 700) (Meng, 1984), *Lycium* was also recorded as food, with several medicated diet recipes of the fruits, root, and leaves. Later, in *Qianjin Yifang* (682) (Sun, 1998), cultivation techniques of *Lycium* were described, beside its medicinal usages.




Fig. 2 Illustrations of Lycium in Chinese herbals over time

New in the *Song* Dynasty (960 - 1279) was the detailed morphological description of the plant accompanied by illustrations. *Bencao Tujing* (Su, 1994) and *Zhenglei Bencao* (Tang, 1982) were the most important herbals during *Song*, and *Lycium* was recorded in both.

In the *Yuan* Dynasty (1271 - 1368), the recipes of tea, porridge, and wine using the fruit or the leaves were recorded in the medicated diet monograph *Yinshan Zhengyao* (Hu, 2009).

Bencao Gangmu (1596) (Li, 1954), also known as Compendium of Materia Medica, discussed the habitat, the use history, manufacturing, and usage of Lycium, offering a review of former information as well as Li Shizhen's (1518 - 1593) understanding of its use. In the Ming and Qing Dynasty (1644 - 1912), many formulas containing Lycium emerged and were described in various herbals. In 1935, the herbal Zhongguo Yaoxue Da Cidian (Chen, 1935), for the first time published the scientific name Berberis lycium for 枸杞. This was later found to be a misidentification, and was replaced by Lycium. Besides the key herbals described above, there were still many interesting ones published in different times (Chen, 1988; Chen, 1985; Chen, 2008; Du, 1975; Jiang, 1911; Kou, 1990; Liu, 1956; Lu, 1986; Ni, 2005; Wang, 1987;Wu,1987; Wu, 1959; Yan, 1958; Yang, 1958; Zhu, 2008); as a result, these herbals conserved the food and medicine use history of Lycium in China.

The contemporary herbals, such as *Zhonghua Bencao* (*Zhonghua Bencao* Editorial Broad, 1999), *Xinbian Zhongyao Zhi* (Xiao, 2002), and *Zhongyao Da Cidian* (Nanjing TCM University, 2006), refer to both *L. chinense* and *L. barbarum*. Precise botanical

descriptions are provided and usages are combined with scientific findings and pharmacological evidence and guidance for use.

3.2.3 Traditional uses by Chinese ethnic minorities

In China, seven species and two varieties of the genus *Lycium* occur, of which four species have been used by different ethnic groups. We found use records for twelve of the officially recognized 55 ethnic minorities of China (Tab 4).

Ethnic	Distribution	Species	Used	Indications and usages	References
group	provinces		parts		
藏族	Tibet, Sichuan,	L. barbarum	Fruit,	Cough, <i>xiaoke</i> (similar to	Jia & Li, 2005; Yu,
Tibetan	Yunnan, Qinghai,		root,	diabetes), dizziness, fever, gynecopathy, night sweat,	1996
	Gansu		bark,	lumbar genu aching and limp,	
			leaf	leukorrhea, headache, amnesia, agrypnia, tuberculosis, spermatorrhea	
		L. chinense	Fruit	Deficiency of the kidney and	Zhonghua Bencao
				liver, anemia, cough, <i>xiaoke</i> ,	Editorial Board,
				headache, heart hot, amnesia,	2002; Jia & Li,
				agrypnia, gynecopathy	2005
		L.	Fruit	Heart hot, gynecopathy	Jia & Li, 2005
		dasystemum			
		L. ruthenicum	Fruit	Heart diseases, gynecopathy	Dimaer, 1986; Jia &
					Li, 2005
维吾尔族	Xinjiang	L. barbarum/	Fruit	Hyposexuality, blurry vision,	Zhonghua Bencao
Uighur		L. chinense		neurasthenia, hyperlipidemia,	Editorial Board,
				oligospermia	2005a
蒙古族	Inner Mongol,	L. barbarum	Fruit	Xiaoke, giddy dazzled, tinnitus,	Jia & Li, 2005;
Mongol	Heilongjiang,			lumbar genu aching and limp,	Zhonghua Bencao
	Jilin, Liaoning,			deficiency of the kidney and	Editorial Board,
	Xinjiang, Hebei,			liver, fever, stasis, amenorrhea,	2004
	Qinghai			blurry vision	
苗族	Guizhou, Hunan,	L. chinense	Root	Fever, night sweat, dysphoric,	Zhonghua Bencao

Tab 4 Lycium spp. used in Chinese ethnic medical tradition	Tab 4 Lycium spp.	used in Chinese	ethnic medical	traditions
--	-------------------	-----------------	----------------	------------

Miao	Hubei, Sichuan,		bark,	cough and asthma, <i>xiaoke</i> ,	Editorial Board,
	Yunnan,		fruit,	bleeding, eumatism, dizziness,	2005b; Jia & Li,
	Guangxi, Hainan		leaf,	swell, tuberculosis, blurry	2005
			whole	vision, deficiency of the kidney	
			plant	and liver, backache, fatigue,	
				finger inflammation; medicated	
				diet included	
畲族 She	Fujian, Zhejiang	L. chinense	Fruit,	Sore throat, blurry vision,	Song & Xu, 2002;
			root,	kidney deficiency and backache,	Jia & Li, 2005
			leaf,	male infertility, xiaoke,	
			root	palpitation, insomnia, tears;	
			bark	medicated diet included	
土家族	Hubei, Hunan,	L. chinense	Fruit,	Blurred vision, giddy dazzled,	Zhu, et al., 2006
Tujia	Chongqing,		root	spermatorrhea	
	Guizhou		bark		
景颇族	Yunnan	L. barbarum	Fruit	Blurry vision, kidney deficiency,	Jia & Li, 2005
Jingpo				blood deficiency, neurasthenia	
德昂族	Yunnan	L. barbarum	Fruit	Blurry vision, kidney deficiency,	Jia & Li, 2005
De'ang				blood deficiency, neurasthenia	
彝族 Yi	Yunnan,	L. chinense	Whole	Pruritus, sore and ulcer diseases	Jia & Li, 2005
	Guizhou,		plant		
	Sichuan,				
	Guangxi				
朝鲜族	Heilongjiang,	L. chinense	Fruit	Blurry vision, kidney deficiency,	Jia & Li, 2005
Korean	Jilin, Liaoning			backache, neurasthenia,	
				vomiting blood	
瑶族 Yao	Guangxi, Hunan,	L. chinense	Root	Fever, night sweat, <i>xiaoke</i> ,	Liu, 2002
	Yunan,		bark	hyperlipidemia, tuberculosis	
	Guangdong				

侗族	Guizhou, Hunan,	L. chinense	Fruit	Gum erosion and blooding	Jia & Li, 2005
Dong	Guangxi, Hubei				

Four species have been used in Tibetan medicine, while both *L. barbarum* and *L. chinense* by the Uighurs and either of them by the other ethnic groups. Fruits as well as root bark and leaves have been commonly used. The whole plant has been used by the *Miao* and *Yi* for different purposes: *Miao* use it as a tonic, while *Yi* use it for sores and itching. The *Miao*'s usages are similar to the ancient Chinese herbals' records.

In general, *Lycium* spp. have often been used for the treatments of blurry vision, fever, night sweat, kidney deficiency, cough and asthma, diabetes, heart diseases, gynecopathy, and neurasthenia. However, the *Yi* and *Dong* use them differently, i.e. the fruits of *L. chinense* are for bleeding gums, while the whole plant as antipruritic drug. They were also used as medicinal food by the *Miao* and *Yi*.

3.2.4 Comparison of traditional uses with recent pharmacological studies

Different Lycium species, foremost L. barbarum and L. chinense, were phytochemically analyzed and hundreds of compounds were isolated and identified (Qian, et al., 2017). Bioactivities and pharmacological effects of crude extracts or compounds were assessed in pharmacological studies and it turns out that many of the traditional uses are supported by these studies. For example, the anti-aging effect of Lycium (probably the whole plant of L. chinense or L. barbarum) has been recorded since Shennong's Herbal (ca. C.E. 100); recent studies demonstrated that polysaccharides, vitamins, pigments, and crude extracts of Lycium fruits are benefitting age-related lesions (Bucheli, et al., 2011; Li, et al. 2007; Kim et al., 1997; Tao, et al., 2008; Yi, et al., 2013). Use for improving eyesight was mentioned in herbals as well, and Zeaxanthin, lutein, and polysaccharides were found to have retinal protection activities (Tang, et al., 2011; Mi, et al., 2012b; Song, et al., 2012; Chu, et al., 2013; Pavan, et al., 2014). Xiaoke is a term used in ancient herbals, describing symptoms similar to present diabetes (Li, et al., 2004); Studies on root bark and fruits of L. chinense and L. barbarum found that water extract, polysaccharides, organic acids, and alkaloids have an effect on lipid metabolism and oxidative restoring of diabetic animals (Ye, et al., 2008; Li, 2007; Luo, et al., 2004). Also, an anti-fatigue and hepatoprotective effect of *Lycium* fruits and root bark has been shown recently (Alharbi, et al., 2017; Xiao, et al., 2012; He, et al., 2012; Cui, et al., 2012), and has been recorded in herbals too.

Bioactivity	Compounds, extracts, or plant	References	
	materials		
Antioxidant	Flavonoids, Polysaccharides,	Le, et al., 2007; Li & Zhou, 2007; Li, et al. 2007; Bai, et al.,	
	pigments, mixed extracts, fatty	2008; Donno, et al., 2015; Benchennouf, 2017; Chung, et al.,	
	acid	2014 ; Wang et al., 2010	
Spermatogenesis	Polysaccharides (fruit of L.	Luo, et al., 2014; Qian & Yu, 2016; Shi, et al., 2017	
	barbarum)		
Retinal protection	Zeaxanthin and/or lutein,	Tang, et al., 2011; Mi, et al., 2012b; Song, et al., 2012; Chu,	

Tab 5 General bioactivities of compounds or extracts of Lycium spp.

	polysaccharides	et al., 2013; Pavan, et al., 2014		
Hepatoprotective	Zeaxanthin dipalmitate,	Alharbi, et al., 2017; Xiao, et al., 2012; Xiao, et al., 2014a;		
	polysaccharides, betaine,	Xiao, et al., 2014b; Zhang, et al., 2010; Ahn, et, al., 2014; Ha,		
	flavonoids, fruit	et al., 2005		
Anti-aging	Fruit, polysaccharides,	Bucheli, et al., 2011; Li, et al. 2007; Kim et al., 1997; Tao, et		
	vitamins, pigments	al., 2008; Yi, et al., 2013		
Immunomodulation	Polysaccharides-protein	Zhang, et al., 2014; Tang, 2012; Chen, et al., 2012; Chen, et		
	complex, polysaccharides,	al., 2008; Chen, et al., 2009a; Chen, et al., 2009b; Gan, et al.,		
	pigments	2004		
Anti-tumor	Polysaccharides-protein	He, et al., 2012; Cui, et al., 2012; Tang, 2012; Hu, et al.,		
	complex, polysaccharides, mix	1994; Gan, et al., 2004; Liu, et al., 2000		
	extract, scopoletin and AA-2 β G			
Skin care	Polysaccharides, juice,	Reeve, et al., 2012; Liang & Zhang, 2007; Zhao, et al., 2005		
	glycoconjugate			
Anti-microbial	Lyciumoside I, AcOEt-soluble	Terauchi, et al., 1998; Lee, et al., 2005; Dong-Hyun, 2000		
	fraction			
Anti-diabetic	Water extract, polysaccharides,	Ye, et al., 2008; Song, et al., 2012; Li, et al., 2004; Li, 2007;		
	organic acids, and alkaloids	Luo, et al., 2004 ; Jia et al., 2003		
Anti-atherosclerosis	Seed oil, polysaccharides	Jiang, et al., 2007; Ma et al., 2009		
Hypotensive	Water extract, polysaccharides	Kim et al., 1997; Mi, et al., 2012a; Mi, et al., 2012b		
Neuroprotective	Water extract, polysaccharides,	Ho, et al., 2007; Chan, et al., 2007; Ho, et al., 2010; Mi, et al.,		
	alkaline extract	2013; Wang, et al., 2014		
Anti- fatigue	Polysaccharides, betaine	Wu & Guo, 2015; Kim & Baek, 2014		

Since *L. barbarum* and *L. chinense* are widely used species, most phytochemical and pharmacological studies have been focusing on the fruits and root bark of these two species. As a result, there are scientific evidences for their medical use, which in turn have been increasing again their popularity. Therefore, they have been adopted in pharmacopoeias of many countries and regions. For example, in the current Chinese pharmacopoeia (2015), there are 75 prescriptions containing fruits of *L. barbarum*. They were also allowed to be used as cosmetic materials in China. In contrast, only a few studies focused on other *Lycium* species, which are less widely used.

3.3 Lycium in current pharmacopoeias

3.3.1 Lycium in recent pharmacopoeias of the world

As sources of common herbal medicines, *Lycium* species have been incorporated into several pharmacopoeias, including China, Europe, Japan, Korea, Taiwan, UK, and Vietnam (Tab 6). *Lycium* has not been included in the pharmacopoeia of USA, Russia, Africa, Australia, Brazil, Argentina, Switzerland, Iran, and India.

Region	Pharmacopoeia	Species	Used parts	Description	Identification	Examination
China	Chinese Pharmacopoeia (2015)	L. barbarum	Fruit	Harvest, process, air dry, odour, taste, macroscopic, storage, indication	Microscopic , TLC	Loss on drying $\leq 13.0\%$, total ash $\leq 5.0\%$, water extract content $\geq 55\%$, polysaccharides $\geq 1.8\%$, betaine $\geq 0.30\%$, heavy metals
		L. barbarum/ L. chinense	Root bark	<i>Yinpian</i> ; harvest, process, odour, taste, macroscopic, storage, indication	Microscopic , TLC	Loss on drying $\leq 11\%$, total ash $\leq 11\%$, acid- insoluble ash $\leq 3\%$
EU	European Pharmacopoeia (9.0) (2016)	L. barbarum	Fruit	Dried, whole, ripe fruit	Macroscopic, microscopic, TLC	Loss on drying \leq 13%, total ash \leq 5%, extract content \geq 55%
UK	British Pharmacopoeia (2017)	L. barbarum	Fruit	Dried, whole, ripe fruit	Macroscopic, microscopic, TLC	Loss on drying \leq 13%, total ash \leq 5%, extract content \geq 55%
Japan	Japanese Pharmacopoeia (17th)(2016)	L. barbarum/ L. chinense	Fruit	Morphologic, odour, taste, storage	TLC	Foreign matters $\leq 2\%$, total ash $\leq 8\%$, acid- insoluble ash $\leq 1\%$, extract content (dilute ethanol) $\geq 35\%$
		L. barbarum/ L. chinense	Root bark	Morphologic, odour, microscopic, taste, storage	TLC	Heavy metals, arsenic, loss on drying $\leq 11.5\%$, total ash $\leq 20\%$, acid-insoluble ash $\leq 3\%$, extract content (dilute ethanol) $\geq 10\%$
Korea	Korean Pharmacopoeia	L. barbarum/ L. chinense	Fruit	Morphologic, odour, taste	TLC	Foreign matters $\leq 3\%$, total ash $\leq 6\%$, betaine $\geq 0.5\%$.

	1 •	4 1	• •	1 11
1ab 6 Lycium	records in	current pharma	acopoeias oi	the world

	(11th)(2014)	L. barbarum/	Root	Morphologic,	Colour test,	Loss on drying \leq 12%, foreign matters \leq 5%,
		L. chinense	bark	microscopic	TLC	total ash $\leq 18\%$, acid-insoluble ash $\leq 3\%$, extract content(dilute ethanol) $\geq 8\%$
	Korean Pharmacopoeia	L. barbarum/ L. chinense	Fruit	Morphologic, odour, taste	Colour test	Foreign matters \leq 3%, total ash \leq 6%, betaine \geq 0.5%.
	(9th)(2007)	L. barbarum/ L. chinense	Root bark	Morphologic, microscopic	Colour test, TLC	Loss on drying $\leq 12\%$, foreign matters $\leq 5\%$, total ash $\leq 18\%$, acid-insoluble ash $\leq 3\%$, extract content(dilute ethanol) $\geq 8\%$
Taiwan	Taiwan TCM Pharmacopoeia (2nd)(2013)	L. barbarum/ L. chinense	Fruit	Macroscopic, indication, microscopic, storage	TLC	Total ash $\leq 11\%$, acid-insoluble ash $\leq 2\%$, aflatoxin ≤ 15.0 ppb, extract content (dilute ethanol $\geq 35\%$, water $\geq 40\%$)
		L. barbarum/ L. chinense	Root bark	Macroscopic, microscopic, storage, indication	TLC	Loss on drying $\leq 14\%$, total ash $\leq 15\%$, heavy metal ≤ 10 ppm, As ≤ 6 ppm, extract content (dilute ethanol $\geq 8\%$, water $\geq 10\%$)
Vietnam	Vietnam Pharmacopoeia (4th)(2007)	L. barbarum	Fruit	Macroscopic, microscopic, process, storage, indication	TLC	Loss on drying $\leq 11.0\%$, total ash $\leq 5.0\%$, extract content $\geq 55\%$, foreign matters $\leq 1\%$
		L. barbarum/ L. chinense	Root bark	Macroscopic, microscopic, process, storage, indication	Macroscopic, microscopic, TLC	Loss on drying $\leq 11\%$, foreign matter $\leq 2\%$, total ash $\leq 11\%$
India	Ayurveda API (Vol. 6)(2008)	L. barbarum/ L. europeaum	Aerial part	Macroscopic, microscopic	TLC	Foreign matters $\leq 2\%$, total ash $\leq 15\%$, acid- insoluble ash $\leq 2\%$, extract content (dilute ethanol $\geq 4.5\%$, water $\geq 20\%$)

The fruit and/or root bark of *L. barbarum* and/or *L. chinense* are the most frequently used materials mentioned in the pharmacopoeias, although the aerial part of *L. barbarum* and *L. europeaum* are recorded by the Indian Ayurveda pharmacopoeia. The European pharmacopoeia only includes the dried fruit of *L. barbarum*.

Lycium fruits (Lycii Fructus) and Lycium root bark (Lycii Radices Cortex) are used in several regions officially, however, the quality criteria differ. Firstly, the species used as Lycii Fructus differ. Lycium chinense is accepted by the pharmacopoeias of Japan, Korea, and Taiwan, but not included in the pharmacopoeias of China, Europe, UK, and Vietnam; while they are not morphologically distinguishable, practically, both of them are consumed widely. Secondly, the descriptions are different. Indications are only included in pharmacopoeias of China, Taiwan, and Vietnam; macroscopic and microscopic traits are included to different degrees. Thirdly, the identification techniques differ. Colour test as primary identification tool, which could be used for detecting some chemical groups, is only used by the Korean pharmacopoeia; TLC, which is much more specificity based on chemical fingerprint and sufficient for species differentiation, is used widely. However, it was not included in the Korean pharmacopoeia until 2012. Lastly, the quality examination indexes and their thresholds differ as well. While betaine, a bioactive compound in *Lycii Fructus*, is used as index in the pharmacopoeia of China and Korea only, contents of polysaccharides are exclusively mentioned in the Chinese one.

3.3.2 Lycium in Chinese pharmacopoeias

Since 1949, there have been 10 editions of the Chinese pharmacopoeia (Chinese Pharmacopoeia Commission, 1953, 1963, 1977, 1985, 1990, 1995, 2000, 2005, 2010, 2015). *Lycium* species described in the different editions are shown in Table 7.

Year/	species	Used	Description	Identification	Examination
edition		part			
1953	NM	NM	NM	NM	NM
1963	L. barbarum/	Fruit	Harvest, process, odour,	Macroscopic	NM
	L. chinense		taste, indications, storage		
	L. chinense	Root	Harvest, process, odour,	Macroscopic	NM
		bark	taste, indications, storage		
1977	L. barbarum	Fruit	Harvest, process, odour,	NM	NM
			taste, macroscopic,		INIVI
			indications, storage		
	L. barbarum/	Root	Harvest, process, odour,	Microscopic	NM
	L. chinense	bark	taste, indications, storage		
1985	L. barbarum	Fruit	Harvest, process, odour,	NM	Foreign matter $\leq 1\%$
			taste, macroscopic,		
			indications, storage		
	L. barbarum/	Root	Harvest, process, odour,	Microscopic	NM
	L. chinense	bark	taste, macroscopic,		
			indications, storage		
1990	L. barbarum	Fruit	Harvest, process, odour,	NM	Foreign matter $\leq 1\%$
			taste, macroscopic,		
			indications, storage		
	L. barbarum/	Root	Harvest, process, odour,	Microscopic	Total ash $\leq 11\%$
	L. chinense	bark	taste, macroscopic,		
			indications, storage		
1995	L. barbarum	Fruit	Harvest, process, sun dry	NM	Foreign matter $\leq 2\%$

Tab 7 Lycium records in	Pharmacopoeias	of China
-------------------------	----------------	----------

	L. barbarum/ L. chinense	Root bark	or air dry, odour, taste, macroscopic, indications, storage Harvest, process, odour, taste, macroscopic,	Microscopic	Total ash $\leq 11\%$
2000	L. barbarum	Fruit	indications, storage Harvest, process, air dry, odour, taste, macroscopic, indications, storage	TLC	Loss on drying \leq 13.0%, total ash \leq 5.0%, foreign matters \leq 0.5%
	L. barbarum/ L. chinense	Root bark	Harvest, process, odour, taste, macroscopic, indications, storage	Microscopic, TLC	Total ash $\leq 12\%$
2005	L. barbarum	Fruit	Harvest, process, air dry, odour, taste, macroscopic, indications, storage	Microscopic, TLC	Loss on drying \leq 13.0%, total ash \leq 5.0%, water extract content \geq 55%, polysaccharides \geq 1.8%, betaine \geq 0.30%
	L. barbarum/ L. chinense	Root bark	Harvest, process, odour, taste, macroscopic, indications, storage	Microscopic	Total ash $\leq 11\%$
2010	L. barbarum	Fruit	Harvest, process, air dry, odour, taste, macroscopic, indications, storage	Microscopic, TLC	Loss on drying \leq 13.0%, total ash \leq 5.0%, water extract content \geq 55%, polysaccharides \geq 1.8 %, betaine \geq 0.30%, heavy metals
	L. barbarum/ L. chinense	Root bark	Harvest, process, odour, taste, macroscopic, indications, storage	Microscopic, TLC	Loss on drying \leq 14%, total ash \leq 10%, acid-insoluble ash \leq 3%
2015	L. barbarum	Fruit	Harvest, process, air dry, odour, taste, macroscopic, indications, storage	Microscopic, TLC	Loss on drying \leq 13.0%, total ash \leq 5.0%, water extract content \geq 55%, polysaccharides \geq 1.8%, betaine \geq 0.30%, heavy metals
	L. barbarum/ L. chinense	Root bark	Harvest, process, odour, taste, macroscopic, indication, storage	Microscopic, TLC	Loss on drying \leq 11%, total ash \leq 11%, acid-insoluble ash \leq 3%

Lycium was not included in the first edition of the Chinese pharmacopoeia which was published in 1953. While in 1963 *L. barbarum* and *L. chinense* were mentioned for their fruits and *L. chinense* for its root bark. This changes afterwards and *L. barbarum* was documented for its fruits while both, *L. chinense* and *L. barbarum* were used for their root barks.

The descriptions of *Lycii Fructus* and *Lycii Radices Cortex* of all editions were similar, but macroscopic traits became more and more detailed over time. Identification and examination indexes, however, changed greatly. In the 1963 edition, the identification was based on macroscopic traits only, later, microscopic, total ash, TLC, loss on drying, impurities, contents of extracts, acid-insoluble ash, and heavy metals

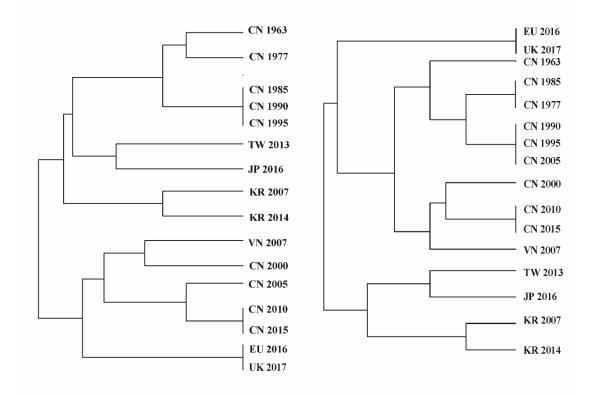
were included in succession. The development of pharmacopoeial monographs indicates the progress of quality control of herbal medicines.

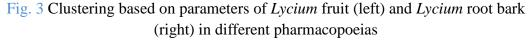
Besides the pharmacopoeia, there are still some regional medicinal criteria which are published by provinces of China. Since the environments and the customs may differ among provinces, the records are diverse. For example, in *Ningxia*, the pedicel of the fruit and leaves of *L. barbarum* are officially used; in *Xinjiang*, the fruit of *L. dasystemum* has been accepted; in *Gansu*, the root bark of *L. truncatum* has been an official source of *Lycii Radices Cortex* (Li, 2001).

Accordingly, in China the quality criteria of *Lycii Fructus* and *Lycii Radices Cortex* have experienced notable developments over time, and they vary by geographic regions.

3.3.3 Comparison of Lycium records among pharmacopoeias

As demonstrated above, the fruits and/or root bark were adopted by pharmacopoeias of many countries and regions, as well as Chinese pharmacopoeias of different times; however, the descriptions and quality requirements were different. In order to understand the relationship of these pharmacopoeias, we extracted the parameters which were used for the identification of *Lycium*. The Indian Ayurveda pharmacopoeia was not included as it describes the aerial parts of the plant as a medicine, and the Chinese pharmacopoeia 1953 was excluded since it does not record *Lycium*. The results are shown in Fig. 3.





By the parameters of fruit, pharmacopoeias are firstly categorized into two groups:

those of Taiwan, Japan, and Korea are with the earlier editions of Chinese pharmacopoeia, while European pharmacopoeia 9.0 (shown as EU 2016), British Pharmacopoeia 2017 (UK 2017, which is the same as EU 2016), and Vietnam pharmacopoeia IV (shown as VN 2007) are similar to the later editions of Chinese pharmacopoeias (2000 - 2015). The difference between KR 2007 and KR 2014 is that the later includes TLC as an identification technique, and they have a lower similarity with others. Pharmacopoeia of Taiwan and Japan are closely related and are separated from the earlier Chinese editions. The clustering also shows the development of Chinese pharmacopoeias over time: the ones before 2000 are separated from the ones since 2000; the reason is probably that the later include more examination items such as moisture and total ash.

By the data of root bark, EU 2016 and UK 2017 are separated from others since it does not adopt root bark. Pharmacopoeias of Taiwan, Japan, and Korea are in the same branch excluded from the Chinese ones. Like the result from the fruit, pharmacopoeias of Taiwan and Japan are again in the same group; VN 2007 is similar to the later Chinese ones since 2000 (except for the 2005 edition). If we consider the Chinese ones, the development is also presented by the clustering. However, the one of 2005 is grouped with the earlier ones; this may be because TLC was omitted.

Accordingly, the clustering is a practical tool to study the development of pharmacopoeia over time, as well as to reveal the relationship among pharmacopoeias of different regions.

4 Discussion

According to our study, 35 out of 97 *Lycium* species worldwide have been recorded to be used as food and / or medicine. The species use ratio in the Americas is rather low, maybe because there are many species available there. Alternatively, it would be worth to investigate the abundance of different species in the relevant regions in order to better understand the potential access to these resources. The thorny *Lycium* species are generally ignored. In order to make better use of less-used *Lycium* species, phytochemical and pharmacological studies are needed.

Only *L. barbarum* and *L. chinense* have been transformed into globally traded commodities and are marketed worldwide as a "super food". In China, based on the Chinese name "枸杞" their use can be traced back over the last two millennia. However, identification of the plant species and plant parts used is often not possible with certainty. Nevertheless, the use of *Lycium* fruits for anti-aging, improving eyesight and nourishing can be traced back at least C.E. 500 in *Mingyi Bielu*, and these usages still continue until today in Chinese medicine.

The diversity of plant usages offers opportunities for the development of new food and or medicine products. However, challenges for the quality control will have to be overcome. According to our study, different parts of *Lycium* species are used, and both of the botanical resources and traditional knowledge are primary materials for developing traditional herbal products (Jütte, et al., 2017; Tu, 2015; Ngo, et al., 2013). On the other hand, those differences set obstacles with regards to the quality control of the products, and the quality criteria differ greatly among regions. Along with the popularity of the fruits of *L. barbarum* and *L. chinense*, they become global consumables. However, almost all the goji are produced in China, and the exporters have to adjust their products to meet the diverse quality requirements of different regions; the different quality criteria among regions will probably obstruct the international trading. Therefore, a relative uniform quality criterion is recommended.

In general, recent pharmacological findings on *L. barbarum* and *L. chinense* largely support traditional uses as described in ancient herbals. Especially polysaccharides, zeaxanthin dipalmitate, vitamins, betaine, and mixed extracts were reported to be responsible for anti-aging, improving eyesight, anti-fatigue effects. It is obvious that detailed pharmacognostical studies lay a solid foundation for the wide acceptance of the plants and their products. Therefore, researches also need to focus on those less well-studied species but with interesting biological activities (Yao, et al., 2011; Qian, et al., 2017) as potential new sources of (healthy) foods or medicines. Due to the complexity of herbal preparations, quality control using only few chemical indicators is insufficient. Instead, the metabolomic approaches need to be developed (Donno, et al., 2016).

Historical documentary evidences are good basis for ethnobotanical study (Heinrich, et al., 2006; Heinrich, et al., 2012; Jütte, et al., 2017). The historical continuity of Chinese medical herbals showcase the evolution of peoples' medical knowledge and offer ideas for treatment options for current diseases. In this study, the use history of *Lycium* in China was mapped out using the herbals, and some of the reported effects involved, such as anti-aging, retinal protection, and anti-fatigue, have been demonstrated experimentally. However, there are gaps between the descriptions in Chinese herbals and modern concepts: 1) the species are often not properly described as most of them were not written by botanists but doctors; 2) the terms of diseases and the description of symptoms are difficult to understand because of the difference of medical concepts; 3) the herbals contain historical "clinical data" and both the right and inaccurate information are included. As a result, the herbals are important sources of medicinal and nutritional researches, but they need to be used dialectically.

5 Conclusions

A comprehensive understanding of a species' characteristics, which includes taxonomy, geographic distribution, traditional use, phytochemistry, pharmacology, knowledge evolution, and quality control, is indispensable for finding new sources for food and/or medicine. This article highlights the need for a very sound understanding of the multi-contextual basis of what is commonly termed a species 'traditional use'. The research approach used had to be transdisciplinary and the integration of historical, modern ethnobotanical, botanical, phytochemical and pharmacological data has enabled a much more detailed understanding of the genus as a whole and its wider potential. It also highlights that the focus so far has only been on two species and that the genus can potentially yield a wide range of other products with different properties.

This research has relied heavily on historical documentary evidences and such sources are good starting points for ethnopharmacological studies. In the present work, a set of time-continuous historical herbals of Chinese medicine generated a database on its usage and has allowed us to better understand the evolution of knowledge about *Lycium*. Hopefully, this ethnobotanical review incorporating both space and time dimensions will serve as a model for studying traditional food or medicine plants.

Author contributions

All authors developed the concept for the study; R. Yao conducted the literature survey and drafted the paper. C.S. Weckerle and M. Heinrich supervised the work, and revised the manuscript.

Acknowledgements

This work was financially supported by the Chinese Government Scholarship (No. 201306910001) and the Claraz Schenkung. We would like to thank Prof. Dr. Yong Peng, Dr. Franz Huber, Ms. Xiaolei Zhang, Mr. Yu Chen, and Mr. Zhengming Yang, for their kind support of this project.

References

- Abdennacer B., Karim M., Nesrine R., Mouna, D., Mohamed, B., 2015. Determination of phytochemicals and antioxidant activity of methanol extracts obtained from the fruit and leaves of Tunisian *Lycium intricatum* Boiss. Food Chem., 174: 577-584.
- Abouri, M., El Mousadik, A., Msanda, F., Boubaker, H., Saadi, B., Cherifi, K., 2012. An ethnobotanical survey of medicinal plants used in the Tata Province, Morocco. Int. J. Med. Plants Res., 1(7), 99-123.
- Ahn, M., Park, J.S., Chae, S., Kim, S., Moon, C., Hyun, J.W., Shin, T., 2014. Hepatoprotective effects of *Lycium chinense* Miller fruit and its constituent betaine in CCl₄-induced hepatic damage in rats. Acta Histochem., 116(6): 1104-1112.
- Alharbi B.K., Mousa H.M., Ibrahim Z.H., El-Ashmawy I.M., 2017. Hepatoprotective effect of methanolic extracts of *Prosopis farcta* and *Lycium shawii* against carbon tetrachloride-induced hepatotoxicity in rats. J. Biol. Sci., 17: 35-41.
- Ali, A., 1964. Medicinal Plants of Iraq 15. Iraq Ministry of Agriculture, Baghdad.
- Ali, S.I., 1980. Flora of Pakistan. Pakistan Agricultural Research Council, Islamabad.
- Alkuwari A.D., Al-Naemi M.Y., Vito P., Stilo, R., Ahmed, A.T., Naemi, A.H., 2012. Biological activities of Lycium shawii Leaves Extract. Int. J. Pharm. Biol. Sci. Arch., 3(3): 697-700.
- Al-Quran S., Ethnobotany of folk medicinal aquatic plants in Jordan, Bot. Rev. 73 (1), 2007, 51-65.
- Amagase, H., 2010. Comparison of *Lycium barbarum*-containing liquid dietary supplements to caffeinated beverages on energy/caloric metabolism activity and salivary adrenocortical hormone levels in healthy human adults. FASEB J., 24(S1), 540-553.
- Amagase, H., Farnsworth, N.R., 2011. A review of botanical characteristics, phytochemistry, clinical relevance in efficacy and safety of *Lycium barbarum* fruit (Goji). Food Res. Int., 44(7), 1702-1717.

- Arenas P., Scarpa G.F., 2007. Edible wild plants of the chorote Indians, Gran Chaco, Argentina. Bot. J. Linn. Soc., 153(1): 73-85.
- Arnold, T.H., Prentice, C.A., Hawker,L.C., Snyman, E.E., Tomalin, M., Crouch, N.R., Pottas-Bircher, C., 2002. Medicinal and magical plants of southern Africa: an annotated checklist. National Botanical Institute. pp: 129-130.
- Auda, M. A., 2011. An ethnobotanical uses of plants in the Middle Area, Gaza Strip, Palestine. Adv. Environ. Biol., 5(11), 3681-3688.
- Azadi, N, Nazeri, V, Shoushtari, A, Osaloo, S.K., 2007. *Lycium dasystemum* Pojark.(Solanaceae), a new record from Iran. Iran. J. Bot, 13(2), 109-111.
- Bai, H., Zhou, Z., Du H., Xu, Q., 2008. Study on Free Radical Scavenging Activity of M ethanol Extract from the Leaf of *Lycium ruthenicum* Murr. *Lishizhen* Med. Mater. Med. Res., 19(2), 326-327.
- Ballabh, B., Chaurasia, O. P., Ahmed, Z., Singh, S.B., 2008. Traditional medicinal plants of cold desert Ladakh--used against kidney and urinary disorders. J. Ethnopharmacol., 118(2), 331-339.
- Benchennouf, A., Grigorakis, S., Loupassaki, S., Kokkalou, E., 2017. Phytochemical analysis and antioxidant activity of *Lycium barbarum* (Goji) cultivated in Greece. Pharm. Biol., 55(1), 596-602.
- Boulila A, Bejaoui A., 2015. *Lycium intricatum* Boiss.: An unexploited and rich source of unsaturated fatty acids, 4-desmethylsterols and other valuable phytochemicals. Lipids Health Dis., 14(1), 59.
- Boullard B., 2001. Plantes médicinales du monde réalités et croyance. Paris Editions Estem, Paris.
- British Pharmacopoeia Commision, 2017. British Pharmacopoeia (Vol. 4). (London, UK). pp: 91-92.
- Bucheli P., Vidal K., Shen L., 2011. Goji berry effects on macular characteristics and plasma antioxidant levels. Optometry Vision Sci., 88(2), 257-262.
- Buck M,, Hamilton C., 2011. The Nagoya Protocol on access to genetic resources and the fair and equitable sharing of benefits arising from their utilization to the Convention on Biological Diversity. Rev. Eur. Comp. Int. Environ., 20(1): 47-61.
- Chan, H.C., Chang, R.C.C., Ip, A.K.C., Chiu, K., Yuen, W.H., Zee, S.Y., So, K.F., 2007. Neuroprotective effects of *Lycium barbarum* L. on protecting retinal ganglion cells in an ocular hypertension model of glaucoma. Exp. Neurol., 203(1), 269-273.
- Chang, R.C.C., So K.F., 2015. Lycium Barbarum and Human Health. Springer, Dordrecht.
- Chen, C.R., 1935. Zhongguo Yaoxue Da Cidian 1. Shanghai Shuju Press, Shanghai.
- Chen, J.M., 1988. Bencao Mengquan. People's Health Press, Beijing.
- Chen, J.R., Li, E.Q., Dai, C.Q., Yu, B., Wu, X.L., Huang, C.R., Chen, X.Y., 2012. The inducible effect of LBP on maturation of dendritic cells and the related immune signaling pathways in hepatocellular carcinoma (HCC). Curr. Drug Deliv., 9(4), 414-420.
- Chen, Q.R., 1985. Collection of Rare Medical Books 2: Bencao Cuoyao. Shanghai Sci & Tech Press, Shanghai.
- Chen, S.D., 2008. Bencao Xinbian. China TCM Press, Beijing.
- Chen Z., Tan B.K.H. and Chan S.H., Activation of T lymphocytes by polysaccharide–protein complex from Lycium barbarum L, Int. Immunopharmacol. 8 (12), 2008, 1663–1671.
- Chen, Z., Lu, J., Srinivasan, N., Tan, B.K.H., Chan, S.H., 2009a. Polysaccharide-protein complex from *Lycium barbarum* L. is a novel stimulus of dendritic cell immunogenicity. J. Immunol., 182(6), 3503-3509.
- Chen, Z., Soo, M.Y., Srinivasan, N., Tan, B.K.H., Chan, S.H., 2009b. Activation of macrophages by polysaccharide-protein complex from *Lycium barbarum* L. Phytother. Res., 23(8), 1116-1122.
- Chermat, S., Gharzouli, R., 2015. Ethnobotanical study of medicinal flora in the North East of Algeria-An empirical knowledge in Djebel Zdimm (Setif). J. Mater. Sci. Eng, 5(1-2): 50-59.
- Cherouana S, Touil A, Rhouati S. Two flavonoid glycosides from Lycium arabicum. Chem. Nat. Compd.,

2013, 49(5): 930-931. Chinese Pharmacopoeia Commission, 1963. Chinese Pharmacopoeia (Vol. 1), The Commercial Press, Beijing, pp: (98, 196-197).

- Chinese Pharmacopoeia Commission, 1977. Chinese Pharmacopoeia (Vol. 1). People's Health Press, Beijing, pp: (201-202, 402).
- Chinese Pharmacopoeia Commission, 1985. Chinese Pharmacopoeia (Vol. 1). People's Health Press & Chemical Industrial Press, Beijing, pp: (96-97, 199).
- Chinese Pharmacopoeia Commission, 1990. Chinese Pharmacopoeia (Vol. 1). People's Health Press & Chemical Industrial Press, Beijing, pp: (99, 204).
- Chinese Pharmacopoeia Commission, 1995. Chinese Pharmacopoeia (Vol. 1) People's Health Press & Chemical Industrial Press, Beijing, pp: (100, 202).
- Chinese Pharmacopoeia Commission, 2000. Chinese Pharmacopoeia (Vol. 1). Chemical Industrial Press, Beijing, pp: (93, 202-203).
- Chinese Pharmacopoeia Commission, 2005. Chinese Pharmacopoeia (Vol. 1). Chemical Industrial Press, Beijing, pp: (82, 174).
- Chinese Pharmacopoeia Commission, 2010. Chinese Pharmacopoeia (Vol. 1). China Medical Science Press, Beijing, pp: (115, 232-233).
- Chinese Pharmacopoeia Commission, 2015. Chinese Pharmacopoeia (Vol. 1). China Medical Science Press, Beijing, pp: (124, 249).
- Chu, P. H., Li, H.Y., Chin, M.P., So, K.F., Chan, H.H., 2013. Effect of *Lycium barbarum* (wolfberry) polysaccharides on preserving retinal function after partial optic nerve transection. PloS One, 8(12), e81339.
- Chung, I.M., Ali, M., Praveen, N., Yu, B.R., Kim, S.H., Ahmad, A., 2014. New polyglucopyranosyl and polyarabinopyranosyl of fatty acid derivatives from the fruits of *Lycium chinense* and its antioxidant activity. Food Chem., 151, 435-443.
- Clarke, P.A., 1998. Early Aboriginal plant foods in southern South Australia. In proceedings of the nutrition society of Australia (Vol. 22). Nutrition Society of Australia, St Leonards, pp: 16-20.
- Committee on Chinese Medicine and Pharmacy, 2013. Taiwan TCM Pharmacopoeia. Ministry of Health and Welfare, Taipei, pp: 90-91, 163.
- Conservatory and Botanical Garden of Geneva and South African National Biodiversity Institute, 2017. African Plant Database, version 3.4.0. [dataset]">http://www.ville-ge.ch/musinfo/bd/cjb/africa/>[dataset].
- Crosswhite, F.S., 1981. Desert plants, habitat and agriculture in relation to the major pattern of cultural differentiation in the O'odham people of the Sonoran desert. Desert plants, 47-76.
- Cui, B., Chen, Y., Liu, S., Wang, J., Li, S., Wang, Q., Li, S., Chen, M., Lin, X., 2012. Antitumour activity of *Lycium chinensis* polysaccharides in liver cancer rats. Int. J. Biol. Macromol., 51(3), 314-318.
- Dafni, A., Yaniv, Z., 1994. Solanaceae as medicinal plants in Israel. J. Ethnopharmacol., 44(1), 11-18.
- Dahech, I., Farah W., Trigui, M, Hssouna, A.B., Belghith, H., Belghith, K.S., Abdallah, F.B., 2013. Antioxidant and antimicrobial activities of *Lycium shawii* fruits extract. Int. J. Biol. Macromol., 60, 328-333.
- Deeb, T., Knio, K., Shinwari, Z. K., Kreydiyyeh, S., Baydoun, E., 2013. Survey of medicinal plants currently used by herbalists in Lebanon. Pak. J. Bot., 45(2), 543-555.
- Department of Ayush New Delhi, 2008. Ayurveda Pharmacopoeia of India (Vol. 6), pp: 113-114.
- Dhar, P., Tayade, A., Ballabh, B., Chaurasia, O.P., Bhatt, R.P., Srivastava, R.B., 2011. Lycium ruthenicum Murray: A less-explored but high-value medicinal plant from trans-Himalayan cold deserts of Ladakh, India. Plant Arch., 11(2), 583-586.

Dimaer, D., 1986. Jingzhu Bencao. Shanghai Sci & Tech Press, Shanghai, pp: 66.

- Donno, D., Beccaro, G.L., Mellano, M.G., Cerutti, A.K. and Bounous, G., 2015. Goji berry fruit (*Lycium* spp.): antioxidant compound fingerprint and bioactivity evaluation. J Func. Foods, 18, 1070-1085.
- Donno, D., Boggia, R., Zunin, P., Cerutti, A.K., Guido, M., Mellano, M.G., Prgomet, Z., Beccaro, G.L., 2016. Phytochemical fingerprint and chemometrics for natural food preparation pattern recognition: an innovative technique in food supplement quality control. J. Food Sci. Technol., 53(2), 1071-1083.
- Du, W.X., 1975. Yao Jian. People's Health Press, Beijing.
- Duke J. A., 2002. Handbook of medicinal herbs (2nd edition). CRC Press, Florida.
- eFloras, 2017. http://www.efloras.org[dataset]
- El-Ghazali, G.E., Al-Khalifa, K.S., Saleem, G.A., Abdallah, E. M., 2010. Traditional medicinal plants indigenous to Al-Rass province, Saudi Arabia. J. Med. Plants Res., 4(24), 2680-2683.
- El-Hamrouni, A., 2001. Conservation des zones humides littorales et des écosystèmes côtiers du Cap-Bon. Rapport de diagnostic des sites, partie relative à la flore et à la végétation. Med Wet et Coast, République Tunisienne.
- El-Mokasabi, F.M., 2014. Floristic composition and traditional uses of plant species at Wadi Alkuf, Al-Jabal Al-Akhder, Libya. American-Eurasian J. Agric. Environ. Sci., 14(8): 685-697.
- University of Toyama, ETHMEDmmm, 2016. The Data Base of Ethno-medicines in the world. <<u>http://ethmed.u-toyama.ac.jp>[dataset]</u>
- European Directorate for the Quality of Medicines, 2016. European pharmacopoeia 9.0, pp: 1263-1264.
- EuroPlusMed PlantBase, 2011. < http://ww2.bgbm.org/>[dataset]
- FEIS, 2016. Fire Effects Information System. Syntheses about fire ecology and fire regimes in the United States.< http://www.feis-crs.org/feis/>[dataset]
- Flora of Argentina, 1992. [dataset]">http://www.floraargentina.edu.ar/>[dataset]
- Flora of China, 1994(Vol. 17). [dataset]">http://foc.eflora.cn/>[dataset]
- Flora of China Editorial Committee, 1994. Flora of China (Vol. 67). Science Press/Missouri Botanical Garden Press, Beijing/St. Louis, pp: 8-18.
- Flora of Israel, 2017. <http://flora.org.il/plants/>[dataset]
- Flora of North America, 2009. [dataset]">http://luirig.altervista.org/flora/taxa/north-america.php>[dataset]
- Fratkin, E., 1996. Traditional medicine and concepts of healing among Samburu pastoralists of Kenya. J. Ethnobiol., 16, 63-98.
- Fukuda, T., 2001. Phylogeny and biogeography of the genus *Lycium* (solanaceae): inferences from chloroplast DNA sequences. Mol. Phylogenet. Evol., 19(2), 246-258.
- Gairola S., Sharma J., Bedi Y.S., 2014. A cross-cultural analysis of Jammu, Kashmir and Ladakh (India) medicinal plant use. J. Ethnopharmacol., 155(2): 925-986.
- Gan, L., Zhang, S.H., Yang, X. L., Xu, H.B., 2004. Immunomodulation and antitumor activity by a polysaccharide–protein complex from *Lycium barbarum*. Int. Immunopharmacol., 4(4), 563-569.
- Gao, H., 1980. The Book of Songs with Annotation. Shanghai Ancient Book Press, Shanghai.
- Gaweesh A., Sengab A.E.N.B., El-Hefnawy H.M., Osman S.M., Abdou A.M., 2015. Phytoconstituents, cytotoxic, antioxidant and hepatoprotective activities of the aerial parts of *Lycium shawii* R. growing in Egypt. Med. Aromat. Plants, 4(1), 180.
- GBIF, 2017. Global Biodiversity Information Facility. GBIF Home Page. http://gbif.org [dataset]
- Ge, H., 1999. Collection of Chinese Medical Books (vol. 8). Zhongyi Guji Press, Beijing, pp: 59.
- Ge, H., 1995. Translation to Baopuzi Inner Chapter. Guizhou People's Press, Guizhou, pp: 262.
- Ghasemi, P.A., Momeni, M., Bahmani, M., 2013. Ethnobotanical study of medicinal plants used by Kurd tribe

in Dehloran and Abdanan districts, Ilam province, Iran. Afr. J. Tradit. Complement. Altern. Med., 10(2), 368-385.

Ghazanfar S.A., Handbook of Arabian Medicinal Plants, 1994, CRC press; Florida.

- Ha, K.T., Yoon, S.J., Choi, D.Y., Kim, D.W., Kim, J.K., Kim, C.H., 2005. Protective effect of *Lycium chinense* fruit on carbon tetrachloride-induced hepatotoxicity. J. Ethnopharmacol., 96(3), 529-535.
- Hassan-Abdallah, A., Merito, A., Hassan, S., Aboubaker, D., Djama, M., Asfaw, Z., Kelbessa, E, 2013. Medicinal plants and their uses by the people in the Region of Randa, Djibouti. J. Ethnopharmacol., 148(2), 701-713.
- He, N., Yang, X., Jiao, Y., Tian, L., Zhao, Y., 2012. Characterisation of antioxidant and antiproliferative acidic polysaccharides from Chinese wolfberry fruits. Food Chem., 133(3), 978-989.
- Heinrich M., Kufer J., Leonti M. and Pardo-de-Santayana M., Ethnobotany and ethnopharmacology-Interdisciplinary links with the historical sciences, J. Ethnopharmacol. 107 (2), 2006, 157–160.
- Heinrich M., Barnes J., Gibbons S. and Williamson E.M., Fundamentals of Pharmacognosy and Phytotherapy E-Book, 2012, Elsevier Health Sciences.Heywood, V.H., 2011. Ethnopharmacology, food production, nutrition and biodiversity conservation: towards a sustainable future for indigenous peoples. J. Ethnopharmacol., 137(1), 1-15.
- Hitchcock, C.L.,1932. A monographic study of the genus *Lycium* of the western hemisphere. Ann. .Missouri. Bot. Gard., 19, 179-374.
- Ho, Y.S., Yu, M.S., Lai, C.S.W., So, K.F., Yuen, W.H., Chang, R.C.C., 2007. Characterizing the neuroprotective effects of alkaline extract of *Lycium barbarum* on β-amyloid peptide neurotoxicity. Brain Res., 1158, 123-134
- Ho, Y.S., Yu, M.S., Yang, X.F., So, K.F., Yuen, W.H., Chang, R.C.C., 2010. Neuroprotective effects of polysaccharides from wolfberry, the fruits of *Lycium barbarum*, against homocysteine-induced toxicity in rat cortical neurons. J. Alzheimer's Dis., 19(3), 813-827.
- Hodgson, W.C., 2001. Food plants of the Sonoran Desert. University of Arizona Press, Arizona.
- Hu, Q., Gao, T., Zhao, C., Zhang, Y., Xie, J., Sheng, L., Liu, M., 1994. The effect of Active components of *Lycium barbarum* and Garlic (LB-GO) on the synthesis of DNA and ultrastructure of U14 cervix cancer cells in mice. Chinese J. Cancer Res., 6(4), 266-273.
- Hu, S.H., 2009. Yinshan Zhengyao. China TCM Press, Beijing.
- IPNI, 2015, The International Plant Names Index. [dataset]">http://www.ipni.org/>[dataset]
- Iwu, M.M., 2014. Handbook of African medicinal plants. CRC press, Florida.
- Jamous, R.M., Zaitoun, S.Y.A., Husein, A.I., Qasem, I.B., Ali-Shtayeh, M.S., 2015. Screening for biological activities of medicinal plants used in traditional Arabic Palestinian herbal medicine. European J. Med. Plants, 9(1), 1-13.
- Japanese Pharmacopoeia Editorial Committee, 2016. Japanese Pharmacopoeia (17th). Tokyo: Ministry of Health, Labour and Welfare, pp:1909-1910.
- Jeanes, J.A., 1999. Cornaceae to Asteraceae. Flora of Victoria 4, Inkata Press, Melbourne.
- Jennings, H.M., Merrell, J., Thompson, J.L., Heinrich, M., 2015. Food or medicine? The food-medicine interface in households in Sylhet. J. Ethnopharmacol., 167, 97-104.
- Jia, M.R., Li, X.W., 2005. Essentials of Chinese Ethnic Medicines. China Medical Science and Technology Press, Beijing.
- Jia, W., Gao, W., Tang, L., 2003. Antidiabetic herbal drugs officially approved in China. Phytother. Res., 17(10), 1127-1134.
- Jiang, S., 1911. Butu Bencao Beiyao 2. Zhangfuji Shuju Press, Shanghai.

- Jiang, Y.D., Cao, J., Dong, Q.Z., Wang, S.R., 2007. Anti-atherosclerosis potency by *Lycium* seed oil and its possible mechanism of PKC and MMPs. West China J. Pharm. Sci., 22(1), 9-12.
- Jütte, R, Heinrich, M, Helmstädter, A, Langhorst, J, Meng, G, Niebling, W, Pommerening, T, Trampisch, HJ. Herbal medicinal products–Evidence and tradition from a historical perspective. J. Ethnopharmacol., 207, 220-225.
- Kearney, T.H., Peebles, R.H., Howell, J.T., McClintock, E., 1960. Arizona Flora. University of California Press, California.
- Kim, N.H., Baek S.H., 2014. Effects of *Lycium chinense* Miller fruit and its constituent betaine on immunomodulation in Balb/c mice. Korean J. Environ. Agri., 33(3): 189-193.
- Kim, S.Y., Lee, K.H., Chang, K.S., Bock, J.Y., Jung, M.Y., 1997. Taste and flavor compounds in box thorn (*Lycium chinense* Miller) leaves. Food Chem., 58(4), 297-303.
- Kindscher, K., Long, Q., Corbett, S., Bosnak, K., Loring, H., Cohen, M., Timmermann, B.N., 2012. The ethnobotany and ethnopharmacology of wild tomatillos, *Physalis longifolia* Nutt., and related *Physalis* species: A review. Econ. Bot., 66(3), 298-310.
- Koleva, V., Dragoeva, A., Nanova, Z., Koynova, T., Dashev, G., 2015. An ethnobotanical study on current status of some medicinal plants used in Bulgaria. Int. J. Curr. Microbiol. Appl. Sci., 4, 297-305.
- Korea Food and Drug Administration, Korean Pharmacopoeia (9th), 2007, Shinil Publishing Company,(1058-1059).
- Korea Food and Drug Administration, 2014. Korean Pharmacopoeia (11th), Shinil Publishing Company, Seoul, pp: 1785, 1862-1863.
- Kou, Z.S., 1990. Bencao Yanyi 13. People's Health Press, Beijing, pp:84-85.
- Le, K., Chiu, F., Ng, K., 2007. Identification and quantification of antioxidants in *Fructus lycii*. Food Chem., 105(1), 353-363.
- Lee, D.G., Jung, H.J., Woo, E.R., 2005. Antimicrobial property of (+)-lyoniresinol-3α-O-β-Dglucopyranoside isolated from the root bark of *Lycium chinense* Miller against human pathogenic microorganisms. Arch. Pharm. Res., 28(9), 1031-1036.
- Lei, X., 1985. Leigong Paozhi Lun. Jiangsu Sci & Tech Press, Jiangsu, pp: 6-7.
- Leonti, M., 2011. The future is written: Impact of scripts on the cognition, selection, knowledge and transmission of medicinal plant use and its implications for ethnobotany and ethnopharmacology. J. Ethnopharm., 134(3), 542-555.
- Leporatti M.L., Ghedira K., 2009. Comparative analysis of medicinal plants used in traditional medicine in Italy and Tunisia. J. Ethnobiol. Ethnomed., 5(1): 1.
- Lev, E., Amar, Z., 2006. Reconstruction of the inventory of *materia medica* used by members of the Jewish community of medieval Cairo according to prescriptions found in the Taylor–Schechter Genizah collection, Cambridge. J. ethnopharm., 108(3), 428-444.
- Levin, R.A. and Miller, J.S., 2005. Relationships within tribe Lycieae (Solanaceae): paraphyly of *Lycium* and multiple origins of gender dimorphism. Am. J. Bot., 92(12), 2044-2053.
- Levin R.A., Bernardello G., Whiting C., Miller, J.S., 2011. A new generic circumscription in tribe Lycieae (Solanaceae). Taxon, 60(3): 681-690.
- Levin, R.A., Blanton, J., Miller, J.S., 2009a. Phylogenetic utility of nuclear nitrate reductase: A multi-locus comparison of nuclear and chloroplast sequence data for inference of relationships among American Lycieae (Solanaceae). Mol. Phylogenet. Evol., 50(3), 608-617.
- Levin, R.A., Whelan, A., Miller, J.S., 2009b. The utility of nuclear conserved ortholog set II (COSII) genomic regions for species-level phylogenetic inference in *Lycium* (Solanaceae). Mol. Phylogenet. Evol., 53(3),

881-890.

- Li, S.Z., 1954. Compendium of Materia Medica. People's Health Press, Beijing.
- Li, W.L., Zheng, H.C., Bukuru, J., De Kimpe, N., 2004. Natural medicines used in the traditional Chinese medical system for therapy of diabetes mellitus. J. Ethnopharmacol., 92(1), 1-21.
- Li, X.L., Zhou, A.G., 2007. Evaluation of the antioxidant effects of polysaccharides extracted from *Lycium barbarum*. Med. Chem. Res., 15(9), 471-482.
- Li, X.M., 2007. Protective effect of *Lycium barbarum* polysaccharides on streptozotocin-induced oxidative stress in rats. Int. J. Biol. Macromol., 40(5), 461-465.
- Li, X.M., Ma, Y.L., Liu, X.J., 2007. Effect of the *Lycium barbarum* polysaccharides on age-related oxidative stress in aged mice. J. Ethnopharmacol., 111(3), 504-511.
- Li, Y.C., Wu, P.E., Zhou, J., 2001. Standards collection of *materia medica*. Sichuan Science and Technology Press, Chengdu, Sichuan.
- Liang, G.E., Zhang, C.W., 2007. Experimental research on the skin aging function of *Lycium barbarum* polysaccharides. Chin J. Aesthetic Med., 6, 734-736.
- Licata, M., Tuttolomondo, T., Leto, C., Virga G., Bonsangue G., Cammalleri I., Gennaro C.M., Bella L.S., 2016. A survey of wild plant species for food use in Sicily (Italy)-results of a 3-year study in four regional parks. J. Ethnobiol. Ethnomed., 12:12.
- Lim, T.K., 2012. Edible medicinal and non-medicinal plants (Vol. 6). Springer Science+ Business Media BV, New York.
- Linnaeus, C., 1753. Species Plantarum. 1: 191-192.
- Liu, C., Tseng, A., Yang, S., 2004. Chinese herbal medicine: modern applications of traditional formulas. CRC Press, Florida.
- Liu, W.T., 1956. Bencao Pinhui Jingyao. People's Health Press, Beijing, pp: 459-461.
- Liu, X.L., Sun, J.Y., Li, H.Y., Zhang, L., Qian, B.C., 2000. Extraction and isolation of active component for inhibiting PC3 cell proliferation in vitro from the fruit of *Lycium barbarum* L. China J. Chin. Mater Med., 25(8), 481-483.
- Liu, Y.H., 2002. Research on Yao's Medicine in Hu'nan. Hu'nan Sci & Tech Press, Changsha, pp: 307.
- Lu, Z.Y., 1986. Bencao Chengya Banji. People's Health Press, Beijing, pp: 46-48.
- Luo, Q., Cai, Y., Yan, J., Sun, M., Corke, H., 2004. Hypoglycemic and hypolipidemic effects and antioxidant activity of fruit extracts from *Lycium barbarum*. Life Sci., 76(2), 137-149.
- Luo, Q., Li, J., Cui, X., Yan, J., Zhao, Q., Xiang, C., 2014. The effect of *Lycium barbarum* polysaccharides on the male rats' reproductive system and spermatogenic cell apoptosis exposed to low-dose ionizing irradiation. J. Ethnopharmacol., 154(1), 249-258.
- LycieaeWeb, 2017. <http://jsmiller.people.amherst.edu/LycieaeWeb/Project_Lycieae.html> [dataset].
- Ma M., Liu G., Yu Z., Chen G., Zhang X., 2009. Effect of the *Lycium barbarum* polysaccharides administration on blood lipid metabolism and oxidative stress of mice fed high-fat diet in vivo. Food Chem., 113(4), 872-877.
- McClendon, J.F., 1921. Some American plants considered as sources of Vitamines and as parts of a diet favorable to the preservation of the teeth. J. Dental Res., 3, 279-295.
- McGregor, R.L. & Barkley, T.M., 1986. Flora of the great plains, University Press of Kansas, Kansas.
- [dataset] Medicinal Plant Names Services, 2017. URL: http://mpns.kew.org

Meng, X., 1984. Shiliao Bencao. People's Health Press, Beijing, pp:16.

Mi, X.S., Chiu, K., Van, G., Leung, J.W.C., Lo, A.C.Y., Chung, S.K., Chang, R.C.C., So, K. F., 2012a. Effect of *Lycium barbarum* polysaccharides on the expression of endothelin-1 and its receptors in an ocular

hypertension model of rat glaucoma. Neural Regen. Res., 7(9), 645-651.

- Mi, X.S., Feng, Q., Lo, A.C.Y., Chang, R.C.C., Lin, B., Chung, S.K., So, K.F., 2012b. Protection of retinal ganglion cells and retinal vasculature by *Lycium barbarum* polysaccharides in a mouse model of acute ocular hypertension. PLoS One, 7(10), e45469.
- Mi, X.S., Zhong, J.X., Chang, R.C.C., So, K.F., 2013. Research advances on the usage of traditional Chinese medicine for neuroprotection in glaucoma. J. Integr. Med., 11(4), 233-240.
- Middleditch, B.S., 2012. Kuwaiti Plants: Distribution, Traditional Medicine, Pytochemistry, Pharmacology and Economic Value **2**. Elsevier, Amsterdam.
- Miller, J.S., 2002. Phylogenetic relationships and the evolution of gender dimorphism in *Lycium* (Solanaceae). Syst. Bot., 27, 416-428.
- Miller, J.S., Kamath, A., Damashek, J., Levin, R.A., 2011. Out of America to Africa or Asia: Inference of dispersal histories using nuclear and plastid DNA and the S-RNase self-incompatibility locus. Mol. Phylogenet. Evol., 28(1), 793-801.
- Molla, E.L., Asfaw, Z., Kelbessa, E., Van Damme, P., 2011. Wild edible plants in Ethiopia: a review on their potential to combat food insecurity. Afrika Focus, 24(2), 71-121.
- Nabhan, G.P., Rea, A.M., Reichhardt, K.L., Mellink, E., Hutchinson, C.F., 1982. Papago influences on habitat and biotic diversity: Quitovac oasis ethnoecology. J. Ethnobiol., 2(2), 124-143.
- NAEB (Native American Ethnobotany Database), 2003. http://naeb.brit.org/[dataset]
- Nanjing TCM University, 2006. *Zhongyao Da Cidian* (2nd edition). Shanghai Sci & Tech Press, Shanghai, pp: 2246-2250.

ſ

- Ndithia, H., Perrin, M.R., 2006. Diet and foraging behaviour of the Rosy-faced Lovebird *Agapornis roseicollis* in Namibia. Ostrich, 77(1-2), 45-51.
- Neotropical Flora, 2017. http://hasbrouck.asu.edu/neotrop/plantae/index.php
- Newton, D.R., 2013. The Vascular Flora of the Eagletail Mountain Region. Desert Plants, 2013, 29(1): 1-52.
- Ngo, L.T., Okogun, J.I., Folk, W.R., 2013. 21st century natural product research and drug development and traditional medicines. Nat. Prod. Rep., 30(4), 584-592.

Ni, Z.M., 2005. Bencao Huiyan. Shanghai Sci & Tech Press, Shanghai, pp: 407-411.

NPGS (National Plant Germplasm System), 2016. https://npgsweb.ars-grin.gov/ dataset]

- Olmstead, R.G., Sweere, J.A., Spangler, R E., Bohs, L., Palmer, J. D., 1999. Phylogeny and provisional classification of the Solanaceae based on chloroplast DNA. Solanaceae IV, 1(1), 1-137.
- Ouhaddou, H., Boubaker, H., Msanda, F., El Mousadik, A., 2014. An ethnobotanical study of medicinal plants of the Agadir Ida Ou Tanane province (southwest Morocco). J. Appl. Biosci. 84(1), 7707-7722.
- Paradis E., Claude J. & Strimmer K. 2004. APE: analyses of phylogenetics and evolution in R language. Bioinformatics, 20: 289-290.
- Pavan, B., Capuzzo, A., Forlani, G., 2014. High glucose-induced barrier impairment of human retinal pigment epithelium is ameliorated by treatment with Goji berry extracts through modulation of cAMP levels. Exp. Eye Res., 120, 50-54.
- PFAF, 2016. Plants for a Future.< http://www.pfaf.org/>[dataset]
- Pieroni, A., Nebel, S., Quave, C., et al., 2002. Ethnopharmacology of liakra: traditional weedy vegetables of the Arbëreshë of the Vulture area in southern Italy. J. Ethnopharmacol., 81(2), 165-185.
- Potterat, O., 2010. Goji (Lycium barbarum and L. chinense): Phytochemistry, pharmacology and safety in the

perspective of traditional uses and recent popularity. Planta Med., 76(1), 7-19.

- Powell, A.M., 1988. Trees & shrubs of trans-pecos texas including big bend and guadalupe mountains national parks. Big Bend Natural History Association, Texas.
- Qian D., Zhao Y., Yang G., Huang L., 2017. Systematic review of chemical constituents in the genus *Lycium* (Solanaceae). Molecules., 22(6): 911.
- Qian, L., Yu, S., 2016. Protective effect of polysaccharides from *Lycium barbarum* on spermatogenesis of mice with impaired reproduction system induced by cyclophosphamide. Am. J. Reprod. Immunol., 76(5), 383-385.
- Quattrocchi, U., 2012. CRC world dictionary of medicinal and poisonous plants: common names, scientific names, eponyms, synonyms, and etymology (Vol. 3). CRC Press, 841-842.
- R Core Team (2017). R: A language and environment for statistical computing. R Foundation for Statistical Computing, Vienna, Austria. URL: https://www.R-project.org/.
- Reeve, V.E., Allanson, M., Arun, S.J., Domanski, D., Painter, N., 2010. Mice drinking goji berry juice (*Lycium barbarum*) are protected from UV radiation-induced skin damage via antioxidant pathways. Photoch. Photobio. Sci., 9(4), 601-607.
- Rondina, R.V., Bandoni, A.L., Coussio, J.D., 2008. Argentine medicinal species with potential analgesic activity. Dominguezia, 24(1), 47-69.
- Roth, I., Lindorf, H., 2002. South American medicinal plants: botany, remedial properties and general use. Springer Science & Business Media, Amsterdam.
- Said O, Khalil K, Fulder S, Azaizeh, H., 2002. Ethnopharmacological survey of medicinal herbs in Israel, the Golan Heights and the West Bank region. J. Ethnopharmacol., 83(3): 251-265.
- Saunders, C.F., 1920. Useful wild plants of the United States and Canada. RM McBride, New York.
- Seifu, T., 2004. Ethnobotanical and ethnopharmaceutical studies on medicinal plants of Chifra district, Afar region, North Eastern Ethiopia. Thesis, Addis Ababa University.
- Shang, Z.J., 2008. Classic of Shennong's Herbal with Annotation. Xueyuan Press, Beijing, pp: 58.
- Sher H., Alyemeni M.N., 2011. Evaluation of anti-diabetic activity and toxic potential of *Lycium shawii* in animal models. J. Med. Plants Res., 5(15): 3387-3395.
- Shi, G., Zheng, J., Wu, J., Qiao, H., Chang, Q., Niu, Y., Sun T., Li Y.X., Yu, J., 2017. Beneficial effects of *Lycium barbarum* polysaccharide on spermatogenesis by improving antioxidant activity and inhibiting apoptosis in streptozotocin-induced diabetic male mice. Food Funct., 2017, 8(3): 1215-1226.
- Soltan, M.M., Zaki, A.K., 2009. Antiviral screening of forty-two Egyptian medicinal plants. J. Ethnopharmacol., 126(1), 102-107.
- Song, M.K., Roufogalis, B.D., Huang, T.H.W., 2012. Reversal of the caspase-dependent apoptotic cytotoxicity pathway by taurine from *Lycium barbarum* (Goji Berry) in human retinal pigment epithelial cells: potential benefit in diabetic retinopathy. Evid.-Based Compl. Alt. Med., 2012, e323784.
- Song, W., Xu, Z., 2002. Sanming Shezu Minjian Yiyao. Xiamen University Press, Xiamen, pp: 231.
- Su, J., 1981. Xinxiu Bencao. Anhui Sci & Tech Press, Anhui, pp: 320.
- Su, S., 1994. Bencao Tujing. Anhui Sci & Tech Press, Anhui, pp: 356-357.
- Sun, S.M., 1998. Qianjin Fang. China TCM Press, Beijing.
- Tabaraki R., Nateghi A. and Ahmady-Asbchin S., In vitro assessment of antioxidant and antibacterial activities of six edible plants from Iran, J. Acupunct. Meridian Stud. 6 (3), 2013, 159–162.
- Tan, F., Chen, Y., Tan, X., Ma, Y., Peng, Y., 2017. Chinese Materia Medica Used in Medicinal Diets. J. Ethnopharmacol., 207(1), 40-54.
- Tang, L., Zhang, Y., Jiang, Y., Willard, L., Ortiz, E., Wark, L., Medeiros D, Lin, D., 2011. Dietary wolfberry

ameliorates retinal structure abnormalities in db/db mice at the early stage of diabetes. Exp. Biol. Med., 236(9), 1051-1063.

Tang S.W., Zhenglei Bencao, 1982, People's Health Press; Beijing, 345–347.

- Tang, W. M., Chan, E., Kwok, C. Y., Lee, Y. K., Wu, J. H., Wan, C. W., Chan, Y. R., Yu, H.P., Chan, S.W., 2012. A review of the anticancer and immunomodulatory effects of *Lycium barbarum* fruit. Inflammopharmacology, 20(6), 307-314.
- Tao, D.Y., Chen, J.J., Chen, Y., Bai, H.J., 2008. Research in the anti-senile function of *Lycium ruthenicum* Murr. pigment in mice. J. Trad. Chin. Vet. Med., 27(1), 11-13.
- Tao H.J., Mingyi Bielu, 1986, People's Health Press; Beijing, 44-45.
- Tao H.J., Bencaojing Jizhu, 1994, People's Health Press; Beijing, 228-229.
- Terauchi, M., Kanamori, H., Nobuso, M., Fukuda, S., Yahara, S., Yamasaki, K., 1998. Antimicrobial components in leaves of *Lycium chinense* Mill. Food Hyg. Safe. Sci., 39(6), 399-405.
- The Plant List, 2013. Version 1.1. (http://www.theplantlist.org/).
- Toledo B.A., Trillo C., Grilli M., Colantonio S. and Galetto L., Relationships between land-use types and plant species used by traditional ethno-medical system, Eur. J. Med. Plants 4 (9), 2014, 998–1021.
- Trabsa H., Baghiani A., Boussoualim N., Krache, I., Khennouf, S., Charef, N., Arrar, L., 2015. Kinetics of inhibition of xanthine oxidase by *Lycium arabicum* and its protective effect against oxonate-induced hyperuricemia and renal dysfunction in mice. Trop. J. Pharm. Res., 14(2): 249-256.
- Trillo C., Toledo B.A., Galetto L. and Colantonio S., Persistence of the use of medicinal plants in rural communities of the western arid Chaco, Open Comp. Med. J. 2, 2010, 80–89.
- Tu, Y.Y., 2015. Nobelprize.org. Nobel Media AB 2014. Web. 13 Jan 2016. http://www.nobelprize.org/nobel_prizes/medicine/laureates/2015/tu-lecture.html .
- Turker G, Kizilkaya B, Cevik N, Gonuz, A., 2012. Free radical scavenging activity and phenolic content of edible wild fruits from Kazdagi (Ida Mountains), Turkey. J. Med. Plants Res., 6(36): 4989-4994.
- Tutin, T.G., 1972. Flora Europaea. Cambridge University Press, Cambridge.
- University of Toyama, ETHMEDmmm, 2016. The Data Base of Ethno-medicines in the world. (http://ethmed.u-toyama.ac.jp) [dataset].
- USDA (U.S. Department of Agriculture), 1992-2016. Dr. Duke's Phytochemical and Ethnobotanical Databases.< http://phytochem.nal.usda.gov/> [data]
- Van Damme, P., 1998. Wild plants as food security in Namibia and Senegal. Springer, Amsterdam.

Ministry of Health, 2010. Vietnam Pharmacopoeia (4th), http://tudien-thuoc.rhcloud.com/duocdien.html.

- VicFlora, 2015. Flora of Victoria. (https://vicflora.rbg.vic.gov.au/) [dataset].
- Vines, R.A. 1960. Trees, shrubs, and woody vines of the Southwest. University of Texas Press, Texas.
- Wagner H., Bauer R., Melchart D., Xiao P.G., Staudingeret A., 2011. Chromatographic fingerprint analysis of herbal medicines. Springer, Berlin, pp: 511-534.
- Wang C.C., Chang S.C., Stephen Inbaraj B., Chen B.H., 2010. Isolation of carotenoids, flavonoids and polysaccharides from *Lycium barbarum* L. and evaluation of antioxidant activity. Food Chem., 120(1): 184-192.
- Wang, H.G., 1987. Tangye Bencao. People's Health Press, Beijing, pp: 143-144.
- Wang, T., Li, Y., Wang, Y., Zhou, R., Ma, L., Hao, Y., Jin, S., Du, J., Zhao, C., Sun, T., Yu, J., 2014. *Lycium barbarum* polysaccharide prevents focal cerebral ischemic injury by inhibiting neuronal apoptosis in mice. PloS One, 9(3), e90780.
- Watson, S., 1888. Contributions to American botany. In Proceedings of the American Academy of Arts and Sciences (Vol. 24). American Academy of Arts & Sciences, Massachusetts.

- Watt, J.M., Breyer-Brandwijk, M.G., 1962. The medicinal and poisonous plants of Southern and Eastern Africa : being an account of their medicinal and other uses, chemical composition, pharmacological effects and toxicology in man and animal. Livingstone, London. pp: 961.
- Watt, J.M., Warmelo, N.V., 1930. The medicines and practice of a Sotho doctor. Bantu Studies, 4(1), 47-63.
- Wolfe D., Superfoods: the Food and Medicine of the Future, 2010, North Atlantic Books; California.
- Wu M., Guo L., 2015. Anti-fatigue and anti-hypoxic effects of *Lycium barbarum* polysaccharides. International Conference on Advances in Energy, Environment and Chemical Engineering. Atlantis Press, Hong Kong.
- Wu, P., 1987. Wu Pu's Herbal. People's Health Press, Beijing, pp: 60.
- Wu, Q.J., 1959. Zhiwu Mingshi Tukao Changbian. Commercial Press, Beijing, pp: 1063-1067.
- Xiao, J., Liong, E.C., Ching, Y.P., Chang, R.C.C., So, K.F., Fung, M.L., Tipoe, G.L., 2012. *Lycium barbarum* polysaccharides protect mice liver from carbon tetrachloride-induced oxidative stress and necroinflammation. J. Ethnopharmacol., 139(2), 462-470.
- Xiao, J., Wang, J., Xing, F., Han, T., Jiao, R., Liong, E.C., Fung, M.L., So K.F., Tipoe, G.L., 2014b. Zeaxanthin dipalmitate therapeutically improves hepatic functions in an alcoholic fatty liver disease model through modulating MAPK pathway. PloS one, 9(4), e95214.
- Xiao, J., Xing, F., Huo, J., Fung, M.L., Liong, E.C., Ching, Y.P., Xu, A., Chang, R.C.C., So K.F., Tipoe, G.L., 2014a. *Lycium barbarum* polysaccharides therapeutically improve hepatic functions in non-alcoholic steatohepatitis rats and cellular steatosis model. Sci. Rep., 4, 5587.
- Xiao, P.G., 2002. Xinbian Zhongyao Zhi(Vol. 2). Chemical Industry Press, Beijing, pp: 482-486
- Xie, J.H., Tang, W., Jin, M.L., Li, J.E., Xie, M.Y., 2016. Recent advances in bioactive polysaccharides from *Lycium barbarum* L., *Zizyphus jujuba* Mill, *Plantago* spp., and *Morus* spp.: Structures and functionalities. Food Hydrocoll., 60, 148-160.
- Xin, T., Yao, H., Gao, H., Zhou, X., Ma, X., Xu, C., Chen, J., Han, J., Pang, X., Xu, R., Song, J.,2013. Super food *Lycium barbarum* (Solanaceae) traceability via an internal transcribed spacer 2 barcode. Food Res. Int., 54(2), 1699-1704.
- Xue, D., 2011. Analysis for the main elements and potential impacts of Nagoya Protocol. Biodivers. Sci., 19 (1), 113-119.
- Yan, X.T., 1958. Depei Bencao. Shanghai Sci & Tech Press, Shanghai, pp: 185-186.
- Yang, S.T., 1958. Bencao Shu Gouyuan. Shanghai Health Press, Shanghai, pp: 443-445.
- Yao, X., Peng, Y., Xu, L.J., Li, L., Wu, Q.L., Xiao, P.G., 2011. Phytochemical and biological studies of *Lycium* medicinal plants. Chem. Biodivers., 8(6), 976-1010.
- Ye, Z., Huang, Q., Ni, H.X., Wang, D., 2008. *Cortex Lycii Radicis* extracts improve insulin resistance and lipid metabolism in obese-diabetic rats. Phytother. Res., 22(12), 1665-1670.
- Yi, R., Liu, X.M., Dong, Q., 2013. A study of *Lycium barbarum* polysaccharides (LBP) extraction technology and its anti-aging effect. Afr. J. Tradit. Complement. Altern. Med., 10(4), 171-174.
- Yin, X.L., Fang, K.T., Liang, Y.Z., Wong, R.N., Wyha, A., 2005. Assessing phylogenetic relationships of *Lycium* samples using RAPD and entropy theory. Acta. Pharmacologica. Sinica., 26, 1217-1224.
- Yu, H.A., 1996. Tibetan Medicines of China. Shanghai Health Press, Shanghai.
- Zhang, R., Kang, K.A., Piao, M.J., Kim, K.C., Kim, A.D., Chae, S., Park, J.S., Youn, U.J., Hyun, J.W., 2010. Cytoprotective effect of the fruits of *Lycium chinense* Miller against oxidative stress-induced hepatotoxicity. J. Ethnopharmacol., 130(2), 299-306.
- Zhang, X., Li, Y., Cheng, J., Liu, G., Qi, C., Zhou, W., Zhang, Y., 2014. Immune activities comparison of polysaccharide and polysaccharide-protein complex from *Lycium barbarum* L. Int. J. Biol. Macromol.,

65, 441-445.

- Zhao, H., Alexeev, A., Chang, E., Greenburg, G., Bojanowski, K., 2005. *Lycium barbarum* glycoconjugates: effect on human skin and cultured dermal fibroblasts. Phytomedicine, 12(1), 131-137.
- *Zhonghua Bencao* Editorial Board, 1999. *Zhonghua Bencao*(Vol. 19). Shanghai Sci & Tech Press, Shanghai, pp: 267-278.
- *Zhonghua Bencao* Editorial Board, 2002. *Zhonghua Bencao*(Vol. 31). Shanghai Sci & Tech Press, Shanghai, pp: 244-245.
- *Zhonghua Bencao* Editorial Board, 2004. *Zhonghua Bencao*(Vol. 32). Shanghai Sci & Tech Press, Shanghai, pp: 295-297.
- *Zhonghua Bencao* Editorial Board, 2005a. *Zhonghua Bencao*(Vol. 33). Shanghai Sci & Tech Press, Shanghai, pp: 268-270.
- *Zhonghua Bencao* Editorial Board, 2005b. *Zhonghua Bencao*(Vol. 35). Shanghai Sci & Tech Press, Shanghai, pp: 406-408.
- Zhu, G., Du, J., Zhang, J., 2006. Medicine of Tujia. TCM Ancient Press, Beijing, pp: 380-381.
- Zhu, S., 2008. Jiuhuang Bencao with Annotation. China Agriculture Press, Beijing, pp: 277-278.

Year	Herbal Title	Used parts	Usages	Notes	Reference
Ca. C.E.	神农本草经	Unclear	Treat evil qi, heat, xiaoke, and arthralgia; physical	Flavor bitter, temperature cold	Shang, 2008
100	Shennong Bencao		strengthen, anti-aging		
	Jing				
Ca. 208-	吴普本草	Unclear	NM	With 2 names: 杞芭 qiba,羊乳	Wu, 1987
239	Wupu bencao			yangru	
Ca. 350	抱朴子	Unclear	Extend longevity	Only name mentioned	Ge, 1995
	Baopuzi				
Ca. 350	肘后备急方	Root, fruit	Anti-fatigue, deodorant and antiperspirant, mania of	Formulas included	Ge, 1999
	Zhouhou Beiji Fang		dog		
Ca. 420-	雷公炮炙论	Root, fruit	NM	Process method of root; fruit was	Lei, 1985
479	Leigong Paozhi Lun			used for processing the herb $巴 戟$	
				天bajitian	
Ca. 492-	本草经集注	Root, leaf,	Treat rheumatism, headache, evil qi, heat, xiaoke,	Root, fruit were separate.	Tao, 1994
500	Bencaojing Jizhu	stem, fruit	arthralgia; physical strengthen, anti-aging; leaf	Collecting times of root, leaf, fruit	
			porridge		

S1 *Lycium* records in Chinese herbals of all dynasties

				1	
Ca. 502-	名医别录	Root, leaf,	Rheumatism, headache, physical strengthen, anti-	Root, fruit were separate.	Tao, 1986
536	Mingyi Bielu	stem, fruit	aging, enhance yin	Collecting times of root, leaf, fruit	
659	新修本草	Root, fruit,	Treat rheumatism, headache, evil qi, heat, <i>xiaoke</i> ,	Root, fruit were separate; collecting	Su, 1981
	Xinxiu Bencao	leaf	arthralgia; physical strengthen, anti-aging; leaf	times of root, leaf, fruit	
			porridge		
682	千金翼方	Fruit, leaf,	Treat evil qi, heat, <i>xiaoke</i> , and arthralgia, eye,	Harvesting, cultivation were	Sun, 1998
	Qianjin Yifang	root,	calculus, spasm; food use, physical strengthen, anti-	included; different parts were used	
			fatigue, tooth regeneration, enhance yin	solely or in formulas	
Ca. 618-	食疗本草	Fruit, root,	Treat rheumatism, headache, evil qi, heat, <i>xiaoke</i> ,	Recipes of medicated diet, leaf	Meng, 1984
907	Shiliao Bencao	leaf	arthralgia, eye problem; physical strengthen,	juice was used on eye	
			nourish, leaf tea enhance male's sexual performance		
1062	本草图经	Leaf, fruit,	Treat rheumatism, headache, evil qi, heat, <i>xiaoke</i> ,	Plant descriptions with illustration,	Su, 1994
	Bencao Tujing	root	arthralgia, eye problem; physical strengthen	identification by morphology	
1098	证类本草	Leaf, fruit,	Treat rheumatism, headache, evil qi, heat, <i>xiaoke</i> ,	Plant descriptions with illustration,	Tang, 1982
	Zhenglei Bencao	root	arthralgia; physical strengthen, anti-aging; leaf for	identification by morphology; not	
			tea and cooking as medicated food	to be used with cheese	
1119	本草衍义	Bark, fruit,	NM	Plant description, and comments on	Kou, 1990

	Bencao Yanyi	root bark		the current use	
Ca. 1238-	汤液本草	Root	Cited the former herbals, add meridian tropism	Only the root was mentioned	Wang, 1987
1248	Tangye Bencao				
Ca.	饮膳正要	Fruit, leaf	Extend longevity, anti-aging, anti-fatigue, enhance	Fruit tea, goji wine, leaf lamb soup	Hu, 2009
1314-1320	Yinshan Zhengyao		yang by medicated diets.		
1406	救荒本草	Fruit, leaf	Fruit as food, leaf for tea	Include plant descriptions with	Zhu, 2008
	Jiuhuang Bencao			illustration	
1505	本草品汇精要	Leaf, fruit,	Treat evil qi, heat, xiaoke, and arthralgia; physical	Add incompatibility with other	Liu, 1956
	Bencao Pinhui	seedling	strengthen, anti-aging, antipyretic	drugs	
	Jingyao				
1565	本草蒙荃	Seedling,	Nourish yin and yang, protect eyesight, mind	Adulteration with honey, include	Chen, 1988
	Bencao Mengquan	fruit, root	tranquilizing, calm blood, seedling as vegetable	identification of plant	
1596	本草纲目	Leaf, fruit,	Food and medicine, Summary of earlier herbals	Summary of earlier herbals, with	Li, 1954
	Bencao Gangmu	root,		Li's personal comments.	
		flower			
		seedling,			
1598	药鉴	Fruit, root	Fruit sweet-bitter, nourish yin and yang, improve	Root bark and fruit were recorded	Du, 1975

	Yaojian	bark	eyesight and hearing, mind tranquilizing, kidney;	as 2 individual drugs separately	
			root bark bitter, calm blood, relief hectic fever		
1624	本草汇言	Fruit, root	Fruit ascending or descending, root bark descending	Summary of former herbals, with	Ni, 2005
	Bencao Huiyan	bark		formulas, lei include fruit	
				processing	
Ca. 1644-	本草撮要	Fruit, root	Fruit sweet and cold, nourish liver, root bark relief	With several compatibilities	Chen, 1985
1911	Bencao Cuoyao	bark	fever		
1647	本草乘雅半偈	Fruit, root	Treat evil qi, heat, <i>xiaoke</i> , and arthralgia; physical	With plant description, add the	Lu, 1986
	Bencao Chenya Banji	bark	strengthen, anti-aging	habit of growth and development	
1691	本草新编	Fruit, root	Fruit improves <i>yang</i> , while root bark improves <i>yin;</i>	Sweet-bitter, TCM theory was	Chen, 2008
	Bencao Xinbian	bark	the dose of root bark was demonstrated	added	
1761	得配本草	Fruit,	The compatibilities with other herbs,	Sweet, warm	Yan, 1958
	Depei Bencao	seedling	contraindications, was discussed; as medicine, tea,		
		and leaf,	and medicated diet		
		root bark			
1833	本草述钩元	Seedling,	Antipyretic, nourish, anti-fatigue, treat sores; with	Sweet, flat	Yang, 1958
	Bencao Shu Gouyuan	root, fruit	formulas, and the theory were discussed; medicine,		

			food, tea		
1848	植物名实图考	Leaf, fruit,	Tea, food, medicine use	Excerpt of herbals and dictionaries	Wu, 1959
	Zhiwu Mingshi Tukao	root			
1911	补图本草备要	Fruit, root	With illustrations of plants, by which the plant	Sweet, flat, TCM theory	Jiang, 1911
	Butu Bencaobeiyao		could not be identified; summary of before		
1935	中国药学大辞典	Fruit, root	A summary of former herbals, introduced the	Summarize the earlier by time;	Chen, 1935
	Zhongguo Yaoxue	bark	concept of scientific name, however a wrong name	Theory, recipes were included	
	Dacidian		was used		
1999	中华本草	Fruit, root	Immuno-modulatory, anti-aging, anti-cancer,	The plants and the materia medica	Zhonghua
	Zhonghua Bencao	bark, leaf	hepatoprotective, hematogenesis, hypoglycemic,	used were precisely described with	Bencao
			treat sterilitas virilis; toxicity and contraindication	illustration and microscopic	Editorial
			was mentioned; prescriptions were included	characteristics; pharmacological	Board, 1999
				evidences were included	
2002	新编中药志	Fruit	Immuno-modulatory, anti-aging, anti-cancer,	The identification technology was	Xiao, 2002
	Xinbian Zhongyaozhi		hepatoprotective; TLC was introduced for	improved	
			identification; identification key of the used species		
			were included		

2006	中药大辞典	Fruit, root	Immuno-modulatory, anti-aging, anti-cancer,	Description is clear and usages are	Nanjing TCM
	Zhongyao Da Cidian	bark, leaf	hepatoprotective, hematogenesis, hypoglycemic,	practical	University,
			antibacterial; with medicine formulas and		2006
			medicated diet recipes; clinic reports were added		