REVIEW

Open Access

Ultramafic geoecology of South and Southeast Asia



M. L. Galey¹, A. van der Ent^{2,3}, M. C. M. Iqbal⁴ and N. Rajakaruna^{5,6*}

Abstract

Globally, ultramafic outcrops are renowned for hosting floras with high levels of endemism, including plants with specialised adaptations such as nickel or manganese hyperaccumulation. Soils derived from ultramafic regoliths are generally nutrient-deficient, have major cation imbalances, and have concomitant high concentrations of potentially phytotoxic trace elements, especially nickel. The South and Southeast Asian region has the largest surface occurrences of ultramafic regoliths in the world, but the geoecology of these outcrops is still poorly studied despite severe conservation threats. Due to the paucity of systematic plant collections in many areas and the lack of georeferenced herbarium records and databased information, it is not possible to determine the distribution of species, levels of endemism, and the species most threatened. However, site-specific studies provide insights to the ultramafic geoecology of several locations in South and Southeast Asia. The geoecology of tropical ultramafic regions differs substantially from those in temperate regions in that the vegetation at lower elevations is generally tall forest with relatively low levels of endemism. On ultramafic mountaintops, where the combined forces of edaphic and climatic factors intersect, obligate ultramafic species and hyperendemics often occur. Forest clearing, agricultural development, mining, and climate change-related stressors have contributed to rapid and unprecedented loss of ultramafic-associated habitats in the region. The geoecology of the large ultramafic outcrops of Indonesia's Sulawesi, Obi and Halmahera, and many other smaller outcrops in South and Southeast Asia, remains largely unexplored, and should be prioritised for study and conservation.

Keywords: Adaptations, Conservation, Edaphic endemism, Edaphic flora, Extreme environments, Geobotany, Plant– soil relations, Serpentine vegetation, Ultramafic plants, Metal hyperaccumulators

Background

Ultramafic soils are weathered products of lithologies, such as peridotite and serpentinite bedrock, consisting predominantly of ferromagnesian silicate minerals (Cardace et al. 2014; Moores 2011). Ultramafic soils are generally deficient in essential plant mineral nutrients (phosphorus, potassium), have major cation imbalances (low calcium-to-magnesium molar ratios), and have high concentrations of certain phytotoxic elements, including nickel, cobalt and manganese (Brady et al. 2005; Kazakou et al. 2008; O'Dell and Rajakaruna 2011). Tropical ultramafic soils, unlike those in temperate regions (Alexander

*Correspondence: nrajakaruna@gmail.com

Full list of author information is available at the end of the article



2009; Alexander and DuShey 2011), can be strongly weathered due to rainfall intensity and high temperature, and depending on elevation, can develop as laterites (e.g. Ferralsols) (Kruckeberg 2002; Mandal et al. 2015; van der Ent et al. 2013a; Vithanage et al. 2014).

Depauperate ultramafic soils may generate selective pressures promoting speciation and the evolution of ultramafic endemism (Anacker 2014; Kay et al. 2011; Rajakaruna 2004), often leading to distinctive plant communities worldwide (Anacker 2011; Brooks 1987). The biota of ultramafic soils has contributed greatly to the development of ecological and evolutionary theory (Harrison and Rajakaruna 2011; Strauss and Cacho 2013) and to the study of the genetics of adaptation and speciation (Brady et al. 2005; Palm and Van Volkenburgh 2014; von Wettberg and Wright 2011). Ultramafic floras are, however, threatened by deforestation, agricultural

© The Author(s) 2017. This article is distributed under the terms of the Creative Commons Attribution 4.0 International License (http://creativecommons.org/licenses/by/4.0/), which permits unrestricted use, distribution, and reproduction in any medium, provided you give appropriate credit to the original author(s) and the source, provide a link to the Creative Commons license, and indicate if changes were made.

⁵ Biological Sciences Department, California Polytechnic State University, San Luis Obispo, CA 93407, USA

development, mining, and climate change-associated stressors (Boyd et al. 2009; Harrison et al. 2009; Rajakaruna and Boyd 2008; Vallano et al. 2012). These threats to ultramafic biota provide opportunities for conservation and restoration-oriented research (Elam et al. 1998; O'Dell and Claassen 2011; Weiss 1999; Whiting et al. 2004; Wolf 2001).

South and Southeast Asia contain several globally significant biodiversity hotspots (Mittermeier et al. 2005), including areas in Indo-Burma, Philippines, Sundaland (western half of the Indo-Malayan archipelago), and Western Ghats and Sri Lanka. The Borneo lowlands is the only ecoregion globally to surpass 10,000 plant species (Kier et al. 2005) and North Borneo is one of the top five biodiversity centres in the world (Barthlott et al. 2007). Despite South and Southeast Asia harboring several important biodiversity hotspots, the influence of edaphic factors on biodiversity is largely unknown (van der Ent et al. 2015a). Compared to research on ultramafic outcrops in temperate and Mediterranean regions (Alexander et al. 2007; Rajakaruna et al. 2009), ultramafic geoecology in this part of the world is also substantially understudied (Proctor 1992, 2003). In terms of tropical regions, most research related to ultramafic floras to date has focussed on New Caledonia (Isnard et al. 2016; Jaffré et al. 2010, 2013; Pillon et al. 2010; Pillon 2012). Although ultramafic outcrops of New Caledonia are of a similar latitude and general climate to South and Southeast Asia, the evolutionary histories of its flora and fauna are distinct. New Caledonia is on the east of the Lydekker's Line, which separates the eastern edge of Wallacea from the Australian Region (which lies on the Sahul Shelf), marking a distinct change in floristic affinities. In this review, we also exclude New Guinea (Indonesian West Papua and Papua New Guinea) for the same reason, but note that despite the concomitant occurrence of ultramafic outcrops and exceptionally high biodiversity, virtually nothing is known about the ultramafic geoecology of this island. Research on the floristics and ecology of the understudied ultramafics of South and Southeast Asia is critical to provide a comprehensive assessment of the ultramafic geoecology of tropical Asia.

This review examines the literature on the geoecology of ultramafic areas in South and Southeast Asia, covering India, Pakistan, and Sri Lanka to the west, Myanmar and Cambodia to the north, and Malaysia, Indonesia (excluding West Papua), and the Philippines to the east (Fig. 1; Table 1); all of which lie on the western side of Lydekker's line and share a similar climate. We focus on (i) soil–plant relations, including studies on floristic diversity, soil– plant elemental relations, and soil microbes; (ii) ecological aspects, including studies on vegetation structure and composition and plant endemism; (iii) cross-kingdom interactions, including studies on herbivory, mycorrhizal associations, and invertebrate diversity; (iv) evolutionary aspects; (v) physiology and genetics; (vi) phytotechnologies; and finally, (vii) threats and conservation. We conclude the review by highlighting countries within South and Southeast Asia requiring further study, drawing attention to major gaps in knowledge.

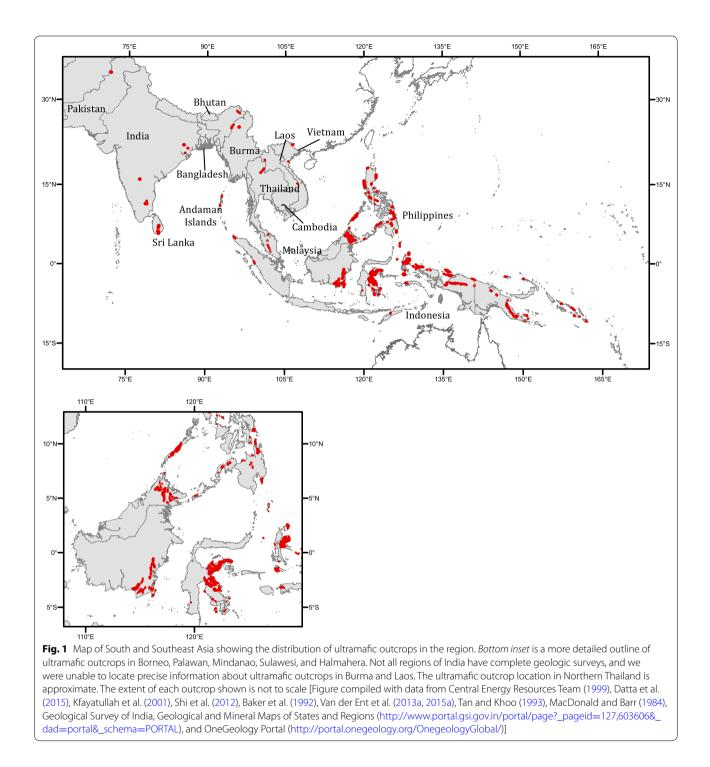
Soil-plant relations

Ultramafic soils worldwide share a distinct suite of chemical and physical features (Rajakaruna et al. 2009); however, tropical ultramafic soils may differ in elemental content, moisture, organic matter content, and soil pedology (Kierczak et al. 2007; Vithanage et al. 2014), compared to those in temperate and Mediterranean regions (Alexander 2009; Alexander et al. 2007). Table 2 lists key soil properties of ultramafic soils from South and Southeast Asia, focusing on pH, Ca:Mg molar ratio, Ni, Cr, and the major nutrients, P and K. Plants growing on ultramafic soils have to contend with a suite of edaphic stressors, including low nutrient content, high levels of phytotoxic elements, and, at times, water stress (Brady et al. 2005). Plants and soil microbes of ultramafic soils tolerate these edaphic stressors via efficient uptake of essential nutrients, and exclusion of, or conversely accumulation and localization of high concentrations, of certain phytotoxic elements, among other adaptations (see Palm and Van Volkenburgh 2014 for a discussion).

Plant diversity and soil-plant elemental profiles

In Sukinda, India, chromite mine spoils composed of ultramafic substrates have Ni ranging from 187 to 215 μ g g⁻¹ and Ca:Mg molar ratios of 1.69–2.27; from which, in total, 113 plant species belonging to 51 families have been recorded (Samantaray et al. 2001). Some species which colonize the substrate exhibit traits typical of plants adapted to ultramafic soils, including sclerophyllous and microphyllous leaves (Brady et al. 2005), but individual plants also show chlorosis, leaf curling, and necrosis.

On the Andaman Islands, India, ultramafic soils with high Ni concentrations (2700–10,100 µg g⁻¹) harbor eight Ni hyperaccumulator plant species belonging to eight different genera and seven different families (Datta et al. 2015). Of these, *Dichapetalum gelonioides* subsp. *andamanicum* (Dichapetalaceae) and *Rinorea bengalensis* (Violaceae) accumulated up to 30,000 µg g⁻¹ Ni. There is substantial potential for using remote sensing tools to examine the vegetation communities on the ultramafics of the Andaman Islands, where the ultramafic outcrops are mostly inaccessible and the vegetation deserves more intensive exploration (Chaudhury et al. 2015).



In Northern Pakistan, the ultramafics of Mingora and Kabal in the Swat region include assemblages of serpentinite, green schist, talc-carbonate schist, and metabasalts in the Mingora–Shangla mélange zone (Shah et al. 2010). Relatively high accumulation of Ni and Cr has been recorded in the plant tissue of *Indigofera gerardiana* (Fabaceae), *Saccharum griffithii* (Poaceae), *Lycopersicon* *esculentum* (Solanaceae), and *Chrysopogon zizanioides* (Poaceae) growing in the Kot Parang Ghar mélange zone in the Bucha Area, Pakistan (Shah et al. 2010, 2014).

In Sri Lanka, ultramafic rocks occur along a Precambrian suture zone at the boundary of the Vijayan and Highland Series, metamorphic remnants of two ancient tectonic plates (Dissanayaka 1982; Munasinghe and

Country	Area of study	References
India	Bioremediation of chromite mines and nickel recovery by fungi	Acharya et al. (1998), Biswas et al. (2013), Bohidar et al. (2009), Ghosh and Paul (2015), Mishra et al. (2009)
	Discovery of nickel hyperaccumulators	Datta et al. (2015)
	Forest vegetation structure	Prasad et al. (2007)
	Heavy metal leaching into groundwater	Dhakate and Singh (2008)
	Heavy metal tolerance in ultramafic soil-associated microbes	Pal et al. (2004, 2005, 2006, 2007), Pal and Paul (2012)
	Origin and serpentinization of ultramafic rocks in the Indo-Myanmar subduc- tion zone	Ningthoujam et al. (2012), Soibam et al. (2015)
	Phytoremediation of and bioaccumulation of metals from chromite mines	Mohanty et al. (2011, 2012)
	Plant-soil elemental relations on a chromite mine	Samantaray et al. (2001)
	Remote sensing for detecting and mapping ultramafic vegetation	Chaudhury et al. (2015)
	Ultramafic geology, geochemisty, mineral prospecting	Banerjee (1972), Chakraborty and Chakraborty (1984), Bhatta and Ghosh (2014), Mandal et al. (2015), Mitra (1973)
Indonesia	Acidification of serpentinite-derived soils	Fujii et al. (2011)
	Floristics and plant community structure	Proctor et al. (1994), van Balgooy and Tantra (1986)
	Geochemistry, petrography and thermobarometry of the ultramafics	Linthout and Helmers (1994)
	Nickel hyperaccumulators and phytotechnologies	Netty et al. (2012), van der Ent et al. (2013a)
	Species discovery on ultramafic soils	Cheek (2015)
Malaysia	Copper accumulation in ultramafic plants	van der Ent and Reeves (2015)
	Discovery of nickel hyperaccumulators	Hoffmann et al. (2003), van der Ent and Mulligan (2015), van der Ent et al. (2013b, 2016b, c)
	Ecology of nickel hyperaccumulators: nickel insects	van der Ent et al. (2015f)
	Floristics, plant-soil relations, ultramafic endemism	Chen et al. (2014), Fowlie (1985), Peng et al. (2015), Proctor et al. (1988a, b, 1989), Sugau and van der Ent (2016), van der Ent and Wood (2013), Wood and van der Ent (2012), Wong and van der Ent (2014), van der Ent and Wong (2015), van der Ent and Vanijajiva (2014)
	Metal localization; nuclear microprobe imaging analyses	Mesjasz-Przybylowicz et al. (2015)
	Ultramafic forest vegetation structure, plant ecology, community ecology	Adam (2002), Aiba et al. (2015), Aiba and Kitayama (1999), Brearley (2005), Bruijn- zeel et al. (1993), Kitayama (1992), Proctor et al. (1988a, b), Sawada et al. (2015), Tashakor et al. (2013), van der Ent et al. (2015a, b, f, 2016a)
	Ultramafic geochemistry	Tashakor et al. (2011, 2013)
	Ultramafic plant-other biota interactions	Wells et al. (2011)
	Ultramafic-associated insects and soil invertebrates	Chung et al. (2013), Hasegawa et al. (2006), Jones et al. (2010), Leakey and Proctor (1987)
Myanmar	Mineralogy of jadeitite and related rocks, including serpentinites	Shi et al. (2012)
Pakistan	I literation for the second solid state of the second second second second second second second second second s	

Country	Area of study	References
Philippines	Discovery of Ni hyperaccumulators	Baker et al. (1992), Fernando et al. (2014), Gotera et al. (2014), Hoffmann et al. (2003), Quimado et al. (2015)
	Herbivory on ultramafic soils	Proctor et al. (2000a)
	Metal tolerance in mycorrhizal fungi of ultramafic soils	Aggangan et al. (1998)
	Phytomining considerations	Fernando et al. (2013)
	Species discovery on ultramafic soils	Argent et al. (2007), Fernando and Rodda (2013), Fleischmann et al. (2011)
	Ultramafic forest vegetation structure and soil-plant relations	Bruijnzeel (1990), Proctor et al. (1997, 1998, 1999, 2000b)
	Ultramafic soil and forest litter invertebrates	Thomas and Proctor (1997)
Sri Lanka	Antimicrobial activities of ultramafic-associated plants	Rajakaruna et al. (2002)
	Ecotypic differentiation of ultramafic taxa	Chathuranga et al. (2015)
	Phyto- and bio-remediation of ultramafic soils; soil remediation	Bandara et al. (2017), Herath et al. (2014), Kumarathilaka et al. (2016), Seneviratne et al. (2016a, b)
	Soil-plant relations including floristics, soil-plant elemental relations, discovery of nickel and copper hyperaccumulators	Brooks (1987), Rajakaruna and Baker (2004), Rajakaruna and Bohm (2002), Samithri (2015), Senevirathne et al. (2000), Weerasinghe and Iqbal (2011)
	Ultramafic geology and geochemistry	Dissanayaka (1982), Dissanayake and Van Riel (1978), Munasinghe and Dissanay- ake (1980), Hewawasam et al. (2014), Rajapaksha et al. (2012, 2013), Ranasinghe (1987), Tennakoon et al. (2007), Vithanage et al. (2014)
Southeast Asia: Regional Overviews	Floristics, plant-soil elemental relations, metal accumulators, quantitative bedrock (including ultramafic) geology of Southeast Asia	Brooks (1987), Brooks et al. (1977a, b), Brooks and Wither (1977), Peucker-Ehren- brink and Miller (2004), Proctor (1992, 2003), Reeves (2003), van der Ent et al. (2015c, d), Wither and Brooks (1977)
Thailand	Petrography and geochemistry of ultramafic rocks	Hisada et al. (2004), Macdonald and Barr (1984), Orberger et al. (1995)
Vietnam	Heavy metal (Cr, Ni, Co) leaching from chromite mine	Kien et al. (2010)
	Ultramafic geology	Thanh et al. (2014)

Ř
st
theast
ŧ
So
and
ar
ţ
os in Sou
. <u></u>
utcro
¥
ō
Ĕ
Ĕ
tra
f ultramafic o
0
ies
erti
đ
ž
a
chemical
hei
soil
σ
electe
ele
S
e 2

	Altitude (masl)	На	Ca:Mg	Ca (exch.) cmol (+) kg ⁻¹	Mg (exch.) cmol (+) kg ⁻¹	K (exch.) cmol (+) kg ⁻¹	К (µg g ⁻¹)	P (µg g ⁻¹)	P (extract.) µg g ^{_1}	Ni (µg g ⁻¹)	Ni (extract.) µg g ⁻¹	References
Sulawesi, Indonesia	1	5.3-6.3	0.9–5.7	4.6-13.3	11.1–26.2	0.05-0.5	I	I	1	825-4050	1	Parry (1985)
Sulawesi, Indonesia	200-300	5.8-7.0	0.1–1.6	0.2–1.6	0.5-4.6	0.01-0.1	3281–6260	14.4–237	0.23–3.87	3730–10,524	2.1–30.2	Van der Ent et al. (2013a)
Talaud Island, Indonesia	60-500	6.1–6.4	1.6–32	0.9–16	13.9–27.3	0.19–0.38	I	I	0.94–6.8	I	8.5–37	Proctor et al. (1994)
Sibuyan Island, Phil- ippines	325-1540	4.3–5.5	0.3-2.9	0.5–3.4	0.75–3.64	0.04-0.41	I	I	0.41-2.07	I	1-24	Proctor et al. (1998)
Palawan, Philippines	50	6.8	0.24	4.27	18.1	0.32	I	I	1.02	6900	360	Proctor et al. (1999)
Sabah, Malaysia	400-2900	3.8–9.7	0.1–136	0.003–35	0.02-76	0.002-0.79	0.1–1056	4.4–585	0.1–32	17-9308	0.17442	Van der Ent (unpub- lished)
Sabah, Malaysia	180	5.3	0.62	0.86	1.38	0.17	I	201	0.34	2980	10.8	Brearley (2005)
Sabah, Malaysia	280	5.7	0.31	7.7	24.6	0.14	I		4.1	I	I	Proctor et al. (1988a)
Ussangoda, Sri Lanka	15-20	5.3–6.2 (4.3–4.9)	0.6–1.9 (1.4–2.4)	187–905 ^a (112–212)	311–456 ^a (60–122)	1	140–321 (163–350)	I	1	I	101–151 (29–65)	Weerasinghe and Iqbal (2011), Raja- karuna and Bohm (2002)
Ginigalpa- lessa, Sri Lanka	70-80	5.7-7.4	0.1-0.6	180–1580 ^a	2400–3400 ^a	I	70-230	I	I	I	15-180	Rajakaruna and Bohm (2002)
Indikolapa- lessa, Sri Lanka	70-80	4.7–6.1	0.2–2.6	395–1863 ^a	613–2625 ^a	I	78-1563	I	I	I	4-148	Rajakaruna and Bohm (2002)
Yodhagan- nawa, Sri Lanka	90-100	5.1-5.7	0.1-0.2	123–138 ^a	838-1000 ^a	I	53-75	I	1	1	47–79	Rajakaruna and Bohm (2002)
Andaman, India	50-732	6.0-6.8	I	I	2300-3600 ^a	I	I	I	I	3370-9030	397–913	Pal et al. (2007)
Andaman, India	50-732	4.4–7.1	I	I	2.8–3.9 ^b	I	I	I	I	244-10,107	192–907	Datta et al. (2015)

Dissanayake 1980). The geochemistry of these outcrops, particularly of Ussangoda along the southern coast, has been well-documented (Hewawasam et al. 2014; Rajapak-sha et al. 2012, 2013; Tennakoon et al. 2007; Vithanage et al. 2014). The floristics of the ultramafic outcrops of Sri Lanka, especially of Ussangoda, have also received considerable attention (Brooks 1987; Rajakaruna and Baker 2004; Rajakaruna and Bohm 2002; Rajakaruna et al. 2002; Samithri 2015; Senevirathne et al. 2000; Weerasinghe and Iqbal 2011).

Research suggests that Sri Lanka's ultramafic flora is impoverished with respect to the total number of plant species and percent proportion of endemic species. To date, 67 plant species belonging to 61 genera and 30 families have been identified from Ussangoda (Samithri 2015). Combined with an additional 40 taxa reported from three other sites surveyed by Rajakaruna and Bohm (2002), the total ultramafic flora of Sri Lanka stands at a mere 107 species, compared to many-fold more documented from other sites in Southeast Asia (van der Ent et al. 2015a). Of the species documented from ultramafic soils, only *Vernonia zeylanica* (Asteraceae) is endemic to Sri Lanka (MOE 2012), although the taxon is not restricted to the substrate.

Soil microbes

Several recent studies, conducted in temperate and Mediterranean regions of the world, explore the roles microbes play in the ecology of ultramafic habitats as well as in the remediation of metal-contaminated soils (Batten et al. 2006; Ma et al. 2015; Schechter and Branco 2014). Although studies on microbial ecology of ultramafic soils in South and Southeast Asia are minimal, Pal et al. (2004, 2005, 2006, 2007) and Pal and Paul (2012) have carried out a series of studies on microbial diversity and ecology of ultramafic soils on the Andaman Islands, India. In one of these studies, Pal et al. (2005) compared physicochemical and microbial properties of ultramafic soils with those from adjacent non-ultramafic localities. The elemental profiles were characteristic of ultramafic soils, with high concentrations of Mg, Ni, Cr, and Co. Furthermore, the ultramafic soils showed low microbial density (6.2–11.3 \times 10⁶ colony forming unit/g soil) and activity (1.7-3.5 µg fluorescein/g dry soil/h) relative to non-ultramafic soils. The ultramafic-associated microbial population (including bacteria and fungi) was dominated by bacteria and was more resistant to metals than populations from non-ultramafic soils. Among the ultramafic isolates, 8 and 11 bacteria tolerated >12.0 mM Ni and >16.0 mM Cr, respectively, while six fungal isolates showed a minimum inhibitory concentration (MIC) value >8.0 mM Co. The ultramafic strains also showed co-resistance to Cu, Zn, and Mn. Pal et al. (2007) also

examined the soil microflora associated with the rhizosphere of two known Ni hyperaccumulators from the Andaman Islands, *R. bengalensis* and *D. gelonioides* subsp. *andamanicum*. Of the total 123 microbes (99 bacteria and 24 fungi) that were isolated, bacteria were more tolerant of Ni than fungi, showing their greater potential for Ni tolerance.

In a study focusing on medicinal qualities of wild-harvested plants, 32 plant species collected from ultramafic outcrops of Sri Lanka were screened for antimicrobial properties (Rajakaruna et al. 2002). Of these, 29 species belonging to 12 families proved effective against at least one microorganism. Photoactivity was also observed from extracts of 10 species belonging to 10 families. There was no observed correlation between trace element hyperaccumulation (Rajakaruna and Bohm 2002) and antimicrobial activity.

Ecological aspects

Ultramafic outcrops have long-provided model settings for studies on the ecology of plant species and plant communities. Studies range from those investigating aspects of the ecology of edaphically specialized plant populations and plant–plant interactions to those exploring factors and mechanisms driving the assembly of plant communities (see Harrison and Rajakaruna 2011). Compared to other regions of the world, ecological studies on ultramafics of South and Southeast Asia are mostly limited to those examining floristics, plant community structure, and edaphic-floristic associations.

Vegetation structure and composition

Mount Silam in Sabah, Malaysia, has been extensively studied, including the general floristics, forest structure, hydrology and chemical analysis of tree foliage and leaf litter (Proctor et al. 1988a, b, 1989; Bruijnzeel et al. 1993). The study plots on Mount Silam range from 280 to 870 masl in elevation, documenting a broad spectrum of vegetation changes with altitude. The site is extremely species-rich in terms of its tree flora, ranging between 19 species in a 0.04-ha plot at 870 masl to 104 species in a 0.4-ha plot at 480 masl (Proctor 1992). Ultramafic-associated rainforests on Mount Guiting-Guiting, Sibuyan Island, Philippines (Proctor et al. 1998) and those of Mount Silam, Sabah (Proctor et al. 1988a, b) are similar in their soil features (Ni, Ca:Mg, and depth) and lack of stunted lowland forests. At these locations, small-statured forests are associated with higher elevations.

On Mount Bloomfield in the western Philippines (Palawan), Proctor et al. (1999) described a very different forest structure from those of Mount Silam and Mount Guiting-Guiting. The soil depths on Mount Bloomfield are much less compared to these other sites; Bruijnzeel (1990) suggested that drought in the shallow soils is a major cause of forest stunting on ultramafics, perhaps in association with fire (Proctor et al. 1997). Mount Bloom-field lacks tall forests and instead is characterised by trees less than 18 m tall. No statistical relationship could be established between tree height and soil chemistry, although Proctor et al. (1999) did find a direct proportional relationship between maximum tree height and soil water retention. The authors indirectly linked soil water to fire susceptibility in establishing the particular vegetation pattern on Mount Bloomfield, one that superficially resembles fire-dependent vegetation of New Caledonia.

Proctor et al. (2000a, b) compared vegetation on ultramafic soils to those on non-ultramafic (greywackederived) soils in Palawan and found that the species richness and diversity of ultramafic and greywacke sites were similar. However, the individual species and familial composition were rather different, with only members of the Saxifragaceae occurring on both ultramafic and greywacke soils. Trees on the serpentinized peridotite had a high proportion of microphyllous leaves, which is not a general feature of ultramafic forests in the region. Differences in water supply and fire frequencies, in combination with edaphic difference, may contribute to the distinct forests overlying these soils (Proctor et al. 1999, 2000a, b).

Sulawesi and Halmahera in Indonesia have 15,400 and 8000 km² of ultramafic outcrops, respectively (van der Ent et al. 2013a). Lateritic soils overlaying the bedrock harbor both sclerophyllous ultramafic vegetation and more cryptic tropical rainforest, which are nonetheless inhabited by a high proportion of endemic flora. Proctor et al. (1994) examined the ultramafic soil–plant relations of Mount Piapi on Karakelong part of the Talaud Islands, North Sulawesi, Indonesia and reported that the short stature of the local vegetation is a result of low water-holding capacity of the soil, while the unusual species assemblage likely results from the soil chemistry typical of ultramafic soils. They also documented an undescribed Ni-hyperaccumulating species of *Rinorea* from their study site.

Kinabalu Park, Sabah, one of the world's most species-rich hotspots with more than 5000 plant species recorded in an area of just 1200 km², is also home to extensive ultramafic exposures (van der Ent et al. 2014). Plant diversity on ultramafics of the Park decreases with elevation, with a mid-elevation (circum 1500 masl) 'hump' occurring for some plant groups (Orchidaceae, Pteridophytes) resulting from the presence of cloud forests (van der Ent et al. 2016a). Six main vegetation classes with associated soil types are described by van der Ent et al. (2016a), including Sub-Alpine Scrub and Graminoid Scrub, both associated with Hypermagnesic Cambisols ('hypermagnesian soils'), Montane Cloud Forest, associated with Cambisols often with accumulation of humus, Mixed Dipterocarp Forest, associated with deep Ferralsols ('laterites'), and Pioneer Casuarina Scrub and Mature Mixed Casuarina Forest, both associated with Hypermagnesic Leptosols. The 'adverse' soil chemistry exacerbates vegetation stunting but no clear correlation between elevation, soil chemistry and plant diversity was found, as some of the most 'adverse' soils on the summit of the entirely ultramafic Mount Tambuyukon (2359–2534 masl) had up to 132 species per 250 m² (van der Ent et al. 2016a).

Samithri (2015) examined the vegetation community composition and patterns at Ussangoda, Sri Lanka's most intensively studied ultramafic outcrop. She found a higher diversity of plant species in 'forest islands' compared to the extensive 'plains' characterizing the site (Fig. 2c). Although the plains make up over 90% of the outcrop area, they only harbor 18 herbaceous species belonging to 17 genera and 11 families compared to 49 tree, shrub, herb and climber species belonging to 44 genera and 27 families found in the 'forest islands'. Although the soil chemical features did not differ significantly between sites on the 'plains' versus those in the 'forest islands,' soil features such as depth and resulting water holding capacity in 'forest islands' may favor the growth of a wide range of species than on the exposed and shallow soils of the 'plains.'

Studies on bryophytes, lichens, and epiphytes on ultramafic outcrops are sparse worldwide (but see Boyd et al. 2009; Briscoe et al. 2009; Favero-Longo et al. 2004; Rajakaruna et al. 2012). In South and Southeast Asia, such studies are mostly non-existent. However, one study from the Philippines (Proctor et al. 2000b) documents epiphytic plants on trees of ultramafic and adjacent greywacke soils. The trees on the greywacke had fewer lianas and much less bole bryophyte cover than those on the serpentinized peridotite. Forty-one percent of trees on peridotite had >10% bryophyte cover, while none of the trees on greywacke soils had >10% bryophyte cover. The greywacke soils also hosted significantly higher densities of ferns, Cyperaceae spp., rattans (Arecaceae: Calamoideae), and Pandanaceae spp. compared to ultramafic soils, while ultramafic soils harbored significantly more herbaceous and bamboo (Poaceae: Bambusoideae) species. Floristic differences between the sites were attributed to differences in geochemistry, hydrology, and fire-frequencies (Proctor et al. 1999, 2000b).




Fig. 2 Ultramafic outcrops and vegetation in South and Southeast Asia: **a** Oil palm estate in Sabah, Malaysia on eroding ultramafic soils. **b** Road cut through strongly serpentinised bedrock in Sabah, Malaysia. **c** Bare red Ferralsols at Ussangoda in Sri Lanka. **d** River flowing through an ultramafic outcrop in Halmahera, Indonesia. **e** Extremely stunted sub-alpine vegetation on ultramafic soils in Kinabalu park, Malaysia. **f** Montane cloud forest on ultramafic soils on Mount Silam, Malaysia. **g** Exceptionally tall lowland mixed dipterocarp forest on ultramafic soils in Sabah, Malaysia (all images are by A. van der Ent, except **c** by Y.A.S. Samithri and **g** by Isabella Zelano)

Plant endemism

Ultramafic soils, often with disproportionately high numbers of endemic species (Anacker 2011), are prime settings to explore the nature of edaphic endemism (Rajakaruna 2004). In New Caledonia, 2150 species occur on ultramafic soils of which 83% are restricted to these soils (Jaffré 1992; Jaffré and L'Huillier 2010), whereas in Cuba, 920 species (approximately one-third of the taxa endemic to Cuba) are found exclusively on ultramafic soils (Borhidi 1992). Similar restrictions and notable floristic associations are also found on ultramafic outcrops of Mediterranean climates (including California; Alexander et al. 2007; Safford et al. 2005), as well as in South Africa/Zimbabwe and Australia (Anacker 2011; Brooks 1987).

The restriction of habitat specialists to ultramafic soils is generally considered a consequence of their inherent slow growth rates that leads them to being outcompeted on more favorable soils (Anacker 2014; Anacker et al. 2011; Kay et al. 2011). Although some growth experiments have shown that habitat specialists can grow faster on more nutrient-rich soils (Kruckeberg 1954), species from the ultramafic maquis in New Caledonia have inherently slow growth, albeit becoming larger under more fertile conditions (Jaffré 1980). Table 3 lists the countries within the South and Southeast Asian region with ultramafic floras, including the number of ultramafic-associated species documented and the number of ultramafic endemics described in each country.

In Sabah, Malaysia, Borneodendron aenigmaticum (Euphorbiaceae) is one of the few large rainforest trees restricted to ultramafic soils (Proctor et al. 1988a). Van der Ent and Wood (2012, 2013) describing orchid species associated with ultramafics in Sabah, Malaysia, documented many endemic species (Orchidaceae) restricted to narrow valleys with steep slopes, dominated by Gymnostoma sumatranum (Casuarinaceae) and Ceuthostoma terminale (Casuarinaceae). Further, van der Ent et al. (2015b) show habitat partitioning among ultramafic endemic Nepenthes species (Nepenthaceae) of Mount Kinabalu and Mount Tambuyukon, with distinct habitats and elevation ranges for the different Nepenthes taxa. Eriobotrya balgooyi (Rosaceae) was described as a new species restricted to ultramafic soils on a hill near the eastern ridge of Mount Kinabalu and on the nearby Mount Tambuyukon in Sabah, Malaysia (Wong and van der Ent 2014). The importance of scientific exploration of the ultramafics of Southeast Asia cannot be stressed enough; a survey on the ultramafic Mount Guiting-Guiting, Philippines (Argent et al. 2007) also led to the discovery of a new species, Lobelia proctorii (Campanulaceae).

Sri Lanka's ultramafic outcrops and their flora, compared with ultramafic floras of Southeast Asia and Australia-Pacific region (van der Ent et al. 2015c, d), have received relatively little attention partly because they do not harbor any endemic species nor many metal hyperaccumulators (Chathuranga et al. 2015). All species so far documented from the ultramafic outcrops of Sri Lanka also have non-ultramafic populations, and it is unclear whether the ultramafic populations are physiologically distinct (i.e. ecotypes).

Cross-kingdom interactions

Edaphically stressful substrates, like ultramafic soils, present plants with challenges that differ from more 'benign' substrates. Growing under such stress, ultramafic plants will likely encounter other organisms (herbivores, pathogens, beneficial insects and pathogens) that are also able to tolerate some of the same stressors affecting the plants (Strauss and Boyd 2011). There is evidence to suggest that pressures from enemies will be greater on edaphically stressful substrates than on normal soils (Strauss and Cacho 2013). Additionally, the enriched concentrations of certain trace elements, such as nickel, found in ultramafic soils may provide plants with opportunities for elemental defence (Boyd 2014). A significant body of research exists on plant-other biota interactions on ultramafic soils from temperate and Mediterranean climes, including studies on elemental defence (Boyd 2009), defence against pathogens (Hörger et al. 2013; Springer 2009), herbivory (Lau et al. 2008), mycorrhizal associations (Southworth et al. 2014), plant-pollinator interactions (Meindl et al. 2013; Wolf and Thorp 2011), and seed dispersal (Spasojevic et al. 2014). However, such studies are minimal in tropical Asia.

Herbivory

In the only known published study on herbivory in ultramafic ecosystems in the region, Proctor et al. (2000a) found that the percentage of leaf area consumed was similar for plants found on and off of ultramafic soils on Mount Bloomfield, Palawan (Philippines), although the actual leaf area consumed was greater for the ultramafic forest as it had plants with larger leaves. There was no relationship between herbivory and leaf elemental chemistry; even the metal-accumulating taxa were attacked by herbivores. Proctor et al. (2000a) speculate that the gall-forming and leaf-mining insects must be tolerant of nickel as they spend their entire juvenile stage in the leaf tissue.

Recent work by van der Ent and Mulligan (2015) show Ni accumulation in various parts of Ni hyperaccumulator plants occurring in Sabah, Malaysia, with the highest Ni concentration recorded in the phloem tissue (up to 7.9% in *R. bengalensis*) and phloem sap (up to 16.9% in *Phyllanthus balgooyi*); Ni localization in phloem tissue is visible by the bright green coloration in field-collected samples (Fig. 3b, f). The discovery of toxic levels of Ni in



Fig. 3 Nickel hyperaccumulator plants in South and Southeast Asia: **a** *Phyllanthus balgooyi* (Phyllanthaceae) in Sabah, Malaysia is a small understorey tree. **b** Phloem sap exuding from *Phyllanthus balgooyi* contains up to 20 wt% Ni. **c** *Knema matanensis* (Myristicaceae) in Sulawesi, Indonesia; **d** *Rinorea bengalensis* (Violaceae) can be locally dominant in lowland forest, in Sabah, Malaysia. **e** *Dichapetalum gelonioides* subsp. *tuberculatum* (Dichapetalaceae) from Mount Silam, Malaysia. **f** Main stem of *Dichapetalum gelonioides* subsp. *tuberculatum* showing its Ni-rich phloem tissue with colorimetric response in dimethylglyoxime test-paper. **g** *Sarcotheca celebica* (Oxalidaceae) from Sulawesi, Indonesia. **h** *Psychotria sarmentosa* (Rubiaceae) is the only known Ni hyperaccumulator in South and Southeast Asia that is a climber (all images are by A. van der Ent, except **c**, **g** are by A. Tjoa, Tadulako University, Indonesia)

the phloem tissue suggests that the increased Ni in the phloem provides a defence against phloem-sap feeding insects, pathogens, and other herbivores (Boyd 2014; Hanson et al. 2004). However, Geometric moth larvae (Erebidae: Erebinae:Poaphilini) were found feeding on the leaves of the Ni hyperaccumulator *P. balgooyi*, furthermore aphids were found feeding on *Phyllanthus* cf. *securinegioides* (van der Ent et al. 2015f).

Mycorrhizal associations

Pisolithus tinctorius (Sclerodermataceae), an ectomycorrhizal fungus, is found in the rhizosphere of *Eucalyptus* urophylla (Myrtaceae) from ultramafic soils in the Philippines, New Caledonia, and Western Australia (Aggangan et al. 1998). Pisolithus tinctorius was cultured with E. urophylla to determine the effects of Cr and Ni on the fungal growth rate. The fungus concentrates metals in the extramatrical hyphae and extra-hyphal slime and is particularly tolerant of high concentrations of Ni and Cr. There was geographic variation in terms of metal tolerance in the fungus, with the New Caledonian isolate outperforming both the Australian and the Philippines isolates. The Philippines isolate grew well on agar in the presence of Cr up to 2000 μ mol L⁻¹ and Ni up to 200 μ mol L⁻¹, but formed fewer mycorrhizae in vitro and in vivo than its counterparts from New Caledonia and Western Australia.

Soil invertebrates

A study comparing termite assemblages on ultramaficderived forest soils to those on non-ultramafic soils in Borneo, Malaysia shows that ultramafic sites have low species density (<35%), low relative abundance (<30%), a virtual absence of soil-feeders, significantly fewer wood-feeders, and a near-absence of species of Rhinotermitidae, *Amitermes*-group, *Termes*-group, *Pericapritermes*-group and *Oriensubulitermes*-group (Jones et al. 2010). The authors suggest that metal toxicity, high pH disrupting gut physiology, metal poisoning of essential microbiota in the termite gut, and metal bioaccumulation by gut microbes with subsequent poisoning of the termite host, as possible reasons for the depauperate termite communities on ultramafic soils.

A study on the patterns of Oribatid mite communities in relation to elevation and geology on the slopes of Mount Kinabalu, Sabah, Malaysia, shows that the density and morphospecies richness of Oribatid mites are greater in non-ultramafic soils than in the ultramafic soils at each of the same elevations (Hasegawa et al. 2006). The density and richness of Oribatid mites decreased with elevation on both substrates, but the effects of elevation on their density in non-ultramafic soil were less significant than in the ultramafic substrate. An investigation of the invertebrate communities in forest litter and soil on Mount Guiting-Guiting in the Philippines, shows that ultramafic soils, even at higher elevations, were not poor in soil invertebrates, including Oligochaeta (Thomas and Proctor 1997), similar to earlier findings on Mount Silam, Sabah (Leakey and Proctor 1987).

Physiology and genetics

There is considerable interest in understanding the physiology and the underlying genetic basis for traits conferring adaptation to ultramafic soils (Bratteler et al. 2006; Palm and Van Volkenburgh 2014; von Wettberg and Wright 2011; Wu et al. 2008). The advent of novel molecular methods has provided unique approaches to exploring stress tolerance (Selby et al. 2014; Visioli and Marmiroli 2013) and ultramafic-associated plants will continue to provide model systems for such investigations (Arnold et al. 2016; von Wettberg et al. 2014). While these advances have not yet been made in tropical Asia, the region provides numerous opportunities for investigating the physiological and genetic aspects of adaptation to ultramafic soils. To date, much of the research in South and Southeast Asia has focused on discovering new hyperaccumulating plant species from ultramafic soils in the region.

Trace element hyperaccumulation

Plants found on ultramafic soils have long-been recognized as model systems to explore trace element hyperaccumulation (Gall and Rajakaruna 2013). There are well over 450 Ni hyperaccumulator plant species globally, all occurring on ultramafic soils (van der Ent et al. 2013c). Ultramafic associated plants are known to hyperaccumulate cobalt (Co) and Cu (>300 μ g g⁻¹ in their dry leaf tissue), and Ni (>1000 $\mu g~g^{-1}$ in their dry leaf tissue). For recent reviews of trace element hyperaccumulation, see Reeves (2003), Krämer (2010), van der Ent et al. (2013c, 2015e) and Pollard et al. (2014). Table 4 lists documented hyperaccumulator plants from the South and Southeast Asia region, listing the element hyperaccumulated, country of discovery, and relevant references. Figure 3 documents some of the nickel hyperaccumulator plants discovered from ultramafic soils in parts of South and Southeast Asia.

In one of the earliest geoecological studies of the region, Wither and Brooks (1977) and Brooks et al. (1977b) analysed herbarium samples of plants originating from Obi Island (North Moluccas). They identified *Myristica laurifolia* var. *bifurcata* (Myristicaceae), *Planchonella oxyhedra* (Sapotaceae), and *Trichospermum kjellbergii* (Malvaceae) as hyperaccumulators of Ni. The authors then analysed Ni concentrations in herbarium specimens of *T. kjellbergii* and *P. oxyhedra* from

within south and southeast Asia	ast Asia				
Region	Surface area of ultramafics (km²)	Total number of vascular plant species in the flora	Number of ultramafic- associated species	Number of ultramafic endemic References species (% ultramafic endemism)	References
New Caledonia	5470	3371	2150	1785 (83)	Jaffré (1992), van der Ent et al. (2015d), Isnard et al. (2016)
California, United States	~6000	5271	492	246 (4.7)	Anacker et al. (2011), Burge et al. (2016), Jepson Flora Project (2016), Safford et al. (2005)
Queensland, Australia	818	8500	553	18 (0.2)	Batianoff and Specht (1992), Batianoff and Singh (2001)
Western Australia, Australia	5654	~12,000	1355	14 (0.12)	Van der Ent et al. (2015d)
New Zealand	~310	2418	~800	15 (0.6)	Lee (1992), New Zealand Plant Conservation Network (2016), Van der Ent et al. (2015d)
Cuba	5300	6375	I	920 (14)	Reeves et al. (1999)
Zimbabwe	~ 3000	6385	322	322 (5)	Wild (1965), Proctor and Cole (1992)
Sabah	~3500	~8000	4252	347 (4.3)	Van der Ent et al. (2015a)
Sulawesi, Indonesia	~15,400	~5000	na	na	Van der Ent et al. (2013a)
Palawan, Philippines	~3000	1522	na	na	Davis and Heywood (1995)
Sri Lanka	7	3492	107	0	MOE (2012), Rajakaruna and Bohm (2002), Samithri (2015)

Table 3 Surface area covered by ultramafic rocks, total number of species in the regional flora, number of ultramafic-associated species, and number of ultra-mafic endemic species along with percent ultramafic endemism in the region's flora for a number of global hotspots for ultramafic endemism and for regions within South and Southeast Asia




Fig. 4 Ultramafic edaphic endemics from South and Southeast Asia: **a** The monotypic tree *Borneodendron aenigmaticum* (Euphorbiaceae) is endemic to Sabah (Malaysia) on ultramafic soils in the lowlands. **b** The world's largest carnivorous pitcher plant, *Nepenthes rajah* (Nepenthaceae) is endemic to Kinabalu Park in Sabah where it occurs in the montane zone. **c** The epiphytic or lithophytic orchid *Porpax borneensis* (Orchidaceae) is restricted to ultramafic outcrops in Sabah, Malaysia. **d** The recently described *Begonia moneta* (Begoniaceae) occurs lithophytically in lowland ultramafic forest in Sabah, Malaysia. **e** *Scaevola verticillata* (Goodeniaceae) is endemic to the summit of the ultramafic Mount Tambukon in Sabah, Malaysia. **f** The carnivorous *Drosera ultramafica* (Droseraceae) is endemic to a limited number of mountainous ultramafic outcrops in Malaysia and the Philippines. **g** *Rhododendron baconii* (Ericaceae) is another hyper-endemic restricted to Kinabalu Park, Sabah, Malaysia. **h** The specific epithet of *Pittosporum peridoticola* (Pittosporaceae) indicates its habitat is on ultramafic soils in Sabah, Malaysia (all images are by A. van der Ent)

throughout their range in Southeast Asia and Oceania. The findings confirmed previously known ultramafic areas in Sulawesi and Indonesian New Guinea, as well as one in Ambon (South Moluccas) which was not documented on geological maps. Their suspicions about the substrate were confirmed by a 1994 geological study that mapped peridotite and serpentinite outcrops in both Ambon and Seram (Linthout and Helmers 1994). A more recent study in Soroako, Sulawesi, examined leaf tissue from 23 plant species from former Ni mining sites in search of hyperaccumulator plants (Netty et al. 2012). As a result, *Sarcotheca celebica* (Oxalidaceae) was confirmed as a Ni hyperaccumulator, with 1039 μ g g⁻¹ Ni in dry leaf tissue.

In a study describing the general influence of the ultramafic geochemistry on growth patterns of plants overlying two Malaysian massifs, the Bukit Rokan and Petasih along the Bentong-Raub suture zone on the Peninsula, Tashakor et al. (2013) document that the serpentinite of the area is strongly weathered and gives rise to characteristic red lateritic soils (Ferralsols). They point out that the greatest physiological stress experienced by plants growing on ultramafic soils is due to the low Ca: Mg ratio and the generally low available nutrients, and not due to potentially phytotoxic elements present in the soil, which are, for the most part, not in a plant-available form.

In a study of the Bela Ophiolite in the Wadh area of Balochistan, Pakistan, Naseem et al. (2009) discovered *Pteropyrum olivieri* (Polygonaceae) in a localized population over ultramafic soils. Although the plant did not hyperaccumulate, it had moderate concentrations of Ni, Co, and Cr in its tissues, typical of most plants growing on ultramafic soils.

The ultramafics of Malaysia and Indonesia have received considerable attention with regard to taxa with high metal-accumulating behavior. A chemical analysis of leaf litter from trees growing on ultramafics in Sabah, Malaysia (Proctor et al. 1989) confirmed that trees grow at low foliar nutrient concentrations and can concentrate Ca in their leaf tissue. Leaf litter showed an average Ca:Mg ratio as well as a high level of Ni, suggesting that senescence may act as a way of excreting excess Ni. From analysis of leaf litter, they found that Shorea tenuiramulosa (Dipterocarpaceae) and an unidentified species of Syzygium (Myrtaceae) accumulated Ni and Mn, respectively, with 1000 $\mu g~g^{-1}$ Ni and 13,700 $\mu g~g^{-1}$ Mn dry leaf weight. Proctor et al. (1994) also reported a yet to be named Ni-hyperaccumulating species of Rinorea from Mt Piapi on Karakelong Island, northeast of Sulawesi in Indonesia with up to 1830 μ g g⁻¹ foliar Ni.

In an analysis of 51 herbarium specimens from both Malaysia and Indonesia, including from Mount Kinabalu (Sabah), Soroako and Malili (Sulawesi) and Yapen Island, Reeves (2003) found high Ni values in *Phyllanthus insulae-japen* (Phyllanthaceae), which had been collected once in 1961, and in *R. bengalensis, Brackenridgea palustris* subsp. *kjellbergii* (Ochnaceae), *Glochidion* spp. (Phyllanthaceae), and two species of *Psychotria* (Rubiaceae) which could not be identified to species level. One ultramafic subspecies of *D. gelonioides* was identified as a Ni hyperaccumulator (subsp. *tuberculatum*), whereas another subspecies was confirmed as a Zn hyperaccumulator on non-ultramafic soils (subsp. *pilosum*) (Baker et al. 1992).

In recent studies of Mt. Kinabalu, van der Ent et al. (2013b, 2015a, f) discovered nine species of Ni hyperaccumulators from the flora of Kinabalu Park in Sabah, Malaysia. Previously known hyperaccumulators from the region included R. bengalensis (Brooks and Wither 1977a, b), Rinorea javanica (Brooks et al. 1977a), P. balgooyi (Phyllanthaceae; Hoffmann et al. 2003), D. gelonioides (Baker et al. 1992), Psychotria cf. gracilis (Rubiaceae; Reeves 2003), and Shorea tenuiramulosa (Proctor et al. 1989). Van der Ent et al. (2013b, 2015f) added several more Ni hyperaccumulators, including Actephila alanbakeri (Cleistanthus sp. nov. in the original report) (Phyllanthaceae; 11,520 μ g g⁻¹), Flacourtia kinabal-uensis (Salicaceae; 7280 μ g g⁻¹), Glochidion mindorense (Phyllanthaceae; 2280 µg g⁻¹), Kibara coriacea (Monimiaceae; 5840 µg g⁻¹), Mischocarpus sundaicus (Sapindaceae) (4425 μ g g⁻¹), Phyllanthus cf. securinegioides (Phyllanthaceae; 23,300 μ g g⁻¹), Psychotria sarmentosa (Rubiaceae; 24,200 μ g g⁻¹), Walsura pinnata (Meliaceae; 4580 μ g g⁻¹), and *Xylosma luzoniensis* (Salicaceae; 5360 μ g g⁻¹) to the list, thereby documenting the highest number of Ni hyperaccumulators (15) known from any region within South and Southeast Asia.

In an effort to understand the factors contributing to Ni hyperaccumulation in Sabah, Malaysia, van der Ent et al. (2016b) examined the soil chemistry associated with 18 Ni hyperaccumulator plant species, comparing the chemistry of ultramafic soils where Ni hyperaccumulators were absent. The results showed that Ni hyperaccumulators are restricted to circum-neutral soils with relatively high phytoavailable Ca, Mg, and Ni. They hypothesized that either hyperaccumulators excrete large amounts of root exudates, thereby increasing Ni phytoavailability through intense rhizosphere mineral weathering, or that they have extremely high Ni uptake efficiency, thereby severely depleting Ni and stimulating re-supply of Ni via diffusion from labile Ni pools. Their results, however, tend to favor the latter hypothesis.

Nuclear microprobe imaging (micro-PIXE) shows that in *P. balgooyi* collected from ultramafic soils in Sabah, Malaysia, Ni concentrations were very high in the phloem of the stems and petioles, while in the leaves Ni was enriched in the major vascular bundles (Mesjasz-Przybylowicz et al. 2015). The preferential accumulation of Ni in the vascular tracts suggests that Ni is present in a metabolically active form. This research is important as the elemental distribution of *P. balgooyi* differs from that of many other Ni hyperaccumulators from temperate and Mediterranean regions where Ni is preferentially accumulated in leaf epidermal cells (Bhatia et al. 2004; Broadhurst et al. 2004; Tylko et al. 2007; Baklanov 2011).

In the Philippines, much of the ultramafic vegetation remains underexplored (Fernando et al. 2008; but see Baker et al. 1992; Fernando et al. 2013; Proctor et al. 1998, 2000a, b). Studies to date have revealed new Ni hyperaccumulators (e.g. Fernando and Rodda 2013; Hoffmann et al. 2003), including *Breynia cernua* (Phyllanthaceae; Gotera et al. 2014) and *P. balgooyi*, *P. erythrotrichus*, and *P. securinegioides* (Phyllanthaceae; Hoffmann et al. 2003; Quimado et al. 2015). A recent study described *Rinorea niccolifera* (Violaceae) as a novel taxon and Ni hyperaccumulator from Luzon Island, Philippines (Fernando et al. 2014).

Although in Sri Lanka's ultramafic outcrops are not associated with many Ni hyperaccumulator species, unlike those in Sabah, Malaysia (van der Ent et al. 2015a), several plant species currently found at Ussangoda hyperaccumulate Ni (see citations in Chathuranga et al. 2015; Samithri 2015). Notable in this regard are Evolvulus alsinoides (Convolvulaceae), Hybanthus enneaspermus (Violaceae), Flacourtia indica (Flacourtiaceae), Olax imbricata (Olacaceae), Toddalia asiatica (Rutaceae), Euphorbia heterophylla (Euphorbiaceae), Vernonia cinerea (Asteraceae) and Crotalaria sp. (Fabaceae). Senevirathne et al. (2000) also document Striga euphrasioides (Orobanchaceae), Cassia mimosoides (Fabaceae), and Blumea obliqua (Asteraceae) from Ussangoda as hyperaccumulating Ni, although subsequent studies have failed to confirm this earlier report. Five Cu hyperaccumulators [Geniosporum tenuiflorum (Lamiaceae; now Ocimum tenuiflorum), Clerodendrum infortunatum (Lamiaceae), Croton bonplandianus (Euphorbiaceae), Waltheria indica (Malvaceae), and Tephrosia villosa (Fabaceae)] are also found on ultramafic outcrops in Sri Lanka (Rajakaruna and Bohm 2002). Based on revised criteria for Cu hyperaccumulation (van der Ent et al. 2013c), Calotropis gigantea, Carissa spinarum, Cassia auriculata, Abutilon indicum, and Phyllanthus sp. undet., analysed by Rajakaruna and Bohm (2002), now also qualify as hyperaccumulators of Cu (Table 4). Although Cu hyperaccumulation is not a common phenomenon among ultramafic plants, a recent study has also documented unusual Cu uptake in a number of ultramafic plants in Malaysia and Brazil (van der Ent and Reeves 2015).

Evolutionary aspects

Ultramafic outcrops often harbor populations which are morphologically and physiologically distinct from those found on non-ultramafic soils. Such intraspecific variation, especially with respect to functionally important traits, is common in many ultramafic taxa worldwide (O'Dell and Rajakaruna 2011). Such variation can result from both local adaptation (i.e., ecotypic differentiation; Sambatti and Rice 2006; Turner et al. 2010) or phenotypic plasticity (Murren et al. 2006; Wu et al. 2010), and must be examined on a case-by-case basis. Suitable methods of examination include reciprocal or unilateral transplant experiments and common garden studies (Wright and Stanton 2011), as well as functional genomic and proteomic approaches (Selby et al. 2014; von Wettberg et al. 2014; von Wettberg and Wright 2011). Detecting intraspecific variation is the first step toward any investigation on the causes and consequences of adaptive evolution. Populations exhibiting intraspecific variation on ultramafic and non-ultramafic soils have led to numerous studies of speciation (Anacker 2014; Kay et al. 2011) and phylogenetic investigations (Anacker 2011; Anacker et al. 2011; Anacker and Harrison 2012), advancing our understanding of evolutionary and ecological theory (Harrison and Rajakaruna 2011). Molecular phylogenetic methods provide a unique protocol for testing and establishing species relationships, helping to shed light on how ultramafic endemics evolve (Baldwin 2005). The analysis of phylogenies for 23 genera from California shows that ultramafic endemics exhibit few transitions out of the endemic state (Anacker et al. 2011), suggesting that adaptation to ultramafics and subsequent diversification can lead to an evolutionary "dead end". But ultramafic lineages may not always represent evolutionary "dead ends" and may have the potential to further diversify via independent polyploidization and hybridization, even providing a pathway to radiate off ultramafic soils (Kolář et al. 2012).

Compared to these studies from other regions of the world, there is little information on evolutionary aspects of plants associated with ultramafic soils in South and Southeast Asia. A recent study from Sri Lanka shows that the ultramafic and non-ultramafic populations of *Fimbristylis ovata* (Cyperaceae) may be locally adapted to their respective soils (Chathuranga et al. 2015). The ultramafic population translocated significantly more Ni from its roots to shoots (translocation factor 0.43) than the non-ultramafic population (translocation factor 0.29). However, additional studies are required to determine whether the populations of *F. ovata*, or other species, including those hyperaccumulating metals such as Ni and Cu, deserve ecotypic recognition. Several ultramafic-associated taxa in Sri Lanka might benefit from

Life-form Zn Family Species Locality Ni Cu Со Mn Reference Acanthaceae Daedalacanthus Shrub India 1235-1862 Datta et al. (2015) suffruticosus Acanthaceae Ptyssiglottis cf. Sabah, Malaysia Van der Ent et al. Herb 1160 fusca (2015f) Amaranthaceae Aerva scandens 395 Brooks et al. (1978) Herb Sulawesi, Indonesia Amaranthaceae Herb Sulawesi, Indo-553 Brooks et al. (1978) Cyathula prostrata nesia Climber Sri Lanka 583 Rajakaruna and Apocynaceae Calotropis gigantea Bohm (2002) 702 Rajakaruna and Apocynaceae Carissa spinarum Climber Sri Lanka Bohm (2002) Herb 300 Brooks et al. (1978) Asteraceae Vernonia actaea Sulawesi, Indonesia Asteraceae Vernonia cinerea Herb Sri Lanka 1026 Samithri (2015) Chrysobalanaceae Licania splendens Shrub Zambales, Philip-2728 Fernando et al. (2013)pines Convolvulaceae Evolvulus alsinoides Sri Lanka 1478 Rajakaruna and Herb Bohm (2002) Dichapetalaceae Dichapetalum Climber/shrub Sabah, Malaysia 7000 Baker et al. (1992) gelonioides subsp. pilosum Dichapetalum Dichapetalaceae Shrub SE Asia 30,000 Baker et al. (1992) gelonioides subsp. sumatranum Dichapetalaceae Dichapetalum Shrub Malaysia and 26,600 Baker et al. (1992) geloniodes Philippines subsp. tuberculatum Andaman Islands, Brooks (1987), Datta Dichapetalaceae Dichapetalum Shrub 3160; 9740-36,100 aelonioides India et al. (2015) subsp. andamanicum Dipterocarpaceae Shorea tenuiramu-Tree Sabah, Malaysia 1790 Proctor et al. (1988a, b), Van der Ent losa et al. (2015a, b, c, d, e, f, g) Euphorbiaceae Croton bonplan-Tree Sri Lanka 2163 Rajakaruna and Bohm (2002) dianus Euphorbiaceae Euphorbia thymi-Shrub Sri Lanka 1074 Samithri (2015) folia Fabaceae Cassia auriculata Shrub Sri Lanka 885 Rajakaruna and Bohm (2002) Fabaceae Dalbergia beccarii Shrub Sabah, Malaysia 2623 Van der Ent and Reeves (2015) Fabaceae Tephrosia villosa Herb Sri Lanka 1858 Rajakaruna and Bohm (2002) Lamiaceae Clerodendrum Herb Sri Lanka 2278 _ Rajakaruna and infortunatum Bohm (2002) Lamiaceae Coleus scutellari-Herb Sri Lanka 500 _ Brooks et al. (1978) oides Lamiaceae Ocimum tenuiflo-Herb Sri Lanka 2266 Rajakaruna and _ Bohm (2002) rum Loganiaceae Strychnos anda-Climber India 2606-6893 Datta et al. (2015) manensis Loganiaceae Strychnos minor Climber India 3220-10,214 Datta et al. (2015)

Table 4 Unusual foliar elemental accumulation (Ni, Co, Cu, Mn or Zn—maximum recorded values in µg g⁻¹) in plants from South and Southeast Asia

Table 4 continued

Family	Species	Life-form	Locality	Ni	Cu	Co	Mn	Zn	Reference
Loganiaceae	Strychnos wal- lichiana	Climber	India	2924–15,630	-	-	_	-	Datta et al. (2015)
Malvaceae	Abutilon indicum	Shrub	Sri Lanka	_	915	-	-	-	Rajakaruna and Bohm (2002)
Malvaceae	Waltheria indica	Shrub	Sri Lanka	_	1504	-	-	-	Rajakaruna and Bohm (2002)
Meliaceae	Walsura mono- phylla	Tree	Malaysia and Philippines	7090	-	-	-	-	Baker et al. (1992)
Meliaceae	Walsura pinnata	Tree	SE Asia	4580	-	-	-	-	Van der Ent et al. (2015f)
Monimiaceae	Kibara coriacea	Tree	SE Asia	5840	-	-	-	-	Van der Ent et al. (2015f)
Moraceae	Ficus brevicuspis	Tree	India	28,322-30,564	-	_	-	-	Datta et al. (2015)
Myristicaceae	Knema matanensis	Tree	Indonesia	5000	-	-	-	-	Van der Ent et al. (2013a)
Myristicaceae	Myristica laurifolia var. bifurcata	Tree	Indonesia	1100	-		-	-	Wither and Brooks (1977)
Myrtaceae	Decaspermum blancoi	Shrub	Zambales, Philip- pines	1996	-		-	-	Fernando et al. (2013)
Dchnaceae	Brackenridgea palustris subsp. foxworthyi	Shrub	Philippines	7600	-	-	-	-	Baker et al. (1992)
Ochnaceae	Brackenridgea palustris subsp. kjellbergii	Tree	Sulawesi, Indo- nesia	1440	-	-	_	-	Reeves (2003)
Dchnaceae	Ochna integerrima	Tree	India	2465-5210	_	-	-	-	Datta et al. (2015)
Dlacaceae	Olax imbricata	Tree	Sri Lanka	1082	_	-	-	-	Samithri (2015)
Dxalidaceae	Sarcotheca celebica	Tree	Indonesia	1000	-	-	-	-	Van der Ent et al. (2013a, b, c)
Papilionaceae	Cassia sophera	Shrub	Sulawesi, Indo- nesia	-	333	-	-	-	Brooks et al. (1978)
Phyllanthaceae	Actephila alan- bakeri	Shrub	Sabah, Malaysia	11,520	-	-	-	-	Van der Ent et al. (2016c)
Phyllanthaceae	Aporosa chalaro- carpa	Tree	SE Asia	1560	-	-	-	-	Van der Ent et al. (2015f)
Phyllanthaceae	Baccaurea lanceo- lata	Tree	SE Asia	1450	-	-	-	-	Van der Ent et al. (2015f)
Phyllanthaceae	Breynia cernua	Shrub	Zambales, Philip- pines	3573	-	-	-	-	Gotera et al. (2014)
Phyllanthaceae	Cleistanthus sp. 1	Tree	Sabah, Malaysia	2110	-	-	-	-	Van der Ent et al. (2015f)
Phyllanthaceae	Glochidion aff. acustylum	Tree	Sulawesi, Indo- nesia	6060	-	-	-	-	Reeves (2003)
Phyllanthaceae	Glochidion brun- neum	Tree	SE Asia	6200	-	-	-	-	Van der Ent et al. (2015f)
Phyllanthaceae	Glochidion cf. lanceisepalum	Tree	Sabah, Malaysia	3270	-	-	-	-	Van der Ent et al. (2015f)
Phyllanthaceae	Glochidion cf. mindorense	Tree	SE Asia	2280	-	-	-	-	Van der Ent et al. (2015f)
Phyllanthaceae	Glochidion cf. rubrum	Tree	SE Asia	7000	-	-	-	-	Van der Ent et al. (2015f)
Phyllanthaceae	Glochidion cf. sericeum	Tree	Sabah, Malaysia	2190	-	1310	_	-	Van der Ent et al. (2015f); Van der Ent (unpublished)
Phyllanthaceae	<i>Glochidion</i> sp. 'bambangan'	Tree	Sabah, Malaysia	16,700	-	-	-	-	Van der Ent et al. (2015f)

Table 4 continued

Family	Species	Life-form	Locality	Ni	Cu	Со	Mn	Zn	Reference
Phyllanthaceae	<i>Glochidion</i> sp. 'nalumad'	Tree	Sabah, Malaysia	9000	_	-	-	_	Van der Ent et al. (2015f)
Phyllanthaceae	Phyllanthus balgooyi	Tree	Malaysia and Philippines	8610	-	-	_	-	Hoffmann et al. (2003), Mesjasz- Przybylowicz et al. (2015)
Phyllanthaceae	Phyllanthus eryth- rotrichus	Shrub	Zambales, Philip- pines	17,520	-	-	-	-	Quimado et al. (2015)
Phyllanthaceae	Phyllanthus securi- negioides	Shrub	Sabah, Malaysia	23,300	-	-	-	-	Baker et al. (1992), Van der Ent et al. (2015f)
Phyllanthaceae	Phyllanthus sp. undet.	Shrub	Sri Lanka	-	821	-	-	-	Rajakaruna and Bohm (2002)
Piperaceae	Peperomia pel- lucida	Shrub	Sulawesi, Indo- nesia	_	300	-	-	-	Brooks et al. (1978)
Rubiaceae	Psychotria cf. gracilis	-	Sabah, Malaysia	10,590	-	-	-	-	Reeves (2003)
Rubiaceae	Psychotria sarmen- tosa	Climber	Sabah, Malaysia	24,200	-	-	-	-	Van der Ent et al. (2015f)
Rubiaceae	<i>Psychotria</i> sp. undet.	-	Sulawesi, Indo- nesia	1820	-	-	-	-	Reeves (2003)
Rubiaceae	Urophyllum cf. macrophyllum	Herb	Sabah, Malaysia	-	-	-	10,464	-	Van der Ent and Reeves (2015)
Salicaceae	Flacourtia indica	Tree	Sri Lanka	1165	-	-	-	-	Samithri (2015)
Salicaceae	Flacourtia kinabal- uensis	Tree	Sabah, Malaysia	7280	-	-	-	-	Van der Ent et al. (2015f)
Salicaceae	Xylosma luzonensis	Tree	SE Asia	5360	-	-	-	-	Van der Ent et al. (2015f)
Sapindaceae	Mischocarpus sundaicus	Tree	SE Asia	4425	-		_	-	Van der Ent et al. (2015f)
Sapotaceae	Planchonella obovata	Tree	Zambales, Philip- pines	1005	-	-	_	-	Fernando et al. (2013)
Sapotaceae	Planchonella oxyedra	Tree	Obi Island, Indo- nesia	19,600	-	-	-	-	Wither and Brooks (1977)
Tiliaceae	Trichospermum kjellbergii	Tree	Indonesia	3770	-	-	_	-	Wither and Brooks (1977)
Urticaceae	Laportea ruderalis	Herb	Sulawesi, Indo- nesia	-	600	-	-	-	Brooks et al. (1978)
Verbenaceae	<i>Callicarpa</i> sp. undet.	Shrub	Zambales, Philip- pines	1052	-	-	-	-	Fernando et al. (2013)
Violaceae	Hybanthus enneas- permus	Shrub	Sri Lanka	1862	-	-	-	-	Rajakaruna and Bohm (2002)
Violaceae	Rinorea benga- lensis	Tree	S & SE Asia and Australia	2723–18,840	-	-	-	-	Brooks and Wither (1977); Datta et al. (2015)
Violaceae	Rinorea javanica	Tree	SE Asia	9680	-	-	-	-	Brooks and Wither (1977)
Violaceae	Rinorea niccolifera	Shrub	Luzon Island, Philippines	18,388	-	-	-	-	Fernando et al. (2014)
Violaceae	<i>Rinorea</i> sp. nov.	Shrub	Talaud Island, Indonesia	1830	-	-	-	-	Proctor et al. (1994)

further observations and additional greenhouse studies to determine whether the ultramafic-associated populations are genetically distinct and are worthy of ecotypic recognition (Rajakaruna and Bohm 2002). These taxa include several Ni-accumulating and -hyperaccumulating species, particularly *Hybanthus enneaspermus* (Violaceae), *Evolvulus alsinoides* (Convolvulaceae), *Crotalaria* sp. (Fabaceae), *Desmodium triflorum* (Fabaceae) and *Fimbristylis* sp. (Cyperaceae), all of which show detectable phenotypic differences between ultramafic and nonultramafic populations. Studies exploring causes and consequences of phenotypic differences between populations found on and off ultramafic soils can add much to our understanding of the origins of ultramafic specialists in the South and Southeast Asia region.

Phytotechnologies

The use of trace element hyperaccumulators to clean up polluted sites, i.e. phytoremediation, is gaining recognition as a viable green technology (Neilson and Rajakaruna 2014). Phytoremediation is based on the premise that plants which remove selected pollutants from the soil and translocate them to their above-ground biomass can then be harvested and disposed of through incineration or elemental recovery, a process known as phytomining (Chaney et al. 2014; van der Ent et al. 2015g). Ultramafic plants in the genera Alyssum (Brassicaceae), Streptanthus (Brassicaceae), Noccaea (Brassicaceae), and Berkheya (Asteraceae) have been used in phytoremediation and phytomining of Ni-enriched ultramafic sites in temperate and Mediterranean regions (Ho et al. 2013; Morel et al. 2006; Gall and Rajakaruna 2013; Sheoran et al. 2009; van der Ent et al. 2015g). Given the large number of hyperaccumulator species currently known from tropical Asia (Gall and Rajakaruna 2013; Reeves 2003), there should be considerable interest in using these unique plants in the remediation of regional sites contaminated with metal and metalloid pollutants.

Phytoremediation and phytomining

Bandara et al. (2017) investigated the effect of biochar and fungal-bacterial co-inoculation on soil enzymatic activity and immobilization of heavy metals in soil collected from an ultramafic outcrop in Sri Lanka. The addition of biochar to ultramafic soil immobilized heavy metals and decreased soil enzymatic activities while the addition of microbial inoculants improved plant growth by mitigating heavy metal toxicity and enhancing soil enzymatic activities. Additional studies from Sri Lanka confirm the importance of (i) bacterial-fungal inoculation as a soil-quality enhancer and a plant-growth promoter in the presence of heavy metals found in ultramafic soils (Seneviratne et al. 2016a, b), and, (ii) biochar as a soil amendment to immobilize Cr, Ni, and Mn in ultramafic soil, thereby reducing metal-induced plant toxicities (Herath et al. 2014).

The potential for microbial remediation (reduction) of Cr(VI) by indigenous microbial populations from the ultramafic soils of Sukinda mines in Jaipur, Orissa, India, was investigated by Mishra et al. (2009). The best reducer of Cr (V1) was *Staphylococcus aureus*, a gram-positive

bacterium whose thick layer of peptidoglycan acts as a strong absorbent. The taxon tolerated a Cr concentration of 250 mg L⁻¹ and was resistant to Ni up to 1000 mg L⁻¹. The bacterium was recommended for the bioremediation of both Cr and Ni, showing complete Cr(VI) to Cr(III) degradation in 22 h, and Ni²⁺ degradation to 90% in 22 h. Similarly, Bohidar et al. (2009) explored the possibility of Ni recovery from chromite tailings at the Sukinda mines by using three fungal strains.

In another study, Mohanty et al. (2011) utilized phytoremediation in South Kaliapani, a chromite mining ultramafic area in Orissa, India. Chromium was extracted by growing Oryza sativa cv. Khandagiri (rice; Poaceae) in contaminated soil and irrigating with mine wastewater. Chromium levels were reduced (70-90%) after 100 days, with accumulation levels ranging from 125 to 498 μ g g⁻¹ in leaves, 25 to 400 μ g g⁻¹ in stems, and 5 to 23 μ g g⁻¹ in the grain. Absorption into roots was higher by two orders of magnitude than into any aerial part of the plant. Mohanty et al. (2012) also investigated the phytoremediation potential of O. sativa, Brachiaria mutica (Poaceae), and Eichhornia crassipes (Pontederiaceae) to reduce levels of Cr(VI) in mine waste-water. Eichhornia crassipes was most successful with 25-54% reduction while B. mutica contributed to an 18-33% reduction.

Kfayatullah et al. (2001), in a study of plants and soils of the Malakand chromite-rich ultramafic area and Mardan non-ultramafic areas of the North-West Frontier Province, Pakistan, focused on enzyme-bound metal accumulation in plant tissue. *Verbascum thapsus* (Scrophulariaceae), an edible plant, accumulated greater than $100 \ \mu g \ g^{-1}$ of several metals, including Ni and Cr, but was not recommended for phytoremediation efforts.

Indonesia (Sulawesi and Halmahera Islands) has some of the largest surface exposures of ultramafic bedrock in the world. Lateritic Ni-mining operations have continued in the region since the early twentieth century, setting the stage for exploring the use of native plants for phytoremediation and phytomining. Twelve native species known to hyperaccumulate Ni are recommended by van der Ent et al. (2013a) for use in phytotechnologies in Indonesia.

Threats and conservation

Ultramafic areas are a high priority for biodiversity conservation because of the relatively large numbers of endemic species, ecotypes, and rare species that they harbour (Boyd et al. 2009). The conservation and restoration of these naturally fragmented, edaphically unique, and biodiverse habitats require special attention (Baker et al. 2010; O'Dell 2014; Thorne et al. 2011; Whiting et al. 2004). It is unclear how stressors, such as atmospheric N deposition (Vallano et al. 2012), suppression of fire (Arabas 2000; Safford and Harrison 2004) and climate change (Damschen et al. 2012; Anacker and Harrison 2012) documented for temperate and Mediterranean ultramafics, impact tropical Asia's ultramafic ecosystems.

The combined forces of forest clearing, agricultural development and mining contribute to unprecedented habitat loss in South and Southeast Asia (Duckworth et al. 2012; Hughes 2017; Sodhi et al. 2004). In fact, Southeast Asia has a higher annual rate of deforestation than Meso-America, South America, or sub-Saharan Africa, and that rate has continued to increase between 1990 and 2005 (Giam et al. 2010; Sodhi et al. 2010). This is especially of concern as Southeast Asia has a higher proportion of its vascular plant, reptile, bird, and mammal species categorised as globally threatened on the Red List compared to Meso- and South America and sub-Saharan Africa (Sodhi et al. 2010). With such limited study of ultramafics in South and Southeast Asia, it is unclear how increasing habitat loss is impacting biodiverse ultramafic outcrops in the region.

Malaysia has one of the most species-rich ultramafic floras in the world. The over 3500 km² of ultramafic outcrops in Sabah (4.6% of the total landmass of the state) on the island of Borneo harbor a total of 4252 plant species (van der Ent et al. 2015a). Over 2542 plant species have been documented on ultramafic outcrops in Kinabalu Park alone, of which a large percentage is endemic to either Kinabalu Park or to Borneo (van der Ent et al. 2015a; Fig. 4). Despite the existence of this species-rich flora, the plant diversity and ecology of many ultramafic outcrops in Sabah remain largely unknown because of a lack of focused research. Furthermore, plant diversity in many areas of Sabah is severely threatened by land-use conversion and, because often plant species occur only at a single or a few ultramafic sites, and hence impacts on the ecosystems that support them could eventually result in their extinction. While it is necessary to identify stressors impacting ultramafic habitats of South and Southeast Asia for their proper management, it is even more critical that basic geoecological surveys of ultramafic outcrops, including the extensive exposures in Sulawesi and Halmahera, are prioritised for cataloguing plant diversity and other biota. This is especially critical as many of these outcrops likely harbor rare and endemic species in need of urgent conservation attention.

Although Sri Lanka's ultramafic flora appears to be impoverished with respect to endemic species or hyperaccumulator taxa, the ultramafic sites harbor several taxa worthy of conservation. For example, Ussangoda, the site that has received the most research attention, is home to: four near-threatened species, *Striga angustifolia* (Orobanchaceae), *Maerua arenaria* (Capparaceae), *Salvadora percia* (Salvadoraceae), and *Olax imbricata* (Olacaceae); two vulnerable species, Cyanotis adscendens (Commelinaceae), Pachygone ovata (Menispermaceae); and one data deficient species, Alysicarpus monilifer (Fabaceae; MOE 2012). Therefore, it is critical that Sri Lanka's ultramafic outcrops receive regional and national recognition and are declared as ecologically sensitive sites (i.e. geoecological preserves) to be set aside for future investigations. In 2010, Ussangoda was declared as a National Park with approximately 350 hectares, including areas overlaying ultramafic rock, set aside for conservation purposes (Department of Wildlife Conservation 2015). Without such conservation, proper management, and research, these unique habitats and their physiologically distinct biota are extremely vulnerable. Rinorea bengalensis (Violaceae) offers an example of why such efforts are urgently needed. Brooks et al. (1977a, b) conducted a survey of herbarium specimens from the entire range of this species, encompassing Sri Lanka, the Malay Archipelago, New Guinea, the Solomon Islands and Queensland, Australia, and found that Ni hyperaccumulation is a constitutive trait in this species when growing on ultramafic soil. The herbarium specimen analysed from Sri Lanka contained 10,000 μ g g⁻¹ and the locality indicated on the map presented by Brooks et al. (1977a) suggests a collection in the central part of the island (see Fig. 1 in Rajakaruna and Baker 2004). However, it was not encountered in field exploration by Rajakaruna and Bohm (2002) and was presumed extinct in Sri Lanka (Ministry of Environment and Renewable Energy 2012). Interestingly, the taxon was recently recollected in southwestern Sri Lanka (Siril Wijesundara, National Institute of Fundamental Studies, Sri Lanka, pers. comm.), however, soil and plant tissue elemental concentrations have yet to be determined.

Conclusions

Information gaps and future directions

Ultramafic outcrops are natural laboratories for experimental and applied research in a wide range of disciplines. They provide numerous opportunities for collaborations among geologists, pedologists, botanists, zoologists, microbiologists, and land managers focusing on conservation and restoration research. However, research on the ultramafic outcrops in South and Southeast Asia has been limited, with most effort to date focused on Malaysia, the Philippines, the Andaman Islands (India), and Sri Lanka (Table 1). We were unable to find any published literature on ultramafic geoecology of other South (Afghanistan, Bhutan, Nepal) and Southeast Asian (Myanmar, Laos, Thailand, Vietnam) countries despite the known occurrences of ultramafic lithologies in these locales. The limited number of published studies we found for Myanmar, Thailand, and Vietnam (Table 1) focused on geological, mineralogical, or geochemical research.

Throughout South and Southeast Asia, detailed and systematic surveys will likely reveal numerous species new to science, including trace element hyperaccumulators. Recent research conducted in Sabah, Malaysia by van der Ent et al. (2014, 2015a, f) which led to the discovery of 24 new hyperaccumulator species, is a case in point. Detailed floristic surveys should be undertaken across the region and species showing unusual physiological behavior (such as trace element accumulation) or exhibiting distinct morphological traits relative to populations on non-ultramafic soils may be further studied under laboratory and greenhouse conditions. Additionally, species showing intraspecific variation between ultramafic and non-ultramafic populations may be evaluated via population genetic studies to determine whether ultramafic populations are genetically distinct from those found on non-ultramafic soils. For those species showing intraspecific variation with respect to morphological or physiological features, including flowering times between ultramafic and nonultramafic populations, common garden and reciprocal transplant experiments can be undertaken to examine whether populations are locally adapted to their substrate. Such types of experimental studies are currently lacking entirely from the region.

In addition to detailed studies of vascular plants, it is important to pay close attention to non-vascular plants such as bryophytes, cryptogamic species such as lichens, soil algae and cyanoprokaryotes, and belowground microbes and soil invertebrates. Such investigations will likely reveal species that are endemic to the substrate or show a high affinity to ultramafic soils, as shown for such research conducted in South Africa (Venter et al. 2015) and California, USA (Rajakaruna et al. 2012).

Species documented as trace element hyperaccumulators may be investigated under controlled conditions for their suitability for phytoremediation or phytomining and tested under field conditions for their effectiveness in site reclamation and restoration. The resulting information can be added to the global database of metal hyperaccumulating species (Global Hyperaccumulator Database 2016: http://www.hyperaccumulators.org). Finally, it is critical that tropical Asia's ultramafic outcrops receive regional, national, and global recognition and that key sites receive appropriate statutory protection so that future scientific research is possible.

One of the options for protection at a national level by the state is the inclusion of ultramafic sites in the Global Geopark Network (GGN). Conservation and protection of landscapes of geological significance at a national and international level is promoted by UNESCO under its Global Geoparks Scheme (UNESCO 2016). At a national level, relevant authorities should pursue this option as a long-term conservation strategy, which would provide a holistic approach to protection by incorporating a management strategy including education and sustainable development. The latter would mobilize the local population for economic benefits by participating in the conservation efforts through local and international ecotourism. This, however, also requires meeting the stringent guidelines laid out by UNESCO to be included in the GGN. Currently, ultramafic sites in South and Southeast Asia are not in the GGN but would meet the basic requirements laid out by UNESCO.

Authors' contributions

Conceptualization, NR, AE, MCMI; writing original manuscript draft, MLG; writing and editing, NR, AE, MCMI; visualization, MLG, AE, NR. All authors read and approved the final manuscript.

Author details

¹ Center for Water and Environment, Natural Resources Research Institute, University of Minnesota, Duluth, MN 55811, USA. ² Centre for Mined Land Rehabilitation, Sustainable Minerals Institute, The University of Queensland, Brisbane, QLD, Australia. ³ Laboratoire Sols et Environnement, Université de Lorraine-INRA, UMR 1120, Nancy, France. ⁴ Plant Biology Laboratory, National Institute of Fundamental Studies, Kandy 20000, Sri Lanka. ⁵ Biological Sciences Department, California Polytechnic State University, San Luis Obispo, CA 93407, USA. ⁶ Unit for Environmental Sciences and Management, North-West University, Potchefstroom 2520, South Africa.

Acknowledgements

A. van der Ent is the recipient of a Discovery Early Career Researcher Award (DE160100429) from the Australian Research Council. The French National Research Agency through the national "Investissements d'avenir" program (ANR-10-LABX-21, LABEX RESSOURCES21) and through the ANR-14-CE04-0005 Project "Agromine" is acknowledged for funding support to A. van der Ent. N. Rajakaruna is supported by a US Research Scholar Fulbright Award for 2016–2017 and the National Institute of Fundamental Studies, Kandy, Sri Lanka. We would like to thank lan Medeiros for his constructive comments on an earlier draft of this manuscript.

Competing interests

The authors declare that they have no competing interests.

Received: 28 October 2016 Accepted: 1 March 2017 Published online: 03 April 2017

References

- Acharya C, Kar R, Sukla L (1998) Short communication: leaching of chromite overburden with various native bacterial strains. World J Microbiol Biotechnol 14:769–771. doi:10.1023/A:1008888031842
- Adam JH (2002) Demographic study of *Nepenthes* species (Nepenthaceae) recorded along the trail to the summit of Mount Kinabalu in Sabah, Malaysia. Pak J Biol Sci 5:419–426
- Aggangan NS, Dell B, Malajczuk N (1998) Effects of chromium and nickel on growth of the ectomycorrhizal fungus *Pisolithus* and formation of ectomycorrhizas on *Eucalyptus urophylla* S.T. Blake. Geoderma 84:15–27. doi:10.1016/S0016-7061(97)00118-3
- Aiba S, Kitayama K (1999) Structure, composition and species diversity in an altitude-substrate matrix of rain forest tree communities on Mount Kinabalu, Borneo. Plant Ecol 140:139–157. doi:10.102 3/A:1009710618040
- Aiba S-I, Sawada Y, Takyu M, Seino T, Kitayama K, Repin R (2015) Structure, floristics and diversity of tropical montane rain forests over ultramafic soils

on Mount Kinabalu (Borneo) compared with those on non-ultramafic soils. Aust J Bot 63(4):191–203. doi:10.1071/BT14238

- Alexander EB (2009) Soil and vegetation differences from peridotite to serpentinite. Northeast Nat 16(5):178–192. doi:10.1656/045.016.0515
- Alexander EB, DuShey J (2011) Topographic and soil differences from peridotite to serpentinite. Geomorphology 135(3–4):271–276. doi:10.1016/j. geomorph.2011.02.007
- Alexander EB, Coleman RG, Keeler-Wolf T, Harrison SP (2007) Serpentine geoecology of Western North America: geology, soils, and vegetation. Oxford University Press, New York
- Anacker BL (2011) Phylogenetic patterns of endemism and diversity. In: Harrison SP, Rajakaruna N (eds) Serpentine: the evolution and ecology of a model system. University of California Press, Berkeley
- Anacker BL (2014) The nature of serpentine endemism. Am J Bot 101:219–224. doi:10.3732/ajb.1300349
- Anacker BL, Harrison SP (2012) Climate and the evolution of serpentine endemism in California. Evol Ecol 26:1011–1023. doi:10.1007/ s10682-011-9532-4
- Anacker BL, Whittall JB, Goldberg EE, Harrison SP (2011) Origins and consequences of serpentine endemism in the California flora. Evolution 65:365–376. doi:10.1111/j.1558-5646.2010.01114.x
- Arabas KB (2000) Spatial and temporal relationships among fire frequency, vegetation, and soil depth in an eastern North American serpentine barren. J Torrey Bot Soc 127:51–65
- Argent G, Wilkie P, Maduli D (2007) *Lobelia proctorii* sp. nov. (Lobelioideae, Campanulaceae/Lobeliaceae) from the Philippines. Plant Ecol 192:157–160. doi:10.1007/s11258-007-9306-9
- Arnold BA, Lahner B, DaCosta J, Weisman C, Hollister J, Salt D, Bomblies K, Yant L (2016) Borrowed alleles and convergence in serpentine adaptation. Proc Natl Acad Sci USA 113:8320–8325. doi:10.1073/ pnas.1600405113
- Baker AJM, Proctor J, Van Balgooy MMJ, Reeves RD (1992) Hyperaccumulation of nickel by the flora of the ultramafics of Palawan, Republic of the Philippines. In: Baker AJM, Proctor J, Reeves RD (eds) The vegetation of ultramafic (Serpentine) soils: proceedings of the first international conference on serpentine ecology. Intercept Ltd., Andover
- Baker AJM, Ernst WHO, Van der Ent A, Malaisse F, Ginocchio R (2010) Metallophytes: the unique biological resource, its ecology and conservational status in Europe, central Africa and Latin America. In: Batty LC, Hallberg KB (eds) Ecology of industrial pollution. Ecological Reviews. Cambridge University Press, Cambridge
- Baklanov IA (2011) Heterogeneity of epidermal cells in relation to nickel accumulation in hyperaccumulator plants belonging to the genus *Alyssum* L. Cell Tissue Biol 5:603–611. doi:10.1134/S1990519X11060034
- Baldwin BG (2005) Origin of the serpentine-endemic herb Layia discoidea from the widespread L. glandulosa (Compositae). Evolution 59:2473–2479. doi:10.1111/j.0014-3820.2005.tb00956.x
- Bandara T, Herath I, Kumarathilaka P, Seneviratne M, Seneviratne G, Rajakaruna N, Vithanage M (2017) Role of woody biochar and fungal-bacterial co-inoculation on soil enzyme activity and heavy metal immobilization in serpentine soil. J Soils Sediments 17:665–673. doi:10.1007/s11368-015-1243-v.
- Banerjee PK (1972) Geology and geochemistry of the Sukinda ultramafic field, Cuttack district. Orissa Mem Geol Surv India 103:1–158
- Barthlott W, Hostert A, Kier G, Küper W, Kreft H, Mutke J, Rafiqpoor MD, Sommer JH (2007) Geographic patterns of vascular plant diversity at continental to global scales. Erdkunde 61(4):305–315. doi:10.3112/ erdkunde.2007.04.01
- Batianoff GN, Specht RL (1992) Queensland (Australia) serpentinite vegetation. In: Proctor J, Baker AJM, Reeves RD (eds) The vegetation of ultramafic (serpentine) soils. Intercept Ltd, Andover, UK, pp 109–128
- Batianoff GN, Singh S (2001) Central Queensland serpentine landforms, plant ecology and endemism. S Afr J Sci 97:495–500
- Batten KM, Scow KM, Davies KF, Harrison SP (2006) Two invasive plants alter soil microbial community composition in serpentine grasslands. Biol Invasions 8:217–230. doi:10.1007/s10530-004-3856-8
- Bhatia NP, Walsh KB, Orlic I, Siegele R, Ashwath N, Baker AJM (2004) Studies on spatial distribution of nickel in leaves and stems of the metal hyperaccumulator Stackhousia tryonii Bailey using nuclear microprobe (micro-PIXE) and EDXS techniques. Funct Plant Biol 31:1061–1074

- Bhatta K, Ghosh B (2014) Chromian spinel-rich black sands from eastern shoreline of Andaman Island, India: implication for source characteristics. J Earth Syst Sci 123:1387–1397. doi:10.1007/s12040-014-0474-4
- Biswas S, Saikat S, Dey R, Mukherjee S, Banerjee PC (2013) Microbial leaching of chromite overburden from Sukinda mines, Orissa, India using *Aspergillus niger*. Int J Miner Metall Mater 20:705–712. doi:10.1007/s12613-013-0787-3
- Bohidar S, Mohapatra S, Sukla LB (2009) Nickel recovery from chromite overburden of Sukinda using fungal strains. Int J Integr Biol 5:103–108
- Borhidi A (1992) The serpentine flora and vegetation of Cuba. In: Baker AJM, Proctor J, Reeves RD (eds) The vegetation of ultramafic (Serpentine) soils. Proc. 1st international conference on serpentine ecology. Intercept Ltd., Andover
- Boyd RS (2009) High-nickel insects and nickel hyperaccumulator plants: a review. Insect Sci 16(1):19–31. doi:10.1111/j.1744-7917.2009.00250.x
- Boyd RS (2014) Ecology and evolution of metal-hyperaccumulating plants. In: Rajakaruna N, Boyd RS, Harris TB (eds) Plant ecology and evolution in harsh environment. Nova Science Publishers, Hauppauge
- Boyd RS, Kruckeberg AR, Rajakaruna N (2009) Biology of ultramafic rocks and soils: research goals for the future. Northeast Nat 16(5):422–440. doi:10.1656/045.016.0530
- Brady KU, Kruckeberg AR, Bradshaw HD (2005) Evolutionary ecology of plant adaptation to ultramafic soils. Annu Rev Ecol Evol Syst 36:243–266. doi:10.1146/annurev.ecolsys.35.021103.105730
- Bratteler M, Lexer C, Widmer A (2006) Genetic architecture of traits associated with serpentine adaptation of *Silene vulgaris*. J Evol Biol 19:1149–1156. doi:10.1111/j.1420-9101.2006.01090.x
- Brearley FQ (2005) Nutrient limitation in a Malaysian ultramafic soil. J Trop For Sci 17:596–609
- Briscoe LRE, Harris TB, Dannenberg E, Broussard W, Olday FC, Rajakaruna N (2009) Bryophytes of adjacent serpentine and granite outcrops on the Deer Isles, Maine, USA. Rhodora 111:1–20. doi:10.3119/07-31.1
- Broadhurst CL, Chaney RL, Angle JS, Erbe EF, Maugel TK (2004) Nickel localization and response to increasing Ni soil levels in leaves of the Ni hyperaccumulator Alyssum murale. Plant Soil 265:225–242
- Brooks RR (1987) Serpentine and its vegetation: a multidisciplinary approach. Dioscorides Press, Portland
- Brooks RR, Wither ED (1977) Nickel hyperaccumulation by *Rinorea* bengalensis (Wall.) O.K. J Geochem Explor 7:295–300. doi:10.1016/0375-6742(77)90085-1
- Brooks RR, Wither ED, Zepernick B (1977a) Cobalt and nickel in *Rinorea* species. Plant Soil 47:707–712. doi:10.1007/BF00011041
- Brooks RR, Lee J, Reeves RD, Jaffré T (1977b) Detection of nickeliferous rocks by analysis of herbarium specimens of indicator plants. J Geochem Explor 7:49–57. doi:10.1016/0375-6742(77)90074-7
- Brooks RR, Wither ED, Westra LY (1978) Biogeochemical copper anomalies on Salajar Island Indonesia. J Geochem Explor 10:181–188. doi:10.1016/0375-6742(78)90017-1
- Bruijnzeel LA (1990) Soil moisture regime as a major factor determining vegetation structure on ultramafic soils in Palawan, the Philippines, and Sabah, Malaysia. Act Bot Need 39:402
- Bruijnzeel LA, Waterloo MJ, Proctor J, Kuiters AT, Kotterink B (1993) Hydrological observations in montane rain forests on Gunung Silam, Sabah, Malaysia, with special reference to the 'Massenerhebung' effect. J Ecol 81:145–167
- Burge DO, Thorne JH, Harrison SP, O'Brien BC, Shevock JR, Alverson ER, Hardison LK, Delgadillo J, Junak S, Oberbauer T, Rebman JP, Riemann H, Vanderplank SE, Barry T (2016) Plant diversity and endemism in the California Floristic Province. Madroño 63(2):3–206. doi:10.3120/ madr-63-02-3-206.1
- Cardace D, Meyer-Dombard DR, Olsen AA, Parenteau MN (2014) Bedrock and geochemical controls on extremophile habitats. In: Rajakaruna N, Boyd RS, Harris TB (eds) Plant ecology and evolution in harsh environments. Nova Science Publishers, Hauppauge
- Central Energy Resources Team (1999) Generalized Geology of the Far East (geo3al), US Geological Survey. https://catalog.data.gov/dataset/generalized-geology-of-the-far-east-geo3al. Accessed 12 Oct 2016
- Chakraborty KL, Chakraborty TL (1984) Geological features and origin of the chromite deposits of Sukinda Valley, Orissa, India. Miner Deposita 19:256–265. doi:10.1007/BF00204378
- Chaney RL, Reeves RD, Baklanov IA, Centofanti T, Broadhurst CL, Baker AJM, Van der Ent A, Roseberg RJ (2014) Phytoremediation and phytomining: using plants to remediate contaminated or mineralized environments.

In: Rajakaruna N, Boyd RS, Harris TB (eds) Plant ecology and evolution in harsh environment. Nova Science Publishers, Hauppauge

- Chathuranga PKD, Dharmasena SKAT, Rajakaruna N, Iqbal MCM (2015) Growth and nickel uptake by serpentine and non-serpentine populations of *Fimbristylis ovata* (Cyperaceae) from Sri Lanka. Aust J Bot 63:128–133. doi:10.1071/BT14232
- Chaudhury K, Datta S, Mukherjee PK (2015) Mapping the vegetation of the ultramafic outcrops of Saddle Hills (North Andaman Islands, India) using remote-sensing tools. Aust J Bot 63:234–242. doi:10.1071/ BT14243
- Cheek M (2015) Nepenthes (Nepenthaceae) of Halmahera, Indonesia. Blumea 59:215–225. doi:10.3767/000651915X689091
- Chen J, Wong KM, Van der Ent A, Tan HTW (2014) Nine new species of *Timonius* (Rubiaceae) from Kinabalu Park, Borneo. Phytotaxa 181:138–150. doi:10.11646/phytotaxa.181.3.2
- Chung AYC, Chew SKF, Majapun R, Nilus R (2013) Insect diversity of Bukit Hampuan Forest Reserve, Sabah, Malaysia. J Threat Taxa 5:4461–4473
- Damschen El, Harrison SP, Ackerly DD, Fernandez-Going BM, Anacker BL (2012) Endemic plant communities on special soils: early victims or hardy survivors of climate change? J Ecol 100:1122–1130. doi:10.1111/j.1365-2745.2012.01986.x
- Datta S, Chaudhury K, Mukherjee PK (2015) Hyperaccumulators from the serpentines of Andaman, India. Aust J Bot 63:243–251. doi:10.1071/ BT14244
- Davis S, Heywood VH (eds) (1995) Centres of plant diversity, volume 2: Asia, Australasia and the Pacific. International Union for the Conservation of Nature and Natural Resources, p 578
- Department of Wildlife Conservation (2015) National Parks. http://www.dwc. gov.lk/index.php/en/national-parks. Accessed 27 Oct 2016
- Dhakate R, Singh VS (2008) Heavy metal contamination in groundwater due to mining activities in Sukinda Valley, Orissa—a case study. J Geogr Reg Plann 1:48–67
- Dissanayaka CB (1982) The geology and geochemistry of the Uda Walawe serpentinite. Sri Lanka. J Natn Sci Coun Sri Lanka 10:13–34
- Dissanayake CB, Van Riel BJ (1978) The petrology and geochemistry of a recently discovered nickeliferous serpentinite from Sri Lanka. J Geol Soc India 19:464–471
- Duckworth JW, Batters G, Belant JL, Bennett EL, Brunner J, et al. (2012) Why South-east Asia should be the world's priority for averting imminent species extinctions, and a call to join a developing cross-institutional programme to tackle this urgent issue. S.A.P.I.E.N.S 5(2). http://sapiens. revues.org/1327. Accessed 12 Oct 2016
- Elam DR, Wright DH, Goettle B (1998) Recovery plan for serpentine soil species of the San Francisco Bay Area. US Fish and Wildlife Service, Region 1, Portland, OR
- Favero-Longo SE, Isocrono D, Piervittori R (2004) Lichens and ultramafic rocks: a review. Lichenologist 36:391–404. doi:10.1017/S0024282904014215
- Fernando ES, Rodda M (2013) *Marsdenia purpurella* (Apocynaceae, Asclepiadoideae), a new species from the Philippines. Gard Bull 65:143–148
- Fernando ES, Suh MH, Lee J, Lee DK (2008) Forest formations of the Philippines. ASEAN-Korea Environmental Cooperation Unit, Seoul National University, Seoul, pp 1–232
- Fernando ES, Quimado MO, Trinidad LC, Doronila AI (2013) The potential use of indigenous nickel hyperaccumulators for small scale mining in the Philippines. J Degrad Min Land Manag 1:21–26
- Fernando ES, Quimado MO, Doronila AI (2014) Rinorea niccolifera (Violaceae), a new, nickel-hyperaccumulating species from Luzon Island, Philippines. Phytokeys 37:1–13. doi:10.3897/phytokeys.37.7136
- Fleischmann A, Robinson A, Mcpherson S, Heinrich V, Gironella E, Madulid DA (2011) *Drosera ultramafica* (Droseraceae), a new sundew species of the ultramafic flora of the Malesian highlands. Blumea 56:10–15. doi:10.376 7/000651911X560907
- Fowlie JA (1985) Malaya revisited XXIX, rediscovering the habitat of *Paphiopedilum dayanum* on serpentine cliffs on Mount Kinabalu in Eastern Malaysia (Formerly North Borneo). Orchid Digest 49:124–129
- Fujii K, Hartono A, Funakawa S, Uemuraa M, Sukartiningsih Kosaki T (2011) Acidification of tropical forest soils derived ultramafic and sedimentary rocks in East Kalimantan, Indonesia. Geoderma 160(3–4):311–323. doi:10.1016/j.geoderma.2010.09.027
- Gall JE, Rajakaruna N (2013) The physiology, functional genomics, and applied ecology of heavy metal-tolerant Brassicaceae. In: Lang M (ed)

Brassicaceae: characterization, functional genomics and health benefits. Nova Science Publishers Inc, Hauppauge

- Ghosh S, Paul AK (2015) Heterotrophic leaching of metals from Indian chromite mining overburden. Int J Min Reclam Environ 1–12. doi: 10.1080/17480930.2015.1118181
- Giam X, Ng TH, Yap VB, Tan HTW (2010) The extent of undiscovered species in Southeast Asia. Biodivers Conserv 19:943–954. doi:10.1007/ s10531-010-9792-2
- Global Hyperaccumulator Database (2016) http://hyperaccumulators.smi. uq.edu.au/collection/. Accessed 27 Oct 2016
- Gotera KC, Doronila Al, Claveria RJR, Perez TR et al (2014) *Breynia cernua* (Poir.) Müll. Arg. (Phyllanthaceae) is a hyperaccumulator of nickel. Asia Life Sci 23:231–241
- Hanson B, Lindblom SD, Loeffler ML, Pilon-Smits EAH (2004) Selenium protects plants from phloem-feeding aphids due to both deterrence and toxicity. New Phytol 162:655–662. doi:10.1111/j.1469-8137.2004.01067.x
- Harrison SP, Rajakaruna N (eds) (2011) Serpentine: evolution and ecology in a model system. University of California Press, Berkeley
- Harrison SP, Damschen E, Going BM (2009) Climate gradients, climate change, and special edaphic floras. Northeast Nat 16(5):121–130. doi:10.1656/045.016.0510
- Hasegawa M, Ito MT, Kitayama K (2006) Community structure of oribatid mites in relation to elevation and geology on the slope of Mount Kinabalu, Sabah, Malaysia. Eur J Soil Biol 42:S191–S196. doi:10.1016/j. ejsobi.2006.07.006
- Herath I, Kumarathilaka P, Navaratne A, Rajakaruna N, Vithanage M (2014) Immobilization and phytotoxicity reduction of heavy metals in serpentine soil using biochar. J Soils Sediments 15:126–138. doi:10.1007/ s11368-014-0967-4
- Hewawasam T, Fernando GWAR, Priyashantha D (2014) Geo-vegetation mapping and soil geochemical characteristics of the Indikolapelessa serpentinite outcrop, southern Sri Lanka. J Earth Sci 25:152–168. doi:10.1007/ s12583-014-0409-7
- Hisada K, Sugiyama M, Ueno K, Charusiri P, Arai S (2004) Missing ophiolitic rocks along the Mae Yuam Fault as the Gondwana– Tethys divide in north-west Thailand. Island Arc 13:119–127. doi:10.1111/j.1440-1738.2003.00412.x
- Ho C-P, Hseu Z-Y, Chen N-C, Tsai C-C (2013) Evaluating heavy metal concentration of plants on a serpentine site for phytoremediation applications. Environ Earth Sci 70:191–199. doi:10.1007/ s12665-012-2115-z
- Hoffmann P, Baker AJM, Madulid DA, Proctor J (2003) *Phyllanthus balgooyi* (*Euphorbiaceae* s.l.), a new nickel-hyperaccumulating species from Palawan and Sabah. Blumea 48:193–199. doi:10.3767/0006519 03X686178
- Hörger AC, Fones HN, Preston GM (2013) The current status of the elemental defense hypothesis in relation to pathogens. Front Plant Sci 4:395. doi:10.3389/fpls.2013.00395
- Hughes AC (2017) Understanding the drivers of Southeast Asian biodiversity loss. Ecosphere 8(1):e01624. doi:10.1002/ecs2.1624
- Isnard S, L'Huillier L, Rigault F, Jaffré T (2016) How did the ultramafic soils shape the flora of the New Caledonian hotspot? Plant Soil 403(1):53–76. doi:10.1007/s11104-016-2910-5
- Jaffré T (1980) Etude écologique du peuplement végétal des sols dérivés de roches ultrabasiques en Nouvelle Calédonie. Coll. Trau. et Doc. ORSTOM 124
- Jaffré T (1992) Floristic and ecological diversity of the vegetation on ultramafic rocks in New Caledonia. In: Baker AJM, Proctor J, Reeves RD (eds) The vegetation of ultramafic (serpentine) soils: proceedings of the first international conference on serpentine ecology. Intercept Ltd., Andover
- Jaffré T, L'Huillier L (2010) La vegetation des roches ultramafiques ou terrains miniers. In: L'Huillier L, Jaffré T, Wulf A (eds) Mines et environnement en Nouvelle-Calédonie: les milieux sur substrats ultramafiques et leur restauration. IAC Ed, Noumea
- Jaffré T, Munzinger J, Lowry PP II (2010) Threats to the conifer species found on New Caledonia's ultramafic massifs and proposals for urgently needed measures to improve their protection. Biodivers Conserv 19:1485–1502. doi:10.1007/s10531-010-9780-6
- Jaffré T, Pillon Y, Thomine S, Merlot S (2013) The metal hyperaccumulators from New Caledonia can broaden our understanding of nickel accumulation in plants. Front Plant Sci 4:279. doi:10.3389/fpls.2013.00279

- Jepson Flora Project (eds) (2016) Jepson eFlora, http://ucjeps.berkeley.edu/ IJM.html. Accessed 14 Oct 2016
- Jones DT, Rahman H, Bignell DE, Prasetyo AH (2010) Forests on ultramaficderived soils in borneo have very depauperate termite assemblages. J Trop Ecol 26:103–114. doi:10.1017/S0266467409990356
- Kay KM, Ward KL, Watt LR, Schemske DW (2011) Plant speciation. In: Harrison SP, Rajakaruna N (eds) Serpentine: evolution and ecology in a model system. University of California Press, Berkeley
- Kazakou E, Dimitrakopoulos PG, Baker AJM, Reeves RD, Troumbis AY (2008) Hypotheses, mechanisms and trade-offs of tolerance and adaptation to ultramafic soils: from species to ecosystem level. Biol Rev 83:495–508. doi:10.1111/j.1469-185X.2008.00051.x
- Kfayatullah Q, Shah MT, Arfan M (2001) Biogeochemical and environmental study of the chromite-rich ultramafic terrain of Malakand area, Pakistan. Environ Geol 40:1482–1486. doi:10.1007/s002540100374
- Kien CN, Noi NV, Son LT, Ngoc HM, Tanaka S, Nishina T, Iwasaki K (2010) Heavy metal contamination of agricultural soils around a chromite mine in Vietnam. Soil Sci Plant Nutr 56:344–356. doi:10.1111/j.1747-0765.2010.00451.x
- Kier G, Mutke J, Dinerstein E, Ricketts TH, Küper W, Kreft H, Barthlott W (2005) Global patterns of plant diversity and floristic knowledge. J Biogeogr 32:1107–1116. doi:10.1111/j.1365-2699.2005.01272.x
- Kierczak J, Neel C, Bril H, Puziewicz J (2007) Effect of mineralogy and pedoclimatic variations on Ni and Cr distribution in serpentine soils under temperate climate. Geoderma 142:165–177. doi:10.1016/j. geoderma.2007.08.009
- Kitayama K (1992) An altitudinal transect study of the vegetation on Mount Kinabalu, Borneo. Vegetatio 102:149–171. doi:10.1007/BF00044731
- Kolář F, Fér T, Štech M, Trávníček P, Dušková E, Schönswetter P, Suda J (2012) Bringing together evolution on serpentine and polyploidy: spatiotemporal history of the diploid-tetraploid complex of *Knautia arvensis* (Dipsacaceae). PLoS ONE 7(7):e39988. doi:10.1371/journal.pone.0039988
- Krämer U (2010) Metal hyperaccumulation in plants. Annu Rev Plant Biol 61:517–534. doi:10.1146/annurev-arplant-042809-112156
- Kruckeberg AR (1954) The ecology of serpentine soils: a symposium. III. Plant species in relation to serpentine soils. Ecology 35:267–274
- Kruckeberg AR (2002) Geology and plant life: the effects of landforms and rock type on plants. University of Washington Press, Seattle
- Kumarathilaka P, Oze C, Vithanage V (2016) Perchlorate mobilization of metals in serpentine soils. Appl Geochem. doi:10.1016/j. apgeochem.2016.10.009
- Lau JA, McCall AC, Davies KF, McKay JF, Wright JW (2008) Herbivores and edaphic factors constrain the realized niche of a native plant. Ecology 89:754–762. doi:10.1890/07-0591
- Leakey RJG, Proctor J (1987) Invertebrates in the litter and soil at a range of altitudes on Gunung Silam, a small ultrabasic mountain in Sabah. J Trop Ecol 3:119–129
- Lee WG (1992) The serpentinized areas of New Zealand, their structure and ecology. In: Roberts BA, Proctor J (eds) The ecology of areas with serpentinized rocks: a world view. Kluwer, Dordrecht
- Linthout K, Helmers H (1994) Pliocene obducted, rotated and migrated ultramafic rocks and obduction-induced anatectic granite, SW Seram and Ambon, Eastern Indonesia. J Southeast Asian Earth Sci 9:95–109
- Ma Y, Rajkumar M, Rocha I, Oliveira RS, Freitas H (2015) Serpentine bacteria influence metal translocation and bioconcentration of *Brassica juncea* and *Ricinus communis* grown in multi-metal polluted soils. Front Plant Sci 5:757. doi:10.3389/fpls.2014.00757
- MacDonald AS, Barr SM (1984) The Nan River mafic-ultramafic belt, northern Thailand: geochemistry and tectonic significance. Bull Geol Soc Malays 17:209–224
- Mandal A, Mohanty WK, Prakash S, Sharma SP, Gupta S (2015) Laterite covered mafic-ultramafic rocks: potential target for chromite exploration—a case study from southern part of Tangarparha, Odisha. J Geol Soc India 86:519–529. doi:10.1007/s12594-015-0342-0
- Meindl GA, Bain DJ, Ashman TL (2013) Edaphic factors and plant–insect interactions: direct and indirect effects of serpentine soil on florivores and pollinators. Oecologia 173:1355–1366. doi:10.1007/s00442-013-2711-y
- Mesjasz-Przybylowicz J, Przybylowicz W, Barnabas A, van der Ent A (2015) Extreme nickel hyperaccumulation in the vascular tracts of the tree *Phyllanthus balgooyi* from Borneo. New Phytol 209:1513–1526. doi:10.1111/nph.13712

- Ministry of Environment and Renewable Energy (2012) The National Red List 2012 of Sri Lanka; Conservation status of the fauna and flora. Ministry of Environment, Colombo. http://www.environmentmin.gov.lk/web/ index.php?option=com_content&view=article&id=175<emid=291 &lang=en. Accessed 24 Mar 2014
- Mishra S, Das AP, Seragadam P (2009) Microbial remediation of hexavalent chromium from chromite contaminated mines of Sukinda Valley, Orissa (India). J Environ Res Dev 3:1122–1127
- Mitra S (1973) Olivines from Sukinda ultramafites and the nature of the parental magma. N Jb Miner Mh 2:177–189
- Mittermeier RA et al (2005) Hotspots revisited. Earth's biologically richest and most endangered terrestrial ecoregions. University of Chicago Press, Chicago
- MOE (2012) The National Red List 2012 of Sri Lanka; Conservation status of the fauna and flora. Ministry of Environment, Colombo
- Mohanty M, Pattnaik MM, Mishra AK, Patra HK (2011) Chromium bioaccumulation in rice grown in contaminated soil and irrigated mine wastewater—a case study at South Kaliapani chromite mine area, Orissa, India. Int J Phytoremediat 13:297–409. doi:10.1080/15226511003753979
- Mohanty M, Pattnaik MM, Mishra AK, Patra HK (2012) Bio-concentration—an in situ phytoremediation study at South Kaliapani chromite mining area of Orissa, India. Environ Monit Assess 184:1015–1024. doi:10.1007/ s10661-011-2017-7
- Moores EM (2011) Serpentinites and other ultramafic rocks: why they are important for Earth's history and possibly for its future. In: Harrison SP, Rajakaruna N (eds) Serpentine: evolution and ecology in a model system. University of California Press, Berkeley
- Morel J-L, Echevarria G, Goncharova N (eds) (2006) Phytoremediation of metalcontaminated soils. Springer, Dordrecht
- Munasinghe T, Dissanayake CB (1980) Is the Highland eastern Vijayan boundary in Sri Lanka a possible mineralized belt? Econ Geol 75:775–777. doi:10.2113/gsecongeo.75.5.774
- Murren CJ, Douglass L, Gibson A, Dudash MR (2006) Individual and combined effects of Ca/Mg ratio and water on trait expression in *Mimulus guttatus*. Ecology 87:2591–2602. doi:10.1890/0012-9658(2006)87[2591:IAC EOM]2.0.CO;2
- Naseem S, Bashir E, Shireen K, Shafiq S (2009) Soil–plant relationship of *Pteropyrum olivieri*, a ultramafic flora of Wadh, Balochistan, Pakistan and its use in mineral prospecting. Geologia 54:33–39. doi:10.5038/1937-8602.54.2.7
- Neilson S, Rajakaruna N (2014) Phytoremediation of agricultural soils: using plants to clean metal-contaminated arable lands. In: Ansari AA, Gill SS, Lanza GR, Newman L (eds) Phytoremediation: management of environmental contaminants. Springer International Publishing, Switzerland
- Netty S, Wardiyati T, Handayanto E, Maghfoer MD (2012) Nickel accumulating plants in the post-mining land of Sorowako, South Sulawesi, Indonesia. J Trop Agric 50:45–48
- New Zealand Plant Conservation Network (2016) http://www.nzpcn.org.nz/. Accessed 13 Oct 2016
- Ningthoujama PS, Dubeya CS, Guillotb S, Fagionb A-S, Shuklaa DP (2012) Origin and serpentinization of ultramafic rocks of Manipur Ophiolite Complex in the Indo-Myanmar subduction zone, Northeast India. J Asian Earth Sci 50:128–140. doi:10.1016/j.jseaes.2012.01.004
- O'Dell RE (2014) Conservation and restoration of chemically extreme edaphic endemic flora in the Western US. In: Rajakaruna N, Boyd RS, Harris TB (eds) Plant ecology and evolution in harsh environments. Nova Science Publishers, Hauppauge
- O'Dell RE, Claassen VP (2011) Restoration and revegetation of harsh soils. In: Harrison SP, Rajakaruna N (eds) Serpentine: the evolution and ecology of a model system. University of California Press, Berkeley
- O'Dell RE, Rajakaruna N (2011) Intraspecific variation, adaptation, and evolution. In: Harrison SP, Rajakaruna N (eds) Serpentine: evolution and ecology in a model system. University of California Press, Berkeley
- Orberger B, Lorand JP, Girardeau J, Mercier JCC, Pitragool S (1995) Petrogenesis of ultramafic rocks and associated chromitites in the Nan Uttaradit ophiolite, Northern Thailand. Lithos 35:153–182. doi:10.1016/0024-4937(94)00041-Y
- Pal A, Paul AK (2012) Accumulation of polyhydroxyalkanoates by rhizobacteria underneath nickel-hyperaccumulators from ultramafic ecosystem. J Polym Environ 20:10–16. doi:10.1007/s10924-011-0355-8

- Pal A, Choudhuri P, Dutta S, Mukherjee PK, Paul AK (2004) Isolation and characterization of nickel-resistant microflora from ultramafic soils of Andaman. World J Microbiol Biotechnol 20:881–886. doi:10.1007/ s11274-004-2776-1
- Pal A, Dutta S, Mukherjee PK, Paul AK (2005) Occurrence of heavy metal-resistance in microflora from ultramafic soil of Andaman. J Basic Microbiol 45:207–218. doi:10.1002/jobm.200410499
- Pal A, Ghosh S, Paul AK (2006) Biosorption of cobalt by fungi from ultramafic soil of Andaman. Bioresour Technol 97:1253–1258. doi:10.1016/j. biortech.2005.01.043
- Pal A, Wauters G, Paul AK (2007) Nickel tolerance and accumulation by bacteria from rhizosphere of nickel hyperaccumulators in serpentine soil ecosystem of Andaman, India. Plant Soil 293:37–48. doi:10.1007/ s11104-007-9195-7
- Palm ER, Van Volkenburgh E (2014) Physiological adaptations of plants to serpentine soils. In: Rajakaruna N, Boyd RS, Harris TB (eds) Plant ecology and evolution in harsh environments. Nova Science Publishers, Hauppauge
- Parry DE (1985) Ultramafic soils in the humid tropics with particular reference to Indonesia. Unpublished report of Hunting Technical Services Ltd., Taupo
- Peng Cl, Lin CW, Rimi R, Kono Y, Leong W, Chung KF (2015) Two new species of Begonia, *B. moneta* and *B. peridoticola* (Begoniaceae) from Sabah, Malaysia. Bot Stud 56:7. doi:10.1186/s40529-015-0087-5
- Peucker-Ehrenbrink B, Miller MW (2004) Quantitative bedrock geology of east and Southeast Asia (Brunei, Cambodia, eastern and southeastern China, East Timor, Indonesia, Japan, Laos, Malaysia, Myanmar, North Korea, Papua New Guinea, Philippines, far-eastern Russia, Singapore, South Korea, Taiwan, Thailand, Vietnam). Geochem Geophys. doi:10.1029/200 3GC000619
- Pillon Y (2012) Time and tempo of diversification in the flora of New Caledonia. Bot J Linn Soc 170:288–298. doi:10.1111/j.1095-8339.2012.01274.x
- Pillon Y, Munzinger J, Amir H, Lebrun M (2010) Ultramafic soils and species sorting in the flora of New Caledonia. J Ecol 98:1108–1116. doi:10.1111/j.1365-2745.2010.01689.x
- Pollard AJ, Reeves RD, Baker AJM (2014) Facultative hyperaccumulation of heavy metals and metalloids. Plant Sci 217–218:8–17. doi:10.1016/j. plantsci.2013.11.011
- Prasad PRC, Reddy CS, Dutt CBS (2007) Phytodiversity assessment of tropical rainforest of North Andaman Islands, India. Res J For 1:27–39. doi:10.3923/rjf.2007.27.39
- Proctor J (1992) The vegetation over ultramafic rocks in the tropical far east. In: Roberts BA, Proctor J (eds) The ecology of areas with serpentinised rocks. A world view. Kluwer Academic Publishers, Dordrecht
- Proctor J (2003) Vegetation and soil and plant chemistry on ultramafic rocks in the tropical Far East. Perspect Plant Ecol Evol Syst 6:105–124. doi:10.1078/1433-8319-00045
- Proctor J, Cole MM (1992) The ecology of ultramafic areas in Zimbabwe. In: The ecology of areas with serpentinized rocks. Springer Netherlands, Dordrecht, pp 313–331
- Proctor J, Lee YF, Langley AM, Munro WR, Nelson T (1988a) Ecological studies on Gunung Silam, a small ultrabasic mountain in Sabah, Malaysia. I. Environment, forest structure and floristics. J Ecol 76:320–340
- Proctor J, Howson G, Munro WRC, Robertson FM (1988b) Use of the cotton strip assay at 3 altitudes on an ultrabasic mountain in Sabah, Malaysia. In: Harrison AF, Latter PM, Walton DWH (eds) Cotton strip assay: an index of decomposition in soils. Grange-over-Sands, NERC/ITE. (ITE Symposium. 24: 117–122)
- Proctor J, Phillipps C, Duff DK, Heaney A, Robertson FM (1989) Ecological studies on Gunung Silam, a small ultrabasic mountain in Sabah, Malaysia. II. Some forest processes. J Ecol 77:317–331
- Proctor J, van Balgooy MMJ, Fairweather FM, Nagy L, Reeves RD (1994) A preliminary re-investigation of a plant geographical 'El Dorado'. Trop Biodivers 2:303–316
- Proctor J, Baker AJM, van Balgooy MMJ, Bruijnzeel LA, Jones SH, Madulid DA (1997) Mount Bloomfield, Palawan, the Philippines: the scrub and Gymnostoma woodland. In: Jaffré T, Reeves RD, Bacquer T (eds) The ecology of ultramafic and metalliferous areas. ORSTOM, New Caledonia
- Proctor J, Argent GC, Madulid DA (1998) Forests of the ultramafic Mount Giting-Giting, Sibuyan Island, Philippines. Edinb J Bot 55:295–316

- Proctor J, Bruijnzeel LA, Baker AJM (1999) What causes the vegetation types on Mount Bloomfield, a coastal tropical mountain of the western Philippines? Global Ecol Biogeogr 8:347–354. doi:10.1046/j.1365-2699.1999.00147.x
- Proctor J, Baker AJM, Bruijnzeel LA, Van MMJ, Fairweather GM, Madulid DA (2000a) Foliar chemistry and leaf herbivory on Mount Bloomfield, Palawan, Philippines. Bot J Scotland 52:79–89. doi:10.1080/03746600008684946
- Proctor J, Baker AJM, van Balgooy MMJ, Bruijnzeel LA, Jones SH, Madulid DA (2000b) Mount Bloomfield, Palawan, Philippines: forests on greywacke and serpentinized peridotite. Edinb J Bot 57:121–139
- Quimado MO, Fernando ES, Trinidad LC, Doronila A (2015) Nickel hyperaccumulating species of *Phyllanthus* (Phyllanthaceae) from the Philippines. Aust J Bot 63:103–110. doi:10.1071/BT14284
- Rajakaruna N (2004) The edaphic factor in the origin of species. Int Geol Rev 46:471–478
- Rajakaruna N, Baker AJM (2004) Ultramafic: a model habitat for botanical research in Sri Lanka. Ceylon J Sci Biol Sci 32:1–19
- Rajakaruna N, Bohm BA (2002) Ultramafic and its vegetation: a preliminary study from Sri Lanka. J Appl Bot Angew Bot 76:20–28
- Rajakaruna N, Boyd RS (2008) The edaphic factor. In: Jorgensen SE, Fath B (eds) The encyclopedia of ecology, vol 2. Elsevier, Oxford
- Rajakaruna N, Harris CS, Towers GHN (2002) Antimicrobial activity of plants collected from ultramafic outcrops in Sri Lanka. Pharm Biol 40:235–244
- Rajakaruna N, Harris TB, Alexander EB (2009) Serpentine geoecology of eastern North America: a review. Rhodora 111:21–108. doi:10.3119/07-23.1
- Rajakaruna N, Knudsen K, Fryday A, O'Dell RE, Pope N, Olday FC, Woolhouse S (2012) Investigation of the importance of rock chemistry for saxicolous lichen communities of the New Idria serpentinite mass, San Benito County, California, USA. Lichenologist 44:695–714. doi:10.1017/ S0024282912000205
- Rajapaksha AU, Vithanage M, Oze C et al (2012) Nickel and manganese release in ultramafic soil from the Ussangoda ultramafic complex, Sri Lanka. Geoderma 189–190:1–9
- Rajapaksha AU, Vithanage M, Ok YS, Oze C (2013) Cr(VI) formation related to Cr(III)-muscovite and birnessite interactions in ultramafic environments. Environ Sci Technol 47:9722–9729. doi:10.1021/es4015025
- Ranasinghe NS (1987) Serpentinites associated with the Precambrian of Sri Lanka. Geological Society of Sri Lanka special publication No. 3. Geological Survey Department, Colombo
- Reeves RD (2003) Tropical hyperaccumulators of metals and their potential for phytoextraction. Plant Soil 249:57–65. doi:10.1023/A:1022572517197
- Reeves R, Baker A, Borhidi A, Berazain R (1999) Nickel hyperaccumulation in the serpentine flora of Cuba. Ann Bot 83:1–10. doi:10.1006/ anbo.1998.0786
- Safford HD, Harrison SP (2004) Fire effects on plant diversity in serpentine versus sandstone chaparral. Ecology 85:539–548. doi:10.1890/03-0039
- Safford HD, Viers JH, Harrison SP (2005) Serpentine endemism in the California flora: a database of serpentine affinity. Madroño 52:222–257
- Samantaray S, Rout GR, Das P (2001) Heavy metal and nutrient concentration in soil and plants growing on a metalliferous chromite minespoil. Environ Technol 22:1147–1154. doi:10.1080/09593332208618204
- Sambatti JBM, Rice KJ (2006) Local adaptation, patterns of selection, and gene flow in the Californian serpentine sunflower (*Helianthus exilis*). Evolution 60:696–710. doi:10.1111/j.0014-3820.2006.tb01149.x
- Samithri YAS (2015) Ecology of the serpentine vegetation at Ussangoda, Sri Lanka. M. Phil Thesis, University of Peradeniya, Sri Lanka
- Sawada Y, Aiba S, Takyu M, Repin R, Nais J, Kitayama K (2015) Community dynamics over 14 years along gradients of geological substrate and topography in tropical montane forests on Mount Kinabalu, Borneo. J Trop Ecol 31:117–128. doi:10.1017/S0266467414000777
- Schechter S, Branco S (2014) The ecology and evolution of mycorrhizal fungi in extreme soils. In: Rajakaruna N, Boyd RS, Harris TB (eds) Plant ecology and evolution in harsh environment. Nova Science Publishers, Hauppauge
- Selby JP, Jeong AL, Toll K, Wright KM, Lowry DB (2014) Methods and discoveries in the pursuit of understanding the genetic basis of adaptation to harsh environments in Mimulus. In: Rajakaruna N, Boyd RS, Harris TB (eds) Plant ecology and evolution in harsh environments. Nova Science Publishers, Hauppauge

- Senevirathne AS, Nandadasa HG, Fernando WS, Sanjeevani, HHVM, Rajapakshe RLHR (2000) The serpentine vegetation of Ussangoda (Hambantota District) and nickel accumulating plant species. In: Proceedings of the Sixth Annual Forestry and Environmental Symposium, Kandy. http:// journals.sjp.ac.lk/index.php/fesympo/article/view/1430. Accessed 11 Oct 2016
- Seneviratne M, Seneviratne G, Madawala HMSP, Iqbal MCM, Rajakaruna N, Vithanage M (2016a) A preliminary study of the role of bacterial–fungal co-inoculation on heavy metal phytotoxicity in serpentine soil. Aust J Bot 63:261–268. doi:10.1071/BT14270
- Seneviratne M, Gunaratne S, Bandara T, Weerasundara L, Rajakaruna N, Madawala HMSP, Seneviratne G, Vithanage M (2016b) Plant growth promotion by *Bradyrhizobium japonicum* under heavy metal stress. S Afr J Bot 105:19–24. doi:10.1016/j.sajb.2016.02.206
- Shah MT, Begum S, Khan S (2010) Pedo and biogeochemical studies of mafic and ultramafic rocks in the Mingora and Kabal areas, Swat, Pakistan. Environ Earth Sci 60:1091–1102. doi:10.1007/s12665-009-0253-8
- Shah MT, Ara J, Muhammad S, Khan S, Asad SA, Ali L (2014) Potential heavy metals accumulation of indigenous plant species along the mafic and ultramafic terrain in the Mohmand Agency, Pakistan. Clean Soil Air Water 42:339–346. doi:10.1002/clen.201200632
- Sheoran V, Sheoran AS, Poonia P (2009) Phytomining: a review. Miner Eng 22:1007–1019
- Shi G, Harlow GE, Wang J, Wang J, Enoch NG, Wang X, Cao SM, Enyuancui W (2012) Mineralogy of jadeitite and related rocks from Myanmar: a review with new data. Eur J Mineral 24:345–370. doi:10.1127/0935-1221/2012/0024-2190
- Sodhi NS, Koh LP, Brook BW, Ng PK (2004) Southeast Asian biodiversity: an impending disaster. Trends Ecol Evol 19:654–660. doi:10.1016/j. tree.2004.09.006
- Sodhi NS, Posa MRC, Lee TM, Bickford D, Koh LP, Brook BW (2010) The state and conservation of Southeast Asian biodiversity. Biodivers Conserv 19:317–328. doi:10.1007/s10531-009-9607-5
- Soibam I, Khuman MCH, Subhamenon SS (2015) Ophiolitic rocks of the Indo-Myanmar Ranges, NE India: relicts of an inverted and tectonically imbricated hyper-extended continental margin basin? Geological Society, London, Special Publications, pp 413. doi: 10.1144/SP413.12
- Southworth D, Tackaberry LE, Massicotte HB (2014) Mycorrhizal ecology on serpentine soils. Plant Ecol Divers 7:445–455. doi:10.1080/17550874.2013.848950
- Spasojevic MJ, Damschen El, Harrison SP (2014) Patterns of seed dispersal syndromes on serpentine soils: examining the roles of habitat patchiness, soil infertility and correlated functional traits. Plant Ecol Divers 7:401–410. doi:10.1080/17550874.2012.678506
- Springer YP (2009) Edaphic quality and plant–pathogen interactions: effects of soil calcium on fungal infection of a serpentine flax. Ecology 90:1852–1862. doi:10.1890/08-0740.1
- Strauss SY, Boyd RS (2011) Herbivory and other cross-kingdom interactions on harsh soils. In: Harrison SP, Rajakaruna N (eds) Serpentine: the evolution and ecology of a model system. University of California Press, Berkeley
- Strauss SY, Cacho NI (2013) Nowhere to run, nowhere to hide: the importance of enemies and apparency in adaptation to harsh soil environments. Am Nat 182(1):E1–E14. doi:10.1086/670754
- Sugau JB, van der Ent A (2016) *Pittosporum peridoticola* (Pittosporaceae), a new ultramafic obligate species restricted to Kinabalu Park (Sabah, Malaysia). Bot Stud 57:4. doi:10.1186/s40529-016-0119-9
- Tan BK, Khoo TT (1993) Clinopyroxene composition and tectonic setting of the Bentong-Raub belt, Peninsular Malaysia. J Southeast Asian Earth Sci 8:539–545
- Tashakor M, Yaacob WZW, Mohamad H (2011) Speciation and availability of Cr, Ni and Co in ultramafic soils of Ranau, Sabah. Am J Geosci 2:4–9
- Tashakor M, Yaacob WZW, Mohamad H (2013) Ultramafic soils, adverse habitat for plants: case study at Peninsular. Am J Environ Sci 9:82–87
- Tennakoon K, Senevirathna MKI, Kehelpannala KVW (2007) Extraction of pure metallic nickel from ores and plants at Ussangoda, Sri Lanka. J Natl Sci Found 35:245–250
- Thanh NX, Hai TT, Hoang N, Lan VQ et al (2014) Backarc mafic–ultramafic magmatism in Northeastern Vietnam and its regional tectonic significance. J Asian Earth Sci 90:45–60. doi:10.1016/j.jseaes.2014.04.001

- Thomas L, Proctor J (1997) Invertebrates in the litter and soil on the ultramafic Mount Giting-Giting, Philippines. J Trop Ecol 13:125–131. doi:10.1017/ S0266467400010300
- Thorne JH, Huber PR, Harrison SP (2011) Systematic conservation planning: Protecting rarity, representation, and connectivity in regional landscapes. In: Harrison SP, Rajakaruna N (eds) Serpentine: evolution and ecology in a model system. University of California Press, Berkeley
- Turner TL, Bourne EC, Von Wettberg EJ, Hu TT, Nuzhdin SV (2010) Population resequencing reveals local adaptation *of Arabidopsis lyrata* to serpentine soils. Nat Genet 42:260–263. doi:10.1038/ng.515
- Tylko G, Mesjasz-Przybyłowicz J, Przybyłowicz WJ (2007) X-ray microanalysis of biological material in the frozen-hydrated state by PIXE. Microsc Res Tech 70:55–68
- UNESCO 2016. UNESCO Global Geoparks. http://www.unesco.org/new/en/ natural-sciences/environment/earth-sciences/unesco-global-geoparks/. Accessed 27 Oct 2016
- Vallano DM, Selmants PC, Zavaleta ES (2012) Simulated nitrogen deposition enhances the performance of an exotic grass relative to native ultramafic grassland competitors. Plant Ecol 213:1015–1026. doi:10.1007/ s11258-012-0061-1
- Van Balgooy MMJ and Tantra IGM (1986) The vegetation in two areas in Sulawesi, Indonesia, pp 1–61. Buletin Penelitian Hutan Special edition
- Van der Ent A, Mulligan D (2015) Multi-element concentrations in plant parts and fluids of malaysian nickel hyperaccumulator plants and some economic and ecological considerations. J Chem Ecol 41:396–408. doi:10.1007/s10886-015-0573-y
- Van der Ent A, Reeves RD (2015) Foliar metal accumulation in plants from copper-rich ultramafic outcrops: case studies from Malaysia and Brazil. Plant Soil 389:401–418. doi:10.1007/s11104-015-2385-9
- Van der Ent A, Vanijajiva O (2014) *Gynura tambuyukonensis* (Asteraceae), an obligate ultramafic species endemic to Mount Tambuyukon (Kinabalu Park, Sabah, Malaysia). Phytotaxa 158:291–296. doi:10.11646/ phytotaxa.158.3.9
- Van der Ent A, Wong KM (2015) Range extension of *Christisonia scortechinii* from mainland Southeast Asia into Borneo, and notes on the distinction between Aeginetia and Christisonia (Orobanchaceae). Bot Stud 56:28. doi:10.1186/s40529-015-0109-3
- Van der Ent A, Wood JJ (2012) Mount Tambuyukon—an intriguing mountain and its orchids. Malesian Orchid J 10:102–122
- Van der Ent A, Wood JJ (2013) Orchids of extreme serpentinite (ultramafic) habitats in Kinabalu Park. Males Orchid J 12:39–54
- Van der Ent A, Baker AJM, van Balgooy MMJ, Tjoa A (2013a) Ultramafic nickel laterites in Indonesia (Sulawesi, Halmahera): mining, nickel hyperaccumulators and opportunities for phytomining. J Geochem Explor 128:72–79. doi:10.1016/j.qexplo.2013.01.009
- Van der Ent A, Baker AJM, Reeves RD, Pollard AJ, Schat H (2013b) Hyperaccumulators of metal and metalloid trace elements: facts and fiction. Plant Soil 362:319–334. doi:10.1007/s11104-012-1287-3
- Van der Ent A, Mulligan DR, Erskine P (2013b) Discovery of nickel hyperaccumulators from Kinabalu Park, Sabah (Malaysia) for potential utilization in phytomining. In: Paper presented at environment 2013: 3rd international seminar on environmental issues in mining. Proceedings. Santiago, Chile December 4–6
- Van der Ent A, Repin R, Sugau J, Wong KM (2014) The ultramafic flora of Sabah: an introduction to the plant diversity on ultramafic soils. Natural History Publications (Borneo), Kota Kinabalu
- Van der Ent A, Wong KM, Sugau J, Repin R (2015a) Plant diversity and ecology of ultramafic outcrops in Sabah (Malaysia). Aust J Bot 63:204–215. doi:10.1071/BT14214
- Van der Ent A, Sumail S, Clarke C (2015b) Habitat differentiation of obligate ultramafic *Nepenthes* endemic to Mount Kinabalu and Mount Tambuyukon (Sabah, Malaysia). Plant Ecol 216:789–807. doi:10.1007/ s11258-015-0468-6
- Van der Ent A, Rajakaruna R, Boyd RS, Echevarria G, Repin R, Williams D (2015c) Global research on ultramafic (serpentine) ecosystems (8th international conference on serpentine ecology in Sabah, Malaysia): a summary and synthesis. Aust J Bot 63:1–16. doi:10.1071/BT15060
- Van der Ent A, Jaffré T, L'Huillier L, Gibson N, Reeves RR (2015d) The flora of ultramafic soils in the Australia-Pacific Region: state of knowledge and research priorities. Aust J Bot 63:173–190. doi:10.1071/BT15038

- Van der Ent A, Baker AJM, Reeves RD, Pollard AJ, Schat H (2015e) Commentary: toward a more physiologically and evolutionarily relevant definition of metal hyperaccumulation in plants. Front Plant Sci 6:554. doi:10.3389/ fpls.2015.00554
- Van der Ent A, Erskine PD, Sumail S (2015f) Ecology of nickel hyperaccumulator plants from ultramafic soils in Sabah (Malaysia). Chemoecology 25:243–259. doi:10.1007/s00049-015-0192-7
- Van der Ent A, Baker AJM, Reeves RD, Chaney RL, Anderson C, Meech J, Erskine PD, Simonnot M-O, Vaughan J, Morel J-L, Echevarria G, Fogliani B, Mulligan D (2015g) 'Agromining': farming for metals in the future? Environ Sci Technol 49:4773–4780. doi:10.1021/es506031u
- Van der Ent A, Erskine PD, Mulligan DR, Repin R, Karim R (2016a) Vegetation on ultramafic edaphic islands in Kinabalu Park (Sabah, Malaysia) in relation to soil chemistry and altitude. Plant Soil 403(1):77–101. doi:10.1007/ s11104-016-2859-4
- Van der Ent A, Echevarria G, Tibbett M (2016b) Delimiting soil chemistry thresholds for nickel hyperaccumulator plants in Sabah (Malaysia). Chemoecology 26:67–82. doi:10.1007/s00049-016-0209-x
- Van der Ent A, Van Balgooy MMJ, Van Welzen P (2016c) Actephila alanbakeri (Phyllanthaceae): a new nickel hyperaccumulating species from localised ultramafic soils in Sabah (Malaysia). Bot Stud 57(1):6. doi:10.1186/ s40529-016-0122-1
- Venter A, Levanets A, Siebert S, Rajakaruna N (2015) A preliminary survey of the diversity of soil algae and cyanoprokaryotes on mafic and ultramafic substrates in South Africa. Aust J Bot 63:341–352. doi:10.1071/ BT14207
- Visioli G, Marmiroli N (2013) The proteomics of heavy metal hyperaccumulation by plants. J Proteom 79:133–145. doi:10.1016/j.jprot.2012.12.006
- Vithanage M, Rajapaksha AU, Oze C, Rajakaruna N, Dissanayake CB (2014) Metal release from serpentine soils in Sri Lanka. Environ Monit Assess 186(6):3415–3429. doi:10.1007/s10661-014-3626-8
- Von Wettberg EJ, Wright JW (2011) Genomic approaches to understanding adaptation. In: Harrison SP, Rajakaruna N (eds) Serpentine: the evolution and ecology of a model system. University of California Press, Berkeley
- Von Wettberg EJ, Ray-Mukherjee J, D'Adesky N, Nesbeth D, Sistla S (2014) The evolutionary ecology and genetics of stress resistance syndrome (SRS) traits: revisiting Chapin, Autumn and Pugnaire (1993). In: Rajakaruna N, Boyd RS, Harris TB (eds) Plant ecology and evolution in harsh environments. Nova Science Publishers, Hauppauge
- Weerasinghe HAS, Iqbal MCM (2011) Plant diversity and soil characteristics of the Ussangoda ultramafic site. J Natl Sci Found 39:355–363

- Weiss SB (1999) Cars, cows, and checkerspot butterflies: nitrogen deposition and management of nutrient-poor grasslands for a threatened species. Conserv Biol 13:1476–1486
- Wells K, Lakim MB, Schulz S, Ayasse M (2011) Pitchers of *Nepenthes rajah* collect faecal droppings from both diurnal and nocturnal small mammals and emit fruity odour. J Trop Ecol 27:347–353. doi:10.1017/ S0266467411000162
- Whiting SN, Reeves RD, Richards D, Johnson MS et al (2004) Research priorities for conservation of metallophyte biodiversity and their potential for restoration and site remediation. Restor Ecol 12:106–116. doi:10.1111/j.1061-2971.2004.00367.x
- Wild H (1965) The flora of the Great Dyke of southern Rhodesia with special reference to the serpentine soils. Kirkia 5:49–86
- Wither ED, Brooks RR (1977) Hyperaccumulation of nickel by some plants of South-East Asia. J Geochem Explor 8:579–583. doi:10.1016/0375-6742(77)90100-5
- Wolf A (2001) Conservation of endemic plants in ultramafic landscapes. Biol Conserv 100:35–44. doi:10.1016/S0006-3207(00)00205-6
- Wolf A, Thorp RW (2011) Plant–pollinator interactions in naturally fragmented habitats. In: Harrison SP, Rajakaruna N (eds) Serpentine: evolution and ecology in a model system. University of California Press, Berkeley
- Wong KM, van der Ent A (2014) *Eriobotrya balgooyi* (Rosaceae), a new obligate ultramafic endemic from Kinabalu Park, Borneo. Plant Ecol Evol 147:134–140. doi:10.5091/plecevo.2014.938
- Wood JJ, van der Ent A (2012) Mount Tambuyukon an intriguing mountain and its orchids. Malesian Orchid J 10:103–122
- Wright JW, Stanton ML (2011) Local adaptation in heterogeneous landscapes: reciprocal transplant experiments and beyond. In: Harrison SP, Rajakaruna N (eds) Serpentine: evolution and ecology in a model system. University of California Press, Berkeley
- Wu CA, Lowry DB, Cooley AM, Wright KM, Lee YW, Willis JH (2008) Mimulus is an emerging model system for the integration of ecological and genomic studies. Heredity 100(2):220–230. doi:10.1038/sj.hdy.6801018
- Wu C, Lowry D, Nutter L, Willis J (2010) Natural variation for drought-response traits in the Mimulus guttatus species complex. Oecologia 162:23–33. doi:10.1007/s00442-009-1448-0

Submit your manuscript to a SpringerOpen[®] journal and benefit from:

- Convenient online submission
- Rigorous peer review
- Immediate publication on acceptance
- Open access: articles freely available online
- High visibility within the field
- Retaining the copyright to your article

Submit your next manuscript at > springeropen.com