JOURNAL of the ADELAIDE BOTANIC GARDENS

AN OPEN ACCESS JOURNAL FOR AUSTRALIAN SYSTEMATIC BOTANY

flora.sa.gov.au/jabg

Published by the STATE HERBARIUM OF SOUTH AUSTRALIA on behalf of the BOARD OF THE BOTANIC GARDENS AND STATE HERBARIUM

© Board of the Botanic Gardens and State Herbarium, Adelaide, South Australia

© Department of Environment, Water and Natural Resources, Government of South Australia

All rights reserved

State Herbarium of South Australia PO Box 2732 Kent Town SA 5071 Australia



Board *of the* Botanic Gardens *and* State Herbarium



APIUM L. SECT. APIUM (UMBELLIFERAE) IN AUSTRALASIA

P.S. Short

Botany Department, University of Adelaide, North Terrace, Adelaide, 5000; Present address: School of Biological Sciences, Flinders University, Bedford Park, 5042.

Abstract

Apium in Australasia is reviewed and three species, A. prostratum Labill. ex Vent., A. insulare Short sp. nov. and A. annuum Short sp. nov. occur naturally in the region. A fourth species, A. graveolens L., the cultivated celery, occasionally occurs as a weed. A. prostratum, widespread throughout the region, is divided into three subspecies, ssp. prostratum, ssp. howense Short ssp. nov., restricted to Lord Howe Island, and ssp. denticulatum Short sp. nov., confined to the Chatham Islands. A single collection from the Porongorup Range, Western Australia, is also tentatively regarded as representing a separate subspecies of A. prostratum. Two varieties of ssp. prostratum, namely var. prostratum and var. filiforme (A. Rich.) Kirk are distinguished. Both varieties occur in Australia and New Zealand. A. annuum, the only annual in the genus, is confined to Australia. A. insulare occurs on Lord Howe Island and islands of Bass Strait. A. australe Pet.-Thou., to which Australasian populations have often been referred, is not considered to occur in the region.

Introduction

Apium L. currently contains approximately twenty species, with five occurring in Europe (Tutin 1968) and most of the remaining species in South America. Australasian floristic literature commonly records four species, A. graveolens L. the cultivated species, the weed A. leptophyllum (Pers.) F. Muell. considered here to belong to the genus Ciclospermum Lag., and the natives A. prostratum Labill. ex Vent and A. filiforme (A. Rich) Hook. It has long been considered that the native Australian (e.g. Bentham 1876; Curtis 1963; Eichler 1965) and New Zealand (e.g. Hooker 1867; Kirk 1899; Allan 1961) populations of Apium exhibit a great diversity of form. This paper is an attempt to provide a workable and nomenclaturally correct classification of the populations of Apium that occur in Australia, New Zealand and neighbouring islands.

History

A. Generic History

Linnaeus (1753) in his 'Species Plantarum' described two species of Apium, A. petroselinum (= Petroselinum crispum) and A. graveolens, and subsequently described the genus in his 'Genera Plantarum' (1754). Since the time of Linnaeus the genus Apium has been variously defined and sub-divided by De Candolle (1830), Bentham (1867a), Drude (1898) and Wolff (1927). The most recent comprehensive world-wide treatment of Apium is that by Wolff (l.c.), who recognized 5 sections; sect. Apium containing, among others, A. prostratum Labill. ex Vent., A. filiforme (A. Rich.) Hook and A. graveolens L., sect. Ciclospermum* (Lag.) Wolff which contained all annual species, sect. Mauchartia (DC.) Benth. sect. Oreosciadium DC. and sect. Apodicarpum (Makino) Wolff.

Since Wolff's 1927 revision of *Apium* the generic limits of the taxon have been revised by several workers.

Mathias & Constance (1951) transferred all members of sect. *Oreosciadium* DC. to the genus *Niphogeton* Schldl. This genus is restricted to the Andes of South America.

^{*} Wolff and other past workers have used the spelling Cyclospermum but the original spelling as used by Lagasca (1821, n.v., fide Index Nominum Genericorum) is Ciclospermum and this should be retained. It could be argued that the spelling Cyclospermum is justified as Lewis & Short (1962) use the spelling cyclas in their classical Latin dictionary and, furthermore, article 73, note 2, of the International Code of Botanical Nomenclature (Stafleu et al. 1972) does say that the consonant y is permissible in Latin plant names. However, the same article also states that "the liberty of correcting a name is to be used with reserve, especially if the change affects the first syllable and, above all, the first letter of the name".

MacBride (1930, n.v., fide Mathias & Constance (1951)) also felt that sect. *Helosciadium (= Mauchartia)* may, from a genetic standpoint, be closely related to *Sium* L. and perhaps should be given generic status. However, there appears to have been no further investigation of this question.

Hiroe & Constance (1958), Mathias & Constance (1962) and Ohwi (1965) also regard sect. *Apodicarpum* (Makino) Wolff as being generically distinct. *Apodicarpum* Makino is a monotypic genus endemic to Japan.

In 1962 Mathias & Constance recognized a need for revision of section *Ciclospermum* (Lag.) DC. and suggested that this variable group of annuals could be given generic status. Cerceau-Larrival (1964), primarily on the basis of pollen and cotyledon characters and different chromosome numbers (n = 7 in *A. leptophyllum*, n = 11 in species belonging to other sections of *Apium*) placed *A. leptophyllum* in the genus *Ciclospermum* Lag. She makes no mention of the placement of the other South American annuals, *A. laciniatum* (DC.) Urban and *A. uruguayense* Mathias & Constance, but since they have previously been included in sect. *Ciclospermum* (Lag.) DC. by Wolff (1.c.) and Mathias & Constance (1962), they may be found to belong to *Ciclospermum* as suggested by a haploid chromosome number of n = 7 found in *A. laciniatum* (Bell & Constance 1957).

Surprisingly, despite Cerceau-Larrivale's placement of the annual species in *Ciclospermum* and previous suggestion of this action by Mathias & Constance (1962), Constance, Chuang & Bell (1976) still included *Ciclospermum leptophyllum* (Pers.) Sprague in *Apium*.

For the purposes of this investigation of *Apium* in Australia I have accepted the recent modifications proposed to Wolff's 1927 system. Thus sect. *Apium* and sect. *Mauchartia* [DC,] Benth are the only two sections which I recognize within *Apium*. The Australian species *A. prostratum* and the cultivated celery *A. graveolens* belong to section *Apium*, while the weed *A. leptophyllum* is treated as belonging to the genus *Ciclospermum*.

B. Taxonomic History of Native Australasian Species

Ventenat (1804-5) first described the species A. prostratum Labill. ex Vent. in the "Jardin de la Malmaison". He applied the name previously published as a nomen nudum by Labillardiere (1800). Several years later Du Petit-Thouars (1808-11) described the species A. australe in the "Esquisse de la flore de l'Isle de Tristan d'Acugna". Many of the Australasian floras (Black 1962; Allan 1961) and Wolff (1927) do in fact cite the publication date of A. australe as 1804 and this name has often been considered to be nomenclaturally correct by workers who believed the two species A. prostratum and A. australe to be conspecific. Stafleu (1967), and Stafleu & Cowan (1976), however, cite the correct publication date for the "Esquisse" as being 1808, the paper being reprinted or re-issued in 1811. Dr. A. Kanis (pers.comm.1976, then Australian Botanical Liaison Officer at Kew) has, apart from an unsupported reference by van Steenis-Kruseman (1964) which was referred to by Stafleu (1.c.), and Stafleu & Cowan (l.c.), found no evidence that there was an edition of this paper in 1808. Kanis considered that if there was an 1808 edition then the 1811 edition was likely to be verbatim.

While A. australe has been considered by most workers to be the same as A. prostratum, others (e.g. Eichler 1965) have expressed doubt that this is indeed so. Irrespective of whether A. prostratum and A. australe are conspecific the correct name for the Australian species, because of its prior date of publication, is A. prostratum.

Robert Brown, in an unpublished manuscript of his Australian collections, described A. *prostratum* from collections made in December 1801 from King George III Sound, Western Australia. On the basis of leaf type he recognized two varieties, one with 3-4 pinnatifid cauline leaves with linear undivided segments and the other with leaves with linear-oblong or entirely oblong "pinnules". Other workers, (e.g. Bentham 1867b; Hooker 1856), were also well aware of the variation in leaflet shape exhibited by A. prostratum and in 1927 Wolff

formally divided A. prostratum into two varieties, var. latisectum Wolff possessing leaflets with broadly obovate or cuneate segments, and var. angustisectum Wolff, having leaflets with linear or lanceolate segments. The former variety was considered to occur in South America, Australia, New Zealand and Lord Howe Island, the latter in Australia and New Zealand. In 1929 Domin, without referring to Wolff's revision also distinguished two varieties of A. prostratum, namely var. filiforme (A. Rich.) Kirk (see below) and var. maritimum Domin. The latter variety was described from Australia and contained plants with obovate or obcuneate segments and more robust stems than those occurring in var. filiforme.

In 1832 Richard described the species Petroselinum filiforme from New Zealand. W.J. Hooker (1851) transferred P. filiforme to Apium and recognized two varieties, var. \checkmark with leaflets having lobes cut deeply and sharply, and var. β trifidum Hook. with less slender stems and entire leaflets lobes. However, in 1852 J.D. Hooker, although considering A. filiforme (A. Rich.) Hook. as a species, stated that this name applied to (p.87) "a much smaller and more slender plant than A. australe (= A. prostratum), of which I believe it to be probably a state, growing in rocky places, with smaller and less divided leaves". Kirk (1899) reduced A. filiforme to a variety of A. prostratum and this rank was also accepted by Cheeseman (1906). On the other hand both Wolff (1927) and Allan (1961) regarded A. filiforme as a distinct species.

Finally there are some unpublished records of interest. As stated above Robert Brown, in his unpublished manuscript, described the species *A. prostratum*. In the same manuscript, from collections made in December 1803 from the Kent's Island Group in Bass Strait, he described and named a species that differs from *A. prostratum* in leaf and floral characters. A Robert Brown collection from Bass Strait, housed in the National Herbarium of Victoria (MEL 503673), is of a single individual with a large erect stem and very large pedunculate compound umbel. (This specimen is referrable to the new species, *A. insulare* Short).

An examination of material housed in Kew and the National Herbarium of Victoria has shown that Ferdinand von Mueller gave unpublished varietal names to collections of annual plants which he considered to belong to *A. prostratum*. According to unpublished herbarium annotations, lists and correspondence, Dr Hj. Eichler (pers.comm.) has also recognized an annual *Apium* in South Australia as an undescribed species allied to *A. prostratum*. (These annual specimens of *Apium* are referrable to the new species, *A. annuum* Short).

Morphology

A. Terminology

Throughout this paper Stearn (1973) has been the major source of terminology, especially with respect to terms used to define leaf characters other than shape. For leaf shape the terms put forward by the Systematics Association Committee for Descriptive Terminology (1962) have been applied. Murley (1946) provided a glossary of terms used in describing fruit structures of the Umbelliferae and this has been followed.

B. Techniques

Chromosome counts of A. annuum were obtained by taking root tips from freshly germinated seeds (Short 206) and fixing them in a mixture of 3 parts ethanol: 1 part glacial acetic acid for two hours. Following this they were hydrolysed in 10% hydrochloric acid at 25° C for 15-20 minutes before being squashed and stained with aceto-orcein.

C. Characters

1. Life Span and Habit

A. annuum is a small (3-10 cm tall) annual that completes its life cycle in 3-4 months. Both A. prostratum and A. insulare are biennial or perennial species. A. prostratum is a large prostrate plant that may root at the nodes while A. insulare possesses a large, erect stem.

P.S. Short

2. Cotyledons

A study of seedling morphology by Cerceau-Larrival (1971) has shown that in the Umbelliferae it is possible to distinguish 2 major types of cotyledons:

(a) Long (L) type- in which the lamina almost imperceptibly grades into a petiole
(b) Round (R) type- in which the lamina abruptly narrows into a petiole

In 1964 Cerceau-Larrival made use of this character when distinguishing between the genera *Apium*, with round cotyledons and consisting at that stage only of perennials, and *Ciclospermum*, characterized by long cotyledons and comprising solely annuals. The newly described annual, *A. annuum*, possesses the round cotyledons of *Apium*, supporting its placement in that genus. No differences were found to occur between the Australian native species in cotyledon characters.




Fig. 1. Apium prostratum Labill. ex Vent. ssp. prostratum, variation exhibited in leaves opposite mature umbels; var. filiforme (A. Rich.) Kirk: 1, Moore s.n., Cowan's Bay, Rodney County, New Zealand, 4.i.1962 (CHR 125562); 2-4, Short 138, Cape Lannes sand-dunes, South Australia, 5.iii.1976 (AD); 5, Ritchie s.n., Sealers Bay, Codfish Is., off Stewart Is., 16.xii.1966 (CHR 174683); 6, Short 82; Port Elliot, South Australia, 17.ii.1976 (AD); 7, Macmillan 67/5, French Farm Bay, Akaroa Harbour, Banks Peninsula, New Zealand, 17.i.1967 (CHR); 8, Talbot s.n., Rabbit Island, Tasman Bay, New Zealand, 13.xi.1962 (CHR 270576); 9, Short 80; Port Elliot, South Australia, 17.ii.1976 (AD); 10-11, Short 60, Port Elliot, South Australia, 17.ii.1976 (AD); var. prostratum-filiforme: 12, Short 230, ca. 1 km N. of Port Vincent, South Australia, 4.iv.1976 (AD); 13-15, Short 303, ca. 2 km S.W. of Gleeson's Landing, Yorke Pen., South Australia, 20.ii.1977 (AD); var. prostratum: 16, Short 175, Riddock Bay, South Australia, 5.iii.1976 (AD); 17, Short 167, Riddock Bay, South Australia, 5.iii.1976 (AD); 18, Short 169, Riddock Bay, South Australia, 5.iii.1976 (AD).




Fig. 2. Apium prostratum Labill. ex Vent. ssp. prostratum, variation exhibited in basal leaves. South Australian populations; var. filiforme (A. Rich.) Kirk: 1, Short 118, Robe sand-dunes, 5.iii. 1976 (AD); 2, Short 117, Robe sand-dunes, 5.iii. 1976 (AD); 3, Short 81, Port Elliot, 17.ii. 1976 (AD); var. prostratum-filiforme: 4, Short 214, Port Vincent, 4.iv. 1976 (AD); 5, Short 208, Port Vincent, 4.iv. 1976 (AD); 6, Short 303, ca. 2 km S.W. of Gleeson's Landing, 20.ii. 1977 (AD); 7, Short 99A, ca. 19 km N. of Policeman's Point, 4.iii. 1976 (AD); 8, Short 215, Port Vincent, 4.iv. 1976 (AD); var. prostratum: 9-10, Short 171, Riddock Bay, 5.iii. 1976 (AD).

Inset: A prostratum Labill. ex Vent. ssp. prostratum var. prostratum-filiforme, variation exhibited in leaves opposite mature umbels of a single plant; Short 213, ca. 1 km N. of Port Vincent, South Australia, 4.iv. 1976 (AD).

3. Leaves

To assist the analysis of leaf variation I have coined a number of terms to describe characters other than those outlined by Stearn (1973).

- LEAFLETS (PRIMARY) formed when a leaf is divided such that divisions extend to the petiole of the leaf.
- LEAFLETS (SECONDARY) formed when a leaflet is divided such that divisions extend to the petiolule resulting in primary segments which are in turn extensively divided.
- SEGMENTS primary: the major lobes of a leaflet usually 3 of approximately equal size.
 - secondary: the largest lobes of a primary segment usually 3 of approximately equal size.

tertiary: the result of divisions of secondary segments.

quaternary: the result of divisions of tertiary segments.

ULTIMATE NUMBER OF SEGMENTS — the total number of segments counting around the leaf margin, irrespective of whether they be of primary, secondary, tertiary or quaternary order.

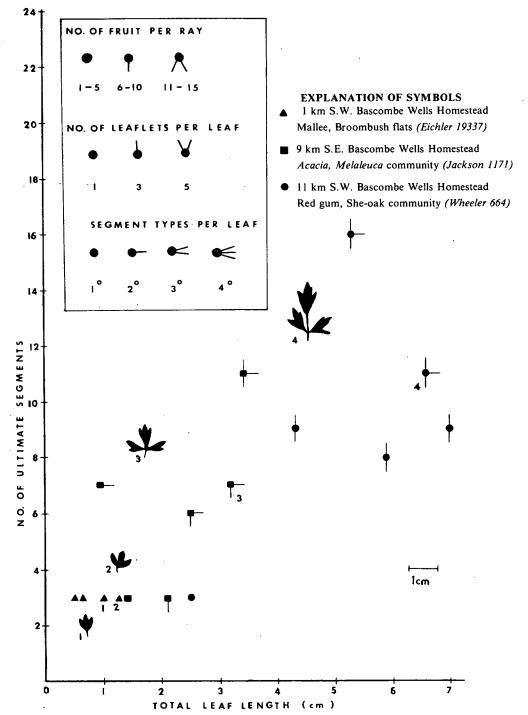


Fig. 3. Scatter diagram portraying the morphological intergradation between Hundred of Blesing (Eyre Penin.) populations of *A. annuum* Short.

A. prostratum Labill. ex Vent.

(a) ssp. prostratum

Investigations have shown that within individuals of *A. prostratum* ssp. *prostratum* it is usual for most basal and cauline leaves to differ from one another in the number and shape of leaflets. However, much of the apparent variations between these leaves occurs as the result of the longer persistence of the first 3-5 basal leaves, which tend to differ in shape more from the cauline leaves than from later formed basal leaves.

To enable comparisons of different plants to be made a "standard leaf", that opposite a mature umbel, was chosen. On any individual plant the shape of the leaflets and segments of this standard leaf barely differ, variation only occurring in the number of leaflets and segments per leaf. Similar variation generally occurs within any one population although I have observed a single individual (*Short 213*, Fig. 2, inset) from Port Vincent, South Australia, with quite different leaves to those normally found (Fig. 1 no. 12).

While the shape of the standard leaf is generally constant within populations and is, as indicated by growth experiments, primarily under genetic control, individuals from separate populations may exhibit differences in both shape and number of leaflets and segments (Figs 1-2). As can be seen in Figs 1 and 2 leaflet and segment shape is extremely variable and it is evident that there is a general intergradation of leaflet shapes. Studies in South Australia have in fact shown that an ecoclinal situation exists in populations belonging to A. prostratum ssp. prostratum.

The general consistency of leaflet and segment shape within South Australian populations of *A. prostratum* ssp. *prostratum* has provided the characters for the recognition of two varieties, namely var. *prostratum* with \pm linear or lanceolate leaflets and/or primary segments (Fig. 1 nos 16-19) and var. *filiforme* (A. Rich.) Kirk with ovate, obovate, elliptic or \pm cuneate leaflets and/or primary segments (Fig. 1 nos 1-11) in the standard leaf. Intermediate leaflet types are illustrated in Fig. 1, nos 12-15.

In New Zealand the species A. filiforme (A. Rich.) Hook. is generally considered to be distinct from A. prostratum, despite the fact that it recognized almost completely because of its possession of trifoliate leaves and that Allan (1961) recorded large numbers of intermediates between it and A. prostratum. On the basis of the variation in the number and shape of leaflets known to occur in South Australian populations, largely the same as that observed in collections examined from New Zealand (CHR, WELTU) and described in Allan (1.c.), I believe the variation in ssp. prostratum to be similar in New Zealand to that which I have observed in South Australia.

(b) ssp howense Short ssp. denticulatum Short

Shape characters, and to a lesser extent, ultimate number of segments per standard leaf have been used to distinguish *A. prostratum* ssp. *denticulatum*, *A. prostratum* ssp. *howense* and one tentatively proposed but not formally recognized subspecies, ssp. A. from the Porongorup Ranges in Western Australia.

A. annuum Short

As in A. prostratum it is usual for the first produced leaves to differ from later leaves in shape and number of leaflets. However, in some collections (*Eichler 19337*) mature plants possess no more than 2-3 leaves, all being alike in size and shape. Within those individuals with more than one standard leaf the shape of the leaflets and lobes and the number of ultimate segments exhibit little variation. However, much variation in the shape and number of leaflets and ultimate segments occurs both within and between populations (Figs 3 and 4). The fact that environmental parameters greatly effect leaf characters is amply illustrated in Fig. 4, where seeds from coastal Yorke Peninsula plants (*Short 206*) were grown in the glasshouse in vermiculite and provided with an ample supply of a water/nutrient solution. Note that quaternary segments were produced under these conditions.

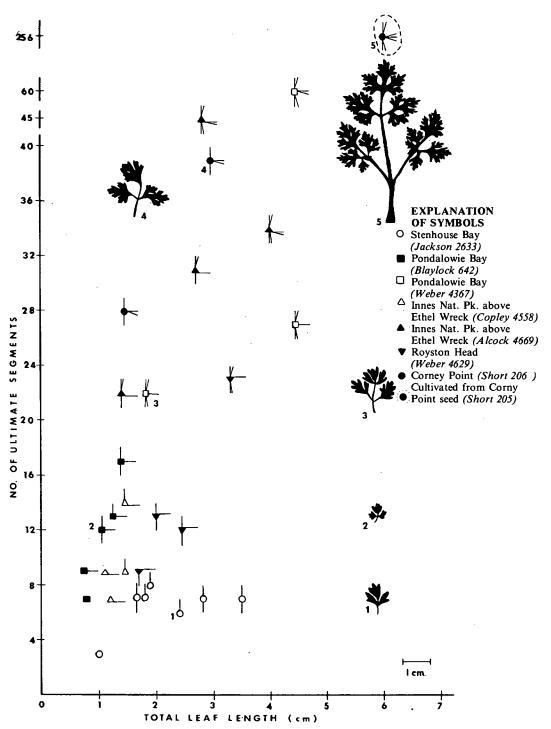


Fig. 4. Scatter diagram portraying the morphological intergradation between Southern Yorke Peninsula populations of *A. annuum* Short.

A. insulare Short

Insufficient material of this species was available to permit a study of the leaf variability. It was evident, however, that the standard leaf of this species generally possesses a larger number of ultimate segments and consistently differs by its broadly obovate leaflets in comparison with A. prostratum and A. annuum.

4. Inflorescence

All species of *Apium* have compound umbels. Individuals belonging to *A. annuum* and *A. prostratum* have either pedunculate or sessile compound umbels, with *A. prostratum* commonly possessing both types on one plant. *A. insulare* appears to possess only a very large pedunculate compound umbel.

The presence of involucral bracts and involucellal bracteoles in the inflorescence is diagnostically important in separating genera and sections in *Apium* sensu lato. Australasian species of *Apium* lack an involucellum, and usually an involucrum. However, a single bract has been rarely observed in some collections of *A. prostratum* and *A. insulare*.

5. Pollen

Studies by Cerceau-Larrival (1971) have revealed that the internal contour shape of a pollen grain is useful in distinguishing genera of Umbelliferae. Partly on the basis of the pollen morphology of *A. graveolens* and *A. leptophyllum*, Cerceau-Larrival recognized Wolff's section *Ciclospermum*(Lag.) Wolff as being sufficiently distinct to warrant generic status. Further pollen studies by Ferreira (1973) have supported this view.

In 1973 Ferreira described pollen of *A. australe* collected in South America and I have compared pollen from South Australian populations of *A. prostratum* with that of *A. australe*. The Erdtman (1952) method of acetolysis was used by Ferreira and this procedure was used for *A. prostratum*. No structural differences between the pollen of both species could be observed.

The scanning electron microscope was used to study pollen removed from herbarium material of *A. prostratum* and *A. annuum* but no gross morphological differences were found. This evidence supports the placement of *A. annuum* in *Apium* sect. *Apium* and not in *Ciclospermum*.

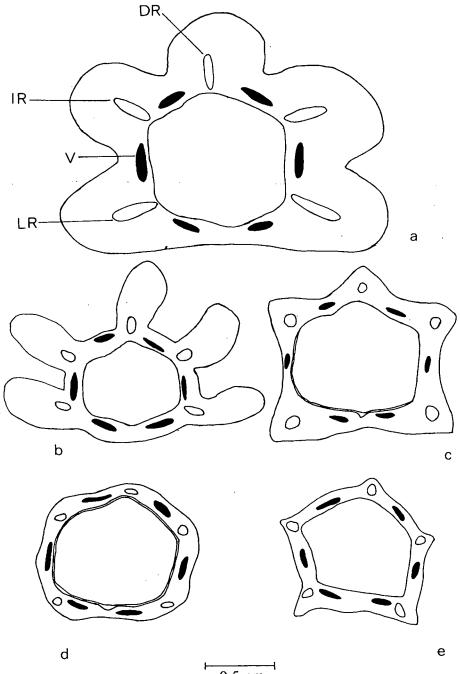
6. Fruit

The fruits of A. annuum and A. prostratum are markedly different. Mericarps of A. annuum are usually slightly concave on the commissural surface whereas this surface is flat in A. prostratum. The mericarps of A. annuum are also somewhat smaller than those of A. prostratum and have little thickening between the ribs. This last character is best seen in Figure 5 in which transverse sections of mericarps from A. annuum, A. graveolens and A. prostratum are shown. These figures also show that the size of the vascular bundles is somewhat larger in A. prostratum than A. annuum. The two species may also be distinguished on the basis of immature mericarps: in A. annuum the ribs are very small and rounded (Fig. 5D) whereas in A. prostratum, due to little thickening in the intervals, the fruit somewhat resembles the mature fruit of A. annuum (Fig. 5B).

The presence of very small ribs and large intervals in mericarps of *A graveolens* provide the best diagnostic character for distinguishing this species from *A. prostratum*. The fruit of *A. insulare* resembles those of *A. prostratum*.

7. Chromosomes

Cytotaxonomy in the Umbelliferae is still at the "alpha" level (Moore 1971), there being little information for this group other than recorded chromosome numbers. Moore (l.c.) has noted that chromosome number is of quite variable taxonomic use at the generic and specific levels with approximately one quarter of the genera showing some intra-specific variation.



0.5mm

Fig. 5. Cross-sections of mericarps, A. A. prostratum, mature fruit (Short 224); B, A. annuum, mature fruit (Short 206); C. A. annuum?, near mature fruit (Eichler 17781); D. A. annuum, immature fruit (Alcock AD 96932386); E. A. graveolens, mature fruit. Where DR = Dorsal rib bundle; IR = Intermediate rib bundle; LR = Lateral rib bundle; and V = Vitta.

J. Adelaide Bot. Gard. 1(4) (1979)

Within Apium, counts have been made for a large number of species by Bell & Constance (1957, 1960, 1966), Beuzenberg & Hair (1963), Queiros (1972), Loeve & Kjellqvist (1974) and Constance, Chuang & Bell (1976). The results of this work are summarized in Table I. All species have n = 11, except for the two annuals, A. leptophyllum and A. laciniatum (DC.) Urban, which have n = 7. A. leptophyllum, partly because of this chromosome number, was placed in the genus Ciclospermum by Cerceau-Larrival (1964). The chromosome number of 2n = 22 recorded for A. annuum suggests that this species is rightfully placed in Apium rather than Ciclospermum.

Sharma & Bhattacharyya (1959) have constructed idiograms of *A. graveolens*. These are different from those constructed for *A. prostratum* by Beuzenberg & Hair* (1963); their idiograms of specimens belonging to *A. prostratum* var. *filiforme* show there to be little variation in the morphology of the chromosomes of individuals from different populations of this taxon.

Table 1.		Chromosome nu	Chromosome numbers in Apium L.			
	Species	n =	2n=	Source		
Sect.	Mauchartia .					
	A. inundatum		22	Tutin 1975		
	A. nodiflorum	11	22	Queiros 1972 Loeve & Kjellqvist 1974 Constance & al. 1976		
Sect	Apium					
	A. australe	11		Bell & Constance 1960; 1966 Constance & al. 1976		
	A chilense	. 11		Constance & al. 1976		
	A. aff. chilense	11		Bell & Constance 1957		
	A. commersonii	11		Constance & al. 1976		
	A. fernandezianum	11		Constance & al. 1976		
	A. graveolens	11		Constance & al. 1976		
	A. panul	11		Bell & Constance 1957; 1966 Constance & al. 1976		
	A. prostratum	11	22	Bell & Constance 1966 Beuzenberg & Hair 1963		
	A. sellowianum	11		Constance & al. 1976		
	A. annuum		22	Short unpublished		
Sect.	cct. Ciclospermum (Lag.) DC. (= Ciclospermum Lag.)					
	A. leptophyllum		14	Bell & Constance 1957; 1960 Queiros 1972 Constance & al. 1976		
	A. laciniatum			Bell & Constance 1957		

* Beuzenberg & Hair published idiograms for A. australe, A filiforme and a hybrid specimen, A. australe x A. filiforme. However, having examined their voucher collections it is clear that all their specimens belong to A. prostratum var. filiforme.

8. Reproductive Biology

(a) Breeding Systems

Vegetative reproduction occasionally occurs in *A. prostratum* ssp. *prostratum*, some plants in populations from Cape Lannes (*Short 131*) producing stolons. Plants that reproduce by this method still produce viable seeds.

(b) Seed Dispersal

Ewart (1908) recorded that some seeds of *A graveolens* were viable after a period of 13 months floating on sea water. If such resistance to seed damage by sea water occurs in *A. prostratum* and *A. insulare* then this would perhaps be a mechanism which explains the wide distribution of these species along the Australian coast-line. However, both *A. prostratum* and *A. annuum* also occur inland and water dispersal cannot be the only method of seed dispersal.

(c) Hybridization

The only substantiated record of hybridization in *Apium* occurs in sect. *Mauchartia* [DC.] Benth, Tutin (1975) recorded a hybrid between *A. inundatum* (L.) Reichenb. and *A. nodiflorum* (L.) Lag. The hybrid was found to flower much less freely than the parents and appeared to be completely sterile.

By using the double stain method outlined by Owczarzak (1952) pollen sterility tests were carried out on many individuals from populations of both A. annuum and A. prostratum. It was found that individuals examined from both species consistently had high percentages (much greater than 90%) of apparently functional pollen.

No evidence has been found to suggest that hybridization occurs between any of the Australasian species of *Apium*.

(d) *Phenology*

From observations in the field and information obtained from herbarium collections, it is evident that *A. annuum* flowers in late spring and early summer while *A. prostratum* flowers throughout the summer and even early autumn.

Taxonomy

APIUM L.

Apium L., Sp.Pl.(1753)264; Gen.Pl.(1754)83, n.238; DC.Prodr.4(1830)100, p.p.; Benth. in Benth. & Hook. f., Gen.Pl.1(1867)888, p.p.; Drude in Engler & Prantl, Pflzfam.3(1898)184, p.p.; Wolff in Engler, Pflanzenr.90(1927)32, p.p.

Lectotype (Hitchcock, Prop.Brit.Bot.(1929)142, n.v., fide ING): A. graveolens L., l.c. (Lectotype not A. petroselinum L. (= Petroselinum crispum) as designated by Britton & Brown, Illus.Fl.2(1913)642, vide ICBN (1972) Art.8).

Mauchartia Neck., Elem.1(1790)172, nom.inval. vide ICBN (1972) Art. 20(2).

Helosciadium Koch, Nova Acta Phys.-Med.Acad.Leop.-Carol.12(1824)125; DC., Prodr.4(1830)104, p.p.

Lectotype (Britton, Fl.Bermuda (1918)278, n.v., fide ING): H. nodiflorum (L.) Koch, l.c.

Terrestrial, aquatic or amphibious, annual, biennial or perennial *herbs;* glabrous, prostrate or erect and ascending. *Leaves* petiolate, with sheathing base, blade simply pinnate to ternately-pinnately compound; leaflets or segments widely elliptic to linear. *Inflorescence* leaf opposed, a sessile or pedunculate compound umbel; *bracts* absent or conspicuous; bracteoles absent or conspicuous; rays ascending; pedicels ascending. Flowers bisexual: sepals 5 minute lobes or absent; petals 5, white or light greenish, \pm ovate, inflexed at apex: stamens 5; ovary glabrous, stylopodium low-conic to depressed; styles 2, with terminal stigma, spreading or divaricate. Fruit a schizocarp, ovoid, ovoid oblong, globose or ovoid blobose, glabrous; central axis (carpophore) thick and shortly bifid; fruiting carpels (mericarps) 2, with prominent \pm equal ribs, \pm terete in transection; vittae solitary in the intervals, 2 on the commissure. Chromosome number: n = 11.

Distribution

About 20 species native to Europe, Asia, Africa, South America and Australasia. Four species occur in Australia, 3 indigenous and one naturalized.

Ecology

Species may be terrestrial, aquatic or amphibious.

Key to sections and species of Apium L. in Australasia

la. Bracts generally absent, rarely one present; bracteoles always absent. Plants terrestrial. (Australasia, South America, Europe Sect. Anium 2a. Mature mericarps almost covered by prominent corky ribs which although divergent are adjacent to each other at the base, with seed wall barely apparent between ribs. Mericarps in radial 3a. Plants prostrate with thin stems less than 0.5 cm in diameter; inflorescence of pedunculate and sessile compound umbels or sessile compound umbels only 1. A. prostratum 3b. Plants erect, with thick stem 0.5-1.0 cm diameter, inflorescence a pedunculate compound umbel 2. A. insulare 2b. Mature mericarps with thin ribs which are separate from each other, with seed wall apparent between ribs, the interval being approximately as broad or several times as broad as the ribs. Mericarps in radial longitudinal section with flat or concave commissural surface. Plants annual 4a. Plants annuals, stems short, to 10(15) cm long. Mericarps with width of the intervals at the seed face approximately equal to width of the ribs, in radial longitudinal section with 4b. Plants biennials, erect to almost prostrate, stems longer than 30 cm. Mericarps with width of the intervals at the seed face several times width of the ribs, in radial longitudinal section with flat commissural surface. (Introduced species: not described) A. graveolens 1b. Bracts and bracteoles several. Plants aquatic or amphibious. (Eurasia and Africa; A. nodiflorum (L.) Apium prostratum Labill. ex Vent., Jard. Malm. (1804/5) t.81; Labill., Relat. Voy. 1

Perouse (1800)141, nomen nudum; Labill., Nov. Holl. Pl. Spec. 1(1805)76, t.103; Kirk, St. Fl. N.Zeal. (1899)196, p.p. (excl. South America, South Africa, Tristan da Cunha); T.F. Cheesem., Man. N.Zeal. Fl. (1906)205, p.p. (excl. Antarctic America, South Africa and Tristan da Cunha); Maiden, Proc. Linn. Soc. N.S.W. 23(1898)129, ? p.p. (excl. A. insulare Short); Laing & Blackwell, Pl. N.Zeal. (1907)454; Domin, Bibl. Bot. 89(1929)1048, p.p. (excl. Antarctic America); Beadle et al., Fl. Sydney Region (1972)396, *-Petroselinum prostratum* (Labill. ex Vent.) DC., Prodr. 4(1830)102; A. Rich., Fl. Nouv.Zel. (1832)278; Pl. Preiss 1(1844/45)295.

Type: "Plant herbacee, annuelle, originaire de la Nouvelle Hollande, cultivee de graines rapportees par le capitaine Hamelin". *Holotype* P (photograph only seen); *Isotype* G (Herb. de Candolle ex microfiche IDC).

Petroselinum filiforme A. Rich., Voy.Astrolabe Bot., Fl.Nouv.Zel.(1832) 278. - Apium filiforme (A. Rich.) Hook., Ic.Pl.9(1852) t.819; Hook.f., F.N.Zel.(1852)87; Hook.f., Handb.N.Zeal.Fl.1(1867)90; Wolff in Engler, Pflanzenr.90(1927)33, (excl. South Africa) p.p., Allan, Fl.N.Zeal.1(1961)462.

*C.J. Webb. pers. comm. 1977.

Type: "Crescit in humidis Novae-Zeelandiae, locis dictis detroit de Cook, havre de l'Astrolabe" P (photograph only seen).

Apium australe auct. non Pet.-Thou.: Hook, f., Fl. N.Zel. 1(1852)86; Hook. f., Fl. Tasm. 1(1856)160, p.p. (excl. at least Tristan da Cunha); Hook. f., Handb. N.Zeal. Fl. (1864)90; Benth., Fl. Austral. 3(1867)372, p.p. (excl. A. annuum Short eg. Anon. MEL 503676, A. insulare Short, e.g. and Antarctic America, South Africa); F.M. Bailey, Queensl. Fl. (1900)724, p.p.; Rodway. Tasm. F. (1903)55, ? p.p. (as to A. insulare Short); Black, Fl. S.Austral. 1 ed. (1926)444, 2 ed. (1952)662, p.p. (excl. A. annuum Short e.g. Anon AD97619035 and Temperate South America); Wolff in Engler, Pflanzenr. 90(1927)33, p.p. (excl. South America); Ewart, Fl. Vict. (1931)907, p.p.; Blackall & Grieve, W. Aust. Wildfls. (1965)494.

Helosciadium australe auct. non (Pet.-Thou.) Bunge: Bunge in Lehm., Pl. Preiss. 1(1844/45)294.

N.B. For additional references see under synonymy of infraspecific taxa.

Terrestrial, biennial or perennial herb, glabrous, prostrate with branches (30)40-60(70) cm long, thin, less than 0.5 cm diameter. Leaves variable (for more detailed description see infraspecific taxa), those opposite compound umbels (2)4-9(14.6) cm long; leaflets primary or (in ssp. A) secondary, (3)5-7(11) in all, \pm linear, \pm lanceolate, elliptic ovate, obovate to oblanceolate in outline, entire or all with ± linear, ± lanceolate, ovate, obovate, elliptic or + cuneate primary segments, often secondary, tertiary and rarely quaternary segments present; ultimate segments (0) 6-50 (141), acute or obtuse; basal leaves (5.2)(6-15(40.5) cm long; leaflets similarly variable in outline to those of leaves opposite umbels. Compound umbels sessile or pedunculate; peduncle when present (0.2)0.5-1.5(2) cm long, ca. 1 mm diameter; bracts generally absent, occasionally one present; bracteoles always absent; rays (2)4-7(15) per inflorescence, (0.4)1-3.5(5.6) mm long. Petals white with yellow-brown mid-vein, ovate, (0.75)0.9-1.3(1.5) mm long, (0.5)0.5-0.7(1.0) mm wide, constricted at base, apex acute. Stamens less than or approximately the length of the petals, (0.55)0.6-0.8(1.0) mm long, filaments with ± yellow; anthers white ± yellow or purple, 0.3-0.4 mm long, 0.3-0.4 mm wide. Ovary glabrous, stylopodium disc like; style about equalling height of stylopodium, (0.25)0.3-0.35(0.4) mm long. Schizocarp obovate to orbicular, (1.3)1.5-2(2.5) mm long, (1.2)1.5-2.1(2.6) mm broad; carpophore very shortly bifid; mericarps in radial longitudinal section flat on commissural surface, hexagonal in transection, almost covered by prominent corky ribs with seed wall barely apparent between ribs; vittae large, solitary in the intervals, 2 on the commissure. Chromosome number: n = 11. Figs 1-2, 5, 9-12

Notes

1. Wolff (1927) considered the two species A. prostratum and A. australe Pet.-Thou. to be conspecific. On the other hand Bell & Constance (1960, 1966) and Constance, Chuang and Bell (1976) have referred to specimens from South America as A. australe, and Australian specimens as A. prostratum. Having seen a photograph of the type specimen (Fig. 8) and several other collections of A. australe from Tristan da Cunha (Christophersen 445, 2419, 2421 and Dyer 3568 — housed at K) it is evident to me that A. australe is a distinct species. Although I have seen few collections it appears that it can be easily distinguished from A. prostratum by the (a) erect, robust stem, (b) the large obovate leaflets on the majority of cauline leaves and (c) the more or less lanceolate leaflets and segments of the leaves surrounding the umbels.

2. In its natural coastal habitat celery, A. graveolens, displays vegetative characteristics not unlike those found in A. prostratum. In parts of South Australia A. graveolens has become established along the coast and unless mature fruits are available it is difficult to recognize this species as being distinct from A. prostratum.

The following key to the infraspecific taxa of A. prostratum is based on the characters of leaves opposite mature umbels.



Fig. 6. A. australe Pet.-Thou. Holotype (P).

Key to infraspecific taxa of A. prostratum (see Figs 1, 2, 9-12)

Ia. Leaves with (0)10-40(74) ultimate segments to tertiary order. Leaflets of only primary or sometimes secondary orders present
2a. Primary segments of leaflets either trifid or tripartite with (0)3-9(10) secondary segments per leaflet. Leaflets 3, 5 or 7
3a. Leaflets entire or divided. Ultimate segments sometimes only primary order, sometimes up to tertiary order, number of ultimate segments (0)6-30(74) per leaf. Primary segments, when divided into secondary segments, (2)3.7-6.5(7) mm broad at point immediately below divisions forming secondary segments
4a. Leaflets entire or divided. Undivided leaflets and primary segments of divided leaflets ± linear or lanceolate with length (6)7-12(15) times the greatest breadth in outline
4b. Leaflets divided. Primary segments elliptic, ovate, obovate or ± cuneate with length (ca. 0.5) 2-3 times the greatest breadth in outline a.2. var. filiforme
3b. Leaflets always divided. Ultimate segments always up to tertiary order, number of ultimate segments 37-66 per leaf. Primary segments (1.0)1.1-2.5(3.6) mm broad at point immediately below divisions forming secondary segments b. ssp. howensis
2b. Primary segments or leaflets denticulate, with (6)10-20(36) secondary segments per leaflet. Leaflets 3-5 c. ssp. denticulatum
1b. Leaves with more than 100 ultimate segments to quaternary order. Leaflets of both primary and secondary orders present

a. ssp. prostratum

Leaves opposite compound umbels (3.3)4-9(13.4) cm long; primary leaflets only, (3)5-7 in all, entire or divided, \pm linear \pm lanceolate, elliptic, ovate, obovate or \pm cuneate in outline, primary segments in divided leaflets commonly trifid to tripartite, sometimes entire, (2)3.7-6.5(7) mm broad measured immediately below divisions forming secondary segments; ultimate segments to tertiary order, (0)6-30(74) per leaf; basal leaves(5.2)5-15(40.5) cm long, leaflets (3)5-7(9), variously divided as in leaves opposite umbels.

Distribution (Figs 7,8)

The ssp. *prostratum* is found in coastal situations and inland throughout Southern Australia (extending little further north than Brisbane), Tasmania and New Zealand. Two ecotypically distinguished varieties, occur throughout the range of the subspecies.

Ecology

A. prostratum ssp. prostratum occurs in a wide spectrum of habitats, ranging from coastal sand dunes to brackish swamps and inland freshwater streams. The two varieties of A. prostratum ssp. prostratum, namely var. prostratum and var. filiforme, appear to be well defined ecotypically within this range (for details refer to ecological treatment under each variety).

This species flowers in the summer and early autumn.

Notes

1. The existence of two extreme leaf types has, along with ecological considerations provided the basis for the recognition of two varieties, var prostratum and var. filiforme. Few intermediate specimens, var. prostratum-filiforme (Figs 1, 2, 9) have been seen from Western Australia and New Zealand, but approximately 25% of specimens of ssp. prostratum examined from South Australia, Tasmania, Victoria, New South Wales and Queensland are perhaps best regarded as intermediates. This figure is approximate as, unfortunately many collections examined were inadequate, only a small portion of a plant being represented. For identification it is desirable to have entire, mature plants.

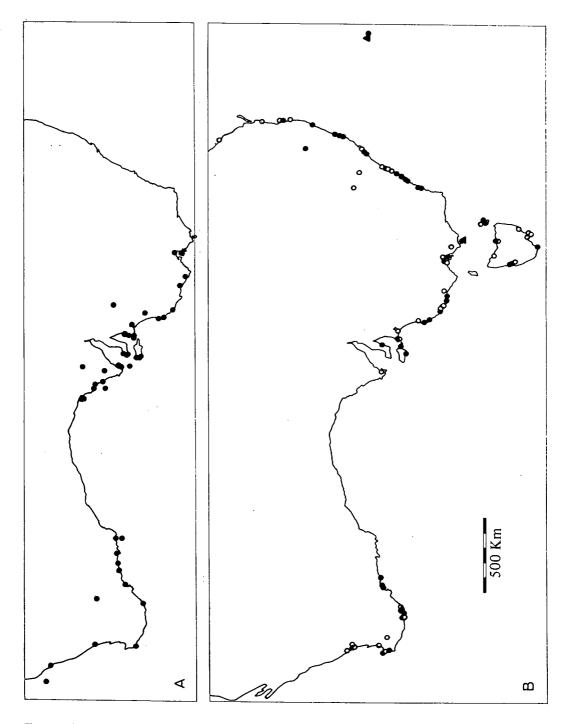


Fig. 7. Distribution of *Apium* in Australia and Lord Howe Island. A. *A. annuum* Short. B. *A insulare* Short (triangles); *A. prostratum* Labill. ex Vent. ssp. *prostratum* var. *prostratum* (circles); *A. prostratum* Labill. ex Vent. ssp. *prostratum* var. *filiforme* (A. Rich.) Kirk (dots).

a.l. var. prostratum

Apium prostratum Labill. ex Vent., Jard. Malm. (1804/5) t.81; F. Muell., First Syst. Cens. Austral. Pl. (1882)63, p.p. (excl. A. insulare Short, A. annuum Short, A. prostratum var. filiforme (A. Rich.) Kirk); F. Muell., Key Syst. Vict. Pl. 2(1885)26, p.p. (as in preceding); F. Muell., Key Syst. Vict. Pl. 1(1887)269, p.p. (as in preceding); F. Muell., Sel. Extratr. Pl. (1888)40, p.p. (as in preceding); F. Muell., Sec. Syst. Cens. Austral. Pl. (1889)108, p.p. (as in preceding); C. Moore, Handb. Fl. N.S.W. (1893)221, p.p.: Hemsl., Ann. Bot. 10(1896)238, ? p.p.; Maiden, Proc. Linn. Soc. N.S.W. 23(1898)129 ? p.p.; Kirk, Stud. Fl. N.Zeal. (1899)196, p.p. (excl. A. prostratum var. filiforme (A. Rich.) Kirk and taxa from South America, South Africa, Tristan da Cunha; Maiden & Betche, Cens. N.S.W. Pl. (1916)162, p.p.; Domin. Bibl. Bot. 89(1929)104° p.p. (excl. Antarctic America); W.M. Curtis, Stud. Fl. Tasm. (1963)255, p.p. (excl. A. ins. lare Short and A. prostratum var. filiforme (A. Rich.) Kirk); Eichler, Suppl. to Black's . L. S. Austral. (1965)252, p.p. (excl. A. annuum Short and A. prostratum var. filiforme (A. Rich.) Kirk); Beadle et al., Fl. Sydney Region (1972)396, p.p. (excl. A. prostratum var. filiforme (A. Rich.) Kirk); Willis, Handb. Pl. Vict. 2(1973)490, p.p. (excl. A. insulare Short, A. annuum Short and A. prostratum var. filiforme (A. Rich.) Kirk). -Petroselinum prostratum (Labill. ex Vent.) DC., Prod. 4(1830)102 p.p.; A. Rich., Fl. Nouv.Zel. (1832)278 p.p.; (as to Labill. citation); Hook., Ic. Pl. 4(1840) t.305 p.p. (excl. some collns of Gunn 386).

Apium australe var. angustisectum Wolff in Engler & Prantl, Pflanzenr. 90(1927)33; Allan, Fl. N.Zeal. 1(1961)463.

Type: None designated; lectotype will have to be chosen from material studied by Wolff. Wolff's specimens of this taxon housed at Berlin have been destroyed (Dr H. Ern, pers.comm., 1977).

Apium graveolens auct. non L. Hook. f., Fl. Antarct. 2(1846)287, p.p. (excl. Southern America, Falkland Is., Tristan da Cunha, Cape of Good Hope).

Apium australe auct.-non Pet.-Thou.; Benth., Fl. Austral. 3(1867)372, p.p. (excl. A. annuum Short, A. insulare Short, A. prostratum var. filiforme (A. Rich.) Kirk, A. prostratum ssp. howense Short; F.M. Bail., Syn. Queensl. Fl. (1883)212, p.p.; F.M. Bail., Queensl. Fl. (1900)724, p.p.; Rodway, Tasm. Fl. (1903)66, p.p. (excl. A. prostratum var. filiforme (A. Rich.) Kirk and A. insulare Short); F.M. Bail., Compreh. Catal. Queensl. Pl. (1913)229, p.p.; Black, Fl. S.Austral. 1 ed. (1926)444, 1 ed. (1952)662, p.p. (excl. A. annuum Short, A. prostratum var. filiforme (A. Rich.) Kirk, as to AD97619035); Ewart, Fl. Vict. (1931)1906, p.p.).

Apium australe var. *B* Hook, f., Fl. N.Zel. 1(1852)86, ?p.p.; Hook, f., Fl. Tasm. 1(1856)160; Hook. f., Handb. N.Zeal. Fl. 1(1867)90.

Apium prostratum var. BT.F. Cheesem., Man. N.Zeal. Fl. 1 ed. (1906)205, 2 ed. (1925)657.

Leaves opposite umbels with leaflets entire or divided with primary segments or divided leaflets or entire leaflets \pm linear or \pm lanceolate, with a length (6)7-12(15) times the greatest breadth; ultimate segments usually primary, rarely to secondary order, (0)4-12(20) per leaf. Figs 1-2.

Distribution (Figs 7, 8)

A. prostratum var. prostratum occurs along the southern coastline of Australia, extending as far North as Brisbane. It is also found to occur inland, unlike var. *filiforme* which tends to be more restricted to coastal situations. The variety also occurs in New Zealand.

J. Adelaide Bot. Gard. 1(4) (1979)

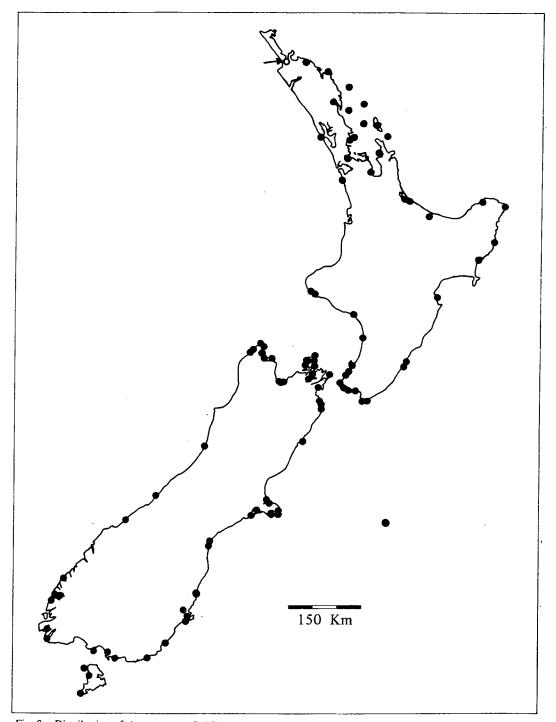


Fig. 8. Distribution of A. prostratum Labill. ex Vent. ssp. prostratum var. prostratum (circle), A. prostratum ssp. prostratum var. filiforme (A. Rich.) Kirk (dots) in New Zealand.

P.S. Short

Ecology

The variety, when found on the coastline grows at the mouth of fresh-water rivers or drains or in brackish water in semi-saline swamps. Similarly when found in inland situations var. *prostratum* occurs in areas where fresh to brackish water is readily available.

Specimens examined: selection only, including important specimens cited by past workers, e.g. W.J. and J.D. Hooker.

WESTERN AUSTRALIA: Aplin 1364, two miles north of Bridgetown, 11.xii.1961 (PERTH); Burbidge 8117, Two Peoples Bay, E. of Albany, 24.i.1973 (PERTH); Drummond 124, s.dat. (K); Drummond 141, Swan River, s.dat. (K); Olfield s.n., Murchison River, s.dat. (K).

SOUTH AUSTRALIA; Alcock 3257, Southern Eyre Pen., Hundred of Lincoln, i.iv.1970 (AD); Cleland s.n., Encounter Bay, Inman River mouth, 16.i.1944 (AD 96011076); Dodson 150, Piccaninnie Ponds, 9.iii.1972 (AD); Short 189-201, Kingston, 7.iii.1976 (AD); Wade s.n., Goolwa, 24.iii.1940 (AD 966050516).

VICTORIA: Adamson 195, Melbourne, 8.xi 1853 (K); Morrison s.n., Plenty River, 16.i.1892 (CANB 129300); Morrison s.n., Upper Werribee River, 9.xii.1893 (CANB 129301, K); Morrison s.n., North Williamstown, 16.ii.1895 (AD 9641220, CANB 129303, K); Short 178-185, Glenelg River, Nelson, 5.iii.1976 (AD).

TASMANIA: Backhouse s.n., Port Arthur, s.dat. (K); Gunn 68, Anderson's Creek, Yorketown, 11.i.1843 (NSW 139056); Gunn 68, Launceston, 24.xii.1844 (K); Maiden s.n., Risdon Cove, -.ii.1906 (NSW 139077); Maiden & Cambage s.n., Swanport to Swansea, -.i.1902 (NSW 139053).

NEW SOUTH WALES: Coveny 107, Manly Lagoon, 18.ii. 1968 (NSW); Cross & Vickery s.n., Narrabeen, 2.iii. 1944 (NSW 139092); Maiden s.n., Sussex Inlet, -.ii. 1917 (NSW 139113); Rodway s.n., Cronulla, 6.viii. 1933 (NSW 90331); Salasoo 3332, S.W. shore of Wallis Lake, S.W. of Forster, 7.i. 1967 (NSW)

QUEENSLAND: Durrington & Batianoff 1451, Heath Island 3.2 km W. of Cape Moreton, 18.xii.1974 (BRI, K); MacGillivray B136, Port Curtis, -.xi.1847 (K); White 7192, Noosa River, 17.i.1931 (BRI); White 8821, Currumbin, 12.xi.1932 (BRI).

NEW ZEALAND: Carse s.n., Wharekia, Ranganui, -.i.1915 (CHR 3383); Mathews & Carse s.n., Awanui River, s.dat. (CHR 18963); Matthews & Carse s.n., Ohiro, Awanui Harbour, -.i.1914 (CHR 20553).

a.2. var. filiforme (A. Rich.) Kirk, Stud. Fl. N.Zeal. (1899)196; Cheesem., Man. New Zeal. Fl. 1 ed. (1906)205; Domin. Bibl. Bot. 89(1929)1048, ? p.p. — Petroselinum filiforme A. Rich., Fl. Nouv.Zel. Voy. Austrolabe Bot. (1832)278. — Apium filiforme (A. Rich.) Hook., Ic. Pl. 9(1851) t.819, (incl. var. \measuredangle & var. β trifidum; q.v.); Hook. f., Fl. N.Zel. (1853)87; Hook. f., Handb. N.Zeal. Fl. 1(1867)90; Cheesem., Man. New Zeal. Fl. 2 ed. (1925)657; Wolff in Engler & Prantl, Pflanzenr. 90(1927)33; Allan, Fl. N.Zeal. 1(1961)462.

Type: "Crescit in humidis Novae-Zeelandiae, locis dictis detroit de look, havre de l'Astrolabe" P (photograph only seen).

Apium prostratum Labill. ex Vent.; Labill., Nov. Holl. Pl. Spec. 1(1805)76, t.103; F. Muell., First Syst. Cens. Austral. Pl. (1882)63, p.p. (excl. A. insulare Short, A. annuum Short, A. prostratum var. prostratum as to MEL collns); F. Muell., Key Syst. Vict. Pl. 2(1885)26, p.p. (as in preceding); F. Muell., Key Syst. Vict. Pl. 1(1887/8)269, p.p. (as in preceding); F. Muell., Sel. Extratr. Pl. (1888)40, p.p. (as in preceding); F. Muell., Sec. Syst. Census Austral. Pl. (1889)108, p.p. (as in preceding); C. Moore, Handb. Fl. N.S.W. (1893)221, p.p.; Hemsl., Ann. Bot. 10(1896)238, ? p.p.; Maiden, Proc. Linn. Soc. N.S.W. 23(1898)129, ? p.p.; Kirk, Stud. Fl. N.Zeal. (1899)196, p.p.; Maiden, Proc. Linn. Soc. N.S.W. 23(1898)129, ? p.p.; Kirk, Stud. Fl. N.Zeal. (1899)196, p.p.; Maiden & Betche, Census N.S.W. Pl. (1916)162, p.p.; W.M. Curtis, Stud. Fl. Tasm. (1963)255, p.p. (excl. A. insulare Short and A. prostratum var. prostratum); Eichler, Suppl. to Black's Fl. S.Austral. (1965)252, p.p. (excl. A. annuum Short and A. prostratum var. prostratum); Beadle et al., Fl. Sydney Region (1972)396, p.p. (excl. A. prostratum var. prostratum); Willis, Handb. Pl. Vict. 2(1973)490, p.p. (excl. A. insulare Short, A. annuum Short and A. prostratum var. prostratum as to specs in MEL). — Petroselinum prostratum (Labill. ex Vent.(DC., Prod. 4(1830)102, p.p.; A. Rich., Fl. Nouv.Zel. (1832)278, p.p. (as to Labill. citation). Apium filiforme var. β trifidum Hook., Ic.Pl.9(1851) t.819

Type: "Near Nelson, New Zealand, Mr Bidwill (n. 94A)" K.

? Apium prostratum var. maritimum Domin, Bibl.Bot.89(1929)1048

Type: Not known, see note 2.

Apium australe var. latisectum Wolff. nom.illeg. in Engler & Prantl, Pflanzenr.90(1927)32, p.p. (excl. A. prostratum var. prostratum as to Drummond 124, ? A. insulare Short as to Gunn 386 (p.p.), ? A. annuum Short as to Mueller collections from South Australia and Victoria); Allan, Fl.N.Zeal.1(1961)463. Wolff's name is illegitimate as both the distribution and circumscription of the taxon given by Wolff includes the type of A. australe Petit-Thouars collected from Tristan da Cunha.

Apium australe auct.non (Pet.-Thou.: Benth., Fl. Austral. 3(1867)372, p.p. (excl. A. annuum Short, A. insulare Short, A. prostratum var. prostratum, A. prostratum ssp. howense Short): F.M. Bail., Syn. Queensl. Fl. (1883)212, p.p.: F.M. Bail., Queensl. Fl. (1900)724, p.p.; Rodway, Tasm. Fl. (1903)66, p.p. (excl. A. insulare Short and A. prostratum ssp. prostratum var. prostratum); F.M. Bail., Weeds and Pois. Pl. Queensl. (1906)64, p.p.; F.M. Bail., Compreh. Catal. Queensl. Pl. (1913)229, p.p.; Black, Fl. S.Austral. 1 ed. (1926)444, 2 ed. (1952)662, p.p. (excl. A. annuum Short, A. prostratum ssp. prostratum var. prostratum as to Anon, AD 97619035); Ewart, Fl. Vict. (1931)906, p.p.; W.R. Sykes, Kermadec Islands Fl. (1977)146.

Apium australe var. & Hook.f., F.N.Zel.1(1852)86; Hook.f., Fl.Tasm.1(1856)160; Hook.f., Handb.N.Zeal.Fl.1(1867).

Apium prostratum var. LT.F. Cheesem., Man.N.Zeal.Fl.(1906)205, p.p. (excl. Antarctic America, South Africa and Tristan da Cunha); Cheesem., Man.N.Zeal.Fl. 2 ed.(1925)657, p.p. (as in preceding).

Leaves opposite compound umbels with leaflets divided, elliptic, ovate, obovate, or \pm cuneate, primary segments elliptic, ovate, obovate, or \pm cuneate in outline, with length (ca. 0.5)2-3 times the greatest breadth, ultimate segments to tertiary order (8)12-40(74) per leaf. Figs 1-2.

Distribution (Figs 7, 8)

A prostratum var. filiforme, like the preceding variety, is distributed along the southern coastline and along the eastern coastline of Australia as far north as Brisbane. It also occurs in New Zealand.

Ecology

A. prostratum var. filiforme is almost invariably restricted to the coastline growing away from river mouths in often quite exposed areas of the foreshore. Notes

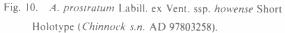
1. The name var. *filiforme* was originally applied by Richard (1899) when describing the thin stems of the plant. It does not refer to leaf shape which is anything but filiform.

2. It is unclear whether Domin considered specimens from Brisbane River (*Dietrich 364*, *White s.n.*) to belong to *A. prostratum* var. *maritimum* as he cited these collections immediately below his notes on the geographical distribution of the species and above the description of the variety. Neither of the specimens have been labelled *A. prostratum* var. *maritimum* and neither appears to fit within the circumscription of the variety. Domin (1929, p. 1048) described this variety as having "foliis pinnatis, segmentis brevioribus latis, plerumque obovatis vel obcuneatis, caulibus robustis". The branches of *Dietrich 364* (Fig. 9) are robust but in both this and the *White s.n.* collection the leaf segments are not shorter than their width. This applies irrespective of the definition of a segment. All leaflets and segments, as defined in the present paper, are usually longer than, or approximately equal to, their width. Both specimens are best regarded as intermediates between var. *prostratum* and var. *filiforme* (A. Rich.) Kirk of *A. prostratum* ssp. *prostratum*.



Fig. 9. A. prostratum Labill, ex Vent. ssp. prostratum var. prostratum-filiforme (Dietrich 364, PR).





J. Adelaide Bot. Gard. 1(4) (1979)

Specimens examined: selection only, including important specimens cited by past workers, e.g. J.D. Hooker, H. Wolff.

WESTERN AUSTRALIA; Colli(s) s.n., Cape Naturaliste, s.dat. (K); Demarz 4253, road to natural bridge, Albany, 9.i. 1973 (PERTH); Drummond 293, Swan River, s.dat. (K); Newbey 3135, 2 miles S. of Middle Mt. Barren, 21.iii. 1970 (PERTH); Royce 5424, West Cape Howe, 7.iii. 1956 (PERTH).

SOUTH AUSTRALIA; Lothian 822, Flour Cask Bay, Kangaroo Island, 12.i. 1962 (AD); Short 50-104, Pt Elliot, 17.ii. 1976 (AD); Short 108-126, Robe sand dunes, 5.iii. 1976 (AD); Short 130-134, Cape Lannes, 5.iii. 1976 (AD); Wilson 1159 near Beachport, 12.xi. 1959 (AD).

VICTORIA: Johnson s.n., Mt Martha, -ii. 1949 (NSW 139067); Morrison s.n., Cheltenham, 14.i. 1893 (K); Morrison s.n., Brighton, 24.iv. 1895 (BRI 214147); Weston 1640, Nelson, south of mud lake near beach, 30.ix. 1965 (AD); Williamson s.n., Port Fairy, -.xi. 1902 (NSW 139063).

TASMANIA: Gardens.n., Ocean Beach, Strahan, 20.i.1949 (NSW 139054); Gunn 386, Circular Head, 7.i.1837 (K); Gunn 386, 5 Mile Bluff, 27.i.1843 (NSW 139055); Belcher & Belcher 1481, South Cape Bay, 15.ii.1968 (AD); Whinray 716, Big Chalky Island, Furneaux Group, s.dat. (AD).

NEW SOUTH WALES: Atkin s.n., Kiama, 12.i.1905 (NSW 13963); Blaxell 205, Big Gibber, east of Bombah Pt, Myall Lakes, 13.ii.1969 (NSW); Constable s.n., Red Head Beach, 10 miles N.E. of Milton, 26.x.1957 (NSW 43113); Helms s.n., Botany Bay, 1.xi.1901 (NSW 139089); Maiden s.n., Wreck Bay, -.iii.1917 (NSW 139098).

QUEENSLAND: Black 13819, Stradbroke Is., 24.vii.1938 (BRI).

NEW ZEALAND: Allan s.n., Chalky Inlet, Fiordland, 30.i.1946 (CHR 93152-93154); Colenso 89, N. Zealand, -.-. 1847 (K); Colenso 230, N. Zealand, -.-. 1847 (K); Colenso 2047, N. Zealand, s.dat. (K); Sneddon s.n., Uawa R. estuary Tolaga Bay, East Cape, 9.xii.1967 (WELTU 7149).

b. ssp. howense Short, subspecies nova

?Apium prostratum Labill, ex Vent.: F. Muell., Fragm. Phyt.Austral.6(1871)148; Hemsl., Ann.Bot.10(1896)238; Maiden, Proc.Linn.Soc.N.S.W.23(1898)129; W. Oliver, Trans.-N.Z.Inst.49(1917)146.

Apium australe auct.non Pet-Thou.: Benth., Fl. Austral. 3(1867)372, p.p. (as to Macgillivray colln., Lord Howe Is.).

Folia umbellas compositas opposita (3.5)4-5(5.7) cm longa, foliola semper primaria, 5-7, divisa, segmentis primariis trifidis tripartitisve (1.0)1.1-2.5(3.6) mm latis proxime infra divisiones segmenta secundaria facientes, segmentis ultimis usque ad ordinem tertium, 37-66 per folium; *folia basalia* ut videtur simillima.

Holotypus (Fig. 10): Chinnock s.n., Lord Howe Island, coastal cliff near jetty, growing on bare limestone, 27.xi.1968 (AD 97803258, ex WELTU 8113).

Isotypus: WELTU 8113.

Leaves opposite compound umbels (3.5)4-5(5.7) cm long; leaflets primary only, ca. 5-7, divided, with primary segments trifid to tripartite, (1.0)1.1-2.5(3.6) mm broad immediately below divisions forming secondary segments, ultimate segments up to tertiary order, 37-66 per leaf; basal leaves apparently identical to leaves opposite umbels. Fig. 10.

Distribution

The subspecies appears to be restricted to Lord Howe Island.

Ecology

Only coastal collections have been made of this subspecies.

Notes

1. The restricted distribution as well as the distinctive leaf have formed the basis for the recognition of this taxon as a subspecies of *A. prostratum*.

Specimens examined: all specimens, excluding types.

LORD HOWE ISLAND: Green 1921, Signal Point, on coral rocks just above splash zone, Hoogland 8635, Middle Beach area, 27.x. 1963 (CANB); Lind & Fullager s.n., Lord Howe Island, s.dat. (MEL); McComish 40, small herb growing a few feet above H.W. mark, -x. 1936 (K); MacGillivray 714, Lord Howe Island, banks by the seashore, .ix. 1853, (K); Mo(ire) s.n., Lord Howe Island, s.dat. (K).

P.S. Short

c. ssp. denticulatum Short, subspecies nova

? A. australe auct.non Pet.-Thou.: Allan, Fl. N.Zeal. 1(1961)463, p.p. (possibly as to some Chatham Is. occurrences).

Folia umbellas opposita ca. 6 cm long; foliola semper primaria, 3-5, divisa, segmentis primariis denticulatis, segmentis ultimis usque ad ordinem tertium, ca. 50-80(120); folia basalia foliis umbellas oppositibus simillima, ca. 3-5(7) foliolatis.

Holotypus (Fig. 11): Moar 1552, Te Whanga Lagoon, Chatham Is., limestone rocks, 5.xi.1959 (CHR).

Leaves opposite umbels ca. 6 cm long; leaflers primary only, 3-5, divided, with primary segments with denticulate margins due to the large number of secondary and/or tertiary segments, ultimate segments up to tertiary order, ca. 50-80(120); basal leaves similar to leaves opposite umbels with ca. 3-5(7) leaflets. Fig. 11.

Distribution

This taxon appears to be restricted to Chatham Island.

Ecology

Moar's (1552) collection was recorded as growing in limestone rocks while Burke's collection (*WELTU 4003*) was found growing in sand on the shore of a lagoon.

Specimens examined: all specimens, excluding holotype.

CHATHAM ISLANDS: Anon., Point Weeding, Chatham Is., 15.ii. 1967 (CHR 176561); ? Bell s.n., South East Island, Chatham Islands, .xii. 1961 (CHR 159015); Burke s.n., growing in sand on shore of lagoon, Chatham island, 1.iv. 1967 (WELTU 4003); Talbot s.n., Chatham island, -.ii. 1968 (CHR 268957, 268958).

d. ssp. "A", ssp. not named

Leaves opposite umbels to 14.5 cm long; leaflets primary and secondary, ca. 9 in all, divided, with primary segments pinnatifid, narrow, ultimate segments up to quaternary order, greater than ca. 100-150 per leaf; basal leaves not seen. Fig. 12.

Distribution

This unnamed taxon has only been collected from the Porongorup Ranges, Western Australia.

Ecology

No information available.

Notes

1. This taxon may not belong to *A. prostratum*. For correct identification of *Apium* species it is desirable to view mature mericarps, but unfortunately the collection of this taxon entirely lacks fruit. However, inflorescence and floral characters that can be observed suggest that the affinities are with *A. prostratum*.


Specimens examined

WESTERN AUSTRALIA: Anon. s.n., Porongorups, -.x.1867 (MEL 503681, MEL 503682, MEL 503694).

2. Apium insulare Short, species nova

Apium prostratum auct.-non Labill. ex Vent.: W.M. Curtis, Stud. Fl. Tasm. (1963)255, p.p.; Willis. Handb. Pl. Vict. 2(1973)490, p.p. Apium australe auct.-non Pet.-Thou.: Benth., Fl. Austral. 3(1867)374, p.p. (excl. A. annuum Short, e.g. Anon. MEL. 503676. A. prostratum Labill. ex Vent. as to MEL. collns.); F.M. Bail., Queensl. Fl. 2(1900)724, p.p.

Herba terrestris, biennis perennisve, glabra, erecta, caule ca. 50-70 cm alto, crasso, 0.8-1 cm diametro. Folia umbellas compositas opposita (4.4)6-12(16.7) cm longa; foliola primaria et saepe secundaria, omnino (3)5-7(9), crassa, late obovata in ambitu, divisa segmentis primaris usque quaternariis, segmentis ultimis acutis obtusisve, (22)50-250(300) per folium; folia basalia non vidi. Umbellae compositae semper pedunculata; pedunculus (0.2)2-5(8.7) cm longus, (1)2-3(4) mm diametro; bracteae plerumque nullae, interdum una praesens; bracteolae semper









229

nullae; radii (8)10-18(20) per pedunculum, (0.65)2-3(4.6) cm longi, 0.3-1 mm diametro; pedicelli ca. 15-25 per radium, (2)2.5-4(6.5) mm longi. *Petala* alba nervo medio luteo-brunneo, ovata, (0.75)0.85-1.0(1.1) mm longa, (0.6)0.8-0.9(1.0) mm lata, ad basem constricta, apice acuto. *Stamina* petala aequantia excedentiave, (0.9)1.0-1.1(1.2) mm longa; filamenta alba ± luteave; antherae albae ± luteave, 0.4 mm longa lataeque. *Ovarium* glabrum, stylopodio disciformi, stylo (0.6)0.7-0.8 mm longo, stylopodio ca. duplo longiore. *Schizocarpium* ovato-orbiculare orbiculareve, 1.5-2.7 mm longun, 1.2-2.5 mm latum; carpophorum brevissime bifidum; mericarpia in sectione radiali-longitudinali in pagine commissurali plana, costis prominentibus suberosis fere tecta, pariete seminis inter costos vix distinguibili. *Chromosomatum numerus* ignotus.

Holotypus (Fig. 13): Mattingley s.n., Hogan Group, Bass St., 28.xi.1937 (MEL 503672).

Terrestrial, biennial or perennial herb, glabrous, erect, with stem ca. 50-70 cm tall, thick, 0.8-1 cm diameter. Leaves opposite compound umbels (4.4)6-12(16.7) cm long; leaflets primary and often secondary, (3)5-7(9) in all, thick, broadly obovate in outline, divided with primary up to quaternary segments, ultimate segments acute to obtuse, (22)50-250(300) per leaf; basal leaves not seen. Compound umbels consistently pedunculate; peduncle (0.2)2-5(8.7) cm long, (1)2-3(4) mm diameter; *bracts* generally absent, occasionally one present; bracteoles always absent; rays (8)10-18(20) per peduncle, (0.65)2-3(4.6) cm long, 0.3-1 mm diameter; pedicels ca. 15-25 per ray, (2)2.5-4(6.5) mm long. Petals white with yellow-brown mid vein, ovate, (0.75)0.85-1.0(1.1) mm long, (0.6)0.8-0.9(1.0) mm wide, constricted at base, apex acute. Stamens equal to or greater than the length of the petals, (0.9)1.0-1.1(1.2) mm long; filaments white to + yellow; anthers white to + yellow, 0.4 mm long, 0.4 mm wide; ovary glabrous; stylopodium disc-like; style (0.6)0.7-0.8 mm long, about twice the length of the stylopodium. Schizocarp ovate-orbicular to orbicular, 1.5-2.7 mm long, 1.2-2.5 mm broad; carpophore very shortly bifid; mericarps in radial longitudinal section flat on commissural surface, almost covered by prominent corky ribs, with seed wall barely apparent between ribs, transverse section not made (material inadequate). Chromosome number unknown. Fig. 13.

Distribution (Fig. 7)

A. insulare has only been collected from Lord Howe Island and islands in Bass Strait.

Notes

1. It is desirable to see more collections of *A. insulare* as at present the full range of variation exhibited by characters is unknown.

2. A. insulare exhibits the erect, robust stem of A. australe (Fig. 6) but the latter taxon can be readily distinguished from A. insulare by the presence of the more or less lanceolate leaflets and segments of the leaves surrounding the umbels.

Specimens examined: all specimens, excluding holotype.

VICTORIA: Brown s.n., Bass St., s.dat. (MEL 503673).

LORD HOWE ISLAND: Fullager & Lind 81, Lord Howe Island, s.dat. (MEL); ? Fullager & Lind s.n., Lord Howe Island, s.dat. (MEL 503678); Green 1962, Salmon Beach, 2.ix.1971 (K).

3. Apium annuum Short, species nova

Apium prostratum auct. non Labill, ex Vent.: F. Muell., First Syst. Census Austral. Pl. 2(1882)63, p.p.; F. Muell., Key Syst. Vict. Pl. 2(1885)26, p.p. F. Muell., Key Syst. Vict. Pl. 1(1887/8)269, p.p.; F. Muell., Sec. Syst. Census Austral. Pl. (1889)108, p.p.; Eichler, Suppl. to Black's Fl. S.Austral. (1965)252, p.p.; Willis, Handb. Pl. Vict. 2(1973)490, p.p.

Apium australe auct. non Pet.-Thou.: Benth., Fl. Austral. 3(1867)372, p.p.; F.M. Bail., Queensl. Fl. (1900)724, p.p. ?; Black, Fl. S.Austral. 1 ed. (1926)444, 2 ed. (1952)662, p.p.; Ewart, Fl. Vict. (1930)906, ? p.p.

Herba terrestris, annua, glabra, caule minuto vel erecto ramificantique, (.13)3-10(18.5) cm alta. Folia umbellas compositas opposita late obovata usque late ovata in ambitu, (0.5)2-4(10) cm longa; foliola semper primaria, (1)3-5(7), late elliptica usque late obovata, segmentis semper primariis, plerumque secundariis, interdum tertiis, raro quaternariis, segmentis ultimis ovatis acutisve, (3)7-30(60) per folium; folia basalia foliis in caulibus plantae erectae





Fig. 13. A. insulare Short Holotype (Mattingley s.n., MEL 503672).

Fig. 14. A. annuum Short Holotype (Short 715, AD).

231

similaria sed aliquantum minus divisa. Umbellae compositae plerumque sessiles, raro pedunculatae; pedunculus abi praesens (1.1)1.5-4(6.5) cm longus; bracteae bracteolaeque semper nullae; radii (1)2-4(5) per inflorescentiam, (0.67)1-4(7.8) cm longi; pedicelli (2)4-10(15) per radium, 0.1-4.5(5.2) mm longi. Petala alba nervo medio luteobrunneo, ovata, 0.6-0.75 mm longa, (0.35)0.4-0.5 mm lata, ad basem constricta, apice acuto. Stamina longitudine ³/₄ petalorum partes aequantia, (0.35)0.4-0.5(0.6) mm longa; filamenta alba \pm luteave; antherae albae, \pm luteae purpureaeve, 0.15-0.2 mm longae, 0.15-0.25 mm latae. Ovarium glabrum, stylopodio disciformi, stylo 0.15-0.25 mm longo, altitudine stylopodium circa aequanti. Schizocarpium ovato-orbiculare usque orbiculare, 1.1-2.7 mm longum, 1.1-3 mm latum; carpophorum brevissime bifidum; mericarpia in sectione radiali-longitudinali in pagine commissurali concava, in sectione transversali hexagona, costis prominentibus, latitudine spatia ad parietem seminis circa aequantibus, vittis magnis, in saptiis solitariis, in commissura duobus. Chromosomatum numerus: n =11.

Holotypus (Fig. 14): Short 715, Yorke Peninsula, ca. 8.5 km S. of Corny Point Lighthouse on coast road to Gleeson's Landing, (34° 58' S, 136° 58' E), 9.x.1977 (AD, fl., immature fr.). Isotypi: AD, CANB, K, PERTH (fl., immature fr.).

Topotypi: Short 205, 13.iii.1965 (AD); Short 206, 13.iii.1976 (AD, CANB, K, PERTH, mature fr.).

Terrestrial, annual herb; glabrous, stem minute or erect and branching, (1.3)3-10(18.5) cm tall. Leaves opposite umbels broadly obovate to broadly ovate in outline, (0.5)2-4(10) cm long; leaflets always primary, (1)3-5(7), broadly elliptic or obovate, with always primary, usually secondary, sometimes tertiary, rarely quaternary segments, ultimate segments ovate or acute, (3)7-30(60) per leaf; basal leaves similar to leaves on stem of erect forms but usually somewhat less divided. Compound umbels usually sessile, rarely pedunculate; peduncle when present (1.1)1.5-4(6.5) cm long; bracts and bracteoles always absent; rays (1)2-4(5) per inflorescence, (0.67)1-4(7.8) cm long; pedicels (2)4-10(15) per ray, 0.1-4.5(5.2) mm long. *Petals* white with yellow-brown midvein, ovate, 0.6-0.75 mm long, (0.35)0.4-0.5 mm wide, constricted at base, apex acute. Stamens approximately 3/4 length of the petsls, (0.35)0.4-0.5(0.6) mm long; filaments white or ± yellow; anthers white, ± yellow or purple, 0.15)0.2 mm long, 0.15-0.25 mm wide. Ovary glabrous; stylopodium disc-like; style 0.15-0.25 mm long, about equalling height of stylopodium. Schizocarp ovate-orbicular to orbicular, 1.1-2.7 mm long, 1.1-3 mm broad (lower measurements probably pertain to immature fruit); carpophore very shortly bifid; mericarps in radial longitudinal section concave on commissural surface, hexagonal in transection, ribs prominent, with the width of the intervals at the seed face approximately equal to the width of the ribs, vittae large, solitary in the intervals, 2 on the commissure. Chromosome number: n = 11. Figs: 3-5, 14.

Distribution (Fig. 7)

The species is common in inland and coastal situations in Western Australia, South Australia and Victoria.

Ecology

A. annuum occupies a wide range of habitats, being found in coastal foreshore situations and inland situations where it may be found in *Eucalyptus camaldulensis* and *Casuarina* communities or with Arthrocnemum around the margin of salty depressions.

It flowers in late spring and early summer.

Notes

1. Using Wolff's (1927) key to the sections of Apium, A. annuum would be placed in his section Ciclospermum (Lag.) Wolff or, as followed here, the genus Ciclospermum Lag. This is a result of the sectional divisions in Wolff's key being based on, among other things, the life-span of the species. Under this scheme all annuals are placed in Ciclospermum. However, A. annuum differs from the members of Ciclospermum in many diagnostic characters and clearly belongs to Apium sect. Apium. Table 2 summarizes the characteristics of the genus Ciclospermum, Apium sect. Apium and A. annuum.

Life-span	Sect. Apium biennial or perennial	A. annuum annual	Genus Ciclospermum annual
Cotyledons	round type	round type	long type
Pollen	oval	oval?	sub-rhomboidal
Fruit	glabrous	glabrous	glabrous or setulose
Chromosomes	n = 11	n = 11	n = 7

Table 2: The characteristics of Apium sect. Apium, A. annuum Short and Ciclospermum Lag.

The pollen and cotyledon characters included in the table have been given much weight by Cerceau-Larrival (1964, 1971) in the recognition of tribes in the Apioideae. She regards the genus *Ciclospermum* to be far removed from the genus *Apium*.

2. Ciclospermum leptophyllum (Pers.) Sprague can be easily distinguished from Apium annuum, and indeed all Australasian species of Apium, on vegetative characters alone. This species is an erect annual about 40-60 cm high and possesses leaves which are divided into many filiform segments.

3. The collection *Eichler 17781* (15.xii.1963 ca. 12 km north of Kingston, South East, South Australia AD) appears to contain mature plants nearly all of which have lost their leaves. The plants are little more than 5 cm tall and many have pedunculate compound umbels. The apparently mature mericarps appear to differ from those of *A. annuum* in having small acute ribs (Fig. 5).

Specimens examined: selection only.

WESTERN AUSTRALIA: Royce 8792, East of Esperance, 22.x.1969 (PERTH); Royce 9956, Cape Arid National Park, 1.xii.1971 (PERTH); Short 673. salty depression 1 km E. of Wave Rock, Hyden, 25.ix.1977 (AD); Willis s.n., Figure-of Eight Island, Recherche Archipelago, 7.xi.1950 (MEL 503670); Wilson s.n., Fitzgerald R. Reserve ca. 6 km W. of Middle Mt Barren, 6.x.1970 (PERTH).

SOUTH AUSTRALIA: Ising s.n., Granite Island, 6.x. 1968 (AD 96804027); Orchard 2276, Gawler Ranges, Yandinga Gorge, 26.ix. 1969 (AD); Wace 223, Dog Island, Isles of St. Francis, Nuyts Archipelago, 3.x. 1972 (AD); Weber 4367, Pondalowie Bay, 13.x. 1974 (AD); Wheeler 1404, Remarkable Rocks at Kirkpatrick Point, Kangaroo Island (AD).

VICTORIA: Mueller s.n., Hopkins River, s.dat. (D); Walter s.n., Wimmera District, -x.1900 (NSW 139060).

Acknowledgements

This paper is based largely on a thesis submitted in 1976 to the Department of Botany, University of Adelaide, in partial fulfilment of the degree of B.Sc. (Hons.). I am grateful for the guidance and advice offered by my supervisor, Dr D.C. Christophel.

Dr J.P. Jessop is sincerely thanked for making available the facilities of the State Herbarium of South Australia and for obtaining material for study from CANB, BRI, CHR, K, MEL, NSW, PERTH, PR and WELTU. I am also grateful to the staff of these herbaria for quickly dispensing loan material. Thanks are due also to Dr P.S. Green, for kindly supplying his own herbarium material of *Apium* from Lord Howe Island, to Mr R.J. Chinnock of the State Herbarium of South Australia for suggesting the project and to Dr Hj. Eichler of Herbarium Australiense, Canberra, for a helpful discussion.

I am deeply indebted to Dr W.R. Barker for his invaluable criticism of the manuscript and for translation of the descriptions into Latin.

I sincerely thank Mrs R.M. Barker who patiently typed the original thesis and Miss B.A. Welling who typed the final manuscript.

References

Allan, H.H. (1961). Apium. In "Flora of New Zealand". I: 462-463. (Govt. Printer: Wellington).

Bell, C.R. & Constance, L. (1957). Chromosome numbers in Umbelliferae. Amer.J. Bot.44: 565-572.

Bell, C.R. & Constance, L. (1960). Chromosome numbers in Umbelliferae. II. Amer.J. Bot.47: 24-32.

Bell, C.R. & Constance, L. (1966). Chromosome numbers in Umbelliferae. III. Amer.J. Bot.53: 512-520.

Bentham, G. (1867a). Apium. In Bentham, G. and Hooker, J.D. "Genera Plantarum". 1: 838. (Reeve: London). Bentham, G. (1867b). Apium. In "Flora Australiensis". 3: 371-373. (Reeve: London).

Beuzenberg, E.J. & Hair, J.B. (1963). Contributions to a chromsome atlas of the New Zealand flora. 5. Miscellaneous families. N.Zeal.J.Bot. 1: 53-67.

Black, J.M. (1952). Umbelliferae. In "Flora of South Australia". 2 ed.: 647-664. (Govt. Printer: Adelaide).

Brown, R. (Unpubl.). Botanical Descriptions (Manuscript) of Australian Plants held by the British Museum (Natural History). (Positive microfilm: 22 reels at AD).

Cerceau-Larrival, M.-Th. (1964). Mise an point taxinomique consernant Cyclospermum leptophyllum (Persoon) Sprague. Bull.Soc.bot.Fr.III: 93-96.

- Cerceau-Larrival, M.-Th. (1971). Morphologie pollinique et correlations phyllogenetiques chez les Ombelliferes. In Heywood, V.H. (ed.), "The Biology and Chemistry of the Umbelliferae". 109-135. (Academic Press: London & New York).
- Cheeseman, T.F. (1906). Apium. In "Manual of the New Zealand Flora". 204-205. (Govt. Printer: Wellington). Constance, L., Chuang, T.-L. & Bell, C.R. (1976). Chromosome numbers in Umbelliferae. V. Amer. J. Bot. 63: 608-625.

Curtis, W.M. (1963). Apium. In "The Student's Flora of Tasmania". 255-256. (Govt. Printer: Tasmania).

De Candolle, A.P. (1830). Umbelliferae. Prodromus Systematis Naturalis Regni Vegetabilis 4: 55-250. Domin, K. (1929). Beitrage zur Flora und Pflanzengeographie Australiens. Bibl.bot.89: 1048-1049.

Drude, C.G.O. (1898). Umbelliferae. In Engler, A. & Prantl, K. (eds.), "Die natürlichen Pflanzenfamilien". 3: 63-250.

Du Petit-Thouars, L.A.A. (1808/11). Apium australe. In "Esquisse de la flora de l'Isle de Tristan d'Acugna". 43. (Paris).

Eichler, Hj. (1965). "Supplement to J.M. Black's Flora of South Australia". (Govt. Printer: Adelaide).

Erdtman, G. (1952). "Pollen Morphology and Plant Taxonomy - Angiosperms". (Almquist & Wiksell: Stockholm).

Ewart, A.J. (1908). On the longevity of seeds. Proc. Roy. Soc. Vict. 21: 1-210.

Ferreira, A.G. (1973). Pollen grains of Umbelliferae from Rio Grande do Sul (Brazil): IV Gen. Apium and Hydrocotyle. Rev. Bras. Biol. 33: 445-451.

Hiroe, M. & Constance, L. (1958). "Umbelliferae of Japan". Univ. Calif. Publ. Bot. 30: 1-144.

- Hooker, W.J. (1851). Hooker's Icones Plantarum. 9: pl. 819. (Williams & Norgate: London).
- Hooker, J.D. (1852). Apium. In "The botany of the Antarctic voyage of H.M. discovery ships Erebus and Terror in the years 1839-1843 . . . II. Flora Novae-Zelandiae". 1: 86-87. (Lovell-Reeve: London).
- Hooker, J.D. (1856). Apium. In "The botany of the Antarctic voyage of H.M. discovery ships Erebus and Terror in the years 1839-1843 . . . III. Flora Tasmaniae". 1: 160-161. (Lovell Reeve: London).
- Hooker, J.D. (1867). Apium. In "Handbook of the New Zealand Flora". 89-90. (Reeve: London).
- Kirk, T. (1899). Apium. In "The Student's Flora of New Zealand and the outlying Islands". 195-196. (Govt. Printer: Wellington).

Labillardiere, J.H.H. de (1800). "Relation du voyage a la recherche de la Perouse". 141 (Paris).

Lewis, C.T. & Short, C. (1962). "A Latin Dictionary". (Clarendon Press: Oxford).

Linnaeus, C. (1753). Umbelliferae. In "Species Plantarum". 1: 232-265. (Adlard & Son, Bartholomew Press: Durking: Facsimile).

Linnaeus, C. (1754). Apium. In "Genera Plantarum". 5 ed.: 128. (Hafner: New York, Facsimile).

Loeve, A. & Kjellqvist, E. (1974). Cytotaxonomy of Spanish Plants. III. Dicotyledons: Salicaceae-Rosaceae. Lagascalia 4: 3-32.

MacBride, J.F. (1930). Spermatophytes, mostly Peruvian. II. Field Museum Publ. Bot. 8: 125-126. Mathias, M.E. & Constance, L. (1951). A revision of the Andean genus Niphogeton (Umbelliferae). Univ. Calif. Publ. Bot.23: 405-426.

Mathias, M.E. & Constance, L. (1962). Four new or renamed South American Umbelliferae. Bull. Torrev Bot. Club 89: 371-380.

Moore, D.M. (1971). Chromosome studies in the Umbelliferae. In Heywood, V.H. (ed.), "Biology and Chemistry of the Umbelliferae". 233-255. (Academic Press: London & New York).

Murley, M.R. (1946). Fruit key to the Umbelliferae in Iowa, with plant distribution records. Iowa State Coll.J.Sci.20: 349-361.

Ohwi, J. (1965). "Flora of Japan". 677. (Smithsonian Institution: Washington).

Owczarzak, A. (1952). Pollen grains - a rapid method of mounting. Stain Technol. 27: 249-253.

Queiros, M. (1972). Contribuicao ao conhecimento citotaxonomico das Spermatophyta de Portugal. vii. Umbelliferae. Annuario Soc. Bot. 38: 293-314.

Richard, A. (1832). Petroselinum. In "Voyage de ... l'Austrolabe ... pendant ... 1826-29, sousle commandement de M.J. Dumont D'Urville, etc." 278-279. (Paris).

Sharma, A.K. & Bhattacharyya, N.K. (1959). Further investigations on several general of Umbelliferae and their interrelationships. Genetica 30: 1-68.

Stafleu, F.A. (1967). Taxonomic literature: a selective guide to botanical publications with dates, commentaries and types. Regnum Vegetabile 52: 1-556.

Stafleu, F.A. (ed.) (1972). International Code of Botanical Nomenclature. Regnum Vegetabile 82: 1-426.

Stafleu, F.A. & Cowan, R.S. (1976). Taxonomic Literature: a selective guide to botanical publications with dates, commentaries and types. Regnum Vegetabile 94: 1-1136.

Stearn, W.T. (1973). "Botanical Latin". (David & Charles: Newton Abbot).

Steenis-Kruseman, M.J. van (1964). Dates of publication and bibliographical notes. Fl. Males. Bull. 19: 1141-1149.

Systematics Association Committee for Descriptive Terminology. (1962). Terminology of simple symmetrical

plane shapes (Chart 1). Taxon 11: 145-156, 345-347. Tutin, T.G. (1968). Apium. In T.G. Tutin et al. (eds.), "Flora Europea". 2: 351-352. (Cambridge Univ. Press). Tutin, T.G. (1975). In Stace, C.A. (ed.), Hybridization and the Flora of the British Isles". 268-269. (Academic Press: London & New York).

Ventenat, E.P. (1804/5). Apium prostratum. In "Jardin de la Malmaison". pl. 81. (Paris).

Wolff, H. (1927). Umbelliferae - Apioideae - Ammineae - Carinae, Ammineae novemjugatae et genuinae. In Engler, A. (ed.), "Das Pflanzenreich". 90: 1-398. (Engelmann: Leipzig).

Index to Scientific Names

Names

New names are in bold type. Synonyms and misapplied names are in italics.

Page Numbers

Page numbers in bold type refer to the main taxonomic treatment. Page numbers asterisked refer to figures and maps.

Apium 205-235, 216

angustisectum 207

-annuum 207, 208, 210*, 211, 212*, 213, 214*, 215, 215, 216, 217, 218, 221*, 222, 224, 225, 230, 231*, 232, 233 -australe 206, 213, 215, 219*, 230 -australe 206, 218, 222, 225, 227, 228, 230 angustisectum 222 latisectum 225 -chilense 215 -aff. chilense 215 -commersonii 215 -fernandezianum 215 -filiforme 205, 207, 217, 224 trifidum 207, 224, 225 -graveolens 205, 206, 213, 214*, 215, 216, 217, 218 -graveolens 222 -insulare 207, 213, 216, 217, 218, 221*, 222, 224, 225, 228, 230, 231*, 215, 216 -inundatum 215, 216 -laciniatum 206, 215 -leptophyllum 205, 206, 213, 215 -nodiflorum 215, 216 -panul 215 -petroselinum 205, 216 -prostratum 205, 206, 207, 211, 213, 214*, 215, 216, 217, 218, 222, 224, 227, 228

223*, 224, 225 howense 211, 220, 222, 225, 226*, 227 latisectum 207 maritimum 207, 225 prostratum 208*, 209*, 216, 220, 221*, 222, 223*, 224, 225, 226* ---sellowianum 215 -uruguayense 206 Apodicarpum 205, 206. Ciclospermum 205, 208, 213, 215, 232, 233 -leptophyllum 206, 233 Cyclospermum 205 Helosciadium 206, 216 -australe 218 -nodiflorum 216 -prostratum 217 Mauchartia 205, 206, 215, 216, 217 Oreosciadium 205 Petroselinum -crispum 205, 216 -filiforme 207, 217, 224 -prostratum 217, 222, 224

filiforme 207, 208*, 209*, 211, 215, 220, 221*, 222,

denticulatum 221, 220, 228, 229*.