BARK BEETLES

BIOLOGY AND ECOLOGY OF NATIVE AND INVASIVE SPECIES

Edited by Fernando E. Vega and Richard W. Hofstetter



Bark Beetles Biology and Ecology of Native and Invasive Species

Edited by

Fernando E. Vega

Sustainable Perennial Crops Laboratory, United States Department of Agriculture, Agricultural Research Service, Beltsville, MD, USA

Richard W. Hofstetter

School of Forestry, Northern Arizona University, Flagstaff, AZ, USA



AMSTERDAM • BOSTON • HEIDELBERG • LONDON NEW YORK • OXFORD • PARIS • SAN DIEGO SAN FRANCISCO • SINGAPORE • SYDNEY • TOKYO Academic Press is an imprint of Elsevier



Academic Press is an imprint of Elsevier 32 Jamestown Road, London NW1 7BY, UK 525 B Street, Suite 1800, San Diego, CA 92101-4495, USA 225 Wyman Street, Waltham, MA 02451, USA The Boulevard, Langford Lane, Kidlington, Oxford OX5 1GB, UK

First published 2015

Copyright © 2015 Elsevier Inc. All rights reserved.

No part of this publication may be reproduced or transmitted in any form or by any means, electronic or mechanical, including photocopying, recording, or any information storage and retrieval system, without permission in writing from the publisher. Details on how to seek permission, further information about the Publisher's permissions policies and our arrangement with organizations such as the Copyright Clearance Center and the Copyright Licensing Agency, can be found at our website: www.elsevier.com/permissions

This book and the individual contributions contained in it are protected under copyright by the Publisher (other than as may be noted herein).

Notices

Knowledge and best practice in this field are constantly changing. As new research and experience broaden our understanding, changes in research methods, professional practices, or medical treatment may become necessary.

Practitioners and researchers must always rely on their own experience and knowledge in evaluating and using any information, methods, compounds, or experiments described herein. In using such information or methods they should be mindful of their own safety and the safety of others, including parties for whom they have a professional responsibility.

To the fullest extent of the law, neither the Publisher nor the authors, contributors, or editors, assume any liability for any injury and/or damage to persons or property as a matter of products liability, negligence or otherwise, or from any use or operation of any methods, products, instructions, or ideas contained in the material herein.

British Library Cataloguing in Publication Data

A catalogue record for this book is available from the British Library

Library of Congress Cataloging-in-Publication Data

A catalog record for this book is available from the Library of Congress

ISBN: 978-0-12-417156-5

For information on all Academic Press publications visit our website at **store.elsevier.com**

Printed and bound in the United States 14 15 16 17 10 9 8 7 6 5 4 3 2 1



www.elsevier.com • www.bookaid.org

Contents

Contributors	XV
Preface	xvii
About the Editors	xix

1.	Natura	History and	Eco	logy of
	Bark Be	etles		•

Kenneth F. Raffa, Jean-Claude Grégoire, and B. Staffan Lindgren

1.	Intro	oduction	1	
2.	Diversity of Lifestyles and Ecological			
	Rela	tionships	1	
	2.1	General Life Cycle	2	
	2.2	Variations to the Generalized Life		
		Cycle	2	
	2.3	Variation in Ecological Impacts of		
		Bark Beetles: from Decomposers		
		to Landscape Engineers, and from		
		Saprophages to Major Selective		
		Agents on Tree Survival	5	
	2.4	Major Groups	5	
3.	Inte	ractions with Host Plants	5	
	3.1	Host location and Selection	5	
	3.2	Host Defenses	6	
	3.3	Host Substrate Quality	8	
	3.4	Roles of Symbionts in Host Plant		
		Utilization	9	
	3.5	Resource Partitioning	10	
4.	Con	nmunication	11	
	4.1	Functions and Roles	11	
	4.2	Chemicals	13	
	4.3	Acoustics	13	
	4.4	Intraspecific Variation	13	
5.	Tritr	ophic Interactions	15	
	5.1	Major Predators, Parasitoids,		
		Pathogens and their Life		
		Histories	15	
	5.2	Relative Importance of Natural		
		Enemies to Bark Beetle Ecology	18	
	5.3	Competitors	19	
	5.4	Tritrophic Signaling	19	

	6.	Рорі	Ilation Dynamics	19
		6.1	Diversity in Bark Beetle Population	
			Dynamics	19
		6.2	Factors Affecting Survival, Developmen	
			and Reproduction: Sources of Positive a	
		6.2	Negative Feedback behind Bimodality	20
		6.3	Transitions from Endemic to Eruptive	22
	-	n.I.	Dynamics	23
	7.		s in Ecological Processes and	25
			Deconomic Impacts	25 25
		7.1 7.2	Ecological Processes Socioeconomic Impacts	25 25
		7.3	Invasive Species	25 26
	8.		clusions	20
	0.		nowledgments	27
			rences	28
		Kele	rences	20
2			alagu Tayanamay and	
Ζ.			ology, Taxonomy, and enetics of Bark Beetles	41
				- 4 -
			; Thomas H. Atkinson, Anthony I. Cogn Jordal, and Duane D. McKenna	al0,
	4			
	1.	Intro	oduction	41
	Ι.	Intro 1.1	duction Historical Development and Current	41
	1.			41 41
	1.		Historical Development and Current Status of the Field	
	1.	1.1 1.2 1.3	Historical Development and Current Status of the Field Development of Taxonomy Development of Classification	41
	1. 2.	1.1 1.2 1.3	Historical Development and Current Status of the Field Development of Taxonomy	41 41
		1.1 1.2 1.3	Historical Development and Current Status of the Field Development of Taxonomy Development of Classification	41 41 44
		1.1 1.2 1.3 Curr	Historical Development and Current Status of the Field Development of Taxonomy Development of Classification ent Approaches and Status of the Field Morphological Approaches Molecular Approaches: DNA Sequence	41 41 44 45 45
		1.1 1.2 1.3 Curr 2.1	Historical Development and Current Status of the Field Development of Taxonomy Development of Classification ent Approaches and Status of the Field Morphological Approaches Molecular Approaches: DNA Sequence in Phylogenetic Analyses	41 41 44 45 45
		1.1 1.2 1.3 Curr 2.1	Historical Development and Current Status of the Field Development of Taxonomy Development of Classification ent Approaches and Status of the Field Morphological Approaches Molecular Approaches: DNA Sequence in Phylogenetic Analyses Species Delimitation, Population	41 44 45 45 es 46
		 1.1 1.2 1.3 Curr 2.1 2.2 2.3 	Historical Development and Current Status of the Field Development of Taxonomy Development of Classification ent Approaches and Status of the Field Morphological Approaches Molecular Approaches: DNA Sequence in Phylogenetic Analyses Species Delimitation, Population Genetics, and Phylogeography	41 41 44 45 45 es
		1.1 1.2 1.3 Curr 2.1 2.2	Historical Development and Current Status of the Field Development of Taxonomy Development of Classification ent Approaches and Status of the Field Morphological Approaches Molecular Approaches: DNA Sequence in Phylogenetic Analyses Species Delimitation, Population Genetics, and Phylogeography Pheromones and Ecology Corroborate	41 41 45 45 45 295 46 50
		 1.1 1.2 1.3 Curr 2.1 2.2 2.3 2.4 	Historical Development and Current Status of the Field Development of Taxonomy Development of Classification ent Approaches and Status of the Field Morphological Approaches Molecular Approaches: DNA Sequence in Phylogenetic Analyses Species Delimitation, Population Genetics, and Phylogeography Pheromones and Ecology Corroborate Species Limits	41 44 45 45 es 46 50 53
		 1.1 1.2 1.3 Curr 2.1 2.2 2.3 	Historical Development and Current Status of the Field Development of Taxonomy Development of Classification ent Approaches and Status of the Field Morphological Approaches Molecular Approaches: DNA Sequence in Phylogenetic Analyses Species Delimitation, Population Genetics, and Phylogeography Pheromones and Ecology Corroborate Species Limits Fossil Bark Beetles	41 41 45 45 45 295 46 50
		 1.1 1.2 1.3 Curr 2.1 2.2 2.3 2.4 	Historical Development and Current Status of the Field Development of Taxonomy Development of Classification ent Approaches and Status of the Field Morphological Approaches Molecular Approaches: DNA Sequence in Phylogenetic Analyses Species Delimitation, Population Genetics, and Phylogeography Pheromones and Ecology Corroborate Species Limits Fossil Bark Beetles Timing of Bark Beetle Origin and	41 44 45 45 45 60 50 53 53
		 1.1 1.2 1.3 Curr 2.1 2.2 2.3 2.4 2.5 2.6 	Historical Development and Current Status of the Field Development of Taxonomy Development of Classification ent Approaches and Status of the Field Morphological Approaches Molecular Approaches: DNA Sequence in Phylogenetic Analyses Species Delimitation, Population Genetics, and Phylogeography Pheromones and Ecology Corroborate Species Limits Fossil Bark Beetles Timing of Bark Beetle Origin and Evolution	41 41 44 45 45 46 50 53 53 53 56
	2.	 1.1 1.2 1.3 Curr 2.1 2.2 2.3 2.4 2.5 2.6 2.7 	Historical Development and Current Status of the Field Development of Taxonomy Development of Classification ent Approaches and Status of the Field Morphological Approaches Molecular Approaches: DNA Sequence in Phylogenetic Analyses Species Delimitation, Population Genetics, and Phylogeography Pheromones and Ecology Corroborate Species Limits Fossil Bark Beetles Timing of Bark Beetle Origin and Evolution Methods in Bark Beetle Identification	41 41 44 45 45 20 50 53 53 53 56 57
		 1.1 1.2 1.3 Curr 2.1 2.2 2.3 2.4 2.5 2.6 2.7 Bark 	Historical Development and Current Status of the Field Development of Taxonomy Development of Classification ent Approaches and Status of the Field Morphological Approaches Molecular Approaches: DNA Sequence in Phylogenetic Analyses Species Delimitation, Population Genetics, and Phylogeography Pheromones and Ecology Corroborate Species Limits Fossil Bark Beetles Timing of Bark Beetle Origin and Evolution Methods in Bark Beetle Identification Beetle Morphology	41 41 44 45 45 46 50 53 53 53 56
	2.	 1.1 1.2 1.3 Curr 2.1 2.2 2.3 2.4 2.5 2.6 2.7 	Historical Development and Current Status of the Field Development of Taxonomy Development of Classification ent Approaches and Status of the Field Morphological Approaches Molecular Approaches: DNA Sequence in Phylogenetic Analyses Species Delimitation, Population Genetics, and Phylogeography Pheromones and Ecology Corroborate Species Limits Fossil Bark Beetles Timing of Bark Beetle Origin and Evolution Methods in Bark Beetle Identification Beetle Morphology Morphological Characteristics and	41 41 44 45 45 45 50 53 53 53 53 56 57 57
	2.	 1.1 1.2 1.3 Curr 2.1 2.2 2.3 2.4 2.5 2.6 2.7 Bark 3.1 	Historical Development and Current Status of the Field Development of Taxonomy Development of Classification ent Approaches and Status of the Field Morphological Approaches Molecular Approaches: DNA Sequence in Phylogenetic Analyses Species Delimitation, Population Genetics, and Phylogeography Pheromones and Ecology Corroborate Species Limits Fossil Bark Beetles Timing of Bark Beetle Origin and Evolution Methods in Bark Beetle Identification Beetle Morphology Morphological Characteristics and Variation	41 41 44 45 45 50 53 53 53 53 57 57 57
	2.	 1.1 1.2 1.3 Curr 2.1 2.2 2.3 2.4 2.5 2.6 2.7 Bark 	Historical Development and Current Status of the Field Development of Taxonomy Development of Classification ent Approaches and Status of the Field Morphological Approaches Molecular Approaches: DNA Sequence in Phylogenetic Analyses Species Delimitation, Population Genetics, and Phylogeography Pheromones and Ecology Corroborate Species Limits Fossil Bark Beetles Timing of Bark Beetle Origin and Evolution Methods in Bark Beetle Identification Beetle Morphology Morphological Characteristics and	41 41 44 45 45 45 50 53 53 53 53 56 57 57

4.	Curr	ent Scolytine and Platypodine	
	Clas	sification	65
	4.1	Where do Bark Beetles Belong?	65
	4.2	Internal Phylogenetic Relationships	68
	4.3	A Checklist of all Currently Recognized	
		Genera	68
5.	Con	clusion: Unresolved Issues	70
	5.1	Scolytinae are Definitely a Subfamily	
		of Weevils, but What about	
		Platypodinae?	70
	5.2	How many Species are There?	80
	5.3	Unsettled Terminology	80
		rences	81

3. Evolution and Diversity of Bark and Ambrosia Beetles

Lawrence R. Kirkendall, Peter H.W. Biedermann, and Bjarte H. Jordal

85

1.	Intro	oduction	85
	1.1	Topics and Taxonomic Coverage	85
	1.2	Why We include Platypodinae	87
2.	Wha	t are Bark and Ambrosia Beetles?	87
	2.1	Phylogenetics	87
	2.2	General Morphology	88
	2.3	Sexual Dimorphism	91
3.	Evol	utionary Ecology of Feeding	92
	3.1	Phloeophagy (Breeding in Inner Bark)	94
	3.2	Xylomycetophagy (Ambrosia Beetles)	97
	3.3	Xylophagy (Breeding in Wood)	99
	3.4	Herbiphagy	99
	3.5	Myelophagy (Pith Breeders)	101
	3.6	Spermatophagy (Seed Breeders)	101
	3.7	Mycophagy (Fungus Feeders)	102
	3.8	Breeding in Monocots	102
	3.9	Breeding in Live Hosts	103
4.	Evol	utionary Ecology of Reproductive	
	Beha	avior	107
	4.1	Mating Behavior	107
		Mating Systems	109
	4.2	Mating Systems	
	4.2 4.3	Gallery System Form	117
5.	4.3	Gallery System Form al Evolution	
5.	4.3	Gallery System Form	117
5.	4.3 Soci	Gallery System Form al Evolution Social Behaviors and Ecology of Bark and Ambrosia Beetles: an Overview	117
5.	4.3 Soci	Gallery System Form al Evolution Social Behaviors and Ecology of Bark	117 119
5.	4.3 Soci 5.1	Gallery System Form al Evolution Social Behaviors and Ecology of Bark and Ambrosia Beetles: an Overview Basic Concepts of Social Evolution Theory	117 119 119 120
5.	4.3 Soci 5.1	Gallery System Form al Evolution Social Behaviors and Ecology of Bark and Ambrosia Beetles: an Overview Basic Concepts of Social Evolution Theory Subsociality and Parental Care in Bark	117 119 119 120
5.	4.3 Soci 5.1 5.2	Gallery System Form al Evolution Social Behaviors and Ecology of Bark and Ambrosia Beetles: an Overview Basic Concepts of Social Evolution Theory Subsociality and Parental Care in Bark and Ambrosia Beetles	117 119 119 120
5.	4.3 Soci 5.1 5.2	Gallery System Form al Evolution Social Behaviors and Ecology of Bark and Ambrosia Beetles: an Overview Basic Concepts of Social Evolution Theory Subsociality and Parental Care in Bark and Ambrosia Beetles Delayed Dispersal and Alloparental	117 119 119 120
5.	 4.3 Socia 5.1 5.2 5.3 	Gallery System Form al Evolution Social Behaviors and Ecology of Bark and Ambrosia Beetles: an Overview Basic Concepts of Social Evolution Theory Subsociality and Parental Care in Bark and Ambrosia Beetles	 117 119 119 120 120 125
5.	 4.3 Socia 5.1 5.2 5.3 	Gallery System Form al Evolution Social Behaviors and Ecology of Bark and Ambrosia Beetles: an Overview Basic Concepts of Social Evolution Theory Subsociality and Parental Care in Bark and Ambrosia Beetles Delayed Dispersal and Alloparental Care Larval Cooperation	117 119 119 120 120
5.	 4.3 Socia 5.1 5.2 5.3 5.4 	Gallery System Form al Evolution Social Behaviors and Ecology of Bark and Ambrosia Beetles: an Overview Basic Concepts of Social Evolution Theory Subsociality and Parental Care in Bark and Ambrosia Beetles Delayed Dispersal and Alloparental Care	 117 119 119 120 120 125

6.	Intracellular Bacteria and Bark Beetle			
	Evolution			
7.	Conclusion		131	
	7.1	Mating System Evolution	131	
	7.2	Sexual Selection	131	
	7.3	Inbreeding	132	
	7.4	Social Evolution	132	
	Арр	endix	132	
	Ackı	nowledgments	142	
	References			

4. Population Dynamics of Bark Beetles 157

Aaron S. Weed, Matthew P. Ayres, and Barbara J. Bentz

1.	Intro	oduction	157
2.	Con	cepts in Population Dynamics	157
		Population Growth	157
	2.2	Feedbacks and Exogenous Effects	158
	2.3	Stability	158
3.	Host	Use and Pest Ecology of Bark Beetles	159
	3.1	Seed-feeding Species	159
	3.2	Tree Infesting Species	159
	3.3	Other Guilds	160
4.	Ecol	ogy of Tree-Infesting Bark Beetles	161
	4.1	Life History Strategies	161
	4.2	Host Plant Resistance to	
		Bark Beetles	161
	4.3	Life History Traits Affecting	
		Aggression	162
5.	Fixe	d, Stable Points, Transient Dynamics,	
	and	Bark Beetle Aggression	165
	5.1	Life History Traits, Abundance, and	
		Bark Beetle Aggression	166
	5.2	Population Systems Regulated at	
		One Equilibrium	166
	5.3	Aggressive Species Exist at Low	
		and High Abundance (Alternate	
		Attractors)	168
6.	Con	clusions	170
	Refe	rences	171

5. Conifer Defense and Resistance to Bark Beetles

Paal Krokene

1.	Intro	oduction	177
	1.1	Bark Beetles, Symbionts, and Tree	
		Defenses	177
	1.2	The Bark Beetle Life Cycle, Tree	
		Colonization, and Mass Attack	179
	1.3	Conifers and their Defenses	179

177

2.		tomical and Chemical Components conifer Defenses	181
			101
	2.1	Anatomical Layout of Conifer	101
	2.2	Defenses	181
	2.2	Chemical Traits of Conifer	
		Defenses	186
3.		ormed and Induced Conifer	
		enses	189
	3.1	Preformed Defenses	190
	3.2	Induced Defenses	192
	3.3	Relative Importance of Preformed	
		vs. Induced Defenses	196
	3.4	Conifer Defenses as a Regulator of	
		Bark Beetle Outbreaks	197
4.	Failu	re of Conifer Defenses	198
	4.1	Contributions of Bark Beetles to Tree	
		Death	198
	4.2	Contributions of Symbionts to Tree	
		Death and the Case for the Beetle-	
		Symbiont Complex	199
	4.3	, .	
		Killed?	199
	4.4	Naïve Host Trees	200
	4.5	Effects of Biotic and Abiotic	
		Disturbances on Tree Defense	200
5.	Con	clusions	200
5.		erences	202
	Kele		202

6. Symbiotic Associations of Bark Beetles 209

Richard W. Hofstetter, Jamie Dinkins-Bookwalter, Thomas S. Davis, and Kier D. Klepzig

1.	Intro	oduction	209
	1.1	Why Symbioses are Important to	
		Understand	209
	1.2	General Description of Major	
		Symbionts	209
	1.3	Definition of Terms	211
2.	Fung	gi	211
	2.1	Biodiversity of Fungi	211
	2.2	Ecology of Fungi	211
	2.3	Impacts of Fungi on Bark Beetle	
		Biology and Population	
		Dynamics	212
3.	Yeas	ts	214
	3.1	Biodiversity of Yeasts	214
	3.2	Ecology of Yeasts	214
	3.3	Impacts on Bark Beetle Biology and	
		Population Dynamics	215
4.	Bact	eria	215
	4.1	Biodiversity of Bacteria	215
	4.2	Ecology of Bacteria	216

5.	Mite	S	216
	5.1	Biodiversity of Mites	216
	5.2	Ecology of Mites	217
	5.3	Impacts on Bark Beetle Biology and	
		Population Dynamics	219
6.	Nem	atodes	233
	6.1	Biodiversity of Nematodes	233
	6.2	Ecology of Nematodes	233
	6.3	General Life History/Cycle of	
		Nematode Parasites	235
	6.4	Impacts on Bark Beetle Biology and	
		Population Dynamics	236
7.	Virus	ses	236
8.	Othe	er Arthropod Symbionts	237
9.	Con	clusions	237
	9.1	Interesting Questions and Challenges	237
	Refe	rences	238

7. Natural Enemies of Bark Beetles: Predators, Parasitoids, Pathogens, and Nematodes 247

Rudolf Wegensteiner, Beat Wermelinger, and Matthias Herrmann

1.	Intro	oduction	247
2.	Pred	ators and Parasitoids of Bark Beetles	247
	2.1	Woodpeckers and other Avian	
		Predators	247
	2.2	Arthropod Predators and Parasitoids	250
3.	Path	ogens of Bark Beetles	277
	3.1	Pathogen Groups and their Modes	
		of Action	277
	3.2	Issues Relating to Our Current	
		Understanding of Insect Pathogens	
		in Bark Beetles	286
4.	Nem	natodes	287
	4.1	Historical Background	287
	4.2	General Biology	287
5.	Con	clusion	289
	Ackr	nowledgments	289
	Refe	rences	289

8. Dendroctonus 305

Diana L. Six and Ryan Bracewell

1.	Intro	oduction	305
	1.1	Life History	305
	1.2	Morphology, Body Size, and Sexual	
		Size Dimorphism	305
	1.3	Host Range and Specialization	307
	1.4	Communication and Host Location	308

	1.5	Phylogeny and Taxonomy	308
	1.6	Population Genetics and Cryptic	
		Species	309
	1.7	Karyotypic Diversity	311
2.	Effec	ts of the Environment	311
	2.1	The Abiotic Environment	311
	2.2	The Biotic Environment	313
	2.3	Host Beetle Clade 1: Dendroctonus	
		armandi	317
	2.4	Host Beetle Clade 2: Dendroctonus	
		simplex, D. pseudotsugae	317
	2.5	Host Beetle Clade 3. Dendroctonus	
		rufipennis, D. micans, D. punctatus,	
		D. murrayanae	317
	2.6	Host Beetle Clade 4: Dendroctonus	
		terebrans, D. valens, D. parallelocoll	is,
		D. rhizophagus	318
	2.7	Host Beetle Clade 5: Dendroctonus	
		ponderosae, D. jeffreyi	319
	2.8	Host Beetle Clade 6: Dendroctonus	
		vitei, D. frontalis, D. mexicanus,	
		D. adjunctus, D. approximatus,	
		D. brevicomis	320
3.	Ecole	ogical Importance	324
4.	Anth	ropogenic Effects	324
	4.1	Alteration of Forests	324
	4.2	Movement of Species into Novel	
		Environments	325
5.	The	Basic Biology of Dendroctonus	
	Spec	cies	326
	5.1	Clade 1: Dendroctonus armandi	326
	5.2	Clade 2: Dendroctonus simplex,	
		D. pseudotsugae	326
	5.3	Clade 3: Dendroctonus rufipennis,	
		D. micans, D. punctatus,	
		D. murrayanae	328
	5.4	Clade 4: Dendroctonus terebrans,	
		D. valens, D. parallelocollis,	
		D. rhizophagus	331
	5.5	Clade 5: Dendroctonus ponderosae,	
		D. jeffreyi	333
	5.6	Clade 6: Dendroctonus vitei,	
		D. frontalis, D. mexicanus,	
		D. adjunctus, D. approximates,	
~	6	D. brevicomis	335
6		lusion	338
	Keter	rences	339
	_		
Bi	ology	, Systematics, and	
Evolution of <i>Ips</i> 35			
An	thony	I. Cognato	
/ 11	anony	n cognitto	

	1.2 Pheromones	351
	1.3 Taxonomic History	352
	1.4 Subgenera	354
2.	Historical Perspective of Species	
	Taxonomy	354
3.	Phylogenetics and Population	
	Genetics	357
4.	Evolution	359
5.	Annotated List of Ips Species	360
6.	Conclusion	366
	Acknowledgments	366
	References	367
	nçois Lieutier, Bo Långström, and ssimo Faccoli	
1.	Introduction	371
2.	Taxonomic and Phylogenetic Aspects	371
	2.1 Taxonomy	371
	2.2 Phylogenetic Relationships between	
	Species	374
	2.3 General Morphology and Species	
	Separation	375
3.	Geographic Distribution and	
	Host Range	377
4.	Basic Biology and Ecology	377
	4.1 General Patterns, Gallery Systems,	
	and Localization in Trees	377

	Host	Range	377
4.	Basic	Biology and Ecology	377
	4.1	General Patterns, Gallery Systems,	
		and Localization in Trees	377
	4.2	Tomicus piniperda	379
	4.3	Tomicus minor	382
	4.4	Tomicus destruens	383
	4.5	Tomicus yunnannensis	385
	4.6	Other Tomicus Species	385
5.	Bioti	c Associations	386
	5.1	Viruses, Bacteria, and Unicellular	
		Eukaryotes	386
	5.2	Fungi	387
	5.3	Nematodes	390
	5.4	Mites (Acarina)	392
	5.5	Insects	392
	5.6	Vertebrates	397
6.	Ρορι	Ilation Dynamics	397
	6.1	Principles of Population Dynamics	
		and Strategies for Establishment on	
		Trees	397
	6.2	Factors involved in Population	
		Dynamics	398
	6.3	Density-dependent Factors	399
	6.4	Density-independent Factors	401
	6.5	Factors Affecting the Tree Resistance	

Level 351 6.6 Conclusions on Population 351 Dynamics

9.

1. Introduction

1.1 Biology

	7.	Dispersal	404
		7.1 Natural Dispersal	404
		7.2 Anthropogenic Dispersal	405
		7.3 Climate Effects	405
	8.	Damage and Economic and Ecological	
		Importance	405
		8.1 General Patterns	405
		8.2 Shoot Damage	406
		8.3 Tree Mortality	407
		8.4 Economic Impact of Attacks	408
	0	8.5 Ecological Consequences	409
	9.	Management 9.1 Detection and Survey	409
		9.1 Detection and Survey9.2 Population Management Methods	409 410
	10.	Conclusion	410
	10.	Acknowledgments	413
		References	414
		References	414
11.		e Genus Hypothenemus, with	
	En	nphasis on <i>H. hampei,</i> the Coffee	
	Be	erry Borer	427
	Fer	nando E. Vega, Francisco Infante, and	
		drew J. Johnson	
	1.	Introduction	427
	2.	The Genus Hypothenemus	427
		2.1 Key Characters for Identification	
		to Genus	427
		2.2 Taxonomy	427
		2.3 Typical <i>Hypothenemus</i> Life Cycle	430
		2.4 Host Plants	430
		2.5 An Introduction to Some	
		Hypothenemus Species	430
		2.6 Molecular Phylogenetics of	
		Hypothenemus Species	435
	3.	Coffee and the Coffee Berry Borer	435
		3.1 Taxonomy and Synonymies	435
		3.2 Taxonomic Characters	437
		3.3 Distribution	437
		3.4 Damage and Losses3.5 Biology	437
		3.5 Biology 3.6 Ecology	439 444
		3.7 Shade	444
		3.8 Rearing	440
		3.9 Sampling	451
		3.10 Traps and Attractants	451
		3.11 Repellents	453
		3.12 Plant Resistance	454
		3.13 Endosulfan Resistance	455
		3.14 Biological Control	455
		3.15 Cultural Control	473
		3.16 Climate Change	474
	4.	Conclusions	474
		Acknowledgments	474

References

12.	<i>Scolytus</i> and other Economically Important Bark and Ambrosia Beetles		
	Sarah M. Smith and Jiri Hulcr		
	1.	Introduction to Diversity of North	
		American Species	495
	2.	Scolytus	495
		2.1 Overview	495
		2.2 Economically Important Species	498
	3.	70 I	500
		3.1 Overview	500
		3.2 Economically Important Species	501
	4.	Pseudohylesinus	501
		4.1 Overview	501
	_	4.2 Economically Important Species	503
	5.	7	503
		5.1 Overview	503
	_	5.2 Economically Important Species	505
	6.	Xyleborus	505
		6.1 Overview	505
	_	6.2 Economically Important Species	507
	7.		508
		7.1 Overview	508
	_	7.2 Economically Important Species	509
	8.	Xylosandrus	510
		8.1 Overview	510
	_	8.2 Economically Important Species	511
	9.	Trypodendron	513
		9.1 Overview	513
		9.2 Economically Important Species	514
1	10.	Pityophthorus	514
		10.1 Overview	514
		10.2 Economically Important Species	517
1	11.	Conophthorus	517
		11.1 Overview	517
		11.2 Economically Important Species	519
1	12.	Gnathotrichus	519
		12.1 Overview	519
		12.2 Economically Important Species	521
1	13.	Monarthrum	521
		13.1 Overview	521
		13.2 Economically Important Species	523
1	14	Conclusion	523
		Acknowledgments	524
		References	524

		ing Bark Beetle Responses nate Change	533
Bar	bara ,	I. Bentz and Anna Maria Jönsson	
1.	Intro	oduction	533
2.	Mod	el Types and Data Requirements	534
	2.1	Phenology Models	534
	2.2	Ecosystem Models	536

13.

	2.3	Management Models	536
3.	Deve	eloped Models	537
	3.1	Dendroctonus frontalis (Zimmermann)	537
	3.2	Dendroctonus ponderosa (Hopkins)	538
	3.3	Dendroctonus rufipennis (Kirby)	542
	3.4	Hylobius abietis (L.)	542
	3.5	Hypothenemus hampei (Ferrari)	543
	3.6	<i>Ips typographus</i> (L.)	544
4.	Com	parisons among Bark Beetle Species	
	in Re	esponse to Climate	545
	4.1	Phenology Models	545
	4.2	Ecosystem and Management Models	546
5.	Mod	el Limitations	547
6.	Cond	clusions	548
	Ackn	owledgments	549
	Refe	rences	549

14. Management Strategies for
Bark Beetles in Conifer Forests555

Christopher J. Fettig and Jacek Hilszczański

1.	Intro	oduction	555
	1.1	Bark Beetle Ecology	556
	1.2	Development of Outbreaks	557
2.	Dete	ection and Survey	558
	2.1	Aerial Survey	558
	2.2	Ground-based Surveys	559
3.	Risk	and Hazard Rating	560
4.	Dire	ct Control	562
	4.1	Acoustics	562
	4.2	Biological Control	562
	4.3	Cultural	563
	4.4	Insecticides	564
	4.5	Fire	565
	4.6	Semiochemicals	566
5.	Indi	rect Control	569
	5.1	Thinning	569
	5.2	Landscape Heterogeneity	571
	5.3	Prescribed Fire	571
	5.4	Social Acceptance of Management	
		Strategies	571
6.	Case	e Study—Management of Ips	
	typo	graphus in Central Europe	571
	6.1	Sanitation Salvage	572
	6.2	Trap Trees	572

	6.3	Pheromone-baited Traps	573
	6.4	Push Pull	574
	6.5	Debarking of Infested Host	
		Material	574
	6.6	Biological Control	574
	6.7	Insecticides	574
	6.8	Risk and Hazard Rating and	
		Silviculture	574
7	Cond	clusions	575
	Refe	rences	576

15.	Economics and Politics of	
	Bark Beetles	585

Jean-Claude Grégoire, Kenneth F. Raffa, and B. Staffan Lindgren

1.	Introduction—Ecosystems, Humans,				
	and Bark Beetles				
2.	Ecor	nomics	585		
	2.1	Damage	585		
	2.2	Salvage	588		
3.	Polit	tics			
	3.1	Management	589		
	3.2	Anticipating Trouble	590		
4.	A Diversity of Patterns-Illustrative Cas				
	Stud	lies	590		
	4.1	Fallen and Standing Alike—The			
		Eight-toothed Spruce Bark Beetle in			
		Eurasia	590		
	4.2	A Deadly Mistake, but for Which			
		Party?—Secondary Ambrosia Beetles			
		Attacking Living Beech in Europe	601		
	4.3	Fallen and Standing Alike—The			
		Spruce Beetle in North America	602		
	4.4	A Political, Economic and Ecological			
		Challenge—The Mountain Pine			
		Beetle in British Columbia	603		
	4.5	A Chronic Presence—The Pine			
		Engraver Across the Continent	604		
5.	Con	clusions	606		
	Refe	rences	606		

Index

615

Contributors

Numbers in parentheses indicate the pages on which the authors' contributions begin.

- Thomas H. Atkinson (41), University of Texas Insect Collection, University of Texas at Austin, Austin, TX, USA
- Matthew P. Ayres (157), Department of Biological Sciences, Dartmouth College, Hanover, NH, USA
- Barbara J. Bentz (157, 533), USDA Forest Service, Rocky Mountain Research Station, Logan, UT, USA
- **Peter H.W. Biedermann** (85), Research Group Insect Symbiosis, Max Planck Institute for Chemical Ecology, Jena, Germany
- **Ryan Bracewell** (305), Department of Ecosystem and Conservation Sciences, University of Montana, Missoula, MT, USA
- Anthony I. Cognato (41, 351), Department of Entomology, Michigan State University, East Lansing, MI, USA
- **Thomas S. Davis** (209), Plant, Soil and Entomological Sciences, University of Idaho, Moscow, ID, USA
- Jamie Dinkins-Bookwalter (209), United States Department of Agriculture Forest Service Station, Southern Research Station, Asheville, NC, USA
- Massimo Faccoli (371), Department of Agronomy, Food, Natural Resources, Animals and Environment (DAFNAE), Agripolis, Legnaro (PD), Italy
- Christopher J. Fettig (555), Invasives and Threats Team, Pacific Southwest Research Station, USDA Forest Service, Davis, CA, USA
- Jean-Claude Grégoire (1, 585), Biological Control and Spatial Ecology Laboratory, Université Libre de Bruxelles, Bruxelles, Belgium
- Matthias Herrmann (247), Max Planck Institute for Developmental Biology, Department of Evolutionary Biology, Tuebingen, Germany
- Jacek Hilszczański (555), Department of Forest Protection, Forest Research Institute, Sękocin Stary, Raszyn, Poland
- Richard W. Hofstetter (209), School of Forestry, Northern Arizona University, Flagstaff, AZ, USA

- **Jiri Hulcr** (41, 495), School of Forest Resources and Conservation and Department of Entomology, University of Florida, Gainesville, FL, USA
- Francisco Infante (427), El Colegio de la Frontera Sur (ECOSUR), Carretera Antiguo Aeropuerto Km. 2.5, Tapachula, Chiapas, Mexico
- Andrew J. Johnson (427), School of Forest Resources and Conservation, University of Florida, Gainesville, FL, USA
- Anna Maria Jönsson (533), Department of Physical Geography and Ecosystem Science, Lund University, Lund, Sweden
- **Bjarte H. Jordal** (41, 85), University Museum of Bergen, University of Bergen, Bergen, Norway
- Lawrence R. Kirkendall (85), Department of Biology, University of Bergen, Bergen, Norway
- Kier D. Klepzig (209), United States Department of Agriculture Forest Service Station, Southern Research Station, Asheville, NC, USA
- Paal Krokene (177), Norwegian Forest and Landscape Institute, Ås, Norway
- **Bo Långström** (371), Swedish University of Agricultural Sciences, Department of Ecology, Uppsala, Sweden
- **François Lieutier** (371), Laboratoire de Biologie des Ligneux et des Grandes Cultures, Université d'Orléans, Orléans, France
- **B. Staffan Lindgren** (1, 585), Natural Resources and Environmental Studies Institute, University of Northern British Columbia, Prince George, BC, Canada
- **Duane D. McKenna** (41), Department of Biological Sciences, University of Memphis, Memphis, TN, USA
- Kenneth F. Raffa (1, 585), Department of Entomology, University of Wisconsin-Madison, Madison, WI, USA
- **Diana L. Six** (305), Department of Ecosystem and Conservation Sciences, University of Montana, Missoula, MT, USA

- Sarah M. Smith (495), Department of Entomology, Michigan State University, East Lansing, MI, USA
- Fernando E. Vega (427), Sustainable Perennial Crops Laboratory, United States Department of Agriculture, Agricultural Research Service, Beltsville, MD, USA
- Aaron S. Weed (157), Department of Biological Sciences, Dartmouth College, Hanover, NH, USA
- **Rudolf Wegensteiner** (247), University of Natural Resources and Life Sciences, BOKU–Vienna, Department of Forest and Soil Sciences, Institute of Forest Entomology, Forest Pathology and Forest Protection, Vienna, Austria
- **Beat Wermelinger** (247), Swiss Federal Institute for Forest, Snow and Landscape Research WSL, Forest Dynamics, Birmensdorf, Switzerland

Chapter 1

Natural History and Ecology of Bark Beetles

Kenneth F. Raffa¹, Jean-Claude Grégoire², and B. Staffan Lindgren³

¹Department of Entomology, University of Wisconsin-Madison, Madison, WI, USA, ²Biological Control and Spatial Ecology Laboratory, Université Libre de Bruxelles, Bruxelles, Belgium, ³Natural Resources and Environmental Studies Institute, University of Northern British Columbia, Prince George, BC, Canada

1. INTRODUCTION

Bark beetles (Coleoptera: Curculionidae: Scolytinae) are a highly diverse subfamily of weevils that spend most of their life histories within plants. They occur in all regions of the world, and are associated with most major groups of terrestrial plants, almost all plant parts, and a broad array of invertebrate and microbial symbionts. Bark beetles have served as some of the most prominent model systems for studies of chemical ecology, symbiosis, sexual selection, population dynamics, disturbance ecology, and coevolution.

Bark beetles play key roles in the structure of natural plant communities and large-scale biomes. They contribute to nutrient cycling, canopy thinning, gap dynamics, biodiversity, soil structure, hydrology, disturbance regimes, and successional pathways. Several species in particular can genuinely be designated "landscape engineers," in that they exert stand-replacing cross-scale interactions.

In addition to their ecological roles, some bark beetles compete with humans for valued plants and plant products, and so are significant forest and agricultural pests. These species cause substantial socioeconomic losses, and at times necessitate management responses. Bark beetles and humans are both in the business of converting trees into homes, so our overlapping economies make some conflict of interest inevitable.

Anthropogenic activities are altering the environmental and genetic background on which bark beetles, their host plants, and symbionts interact. Factors that have already been shown to alter these relationships include transport of bark beetles and/or microbial associates, habitat manipulations in ways that homogenize or fragment plant communities, and climate change that raises temperatures and increases drought. These factors often lead to higher plant mortality or injury.

This chapter is intended to introduce, summarize, and highlight the major elements of bark beetle life history and ecology, for subsequent in-depth development in the following chapters. The enormous diversity of Scolytinae makes it impossible to address each of these elements for all permutations of their life histories. Only relatively few species (1) exert documented selective pressures on their host species and have major roles in landscape-scale processes, (2) pose significant challenges to natural resource management, and (3) provide the majority of our basic biological knowledge. These are disproportionately concentrated within species that colonize the main stems of conifers. We therefore place particular emphasis on that guild.

2. DIVERSITY OF LIFESTYLES AND ECOLOGICAL RELATIONSHIPS

The Scolytinae have a long evolutionary history (Cognato and Grimaldi, 2009). They are a subfamily within the Curculionidae, the weevils or snout beetles. They are distinct in having reduced snouts as an adaptation to spending much of their adult life within host plant tissues. These beetles are roughly cylindrical in shape, with short legs and antennae, suitable for a life of tunneling. The head is armed with stout mandibles and many scolytines have morphological adaptations to their elytral declivity (e.g., Ips spp.), head (e.g., male Trypodendron spp.), or legs for removing plant fragments from their breeding galleries, packing wood shavings in older parts of their gallery (e.g., some Dendroctonus spp.), or blocking unwanted conspecifics, competitors or natural enemies from galleries (S. L. Wood, 1982). Beyond those general traits, scolytine beetles are highly variable. While the common name "bark beetle" is sometimes applied to the entire subfamily, many are not associated with bark at all, but rather utilize a variety of plant tissues, both for reproduction and feeding. Many scolytine species are ambrosia beetles, which establish breeding galleries in wood, but feed on symbiotic fungi rather than directly on plant tissues. In this chapter, we focus on bark beetles sensu stricto, i.e., those species that breed in the inner bark of their host, but where appropriate we will reference other feeding guilds as well.

2.1 General Life Cycle

For the purpose of this chapter, we will emphasize wellstudied species to illustrate a general bark beetle life cycle. There are many variations, but most species emerge from their brood galleries in spring or summer, and seek a mate and a new host. The effective dispersal flight is often no more than a few hundred meters (Salom and McLean, 1989; Zumr, 1992) where most successful attacks tend to occur (Wichmann and Ravn, 2001), but the potential to actively fly many kilometers has been demonstrated in laboratory flight mill (Forsse and Solbreck, 1985; Jactel, 1993) and field (Jactel, 1991; Yan et al., 2005) studies. Dispersal distances vary markedly among species, and within species with beetle condition, distribution of susceptible hosts, and environment (Franklin et al., 1999, 2000). Long-range, wind-aided dispersal can extend for hundreds of kilometers (Nilssen, 1984; Jackson et al., 2008; Ainslie and Jackson, 2011; de la Giroday et al., 2011; Samarasekera et al., 2012). Prior to colonizing new hosts, beetles may engage in maturation feeding, often in their brood gallery prior to dispersal. Some species disperse to a specific maturation feeding site, usually a live tree, prior to seeking a breeding site (Stoszek and Rudinsky, 1967; Långström, 1983; McNee et al., 2000). In several species, this behavior can result in vectoring of important pathogens, such as Verticicladiella wageneri W. B. Kendr. (Witcosky et al., 1986b) and Ophiostoma novo-ulmi Brasier (Webber, 1990).

Bark beetle reproductive strategies can be roughly divided into three types, depending on when and where mating occurs, and the gender initiating gallery construction. In monogamous species, females initiate the attack and are joined by a single male. Mating normally takes place on the bark or in the gallery, depending on species, but a small percentage of females may arrive at a host already mated (Bleiker et al., 2013). In polygamous species, the male initiates attacks, generally by excavating a nuptial chamber where he mates with several females. A few species are *solitary*, with mated females attacking weakened but living hosts. These species are parasitic on trees, and rarely kill their host, which would perhaps be maladaptive because of the protection host resin provides from predators and parasites. Females of solitary beetles often mate in their brood gallery, with either a brother or, possibly, an unrelated male.

Eggs are laid singly in niches excavated along a narrow gallery (tunnel), in groups on alternating sides, or sometimes grouped along one side of the gallery. In some species, a chamber is excavated in which the eggs are deposited. After hatching, larvae feed on phloem tissue in individual niches or galleries radiating away from the maternal gallery. The lengths of larval mines vary widely among species, ranging from an expansion of the original egg niche to accommodate growing ambrosia beetle larvae, to extensive galleries 10-15 cm long in species that derive most of their nutrients directly from host tissue (S. L. Wood, 1982). In some species, larvae spend only a brief time in the inner bark, after which they migrate to the nutrient-poor outer bark. This is possibly an avoidance mechanism, as cerambycid larvae may both destroy the phloem and consume bark beetle larvae (Flamm et al., 1993; Schroeder and Weslien, 1994; Dodds et al., 2001). Larvae develop through 3-5 instars, after which they pupate. Metamorphosis is completed in 5-10 days in many species, and the adult beetle ecloses as a callow or teneral adult. These young adults are lightly colored due to incomplete sclerotization of the exoskeleton. After maturation feeding, adults exit through an emergence hole, which they excavate through the bark or were formed by an earlier emerging beetle, or in the case of ambrosia beetles through the entrance hole to the maternal gallery.

2.2 Variations to the Generalized Life Cycle

2.2.1 Feeding Substrate

Bark and wood are relatively poor nutritional substrates, so most bark beetles feed on the slightly more nutritious inner bark, or phloem. A considerable number of species exploit the ability of fungi to concentrate nitrogen, by consuming either fungus-infected phloem, or fungi (Ayres et al., 2000; Bleiker and Six, 2007). Associations between bark beetles and fungi range from facultative to obligatory symbioses. Bark beetles inoculate their fungal associates by carrying spores either on their exoskeleton, or by actively transporting and nurturing them. In evolutionarily advanced associations, the complexity and variety of specialized pockets (mycangia) that harbor symbionts suggest these symbioses have evolved independently multiple times (Six and Klepzig, 2004; Harrington, 2005). Ambrosia beetles represent the most advanced of such associations, and this specialization has allowed them to escape to the three-dimensional xylem from the essentially twodimensional inner bark niche, where competition with other phloeophagous organisms may be fierce (Lindgren and Raffa, 2013). Thus, scolytine ambrosia beetles can occur at extremely high densities relative to bark beetles. Not surprisingly, ambrosia beetles have been extremely successful, particularly in the tropics, and another subfamily of the Curculionidae, the Platypodinae, have evolved to occupy a similar niche.

Many scolytine beetles have a relatively narrow host range, ranging from mono- to oligophagous. Some species may be associated with only one species of host tree, whereas others may be able to utilize most species within a genus, and on occasion other genera (Huber *et al.*, 2009). Among bark beetles *sensu stricto* that colonize live trees, most have evolved adaptations to exploit Pinaceae

despite formidable defenses that these trees can mount (Franceschi *et al.*, 2005). Many scolytines breed in angiosperms (Wood and Bright, 1992), but most of those are saprophages (Ohmart, 1989). Ambrosia beetles are often less constrained in their host range than phloem feeding bark beetles, and some are known to colonize many tree species (Hulcr *et al.*, 2007). This may be because the deciding factor is whether the tree can support the ambrosia fungus. For example, *Trypodendron lineatum* (Olivier), an economically important species in western North America and Europe, breeds in numerous Pinaceae genera, but also in at least four genera from three families of angiosperms (Lindgren, 1986).

In addition to species that utilize the trunk, a number of species breed in roots, twigs, or branches. Many scolytine beetles also utilize other plant parts, e.g., cone beetles in the genus Conophthorus breed in the cone axis of several species of conifers (Chapter 12), and Hypothenemus hampei (Ferrari), breeds in the seeds of two Coffea species and possibly other species in the family Rubiaceae (Chapter 11). Similarly, Coccotrypes dactyliperda F., breeds in the stone of green, unripened date fruits (Blumberg and Kehat, 1982), and a number of scolytine species breed in the woody petioles of Cecropia spp. (Jordal and Kirkendall, 1998). Furthermore, some species conduct maturation feeding outside the maternal gallery, e.g., in shoots of their host tree, such as several species of Tomicus (Långström, 1983; Kirkendall et al., 2008; Chapter 10) and *Pseudohylesinus* (Stoszek and Rudinsky, 1967; Chapter 12).

2.2.2 Gender Roles

Host selection and gallery initiation are typically performed by females in monogamous (one male with one female) species, and males in polygamous (one male with several females) species, a distinction that holds at the genus level. In monogamous species, females arrive at a tree, and initiate a gallery while releasing pheromones. Males arrive at and attempt to enter the gallery. Male entrance, and hence mate choice, in these genera is typically dictated by female assessment of their suitability (Ryker and Rudinsky, 1976). A small percentage of females mate before they emerge (Bleiker et al., 2013), and may arrive at the host already fertile, allowing them to construct a gallery and produce offspring without another male. This is assumed to occur either with a male that entered a natal gallery, or a sibling. In some parasitic species, e.g., Dendroctonus micans (Kugelann) and Dendroctonus punctatus LeConte, females attack by themselves, so mating occurs preemergence, or at least pre-attack (Grégoire, 1988; Furniss, 1995), or possibly both, as there is evidence that multiple mating can occur in D. micans (Fraser et al., 2014). Exceptions to females being the pioneering sex

among monogamous species occur in some genera, such as the ambrosia beetle genus *Gnathotrichus*, in which the male initiates attack and is joined by one female. This may indicate that monogamy is a derived state in these genera. In polygamous species, the male initiates gallery construction in the form of a nuptial chamber. Females will attempt to join the male, who may resist entrance, i.e., in polygamous species the male controls mate selection (Wilkinson *et al.*, 1967; Løyning and Kirkendall, 1996). Subsequent females encounter increasing resistance by the male. In some cases, a late-arriving female may enter a gallery by excavating her own entrance, i.e., thus circumventing male mate selection.

Some polygamous species include pseudogynous females, i.e., females that require mating, but produce offspring parthenogenetically without the use of male gametes (Stenseth et al., 1985; Løyning and Kirkendall, 1996). In some scolytine beetles, notably a few genera in the bark beetle tribe Dryocoetini and all species of the ambrosia beetle tribe Xyleborini, sex determination is by haplodiploidy, with unmated diploid females producing haploid dwarf males with which they may later mate (Normark et al., 1999; Jordal et al., 2000). Sib mating and fungal symbiosis are closely associated with this evolutionary path (Jordal et al., 2000). A fascinating special case of sib mating occurs in the genus Ozopemon, where neoteny (sexual maturation of larvae) has evolved in males (Jordal et al., 2002). Beetles with this haplo-diploid sex determination system are eminently well adapted for invading novel habitats, because even a single female is theoretically sufficient for establishment in a novel habitat (Jordal et al., 2001; Zayed et al., 2007; Hulcr and Dunn, 2011). Ambrosia beetles are particularly advantaged because host specificity is primarily determined by the ability of the ambrosia fungus to thrive in novel hosts. Consequently, ambrosia beetles are easily transported in dunnage or wood products, and many, e.g., Xyleborinus saxeseni (Ratzeburg), now have an almost worldwide distribution.

2.2.3 Symbiotic Associations

A wide diversity of symbionts has contributed to the success of bark and ambrosia beetles. Because parasitoids exert a form of delayed predation, we will not treat them as symbionts here. For most species, one or several symbionts play important roles. In many cases, the roles of symbionts are poorly understood, but recent findings have begun to shed light on the importance of some associations.

Most scolytine beetles appear to be closely associated with symbiotic fungi (Kirisits, 2004; Harrington, 2005). There are few exceptions, with *D. micans* currently considered an example (Lieutier *et al.*, 1992). The roles of fungi vary widely (Six, 2012). For some groups, i.e., ambrosia

beetles, fungi serve as the sole source of nutrition for both adults and larvae. These species typically have a close association with one or two specialized symbiont fungi (Batra, 1966). For other groups, the relationship between the host and symbiont is less clear. For example, the mountain pine beetle, Dendroctonus ponderosae Hopkins, normally is associated with two or three species of fungi, but at least 12 (including yeasts) have been identified (Lee et al., 2006). The roles of these symbionts can range from beneficial, e.g., as a source of food (Ayres et al., 2000; Bleiker and Six, 2007) to detrimental (Harrington, 2005). A pervasive paradigm has been that fungi are necessary for, or at least contribute to, killing the host tree, as evidenced by inoculation experiments (Krokene and Solheim, 1998). Six and Wingfield (2011) argue against this premise, however. More recent studies suggest these fungi can contribute to overcoming tree defenses by metabolizing conifer phenolics and terpenes (see Section 3.4). Species associations vary markedly, with some relationships are facultative or even casual, rather than obligatory (Six, 2012).

Phoretic mites are frequently found on bark beetles (Hofstetter et al., 2013; Knee et al., 2013; Chapter 6). Large numbers of mite species from several families have been associated with the galleries of many bark beetle species (Lindquist, 1970). For example, Dendroctonus frontalis Zimmermann has at least 57 species of phoretic mites (Moser and Roton, 1971; Moser et al., 1974; Moser and Macías-Sámano, 2000). Similarly, 38 species of mites are associated with Ips typographus L. captured in pheromone-baited traps in Europe (Moser et al., 1989), and an additional three species were found on *I. typo*graphus japonicus Niijima (Moser et al., 1997). The roles and impacts of mites are not well understood, but vary from detrimental (predatory on bark beetle larvae, parasitic on eggs) to beneficial (predators on nematodes, mycophagous) (Klepzig et al., 2001; Lombardero et al., 2003;

Kenis *et al.*, 2004). Some mites also contribute to the fungal diversity in bark beetle galleries by transporting spores in specialized sporothecae (Moser, 1985). Host specificity also varies, depending on the ecological role of the mite species (Lindquist, 1969, 1970).

Bark beetles are commonly associated with nematodes, most of which appear to be parasitic, phoretic, or commensal (Thong and Webster, 1983; Grucmanová and Holuša, 2013). Massey (1966) found 27 species of nematodes associated with Dendroctonus adjunctus (Blandford), and Grucmanová and Holuša (2013) list 11 phoretic, 12 endoparasitic, and eight species associated with frass of Ips spp. in central Europe. Cardoza et al. (2006b) found nematodes associated with special pockets, nematangia, on the hind wings of *Dendroctonus rufipennis* (Kirby). Nematangia have since been found on Pityogenes bidentatus (Herbst), containing the tree parasite Bursaphelenchus pinophilus Brzeski and Baujard (Nematoda: Parasitaphelenchinae) (Cermák et al., 2012) and Dryocoetes uniser*iatus* Eggers, containing the insect parasite and nematode predator Devibursaphelenchus cf. eproctatus (Shimizu et al., 2013).

Bacteria may play important roles in ensuring that the host environment remains hospitable, i.e., during initial attack when defense compounds may be high, and during later phases when contaminant antagonistic microorganisms could potentially harm the food supply or off-spring. Scott *et al.* (2008) found that actinomycete bacteria associated with *D. frontalis* produce antibiotic compounds, a function similar to that of actinomycetes on leaf cutter ants, *Atta* spp. (Hymenoptera: Formicidae) (Currie *et al.*, 1999). Different bacteria vary in their tolerance of host terpenoids, and in particular bacteria associated with bark beetle species that breed in live resinous hosts are more tolerant than those that kill trees by mass attack (Figure 1.1A) (Adams *et al.*, 2011).



FIGURE 1.1 Sample illustrations of bark beetle interactions with host plants. (A) *Dendroctonus micans* tunneling through resin. (B) Extensive competition to *D. ponderosae* (note vertical ovipositional gallery in center) caused by *Ips* (note extensive network of surrounding galleries) in a windthrown *P. contorta* in Wyoming. *Reproduced with permission from Lindgren and Raffa* (2013). *Photos by* (A): J.-C. Grégoire; (B): K. Raffa.

2.3 Variation in Ecological Impacts of Bark Beetles: from Decomposers to Landscape Engineers, and from Saprophages to Major Selective Agents on Tree Survival

Various bark beetle species are prominent members among the succession of organisms that occupy tree tissues from initial decline to decay (Lindgren and Raffa, 2013). The vast majority of bark beetles are saprophagous, strictly breeding in dead trees or tree parts. The primary ecological role of such species is to initiate or contribute to the breakdown of wood by feeding, vectoring symbiotic microorganisms, or providing access for decay microorganisms. Lindgren and Raffa (2013) subdivided this guild into late succession saprophages, which occupy the resource once most or all of the defensive compounds have been detoxified, and early succession saprophages, which can tolerate some defense compounds. In some cases, the latter species may serve as thinning agents by attacking and killing moribund or severely weakened host trees (Safranyik and Carroll, 2006). They may also facilitate the facultative predatory beetles (Smith et al., 2011). Tree-killing bark beetles, while relatively few in number, can have profound ecological effects, including impacts on species composition, age structure, density, woody debris inputs, and even global carbon balance (Kurz et al., 2008; Lindgren and Raffa, 2013).

2.4 Major Groups

Based on phylogenetic analyses, the bark and ambrosia beetles have recently been reassigned from the family Scolytidae to the subfamily Scolytinae within Curculionidae. Wood (1986) used morphological characteristics to divide Scolytidae into two subfamilies and 25 tribes. Alonso-Zarazaga and Lyal (2009) divided the Scolytinae into 29 tribes. Of the more than 6000 species of Scolytinae described to date, the vast majority are tropical or subtropical (Knížek and Beaver, 2004). Yet, most of our knowledge of bark beetles is based on a large number of studies on a relatively small number of environmentally and economically important species across a few tribes, and within the temperate regions of the northern hemisphere. In particular, studies have emphasized tree-killing species in the Hylesinini, Hylastini, Ipini, Scolytini, and Dryocoetini. Additional focus has been centered on the large tribe of haplo-diploid ambrosia beetles comprising the Xyleborini, because of both their interesting reproductive biology and their prominence as invasive species (Cognato et al., 2010). Another ambrosia beetle tribe, the holarctic Xyloterini, is also relatively well studied, particularly the genus Trypodendron, and specifically T. lineatum because of its economic importance in northern Europe and western North America (Borden, 1988).

INTERACTIONS WITH HOST PLANTS Host location and Selection

Most bark beetles deposit all or most of their clutch within a single tree, so the ability to locate and select suitable hosts is crucial for their reproductive success. Many species can only utilize a host for one, or perhaps a few, beetle generations, so each cohort must locate a suitable host to reproduce. The choice of a host tree is laden with trade-offs (Raffa, 2001; Lindgren and Raffa, 2013): trees that are already dead or whose defenses have been severely compromised by environmental or endogenous stress pose little risk during colonization. However, such trees are relatively rare, ephemeral in space and time, are occupied by a diversity of interspecific competitors (Figure 1.1B), and often provide a lower quality nutritional substrate. At the other end of this continuum, relatively unstressed trees are consistently plentiful, in some cases nutritionally superior because of the thicker phloem accompanying their vigorous growth, and only become available to competitors after the primary beetle kills them. However, these trees possess vigorous defenses that can kill potential colonizers that enter them. Making this decision even more daunting is the fact that bark beetle adults normally survive for only a few days (Pope et al., 1980) to a few weeks (Byers and Löfqvist, 1989) outside the tree, and they are subject to rapid energy depletion and predation. Furthermore, the more time a beetle takes to find a tree that elicits its entry behavior, the more trees are eliminated from the available pool by competing conspecifics.

Adult bark beetles employ multiple and integrated modalities, including visual, olfactory, tactile, and gustatory, to perform the difficult tasks of host location and selection (Borg and Norris, 1969; Wood, 1972; Raffa and Berryman, 1982; Pureswaran *et al.*, 2006). Their responses to these signals are influenced by external cues, internal physiology, heredity, and gene by environment interactions (Wallin and Raffa, 2000, 2004; Wallin *et al.*, 2002).

Initial landing is mediated by both visual and chemical cues (Saint-Germain et al., 2007). Some species, such as D. ponderosae, show strong orientation to vertical silhouettes, which can be enhanced by coloration that provides greater contrast (Shepherd, 1966; Strom et al., 1999). Chemical cues that elicit directed movement and landing can include host secondary compounds such as some monoterpenes, compounds indicative of stress such as ethanol, and compounds indicative of microbial infection or decay such as acetaldehyde. The extent to which initial attraction and landing in response to these compounds relates to ultimate host selection varies among species. In general, species that are solely associated with dead or highly stressed trees tend to respond to the latter groups of compounds and readily enter the hosts emitting these signals (Rudinsky, 1962). In contrast, species associated with less stressed or

healthy trees tend to land initially in response to visual cues and some monoterpenes, and then make subsequent decisions post-landing (Wood, 1972; Moeck *et al.*, 1981). In these species, landing rates tend to be much higher than entry rates (Hynum and Berryman, 1980; Raffa and Berryman, 1980; Anderbrant *et al.*, 1988; Paynter *et al.*, 1990).

and Raffa, 2007). In nature, this scales up to beetle withinconcentrations are typical of those which occur in constirejection behavior vary among beetle species. 2000, 2004). The concentrations that elicit entry versus are adequate to deter continued tunneling (Wallin and Raffa, tutive tissues, but the concentrations present in induced tissue entry or continued tunneling (Figure 1.2). Often, the eliciting to elicit tunneling behavior while higher concentrations deter pattern is for low concentrations of a particular monoterpene tiveness vs. repellency of different compounds, a common cially monoterpenes. In addition to the variable attracis largely driven by concentrations of host compounds, espeet al., 1990). A beetle's decision on whether or not to enter can play an important role in microsite selection (Paynter tree orientation toward bark crevices, so physical texture (Elkinton et al., 1981; Raffa and Berryman, 1982; Sallé ted into subsequent bioassays evaluating chemical signals to elicit tunneling behavior, a finding routinely incorporathat pronotal stimulation is required for host compounds thigmotactic stimuli. Borg and Norris (1969) demonstrated under bark crevices, Following landing, beetles locate potential entry sites in response to microclimatic and

Many bark beetle species can detect cues associated with stress physiology of their host plants. Higher entry rates have been observed in response to root infection, defoliation, fire injury, and other stresses (Lindgren and Raffa, 2013). In addition to external cues, internal cues can affect beetles' responses to host chemicals. For example, as their lipids are depleted, as occurs during flight and extended host searching, some beetles become more responsive to host cues (Kinn *et al.*, 1994). Other internal cues that can increase a beetle's likelihood of entering a tree include age and the number of times it has already rejected putative

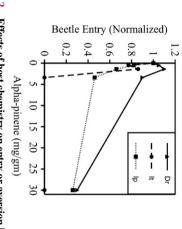


FIGURE 1.2 Effects of host chemistry on entry or aversion behavior in bark beetles. Artificial media amended with synthetic α -pinene for three species, *Dendroctonus rufipennis* (Dr), *Ips tridens* (It), and *Ips pini* (Ip). *From Wallin and Raffa* (2000, 2004).

plasticity in host selection among tree-killing bark beetles. and Raffa, 2004). Overall, there appears to be substantial high-terpene media when other beetles are present (Wallin tions, with the latter showing a higher likelihood of entering among D. rufipennis from endemic vs. eruptive populapersist for several generations. There are also differences concentrations that elicit entry, and these relationships relations between mothers and daughters in monoterpene (Wallin et al., 2002). In the field, D. rufipennis shows corconcentrations discriminating" lines, based on the maximum monoterpene demonstrated selection for "more discriminating" and "less also show heritable variation. Laboratory experiments have (Wallin and Raffa, 2002). Beetle responses to host stimuli reproducing if it did not accept some host before dying hosts, which likely relate to its dwindling likelihood of beetles will accept in amended media

3.2 Host Defenses

defenses (Raffa et al., 2005; Kane and Kolb, 2010). chronic stresses can impair the extent and rate of these vigorous whole-plant physiology, so a variety of acute and grated functioning of these mechanisms is associated with addition to heritable features of host resistance, fully inteomone signaling, survival, growth, and sporulation. Fifth, in microbial symbionts' life histories, such as host entry, pherof tree defense inhibit multiple aspects of both beetles' and Bohlmann and Gershenson, 2009). Fourth, these components rapidly induced defenses in response to attack (Reid et al., nents of defense include both constitutive defenses and each of these physical, histological, and chemical compophysical structures such as resin canals and glands. Third, barriers. Second, delivery of these toxins is augmented by groups such as lignins and terpenoids contribute to physical of varying structure and chirality, and some chemical of classes, and each class includes many different moieties overlap. Chemical defense, for example, includes a variety these broad categories, there is further complexity and a highly integrated fashion (Raffa, 2001). Within each of components (Figure 1.3), and these modalities function in ities, including physical, histological, and biochemical particularly pertinent. First, they involve multiple modalmicrobial complexes. Five features of these defenses are evolved Because phloem is essential to tree survival, conifers have 1967; Raffa and Berryman, 1983; Franceschi et al., 2005; sophisticated defenses against bark beetle-

Outer bark provides a tough physical barrier, which screens out all but those relatively few herbivores adapted for penetrating it with powerful mandibles, specially modified legs, and other body morphologies. As soon as a tunneling beetle encounters live tissue, trees exude a rapid flow of resin (Chapter 5). The quantity and importance of this resin vary greatly among conifer genera (Berryman, 1972), and even among species within a genus,



J.-C. Grégoire; (B): K. Raffa. in vitro assays) of concentrations of α-pinene present in constitutive and induced responses of P. resinosa. From Raffa and Smalley (1995). Photos by (A): abies; (B) D. ponderosae killed in hypersensitive response during attempted colonization of P. contorta; (C) profile of toxicity to I. pini adults (48 hours FIGURE 1.3 Integrated physical, histological, and chemical defenses of conifers. (A) D. micans killed in resin during attempted colonization of P

physiologically tolerate the concentrations present barrier, and can entomb some beetles (Figure 1.3) (Raffa stantial variation within species, and ontogenetic, phenoconstitutive resin. effects. Tree-killing bark beetles, however, are often able to various allelochemicals that can exert repellent and/or toxic cesses to achieve effective levels. provide more time for histological and biochemical products and glands. This resin poses a significant physical logical, and stress-mediated variation within individuals. as in Pinus (Matson and Hain, 1985). There is also subet al., Resin is stored in a variety of structures, such as specialized 2008). It also delays beetle progress, which can Resin also contains Ħ.

As a bark beetle tunnels into a tree, inducible reactions begin rapidly. These include induced resinosis and traumatic resin duct formation, autonecrosis and associated alterations in polyphenolic parenchyma and stone cells, and biosynthesis of various compounds via a combination of mevalonic acid, 1-deoxy-D-xylulose-5-phosphate, and shikimic acid pathways (Safranyik *et al.*, 1975; Raffa and Berryman, 1983; Popp *et al.*, 1991; Martin *et al.*, 2003; Franceschi *et al.*, 2005; Keeling and Bohlmann, 2006; Boone *et al.*, 2011). These inducible responses are mediated by signaling compounds such as jasmonic acid and salicylic acid, which are ubiquitous among plants.

As the name induced resinosis implies, resin flow from a wound, especially one accompanied with a biotic inciter such as a beetle or its fungal symbionts, increases rapidly. In addition to delaying the beetle's progress, a copious flow of resin can inhibit a beetle's ability to elicit the arrival of other beetles with pheromones. This likely occurs through a combination of gummy resins physically blocking the

induced defenses. However, those trees that respond more among trees within a population. That is, all (or nearly all) the more bioactive compounds undergoing disproportionof constitutive compounds, often from non-repellent to site of pronounced and rapid biochemical accumulation, an autonecrotic or "hypersensitive" reaction (Figure 1.3), in such high levels that the likelihood of a tunneling beetle ratios of volatile host terpenes to pheromones that either Berryman, 1982), and Picea (Zhao et al., 2011). Berryman, 1983; Boone et al., 2011), Abies (Raffa and in the field have been demonstrated in Pinus (Raffa and terpene accumulation and resistance to bark beetle attack example, dose-dependent relationships between induced extensively and rapidly are more likely to survive. For combined with mechanical wounding almost always elicits trees are capable of this response, and fungal inoculation tissue (Raffa et al., 2005). These abilities vary quantitatively are not present (or at below detectable levels) in constitutive ately high increases, and production of new compounds that of compounds present in constitutive synthesis, often with repellent, and non-lethal to lethal, doses, altered proportions Chemical changes include vastly increased concentrations apparently through both biosynthesis and translocation value of this tissue is lost, and this reaction zone becomes the fines the attacking beetle and its symbionts. The nutritional which rapidly progressing cell death forms a lesion that conet al., 2003, 2006). While this is under way, the tree initiates being joined by conspecifics becomes very low (Erbilgin quickly, the ratio of monoterpenes to pheromones rises to Schiebe *et al.*, 2012). If mass attack is not elicited relatively mask perception or inhibit attraction (Zhao et al., 2011; emission of volatile pheromones from the entry site, and high

The major chemical groups that contribute to protection from bark beetle-microbial complexes include monoterpenes, diterpene acids, stilbene phenolics, and phenylpropanoids. These tend to have complementary activities (Raffa et al., 2005). In general, high concentrations of monoterpenes are repellent, ovicidal, larvicidal, and adulticidal toward the beetles. Tolerance appears somewhat higher among the solitary-parasitic than gregarious-tree killing species. Monoterpenes moderately inhibit fungal germination and growth, and are likewise highly toxic to a broad range of bacteria associated with beetles. Phenolics tend to have relatively low activity against bark beetles, but have moderate activity against their fungal associates. Their activity against beetle-associated bacteria is unknown. Diterpene acids are the most toxic group to beetle-associated fungi, greatly inhibiting mycelial growth, conidiophore production, and germination (Boone et al., 2013). In contrast, some beetle-associated bacteria are quite tolerant of diterpene acids. To date, no direct effects of diterpene acids against the beetles have been demonstrated. One phenylpropanoid, 4-allylanisole, is known to mediate conifer-bark beetle interactions by inhibiting the attraction of flying beetles to the pheromones emitted by a tunneling beetle (Hayes and Strom, 1994; Strom et al., 1999; Kelsey et al., 2001; Emerick et al., 2008). This compound occurs in both subcortical and foliar tissues. We currently have little information on how various defense compounds interact, but a variety of effects, including synergism, seem likely. The overall pattern, however, is that no single chemical influences all components of beetle-microbial systems, but all components of beetle-microbial systems are influenced by one or more compounds.

In addition to the very rapid synthesis of defense compounds and autonecrosis of utilizable substrate at the attack site, there may also be some longer-term effects. For example, Picea abies (L.) H. Karst., that had been inoculated with the root fungus Heterobadisium annosum (Fr.) Bref. or the bark beetle-vectored fungus Ceratocystis polonica (Siemaszko) C. Moreau showed reduced symptoms to inoculation with C. polonica 4 weeks later (Krokene et al., 2001). This appears to be primarily attributable to the induced formation of traumatic resin ducts, and the swelling and proliferation of polyphenolic parenchyma cells, a non-systemic response within the pretreated area (Krokene et al., 2003, 2008). Similarly, persistent elevated terpene levels induced by application of methyl jasmonate were localized, i.e., within the treated but not untreated stem sections. This agrees with work on Pinus resinosa Aiton, in which inoculation with Ophiostoma ips (Rumbold) Nannf. did not cause systemic alterations in lesion formation or monoterpene accumulation in response to subsequent inoculations (Raffa and Smalley, 1988; Wallin and Raffa, 1999). The extent to which prior beetle attacks influence susceptibility to subsequent attacks under natural conditions requires additional study. In the cases of the solitary D. micans and Dendroctonus valens LeConte, and the gregarious *Dendroctonus rufipennis* LeConte, previously attacked trees (P. abies, P. resinosa, and Picea glauca (Moench) Voss and Picea engelmannii Parry ex Engelm., respectively) were more likely to be attacked than unattacked trees (Gilbert et al., 2001; Wallin and Raffa, 2004; Aukema et al., 2010). These patterns are not consistent with priming or induced acquired resistance. However, they do not necessarily prove insect-induced susceptibility either, because subsequent cohorts of beetles could be responding to the same predisposing condition. Similar trends emerge from between-species, temporally spaced interactions. Prior sublethal infestation of the lower stems of *Pinus ponderosa* Douglas ex C. Lawson by D. valens and associated Leptographium is associated with increased subsequent attacks by Dendroctonus brevicomis LeConte (Owen et al., 2005), prior colonization of Pinus contorta Douglas ex Loudon by Pseudips mexicanus (Hopkins) is associated with increased subsequent attacks by D. ponderosae (Safranyik and Carroll, 2006; Smith et al., 2009, 2011; Boone et al., 2011), and prior infestation of the lower stems of Pinus resinosa by D. valens, Hylobius radicis Buchanan, and associated Leptographium is associated with increased likelihood of subsequent attacks by Ips pini (Say) (Aukema et al., 2010).

A fourth category of defenses, about which little is known, involves symbiotic associations. For example, endophytic bacteria in *P. contorta* can inhibit the growth of *Grosmannia clavigera* (Rob.-Jeffr. and R.W. Davidson), an important fungal symbiont of *D. ponderosae* (Adams *et al.*, 2008). We do not yet know what roles these relationships play in nature. In some plant–herbivore interactions, symbioses involving mycorrhizae and endophytes can be quite important, so this area requires more investigation.

3.3 Host Substrate Quality

The quality, or suitability, of a host as a substrate for developing brood is distinct from its susceptibility, i.e., the relative ease or difficulty with which it can be killed. Stem-colonizing bark beetles consume a resource that is spatially limited, and of relatively poor quality. The phloem is a relatively thin subcortical layer, and different beetle species are confined by different minimal requirements of phloem thickness, which in turn limits the sizes of trees and heights along the bole they can colonize. This limitation creates a true "carrying capacity," in which the available resource per individual declines as the number of colonizing individuals increases (Coulson, 1979; Anderbrant, 1990). Hence, there are often direct relationships between phloem thickness and total beetle reproductive output, and between tree diameter and total beetle reproductive output (Amman, 1972).

Phloem tissue tends to be particularly low in nitrogen, which is often limiting to herbivorous insects (Mattson, 1980). Low nitrogen availability lengthens insect development times and reduces their fecundity. Bark beetles compensate for this resource deficiency with close associations with microbial symbionts, especially fungi and bacteria (Ayres et al., 2000; Bleiker and Six, 2007; Morales-Jiménez et al., 2009). The phloem resource also contains cellulose, but not in levels comparable to those in sapwood with which wood borers must contend, and so the cellulolytic capabilities of bacteria associated with bark beetles appear generally less than those of bacteria associated with cerambycids and siricids (Delalibera et al., 2005; Adams et al., 2011). Phloem tissue appears to have adequate concentrations of carbohydrates, sterols, and micronutrients for bark beetles, and there are no particular limitations in their availabilities.

Phenological changes in trees in temperate zones limit bark beetles to a relatively narrow window of resource availability. As the season proceeds, this tissue begins to harden, desiccate, and export resources. Once these changes begin, host quality declines. In multivoltine species such as *I. pini*, later-season development can be less productive, even though it may open periods of escape from predators (Redmer *et al.*, 2001). Host quality also deteriorates due to microbial exploitation following beetle colonization. The physical and chemical defenses that trees use against bark beetles also render this habitat unavailable to a diversity of saprophytic and antagonistic fungi. However, once the beetles have exhausted those defenses, the environment becomes available to competing organisms, which can exert substantial costs on beetle fitness.

Not much information is available on variation among host tree species in their resource quality for bark beetles, other than differences attributable to phloem thickness. In general, it appears that interspecific variation in substrate quality is mostly attributable to tree size and phloem thickness.

3.4 Roles of Symbionts in Host Plant Utilization

Symbionts play crucial roles in the life histories of bark beetles, especially in overcoming tree defense, utilizing host plant substrates, and protecting their resource. Numerous microbial taxa are associated with scolytines, and all scolytine species are associated with microorganisms.

Early work often depicted bark beetle-vectored fungi as virulent pathogens that killed the tree and thereby rendered it available for brood development. However, instances in which ophiostomatoid fungi directly kill trees appear limited to invasive species (such as *Ophiostoma ulmi* (Buisman) Nannf. and *O. novo-ulmi* in European and North

American Ulmus and Leptographium procerum (W. B. Kendr.) M. J. Wingf. in Chinese Pinus) (Gibbs, 1978; Brasier, 1991; Sun et al., 2013), and a few species such as C. polonica (Krokene and Solheim, 1998) and certain strains of G. clavigera (Lee et al., 2006; Plattner et al., 2008; Alamouti et al., 2011). Similarly, early researchers often envisioned these fungi as blocking the flow of resin to the point of attack, but subsequent experiments indicate that fungi probably do not grow quickly enough into tracheids to exert this effect (Hobson et al., 1994).

More recent work indicates that microbial symbionts of bark beetles can metabolize host toxins. Specifically, C. polonica reduces concentrations of stilbene phenolics present in Picea, at least in vitro (Hammerbacher et al., 2013). The fungus G. clavigera has genes that encode for terpene metabolism (DiGuistini et al., 2011). Likewise, bacteria associated with D. ponderosae and their host trees have multiple genes encoding for detoxification of many terpenoids, and also greatly reduce concentrations on monoterpenes and diterpene acids in vitro (Adams et al., 2013; Boone et al., 2013). Furthermore, various bacteria species appear to have complementary metabolic activities, with different community members degrading specific compounds, but collectively all host chemicals being degraded by at least one bacterium. These relationships are dose dependent, as high concentrations of terpenes become toxic and negate bacterial activity. The tolerance of bacterial associates to host tree terpenes appears to vary with beetle life history strategy, with communities associated with species such as D. valens that often reproduce in live hosts being more tolerant than community members associated with massattacking species such as D. ponderosae (Adams et al., 2011). In addition, yeasts can influence the composition of monoterpenes. When Ogataea pini (Holst) Y. Yamada, M. Matsuda, K. Maeda and Mikata from D. brevicomis mycangia was added to phloem disks of P. ponderosae, total monoterpenes were not reduced, but several individual components were higher or lower, relative to controls (Davis and Hofstetter, 2011). Overall, it appears that microbial associates function in concert with bark beetles to jointly overcome tree defenses, i.e., as cofactors (Klepzig et al., 2009; Lieutier et al., 2009). Further, microorganisms appear to detoxify tree chemicals in conjunction with, not in place of, detoxification by the beetles themselves, which are equipped with P-450 enzymes (Sandstrom et al., 2006).

Microorganisms may also assist beetles in overcoming tree defense by contributing to biosynthesis of aggregation pheromones. For example, the bacterium *Bacillus cereus* converts α -pinene into verbenol *in vitro* (Brand *et al.*, 1975). However, it is not clear whether this plays an important role in nature. There are also instances in which fungi reduce tree defenses indirectly and with a time lag. For example, vectoring of *Leptographium* fungi into roots and lower stems by various *Hylastes* and solitary Dendroctonus species impairs defenses against subsequent lethal stem-colonizing attack bark beetles (Witcosky et al., 1986a; Klepzig et al., 1991; Eckhardt et al., 2007). There may be important interactions among microorganisms in overcoming tree defenses. For example, *G. clavigera* and other ophiostomatoid fungi are highly susceptible to diterpene acids, but the bacteria associated with *D. ponderosae* greatly reduce concentrations of these compounds. Likewise, bacteria associated with *D. ponderosae* and *D. valens* can enhance mycelial growth and spore germination of various fungal symbionts. These interactions can be either enhanced or inhibited by host tree terpenes (Adams et al., 2009).

Fungi play crucial roles in nutrient acquisition by bark beetles (Six, 2012). Almost all bark beetle species show close associations with fungi, and benefit both from fungal metabolism of the substrate into utilizable nutrients, and by directly consuming fungi. Basidiomycetes can be particularly important in this capacity. In addition, symbiotic bacteria may assist beetle larvae in obtaining nitrogen, through nitrogen fixation in the gut (Morales-Jiménez *et al.*, 2012).

The specific composition of various symbiotic species on or in a beetle can have strong effects on bark beetle success, and can be influenced by a number of environmental factors. For example, temperature affects the relative abundance of G. clavigera and Ophiostoma montium (Rumbold) Arx in galleries of D. ponderosae (Addison et al., 2013). This has important ramifications to the beetle's population dynamics in different parts of its range, in different habitats, and implication in response to climate change. In D. frontalis, the relative abundances of the mycangial nutritional mutualists, and the antagonist O. minus, are strongly influenced by phoretic mites (Hofstetter et al., 2006). The mites, in turn, have variable relationships with these fungi. The outcomes of these interactions are mediated by tree chemistry and temperature (Hofstetter et al., 2007; Evans et al., 2011; Hofstetter and Moser, 2014). The relative composition of various fungal symbionts can also vary spatially and temporally with beetle population density, as in D. rufipennis (Aukema et al., 2005a). Likewise, bacterial communities can vary regionally within a beetle species (Adams et al., 2010).

One of the challenges to the lifestyle of bark beetles that colonize live trees is that their mode of overcoming defense (i.e., mass attack) renders the host environment suitable to a broad array of competitors. This can be highly deleterious to developing brood. Bacterial symbionts can play important roles in reducing these losses. As female *D. rufipennis* excavate ovipositional galleries, they egest oral secretions that contain several species of bacteria (Cardoza *et al.*, 2006a). These bacteria are highly toxic to antagonistic fungi such as *Aspergillus* and *Trichoderma*. They are also partially selective, showing less toxicity to the symbiont *Leptographium abietinum* (Peck) Wingf. Likewise, *D. frontalis* carry symbiotic Actinomycetes that produce mycangimicin, which

selectively inhibits the antagonist *O. minus* but not the mutualistic *Entomocorticium* sp. (Scott *et al.*, 2008). Competitors also include conspecific beetles that arrive after a tree's defenses have been overcome. Many bark beetles reduce this form of exploitation by producing anti-aggregation pheromones during the later stages of host colonization, and some fungi, including yeasts, appear to contribute to production of these masking compounds (Brand *et al.*, 1976; Hunt and Borden, 1990).

The degree of association between bark beetles and microbes that contribute to host utilization varies extensively. Closely linked mutualists, such as some Basidio-mycete fungi, are transported in specialized mycangia (Six and Klepzig, 2004). Other fungi reside on the exoskeleton. Some of the bacteria that degrade host compounds may be both conifer and beetle associates, such that the ability to degrade terpenes is a requirement for inhabiting phloem, and the attacking beetles become the indirect beneficiaries of that association when they enter (Adams *et al.*, 2013).

3.5 Resource Partitioning

Although conifer bark beetles compete for a common resource, phloem tissue, they have several mechanisms for partitioning this resource and thereby reducing direct competition. The first level of separation is geographic range, and several species with similar life histories and host ranges occupy distinct or at least partially distinct zones. Some examples include D. ponderosae and Dendroctonus adjunctus Blandford in the northern and southern ranges of *P. ponderosae*, and *Dendroctonus murryanae* Hopkins and D. valens in the higher and lower elevations of P. contorta, respectively. A second level of resource partitioning occurs within a region, based on host range. This usually functions at the level of plant genus. Different species of bark beetles tend to be associated with a corresponding conifer genus, but can often colonize all the species within that genus within their geographic range (D. L. Wood, 1982). Some exceptions include Dendroctonus jeffreyi Hopkins that is closely associated with Pinus jeffreyi A. Murray, which in turn has unusual chemistry and is not attacked by most other scolytines. Also, Pinus strobus L. and *Pinus palustris* Mill. are not commonly attacked by D. frontalis, despite the high overlap with that insect's range. Although the most aggressive outbreak species are typically specialists on one genus, several of the moderately aggressive species, such as *Dendroctonus pseudotsugae* Hopkins, Dryocoetes affaber Mannerheim, and sometimes I. pini, utilize two genera, and the non-aggressive, often secondary, species such as Orthotomicus caelatus Eichhoff and Dryocoetes autographus (Ratzeburg) often colonize three or more genera.

Beyond the coarser levels of geographic region and host genus or species, various bark beetle species partition the phloem resource at several finer scales. First, different species are associated with different parts of a tree's stem (Coulson, 1979; Grünwald, 1986; Schlyter and Anderbrant, 1993; Flamm et al., 1993). An example is the guild associated with southern pine beetle, in which the solitary or semi-solitary Dendroctonus terebrans Olivier colonizes the base, D. frontalis mass attacks the lower portion of the stem, Ips grandicollis Eichhoff often colonizes the portion above that, and Ips calligraphus (Germar) and Ips avulsus Eichhoff colonize both the main stem and lateral branches of the crown (Paine et al., 1981). There are parallels within most systems. The degree of partitioning is typically partial rather than absolute when multiple species colonize a tree, and it is typically opportunistic rather than obligate, in that when one species is missing the others will extend into the zone the absent species normally occupies. Another level of partitioning can arise from seasonality, whereby one species tends to fly earlier, for a different length of time, or have different voltinism, than other species occupying the same host within a region. Finally, different species partition the resource based on host physiological condition (Rankin and Borden, 1991; Flechtmann et al., 1999; Saint-Germain et al., 2009). Many species only colonize dead trees or dead parts of trees. Others can colonize live trees, but only highly stressed individuals. Still other species can colonize healthy trees, but only during outbreaks. As with tree morphology, these relationships tend to be relative rather than strict. For example, beetle species that colonize healthy trees during outbreaks commonly rely on dead trees during lengthy endemic periods. Perhaps the species that comes most closely to relying solely on live trees is D. frontalis, which cannot be reared through its entire life cycle in dead logs. In general, those species that only colonize dead or severely stressed trees tend to be the most fit at competition, both when tree-killing species are limited to severely stressed trees, or when secondary beetles follow tree-killing species into healthy trees they overcome (Raffa and Berryman, 1987; Lindgren and Raffa, 2013).

In some cases, there is no apparent higher-level structuring to resource partitioning, but instead there initially appears to be scramble competition. However, in these cases there is often a secondary structuring mediated by pheromones (Lanier and Wood, 1975). That is, the first beetle to locate a susceptible stand or tree within a stand produces a species-specific pheromone that greatly biases local subsequent population ratios. For example, *I. pini* and *I. grandicollis* appear to interact much in this manner in the Great Lakes region of North America.

4. COMMUNICATION

Scolytine bark beetles are generally regarded as being largely subsocial (Wilson, 1971; Kirkendall *et al.*, 1997; Costa, 2006). Many species breed in aggregations on their

host plants, and most species provide some care for their offspring (Jordal et al., 2011). Even in some solitary species, larvae often exhibit aggregation behavior (Grégoire et al., 1982). The ambrosia beetle X. saxeseni exhibits high levels of sociality, including gallery, fungus, and brood care by both the adult and larval offspring of a single foundress (Biedermann and Taborsky, 2011). Aggregation behavior and other social interactions require efficient means of communication, and scolytine beetles have evolved several means by which they influence the behavior of conspecifics, including physiological and anatomical adaptations for the production, emission, and reception of chemical signals (Dickens and Payne, 1977; Blomquist et al., 2010). However, there is a high noise to signal ratio in the complex environments where these beetles generally dwell, so their communication systems need to be flexible in order to convey a correct message that varies with context.

Bark beetles attacking live hosts have evolved behavioral and physiological traits to contend with the dynamic defenses of their hosts. Once the primary physical defense of the bark is breached, a plant will flood the area with a blend of defensive compounds in a more or less viscous liquid, e.g., terpene-rich oleoresins in conifers and latex or sap in angiosperms. A major function of this liquid is to physically flush the wound and thereby remove invading organisms. An additional function is to repel attackers by toxins, and thus many of the constituent compounds in these defensive liquids are general or specific toxins, the potency of which may depend on dose (Raffa, 2014). In the Pinaceae, these compounds are also volatile, which may partially explain why bark beetles are particularly prominent in this family of plants (Franceschi et al., 2005; Lindgren and Raffa, 2013). Volatile toxins constitute a very effective defense, but a drawback is that they broadcast a distress signal, which is subject to interception by additional enemies that can then orient to a plant that is injured or under attack (Dixon and Payne, 1980; Erbilgin and Raffa, 2001; Raffa, 2001).

4.1 Functions and Roles

In order to reproduce successfully, a bark beetle must locate the resource, quickly occupy it, attract a mate, and ward off both inter- and intraspecific competitors (Lindgren and Raffa, 2013). Throughout this sequence of events, both inter- and intraspecific communication play important roles, first as a means of locating the host, then to attract conspecifics, including a mate, and finally to prevent overcrowding (Nilssen, 1978; Byers, 1984, 1992b). The predominant modality of communication is through chemicals via olfaction and gustation (Raffa, 2014), although acoustic communication is also important. The function of a specific semiochemical is context dependent, having different functions depending on the circumstance (Table 1.1). So-called pioneer beetles, the first to arrive at a resource, must use a variety of host cues (Borden *et al.*, 1986). Pioneer beetles attacking live hosts may first use visually directed landing that is random relative to host susceptibility, and make subsequent selection decisions on the bark (Hynum and Berryman, 1980). Beetles joining an attack in progress are aided by both host volatiles and semiochemicals emitted by conspecifics in the process of occupying the host. Once they have successfully occupied and acquired

a resource, bark beetles can benefit from preventing additional beetles from arriving. This is accomplished by increased or decreased emissions of specific compounds, by special anti-aggregation or spacing pheromones, or by changes to the bouquet of host volatiles emitted because of cumulative biological and physical processes (Flechtmann *et al.*, 1999). Furthermore, bark beetles may use different cues for long-range and short-range orientation to a host (Saint-Germain *et al.*, 2007). Saprophages searching for dying, injured or fallen trees are guided by volatile emissions from the host (kairomones), such as monoterpenes and/or

TABLE 1.1 Functional Terminology of Semiochemicals (Nordlund, 1981) with Examples Relevant to Bark Beetles. Note that the Same Compound can be Assigned Different Functions Depending on the Context

Functional	Effect		Intra- or			Selected	
Term	Emitter	Receiver	Interspecific	Description	Examples	References	
Pheromone	+	+	Intra	Aggregation pheromones, attracts both male and female conspecifics to a breeding resource. Epideictic (spacing) pheromones, produced by breeding pair to prevent crowding detrimental to their offspring. Anti-aggregation pheromones, a type of epideictic pheromone that interrupts aggregation (and hence crowding) on a resource.	trans- Verbenol Ipsdienol Frontalin exo- Brevicomin Verbenone MCH	Pitman <i>et al.</i> , 1969 Young <i>et al.</i> , 1973 Pitman and Vité, 1970 Rudinsky <i>et al.</i> , 1974 Shore <i>et al.</i> , 1992 Lindgren and Miller, 2002a Furniss <i>et al.</i> , 1974 D. L. Wood, 1982	
Allomone	+	-	Inter	Semiochemical emitted by a bark beetle that prevents occupation by other species of an already occupied resource, thus preventing detrimental effects for the emitter.	lpsdienol	Birch <i>et al.,</i> 1980 D. L. Wood, 1982	
Kairomone	_	+	Inter	Host volatiles emitted by a live host tree that attracts bark beetles. Semiochemicals that attract potential natural enemies.	Monoterpenes Ipsdienol	Byers, 1992a Sun <i>et al.</i> , 2004 Dahlsten <i>et al.,</i> 2003 Hulcr <i>et al.,</i> 2005	
Synomone	+	+	Inter	Semiochemical emitted by a bark beetle that prevents aggregation of a second bark beetle to an occupied resource, therefore reducing competition.	lpsenol Verbenone	Borden <i>et al.,</i> 1992 Hulcr <i>et al.,</i> 2005	
Apneumone	0	+	Inter	Volatiles emitted from a dead organism that attracts a predator or parasite even in the absence of their host insect.	Ethanol	Schroeder and Weslien, 1994	

ethanol (Byers, 1992a; Miller and Rabaglia, 2009). In all cases, predators and competitors eavesdrop on these signals, using them to orient to the same resource.

Communal feeding by larvae occurs in a number of scolytine species, particularly in parasitic species like *D. micans* and *D. punctatus* (Grégoire, 1988; Furniss and Johnson, 1989) where solitary, mated females establish their brood gallery on a live tree, as well as in a few other *Dendroctonus* species attacking trees that tend to have high levels of oleoresin (Pajares and Lanier, 1990). Larval aggregation in *D. micans* is mediated by chemical communication (Grégoire *et al.*, 1982).

4.2 Chemicals

Beetles that attack live trees must be able to avoid, tolerate or detoxify tree defense chemicals, or they and/or their offspring will be killed by the plant (Lindgren and Raffa, 2013). Metabolism of host compounds by beetles, such as hydroxylation of terpenes, can substantially reduce toxicity, and some of the resulting alcohols and ketones may be exploited by the insect for communication (D. L. Wood, 1982; Raffa and Berryman, 1983; Sandstrom et al., 2006). For example, trans-verbenol, a female-produced aggregation pheromone of D. ponderosae, is derived through simple hydroxylation of the host monoterpene α pinene (Blomquist et al., 2010). However, some bark beetles synthesize isoprenoid and monoterpenoid pheromones de novo (Ivarsson et al., 1993; Seybold et al., 1995; Blomquist et al., 2010) through the mevalonate pathway, with specialized enzymes converting intermediates to pheromone components of the required stereochemistry (Blomquist et al., 2010). Thus, de novo synthesis might be a predominant mode of pheromone production, at least among the Ipini, and for some semiochemicals used by members of Hylesinini. Lineatin, a complex tricyclic acetal that is an important aggregation pheromone or attractant for many Trypodendron species (Borden et al., 1979; Schurig et al., 1982; Lindgren et al., 2000), is also synthesized de novo, as are exo- and endo-brevicomin, non-isoprenoid semiochemicals occurring widely in Dendroctonus (Blomquist et al., 2010). In Ips and Dendroctonus, the most likely site of de novo pheromone production is the anterior midgut (Blomquist et al., 2010).

Many bark beetle semiochemicals occur in more than one species and often in several tribes (Table 1.2). This supports the hypothesis that chemical communication has evolved primarily by exploitation of compounds that are naturally derived through commonly occurring, evolutionarily preserved biosynthetic processes. Significant overlap in aggregation pheromone blend components among species is common, e.g., frontalin is a primary component of the aggregation pheromone in a number of species in the genus *Dendroctonus* (Renwick and Vité, 1969; Pitman and Vité, 1970; Dyer, 1975; Browne et al., 1979), and ipsdienol and/or ipsenol are ubiquitous in the clade Ipini (Vité et al., 1972; Phillips et al., 1989) and also occur widely in the Dryocoetini (Klimetzek et al., 1989). Many of these semiochemicals have also been found in non-insect taxa. For example, the aggregation pheromone of Gnathotrichus sulcatus (LeConte), sulcatol (Byrne et al., 1974), has been identified in volatile extracts from various fungi (Vanhaelen et al., 1978), and plants (Hüsnü Can Başer et al., 2001), and frontalin, a common aggregation pheromone in the genus Dendroctonus, has been found in Asian and African elephants (Rasmussen and Greenwood, 2003; Goodwin et al., 2006) and in the bark of angiosperms (Huber et al., 1999). Sulcatol and frontalin are both produced through the mevalonic pathway with sulcatone as an intermediate product (Blomquist et al., 2010).

The relative ubiquity of specific semiochemicals across many species, genera, and tribes (Table 1.2) suggests that reproductive isolation is achieved through multiple, not single, modalities. Host species fidelity, within-host niche separation, temporal and geographic isolation, as well as behavioral and physiological incompatibility reduces the likelihood of hybridization (Flamm *et al.*, 1987; Schlyter and Anderbrant, 1993; Kelley and Farrell, 1998; Pureswaran and Borden, 2003). In addition, receptor specificity for different enantiomers, enantiomeric ratios, and semiochemical blends prevents cross attraction (Pitman *et al.*, 1969; Birch *et al.*, 1980; Borden *et al.*, 1980; Schlyter *et al.*, 1992).

4.3 Acoustics

Volatile semiochemicals constitute an efficient means of communication, but many bark beetles also use acoustic signaling in intraspecific communication on the host (Rudinsky and Michael, 1973). Males and/or females of many species have specialized stridulatory organs (Barr, 1969), which appear to be significant for mate choice and male competition (Wilkinson *et al.*, 1967; Ryker and Rudinsky, 1976). The location and structure of these stridulatory organs vary widely among Scolytinae. The functions of acoustic communication, and how they integrate with chemical, visual, and tactile signals, are just becoming more fully understood.

4.4 Intraspecific Variation

Bark beetle semiochemical blends may be highly variable, both quantitatively and qualitatively (Schlyter and Birgersson, 1989). The context in which a pheromone is produced and emitted affects how the receiver responds to it. A number of studies have established geographic variation in response to host volatiles and/or pheromones (Lanier *et al.*, 1972; Borden *et al.*, 1982; Miller *et al.*, 1989, 1997). The response by *I. pini* to pheromones has

Semiochemical	Common Name	Presence in Tribes	No. of Species	Function*
2-methyl-6-methylene-7-octen-4-ol	lpsenol	Dryocoetini	1	Р
, ,		, Ipini	19	A2, P18
		Pityophthorini	1	A1
2-methyl-6-methylene-2,7-octadien-4-ol	Ipsdienol	Hylesinini	11	A10, P1
		Ipini	28	A16, P20
		Pityohthorini	1	A1
		Xyloterini	1	A1
1, 5-dimethyl-6,8-dioxabicyclo[3.2.1]octane	Frontalin	Hylesinini	11	A10, P7
		Cryphalini	1	A1
		Ipini	1	A1
		Pityophthorini	4	A4
		Scolytini	1	A1
		Xyloterini	1	K1
exo-7-ethyl-5-methyl-6,8-dioxabicyclo[3.2.1]	exo-Brevicomin	Hylesinini	10	A3, K1, P7
octane		Dryocoetinini	3	P3
endo-7-ethyl-5-methyl-6,8-dioxabicyclo[3.2.1]		Hylesinini	3	P3
octane		Dryocoetinini	3	P3
3,3,7-trimethyl-2,9-dioxatricyclo-[3.3. 1.0 4,7]	Lineatin	Hylesinini	7	A7
nonane		Cryphalini	1	A1
		Dryocoetini	1	A1
		Ipini	1	A1
		Xyleborini	1	A1
		Xyloterini	6†	A5, P1
6-methyl-5-hepten-2-ol	Sulcatol, Retusol‡	Corthylini	3	A1, P2
6-methyl-5-hepten-2-one	Sulcatone	Hylesinini	1	P1
2-(1-hydroxy-l-methylethyl)-5- methyltetrahydrofuran	Pityol	Pityophthorini	10	A3, K1, P7
(E)-2-methyl-6-methylene-octa-2,7-dienol	E-Myrcenol	Ipini	2	P2
cis-3-hydroxy-2,2,6-trimethyltetrahydropyran	Vittatol	Hylesinini	1	P1
2-methyl-3-buten-1-ol		Hylesinini	3	A2, P1
		Corthylini	1	A1
		Ipini	9	A7, P4
		Xyloterini	1	A1
2-methyl-3-buten-1-ol		Hylesinini	1	P1
		Ipini	1	P1
2-ethyl-1,6-dioxaspiro[4.4]nonane	Chalcogran	lpini	3	A1, P3

TABLE 1.2 Examples of Relative Ubiquity of Semiochemicals of the Scolytinae. Data from PheroBase (El-Sayed, 2012)

Semiochemical	Common Name	Presence in Tribes	No. of Species	Function*
7-methyl-1,6-dioxaspiro[4.5]decane	Conophthorin	Hylesinini	1	A1
		Ipini	4	A4
		Pityophthorini	4	P4
		Scolytini	5	A5
5-ethyl-2,4-dimethyl-6,8-dioxabicyclo[3.2.1] octane	α-multistriatin	Scolytini	3	A1, P3
trans-4,6,6-trimethylbicyclo[3.1.1]hept-3-en-2-ol	trans-Verbenol	Hylesinini	11	A4, 1Al, K1, P10
		Ipini	12	P12
cis-4,6,6-trimethylbicyclo[3.1.1]hept-3-en-2-ol	bl cis-Verbenol	Hylesinini	9	A3, Al1, P5
		Corthylini	1	A1
		Ipini	24	A10, P15
		Xyloterini	1	A1
4, 6, 6-trimethylbicyclo[3.1. l]-hept-3-en-2-one	Verbenone	Hylesinini	11	A3, P10
		Ipini	6	A2, P4
4-methylene-6,6-dimethylbicyclo[3.1.1]	Verbenene	Hylesinini	1	P1
hept-2-ene		Ipini	1	P1
3-methylcyclohex-2-en-1-ol	Seudenol	Hylesinini	4	A3, P2
		Polygraphini	1	A1
		Ipini	2	A2
1-methylcyclohex-2-en-1-ol	MCOL	Hylesinini	2	A1, P1
3-methylcyclohex-2-en-1-one	MCH	Hylesinini	4	Al1, P3

 TABLE 1.2 Examples of Relative Ubiquity of Semiochemicals of the Scolytinae. Data from PheroBase

 (El-Sayed, 2012) - cont'd

*Functions: A=Attractant, AI=Allomone, K=Kairomone, P=Pheromone *Including two species from Lindgren et al. (2000)

*Combined as Retusol is the S-(+)-enantiomer of Sulcatol

been found to vary seasonally (Teale and Lanier, 1991; Steed and Wagner, 2008). Geographic variation in both chemical species and enantiomer composition, as well as seasonal variation in response to pheromones, may be due to a number of factors, such as interspecific competition (Lanier *et al.*, 1972) and predator selection pressure (Raffa and Klepzig, 1989; Aukema and Raffa, 2000).

5. TRITROPHIC INTERACTIONS

Bark beetle-attacked trees provide abundant, though temporary, resources for hundreds of species of associated organisms. When attacked trees die, they provide a succession of spatio-temporal niches exploited by various guilds of natural enemies, competitors, and inquilines living off other components of these resources (see Section 2.2.3). The links between bark beetles and their associates vary from clear predator/prey or parasitoid/host relationships to more complex interactions that may vary according to circumstances (see Boone *et al.*, 2008a).

5.1 Major Predators, Parasitoids, Pathogens and their Life Histories

Natural enemies are discussed in detail in Chapter 7. Flies, beetles, wasps, mites, nematodes, and vertebrates (mostly

birds) are either predators, parasitoids, or true parasites of Scolytinae, which are also affected by a variety of pathogens that include viruses, bacteria, entomopathogenic fungi, protozoa, apicomplexa, and microsporidia. Several general reviews are available (Dahlsten, 1982; Mills, 1983; Kenis et al., 2004; Wegensteiner, 2004). More specific reviews concern particular natural enemy taxa such as nematodes (Rühm, 1956), mites (Lindquist, 1964), chalcidoid parasitoids (Hedqvist, 1963), braconid parasitoids (Hedqvist, 1998), or microsporidia (Weiser, 1961). Other reviews focus on particular bark beetle species, e.g., D. frontalis (Berisford, 1980), D. simplex (Langor, 1991), or Tomicus piniperda (L.) (Hérard and Mercadier, 1996). In this section, we emphasize how the life history traits of these natural enemies are interwoven with those of the bark beetles

5.1.1 General Relationships with Bark Beetles

Some natural enemies arrive at the same time as the bark beetles on newly attacked trees. This is the case for phoretic mites, and for those nematodes and microorganisms that are attached to the beetles, either externally or internally. Lombardero *et al.* (2003) reported that more than 50 mite species and 40 species of fungi and bacteria are transported on D. frontalis; Knee et al. (2013) collected 33 mite species belonging to seven families on 18 bark beetle species in pheromone traps in Canada. The roles of these mites are highly diverse, including activities as predatory on various bark beetle stages, predatory on other associates, fungivorous, and saprophagous. Often these roles overlap, and in many cases they are unknown. Some coleopteran, dipteran, and hymenopteran predators and parasitoids also arrive early, in response to bark beetle pheromones. Clerid (Thanasimus spp. and Enoclerus spp.) and trogositid beetles (Temnochila spp.) feed on bark beetles landing on a new host (Vité and Williamson, 1970; Schroeder, 1999a, b; Zhou et al., 2001), oviposit in bark cracks (Gauss, 1954; Schroeder, 1999a), and their larvae enter the prey galleries and feed on any organism they encounter inside, including their conspecifics. Colydiid beetles (Lasconotus spp.) and ostomids (Nemosoma spp.) enter the galleries and oviposit therein (Hackwell, 1973). Histerid adults (e.g., *Platysoma*) enter the galleries where they prey on adults and eggs, and oviposit. Their larvae feed on bark beetle larvae and pupae (Aukema et al., 2004b). Staphylinidae also land early on attacked trees (Kennedy and McCullough, 2002). Dolichopodid predatory flies (e.g., Medetera aldrichii Wheeler) arrive early on attacked trees and oviposit near the prey galleries' entrance and ventilation holes (Fitzgerald and Nagel, 1972); the young larvae then enter the galleries. The larvae of Medetera bistriata Parent appear to paralyze their prey larvae with venom injected through their tentorial rods (Aukema et al., 2004b). Egg-larval endoparasitoid Hymenoptera (e.g., Eulophidae: *Entedon* spp.) oviposit in the eggs of the hosts and their larvae develop in the host larvae. They arrive early enough on the trees to enter the galleries of their hosts and parasitize their eggs, with *Entedon ergias* (Ratzeburg) attacking *Scolytus scolytus* F. (Beaver, 1966a). Finely tuned timing is also important for endoparasitic wasps attacking adult bark beetles (e.g., the pteromalids *Tomicobia* spp. and *Mesopolobus* spp.; the braconids *Cosmophorus* spp. and *Cryptoxilos* spp.), which land on attacked trees at the same time as their hosts (Faccoli, 2000).

A large group of natural enemies, such as the hymenopteran ectoparasitoids of bark beetle larvae (Braconidae, Pteromalidae, some Ichneumonidae) land on attacked trees after bark beetle aggregation has ceased (Stephen and Dahlsten, 1976), when at least some host larvae have already reached some degree of maturity. They either enter the galleries to paralyze their hosts directly and oviposit on their bodies ("cryptoparasitoids," e.g., Roptrocerus xylophagorum (Ratzeburg) (Samson, 1984)) or locate hosts through the bark, drilling with their ovipositor to paralyze the host and oviposit (e.g., Coeloides spp.; Ryan and Rudinsky, 1962; Hougardy and Grégoire, 2003). Among the monotomid beetles, Rhizophagus grandis Gyll. colonizes prey broods at any stage from eggs to pre-emergent adults (Grégoire, 1988; Grégoire et al., 1992) and Rhizophagus depressus F. feeds mainly on the eggs of T. piniperda (Hérard and Mercadier, 1996), suggesting it arrives early in the tree colonization process.

Vertebrate predators show responses that are more diffuse. In a 15-year study in British Columbia, population densities of six woodpecker species increased in response to *D. ponderosae* epidemics, even though individual fecundity was not affected (Edworthy *et al.*, 2011). Another study in South Dakota (Bonnot *et al.*, 2009) focused on the blackbacked woodpecker (*Picoides arcticus* (Swainson)), and showed that within 250 m of nests, nest location was best explained by densities of current *D. ponderosae*-infested trees. For those bark beetles that overwinter at least partly in the forest litter, insectivore mammals and rodents have probably some impact but, to our knowledge, this has never been measured.

5.1.2 Monoterpene Toxicity

In conifers, freshly attacked trees retain at least partly their own chemical and physical defenses, particularly when they survive attacks by parasitic bark beetles. After tree death, however, much larger communities are able to settle with the bark beetles with little or no exposure to toxic monoterpenes. *Rhizophagus grandis*, a specific predator of the parasitic bark beetle *D. micans*, has developed relatively high tolerance to monoterpene toxicity, which allows it to follow its prey in living, still fully defended, host trees. Tolerance to monoterpenes also provides an almost exclusive niche to this predator, as potential competitors, such as *Rhizophagus dispar* (Paykull), do not possess the same level of resistance (Everaerts *et al.*, 1988).

5.1.3 Limited Resources for Associates of Bark Beetles in a Confined Environment

Many of the bark beetle-associated organisms (e.g., insect larvae, mites, nematodes) cannot leave the trees on their own, and must therefore optimize use of available food. For example, predators can adjust oviposition to the available resources. *Rhizophagus grandis* regulates its egg production according to both the presence of conspecific females (Baisier and Grégoire, 1988) and the larval density of *D. micans* as perceived through oviposition stimuli present in the frass (Baisier *et al.*, 1988; Grégoire *et al.*, 1991). The density of *Thanasimus formicarius* L. larvae in bolts infested with *I. typographus* seemed to stabilize, by either egg-laying regulation or cannibalism, whether four or eight pairs of predators had been enclosed with the bolts (Weslien and Regnander, 1992).

Natural enemies may also develop various opportunistic strategies, or strategies for reducing intra- or interspecific competition to compensate for prey or host scarcity. They can attack a flexible range of host developmental stages, as does Cephalonomia stephanoderis Betrem parasitizing H. hampei (Lauzière et al., 2000), or they can turn to alternative prey. The mite Pyemotes parviscolyti Cross and Moser is phoretic and predaceous on Pityophthorus bisulcatus Eichhoff, but preys on other scolytine larvae when their galleries cross those of P. bisulcatus (Moser et al., 1971). Occasional fungivory (Hackwell, 1973; Hérard and Mercadier, 1996; Merlin et al., 1986), facultative hyperparasitism, and intraguild predation are sometimes compensatory solutions to local host scarcity. For example, the primary parasitoid of I. typographus, Dinotiscus eupterus (Walk.), has been observed hyperparasitizing the other primary parasitoid Dendrosoter middendorffii Ratzeburg (Sachtleben, 1952); T. formicarius larvae were reported feeding on Medetera larvae (Nuorteva, 1959); xylophagous larvae of the longhorn Monochamus spp. prey on bark beetles (Dodds et al., 2001; Schoeller et al., 2012); and larvae of Temnochila chlorodia (Mannerheim) attack larvae of Enoclerus lecontei (Wolcott) (Boone et al., 2008a).

Facultative cleptoparasitism may be a response to interspecific competition. Mills (1991) reported female *Cheiro*pachus quadrum (F.) and Eurytoma morio Boheman (primary parasitoids of various bark beetles) stealing Leperisinus varius (F.) larvae from Coeloides filiformis Ratzeburg; Hougardy and Grégoire (2003) observed a similar behavior in Rhopalicus tutela (Walker) displacing Coeloides bostrichorum Giraud after the latter located *I. typographus* larvae through the bark. Finally, when prey density is low relative to the predator population, contest competition in the form of cannibalism is regularly observed, for example among *Medetera* sp. larvae in galeries of *S. scolytus* (Beaver, 1966b), *R. grandis* larvae in brood systems of *D. micans* (Baisier *et al.*, 1984), larvae of *T. formicarius* in galleries of *I. typographus* (Hui and Bakke, 1997), and *T. dubius* in galleries of *I. pini* (Aukema and Raffa, 2002).

5.1.4 Shifting Prey: an Adaptation to Long Life Cycles or to Fluctuating Prey?

Many natural enemies have life cycles shorter than, or adjusted to, that of their prey or host. Some species, however, live longer than the bark beetles they exploit, a feature that could generate a shortage of resources. Thanasimus formicarius has a 2-year generation time (Schroeder, 1999b) and has a long flight period of more than 4 months, which begins at the same time as the flights of the first bark beetles in the season, i.e., T. piniperda, T. lineatum, and Hylurgops palliatus Gyll. (Gauss, 1954). Likewise, T. dubius can develop over 2 years (Reeve, 2000). Attacking many different prey may benefit predators that are partially asynchronous with prey. Thanasimus formicarius is recorded to attack at least 27 different prey species (Gauss, 1954; Mills, 1983; Tømmerås, 1988), with overlapping phenologies during a season. Thanasimus dubius is also described as a generalist (Costa and Reeve, 2011). One of its major prey, D. frontalis, has three to nine overlapping generations per year in the southern portion of its range (Wagner et al., 1984), but its major prey in northern regions, I. pini, I. grandicollis, and D. rufipennis, are univoltine. Costa and Reeve (2011) also show that a predator could be conditioned by a previous exposure to respond preferentially to a particular prey.

5.1.5 Habitat Characteristics and Natural Enemies

At the tree level, height and orientation on the trees, as well as bark thickness, are important factors influencing the performances of larval parasitoids that oviposit through the bark (Dahlsten, 1982). Goyer and Finger (1980) found that all parasitoids of *D. frontalis* were negatively influenced by bark thickness, except for *Roptrocerus eccoptogastri* Ratzeburg, which enters the galleries. However, Gargiullo and Berisford (1981) found that *Roptrocerus xylophagorum* Ratzeburg was influenced by bark thickness. Understanding such relationships is confounded by underlying relationships of host beetle density with bark thickness. Studying the natural enemies of *Scolytus multistriatus* (Marsham), *S. scolytus*, and *Scolytus pygmaeus* (F.), Merlin (1984) found general trends very similar to those of Goyer and Finger's (1980), with bark thickness influencing all parasitoids except the cryptoparasitoid *Entedon leuco-gramma* (Ratzeburg). Bark thickness is also a limiting factor for *T. formicarius*. When the outer bark is too thin for the last instar larvae to create a pupal niche, they exit the tree (Warzée *et al.*, 2006). The relatively thicker outer bark of pine may explain why *T. formicarius* often has higher reproductive success on pine than spruce.

At the landscape scale, natural enemy performances are linked to several factors, such as stand composition and management history, and insect dispersal. Schroeder (1999a) found that *R. depressus* populations were higher in stands with high T. piniperda populations due to stumps and slash left after a thinning operation, than in unthinned stands, but T. formicarius showed little difference, suggesting that these predators had not moved preferentially into stands with high bark beetle densities. Schroeder (2007) confirmed the low mobility of natural enemies (including *T. formicarius*, *Medetera* spp., and parasitoids) between stands with high (left unmanaged since the 1995 storm) and low (windthrows removed) I. typographus densities, finding higher impact of the natural enemies in the managed stands two summers after the storm. Similarly, Ryall and Fahrig (2005) showed that ratios of predators (T. dubius, Enoclerus nigripes Say, and Platysoma sp.) to prey (I. pini) were significantly lower in isolated stands of *P. resinosa* than in contiguous forests, suggesting that the predators are less likely to exit habitat patches. This was further confirmed by Costa et al. (2013), who found that although T. dubius had a dispersal capacity 12 times higher than I. grandicollis (median: 1.54 km), it was less likely to disperse across fragmented landscapes. Their estimated dispersal distances strongly paralleled those of Cronin et al. (2000), who observed a median dispersal of 1.25 km in T. dubius, with 5% dispersing further than 5 km, and lower dispersal by the prey D. frontalis, with 95% of the predators flying as far as 5.1 km, and 95% of the prey reaching a maximum of 2.3 km.

Forest composition can significantly influence the abundance of polyphagous predators. Warzée et al. (2006) found that ratios of T. formicarius to I. typographus were higher in mixed spruce-pine stands than in pure spruce stands, presumably because the predators were more successful in pupating in pine. Abundant prey in the vicinity may also arrest dispersal of natural enemies. One year after releases of R. grandis for biological control of D. micans in France and England, this predator was recovered up to 200 m from the release sites (Grégoire et al., 1985; Fielding et al., 1991), although field observations suggest dispersal capacities up to at least 4 km (Fielding et al., 1991). An additional but poorly understood aspect linked to stand composition is the need for synovigenic adult parasitoids to feed in order to reconstitute their egg load. However, plants producing pollen and nectar are frequent, including in even-aged, monospecific forest stands, and aphids in the tree crowns produce fair amounts of honeydew (Hougardy and Grégoire, 2000; VanLaerhoven and Stephen, 2008).

5.2 Relative Importance of Natural Enemies to Bark Beetle Ecology

5.2.1 Impact of Natural Enemies on Bark Beetles

The impacts of natural enemies on bark beetles have been measured through a variety of approaches, including laboratory assays, field sampling, and modeling. In the laboratory, direct observations (Aukema and Raffa, 2004b) and experiments (Barson, 1977; Senger and Roitberg, 1992; Schroeder, 1996; Reeve, 1997; Aukema and Raffa, 2002) typically focus on singular cases under controlled conditions, with both the advantages and disadvantages of omitting the more complex influences operating at the landscape level. Short-term field observations (Mills, 1985; Schroeder, 1996, 1999a; Erbilgin et al., 2002; Wermelinger et al., 2013) and experiments (Weslien and Regnander, 1992; Schroeder, 2007) provide further information on how different local conditions mediate the impact of natural enemies. However, a more complete picture may appear at a larger scale (Raffa et al., 2008; Kausrud *et al.*, 2011a) and in this respect, recent modeling approaches shed a particularly interesting light on global relationships. In particular, they can suggest how different global bottom-up or top-down influences characterize different bark beetle systems, and delineate how and when natural enemies exert significant influences on the dynamics of these systems. Marini et al. (2013) analyzed demographic time series data of I. typographus and T. formicarius in Sweden from 1995 to 2011, and showed that the provision of breeding material by storms was the principal trigger of outbreaks, with intraspecific competition as a density-dependent negative feedback. There was no clear influence of T. formicarius on the bark beetles' demography. In contrast, Turchin et al. (1999) provided a time series analysis of fluctuations in D. frontalis, which suggested that a delayed density-dependent factor dominates beetle dynamics. With a long-term predator-exclusion experiment, they explored the hypothesis that T. dubius could act as such a delayed density-dependent factor, and detected a delayed impact (possibly due to the often longer life cycles of predators than bark beetles), suggesting a significant role of T. dubius in the population dynamics of D. frontalis. The different results between these studies are striking, and may highlight two systems with quite different drivers. That is, *I. typographus* is strongly driven by a bottom-up force, i.e., the availability of suitable hosts (windfelled trees) when at an endemic level. In contrast, it is less clear whether bottom-up forces other than lightning-struck trees exert significant influences on *D. frontalis* (Hodges and Pickard, 1971; Coulson *et al.*, 1983). However, Friedenberg *et al.* (2008) and Martinson *et al.* (2013) have questioned Turchin *et al.*'s (1999) model. Another large-scale study is provided by Aukema *et al.* (2005b), who modeled populations of *T. dubius*, *Platysoma cylindrica* (Paykull), and *I. pini* in *P. resinosa* plantations during 2 years, and found evidence that predation exerts some density-dependent feedback.

5.2.2 Bark Beetle Behavior and Impact Mitigation of Natural Enemies

Several behavioral aspects of bark beetles may reduce the impact of natural enemies. Prolonged male residence in the galleries of *I. pini* can partly protect the eggs from predation (Reid and Roitberg, 1994). Increased *I. pini* densities can reduce the proportional impact of predation by *T. dubius* and *P. cylindrica*, suggesting that aggregation dilutes predation (Aukema and Raffa, 2004a). These findings indicate that predator dilution may be a viable benefit to aggregation. Additionally, *T. dubius* may attack disproportinately more responding males pioneer than responding males, and more males than females, suggesting that predators may stabilize bark beetle communication systems by selecting against cheating (only responding to pheromones rather than engaging in host searching) (Aukema and Raffa, 2004c).

5.2.3 Applications

Natural enemies have been used with limited or sometimes no success in a number of classical, augmentative or conservative biological control programs (reviewed in Kenis *et al.*, 2004). European natural enemies were introduced in North America against *S. multistriatus*, vector of Dutch elm disease, in New Zealand against *Hylastes ater* Payk., and in South Africa against *Orthotomicus erosus* (Wollaston). The only example of an entirely successful classical biological control program involves the mass production and release of *R. grandis* against *D. micans* in the Caucasus mountains of Georgia (Kobakhidze, 1965), France (Grégoire *et al.*, 1985), Great Britain (Fielding *et al.*, 1991), and Turkey (Alkan and Aksu, 1990)

5.3 Competitors

Many organisms compete with bark beetles for resources. Cerambycids such as *Monochamus* spp. also act as intraguild predators (Dodds *et al.*, 2001; Schoeller *et al.*, 2012), and exploit bark beetle semiochemicals as kairomones (Allison *et al.*, 2001). Sometimes, interspecific competitors can exert multiple effects. For example, *Ips* spp. are attracted to trees attacked by *Dendroctonus* and can both compete for resources and benefit predators that consume *Dendroctonus* (Boone *et al.*, 2008a; Martinson *et al.*, 2013).

5.4 Tritrophic Signaling

Natural enemies that arrive early in the colonization process of a newly attacked tree, including many predators, egglarval parasitoids, and adult parasitoids, exploit bark beetle aggregation pheromones. This can exert a strong pressure on the bark beetles, which may sometimes modify their own communication system to obtain partial escape. For example, *I. pini* prefers stereospecific ratios of ipsdienol that differ from stereospecific preferences of local predators attracted to ipsdienol (Raffa and Dahlsten, 1995). Furthermore, *I. pini* produces and responds to lanierone in the Great Lakes region, to which the predators are nonresponsive, even though predators in California, where *I. pini* does not produce lanierone, respond to this compound (Raffa *et al.*, 2007). These patterns suggest highly dynamic interactions.

Predators attacking multiple bark beetle prey have antennal receptor cells keyed to many pheromones produced by different prey. For example, T. formicarius has sensillae keyed to 22 bark beetle pheromone and conifer volatiles: (+) and (-)-ipsdienol; (S) and (R)-cis-verbenol; 2-methyl-3buten-2-ol; (-) and (+)-ipsenol; (-) and (+)-verbenone; (-) and (+)-trans-verbenol; amitinol; exo- and endobrevicomin; frontalin; (+)-lineatin; phenylethanol; (-) and (+)- α -pinene; myrcene; camphor; and pino-camphone (Tømmerås, 1985). Although receptive to many signals, some predators can learn to respond to one particular signal after exposure (Costa and Reeve, 2011). Early arrivers are also sensitive to signals indicating that mass attack has reached its end. Thanasimus undatulus (Say), Enoclerus sphegeus F., E. lecontei, and Lasconotus sp. are repelled by verbenone (Lindgren and Miller, 2002b). Late arrivers (larval ectoparasitoids) respond to odors produced by microbial symbionts (Sullivan and Berisford, 2004; Boone et al., 2008b).

6. POPULATION DYNAMICS

6.1 Diversity in Bark Beetle Population Dynamics

Like most insects, bark beetles have high reproductive potentials that provide the capability to undergo rapid, exponential population increase (Coulson, 1979; Økland and Bjørnstad, 2006; Marini *et al.*, 2013). However, also like most insects, their realized rates of reproductive increase are usually far below that potential. Despite the enormous diversity in bark beetle population dynamics among species, three overlapping groups can be distinguished (Raffa *et al.*, 1993; Lindgren and Raffa, 2013). In the first group, most species exhibit relatively stable population dynamics, with local densities rising and falling with resource availability, temperature, and other features of environmental quality. The range of these numerical fluctuations can be orders of magnitude, but the populations do not become self-driving. A second smaller group can exert some positive feedback, such that once populations have risen in response to a resource pulse or more favorable environment, positive density dependence can contribute to numerical increases while conditions remain highly favorable, Finally, a third and much smaller group undergoes dramatic shifts in its relationships with host plants after a critical stand-level population threshold has been surpassed. Once this threshold, below which population growth is constrained by host defenses, is surpassed, populations become "eruptive" and enter a new reactive norm. Populations only return to endemic dynamics after resource depletions, intolerable temperatures, or some combination thereof, reduces beetle numbers below the critical density threshold.

The first group is highly diverse, and includes species that feed on dead plants, dead parts of live plants, reproductive organs, roots, and lateral branches, among others. They also include insects that colonize the main stem, both gregarious species that are always associated with severely stressed plants, and solitary/parasitic species that colonize live but usually less vigorous hosts, most commonly on the basal stem. Solitary species can play important roles in maintaining populations of semieruptive and eruptive species (groups 2 and 3) during their endemic phases (Aukema et al., 2010; Smith et al., 2011). The second group includes gregarious species that colonize the main stems of both gymnosperms and angiosperms, and can kill stressed trees. These insects are broadly distributed worldwide, but overall, they show less diversity than the first group. This group includes a number of species that can be economically important pests when habitats are managed in fashions that stress or concentrate host trees. The third group, eruptive species, exerts the strongest effects on ecosystem processes. These insects can be considered true "ecosystem engineers" in that they exert major effects on forest structure, biodiversity, successional pathways, nutrient cycling, and geophysical processes (Romme et al., 1986; Kurz et al., 2008; Griffin et al., 2011; Kaiser et al., 2012). The widespread tree mortality over large spatial scales caused by eruptive bark beetles also exerts major feedbacks to other bark beetle species (i.e., groups 1 and 2), by providing large resource pulses that facilitate their reproduction (Flamm et al., 1989). Eruptive bark beetles show the lowest diversity, being gregarious colonizers of the main stems of conifers, restricted to the northern hemisphere, and mostly concentrated within North America. An important consideration in evaluating their population dynamics is that both positive and negative sources of feedback are always present, and thus net feedbacks are crucial.

6.2 Factors Affecting Survival, Development, and Reproduction: Sources of Positive and Negative Feedback behind Bimodality

Because the majority of research on bark beetles has been conducted during the eruptive phase of species capable of undergoing spatially synchronized outbreaks, it is easy to visualize a forest as one big salad bar. In fact, nothing could be further from the truth. Individual trees within a species show enormous variation in their resistance levels, even within a single age category and local population (Safranyik et al., 1975; Ruel et al., 1998; Rosner and Hanrup, 2004). Heterogeneity in tree defensive capacity arises from genetic, environmental, gene by environment, phenological, and ontogenetic contributions (Safranyik et al., 1975; Sturgeon and Mitton, 1986; Raffa et al., 2005; Roberds and Strom, 2006; Ott et al., 2011). The importance of this diversity becomes obscured during outbreaks (Boone et al., 2011), so models that are heavily informed by those relatively rare events must pool host type into a relatively homogeneous construct. Thus, generalized treatments of host availability and suitability have limited utility for understanding the more persistent condition of endemic population dynamics, or for understanding mechanisms by which populations transition from endemic to eruptive dynamics (Raffa et al., 2008; Björklund et al., 2009; Bleiker et al., 2014).

For purposes of analysis, it is common to compartmentalize the different factors affecting an insect's replacement rate. But in the case of bark beetles, some of the most important drivers, such as food availability, plant defense, intraspecific competition, and interspecific competition, are so tightly interwoven that it is more useful to emphasize their interactions and linkages (Lindgren and Raffa, 2013; Marini *et al.*, 2013). A conceptual illustration of how these factors interact at the tree level is presented in Figure 1.4.

Beetle populations are most commonly at low, endemic population densities (Figure 1.4 top). Trees that are highly defended pose a high risk of attack failure to host-seeking beetles (solid line), due to the multifaceted defense mechanisms described above (Section 3.2). Trees with low defense level pose little risk, so the likelihood of successful colonization is high. In trees that have already died from some other cause, host defenses become nearly zero. Such undefended trees, however, are also available to a wide diversity of other phloeophagous and xylophagous species, including other Scolytinae (Figure 1.1B), woodborers, and microorganisms (Stephen and Dahlsten, 1976; Safranyik et al., 1996; Wermelinger et al., 2002; Saint-Germain et al., 2007). Saprophytic Scolytinae are typically better competitors than tree-killing species (Poland and Borden, 1998a, b; Smith et al., 2011, Lindgren and Raffa, 2013)

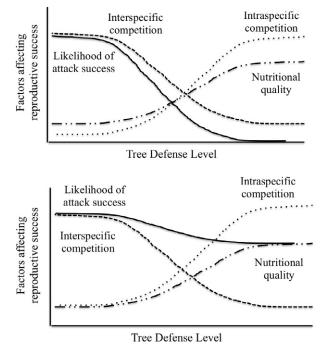


FIGURE 1.4 Opposing effects of tree defense level on multiple selective pressures on bark beetles. Top: Low population densities, which typify most generations of a species within an area. Trees with high defense pose a high risk of attack failure. However, trees with compromised defenses are available to other subcortical species that are superior competitors to tree-killing species. Stressed trees often have thinner phloem, and so are nutritionally inferior. When beetles colonize well-defended trees, they not only incur greater risk, but they experience greater intraspecific competition because the requisite mass attacks create crowding within a limited resource. Bottom: High population densities. The same general shapes of these relationships remain. However, the like-lihood that attacks on well-defended trees will succeed is high. The within-tree intraspecific competition curve rises somewhat, but only partially because the beetles' antiaggregation system limits the number of attackers. The optimal choice for a beetle depends on stand-level population density.

and some of the cerambycid woodborers are both competitors and predators of bark beetles (Dodds et al., 2001), while many of the saprogenic microorganisms are antagonistic to bark beetles (Paine et al., 1997; Six and Klepzig, 2004; Cardoza et al., 2006a). Consequently, interspecific competition tends to be very high in poorly defended trees, and comparatively lower when beetles attack welldefended trees (Figure 1.4 top, dashed line). Interspecific competition never totally disappears, because saprophages also exploit previously healthy hosts that are overcome by tree-killing bark beetles. In addition to harboring more interspecific competitors, highly stressed trees also tend to be less nutritionally suitable for the beetles' developing brood (Figure 1.4 top, dashed and dotted line). Trees experiencing drought, defoliation, age-related senescence, etc., often produce thinner phloem, i.e., the larval food base (Boone et al., 2011; Powell et al., 2012; Creeden et al., 2014). When beetles attempt to attack well-defended trees,

on the other hand, they not only incur higher risk, but their mechanism of overcoming resistance, mass attack, incurs higher intraspecific competition (Figure 1.4 top, dotted line). A tree's phloem is a finite resource, so each additional attacker depletes the resource available for brood development (Coulson, 1979; Raffa and Berryman, 1983; Anderbrandt, 1990; Robins and Reid, 1997). Beetles can partially limit this cost by producing anti-aggregation pheromones and ceasing production of aggregation pheromones, once tree defenses are exhausted (D.L. Wood, 1982; Borden, 1985; Keeling *et al.*, 2013).

When beetle populations are high (Figure 1.4 bottom), the same qualitative relationships hold, but the coefficients change. Most importantly, the likelihood of successful attack becomes much higher, and much less sensitive to host defense. Because enough beetles are available to elicit (Erbilgin et al., 2006) and conduct (Raffa and Berryman, 1983) mass attacks, colonization attempts are likely to succeed regardless of a tree's defensive capacity. The intraspecific competition curve can rise somewhat with increases in tree defense level, but this is again constrained by the beetle's sophisticated anti-aggregation pheromone system that nearly limits the number of attackers to that required to overcome defense. At some point, a tree can be so well defended that the number of beetles required to kill it is larger than the number of brood beetles that can develop in it. Beetles usually avoid such trees, but during the peak of intensive outbreaks and when these start to collapse, this relationship becomes apparent when beetles kill younger, smaller trees (Lindgren and Björklund, unpubl.).

The trade-offs between colonizing weak versus vigorous trees also have substantial higher-scale inputs. Trees undergoing acute stress due to lightning, root disease, and windthrow, for example, are relatively sparse in number across a landscape, yet are generally concentrated at highly localized spatial and temporal scales (Atkins, 1966; Coulson *et al.*, 1983; Smith *et al.*, 2011), which concentrates competition (Marini *et al.*, 2013). Further, tree-killing bark beetles can only utilize a host for one generation. Therefore, exploitable food resources are removed at each successful colonization event, which potentially leaves only healthier trees as an available, but not usually accessible, resource.

The importance of tree defense in bark beetle reproduction is somewhat of an enigma, in that its signature is mostly indirect. Although trees sometimes kill bark beetles directly (Figure 1.3), life tables usually show low withintree mortality attributable to host resistance (Berryman, 1973; Coulson, 1979; Amman, 1984). This is somewhat expected, of course, because herbivores evolve sophisticated sensory apparati and neuromuscular sequences for avoiding plants that would kill them and their brood. Additionally, pheromone-mediated mass attacks are not analogous to human-wave assaults in which the first lines are slaughtered: such behavior would be highly maladaptive at the level of individual selection, and would require levels of kin selection that are highly unlikely to operate in the field (Raffa, 2001). When high populations succeed, the early arrivers experience only relatively minor costs (Raffa and Berryman, 1983; Pureswaran et al., 2006; Latty and Reid, 2010). A better estimate of tree defense should incorporate the proportion of adults that emerge from brood trees, but do not encounter trees that elicit their entry behavior, before dying of other causes. When beetles are caged onto randomly selected trees within their host species and age range, for example, a sizable proportion will remain in their cage and die rather than enter (Raffa, 1988). Indeed, losses during host searching are high among bark beetles (Berryman, 1973, 1979; Pope et al., 1980; Safranyik et al., 2010). For example, Pope et al. (1980) estimated that even in the artificially homogeneous habitat structure of pine plantations, and even during outbreak conditions, 57% of emerging D. frontalis adults did not subsequently enter a new host, i.e., could not be accounted for by either new galleries or failed attacks. The proximate cause of death during host searching is not tree defense *per se* though, but rather is mostly energy depletion and predation (Rudinsky, 1962; Berryman, 1979; Gilbert and Grégoire, 2003).

Temperature is a major constraint and releaser on beetle populations (Régnière and Bentz, 2007; Trần et al., 2007; Jönsson et al., 2007; Powell and Bentz, 2009). Low winter temperatures can cause high mortality, and temperature is a major driver of beetle development rates (Bentz et al., 1991). In multivoltine species such as D. frontalis, temperature strongly influences the number of generations per year, and in species such as D. rufipennis and D. ponderosae, temperature regimes determine whether local populations are univoltine or semivoltine. Temperature-driven survival and development rates translate directly into how closely bark beetles can approach their reproductive potential. Interactions between bark beetles and temperature are highly complex, and include multiple developmental and survival thresholds, often facultative diapause, and variable patterns of cold hardening (Bentz and Mullins, 1999; Lombardero et al., 2000b; Hansen et al., 2001; Hansen and Bentz, 2003; Koštál et al., 2011; Inward et al., 2012.). These multiple reaction norms overlay regionally genotypic variation (Mock et al., 2007; Bentz et al., 2011). The result of this complexity is that beetle responses are highly plastic, and a high diversity of outcomes can arise from variable inputs. A key feature of this plasticity is the linkage between bark beetle development and the need to overcome tree defense. Some bark beetle species exhibit relatively synchronous emergence despite a broad range of initial and developmental conditions, a relationship termed "adaptive seasonality" (Bentz *et al.*, 1991; Logan and Bentz, 1999). In addition to affecting beetle development rates, temperature can influence the relative abundance of symbionts such as mites and fungi (Hofstetter *et al.*, 2007; Addison *et al.*, 2013), which feed back to beetle reproduction.

The importance of predators as mortality and potential regulating agents appears to vary among bark beetles. Predacious beetles and flies that feed on multiple life stages can be particularly important sources of mortality. These predators often exploit bark beetle aggregation pheromones, again creating linkages between bark beetles' need to overcome tree defenses and other sources of mortality. Perhaps the strongest case for predatory regulating treekilling bark beetle populations has been made for D. frontalis (Turchin et al., 1999), but subsequent analyses have not supported such a role (Friedenberg et al., 2008; Martinson et al., 2013). Birds, especially woodpeckers, are likewise important and ubiquitous mortality agents (Fayt et al., 2005). However, their roles are particularly difficult to quantify. A diversity of parasitoid species attack all stages of bark beetles (Linit and Stephen, 1983; Mills, 1991), and show sophisticated host location mechanisms, including responding to pheromones emitted by adults (Kudon and Berisford, 1981; Raffa et al., 2007) and microbes associated with larvae (Sullivan and Berisford, 2004; Boone et al., 2008b). Parasitoids can occasionally exert high mortality, but in general subcortical herbivores experience less parasitism than other insect guilds (Connor and Taverner, 1997). This presumably arises from the protection provided by the bark, and the energy and risk required to access hosts. Parasitism rates may be even further lowered in highly managed systems where nectar sources are reduced (Stephen and Browne, 2000). There is some evidence of density-dependent parasitism of some bark beetle species (Amman, 1984). However, to our knowledge, there are no bark beetles for which parasitoids have proven to be major population regulating agents.

Antagonistic microorganisms, including both pathogens and competitors, can likewise impose significant constraints on bark beetle reproduction. Gregarines and microsporidia can be among the most common pathogens, and can cause either mortality or sublethal effects such as reduced fecundity or dispersal ability. However, there is little evidence that they naturally exert enough mortality to be important regulating agents (Wegensteiner et al., 2010). The fungus O. minus can be highly detrimental to several species of bark beetles, and substantially reduce brood survival. The mechanisms are not entirely understood, but appear to include competition for saccharides (Wang et al., 2013) and reduction of immunocompetence (Shi et al., 2012). Opportunistic fungi such as Trichoderma and Aspergillus can also reduce brood production (Fox et al., 1992; Cardoza et al., 2006b).

6.3 Transitions from Endemic to Eruptive Dynamics

The major consequence of the above positive and negative feedbacks is that some bark beetle species exhibit bimodal population dynamics. That is, their within-tree and withinstand replacement rates show strong relationships to standlevel population density, but these relationships vary both quantitatively and qualitatively between different population phases (Figure 1.5). Within the endemic phase, replacement rates can be represented using standard density-dependence curves: populations increase until they reach a stable, or endemic, equilibrium (EnEq), and when they exceed that density, negative feedbacks, such as depletion of the stressed-tree pool, prevail and the population declines. Over time, populations fluctuate with increasing or decreasing habitat favorability. In general, the beetles' within-tree reproductive gains are offset by within-tree and within-stand losses. In bimodal systems, however, if a population somehow reaches a critical eruptive threshold density (ErT), it then enters a new regime in which positive density-dependent feedback again prevails, and above that density, the population increases exponentially. Bimodal dynamics have been observed in diverse types of organisms, including locusts, Lepidoptera, sawflies, and fish among others, but the underlying bottomup, lateral, and top-down mechanisms vary (Ricker, 1954; Southwood and Comins, 1976; Campbell and Sloan, 1977; Simpson et al., 1999; Larsson et al., 2000; Despland and Simpson, 2000, 2005; Dussutour et al., 2008).

For a bimodal model to be both credible and useful to our understanding, it must satisfy two conditions. First, there must be some mechanism by which a population can increase from EnEq to ErT. The paradox is that, by definition, a population higher than EnEq will decline. Second, there must be a validated mechanism that drives continuous positive feedback above ErT. In the case of bark beetles. there is a substantial body of research informing both questions: (1) Bark beetle populations can rise quickly due to increased winter or summer temperatures, which improve overwintering survival and reduce development time (Bentz et al., 1991; Safranyik and Carroll, 2006; Aukema et al., 2008; Powell and Bentz, 2009; Preisler et al., 2012; Régnière et al., 2012), area-wide stresses that increase resource availability and within-stand replacement rates (Hicke et al., 2006; Breshears et al., 2009; McDowell et al., 2011; Creeden et al., 2014; Hart et al., 2014), immigration that directly increases populations (Jackson et al., 2008; Aukema et al., 2008; Samarasekera et al., 2012; Simard et al., 2012). (2) Bark beetles have plastic host selection behaviors, which coupled with their ability to coordinate mass attacks, functionally expand their food supply in response to increasing beetle population density (Rudinsky, 1962; Berryman, 1981; Wallin and

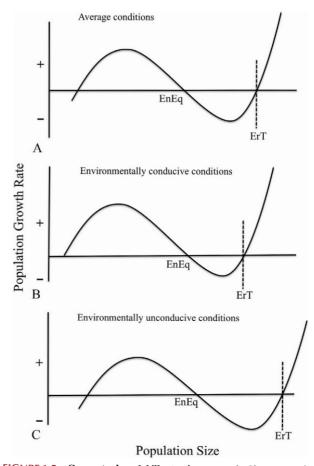


FIGURE 1.5 Conceptual model illustrating onset of self-perpetuating landscape-scale outbreaks based on underlying feedback structure. A high intrinsic rate of increase, coupled with negative density-dependence feedback, generates a classic parabolic relationship between population growth rate and population size. Past the endemic equilibrium (EnEq), any population increase results in population decline. However, the cooperative host procurement behavior of bark beetles generates a second zone of net positive feedback. If a population rises to the eruptive threshold (ErT), the beetle's relationship with its host changes, and defense is no longer a significant constraint. Under most conditions, populations do not bridge this gap. However, increased temperatures that reduce mortality and shorten development time, immigration, or a sudden widespread pulse of stressed trees such as during drought can raise the level to ErT. Once populations breach this threshold, a return of external drivers to their initial condition may not halt an outbreak. (A) Average stand conditions; (B) conditions favorable to bark beetles, such as high temperature or homogeneous mature stands narrow this gap, making transitions more likely; (C) suboptimal environmental conditions, such as cold temperature or stand heterogeneity, make transitions unlikely. For most bark beetle species, the gap from EnEq to ErT is essentially infinite, because they show relatively little density-dependent plasticity in host selection behavior. Redrawn from Raffa and Berryman (1986).

Raffa, 2004; Kausrud *et al.*, 2011a). The selection pressures on choices made by individual beetles change between lowand high-density conditions. Moreover, the initial conditions required to increase the population from EnEq to ErT are not necessarily required to maintain the population above ErT once that threshold has been breached (Raffa et al., 2008; Creeden et al., 2014)

Despite the potential of several single drivers to raise populations from EnEq to ErT, a combination of factors is more commonly required (Raffa *et al.*, in press). There are also many cases where outbreaks did not develop even when one or more of the above drivers were pronounced. The conditions most conducive to the development of outbreaks are a combination of: (1) amenable forest structure, specifically large, contiguous, relatively homogeneous, mature stands species; (2) high temperatures, which both benefit beetles directly and add to evapotranspiration stresses on trees; (3) region-wide stresses that reduce host defenses and cause a large number of trees to become abruptly and simultaneously accessible; and (4) reduced numbers of natural enemies, and an abundance of beneficial symbionts. An important feature of these constraints and drivers is how they interact. For example, a severe stress on trees can both make hosts available to an "eruptive" species, and also render them available to "secondary beetles" that can outcompete (conditions 3 and 4) the tree killers. Likewise, the rate at which populations increase in response to a temperature elevation (condition 2) or an environmental stress (condition 3) will be steeper in a more homogeneously than heterogeneously structured forest, and with larger than smaller trees. Similarly, the combination of symbiotic fungi (condition 4) varies with temperature (condition 2), and the local abundance of natural enemies (condition 4) varies with forest structure (condition 1). Overall, a rather uncommon set of conditions is required to facilitate the development of an outbreak at any particular time and place. However, at any one time, outbreaks are occurring somewhere in areas with suitable forest structure, composition, and weather.

The combination of these four conditions can be conceptualized as an "eruptive window" (Raffa et al., in press), in which each coordinate expands or contracts, such that the area determines the distance from EnEq to ErT in Figure 1.5. The relative importance of these four coordinates in determining that area varies from system to system. The strength of the various underlying constraints that typically constrain bark beetle populations, relative to their population growth potential, can be also seen in the responses of historically non-eruptive species when anthropogenic activities relax or remove their actions. Some of the most dramatic examples have occurred when beetle-fungal complexes were introduced into areas in which native trees had not coevolved, and thus the important natural constraint of host resistance was lacking. These include instances of transport from Eurasia to North America and vice versa. Other examples include habitat manipulations that homogenize species and age composition, thus facilitating host finding, or that fragment patches in ways that reduce tracking by predators. More globally, elevated temperatures caused by climate change have resulted in outbreaks.

Several empirical examples demonstrate the importance of interactions among key drivers. Outbreaks by D. rufi*pennis* in coastal Alaska can arise from warm temperatures that convert typically semivoltine to univoltine populations (Werner and Holsten, 1985; Berg et al., 2006). However, in central Alaska, univoltine populations are the norm, yet populations rarely undergo outbreaks. This is probably due in part to drier conditions in central Alaska that yield drier phloem, which favors competitors (Werner et al., 2006). Likewise, windstorms in Europe can release outbreaks by I. typographus (Marini et al., 2013), but large windstorms in the midwestern US do not typically release outbreaks by D. rufipennis, probably because of the high tree species diversity and associated high predator and competitor abundances there (Gandhi et al., 2009; Raffa et al., in press). Furthermore, the effects of stress on tree defense can be complex, with severe water deficit reducing resistance, but moderate water stress resulting in increased constitutive but decreased induced levels (Lewinsohn et al., 1993; Lombardero et al., 2000a).

Comparisons among systems, locations, and seasons can be further developed within the conceptual model shown in Figure 1.5. When conditions for beetle reproduction are conducive (Figure 1.5A), the distance between the population size thresholds, EnEq and ErT, decreases (Figure 1.5B), and when they are less conducive this distance increases (Figure 1.5C). For example, at latitudes or elevations where temperatures are low, in forests that are sufficiently diverse, or in stands where the trees are too young to support high population densities, this gap becomes insurmountable. Similarly, many bark beetle species do not exhibit a high degree of plasticity in host selection behavior relative to defense physiology, so the distance between EnEq and ErT is essentially infinite. Some examples in which high initial populations increase in response to severe environmental stress but are not followed by sustained positive feedback include Ips confusus (LeConte) and *I. pini* following drought (Raffa et al., 2008; Aukema et al., 2010), and I. grandicollis following defoliation (Wallin and Raffa, 2001).

The support for bimodality of bark beetle populations arises from five complementary sources. The first is observation. Records by a number of early forest entomologists depict outbreak populations as being not only numerically but also dynamically different from endemic populations (Keen, 1938; Beal, 1939; Evenden *et al.*, 1943; Schwerdfeger, 1955; Zwölfer, 1957; Thalenhorst, 1958; Rudinsky, 1962; Atkins, 1966). Perhaps the most explicit statements of a link between individual- and populationlevel behavior are those of Keen (1938): "Endemic populations select weaker, less vigorous trees for attack, but no such selection is apparent during epidemic conditions," and Beal (1939): "When the Black Hills beetle is not numerous it breeds in weakened trees or those injured by lightning or in some other way...During outbreaks this insects attacks vigorous healthy trees...and shows a slight preference for the more vigorous, rapidly growing trees." A second line of support comes from theoretical, first-principles arguments (Berryman, 1979, 1981), which adapted similar relationships from other outbreak species (Southwood and Comins, 1976; Campbell and Sloan, 1977), extinction principles (Allee, 1949), and sustainable resource models (Ricker, 1954). Third, simulation models founded on the underlying assumptions of threshold-based bimodality have generated behaviors consistent with field observations (Økland and Bjørnstad, 2006; Kausrud et al., 2011b). Fourth, analyses of standlevel (Mawby et al., 1989; MacQuarrie and Cooke, 2011; Martinson et al., 2013), and within-tree (Berryman, 1974; Robins and Reid, 1997; Raffa, 2001) population replacement curves have demonstrated zones dominated by negative and positive density dependence, in agreement with historical data. Fifth, manipulative experiments testing the underlying mechanisms of positive feedback, the efficacy and individual benefit of cooperative attack, and the adaptive plasticity of host selection behavior have validated these processes (Raffa and Berryman, 1983; Lewis and Lindgren, 2002; Wallin and Raffa, 2004).

Two other features of the dynamic relationships illustrated in Figure 1.5 occur at the extremes. At very low population sizes, the within-tree Allee effect (Raffa and Berryman, 1983) can extend to stand-level extinction (Friedenberg *et al.*, 2007). At the other extreme, populations can collapse due to resource depletion, cold temperatures, or both (not shown).

Threshold-based relationships pose special challenges to research on bark beetles. First, the intervals between EnEq and ErT are transient, highly unstable states, so populations rapidly jump to either condition, and thus are difficult to measure. One might conceptualize them similarly as we envision short-lived free radicals in chemical reactions. Second, the key transitions occur at very low stand-level densities, which are below detection by aerial tree-mortality surveys (Boone et al., 2011). Unfortunately, the available methods for studying such low-density populations are limited, costly, statistically challenging, and professionally risky. Third, key mechanisms that restrict populations at low densities may be unimportant at high densities. In systems characterized by thresholds at multiple levels of scale, there is often no correlation between key drivers and emergent patterns (Raffa et al., 2008), which impedes post-hoc analyses.

7. ROLES IN ECOLOGICAL PROCESSES AND SOCIOECONOMIC IMPACTS

7.1 Ecological Processes

Progar et al. (2009) and Müller et al. (2008) describe bark beetle activity as vital at many scales. Bark beetles

influence forest regeneration by killing mature trees, thus creating gaps in the forest, which are beneficial to many species of wildlife. They also promote variability in tree sizes and ages, which increases forest and stand resiliency (Harvey *et al.*, 2013). In some cases, bark beetle outbreaks were found to increase forest fire risk (Bigler *et al.*, 2005), while in others they appear to lower fire risk (DeRose and Long, 2009) or have no measurable effect. Each of these processes is scale dependent.

The D. ponderosae outbreak in western North America provides a useful illustration of how profoundly bark beetles can affect forest ecosystem services. Costanza et al. (1997) list 17 ecosystem services provided by forests that could be affected by bark beetle outbreaks: gas regulation, climate regulation, disturbance regulation, water regulation, water supply, erosion control and sediment retention, soil formation, nutrient cycling, waste treatment, pollination, biological control, refugia, food production, raw materials, genetic resources, recreation and cultural services. Embrey et al. (2012) present a comprehensive review of ecosystem services that have been affected in the US and Canada by the D. ponderosae outbreak. Among these, the regulating and supporting services have been damaged, lowering the capacity of affected forests to regulate air and water quality and water flows, with increased water yields in the spring and shortage in the summer, because of a change in the capacity to receive snowmelt. Increased water runoff alters nutrient cycling and increases erosion, and water quality is threatened. The forest has also turned from a carbon sink to a source, at least prior to understory regeneration. Kurz et al. (2008) estimate that "the cumulative impact of the beetle outbreak in the affected region during 2000-2020 will be 270 megatonnes (Mt) carbon (or 36 g carbon $m^{-2} yr^{-1}$ on average over 374,000 km² of forest)." In addition, the provisioning and cultural services, the commodities and immaterial services obtained from the forest are also jeopardized by insect damage. Products such as timber, firewood and pulp, and additional services such as cultural, aesthetic, and touristic values are being diminished. In the area of Davos, Switzerland, Bebi et al. (2012) examined the potential impact of natural disturbances such as fire or insect pests, and identified five ecosystem services that could be severely impacted: avalanche protection, recreation, CO₂ sequestration and storage, habitats of an endangered grouse (Tetrao urogallus L.), and timber production.

7.2 Socioeconomic Impacts

Socioeconomic impacts beyond lost timber values are difficult to calculate and require further attention. We provide below a brief summary of analyses addressing this topic. Costanza *et al.* (1997) estimated the value of annual ecosystem services offered by different biomes, including the temperate/boreal forests (Table 1.3). The global yearly

Cost 1994 (US\$ ha ⁻¹ yr ⁻¹)
88
0
10
87
4
50
25
36
2
302

 TABLE 1.3 Ecosystem Services Provided by the Temperate/Boreal Forests (Data from Costanza et al. 1997)

value of these services provided by temperate/boreal forests amounts to US\$63.6 billion. These figures were calculated based on the "willingness-to-pay" for each service. Krieger (2001) proposed an analysis of ecosystem services provided by the forests in each of the US regions. He proposed a summary description of the various local indicators used to calculate values, when possible and relevant, for watershed services (water quantity; water quality; soil stabilization; air quality; climate regulation and carbon sequestration; biological diversity); recreation (economic impact; wilderness recreation; hunting and fishing; nontimber products); and cultural values (aesthetic and passive use; endangered species; cultural heritage).

The economic impact of timber loss in British Columbia directly resulted in the loss of 27,000 jobs (Abbott et al., 2008). Price et al. (2010) applied hedonic analysis to the assessment of changes in property value after the mountain pine beetle epidemics. They found that property values declined by \$648, \$43, and \$17, respectively, for every tree killed by mountain pine beetle infestations within a 0.1, 0.5, and 1.0 km buffer. Embrey et al. (2012) discussed the health impacts of the North American Rocky Mountain pine beetle outbreak. They included multiple factors, such as the direct and indirect effects of forest fire (although the extent to which bark beetle outbreaks predispose forests to fire is a matter of contention), quality losses in water supplies (also with possible long-range impact), consequences of property losses, and unemployment. Rittmaster et al. (2006) constructed an empirical air dispersion model to estimate the concentration of fine smoke particulate matter produced by a fire in Chisholm, Alberta, and used benefit transfer methods to estimate health impacts. The economic impacts were high, second only to timber losses. Similarly, water quality is likely to be affected by insect damage, as deforestation-generated runoffs can translate into increased water turbidity, contamination with heavy metals, etc. Recent explosions in two sawmills in north-central British Columbia, which caused the death of four sawmill workers and severe injuries to many more, as well as the prolonged loss of work for other employees due to the destruction of the mills, was blamed in part on extremely dry sawdust generated from processing beetle-killed timber (Franck, 2012).

The management challenge to addressing bark beetles is essentially a matter of favoring the natural processes that promote their ecological services, while judiciously minimizing the socioeconomic costs they exert. For those species that can be locally damaging, either acutely or chronically, but do not undergo self-perpetuating outbreaks driven by positive feedback, desired results can often be attained by minimizing predisposing factors or reducing populations after environmental stresses raised them. For those species capable of landscape-scale outbreaks, management should emphasize keeping populations from surpassing the eruptive threshold. In all cases, however, it is essential to have clear and consistent management objectives. This poses a paradox, however: judicious human interactions with complex, large-scale, persistent systems such as forest biomes require consistency and integration over large scales of time and space, yet our sociopolitical institutions do the opposite (Chapter 15).

7.3 Invasive Species

The importance of effective plant defense can be readily seen during the initial stages of interaction between exotic organisms and novel hosts, i.e., new interactions where no co-evolutionary selection has been acting on the respective genomes. In such situations, large numbers of host trees may be killed by insects not known to cause mortality in their native range (Yan et al., 2005; Poland and McCullough, 2006). For example, 5 years after D. valens was first detected in China, the beetle had spread over half a million hectares, killing 10 million Pinus tabuliformis Carrière (Yan et al., 2005). Earlier, even more dramatic examples include S. multistriatus in North America. In some cases, introduced bark beetles may establish new associations with native phytopathogens, or introduced phytopathogens may establish new associations with native bark beetles. Similarly, high levels of mortality may result when native organisms encounter naïve hosts because of range expansion (Cudmore et al., 2010). Extremely high populations of D. ponderosae in British Columbia have resulted in almost 100% mortality of lodgepole pine of susceptible host size class in many stands. In these examples, the population of the attacking insect increases rapidly, with dire consequences for the host plant populations and hence to local economies.

8 CONCLUSIONS

- 1. Bark beetles show a high diversity in their life histories. However, they also show some generalities arising from their reproduction within plant parts. These generalities include sophisticated host location systems, morphological adaptations facilitating tunneling, advanced communication systems, and close associations with microbial symbionts.
- 2. Life history strategies can be monogamous or polygamous with regard to mating, and solitary or gregarious with regard to intraspecific interactions. The gender responsible for host plant selection relates to mating strategy. The levels of parental care range from gallery maintenance in many tribes to eusociality in some ambrosia beetles.
- 3. Interactions with host plants vary markedly in terms of host species range, plant part, and physiological condition. Bark beetles are associated with a broad taxonomic range of plants, especially woody, perennial species. The tissues colonized by bark beetles are relatively poor in nutritional content for species that develop in roots, branches, and stems, and higher for species that develop in reproductive parts. The highest overall diversity of bark beetles is in tropical biomes.
- 4. Bark beetle species vary in the physiological condition of trees they colonize. Most species colonize dead plants or dead parts of plants. Some colonize trees that have been stressed by biotic or abiotic agents. A very few can colonize healthy trees. The last group exerts the strongest influences on ecosystem dynamics, and likewise poses the most serious challenges to natural resource management.
- 5. Bark beetles engage in sophisticated chemical signaling. Their pheromones serve to attract mates, and additional functions vary with their host-plant relationships. Some species use aggregation pheromones for cooperative resource procurement, by jointly overcoming tree defenses. Living trees pose formidable defenses that are multimodal, integrated, inducible, and capable of resisting attacks by individual or small numbers of beetles. Scolytine pheromones also incorporate plant chemicals, as precursors and/or synergists, into multicomponent signals.
- 6. A broad array of microbial symbionts, particularly fungi and bacteria, are associated with bark beetles. There is enormous diversity in their functional roles, including casual associations, antagonists, mycangial fungi transported in specialized structures, and ambrosia fungi that are actively gardened by the beetles. The fidelity of association ranges from incidental to obligatory, and in some cases there may be functional redundancy or substitutability. The benefits to beetles include assistance in procuring nutrients

from phloem, a direct nutritional substrate, and assistance in overcoming tree defenses through detoxification of phytoalexins, among others. There are pronounced interactions among these symbionts, with outcomes mediated by host–plant chemistry, other phoretic organisms such as mites and nematodes, and temperature.

- 7. A wide diversity of predators, competitors, and parasites exploit bark beetles. Many of these exploit chemical signals associated with the beetles. Insect predators include several families of beetles and flies, and these, along with parasitoids of adult and egg stages, are often attracted to scolytine aggregation pheromones. Parasitoids of later stages are often attracted to volatiles emanating from the beetles' symbionts and deteriorating host plants. Despite the high diversity of predators and parasites affecting bark beetles, their habitat poses substantial physical protection that exerts substantial costs and challenges to organisms that exploit them. Thus, the effects of these natural enemies on bark beetle population dynamics are often limited.
- 8. Populations of most bark beetles in their native habitat tend to rise and fall with resource availability and weather. Because most species occupy a resource that is highly ephemeral in space and time, and can be utilized for only a limited duration, population increases incur substantial negative feedback. A few species, however, undergo intermittent landscape-scale population eruptions interspaced between much more extensive endemic periods. Populations of these species experience both the negative feedbacks of resource depletion, and also the positive feedbacks of increased resource availability driven by larger population size. The underlying mechanisms are driven by the cooperative behavior of mass attack and flexible, density-dependent host selection strategies. Critical thresholds, that operate at multiple levels of scale, and cross-scale interactions, govern these dynamics. Factors such as elevated temperature, drought, widespread environmental disturbance or immigration are needed for populations to surpass an eruptive threshold, and often multiple factors are required.
- **9.** Bark beetles play important roles in ecosystem processing. These include nutrient cycling, decomposition, enhancing both animal and vegetative biodiversity, stand thinning, gap formation, and stand replacement depending on species. The eruptive species also have substantial influences on soil, hydrology, albedo, carbon sequestration, and other disturbance regimes. The landscape-transforming species are primarily associated with conifer biomes in northern temperate regions. These species exert substantial socioeconomic impacts.

10. Human activities have greatly magnified the reproductive success, and hence socioeconomic impacts of some bark beetles. These activities include transport of beetles and their symbionts to new regions, in which local trees have not evolved effective defenses; manipulation of the landscape in manners that reduce the heterogeneity of forest habitats or inhibit the success or dispersal of natural enemies; and climatic changes, specifically elevated temperatures that reduce overwintering mortality, accelerate beetle development and add to evapotranspiration stress on trees, and severe drought, which compromises tree defenses. Climate changes are resulting in both increased frequency and magnitude of outbreaks within historical ranges, and range expansions into new areas where trees lack coevolutionary adaptation.

ACKNOWLEDGMENTS

Helpful reviews of various portions of this manuscript were provided by Kier Klepzig, USDA Forest Service, and Patrick Tobin, USDA Forest Service.

REFERENCES

- Abbott, B., Stennes, B., van Kooten, C.G., 2008. An economic analysis of mountain pine beetle impacts in a global context. Resource Economics and Policy Analysis (REPA) Research Group, Dept of Economics, University of Victoria, Victoria, BC, Canada.
- Adams, A.S., Six, D.L., Adams, S.M., Holben, W.E., 2008. *In vitro* interactions between yeasts and bacteria and the fungal symbionts of the mountain pine beetle (*Dendroctonus ponderosae*). Microb. Ecol. 56, 460–466.
- Adams, A.S., Currie, C.R., Cardoza, Y., Klepzig, K.D., Raffa, K.F., 2009. Effects of symbiotic bacteria and tree chemistry on the growth and reproduction of bark beetle fungal symbionts. Can. J. For. Res. 39, 1133–1147.
- Adams, A.S., Adams, S.M., Currie, C.R., Gillette, N.E., Raffa, K.F., 2010. Geographic variation in bacterial communities associated with the red turpentine beetle (Coleoptera, Curculionidae). Environ. Entomol. 39, 406–414.
- Adams, A.S., Boone, C.K., Bohlmann, J., Raffa, K.F., 2011. Responses of bark beetle-associated bacteria to host monoterpenes and their relationship to insect life histories. J. Chem. Ecol. 37, 808–817.
- Adams, A.S., Aylward, F., Adams, S.M., Erbilgin, N., Aukema, B.H., Currie, C.R., et al., 2013. Metagenome of bacterial communities associated with mountain pine beetles and their host trees. Appl. Environ. Microbiol. 79, 3468–3475.
- Addison, A.L., Powell, J.A., Six, D.L., Moore, M., Bentz, B.J., 2013. The role of temperature variability in stabilizing the mountain pine beetlefungus mutualism. J. Theor. Biol. 335, 40–50.
- Ainslie, B., Jackson, P.L., 2011. Investigation into mountain pine beetle above-canopy dispersion using weather radar and an atmospheric dispersion model. Aerobiology 27, 51–65.
- Alamouti, S.M., Wang, V., DiGuistini, S., Six, D.L., Bohlmann, J., Hamelin, R.C., Feau, N., Breuil, C., 2011. Gene genealogies reveal cryptic species and host preferences for the pine fungal pathogen *Grosmannia clavigera*. Mol. Ecol. 20, 2581–2602.

- Alkan, S., Aksu, Y., 1990. Research on rearing techniques for *Rhizophagus grandis* Gyll. (Coleoptera, Rhizophagidae). Proceedings of the Second Turkish National Congress of Biological Control, 173–179.
- Allee, W.C., 1949. Group survival value for *Philodina roseola*, a rotifer. Ecology 30, 395–397.
- Allison, J.D., Borden, J.H., McIntosh, R.L., deGroot, P., Gries, R., 2001. Kairomonal response by four *Monochamus* species (Coleoptera: Cerambycidae) to bark beetle pheromones. J. Chem. Ecol. 27, 633–646.
- Alonso-Zarazaga, M.A., Lyal, C.H.C., 2009. A catalogue of family and genus group names in Scolytinae and Platypodinae with nomenclatural remarks (Coleoptera: Curculionidae). Zootaxa 2258, 1–134.
- Amman, G.D., 1972. Mountain pine beetle brood production in relation to thickness of lodgepole pine phloem. Econ. Entomol. 65, 138–140.
- Amman, G.D., 1984. Mountain pine beetle (Coleoptera: Scolytidae) mortality in three types of infestations. Environ. Entomol. 13, 184–191.
- Anderbrant, O., 1990. Gallery construction and oviposition of the bark beetle *Ips typographus* (Coleoptera: Scolytidae) at different breeding densities. Econ. Entomol. 15, 1–8.
- Anderbrant, O., Schlyter, F., Löfqvist, J., 1988. Dynamics of tree attack in the bark beetle *Ips typographus* under semi-epidemic conditions. In: Payne, T.L., Saarenmaa, H. (Eds.), Integrated Control of Scolytid Bark Beetles. Proceedings of the IUFRO Working Party and 17th International Congress of Entomology Symposium, Vancouver, BC, Canada, pp. 35–51, July 4, 1988.
- Atkins, M.D., 1966. Behavioural variation among scolytids in relation to habitat. Can. Entomol. 98, 285–288.
- Aukema, B.H., Raffa, K.F., 2000. Chemically mediated predator-free space: herbivores can synergize intraspecific communication without increasing risk of predation. J. Chem. Ecol. 26, 1923–1939.
- Aukema, B.H., Raffa, K.F., 2002. Relative effects of exophytic predation, endophytic predation, and intraspecific competition on a subcortical herbivore: consequences to the reproduction of *Ips pini* and *Thanasimus dubius*. Oecologia 133, 483–491.
- Aukema, B.H., Raffa, K.F., 2004a. Does aggregation benefit bark beetles by diluting predation? Links between a group-colonisation strategy and the absence of emergent multiple predator effects. Ecol. Entomol. 29, 129–138.
- Aukema, B.H., Raffa, K.F., 2004b. Behavior of adult and larval *Platysoma cylindrica* (Coleoptera: Histeridae) and larval *Medetera bistriata* (Diptera: Dolichopodidae) during subcortical predation of *Ips pini* (Coleoptera: Scolytidae). J. Insect Behav. 17, 115–128.
- Aukema, B.H., Raffa, K.F., 2004c. Gender- and sequence-dependent predation within group colonizers of defended plants: a constraint on cheating among bark beetles? Oecologia 138, 253–258.
- Aukema, B.H., Werner, R.A., Haberkern, K.E., Illman, B.L., Clayton, M.K., Raffa, K.F., 2005a. Quantifying sources of variation in the frequency of fungi associated with spruce beetles: implications for hypothesis testing and sampling methodology in bark beetle–symbiont relationships. For. Ecol. Manage. 217, 187–202.
- Aukema, B.H., Clayton, M.K., Raffa, K.F., 2005b. Modeling flight activity and population dynamics of the pine engraver, *Ips pini*, in the Great Lakes region: effects of weather and predators over short time scales. Pop. Ecol. 47, 61–69.
- Aukema, B.H., Carroll, A.L., Zheng, Y., Zhu, J., Raffa, K.F., Moore, R.D., et al., 2008. Movement of outbreak populations of mountain pine beetle: influence of spatiotemporal patterns and climate. Ecography 31, 348–358.
- Aukema, B.H., Zhu, J., Moeller, J., Rasmussen, J., Raffa, K.F., 2010. Interactions between below- and above-ground herbivores drive a forest decline and gap-forming syndrome. For. Ecol. Manage. 259, 374–382.

- Ayres, M.P., Wilkens, R.T., Ruel, J.J., Vallery, E., 2000. Fungal relationships and the nitrogen budget of phloem-feeding bark beetles (Coleoptera: Scolytidae). Ecology 81, 2198–2210.
- Baisier, M., Grégoire, J.-C., 1988. Factors influencing oviposition in *Rhizophagus grandis* (Coleoptera: Rhizophagidae), specific predator of the bark beetle *Dendroctonus micans* (Coleoptera: Scolytidae. Med. Fac. Landbouww. Rijksuniv. Gent 53 (3a), 1159–1167.
- Baisier, M., Deneubourg, J.-L., Grégoire, J.-C., 1984. Death due to interaction between *Rhizophagus grandis* larvae. A theoretical and experimental evaluation. In: Grégoire, J.-C., Pasteels, J.M. (Eds.), Proceedings of the EEC Seminar on the Biological Control of Bark Beetles (*Dendroctonus micans*). Brussels, Belgium, pp. 134–139.
- Baisier, M., Grégoire, J.-C., Delinte, K., Bonnard, O., 1988. Oviposition stimuli for *Rhizophagus grandis*, predator of *Dendroctonus micans*: the role of spruce monoterpene derivatives. In: Mattson, W.J., Lévieux, J., Bernard-Dagan, C. (Eds.), Mechanisms of Woody Plant Defenses Against Insects. Springer Verlag, New York, pp. 355–364.
- Barr, B.A., 1969. Sound production in Scolytidae (Coleoptera) with emphasis on the genus *Ips.* Can. Entomol. 101, 636–672.
- Barson, G., 1977. Laboratory evaluation of *Beauveria bassiana* as a pathogen of the larval stage of the large elm bark beetle, *Scolytus scolytus*. J. Invertebr. Pathol. 29, 361–366.
- Batra, L.R., 1966. Ambrosia fungi: extent of specificity to ambrosia beetles. Science 153, 193–195.
- Beal, J.A., 1939. The Black Hills beetle: a serious enemy of rocky mountain pines. USDA Farmer's Bulletin 1864.
- Beaver, R.A., 1966a. The biology and immature stages of *Entedon leuco-gramma* (Ratzeburg) (Hymenoptera: Eulophidae), a parasite of bark beetles. Proceedings of the Royal Entomological Society, Series A 41, 37–41.
- Beaver, R.A., 1966b. The biology and immature stages of two species of *Medetera* (Diptera: Dolichopodidae) associated with the bark beetle *Scolytus scolytus* (F.). Proceedings of the Royal Entomological Society, Series A 41, 145–154.
- Bebi, P., Teich, M., Hagedorn, F., Zurbriggen, N., Brunner, S.H., Grêt-Regamey, A., 2012. Veränderung von Wald und Waldleistungen in der Landschaft Davos im Zuge des Klimawandels. Schweiz. Z. Forstwes. 163, 493–501.
- Bentz, B.J., Mullins, D.E., 1999. Ecology of mountain pine beetle (Coleoptera: Scolytidae) cold hardening in the Intermountain West. Environ. Entomol. 28, 577–587.
- Bentz, B.J., Logan, J.A., Amman, G.D., 1991. Temperature-dependent development of the mountain pine beetle (Coleoptera: Scolytidae) and simulation of its phenology. Can. Entomol. 123, 1083–1094.
- Bentz, B.J., Bracewell, R.R., Mock, K.E., Pfrender, M.E., 2011. Genetic architecture and phenotypic plasticity of thermally-regulated traits in an eruptive species, *Dendroctonus ponderosae*. Evol. Ecol. 25, 1269–1288.
- Berg, E.E., Henry, J.D., Fastie, C.L., De Volder, A.D., Matsuoka, S.M., 2006. Spruce beetle outbreaks on the Kenai Peninsula, Alaska, and Kluane National Park and Reserve, Yukon Territory: relationship to summer temperatures and regional differences in disturbance regimes. For. Ecol. Manage. 227, 219–232.
- Berisford, C.W., 1980. Natural enemies and associated organisms. In: Thatcher, R.C., Searl, J.L., Hertel, G.D., Coster, J.E. (Eds.), The Southern Pine Beetle, pp. 31–52, USDA, Forest Service, Science and Education Administration Technical Bulletin 1631.
- Berryman, A.A., 1972. Resistance of conifers to invasion by bark beetle fungus associations. BioScience 22, 598–602.

- Berryman, A.A., 1973. Population dynamics of the fir engraver, *Scolytus ventralis* (Coleoptera: Scolytidae). I. Analysis of population behavior and survival from 1964 to 1971. Can. Entomol. 105, 1465–1488.
- Berryman, A.A., 1974. Dynamics of bark beetle populations: towards a general productivity model. Environ. Entomol. 3, 579–585.
- Berryman, A.A., 1979. Dynamics of bark beetle populations: analysis of dispersal and redistribution. Bull. Swiss Entomol. Soc. 52, 227–234.
- Berryman, A.A., 1981. Population Systems: A General Introduction. Plenum Press, New York.
- Biedermann, P.H.W., Taborsky, M., 2011. Larval helpers and age polyethism in ambrosia beetles. Proc. Natl. Acad. Sci. U. S. A. 108, 17064–17069.
- Bigler, C., Kulakowski, D., Veblen, T.T., 2005. Multiple disturbance interactions and drought influence fire severity in Rocky Mountain subalpine forests. Ecology 86, 3018–3029.
- Birch, M.C., Light, D.M., Wood, D.L., Browne, L.E., Silverstein, R.M., Bergot, B.J., et al., 1980. Pheromonal attraction and allomonal interruption of *Ips pini* in California by the two enantiomers of ipsdienol. J. Chem. Ecol. 6, 703–717.
- Björklund, N., Lindgren, B.S., Shore, T.L., Cudmore, T., 2009. Can predicted mountain pine beetle net production be used to improve stand prioritization for management? For. Ecol. Manage. 257, 233–237.
- Bleiker, K.P., Six, D.L., 2007. Dietary benefits of fungal associates to an eruptive herbivore: potential implications of multiple associates on host population dynamics. Environ. Entomol. 36, 1384–1396.
- Bleiker, K.P., Heron, R.J., Braithwaite, E.C., Smith, G.D., 2013. Preemergence mating in the mass-attacking bark beetle, *Dendroctonus ponderosae* (Coleoptera: Curculionidae). Can. Entomol. 145, 12–19.
- Bleiker, K.P., O'Brien, M.R., Smith, G.D., Carroll, A.L., 2014. Characterization of attacks made by the mountain pine beetle (Coleoptera: Curculionidae) during its endemic population phase. Can. Entomol. 146, 271–284.
- Blomquist, G.J., Figueroa-Teran, R., Aw, M., Song, M., Gorzalski, A., Abbott, N.L., et al., 2010. Pheromone production in bark beetles. Insect Biochem. Mol. Biol. 40, 699–712.
- Blumberg, D., Kehat, M., 1982. Biological studies of the date stone beetle, *Coccotrypes dactyliperda*. Phytoparasitica 10, 73–78.
- Bohlmann, J., Gershenzon, J., 2009. Old substrates for new enzymes of terpenoid biosynthesis. Proc. Natl. Acad. Sci. U. S. A. 106, 10402–10403.
- Bonnot, T.W., Millspaugh, J.J., Rumble, M.A., 2009. Multi-scale nest-site selection by black-backed woodpeckers in outbreaks of mountain pine beetles. For. Ecol. Manage. 259, 220–228.
- Boone, C.K., Six, D.L., Raffa, K.F., 2008a. The enemy of my enemy is still my enemy: competitors add to predator load of a tree-killing bark beetle. Agric. For. Entomol. 10, 411–421.
- Boone, C.K., Six, D.L., Zheng, Y., Raffa, K.F., 2008b. Exploitation of microbial symbionts of bark beetles by parasitoids and dipteran predators. Environ. Entomol. 37, 150–161.
- Boone, C.K., Aukema, B.H., Bohlmann, J., Carroll, A.L., Raffa, K.F., 2011. Efficacy of tree defense physiology varies with bark beetle population density: a basis for positive feedback in eruptive species. Can. J. For. Res. 41, 1174–1188.
- Boone, C.K., Adams, A.S., Bohlmann, J., Keefover-Ring, K., Mapes, A.C., Raffa, K.F., 2013. Bacteria associated with a tree-killing insect reduce concentrations of plant defense compounds. J. Chem. Ecol. 39, 1003–1006.
- Borden, J.H., 1985. Aggregation pheromones. In: Kerkut, G.A., Gilbert, L. I. (Eds.), Comprehensive Insect Physiology, Biochemistry, and Pharmacology, Vol. 9. Pergamon Press, Oxford, pp. 257–285.

- Borden, J.H., 1988. The striped ambrosia beetle. In: Berryman, A.A. (Ed.), Population Dynamics of Forest Insects. Plenum, New York, pp. 579–596.
- Borden, J.H., Handley, J.R., Johnston, B.D., MacConnell, J.G., Silverstein, R.M., Slessor, K.N., et al., 1979. Synthesis and field testing of 4,6,6,-lineatin, the aggregation pheromone of *Trypodendron lineatum* (Coleoptera: Scolytidae). J. Chem. Ecol. 5, 681–689.
- Borden, J.H., Handley, J.R., McLean, J.A., Silverstein, R.M., Chong, L., Slessor, K.N., et al., 1980. Enantiomer-based specificity in pheromone communication by two sympatric *Gnathotrichus* species (Coleoptera: Scolytidae). J. Chem. Ecol. 6, 445–456.
- Borden, J.H., King, C.J., Lindgren, B.S., Chong, L., Gray, D.R., Oehlschlager, A.C., et al., 1982. Variation in response of *Trypodendron lineatum* from two continents to semiochemicals and trap form. Environ. Entomol. 11, 403–408.
- Borden, J.H., Hunt, D.W.A., Miller, D.R., Slessor, K.N., 1986. Orientation in forest Coleoptera: An uncertain outcome of responses by individual beetles to variable stimuli. In: Payne, T.L., Birch, M.C., Kennedy, C.E. J. (Eds.), Mechanisms in Insect Olfaction. Clarendon Press, Oxford, pp. 97–109.
- Borden, J.H., Devlin, D.R., Miller, D.R., 1992. Synomones of two sympatric species deter attack by the pine engraver, *Ips pini* (Coleoptera: Scolytidae). Can. J. For. Res. 22, 381–387.
- Borg, T.K., Norris, D.M., 1969. Feeding responses by *Hylurgopinus rufipes* to combined chemical and physical stimuli. Ann. Entomol. Soc. Am. 62, 730–733.
- Brand, J.M., Bracke, J.W., Markovetz, A., 1975. Production of verbenol pheromone by a bacterium isolated from bark beetles. Nature 254, 136–137.
- Brand, J.M., Bracke, J.W., Britton, L.N., Markovetz, A.J., Barras, S.J., 1976. Bark beetle pheromones: production of verbenone by a mycangial fungus of *Dendroctonus frontalis*. J. Chem. Ecol. 2, 195–199.
- Brasier, C.M., 1991. Ophiostoma novo-ulmi sp. nov., causative agent of current Dutch elm disease pandemics. Mycopathologia 115, 151–161.
- Breshears, D.D., Myers, O.B., Meyer, C.W., Barnes, F.J., Zou, C.B., Allen, C.D., et al., 2009. Tree die-off in response to global change-type drought: mortality insights from a decade of plant water-potential measurements. Front. Ecol. Environ. 7, 185–189.
- Browne, L.E., Wood, D.L., Bedard, W.D., Silverstein, R.M., West, J.R., 1979. Quantitative estimates of the western pine beetle attractive pheromone components, *exo*-brevicomin, frontalin, and myrcene in nature. J. Chem. Ecol. 5, 397–414.
- Byers, J.A., 1984. Nearest neighbor analysis and simulation of distribution patterns indicates an attack spacing mechanism in the bark beetle, *Ips typographus* (Coleoptera: Scolytidae). Environ. Entomol. 13, 1191–1200.
- Byers, J.A., 1992a. Attraction of bark beetles, *Tomicus piniperda*, *Hylurgops palliatus*, and *Trypodendron domesticum* and other insects to short-chain alcohols and monoterpenes. J. Chem. Ecol. 18, 2385–2402.
- Byers, J.A., 1992b. Dirichlet tessellation of bark beetle spatial attack points. J. Anim. Ecol. 61, 759–768.
- Byers, J.A., Löfqvist, J., 1989. Flight initiation and survival in the bark beetle *Ips typographus* (Coleoptera: Scolytidae) during the spring dispersal. Holarct. Ecol. 12, 432–440.
- Byrne, K.J., Swigar, A.A., Silverstein, R.M., Borden, J.H., Stokkink, E., 1974. Sulcatol: population aggregation pheromone in the scolytid beetle. Gnathotrichus sulcatus. J. Insect Physiol. 20, 1895–1900.

- Campbell, R.W., Sloan, R.J., 1977. Forest stand responses to defoliation by the gypsy moth. For. Sci. Monogr. 19, 1–34.
- Cardoza, Y.J., Klepzig, K.D., Raffa, K.F., 2006a. Bacteria in oral secretions of an endophytic insect inhibit antagonistic fungi. Ecol. Entomol. 31, 636–645.
- Cardoza, Y.J., Paskewitz, S., Raffa, K.F., 2006b. Travelling through time and space on wings of beetles: a tripartite insect-fungi-nematode association. Symbiosis 41, 71–79.
- Čermák, V., Vieira, P., Gaar, V., Čudejková, M., Foit, J., Široká, K., Mota, M., 2012. *Bursaphelenchus pinophilus* Brzeski and Baujard, 1997 (Nematoda: Parasitaphelenchinae) associated with nematangia on *Pityogenes bidentatus* (Herbst, 1783) (Coleoptera: Scolytinae), from the Czech Republic. Nematology 14, 385–387.
- Cognato, A.I., Grimaldi, D., 2009. 100 million years of morphological conservation in bark beetles (Coleoptera: Curculionidae: Scolytinae). Syst. Entomol. 34, 93–100.
- Cognato, A.I., Hulcr, J., Dole, S.A., Jordal, B.H., 2010. Phylogeny of haplo-diploid, fungus-growing ambrosia beetles (Curculionidae: Scolytinae: Xyleborini) inferred from molecular and morphological data. Zool. Scr. 40, 174–186.
- Connor, E.F., Taverner, M.P., 1997. The evolution and adaptive significance of the leaf-mining habit. Oikos 79, 6–25.
- Costa, A., Reeve, J.D., 2011. Olfactory experience modifies semiochemical responses in a bark beetle predator. J. Chem. Ecol. 37, 1166–1176.
- Costa, A., Min, A., Boone, C.K., Kendrick, A.P., Murphy, R.J., Sharpee, W.C., et al., 2013. Dispersal and edge behaviour of bark beetles and predators inhabiting red pine plantations. Agric. For. Entomol. 15, 1–11.
- Costa, J.T., 2006. The Other Insect Societies. Harvard University Press, Cambridge.
- Costanza, R., d'Arge, R., de Groot, R., Farber, S., Grasso, M., Hannon, B., et al., 1997. The value of the world's ecosystem services and natural capital. Nature 387, 253–260.
- Coulson, R.N., 1979. Population dynamics of bark beetles. Annu. Rev. Entomol. 24, 417–447.
- Coulson, R.N., Hennier, P.B., Flamm, R.O., Rykiel, E.J., Hu, L.C., Payne, T.L., 1983. The role of lightning in the epidemiology of the southern pine beetle. Z. angew. Entomol. 96, 182–193.
- Creeden, E.P., Hicke, J.A., Buotte, P.C., 2014. Climate, weather, and recent mountain pine beetle outbreaks in the western United States. For. Ecol. Manage. 312, 239–251.
- Cronin, J.T., Reeve, J.D., Wilkens, R., Turchin, P., 2000. The pattern and range of movement of a checkered beetle predator relative to its bark beetle prey. Oikos 90, 127–138.
- Cudmore, T.J., Björklund, N., Carroll, A.L., Lindgren, B.S., 2010. Climate change and range expansion of an aggressive bark beetle: evidence of higher reproductive success in naïve host tree populations. J. Appl. Ecol. 47, 1036–1043.
- Currie, C.R., Scott, J.A., Summerbell, R.C., Malloch, D., 1999. Fungusgrowing ants use antibiotic-producing bacteria to control garden parasites. Nature 398, 701–704.
- Dahlsten, D.L., 1982. Relationships between bark beetles and their natural enemies. In: Mitton, J.B., Sturgeon, K.B. (Eds.), Bark Beetles in North American Conifers: A System for the Study of Evolutionary Biology. University of Texas Press, Austin, pp. 140–182.
- Dahlsten, D.L., Six, D.L., Erbilgin, N., Raffa, K.F., Lawson, A.B., Rowney, D.L., 2003. Attraction of *Ips pini* (Coleoptera: Scolytidae) and its predators to various enantiomeric ratios of ipsdienol and

lanierone in California: implications for the augmentation and conservation of natural enemies. Environ. Entomol. 32, 1115–1122.

- Davis, T.S., Hofstetter, R.W., 2011. Reciprocal interactions between the bark beetle-associated yeast *Ogataea pini* and host plant phytochemistry. Mycologia 103, 1201–1207.
- de la Giroday, H.-M., Carroll, A.L., Lindgren, B.S., Aukema, B.H., 2011. Incoming! Association of landscape features with dispersing mountain pine beetle populations during a range expansion event in western Canada. Landscape Ecol. 26, 1097–1110.
- Delalibera Jr., I., Handelsman, J., Raffa, K.F., 2005. Cellulolytic activity of microorganisms isolated from the guts of *Saperda vestita* (Coleoptera: Cerambycidae), *Ips pini*, and *Dendroctonus frontalis* (Coleoptera: Scolytidae). Environ. Entomol. 34, 541–547.
- DeRose, J., Long, J., 2009. Wildfire and spruce beetle outbreak: simulation of interacting disturbances in the central Rocky Mountains. Ecoscience 16, 28–38.
- Despland, E., Simpson, S.J., 2000. The role of food distribution and nutritional quality in behavioural phase change in the desert locust. Anim. Behav. 59, 643–652.
- Despland, E., Simpson, S.J., 2005. Food choices of solitary and gregarious locusts reflect cryptic and aposmatic antipredator strategies. Anim. Behav. 69, 471–479.
- Dickens, J.C., Payne, T.L., 1977. Bark beetle olfaction: pheromone receptor system in *Dendroctonus frontalis*. J. Insect Physiol. 23, 481–489.
- DiGuistini, S., Wang, Y., Liao, N.Y., Taylor, G., Tanguay, P., Feau, N., et al., 2011. Genome and transcriptome analyses of the mountain pine beetle-fungal symbiont *Grosmannia clavigera*, a lodgepole pine pathogen. Proc. Natl. Acad. Sci. U. S. A. 108, 2504–2509.
- Dixon, W.N., Payne, T.L., 1980. Attraction of entomophagous and associate insects of the southern pine beetle to beetle- and host treeproduced volatiles. J. Georgia Entomol. Soc. 15, 378–389.
- Dodds, K.J., Graber, C., Stephen, F.M., 2001. Facultative intraguild predation by larval Cerambycidae (Coleoptera) on bark beetle larvae (Coleoptera: Scolytidae). Environ. Entomol. 30, 17–22.
- Dussutour, A., Nicolis, S.C., Despland, E., Simpson, S.J., 2008. Individual differences influence collective behavior in social caterpillars. Anim. Behav. 76, 5–16.
- Dyer, E.D.A., 1975. Frontalin attractant in stands infested by the spruce beetle, *Dendroctonus rufipennis* (Coleoptera: Scolytidae). Can. Entomol. 107, 979–988.
- Eckhardt, L.G., Weber, A.M., Menard, R.D., Jones, J.P., Hess, N.L., 2007. Insect-fungal complex associated with loblolly pine decline in central Alabama. For. Sci. 53, 84–92.
- Edworthy, A.B., Drever, M.C., Martin, K., 2011. Woodpeckers increase in abundance but maintain fecundity in response to an outbreak of mountain pine bark beetles. For. Ecol. Manage. 261, 203–210.
- Elkinton, J.W., Wood, D.L., Browne, L.E., 1981. Feeding and boring behavior of the bark beetle, *Ips paraconfusus*, in extracts of ponderosa pine phloem. J. Chem. Ecol. 7, 209–220.
- El-Sayed, A. M. (2012). The Pherobase: Database of Pheromones and Semiochemicals. Available online: http://www.pherobase.com. Last (accessed: 16.02.14.).
- Embrey, S., Remais, J.V., Hess, J., 2012. Climate change and ecosystem disruption: the health impacts of the North American Rocky Mountain pine beetle infestation. Am. J. Publ. Health 102, 818–827.
- Emerick, J.J., Snyder, A.I., Bower, N.W., Snyder, M.A., 2008. Mountain pine beetle attack associated with low levels of 4-allylanisole in ponderosa pine. Environ. Entomol. 37, 871–875.

- Erbilgin, N., Raffa, K.F., 2001. Modulation of predator attraction to pheromones of two prey species by stereochemistry of plant volatiles. Oecologia 127, 444–453.
- Erbilgin, N., Nordheim, E.V., Aukema, B.H., Raffa, K.F., 2002. Population dynamics of *Ips pini* and *Ips grandicollis* in red pine plantations in Wisconsin: within- and between-year associations with predators, competitors, and habitat quality. Environ. Entomol. 31, 1043–1051.
- Erbilgin, N., Powell, J.S., Raffa, K.F., 2003. Effect of varying monoterpene concentrations on the response of *Ips pini* (Coleoptera: Scolytidae) to its aggregation pheromone: implications to the pest management and ecology of bark beetles. Agric. For. Entomol. 5, 269–274.
- Erbilgin, N., Krokene, P., Christiansen, E., Zeneli, G., Gershenzon, J., 2006. Exogenous application of methyl jasmonate elicits defenses in Norway spruce (*Picea abies*) and reduces host colonization by the bark beetle *Ips typographus*. Oecologia 148, 426–436.
- Evans, L.M., Hofstetter, R.W., Ayres, M.P., Klepzig, K.D., 2011. Temperature alters the relative abundance and population growth rates of species within the *Dendroctonus frontalis* (Coleoptera: Curculionidae) community. Environ. Entomol. 40, 824–834.
- Evenden, J.C., Bedard, W.E., Struble, G.R., 1943. The mountain pine beetle, an important enemy of western pines. USDA Circular 664, 1–25.
- Everaerts, C., Grégoire, J.-C., Merlin, J., 1988. The toxicity of spruce monoterpenes against bark beetles and their associates. In: Mattson, W.J., Lévieux, J., Bernard-Dagan, C. (Eds.), Mechanisms of Woody Plant Defenses Against Insects. Springer Verlag, New York, pp. 331–340.
- Faccoli, M., 2000. Notes on the biology and ecology of *Tomicobia seitneri* (Ruschka) (Hymenoptera: Pteromalidae), a parasitoid of *Ips typo-graphus* (L.) (Coleoptera: Scolytidae). Frustula Entomologica 23, 47–55.
- Fayt, P., Machmer, M.M., Steeger, C., 2005. Regulation of spruce bark beetles by woodpeckers—a literature review. For. Ecol. Manage. 206, 1–14.
- Fielding, N.J., O'Keefe, T., King, C.J., 1991. Dispersal and host-finding capability of the predatory beetle *Rhizophagus grandis* Gyll. (Col., Rhizophagidae), J. Appl. Entomol. 112, 89–98.
- Fitzgerald, T.D., Nagel, W.P., 1972. Oviposition and larval bark-surface orientation of *Medetera aldrichii* (Diptera: Dolichopodidae): response to a prey-liberated plant terpene. Ann. Entomol. Soc. Am. 65, 328–330.
- Flamm, R.O., Wagner, T.L., Cook, S.P., Pulley, P.E., Coulson, R.N., McArdle, T.M., 1987. Host colonization by cohabiting *Dendroctonus frontalis*, *Ips avulsus*, and *Ips calligraphus* (Coleoptera: Scolytidae). Environ. Entomol. 16, 390–399.
- Flamm, R.O., Coulson, R.N., Beckley, P., Pulley, P.E., Wagner, T.L., 1989. Maintenance of a phloem-inhabiting guild. Environ. Entomol. 18, 381–387.
- Flamm, R.O., Pulley, P.E., Coulson, R.N., 1993. Colonization of disturbed trees by the southern pine bark beetle guild (Coleoptera, Scolytidae). Environ. Entomol. 22, 62–70.
- Flechtmann, C.A.H., Dalusky, M.J., Berisford, C.W., 1999. Bark and ambrosia beetle (Coleoptera: Scolytidae) responses to volatiles from aging loblolly pine billets. Environ. Entomol. 28, 638–648.
- Forsse, E., Solbreck, C., 1985. Migration in the bark beetle *Ips typographus* L.: duration, timing and height of flight. Z. angew. Entomol. 100, 47–57.
- Fox, J.W., Wood, D.L., Akers, R.P., Parmeter, J.R., 1992. Survival and development of *Ips paraconfusus* Lanier (Coleoptera: Scolytidae)

reared axenically and with tree-pathogenic fungi vectored by cohabiting *Dendroctonus* species. Can. Entomol. 124, 1157–1167.

- Franck, A. (2012). Wood processing in British Columbia: under the beetle's shadow. Hazardex, September 13, 2012. Available online: http://www. hazardexonthenet.net/article/53119/Wood-processing-in-British-Columbia–Under-the-beetle-s-shadow.aspx. (Last accessed: 10.06.14).
- Franceschi, V.R., Krokene, P., Christiansen, E., Krekling, T., 2005. Ana-
- tomical and chemical defenses of conifer bark against bark beetles and other pests. New Phytol. 167, 353–375.
- Franklin, A.J., Grégoire, J.-C., 1999. Flight behaviour of *Ips typographus* L. (Col., Scolytidae) in an environment without pheromones. Ann. For. Sci. 56, 591–598.
- Franklin, A.J., Debruyne, C., Grégoire, J.-C., 2000. Recapture of *Ips typo-graphus* L. (Col., Scolytidae) with attractants of low release rates: localized dispersion and environmental influences. Agric. For. Entomol. 2, 259–270.
- Fraser, C.I., Brahy, O., Mardulyn, P., Dohet, L., Mayer, F., Grégoire, J.-C., 2014. Flying the nest: male dispersal and multiple paternity enables extrafamilial matings for the invasive bark beetle *Dendroctonus micans*. Heredity, in press.
- Friedenberg, N.A., Sarkar, S., Kouchoukos, N., Billings, R.F., Ayres, M.P., 2008. Temperature extremes, density dependence, and southern pine beetle (Coleoptera: Curculionidae) population dynamics in east Texas. Environ. Entomol. 37, 650–659.
- Furniss, M.M., 1995. Biology of *Dendroctonus punctatus* (Coleoptera, Scolytidae). Ann. Entomol. Soc. Am. 88, 173–182.
- Furniss, M.M., Johnson, J.B., 1989. Description of the gallery and larva of *Dendroctonus punctatus* LeConte (Coleoptera, Scolytidae). Can. Entomol. 121, 757–762.
- Furniss, M.M., Daterman, G.E., Kline, L.N., McGregor, M.D., Trostle, G. C., Pettinger, L.F., Rudinsky, J.A., 1974. Effectiveness of the Douglasfir beetle antiaggregative pheromone methylcyclohexenone at three concentrations and spacings around felled host trees. Can. Entomol. 106, 381–392.
- Gandhi, K.J.K., Gilmore, D.W., Haack, R.A., Katovich, S.A., Krauth, S.J., Mattson, W.J., et al., 2009. Application of semiochemicals to assess the biodiversity of subcortical insects following an ecosystem disturbance in a sub-boreal forest. J. Chem. Ecol. 35, 1384–1410.
- Gargiullo, P.M., Berisford, C.W., 1981. Effects of host density and bark thickness on the densities of parasites of the southern pine beetle. Environ. Entomol. 10, 392–399.
- Gauss, R., 1954. Der Ameisenbuntkäfer *Thanasimus (Clerus) formicarius* Latr. als Borkenkäferfeind. In: Wellenstein, G. (Ed.), Die grosse Borkenkäferkalamität in Südwest-Deutschland 1944–1951. Forstschutzstelle Südwest/Ringingen, pp. 417–429.
- Gibbs, J.N., 1978. Intercontinental epidemiology of Dutch elm disease. Annu. Rev. Phytopathol. 16, 287–307.
- Gilbert, M., Grégoire, J.-C., 2003. Site condition and predation influence a bark beetle's success: a spatially realistic approach. Agric. For. Entomol. 5, 87–96.
- Gilbert, M., Vouland, G., Grégoire, J.-C., 2001. Past attacks influence host selection by the solitary bark beetle, *Dendroctonus micans*. Ecol. Entomol. 26, 133–142.
- Goodwin, T.E., Eggert, M.S., House, S.J., Weddell, M.E., Schulte, B.A., Rasmussen, L.E.L., 2006. Insect pheromones and precursors in female African elephant urine. J. Chem. Ecol. 32, 1849–1853.
- Goyer, R.A., Finger, C.K., 1980. Relative abundance and seasonal distribution of the major hymenopterous parasites of the southern pine

beetle, *Dendroctonus frontalis* Zimmermann, on loblolly pine. Environ. Entomol. 9, 97–100.

- Grégoire, J.-C., 1988. The greater European spruce beetle. In: Berryman, A.A. (Ed.), Dynamics of Forest Insect Populations: Patterns, Causes, and Implications. Plenum Press, New York, pp. 456–478.
- Grégoire, J.-C., Braekman, J.-C., Tondeur, A., 1982. Chemical communication between the larvae of *Dendroctonus micans* Kug. Les Colloques de l'INRA, 7, Les Médiateurs chimiques, 253–257.
- Grégoire, J.-C., Merlin, J., Pasteels, J.M., Jaffuel, R., Vouland, G., Schvester, D., 1985. Biocontrol of *Dendroctonus micans* by *Rhizo-phagus grandis* Gyll. (Col., Rhizophagidae) in the Massif Central (France). Z. angew. Entomol. 99, 182–190.
- Grégoire, J.-C., Baisier, M., Drumont, A., Dahlsten, D.L., Meyer, H., Francke, W., 1991. Volatile compounds in the larval frass of *Dendroctonus valens* and *Dendroctonus micans* (Coleoptera: Scolytidae) in relation to oviposition by the predator, *Rhizophagus grandis* (Coleoptera: Rhizophagidae). J. Chem. Ecol. 17, 2003–2019.
- Grégoire, J.-C., Couillien, D., Krebber, R., König, W.A., Meyer, H., Francke, W., 1992. Orientation of *Rhizophagus grandis* (Coleoptera: Rhizophagidae) to oxygenated monoterpenes in a species-specific predator-prey relationship. Chemoecology 3, 14–18.
- Griffin, J.M., Turner, M.G., Simard, M., 2011. Nitrogen cycling following mountain pine beetle disturbance in lodgepole pine forests of Greater Yellowstone. For. Ecol. Manage. 261, 1077–1089.
- Grucmanová, Š., Holuša, J., 2013. Nematodes associated with bark beetles, with focus on the genus *Ips* (Coleoptera: Scolytinae) in Central Europe. Acta Zool. Bulgarica 65, 547–556.
- Grünwald, M., 1986. Ecological segregation of bark beetles (Coleoptera, Scolytidae) of spruce. Z. ang. Entomol. 101, 176–187.
- Hackwell, G.A., 1973. Biology of *Lasconotus subcostulatus* (Coleoptera: Colydiidae) with special reference to feeding behavior. Ann. Entomol. Soc. Am. 66, 62–65.
- Hammerbacher, A., Schmidt, A., Wadke, N., Wright, L.P., Schenider, B., Bohlmann, J., et al., 2013. A common fungal associate of the spruce bark beetle metabolizes the stilbene defenses of Norway spruce. Plant Physiol. 162, 1324–1336.
- Hansen, E.M., Bentz, B.J., 2003. Comparison of reproductive capacity among univoltine, semivoltine, and re-emerged parent spruce beetles (Coleoptera: Scolytidae). Can. Entomol. 135, 697–712.
- Hansen, M.E., Bentz, B.J., Turner, D.L., 2001. Temperature-based model for predicting univoltine brood proportions in spruce beetle (Coleoptera: Scolytidae). Can. Entomol. 133, 827–841.
- Harrington, T.C., 2005. Ecology and evolution of mycetophagous beetles and their fungal partners. In: Vega, F.E., Blackwell, M. (Eds.), Insect Fungal Associations, Ecology and Evolution. Oxford University Press, Oxford, pp. 257–291.
- Hart, S.J., Veblen, T.T., Eisenhart, K.S., Jarvis, D., Kulakowski, D., 2014. Drought induces spruce beetle (*Dendroctonus rufipennis*) outbreaks across northwestern Colorado. Ecology 95, 930–939.
- Harvey, B.J., Donato, D.C., Romme, W.H., Turner, M.G., 2013. Influence of recent bark beetle outbreak on fire severity and postfire tree regeneration in montane Douglas-fir forests. Ecology 94, 2475–2486.
- Hayes, J.L., Strom, B.L., 1994. 4-Allylanisol as an inhibitor of bark beetle (Coleoptera, Scolytidae) aggregation. J. Econ. Entomol. 87, 1586–1594.
- Hedqvist, K.J., 1963. Die Feinde der Borkenkäfer in Schweden, 1. Erzwespen (Chalcidoidea). Studia Forestalia Suecica 11, 1–176.

- Hedqvist, K.J., 1998. Bark beetle enemies in Sweden 2. Braconidae (Hymenoptera). Entomologica Scandinavica, Supplement 52, 1–86.
- Hérard, F., Mercadier, G., 1996. Natural enemies of *Tomicus piniperda* and *Ips acuminatus* (Col., Scolytidae) on *Pinus sylvestris* near Orléans, France: temporal occurrence and relative abundance, and notes on eight predatory species. Entomophaga 41, 183–210.
- Hicke, J.A., Logan, J.A., Powell, J., Ojima, D.S., 2006. Changing temperatures influence suitability for modeled mountain pine beetle (*Dendroctonus ponderosae*) outbreaks in the western United States. J. Geophys. Res.: Biogeosci. 111, G02019.
- Hobson, K., Parmeter Jr., J.R., Wood, D.L., 1994. The role of fungi vectored by *Dendroctonus brevicomis* LeConte (Coleoptera: Scolytidae) in occlusion of ponderosa pine xylem. Can. Entomol. 126, 277–282.
- Hodges, J.D., Pickard, L.S., 1971. Lightning in the ecology of the southern pine beetle, *Dendroctonus frontalis* (Coleoptera: Scolytidae). Can. Entomol. 103, 44–51.
- Hofstetter, R.W., Moser, J.C., 2014. The role of mites in insect-fungus associations. Annu. Rev. Entomol. 59, 537–557.
- Hofstetter, R.W., Cronin, J.T., Klepzig, K.D., Moser, J.C., Ayres, M.P., 2006. Antagonisms, mutualisms and commensalisms affect outbreak dynamics of the southern pine beetle. Oecologia 147, 679–691.
- Hofstetter, R., Dempsey, T., Klepzig, K., Ayres, M., 2007. Temperaturedependent effects on mutualistic, antagonistic, and commensalistic interactions among insects, fungi and mites. Community Ecol. 8, 47–56.
- Hofstetter, R.W., Moser, J.C., Blomquist, S.R., 2013. Mites associated with bark beetles and their hyperphoretic ophiostomatoid fungi. In: Seifert, K.A., de Beer, Z.W., Wingfield, M.J. (Eds.), Ophiostomatoid Fungi: Expanding Frontiers. In: CBS Biodiversity Series, 12, pp. 165–176.
- Hougardy, E., Grégoire, J.-C., 2000. Spruce stands provide natural food sources to adult hymenopteran parasitoids of bark beetles. Entomol. Exp. Appl. 96, 253–263.
- Hougardy, E., Grégoire, J.-C., 2003. Cleptoparasitism increases the host finding ability of a polyphagous parasitoid species, *Rhopalicus tutela* (Hymenoptera: Pteromalidae). Behav. Ecol. Sociobiol. 55, 184–189.
- Huber, D.P.W., Gries, R., Borden, J.H., Pierce Jr., H.D., 1999. Two pheromones of coniferophagous bark beetles found in the bark of nonhost angiosperms. J. Chem. Ecol. 25, 805–816.
- Huber, D.P.W., Aukema, B.H., Hodgkinson, R.S., Lindgren, B.S., 2009. Successful colonization, reproduction, and new generation emergence in live interior hybrid spruce, *Picea engelmannii x glauca*, by mountain pine beetle, *Dendroctonus ponderosae*. Agric. For. Entomol. 11, 83–89.
- Hui, Y., Bakke, A., 1997. Development and reproduction of *Thanasimus formicarius* (L.) (Coleoptera: Cleridae) at three constant temperatures. Can. Entomol. 129, 579–583.
- Hulcr, J., Dunn, R.R., 2011. The sudden emergence of pathogenicity in insect–fungus symbioses threatens naive forest ecosystems. Proc. R. Soc. B 278, 2866–2873.
- Hulcr, J., Pollet, M., Ubik, K., Vrkoč, J., 2005. Exploitation of kairomones and synomones by *Medetera* spp. (Diptera: Dolichopodidae), predators of spruce bark beetles. Eur. J. Entomol. 102, 655–662.
- Hulcr, J., Mogia, M., Isua, B., Novotny, V., 2007. Host specificity of ambrosia and bark beetles (Col., Curculionidae: Scolytinae and Platypodinae) in a New Guinea rainforest. Ecol. Entomol. 32, 762–772.

- Hunt, D.W.A., Borden, J.H., 1990. Conversion of verbenols to verbenone by yeasts isolated from *Dendroctonus ponderosae* (Coleoptera: Scolytidae). J. Chem. Ecol. 16, 1385–1397.
- Hüsnü Can Başer, K., Demirci, B., Tabanca, N., Özek, T., Gören, N., 2001.
 Composition of the essential oils of *Tanacetum armenum* (DC.)
 Schultz Bip., *T. balsamita* L., *T. chiliophyllum* (Fisch. & Mey.) Schultz
 Bip. var. *chiliophyllum* and *T. haradjani* (Rech. fil.) Grierson and the enantiomeric distribution of camphor and carvone. Flavour Fragrance
 J. 16, 195–200.
- Hynum, B.G., Berryman, A.A., 1980. *Dendroctonus ponderosae* (Coleoptera: Scolytidae): pre-aggregation landing and gallery initiation on lodgepole pine. Can. Entomol. 112, 185–191.
- Inward, D.J.G., Wainhouse, D., Peace, A., 2012. The effect of temperature on the development and life cycle regulation of the pine weevil *Hylobius abietis* and the potential impacts of climate change. Agric. For. Entomol. 14, 348–357.
- Ivarsson, P., Schlyter, F., Birgersson, G., 1993. Demonstration of *de novo* pheromone biosynthesis in *Ips duplicatus* (Coleoptera: Scolytidae): inhibition of ipsdienol and *E*-myrcenol production by compactin. Insect Biochem. Mol. Biol. 23, 655–662.
- Jackson, P.L., Straussfogel, D., Lindgren, B.S., Mitchell, S., Murphy, B.D., 2008. Radar observation and aerial capture of mountain pine beetle, *Dendroctonus ponderosae* Hopk. (Coleoptera: Scolytidae) in flight above the forest canopy. Can. J. For. Res. 38, 2313–2327.
- Jactel, H., 1991. Dispersal and flight behaviour of *Ips sexdentatus* (Coleoptera: Scolytidae) in pine forest. Ann. For. Sci. 48, 417–428.
- Jactel, H., 1993. Individual variability of the flight potential of *Ips sexden-tatus* Boern. (Coleoptera: Scolytidae) in relation to day of emergence, sex, size, and lipid content. Can. Entomol. 125, 919–930.
- Jönsson, A.M., Harding, S., Bärring, L., Ravn, H.P., 2007. Impact of climate change on the population dynamics of *Ips typographus* in southern Sweden. Agric. For. Meteorol. 146, 70–81.
- Jordal, B.J., Kirkendall, L.R., 1998. Ecological relationships of a guild of tropical beetles breeding in *Cecropia* petioles in Costa Rica. J. Trop. Ecol. 14, 153–176.
- Jordal, B., Normark, B.B., Farrell, B.D., 2000. Evolutionary radiation of an inbreeding haplodiploid beetle lineage (Curculionidae, Scolytinae). Biol. J. Linn. Soc. 71, 483–499.
- Jordal, B.H., Beaver, R.A., Kirkendall, L.R., 2001. Breaking taboos in the tropics: inbreeding promotes colonization by wood-boring beetles. Glob. Ecol. Biogeogr. 10, 345–358.
- Jordal, B.H., Beaver, R.A., Normark, B.B., Farrell, B.D., 2002. Extraordinary sex ratios and the evolution of male neoteny in sib-mating *Ozopemon* beetles. Biol. J. Linn. Soc. 75, 353–360.
- Jordal, B.H., Sequeira, A.S., Cognato, A.I., 2011. The age and phylogeny of wood boring weevils and the origin of subsociality. Mol. Phylogen. Evol. 59, 708–724.
- Kaiser, K.E., McGlynn, B.L., Emanuel, R.E., 2012. Ecohydrology of an outbreak: mountain pine beetle impacts trees in drier landscape positions first. Ecohydrology 6, 444–454.
- Kane, J.M., Kolb, T.E., 2010. Importance of resin ducts in reducing ponderosa pine mortality following bark beetle attack. Oecologia 164, 601–609.
- Kausrud, K., Økland, B., Skarpaas, O., Grégoire, J.-C., Erbilgin, N., Stenseth, N.C., 2011a. Population dynamics in changing environments: the case of an eruptive forest pest species. Biol. Rev. 87, 34–51.
- Kausrud, K.L., Grégoire, J.-C., Skarpaas, O., Erbilgin, N., Gilbert, M., Økland, B., Stenseth, N.C., 2011b. Trees wanted—dead or alive! Host

selection and population dynamics in tree-killing bark beetles. PLoS One 6, e18274.

- Kelley, S.T., Farrell, B.D., 1998. Is specialization a dead end? The phylogeny of host use in *Dendroctonus* bark beetles (Scolytidae). Evolution 52, 1731–1743.
- Keeling, C.I., Bohlmann, J., 2006. Genes, enzymes and chemicals of terpenoid diversity in the constitutive and induced defence of conifers against insects and pathogens. New Phytol. 170, 657–675.
- Keeling, C.I., Chiu, C.C., Aw, T., Li, M., Henderson, H., Tittiger, C., et al., 2013. Frontalin pheromone biosynthesis in the mountain pine beetle, *Dendroctonus ponderosae*, and the role of isoprenyl diphosphate synthases *Proc.* Proc. Natl. Acad. Sci. U.S.A. 110, 18838–18843.
- Keen, F.P., 1938. Insect enemies of western forests. USDA Misc, Pub. No, 273.
- Kelsey, J.G., Peck, R.G., Niwa, C.G., 2001. Response of some scolytids and their predators to ethanol and 4-allylanisole in pine forests of central Oregon. J. Chem. Ecol. 27, 697–715.
- Kenis, M., Wermelinger, B., Grégoire, J.-C., 2004. Research on parasitoids and predators of Scolytidae—a review. In: Lieutier, F., Day, K.R., Battisti, A., Grégoire, J.-C., Evans, H.F. (Eds.), Bark and Wood Boring Insects in Living Trees in Europe, a Synthesis. Kluwer, Dordrecht, pp. 237–290.
- Kennedy, A.A., McCullough, D.G., 2002. Phenology of the larger European pine shoot beetle *Tomicus piniperda* (L.) (Coleoptera: Scolytidae) in relation to native bark beetles and natural enemies in pine stands. Environ. Entomol. 31, 261–272.
- Kinn, D.N., Perry, T.J., Guinn, F.H., Strom, B.L., Woodring, J., 1994. Energy reserves of individual southern pine beetles (Coleoptera, Scolytidae) as determined by a modified phosphovanillin spectrophotometric method. J. Entomol. Sci. 29, 152–163.
- Kirisits, T., 2004. Fungal associates of European bark beetles with special emphasis on ophiostomatoid fungi. In: Lieutier, F., Day, K.R., Battisti, A., Grégoire, J.-C., Evans, H.F. (Eds.), Bark and Wood Boring Insects in Living Trees in Europe, a Synthesis. Kluwer, Dordrecht, pp. 181–236.
- Kirkendall, L.R., Kent, D.S., Raffa, K.F., 1997. Interactions among males, females and offspring in bark and ambrosia beetles: the significance of living in tunnels for the evolution of social behavior. In: Choe, J.C., Crespi, B.J. (Eds.), The Evolution of Social Behavior in Insects and Arachnids. Cambridge University Press, Cambridge, pp. 181–215.
- Kirkendall, L.R., Faccoli, M., Ye, H., 2008. Description of the Yunnan shoot borer, *Tomicus yunnanensis* Kirkendall and Faccoli sp. n. (Curculionidae: Scolytinae), an unusually aggressive pine shoot beetle from southern China, with a key to the species of *Tomicus*. Zootaxa 1819, 25–39.
- Klepzig, K.D., Raffa, K.F., Smalley, E.B., 1991. Association of insectfungal complexes with red pine decline in Wisconsin. For. Sci. 37, 1119–1139.
- Klepzig, K.D., Moser, J.C., Lombardero, F.J., Hofstetter, R.W., Ayres, M. P., 2001. Symbiosis and competition: complex interactions among beetles, fungi and mites. Symbiosis 30, 83–96.
- Klepzig, K.D., Adams, A.S., Handelsman, J., Raffa, K.F., 2009. Symbioses, a key driver of insect physiological processes, ecological interactions, evolutionary diversification, and impacts on humans. Environ. Entomol. 38, 67–77.
- Klimetzek, D., Köhler, J., Krohn, S., Francke, W., 1989. Das pheromonsystem des waldreben-borkenkäfers, *Xylocleptes bispinus* Duft. (Col., Scolytidae). J. Appl. Entomol. 107, 304–309.

- Knee, W., Forbes, M.R., Beaulieu, F., 2013. Diversity and host use of mites (Acari: Mesostigmata, Oribatida) phoretic on bark beetles (Coleoptera: Scolytinae): global generalists, local specialists? Ann. Entomol. Soc. Am. 106, 339–350.
- Knížek, M., Beaver, R., 2004. Taxonomy and systematics of bark and ambrosia beetles. In: Lieutier, F., Day, K.R., Battisti, A., Grégoire, J.-C., Evans, H.F. (Eds.), Bark and Wood Boring Insects in Living Trees in Europe, a Synthesis. Kluwer, Dordrecht, pp. 41–54.
- Kobakhidze, D.N., 1965. Some results and prospects of the utilization of beneficial entomophagous insects in the control of insect pests in Georgian SSR (USSR). Entomophaga 10, 323–330.
- Koštál, V., Doležal, P., Rozsypal, J., Moravcová, M., Zahradníčková, H., Šimek, P., 2011. Physiological and biochemical analysis of overwintering and cold tolerance in two Central European populations of the spruce bark beetle. Ips typographus. J. Insect Physiol. 57, 1136–1146.
- Krieger, D.J., 2001. The economic value of forest ecosystem services: a review. Wilderness Society, Washington, DC.
- Krokene, P., Solheim, H., 1998. Pathogenicity of four blue-stain fungi associated with aggressive and nonaggressive bark beetles. Phytopathology 88, 39–44.
- Krokene, P., Solheim, H., Christiansen, E., 2001. Induction of disease resistance in Norway spruce (*Picea abies*) by necrotizing fungi. Plant Pathol. 50, 230–233.
- Krokene, P., Solheim, H., Krekling, T., Christiansen, E., 2003. Inducible anatomical defense responses in Norway spruce stems and their possible role in induced resistance. Tree Physiol. 23, 191–197.
- Krokene, P., Nagy, N.E., Solheim, H., 2008. Methyl jasmonate and oxalic acid treatment of Norway spruce: anatomically based defense responses and increase resistance against fungal infection. Tree Physiol. 28, 29–35.
- Kudon, L.H., Berisford, C.W., 1981. An olfactometer for bark beetle parasites. J. Chem. Ecol. 7, 359–366.
- Kurz, W.A., Dymond, C.C., Stinson, G., Rampley, G.J., Neilson, E.T., Carroll, A.L., et al., 2008. Mountain pine beetle and forest carbon: feedback to climate change. Nature 454, 987–990.
- Langor, D.W., 1991. Arthropods and nematodes co-occurring with the eastern larch beetle *Dendroctonus simplex* (Col.: Scolytidae) in Newfoundland. Entomophaga 36, 303–313.
- Långström, B., 1983. Life cycles and shoot-feeding of the pine shoot beetles. Studia Forestalia Suecica 163, 1–29.
- Lanier, G.N., Wood, D.L., 1975. Specificity of response to pheromones in the genus *Ips* (Coleoptera: Scolytidae). J. Chem. Ecol. 1, 9–23.
- Lanier, G.N., Birch, M.C., Schmitz, R.F., Furniss, M.M., 1972. Pheromones of *Ips pini* (Coleoptera: Scolytidae): variation in response among three populations. Can. Entomol. 104, 1917–1923.
- Larsson, S., Ekbom, B., Björkman, C., 2000. Influence of plant quality on pine sawfly population dynamics. Oikos 89, 440–450.
- Latty, T.M., Reid, M.L., 2010. Who goes first? Condition and danger dependent pioneering in a group-living bark beetle (*Dendroctonus ponderosae*). Behav. Ecol. Sociobiol. 64, 639–646.
- Lauzière, I., Pérez-Lachaud, G., Brodeur, J., 2000. Behavior and activity pattern of *Cephalonomia stephanoderis* (Hymenoptera: Bethylidae) attacking the coffee berry borer, *Hypothenemus hampei* (Coleoptera: Scolytidae). J. Insect. Behav. 13, 375–395.
- Lee, S., Kim, J.J., Breuil, C., 2006. Diversity of fungi associated with the mountain pine beetle, *Dendroctonus ponderosae* and infested lodgepole pines in British Columbia. Fungal Divers. 22, 91–105.

- Lewinsohn, E., Gijzen, M., Muzika, R.M., Barton, K., Croteau, R., 1993. Oleoresinosis in grand fir (*Abies grandis*) saplings and mature trees. Modulation of this wound response by light and water stresses. Plant Physiol. 101, 1021–1028.
- Lewis, K.J., Lindgren, B.S., 2002. Relationship between spruce beetle and *Tomentosus* root disease: two natural disturbance agents of spruce. Can. J. For. Res. 32, 31–37.
- Lieutier, F., Vouland, G., Pettinetti, M., Garcia, J., Romary, P., Yart, A., 1992. Defence reactions of Norway spruce (*Picea abies* Karst.) to artificial insertion of *Dendroctonus micans* Kug. (Col., Scolytidae). J. Appl. Entomol. 114, 1–5.
- Lieutier, F., Yart, A., Sallé, A., 2009. Stimulation of tree defenses by Ophiostomatoid fungi can explain attack success of bark beetles on conifers. Ann. For. Sci. 66, 801–823.
- Lindgren, B.S., 1986. *Trypodendron lineatum* (Olivier) (Coleoptera: Scolytidae) breeding in big leaf maple. Acer macrophyllum. J. Entomol. Soc. B.C. 83, 44.
- Lindgren, B.S., Miller, D.R., 2002a. Effect of verbenone on five species of bark beetles (Coleoptera: Scolytidae) in lodgepole pine forests. Environ. Entomol. 31, 759–765.
- Lindgren, B.S., Miller, D.R., 2002b. Effect of verbenone on attraction of predatory and woodboring beetles (Coleoptera) to kairomones in lodgepole pine forests. Environ. Entomol. 31, 766–773.
- Lindgren, B.S., Raffa, K.F., 2013. The evolution of tree-killing by bark beetles: trade-offs between the maddening crowds and a sticky situation. Can. Entomol. 145, 471–495.
- Lindgren, B.S., Hoover, S.E.R., MacIsaac, A.M., Keeling, C.I., Slessor, K. N., 2000. Lineatin enantiomer preference, flight periods, and effect of pheromone concentration and trap length on three sympatric species of *Trypodendron* (Coleoptera: Scolytidae). Can. Entomol. 132, 877–887.
- Lindquist, E.E., 1964. Mites parasitizing eggs of bark beetles of the genus *Ips*. Can. Entomol. 96, 125–126.
- Lindquist, E.E., 1969. Review of holarctic tarsonemid mites (Acarina: Prostigmata) parasitizing eggs of ipine bark beetles. Mem. Entomol. Soc. Can. 60, 1–111.
- Lindquist, E.E., 1970. Relationships between mites and insects in forest habitats. Can. Entomol. 102, 984–987.
- Linit, M.J., Stephen, F.M., 1983. Parasite and predator component of within-tree southern pine-beetle (Coleoptera, Scolytidae) mortality. Can. Entomol. 115, 679–688.
- Logan, J.A., Bentz, B.J., 1999. Model analysis of mountain pine beetle (Coleoptera: Scolytidae) seasonality. Environ. Entomol. 28, 924–934.
- Lombardero, M.J., Ayres, M.P., Ayres, B.D., Reeve, J.D., 2000a. Cold tolerance of four species of bark beetle (Coleoptera: Scolytidae) in North America. Environ. Entomol. 29, 421–432.
- Lombardero, M.J., Ayres, M.P., Lorio, P.L., Ruel, J.J., 2000b. Environmental effects on constitutive and inducible resin defences of *Pinus taeda*. Ecol. Lett. 3, 329–339.
- Lombardero, M.J., Ayres, M.P., Hofstetter, R.W., Moser, J.C., Klepzig, K. D., 2003. Strong indirect interactions of *Tarsonemus* mites (Acarina: Tarsonemidae) and *Dendroctonus frontalis* (Coleoptera: Scolytidae). Oikos 102, 243–252.
- Løyning, M.K., Kirkendall, L.R., 1996. Mate discrimination in a pseudogamous bark beetle (Coleoptera: Scolytidae): male *Ips acuminatus* prefers sexual to clonal females. Oikos 77, 336–344.
- MacQuarrie, C.J.K., Cooke, B.J., 2011. Density-dependent population dynamics of mountain pine beetle in thinned and unthinned stands. Can. J. For. Res. 41, 1031–1046.

- Marini, L.L., Lindelöw, Å., Jönsson, A.M., Wulff, S.S., Schroeder, L.M., 2013. Population dynamics of the spruce bark beetle: a long-term study. Oikos 122, 1768–1776.
- Martin, D.M., Gershenzon, J., Bohlmann, J., 2003. Induction of volatile terpene biosynthesis and diurnal emission by methyl jasmonate in foliage of Norway spruce. Plant Physiol. 132, 1586–1599.
- Martinson, S.J., Tlioja, T., Sullivan, B.T., Billings, R.F., Ayres, M.P., 2013. Alternate attractors in the population dynamics of a tree-killing bark beetle. Population Ecology 55, 95–106.
- Massey, C.L., 1966. The nematode parasites and associates of *Dendroc-tonus adjunctus* (Coleoptera: Scolytidae) in New Mexico. Ann. Entomol. Soc. Am. 59, 424–440.
- Matson, P.A., Hain, F.P., 1985. Host conifer defense strategies: a hypothesis. In: Safranyik, L. (Ed.), The Role of the Host in the Population Dynamics of Forest Insects. Canadian Forestry Service, Pacific Forest Research Centre, Victoria, BC, Canada, pp. 33–42.
- Mattson, W.J., 1980. Herbivory in relation to plant nitrogen content. Annu. Rev. Ecol. Syst. 11, 119–161.
- Mawby, W.D., Hain, F.P., Doggett, C.A., 1989. Endemic and epidemic populations of southern pine beetle: implications of the two-phase model for forest managers. For. Sci. 35, 1075–1087.
- McDowell, N.G., Amthor, J.S., Beerling, D.J., Fisher, R.A., Raffa, K.F., Stitt, M., 2011. The interdependence of mechanisms underlying vegetation mortality. Trends Ecol. Evol. 26, 523–532.
- McNee, W.R., Wood, D.L., Storer, A.J., 2000. Pre-emergence feeding in bark beetles (Coleoptera: Scolytidae). Environ. Entomol. 29, 495–501.
- Merlin, J., 1984. Elm bark beetles and their main parasitoids in Belgium: emergence and some aspects of their ecological relations. Med. Fac. Landbouww. Rijksuniv. Gent 49, 857–865.
- Merlin, J., Parmentier, C., Grégoire, J.-C., 1986. The feeding habits of *Rhi-zophagus dispar* (Col., Rhizophagidae), an associate of bark beetles. Med. Fac. Landbouww. Rijksuniv. Gent 51, 915–923.
- Miller, D.R., Rabaglia, R.J., 2009. Ethanol and (-)-α-pinene: attractant kairomones for bark and ambrosia beetles in the southeastern US. J. Chem. Ecol. 35, 435–448.
- Miller, D.R., Borden, J.H., Slessor, K.N., 1989. Inter- and intrapopulation variation of the pheromone, ipsdienol, produced by male pine engravers, *Ips pini* (Say) (Coleoptera: Scolytidae). J. Chem. Ecol. 15, 233–247.
- Miller, D.R., Gibson, K.E., Raffa, K.F., Seybold, S.J., Teale, S.A., Wood, D.L., 1997. Geographic variation in response of pine engraver, *Ips pini*, and associated species to pheromone, lanierone. J. Chem. Ecol. 23, 2013–2031.
- Mills, N.J., 1983. The natural enemies of scolytids infesting conifer bark in Europe in relation to the biological control of *Dendroctonus* spp. in Canada. Biocontrol News and Information 4, 303–326.
- Mills, N.J., 1985. Some observations on the role of predation in the natural regulation of *Ips typographus* populations. Z. angew. Entomol. 99, 209–215.
- Mills, N.J., 1991. Searching strategies and attack rates of parasitoids of the ash bark beetle (*Leperisinus varius*) and its relevance to biological control. Ecol. Entomol. 16, 461–470.
- Mock, K.E., Bentz, B., O'Neill, E., Chong, J., Orwin, J., Pfrender, M., 2007. Landscape-scale genetic variation in a forest outbreak species, the mountain pine beetle (*Dendroctonus ponderosae*). Mol. Ecol. 16, 553–568.
- Moeck, H.A., Wood, D.L., Lindahl Jr., K.Q., 1981. Host selection behavior of bark beetles (Coleoptera: Scolytidae) attacking *Pinus ponderosa*,

with special emphasis on the western pine beetle, *Dendroctonus brevicomis*. J. Chem. Ecol. 7, 49–83.

- Morales-Jiménez, J., Zúñiga, G., Villa-Tanaca, L., Hernández-Rodríguez, C., 2009. Bacterial community and nitrogen fixation in the red turpentine beetle, *Dendroctonus valens* LeConte (Coleoptera: Curculionidae: Scolytinae). Microb. Ecol. 58, 879–891.
- Morales-Jiménez, J., Zúñiga, G., Ramírez-Saad, H.C., Hernández-Rodríguez, C., 2012. Gut-associated bacteria throughout the life cycle of the bark beetle *Dendroctonus rhizophagus* Thomas and Bright (Curculionidae, Scolytinae) and their cellulolytic activities. Microb. Ecol. 64, 268–278.
- Moser, J.C., 1985. Use of sporothecae by phoretic *Tarsonemus* mites to transport ascospores of coniferous bluestain fungi. Trans. Br. Mycol. Soc. 84, 750–753.
- Moser, J.C., Roton, L.M., 1971. Mites associated with southern pine bark beetles in Allen Parish, Louisiana. Can. Entomol. 103, 1775–1798.
- Moser, J.C., Macías-Sámano, J.E., 2000. Tarsonemid mite associates of *Dendroctonus frontalis* (Coleoptera: Scolytidae): implications for the historical biogeography of *D. frontalis*. Can. Entomol. 132, 765–771.
- Moser, J.C., Cross, E.A., Roton, L.M., 1971. Biology of *Pyemotes parvis-colyti* (Acarina: Pyemotidae). Entomophaga 16, 367–379.
- Moser, J.C., Wilkinson, R.C., Clark, E.W., 1974. Mites associated with *Dendroctonus frontalis* Zimmermann (Scolytidae: Coleoptera) in Central America and Mexico. Turrialba 24, 379–381.
- Moser, J.C., Perry, T.J., Solheim, H., 1989. Ascospores hyperphoretic on mites associated with *Ips typographus*. Mycol. Res. 93, 513–517.
- Moser, J.C., Perry, T.J., Furuta, K., 1997. Phoretic mites and their hyperphoretic fungi associated with flying *Ips typographus japonicus* Niijima (Col., Scolytidae) in Japan. J. Appl. Entomol. 121, 425–428.
- Müller, J., Bussler, H., Gossner, M., Rettelbach, T., Duelli, P., 2008. The European spruce bark beetle *Ips typographus* in a national park: from pest to keystone species. Biodivers. Conserv. 17, 2979–3001.
- Nilssen, A.C., 1978. Spatial attack pattern of the bark beetle *Tomicus piniperda* L. (Col., Scolytidae). Norwegian J. Entomol. 25, 171–175.
- Nilssen, A.C., 1984. Long-range aerial dispersal of bark beetles and bark weevils (Coleoptera, Scolytidae and Curculionidae) in northern Finland. Ann. Entomol. Fenn. 50, 37–42.
- Nordlund, D.A., 1981. Semiochemicals: a review of the terminology. In: Nordlund, D.A., Jones, R.L., Lewis, W.J. (Eds.), Semiochemicals: Their Role in Pest Control. John Wiley and Sons, New York, pp. 13–23.
- Normark, B.B., Jordal, B.H., Farrell, B.D., 1999. Origin of a haplodiploid beetle lineage. *Proc. R. Soc. Lond., Ser.* Bull. Am. Meteorol. Soc. 266, 2253–2259.
- Nuorteva, M., 1959. Untersuchungen über einige in den Frassbildern der Borkenkäfer lebende *Medetera*-Artern (Dipt., Dolichopodidae). Ann. Entomol. Fenn. 25, 192–210.
- Ohmart, C.P., 1989. Why are there so few tree-killing bark beetles associated with angiosperms? Oikos 54, 242–245.
- Økland, B., Bjørnstad, O.N., 2006. A resource-depletion model of forest insect outbreaks. Ecology 87, 283–290.
- Ott, D.S., Yanchuk, A.D., Huber, D.P.W., Wallin, K.F., 2011. Genetic variation of lodgepole pine, *Pinus contorta* var. *latifolia*, chemical and physical defenses that affect mountain pine beetle, *Dendroctonus ponderosae*, attack and tree mortality. J. Chem. Ecol. 37, 1002–1012.

- Owen, D.R., Wood, D.L., Parmeter, J.R., 2005. Association between *Dendroctonus valens* and black stain root disease on ponderosa pine in the Sierra Nevada of California. Can. Entomol. 137, 367–375.
- Paine, T.D., Birch, M.C., Svihra, P., 1981. Niche breadth and resource partitioning by 4 sympatric species of bark beetles (Coleoptera, Scolytidae) *Oecologia* 48, 1–6.
- Paine, T.D., Raffa, K.F., Harrington, T.C., 1997. Interactions among scolytid bark beetles, their associated fungi, and live host conifers. Annu. Rev. Entomol. 42, 179–206.
- Pajares, J.A., Lanier, G.N., 1990. Biosystematics of the turpentine beetles *Dendroctonus terebrans* and *D. valens* (Coleoptera: Scolytidae). Ann. Entomol. Soc. Am. 83, 171–188.
- Paynter, Q.E., Anderbrant, O., Schlyter, F., 1990. Behavior of male and female spruce bark beetles, *Ips typographus*, on the bark of host trees during mass attack. J. Insect. Behav. 3, 529–543.
- Phillips, T.W., Atkinson, T.H., Foltz, J.L., 1989. Pheromone-based aggregation in *Orthotomicus caelatus* Eichhoff (Coleoptera: Scolytidae). Can. Entomol. 121, 933–940.
- Pitman, G.B., Vité, J.P., 1970. Field response of *Dendroctonus pseudot-sugae* (Coleoptera: Scolytidae) to synthetic frontalin. Ann. Entomol. Soc. Am. 63, 661–664.
- Pitman, G.B., Vité, J.P., Kinzer, G.W., Fentiman, A.F., 1969. Specificity of population-aggregating pheromones in *Dendroctonous*. J. Insect Physiol. 15, 363–366.
- Plattner, A., Kim, J.-J., DiGuistini, S., Breuil, C., 2008. Variation in pathogenicity of a mountain pine beetle-associated blue-stain fungus, *Grosmannia clavigera*, on young lodgepole pine in British Columbia. Can. J. Plant Pathol. 30, 1–10.
- Poland, T.M., Borden, J.H., 1998a. Competitive exclusion of *Dendroc-tonus rufipennis* induced by pheromones of *Ips tridens* and *Dryocoetes affaber* (Coleoptera: Scolytidae). J. Econ. Entomol. 91, 1150–1161.
- Poland, T.M., Borden, J.H., 1998b. Disruption of secondary attraction of the spruce beetle, *Dendroctonus rufipennis*, by pheromones of two sympatric species. J. Chem. Ecol. 24, 151–166.
- Poland, T.M., McCullough, D.G., 2006. Emerald ash borer: invasion of the urban forest and the threat to North America's ash resource. J. For. 104, 118–124.
- Pope, D.N., Coulson, R.N., Fargo, W.S., Gagne, J.A., Kelly, C.W., 1980. The allocation process and between-tree survival probabilities in *Dendroctonus frontalis* infestations. Res. Pop. Ecol. 22, 197–210.
- Popp, M.P., Johnson, J.D., Massey, T.L., 1991. Stimulation of resin flow in slash and loblolly pine by bark beetle vectored fungi. Can. J. For. Res. 21, 1124–1126.
- Powell, E.N., Townsend, P.A., Raffa, K.F., 2012. Wildfire provides refuge from local extinction but is an unlikely driver of outbreaks by mountain pine beetle. Ecol Monogr. 82, 69–84.
- Powell, J.A., Bentz, B.J., 2009. Connecting phenological predictions with population growth rates for mountain pine beetle, an outbreak insect. Landscape Ecol. 24, 657–672.
- Preisler, H.K., Hicke, J.A., Ager, A.A., Hayes, J.L., 2012. Climate and weather influences on spatial temporal patterns of mountain pine beetle populations in Washington and Oregon. Ecology 93, 2421–2434.
- Price, J.I., McCollum, D.W., Berrens, R.P., 2010. Insect infestation and residential property values: a hedonic analysis of the mountain pine beetle epidemic. Forest Pol. and Econ. 12, 415–422.
- Progar, R. A., Eglitis, A., and Lundquist, J. E. (2009). Some ecological, economic, and social consequences of bark beetle infestations.

The Western Bark Beetle Research Group: A Unique Collaboration With Forest Health Protection, 71. Proceedings of a Symposium at the 2007 Society of American Foresters Conference, October 23– 28, 2007, Portland, Oregon. United States Department of Agriculture Forest Service Pacific Northwest Research Station General Technical Report PNW-GTR-784 April 2009.

- Pureswaran, D.S., Borden, J.H., 2003. Is bigger better? Size and pheromone production in the mountain pine beetle, *Dendroctonus ponderosae* Hopkins (Coleoptera: Scolytidae). J. Insect. Behav. 16, 765–782.
- Pureswaran, D.S., Sullivan, B.T., Ayres, M.P., 2006. Fitness consequences of pheromone production and host selection strategies in a tree-killing bark beetle (Coleoptera: Curculionidae: Scolytinae). Oecologia 148, 720–728.
- Raffa, K.F., 1988. Host orientation behavior of *Dendroctonus ponderosae*: integration of token stimuli and host defenses. In: Mattson, W.J., Levieux, J., Bernard-Dagan, C. (Eds.), Mechanisms of Woody Plant Resistance to Insects and Pathogens. Springer-Verlag, New York, pp. 369–390.
- Raffa, K.F., 2001. Mixed messages across multiple trophic levels: the ecology of bark beetle chemical communication systems. Chemoecology 11, 49–65.
- Raffa, K.F., 2014. Terpenes tell different tales at different scales: glimpses into the chemical ecology of conifer–bark beetle–microbial interactions. J. Chem. Ecol. 40, 1–20.
- Raffa, K.F., Berryman, A.A., 1980. Flight responses and host selection by bark beetles. In: Berryman, A.A., Safranyik, L. (Eds.), Dispersal of Forest Insects: Evaluation, Theory, and Management Implications. Conference Office, Cooperative Extension Service, Washington State University, Pullman WA, pp. 213–233.
- Raffa, K.F., Berryman, A.A., 1982. Gustatory cues in the orientation of *Dendroctonus ponderosae* (Coleoptera: Scolytidae) to host trees. Can. Entomol. 114, 97–104.
- Raffa, K.F., Berryman, A.A., 1983. The role of host plant resistance in the colonization behavior and ecology of bark beetles (Coleoptera: Scolytidae). Ecol. Monogr. 53, 27–49.
- Raffa, K.F., Berryman, A.A., 1986. A mechanistic computer model of mountain pine beetle populations interacting with lodgepole pine stands and its implications for forest managers. For. Sci. 32, 789–805.
- Raffa, K.F., Berryman, A.A., 1987. Interacting selective pressures in conifer-bark beetle systems: a basis for reciprocal adaptations? Am. Nat. 129, 234–262.
- Raffa, K.F., Klepzig, K.D., 1989. Chiral escape of bark beetles from predators responding to a bark beetle pheromone. Oecologia 80, 566–569.
- Raffa, K.F., Dahlsten, D.L., 1995. Differential responses among natural enemies and prey to bark beetle pheromones. Oecologia 102, 17–23.
- Raffa, K.F., Smalley, E.B., 1988. Response of red and jack pines to inoculations with microbial associates of the pine engraver, *Ips pini* (Coleoptera: Scolytidae). J. For. Res. 18, 581–586.
- Raffa, K.F., Smalley, E.B., 1995. Interaction of pre-attack and induced monoterpene concentrations in conifer defense against bark beetlemicrobial complexes. Oecologia 102, 285–295.
- Raffa, K.F., Phillips, T.W., Salom, S.M., 1993. Strategies and mechanisms of host colonization by bark beetles. In: Schowalter, T.D., Filip, G.M. (Eds.), Beetle-Pathogen Interactions in Conifer Forests. Academic Press, San Diego, pp. 103–128.
- Raffa, K.F., Aukema, B.H., Erbilgin, N., Klepzig, K.D., Wallin, K.F., 2005. Interactions among conifer terpenoids and bark beetles across multiple levels of scale, an attempt to understand links between

population patterns and physiological processes. Recent Adv. Phytochem. 39, 80–118.

- Raffa, K.F., Hobson, K.R., LaFontaine, S., Aukema, B.H., 2007. Can chemical communication be cryptic? Adaptations by herbivores to natural enemies exploiting prey semiochemistry. Oecologia 153, 1009–1019.
- Raffa, K.F., Aukema, B.H., Bentz, B.J., Carroll, A.L., Hicke, J.A., Turner, M.G., Romme, W.H., 2008. Cross-scale drivers of natural disturbances prone to anthropogenic amplification: the dynamics of bark beetle eruptions. BioScience 58, 501–517.
- Raffa, K. F., Aukema, B. H., Bentz, B. J., Carroll A. L., Hicke J. A., and Kolb, T. E. Responses of tree-killing bark beetles to a changing climate. In "Climate Change and Insect Pests" (C. Björkman and P. Niemelä, Eds.). CABI, Wallingford, in press.
- Rankin, L.J., Borden, J.H., 1991. Competitive interactions between the mountain pine beetle and the pine engraver in lodgepole pine. Can. J. For. Res. 21, 1029–1036.
- Rasmussen, L.E., Greenwood, D.R., 2003. Frontalin: a chemical message of musth in Asian elephants (*Elephas maximus*). Chem. Senses 28, 433–446.
- Redmer, J.S., Wallin, K.F., Raffa, K.F., 2001. Effect of host tree seasonal phenology on substrate suitability for the pine engraver, *Ips pini* (Coleoptera: Scolytidae): implications to population dynamics and enemy free space. J. Econ. Entomol. 94, 844–849.
- Reeve, J.D., 1997. Predation and bark beetle dynamics. Oecologia 112, 48–54.
- Reeve, J.D., 2000. Complex emergence patterns in a bark beetle predator. Agric. For. Entomol. 2, 233–240.
- Régnière, J., Bentz, B., 2007. Modeling cold tolerance in the mountain pine beetle, *Dendroctonus ponderosae*. J. Insect Physiol 53, 559–572.
- Régnière, J., Powell, J., Bentz, B., Nealis, V., 2012. Effects of temperature on development, survival and reproduction of insects: Experimental design, data analysis and modeling. J. Insect Physiol. 58, 634–647.
- Reid, M.L., Roitberg, B.D., 1994. Benefits of prolonged male residence with mates and brood in pine engravers (Coleoptera: Scolytidae). Oikos 70, 140–148.
- Reid, R.W., Whitney, H.S., Watson, J.A., 1967. Reactions of lodgepole pine to attack by *Dendroctonus ponderosae* Hopkins and blue stain fungi. Can. J. Bot. 45, 1115–1126.
- Renwick, J.A.A., Vité, J.P., 1969. Bark beetle attractants: mechanism of colonization by *Dendroctonus frontalis*. Nature 224, 1222–1223.
- Ricker, W.E., 1954. Stock and recruitment. J. Fish. Res. Board Can. 11, 559–623.
- Rittmaster, R., Adamowicz, W.L., Amiro, B., Pelletier, R.T., 2006. Economic analysis of health effects from forest fires. Can. J. For. Res. 36, 868–877.
- Roberds, J.H., Strom, B.L., 2006. Repeatability estimates for oleoresin yield measurements in three species of the southern pines. For. Ecol. Manage. 228, 215–224.
- Robins, G.L., Reid, M.L., 1997. Effects of density on the reproductive success of pine engravers: is aggregation in dead trees beneficial? Ecol. Entomol. 22, 329–334.
- Romme, W.H., Knight, D.H., Yavitt, J.B., 1986. Mountain pine beetle outbreaks in the Rocky Mountains: regulators of primary productivity? Am. Nat. 127, 484–494.
- Rosner, S., Hannrup, B., 2004. Resin canal traits relevant for constitutive resistance of Norway spruce against bark beetles: environmental and genetic variability. For. Ecol. Manage. 200, 77–87.

- Rudinsky, J.A., 1962. Ecology of Scolytidae. Annu. Rev. Entomol. 7, 327–348.
- Rudinsky, J.A., Michael, R.R., 1973. Sound production in Scolytidae: stridulation by female *Dendroctonus* beetles. J. Insect Physiol. 19, 689–705.
- Rudinsky, J.A., Morgan, M.E., Libbey, L.M., Putnam, T.B., 1974. Antiaggregative rivalry pheromone of the mountain pine beetle, and a new arrestant of the southern pine beetle. Environ. Entomol. 3, 90–98.
- Ruel, J.J., Ayres, M.P., Lorio, P.L., 1998. Loblolly pine responds to mechanical wounding with increased resin flow. Can. J. For. Res. 28, 596–602.
- Rühm, W., 1956. Die Nematoden der Ipiden. Parasitologische Schriftenreihe 6, Veb Gustav Fischer Verlag, Jena.
- Ryall, K.L., Fahrig, L., 2005. Habitat loss decreases predator-prey ratios in a pine-bark beetle system. Oikos 110, 265–270.
- Ryan, R.B., Rudinsky, J.A., 1962. Biology and habits of the Douglas-fir beetle parasite, *Coeloides brunneri* Viereck (Hymenoptera: Braconidae), in western Oregon. Can. Entomol. 94, 748–763.
- Ryker, L.C., Rudinsky, J.A., 1976. Sound production in Scolytidae: aggressive and mating behavior of the mountain pine beetle. Ann. Entomol. Soc. Am. 69, 677–680.
- Sachtleben, H., 1952. Die parasitischen Hymenopteren des Fichtenborkenkäfers. Ips typographus L. Beitr. Entomol. 2, 137–189.
- Safranyik, L., Carroll, A.L., 2006. The biology and epidemiology of the mountain pine beetle in lodgepole pine forests. In: Safranyik, L., Wilson, W.R. (Eds.), The Mountain Pine Beetle: A Synthesis of Biology, Management, and Impacts on Lodgepole Pine. Natural Resources Canada, Canadian Forest Service, Pacific Forestry Centre, Victoria, B.C., Canada, pp. 3–66.
- Safranyik, L., Shrimpton, D.M., Whitney, H.S., 1975. An interpretation of the interaction between lodgepole pine, the mountain pine beetle and its associated blue stain fungi in western Canada. In: Baumgartner, M. (Ed.), Management of Lodgepole Pine Ecosystems, Washington State University Cooperative Extension Service, Pullman, WA, pp. 406–428.
- Safranyik, L., Shore, T.L., Linton, D.A., 1996. Ipsdienol and lanierone increase *Ips pini* Say (Coleoptera: Scolytidae) attack and brood density in lodgepole pine infested by mountain pine beetle. Can. Entomol. 128, 199–207.
- Safranyik, L., Carroll, A.L., Régnière, J., Langor, D.W., Riel, W.G., Shore, T.L., et al., 2010. Potential for range expansion of mountain pine beetle into the boreal forest of North America. Can. Entomol. 142, 415–442.
- Saint-Germain, M., Buddle, C.M., Drapeau, P., 2007. Primary attraction and random landing in host-selection by wood-feeding insects: a matter of scale? Agric. For. Entomol. 9, 227–235.
- Saint-Germain, M., Drapeau, P., Buddle, C.M., 2009. Landing patterns of phloem- and wood-feeding Coleoptera on black spruce of different physiological and decay states. Environ. Entomol. 38, 797–802.
- Sallé, A., Raffa, K.F., 2007. Interactions among intraspecific competition, emergence patterns, and host selection behaviour in *Ips pini* (Coleoptera: Scolytinae). Ecol. Entomol. 32, 162–171.
- Salom, S.M., McLean, J.A., 1989. Influence of wind on the spring flight of *Trypodendron lineatum* (Olivier) (Coleoptera: Scolytidae) in a secondgrowth coniferous forest. Can. Entomol. 121, 109–119.
- Samarasekera, G.D., Bartell, N.V., Lindgren, B.S., Cooke, J.E., Davis, C. S., James, P.M., et al., 2012. Spatial genetic structure of the mountain pine beetle (*Dendroctonus ponderosae*) outbreak in western Canada:

historical patterns and contemporary dispersal. Mol. Ecol. 21, 2931–2948.

- Samson, P.R., 1984. The biology of *Roptrocerus xylophagorum* (Hym.: Torymidae), with a note on its taxonomic status. Entomophaga 29, 287–298.
- Sandstrom, P., Welch, W.H., Blomquist, G.J., Tittiger, C., 2006. Functional expression of a bark beetle cytochrome P450 that hydroxylates myrcene to ipsdienol. Insect Biochem. Mol. Biol. 36, 835–845.
- Schiebe, C., Hammerbacher, A., Birgersson, G., Witzell, J., Brodelius, P. E., Gershenzon, J., et al., 2012. Inducibility of chemical defenses in Norway spruce bark is correlated with unsuccessful mass attacks by the spruce bark beetle. Oecologia 170, 183–198.
- Schlyter, F., Birgersson, G., 1989. Individual variation in bark beetle and moth pheromones: a comparison and an evolutionary background. Holarctic Ecol. 12, 457–465.
- Schlyter, F., Anderbrant, O., 1993. Competition and niche separation between two bark beetles: existence and mechanisms. Oikos 68, 437–447.
- Schlyter, F., Birgersson, G., Byers, J.A., Bakke, A., 1992. The aggregation pheromone of *Ips duplicatus*, and its role in competitive interactions with *I. typographus*. Chemoecology 3, 103–112.
- Schoeller, E.N., Husseneder, C., Allison, J.D., 2012. Molecular evidence of facultative intraguild predation by *Monochamus titillator* larvae (Coleoptera: Cerambycidae) on members of the southern pine beetle guild. Naturwissenschaften 99, 913–924.
- Schroeder, L.M., 1996. Interactions between the predators *Thanasimus formicarius* (Col.: Cleridae) and *Rhizophagus depressus* (Col: Rhizophagidae), and the bark beetle *Tomicus piniperda* (Col.: Scolytidae). Entomophaga 41, 63–75.
- Schroeder, L.M., 1999a. Population levels and flight phenology of bark beetle predators in stands with and without previous infestations of the bark beetle *Tomicus piniperda*. For. Ecol. Manage. 123, 31–40.
- Schroeder, L.M., 1999b. Prolonged development time of the bark beetle predator *Thanasimus formicarius* (Col.: Cleridae) in relation to its prey species *Tomicus piniperda* (L.) and *Ips typographus* (L.) (Col.: Scolytidae). Agric. For. Entomol. 1, 127–135.
- Schroeder, L.M., 2007. Escape in space from enemies: a comparison between stands with and without enhanced densities of the spruce bark beetle. Agric. For. Entomol. 9, 85–91.
- Schroeder, L.M., Weslien, J., 1994. Reduced offspring production in the bark beetle *Tomicus piniperda* in pine bolts baited with ethanol and α-pinene which attract antagonistic insects. J. Chem. Ecol. 20, 1429–1444.
- Schurig, V., Weber, R., Klimetzek, D., Kohnle, U., Mori, K., 1982. Enantiomeric composition of "lineatin" in three sympatric ambrosia beetles. Naturwissenschaften 69, 602–603.
- Schwerdfeger, F. (1955). Pathogenese der Borkenkäfer-Epidemie. Nordwestdeutschland. Schriftenreiheder Forstlichen Fakultät der Universität Göttingen, 13/14, 135 p.
- Scott, J.J., Oh, D.-C., Yuceer, M.C., Klepzig, K.D., Clardy, J., Currie, C.R., 2008. Bacterial protection of beetle-fungus mutualism. Science 322, 63.
- Senger, S.E., Roitberg, B.D., 1992. Effects of parasitism by *Tomicobia tibialis* Ashmead (Hymenoptera: Pteromalidae) on reproductive parameters of female pine engravers, *Ips pini* (Say). Can. Entomol. 124, 509–513.
- Seybold, S.J., Quilici, D.R., Tillman, J.A., Vanderwel, D., Wood, D.L., Blomquist, G.J., 1995. *De novo* biosynthesis of the aggregation pheromone components ipsenol and ipsdienol by the pine bark beetles *Ips*

paraconfusus Lanier and *Ips pini* (Say) (Coleoptera: Scolytidae). Proc. Natl. Acad. Sci. U. S. A. 92, 8393–8397.

- Shepherd, R.F., 1966. Factors influencing the orientation and rates of activity of *Dendroctonus ponderosae* (Coleoptera: Scolytidae). Can. Entomol. 98, 507–518.
- Shi, Z.-H., Wang, B., Clarke, S.R., Sun, J.H., 2012. Effect of associated fungi on the immunocompetence of red turpentine beetle larvae, *Dendroctonus valens* (Coleoptera: Curculionidae: Scolytinae). Insect Sci. 19, 579–584.
- Shimizu, A., Tanaka, R., Akiba, M., Masuya, H., Iwata, R., Fukuda, K., Kanzaki, N., 2013. Nematodes associated with *Dryocoetes uniseriatus* (Coleoptera: Scolytidae). Environ. Entomol. 42, 79–88.
- Shore, T.L., Safranyik, L., Lindgren, B.S., 1992. The response of mountain pine beetle (*Dendroctonus ponderosae*) to lodgepole pine trees baited with verbenone and *exo*-brevicomin. J. Chem. Ecol. 18, 533–541.
- Simard, M., Powell, E.N., Raffa, K.F., Turner, M.G., 2012. What explains landscape patterns of tree mortality caused by bark beetle outbreaks in Greater Yellowstone? Glob. Ecol. Biogeogr. 21, 556–567.
- Simpson, S.J., McCaffery, A.R., Haegele, B.F., 1999. A behavioural analysis of phase change in the desert locust. Biol. Rev. 74, 461–480.
- Six, D.L., 2012. Ecological and evolutionary determinants of bark beetlefungus symbioses. Insects 3, 339–366.
- Six, D.L., Klepzig, K.D., 2004. *Dendroctonus* bark beetles as model systems for the study of symbiosis. Symbiosis 37, 207–232.
- Six, D.L., Wingfield, M.J., 2011. The role of phytopathogenicity in bark beetle–fungus symbioses: a challenge to the classic paradigm. Annu. Rev. Entomol. 56, 255–272.
- Smith, G.D., Carroll, A.L., Lindgren, B.S., 2009. The life history of a secondary bark beetle, *Pseudips mexicanus* (Coleoptera: Curculionidae: Scolytinae), in lodgepole pine. Can. Entomol. 141, 56–69.
- Smith, G.D., Carroll, A.L., Lindgren, B.S., 2011. Facilitation in bark beetles: endemic mountain pine beetle gets a helping hand (Coleoptera: Curculionidae: Scolytinae). Agric. For. Entomol. 13, 37–43.
- Southwood, T.R.E., Comins, H.N., 1976. A synoptic population model. J. Anim. Ecol. 45, 949–965.
- Steed, B.E., Wagner, M.R., 2008. Seasonal pheromone response by *Ips pini* in northern Arizona and western Montana, USA. Agric. For. Entomol. 10, 189–203.
- Stenseth, N.C., Kirkendall, L.R., Moran, N., 1985. On the evolution of pseudogamy. Evolution 39, 294–307.
- Stephen, F.M., Browne, L.E., 2000. Application of Eliminade[™] parasitoid food to boles and crowns of pines (Pinaceae) infested with *Dendroctonus frontalis* (Coleoptera: Scolytidae). Can. Entomol. 132, 983–985.
- Stephen, F.M., Dahlsten, D.L., 1976. The arrival sequence of the arthropod complex following attack by *Dendroctonus brevicomis* (Coleoptera: Scolytidae) in ponderosa pine. Can. Entomol. 108, 283–304.
- Stoszek, K.J., Rudinsky, J.A., 1967. Injury of Douglas-fir trees by maturation feeding of the Douglas-fir hylesinus, *Pseudohylesinus nebulosus* (Coleoptera: Scolytidae). Can. Entomol. 99, 310–311.
- Strom, B.L., Roton, L.M., Goyer, R.A., Meeker, J.R., 1999. Visual and semiochemical disruption of host finding in the southern pine beetle. Ecol. Appl. 9, 1028–1038.
- Sturgeon, K.B., Mitton, J.B., 1986. Allozyme and morphological differentiation of mountain pine beetles *Dendroctonus ponderosae* Hopkins associated with host tree. Evolution 40, 290–302.
- Sullivan, B.T., Berisford, C.W., 2004. Semiochemicals from fungal associates of bark beetles may mediate host location behavior of parasitoids. J. Chem. Ecol. 30, 703–717.

- Sun, J., Miao, Z., Zhang, Z., Zhang, Z., Gillette, N.E., 2004. Red turpentine beetle, *Dendroctonus valens* LeConte (Coleoptera: Scolytidae), response to host semiochemicals in China. Environ. Entomol. 33, 206–212.
- Sun, J., Lu, M., Gillette, N.E., Wingfield, M.J., 2013. Red turpentine beetle, innocuous native becomes invasive tree killer in China. Annu. Rev. Entomol. 58, 293–311.
- Teale, S.N., Lanier, G.N., 1991. Seasonal variability in response of *Ips pini* (Coleoptera: Scolytidae) to ipsdienol in New York. J. Chem. Ecol. 17, 1145–1158.
- Thalenhorst, W., 1958. Grundzüge der Populations dynamik des grossen Fichtenborkenkäfers *Ips typographus* L. Schriftenreiheder Forstlichen Fakultät der Universität Göttingen 21, 1–126.
- Thong, C.H.S., Webster, J.M., 1983. Nematode parasites and associates of *Dendroctonus* spp. and *Trypodendron lineatum* (Coleoptera, Scolytidae), with a description of *Bursaphelenchus varicauda* n. sp. J. Nematol. 15, 312–318.
- Tømmerås, B.Å., 1985. Specialization of the olfactory receptor cells in the bark beetle *Ips typographus* and its predator *Thanasimus formicarius* to bark beetle pheromones and host tree volatiles. J. Comp. Physiol. A 157, 335–341.
- Tømmerås, B.Å., 1988. The clerid beetle, *Thanasimus formicarius*, is attracted to the pheromone of the ambrosia beetle, *Trypodendron lineatum*. Experientia 44, 536–537.
- Trần, J.K.I., Ylioja, T., Billings, R.F., Régnière, J., Ayres, M.P., 2007. Impact of minimum winter temperatures on the population dynamics of *Dendroctonus frontalis*. Ecol. Appl. 17, 882–899.
- Turchin, P., Taylor, A.D., Reeve, J.D., 1999. Dynamical role of predators in population cycles of a forest insect: an experimental test. Science 285, 1068–1071.
- Vanhaelen, M., Vanhaelen-Fastré, R., Geeraerts, J., 1978. Volatile constituents of *Trichothecium roseum*. Sabouraudia 16, 141–150.
- VanLaerhoven, S.L., Stephen, F.M., 2008. Incidence of honeydew in southern pine-hardwood forests: implications for adult parasitoids of the southern pine beetle, *Dendroctonus frontalis* (Coleoptera: Scolytidae). Biocontrol Sci. Technol. 18, 957–965.
- Vité, J.P., Williamson, D.L., 1970. *Thanasimus dubius*: prey perception. J. Insect Physiol. 16, 233–239.
- Vité, J.P., Bakke, A., Renwick, J.A.A., 1972. Pheromones in *Ips* (Coleoptera: Scolytidae): occurrence and production. Can. Entomol. 104, 1967–1975.
- Wagner, T.L., Gagne, J.A., Sharpe, P.J.H., Coulson, R.N., 1984. A biophysical model of southern pine beetle Dendroctonus frontalis (Coleoptera: Scolytidae) development. Ecol. Model. 21, 125–147.
- Wallin, K.F., Raffa, K.F., 1999. Altered constitutive and inducible phloem monoterpenes following natural defoliation of jack pine: implications to host mediated inter-guild interactions and plant defense theories. J. Chem. Ecol. 25, 861–880.
- Wallin, K.F., Raffa, K.F., 2000. Influences of external chemical cues and internal physiological parameters on the multiple steps of post-landing host selection behavior of *Ips pini* (Coleoptera: Scolytidae). Environ. Entomol. 29, 442–453.
- Wallin, K.F., Raffa, K.F., 2001. Effects of folivory on subcortical plant defenses: can defense theories predict interguild processes? Ecology 82, 1387–1400.
- Wallin, K.F., Raffa, K.F., 2002. Prior encounters modulate subsequent choices in host acceptance behavior by the bark beetle *Ips pini*. Entomol. Exp. Applic. 103, 205–218.

- Wallin, K.F., Raffa, K.F., 2004. Feedback between individual host selection behavior and population dynamics in an eruptive insect herbivore. Ecol. Monogr. 74, 101–116.
- Wallin, K.F., Rutledge, J., Raffa, K.F., 2002. Heritability of host acceptance and gallery construction behaviors of the bark beetle *Ips pini* (Coleoptera: Scolytidae). Environ. Entomol. 31, 1276–1281.
- Wang, B., Lu, M., Cheng, C., Salcedo, C., Sun, J., 2013. Saccharidemediated antagonistic effects of bark beetle fungal associates on larvae. Biol. Lett. 9, 20120787.
- Warzée, N., Gilbert, M., Grégoire, J.-C., 2006. Predator/prey ratios: a measure of bark-beetle population status influenced by stand composition in different French stands after the 1999 storms. Ann. For. Sci. 63, 301–308.
- Webber, J.F., 1990. The relative effectiveness of *Scolytus scolytus, S. multistriatus and S. kirschii* as vectors of Dutch elm disease. Eur. J. For. Pathol. 20, 184–192.
- Wegensteiner, R., 2004. Pathogens in bark beetles. In: Lieutier, F., Day, K. R., Battisti, A., Grégoire, J.-C., Evans, H.F. (Eds.), Bark and Wood Boring Insects in Living Trees in Europe, a Synthesis. Kluwer, Dordrecht, pp. 291–313.
- Wegensteiner, R., Dedryver, C.-A., Pierre, J.-S., 2010. The comparative prevalence and demographic impact of two pathogens in swarming *Ips typographus* adults: a quantitative analysis of long term trapping data. Agric. For. Entomol. 12, 49–57.
- Weiser, J., 1961. Die Mikrosporidien als Parasiten der Insekten. Monographien zur angewandte Entomologie 17. Hamburg and Berlin, Paul Parey.
- Wermelinger, B., Duelli, P., Obrist, M.K., 2002. Dynamics of saproxylic beetles (Coleoptera) in windthrow areas in alpine spruce forests. Forest Snow and Landscape Research 77, 133–148.
- Wermelinger, B., Obrist, M.K., Baur, H., Jakoby, O., Duelli, P., 2013. Synchronous rise and fall of bark beetle and parasitoid populations in windthrow areas. Agric. For. Entomol. 15, 301–309.
- Werner, R.A., Holsten, E.H., 1985. Factors influencing generation times of spruce beetles in Alaska. Can. J. For. Res. 15, 438–443.
- Werner, R.A., Raffa, K.F., Illman, B.L., 2006. Insect and pathogen dynamics. In: Chapin III, F.S., Oswood, M., Van Cleve, K., Viereck, L.A., Verbyla, D. (Eds.), Alaska's Changing Boreal Forest. Oxford University Press, Oxford, pp. 133–146.
- Weslien, J., Regnander, J., 1992. The influence of natural enemies on brood production in *Ips typographus* (Col. Scolytidae) with special reference to egg-laying and predation by *Thanasimus formicarius* (Col.: Cleridae). Entomophaga 37, 333–342.
- Wichmann, L., Ravn, H.P., 2001. The spread of *Ips typographus* (L.) (Coleoptera, Scolytidae) attacks following heavy windthrow in Denmark, analysed using GIS. For. Ecol. Manage. 148, 31–39.
- Wilkinson, R.C., McClelland, W.T., Murillo, R.M., Ostmark, E.O., 1967. Stridulation and behavior in two southeastern *Ips* bark beetles (Coleoptera: Scolytidae). Fla. Entomol. 50, 185–195.

- Wilson, E.O., 1971. The Insect Societies. Harvard University Press, Cambridge.
- Witcosky, J.J., Schowalter, T.D., Hansen, E.M., 1986a. *Hylastes nigrinus* (Coleoptera: Scolytidae), *Pissodes fasciatus*, and *Steremnius carinatus* (Coleoptera: Curculionidae) as vectors of black-stain root disease of Douglas-fir. Environ. Entomol. 15, 1090–1095.
- Witcosky, J.J., Schowalter, T.D., Hansen, E.M., 1986b. The influence of time of precommercial thinning on the colonization of Douglas-fir by three species of root-colonizing insects. Can. J. For. Res. 16, 745–749.
- Wood, D.L., 1972. Selection and colonization of ponderosa pine by bark beetles. *In* "Insect–Plant Relationships" (H. F. van Emden, Ed.). Symp. R. Entomol. Soc. Lond. 6, 101–107.
- Wood, D.L., 1982. The role of pheromones, kairomones, and allomones in the host selection and colonization behavior of bark beetles. Annu. Rev. Entomol. 27, 411–446.
- Wood, S.L., 1982. The bark and ambrosia beetles of North and Central America (Coleoptera: Scolytidae), a taxonomic monograph. Great Basin Nat. Mem. 6, 1–1359.
- Wood, S.L., 1986. A reclassification of the genera of Scolytidae (Coleoptera). Great Basin Nat. Mem. 10, 1–126.
- Wood, S.L., Bright, D.E., 1992. A catalog of Scolytidae and Platypodidae (Coleoptera), part 2: Taxonomic index. Great Basin Nat. Mem. 13, 1–1553.
- Yan, Z.-G., Sun, J., Owen, D., Zhang, Z., 2005. The red turpentine beetle, *Dendroctonus valens* LeConte (Scolytidae): an exotic invasive pest of pine in China. Biodivers. Conserv. 14, 1735–1760.
- Young, J.C., Silverstein, R.M., Birch, M.C., 1973. Aggregation pheromone of the beetle *Ips confusus*: isolation and identification. J. Insect Physiol. 19, 2273–2277.
- Zayed, A., Constantin, S.A., Packer, L., 2007. Successful biological invasion despite a severe genetic load. PLoS One 2, e868.
- Zhao, T., Krokene, P., Hu, J., Christiansen, E., Björklund, N., Långström, B., Solheim, H., Borg-Karlson, A.-K., 2011. Induced terpene accumulation in Norway spruce inhibits bark beetle colonization in a dose-dependent manner. PLoS One 6, e26649.
- Zhou, J., Ross, D.W., Niwa, C.G., 2001. Kairomonal response of *Thana-simus undatulus*, *Enoclerus sphegeus* (Coleoptera: Cleridae), and *Temnochila chlorodia* (Coleoptera: Trogositidae) to bark beetle semi-ochemicals in Eastern Oregon. Environ. Entomol. 30, 993–998.
- Zumr, V., 1992. Dispersal of the spruce bark beetle *Ips typographus* (L.) (Col., Scolytidae) in spruce woods. J. Appl. Entomol. 114, 348–352.
- Zwölfer, W., 1957. Ein Jahrzehnt forstentomologischer Forschung. 1946– 1956. Z. angew. Entomol. 40, 422–432.