# Principles for rainforest and grassland restoration in the Anamalai hills





Nature Conservation Foundation Mysore & Vattakanal Conservation Trust, Kodaikanal

November 2006





#### Suggested citation:

**NCF & VCT (2006).** Principles for rainforest and grassland restoration in the Anamalai hills. Nature Conservation Foundation, Mysore, and Vattakanal Conservation Trust, Kodaikanal.

#### **Contributors:**

Nature Conservation Foundation Divya Mudappa & T. R. Shankar Raman

Vattakanal Conservation Trust Bob Stewart & Tanya Balcar

#### Translation (Tamil version):

Dilip Venugopal

#### Acknowledgements:

We are extremely grateful to M. Ananda Kumar, Manish Chandi, and Nandini Rajamani for comments and suggestions that helped improve this document. Theodore Baskaran considerably improved the Tamil version and helped translate specific sections, for which we are thankful. We are also grateful to the plantation companies partnering with NCF on the rainforest project on the Valparai plateau: Tea Estates India Ltd, Parry Agro Industries Ltd, Tata Coffee Ltd, and BBTC Ltd. Invaluable support of the Tamil Nadu Forest Department, particularly the Wildlife Warden, Range Officers, and other staff of the Indira Gandhi Wildlife Sanctuary is also gratefully acknowledged. Our field staff, Dinesh, Sathish, Murthy, and Krishnan, have also contributed immensely to the execution of this project. A large number of students, volunteers, colleagues, and friends have also helped us over the years in fieldwork and contributed to our learning from the project.

#### Financial support:

The rainforest restoration project in the Valparai plateau of the Anamalai hills is a long-term field initiative of NCF's research and conservation action currently supported by: Conservation, Food and Health Foundation, USA UNDP-GEF Small Grants Programme, India Barakat, Inc., USA Ford Foundation, India We thank the above agencies for enabling the publication of this document and holding the parallel workshops.

#### **Photographs:**

© Divya & Sridhar, Nature Conservation Foundation, Mysore

# CONTENTS

	Page
Restoration of tropical rainforest: principles and practice	1
Tropical rainforests: an introduction	1
Restoration: principles and guidelines	3
Rainforest restoration: practical aspects	6
Destaurtion of shale graveland a convetours lusishts from the Dalui hills	14
Restoration of shola-grassland ecosystems: Insights from the Palni hills	14
Nursery and aftercare methodology	15
Role of weeds and exotic species	16
Grassland restoration	16
Basic definitions	21
List of Tables	
Tree species of mid-elevation rainforests for rainforest restoration plantings	10
Ripe fruit and seed availability of mid-elevation rainforest trees in Anamalai hills	12
Full range of woody species for shola restoration in the Palni Hills	18
Characteristic tree species in rainforests at different altitudes	22
Exotic species to note in the mid- and high-elevation areas of the Anamalai hills	23

### Restoration of tropical rainforest: principles and practice

#### **Divya Mudappa & T. R. Shankar Raman** Nature Conservation Foundation, Mysore

#### **TROPICAL RAINFOREST: AN INTRODUCTION**

Among all forest types on Earth, the greatest diversity of living organisms is found in the tropical rainforest. Also called tropical wet evergreen forest, this forest type occurs in those parts around the equator with over 2,000 millimetres of annual rainfall distributed over most of the year. Dry periods with less than 60 millimetres rainfall occur only for a few weeks at most. As a result, there is luxuriant vegetation and most trees remain green year-round.

Trees and woody climbers called *lianas* dominate the vegetation of a tropical rain forest. The canopy reaches an average height of 30 metres or more, with some *emergent* trees nearly 50 metres in height, towering over the others. The tree canopy is dense, allowing <10% of the sunlight from reaching the forest floor. There is a great diversity of herbs, shrubs, ferns, orchids, and plants called *epiphytes* that grow on top of



the other plants. Even tree bark and leaf surfaces are micro-ecosystems that shelter a multitude of smaller plants, fungi, lichens, and mosses. The rich tapestry of vegetation supports a diversity of animals from minute mites and springtails in the soil to elephants and hornbills. The lives of these species are closely linked to form the complex rainforest habitat.

#### Complexity

The complexity of these ecosystems stems from two reasons. The first is structural complexity: the forest has many layers ranging from subsoil belowground, leaf litter, to aboveground layers such as ground vegetation, understorey, mid-storey, canopy, and emergent trees. A second reason is the varied dependence and interactions among the various rainforest organisms. For example, there is competition for light and moisture among plants, mutualisms of pollination and seed dispersal between plants and animals, herbivory and predation.

#### Dynamics

Individual trees in tropical rainforest may live for hundreds of years and to a human observer the forest may look the same year after year. Yet, rainforests are dynamic ecosystems. Biologists have documented intricate details of many processes such as the birth and death of rainforest plants, competition among seedlings, fluctuations within years and across years in the patterns of flowering and fruiting, and their corresponding influences on animal populations and movements. In relatively undisturbed rainforest, one major natural dynamic process is what has been called tree fall gap dynamics. Occasionally, large rainforest trees fall, bringing down other nearby vegetation and creating a gap in the dense canopy through which sunlight streams down to the floor. This triggers the germination of pioneer tree species from seeds lying in the soil and stimulates the growth of many rainforest tree seedlings as well. Rapid recovery ensues and in a matter of years, the gap closes again with the growth of evergreen vegetation in the case of undisturbed forests and deep forest interiors.

#### **Tropical Rainforests of the Western Ghats**

Tropical wet evergreen forests in the Western Ghats occur all along the Western parts from Maharashtra to Kerala. The best rainforests, however, are found in the southern half of the Ghats. The region south of the Palghat gap (a 30 km-wide break in the mountain range), known as the southern Western Ghats, contains some of the highest peaks and vast stretches of climax evergreen forest types. It also contains much of the plant and animal diversity, particularly *endemic* species (species not found anywhere else in the world). The Anamalai hills region is particularly special as it contains the entire range of evergreen forest types and its representative species of plants and animals.

#### Major rainforest types in the southern Western Ghats

At least five major types of wet evergreen forest or rainforest are found in the Anamalai hills region depending on elevation above sea level and aspect (eastern *versus* western slopes of the main hill range):

#### 1. Plains and low elevation wet evergreen forest

This type is found at elevations below 700 m, particularly on the western side of the Ghats. It is characterized by tall dipterocarp trees including many endemics: *Dipterocarpus indicus* and *Dipterocarpus bourdilloni, Vateria indica, Hopea ponga*. Historically, much of this type has been lost, especially in the plains. Examples exist in areas near Manamboli and Vazhachal.

#### 2. Medium elevation wet evergreen forest

This is the most extensive wet evergreen type in the Anamalai hills today, found at elevations between 700 m and 1,400 m. It is characterized by tree species such as *Cullenia exarillata*, *Mesua ferrea*, *Palaquium ellipticum*, and *Myristica dactyloides*. Much of this rainforest type occurs as fragments, including on private lands in the Valparai plateau and Nelliampathy hills. Examples of this type can be found at Iyerpadi near Valparai, near Uralikkal-Surulimalai and in near Malakkiparai.

#### 3. Transitional forests with Lauraceae

As we move higher, between 1,400 m and 1,700 m, the above forest type changes to montane forest through this transitional forest type. This type has many Lauraceae species such as *Persea macrantha*, *Neolitsea* sp. and *Litsea sp*. An example is Akkamalai forest.

#### 4. Shola forest

The typical shola forest, a kind of stunted montane wet evergreen forest, is found at elevations above 1,800 m. This type is found only in the hills of the Nilgiris, Anamalais, and Palnis in the Western Ghats. Characteristic trees include *Schefflera racemosa, Michelia nilagirica*, and *Prunus ceylanica*. Examples are seen in Konalar-Grass Hills and in Eravikulam.

#### Threats

Around the world, tropical rainforests are among the most threatened ecosystems today. Over 100 million hectares are lost or severely degraded every decade due to human-caused destruction. Clearing for agriculture, plantations, roads, reservoirs, logging for timber, extraction of minor forest produce, invasions by weedy species, grazing, unplanned development and urbanisation are some of the major threats to tropical rainforests today. Besides direct loss of forest cover (deforestation), these have resulted in fragmentation (leaving remnants of forest surrounded by non-forest habitats), and created large areas of secondary forest (second growth or regenerating vegetation in degraded or disturbed areas).

#### **RESTORATION: PRINCIPLES AND GUIDELINES**

#### What is restoration?

Restoration is the process of returning an ecosystem to its original state prior to disturbance or human impact. *Ecological restoration is defined as the process of assisting the recovery of an ecosystem that has been degraded, damaged, or destroyed* (Society for Ecological Restoration International Science and Policy Working Group 2004).

#### What is recovery?

In the context of restoration, *recovery means the process of returning to similar conditions as reference sites*:

- 1) The natural structural characteristics of the ecosystem such as multi-layer vegetation, tree canopy cover, etc.
- 2) The natural functional attributes and dynamics of the ecosystem such as pollination, dispersal, decomposition, etc., and
- 3) The characteristic indigenous species assemblages of the ecosystem, such as the plants, animals, fungi, etc. found in reference sites.

#### What are reference sites?

Restoration should always be towards a goal. *Reference sites* help determine that goal. Reference sites are sites containing representative examples of the area under restoration as it was prior to human disturbance. They may also be relatively undisturbed sites located in the same environmental setting (e.g., same elevation, rainfall zone, and soil type), which have been subjected to little or no human impacts.

#### When is restoration necessary?

It is a common misconception that if we strictly protect an area, it will naturally recover because 'Nature knows best'. This may be true for large areas of little disturbed forests, but we now know that many areas will not recover even after decades of protection. In such areas carefully planned intervention in the form of restoration becomes *necessary* because:

- 1) natural recovery of the original vegetation and associated animal communities will not occur even under strict protection following the removal or curtailment of disturbance factors,
- 2) natural recovery may take an enormous amount of time (decades to centuries) unless we intervene to 'assist the recovery' of the degraded site, and
- 3) meeting specific conservation goals requires the revival of specific sites within a specific time period.

#### What kinds of sites need restoration?

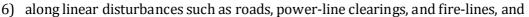
Restoration may be necessary in a wide variety of sites such as areas where:

- 1) there is heavy infestation of weeds, grasses, and vines, choking natural vegetation,
- 2) the soil seed bank is depleted or lost due to historical disturbance such as fire and grazing,
- 3) parent trees that can produce seeds are locally extinct, as in isolated fragments,
- 4) natural forests have been replaced by monoculture timber plantations or cash crops,
- 5) settlements, plantations, or other land-use existed earlier but are now abandoned,
- 6) soil nutrient status and symbiotic mycorrhizal fungal populations are lost or reduced,
- 7) large areas have been cleared or mined with top soil lost, eroded, or depleted, or
- 8) open areas have been created due to clear-felling, fires, or landslides.

# Where should we target restoration efforts?

Sites need to be prioritized for restoration in forest landscapes using specific criteria based on ecological and conservation needs. This could include, for instance:

- 1) sites that are habitats of particular threatened or endemic species,
- 2) stream sides and river courses,
- degraded areas within or along the edges of existing wildlife sanctuaries and reserved forests,
- 4) edges of forest fragments, adjoining plantations or other habitats
- 5) corridors linking forest fragments,



7) the land matrix (plantations, fields, streams etc.) surrounding fragments or reserves

#### What is the role for protection?

Protection efforts need to go hand-in-hand with restoration. Larger areas of forest, especially relatively undisturbed forests, need continued protection. In most such cases, one should **not** carry out restoration or planting activities (including gap or supplementation planting, 'assisted natural regeneration', food species enhancement, etc.) and allow natural processes to operate.

In sites selected for restoration using the criteria listed above, we need to ensure protection from disturbances that led to the degradation in the first place. For instance, sites degraded by grazing or fire need to be protected from cattle and fires. Sites degraded by fuel-wood removal and felling need to be protected from cutting of native species (although woody weeds such as *Lantana* may be cut and alternatives provided for local people).

#### How should we deal with exotic species?


Many exotic species (e.g., *Eucalyptus* spp., *Acacia auriculiformis*, *Acacia mearnsii*, pines, *Casuarina equisetifolia*) have been planted widely, even inside wildlife sanctuaries and national parks. In addition, many herbaceous weeds have been introduced and spread due to various human activities and regular small-scale disturbances. Sometimes exotic species have been planted as they are considered to provide food for wildlife (e.g., *Maesopsis eminii*).

In general, one should **strictly avoid planting exotics** close to or within wildlife conservation areas. This is because, such species have various detrimental effects on natural ecological processes, native vegetation, and many wildlife populations through:

- Reduction in ground water table (e. g., *Eucalyptus* spp.)
- > Alteration of soil characteristics and microclimate
- Suppression or alteration of native plant communities (e.g., *Maesopsis eminii*)
- Proliferation of other weeds (e.g., Lantana camara often grows in the understorey of Eucalyptus plantations)
- Change in forest structure and function (most exotics)
- Invasion into surrounding landscape (many exotics, Maesopsis eminii, Acacia mearnsii, Spathodea campanulata)
- Reduction in native biological diversity, particularly affecting specialized mature forest species (e. g., Malabar Trogon, Nilgiri langur)

It is however possible to restore rainforests in sites currently dominated by exotic species. In sites under *Eucalyptus* and *Maesopsis* canopies, restoration efforts by removal of herbaceous understorey weeds (without cutting native vegetation) and planting of a diversity of native species has proved quite successful.





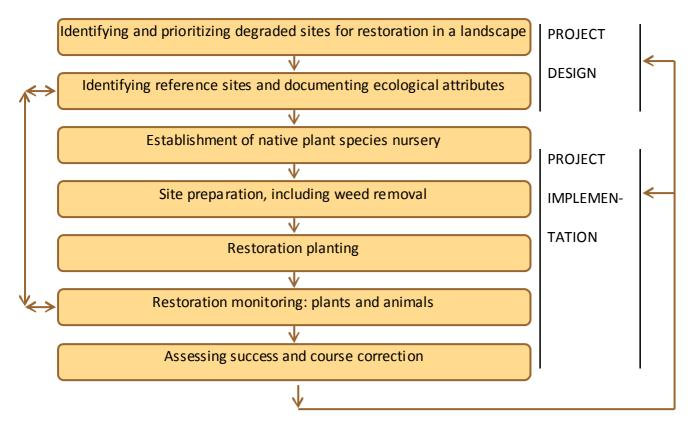
#### **Restoration Protocol: Guidelines for setting targets**

From Society for Ecological Restoration International Science and Policy Working Group:

- A legitimate and indeed important object of much ecological restoration is the reintegration of fragmented ecosystems and landscapes, rather than focusing on just a single ecosystem. A baseline ecological inventory describes the salient attributes of the abiotic environment and important aspects of biodiversity such as species composition and community structure.
- 2) Highest priority is best reserved for the control or extirpation of those species which pose the greatest threats. These include invasive plant species that are particularly mobile and pose an ecological threat at landscape and regional levels, and animals that consume or displace native species. Care should be taken to cause the least possible disturbance to indigenous species and soils as exotics are removed. In some instances, non-indigenous plants are used for a specific purpose in the restoration project, for example as cover crops, nurse crops or nitrogen fixers. Unless these are relatively short-lived, non-persistent species that will be replaced in the course of succession, their eventual removal should be included in restoration plans.
- The importance of an ample recovery in species composition cannot be overstated in restoration. All functional species groups must be represented if a restored ecosystem is to maintain itself.
- 4) Many cultural ecosystems have suffered from demographic growth and external pressures of various kinds, and are in need of restoration. The restoration of such ecosystems normally includes the concomitant recovery of indigenous ecological management practices, including support for the cultural survival of indigenous peoples and their languages as living libraries of traditional ecological knowledge. Ecological restoration encourages and may indeed be dependent upon long-term participation of local people.

#### **RAINFOREST RESTORATION: PRACTICAL ASPECTS**

#### Components of a restoration project



#### Nursery protocols

#### Nursery infrastructure establishment

The important parts of a nursery include:

- A 0.5-1 m deep trough of well aerated soil which can be used to plant small seeds such as *Ficus*, and most of the pioneer species.
- Beds of nursery sleeves (at least 15 cm tall) filled with soil in the proportion of 1:1:6 of sand, organic compost, and soil, respectively.
- A rodent-proof enclosure built of wire-mesh to protect some species whose seeds are attacked by rats and squirrels.
- Shade netting of 90%, 75%, and 50% shading. These are required for various stages between seed planting and seedling growth.

#### Seed collection and identification of species

Since the aim of the restoration programme is to reverse the trends of degradation, certain precautions are of utmost importance while establishing the seed and sapling bank for the nursery. These include:

- Fresh seeds fallen on the ground have to be collected only from the edges of forests, along trails or roads going through or along the edges of forests.
- Collecting seeds or seedlings from within the forests (even if they are fragments) will negatively affect the natural process of regeneration and forest dynamics and recovery in case of forest fragments. This would defeat the purpose of restoration.
- Match seeds with fruit and leaf specimens in the field itself and the species should be identified using reliable floras and field guides.
- For each species, seeds should be collected from as many different parent trees as possible to maximize genetic diversity.

- All seeds should be from trees in the same area and same vegetation type. For example, one should not collect seeds from trees in Nilgiri hills for planting in Anamalai hills, even if it is the same species.
- The seeds have to be separated as good and bad seeds. Those with fungal attacks, rotten, or with pest infestation have to be discarded. Only healthy and whole seeds from ripe fruit should be planted to maximize the returns for the efforts.
- If there are a lot of seedlings along trails or roads that are likely to get run over or cleared by the forest, public works, or highways departments, these can also be collected as "wildlings" or "rescued saplings".

#### Planting in nursery

Seeds of most rainforest species have low dormancy and viability. That is, the seeds germinate within a short time after they mature and therefore have to be planted as soon as they are collected. However, in the nursery, some species may take up to a year to germinate.

- Most rainforest fruits and seeds are prone to predation and fungal attack especially if they are planted deep in the soil. Therefore, the seeds must be placed in such a way that half of each seed is exposed above the soil surface.
- Care should be taken to identify species that could get predated (based on past knowledge or field experience) and these have to be planted in the enclosure only.
- Sometimes seedlings tend to get browsed by snails or hare. These also can be protected largely within a nursery enclosure.



- > Although water is very important, sleeves should not remain waterlogged.
- Weeds have to be regularly removed from the sleeves containing seeds or seedlings, taking care that the roots of the seedlings are not damaged. Weeds compete with seeds and seedlings for nutrients and affect their growth.
- An occasional caterpillar or most other pests need not be considered a major problem in most cases.
- Use of pesticides is not necessary at all. If the shade is managed well, based on the seasons, even fungal attacks can be avoided without the use of fungicides.

#### Care of seeds and seedlings

Water is a major limiting factor for the germination and growth of seedlings. Therefore, in the first few weeks/months (depending on the species), they have to be watered everyday, being mostly wet evergreen forest or shola species. Only saplings earmarked for planting in the following season may be watered less frequently during the period of hardening.

#### Site Preparation

The boundaries of each restoration site should be measured and clearly demarcated. Invasive weeds such as *Lantana camara, Eupatorium glandulosum,* and *Mikania sp.* should be cut with machetes and all *L. camara* uprooted with mattocks one to four months prior to planting. Two practices should be strictly followed during weed clearing. First, take special care not to cut any naturally regenerating native vegetation, including shrubs and climbers, found growing amidst the weeds. Second, larger (>1 cm girth) woody stems of *Lantana camara* may be cut into small lengths and removed outside the fragment to prevent their sprouting. The people in near-by settlements can also use this as fuel-wood. The finer cut stems and all green leafy material should be left on the site to form a mat-like ground layer to avoid soil exposure and erosion.

#### Selection of species for planting

The primary restoration protocol to be used is multi-species planting of rainforest trees (with some lianas and shrubs). The species to be planted should be native species typical to the vegetation type, region, and altitude, as evidenced from their occurrence in the reference site. Factors such as slope, aspect, distance to water, canopy openness, and soil status need to considered in the selection of which seedling is to be planted at a specific location within a restoration site. Two main species selection methods are used in rainforest restoration:

*Framework species method:* This involves the planting of one or, more often, a few species of pioneer and mid-successional species along with a mixture of mature forest species. Framework species are those that establish and grow well in disturbed areas, that produce flowers and fruits that attract animals relatively quickly, that have robust germination and vigorous production of branches and litter. One can plant 'keystone species' such as *Ficus* species, which attract many frugivorous animals to their fruit resources especially during periods of food scarcity. The main advantages of this method are that it involves only one planting, it is self-sustaining, and it incorporates the need for attracting and sustaining wildlife and linking them with recovery of natural dynamics such as seed dispersal and regeneration. The method is best suited for sites that are close to other seed sources or habitats with populations of mammals and birds that can colonise and bring seeds into the restoration site.

*Maximum diversity method:* This involves the re-establishment of as many of the original predisturbance species as possible. In sites with few adjoining seed sources or for plant species that are locally extinct or have poor dispersal, this may be the only means to bring back plant populations in restoration sites. This method involves more labour and maintenance (e.g., to raise seedlings, monitor survival, weeding) and may be slower as many mature forest species are likely to have slow growth rates. Also, recolonisation by animals may be poorer or slower if the sites are highly isolated. Although this is a highly preferable approach where the major goal is conservation of biological diversity, because of relatively high cost and effort it will be useful in select situations and in key areas for conservation.

#### Selection of seedlings

Planted seedlings need to be at least 45-60 cm tall at the time of planting. The seedlings are hardened in the nursery through regular exposure to direct sun and reduced watering for 3 - 4 months prior to planting. A subset of seedlings can be raised in larger 'jumbo' sleeves to large sapling size (c. 1.5 m tall) for planting. Large seedlings may be expected to better withstand episodes of grazing and drought.

#### **Planting protocol**

Seedlings are planted in pits of around 10 – 15 cm diameter and 45 cm depth. At the time of planting, the are also provided with fertilizer (circa 100 g organic manure mixed with the soil and 25 g rock phosphate on the sides and bottom of the pit) and with a layer of litter mulch around the base. Post-planting hand-weeding may be needed four to six times within the site during the first year and two to three times in the second year after planting. All seedlings must be tagged conspicuously to be located easily for survival monitoring.

#### Fertilization

Although growth rates of seedlings vary substantially according to species, in most cases providing planted seedlings with fertilizer at regular intervals over the first two years will help speed up vegetative growth. Standard nitrogen-phosphorous-potassium (NPK) mixtures and dosages may be used for this purpose.

#### Monitoring protocol

Monitoring restoration efforts is very important. It involves monitoring at regular intervals (every six months or annually) various aspects such as: seedling survival, regeneration, and recovery of forest structure and function, and animal population and community, following standard methods of sampling.

#### Indicators of success

According to the *Society for Ecological Restoration International Science and Policy Working Group*, an ecosystem has recovered and is restored when:

- 1) It contains sufficient *biotic and abiotic resources* to continue its development without further assistance or subsidy.
- 2) It is suitably *integrated into a larger ecological matrix, landscape, or contiguous ecosystems,* with which it interacts in terms of biotic and abiotic flows and cultural interactions.
- 3) It contains a *characteristic assemblage of the species* that occur in the reference ecosystem and that provide appropriate community structure.
- 4) It consists of *indigenous species* to the greatest practicable extent.
- 5) All *functional groups* necessary for the continued development and/or stability are represented or, if they are not, the missing groups have the potential to *colonize* by natural means (corridors, river systems, row of trees).
- 6) The physical environment of the restored ecosystem is capable of sustaining *reproducing populations* of the species necessary for its continued stability or development along the desired path.
- 7) Potential threats to the health and integrity of the restored ecosystem from the surrounding landscape have been eliminated or reduced as much as possible.
- 8) The restored ecosystem is self-sustaining to the same degree as its reference ecosystem, and has the potential to persist indefinitely under existing environmental conditions. Nevertheless, aspects of its biodiversity, structure and functioning may change as part of normal ecosystem development, and may fluctuate in response to normal periodic stress and occasional disturbance events of greater consequence. As in any intact ecosystem, the species composition and other attributes of a restored ecosystem may evolve as environmental conditions change.

# Tree species of mid-elevation rainforests for rainforest restoration plantings

S. No.	Species	Sites with moderate to high shade	Highly degraded open areas	Along streams and swamps	Growth rate
1	Actinodaphne angustifolia		Х		Fast
2	Antidesma menasu	Х			Slow
3	Artocarpus heterophyllus	Х	Х	Х	Fast
4	Atalantia racemosa	Х	Х		Medium
5	Bhesa indica	Х			Medium
6	Bischofia javanica	Х	Х		Fast
7	Calophyllum austroindicum	Х			Slow
8	Canarium strictum	Х		Х	Medium
9	Chrysophyllum lanceolatum	Х			Medium
10	Cinnamomum malabathrum	Х	Х	Х	Fast
11	Clerodendrum viscosum		Х	Х	Fast
12	Cullenia exarillata	Х			Slow
13	Debregesia longifolia			Х	Fast
14	Dimocarpus longan	Х	Х		Medium
15	Diospyros assimilis	Х			Slow
16	Diospyros sylvatica	Х			Slow
17	Drypetes wightii	Х	Х		Medium
18	Dysoxylum binectariferum	Х			Slow
19	Elaeocarpus munronii	Х	Х	Х	Fast
20	Elaeocarpus serratus	Х			Medium
21	Elaeocarpus tuberculatus	Х	Х	Х	Fast
22	Euodia lunu-ankenda	Х	Х		Fast
23	Euonymus angulatus	Х	Х		Medium
24	Ficus beddomei	Х	Х		Slow
25	Ficus nervosa	Х	Х	Х	Medium
26	Ficus tsjahela	Х	Х	Х	Medium
27	Filicium decipiens	Х	Х		Medium
28	Gomphandra coriacea	Х			Medium
29	Heritiera papilio	Х	Х		Medium
30	Holigarna nigra	Х			Slow
31	Lepisanthes decipiens	Х	Х	Х	Fast
32	Ligustrum perrottetii		Х	Х	Fast
33	Litsea floribunda		Х		Fast

S. No.	Species	Sites with moderate to high	Highly degraded open areas	Along streams and	Growth rate
34	Litsea glabrata/oleoides	shade X	Х	swamps	Fast
35	Litsea insignis	X			Slow
36	Macaranga peltata		X		Fast
37	Maesa indica		X	Х	Fast
38	Mallotus tetracoccus		Х		Fast
39	Mastixia arborea	Х			Slow
40	Meliosma pinnata		Х	Х	Fast
41	Meliosma simplicifolia		Х		Medium
42	Mesua ferrea	Х			Slow
43	Myristica dactyloides	Х			Slow
44	Neolitsea scrobiculata	Х			Slow
45	Neolitsea zeylanica	Х	Х		Medium
46	Nothopegia racemosa	Х			Slow
47	Olea dioica	Х	Х		Medium
48	Oreocnide integrifolia	Х	Х	Х	Medium
49	Ormosia travancorica	Х			Medium
50	Palaquium ellipticum	Х			Medium
51	Persea macrantha	Х	Х		Medium
52	Poeciloneuron indicum	Х		Х	Slow
53	Prunus ceylanica	Х	Х		Medium
54	Scolopia crenata	Х	Х		Slow
55	Semecarpus travancorica	Х			Medium
56	Sterculia guttata		Х		Fast
57	Symplocos cochinchinensis	Х	Х	Х	Slow
58	Syzygium densiflorum	Х	Х	Х	Medium
59	Syzygium gardneri	Х	Х	Х	Medium
60	Toona ciliata		Х		Fast
61	Trichilia connaroides	Х	Х		Fast
62	Turpinia malabarica	Х			Medium
63	Vateria indica	Х	Х	Х	Medium
64	Vepris bilocularis	Х			Slow
65	Vernonia arborea	Х	Х	Х	Fast

1     Actinodaphne angustifolia     •       2     Antidesma menasu     •       3     Artocarpus heterophyllus     •     •       4     Atalantia racemosa     •     •       5     Bhesa indica     •     •       6     Bischofia javanica     •     •       7     Calophyllum austroindicum     •     •       8     Canarium strictum     •     •     •       9     Chrysophyllum lanceolatum     •     •     •     •       10     Cinnamomum malabathrum     •     •     •     •     •     •       11     Clerodendrum viscosum     •     •     •     •     •     •     •     •     •     •     •     •     •     •     •     •     •     •     •     •     •     •     •     •     •     •     •     •     •     •     •     •     •     •     •     •     •     •     •     •     •     •     •     •     •     •     •     •	S. No.	Species	J	F	Μ	А	М	J	J	А	S	0	Ν	D
3     Artocarpus heterophyllus     •     •     •       4     Atalantia racemosa     •     •     •       5     Bhesa indica     •     •     •       6     Bischofia javanica     •     •     •       7     Calophyllum austroindicum     •     •     •       8     Canarium strictum     •     •     •     •       9     Chrysophyllum lanceolatum     •     •     •     •       10     Cinnamomum malabathrum     •     •     •     •     •       11     Clerodendrum viscosum     •     •     •     •     •     •     •     •     •     •     •     •     •     •     •     •     •     •     •     •     •     •     •     •     •     •     •     •     •     •     •     •     •     •     •     •     •     •     •     •     •     •     •     •     •     •     •     •     •     •     •     •     •     • <td>1</td> <td>Actinodaphne angustifolia</td> <td></td> <td></td> <td></td> <td>•</td> <td>•</td> <td>•</td> <td>•</td> <td></td> <td></td> <td></td> <td></td> <td></td>	1	Actinodaphne angustifolia				•	•	•	•					
4     Atalantia racemosa       5     Bhesa indica       6     Bischofia javanica       7     Calophyllum austroindicum       8     Canarium strictum       9     Chrysophyllum lanceolatum       10     Cinnamomum malabathrum       11     Clerodendrum viscosum       12     Cullenia exarillata       13     Debregesia longifolia       14     Dimocarpus longan       15     Diospyros assimilis       16     Diospyros sylvatica       17     Drypetes wightii       18     Dysoxylum binectariferum       19     Elaeocarpus sunornii       19     Elaeocarpus serratus       20     Elaeocarpus serratus       21     Elaeocarpus suberculatus       22     Euodia lunu-ankenda       23     Euonymus angulatus       24     Ficus beddomei       25     Ficus nervosa       26     Ficus tighela       27     Filicium decipiens       28     Gomphandra coriacea       29     Heritiera papilio       30     Holigarna nigra       31	2	Antidesma menasu									•			
5     Bhesa indica     •     •       6     Bischofia javanica     •       7     Calophyllum austroindicum     •       8     Canarium strictum     •       9     Chrysophyllum lanceolatum     •       10     Cinnamomum malabathrum     •       11     Clerodendrum viscosum     •       12     Cullenia exarillata     •     •       13     Debregesia longifolia     •       14     Dimocarpus longan     •       15     Diospyros assimilis     •       16     Diospyros sylvatica     •       17     Drypetes wightii     •       18     Dysoxylum binectariferum     •       19     Elaeocarpus munronii     •       20     Elaeocarpus serratus     •     •       21     Elaeocarpus tuberculatus     •     •       22     Euodia lunu-ankenda     •     •       23     Euonymus angulatus     •     •       24     Ficus beddomei     •     •       25     Ficus tsjahela     •     •       26	3	Artocarpus heterophyllus			•	•	٠	•	•	•	•			
6     Bischofia javanica     •       7     Calophyllum austroindicum     •       8     Canarium strictum     •     •       9     Chrysophyllum lanceolatum     •     •       10     Cinnamomum malabathrum     •     •       11     Clerodendrum viscosum     •     •       12     Cullenia exarillata     •     •     •       13     Debregesia longifolia     •     •     •       14     Dimocarpus longan     •     •     •       15     Diospyros assimilis     •     •     •       16     Diospyros sylvatica     •     •     •       18     Dysoxylum binectariferum     •     •     •       19     Elaeocarpus serratus     •     •     •       20     Elaeocarpus tuberculatus     •     •     •       21     Elaeocarpus angulatus     •     •     •       22     Euonymus angulatus     •     •     •       23     Euonymus angulatus     •     •     •       24     Ficus beddomei	4	Atalantia racemosa				•	٠	•	•				•	
7     Calaphyllum austroindicum       8     Canarium strictum       9     Chrysophyllum lanceolatum       10     Cinnamomum malabathrum       11     Clerodendrum viscosum       12     Cullenia exarillata       13     Debregesia longifolia       14     Dimocarpus longan       15     Diospyros assimilis       16     Diospyros sylvatica       17     Drypetes wightii       18     Dysoxylum binectariferum       19     Elaeocarpus sunuronii       20     Elaeocarpus serratus       21     Elaeocarpus suberculatus       22     Euodia lunu-ankenda       23     Euonymus angulatus       24     Ficus beddomei       25     Ficus sighela       27     Fillicium decipiens       28     Gomphandra coriacea       29     Heritiera papilio       30     Holigarna nigra       31     Lepisanthes decipiens       32     Ligustrum perrottetii	5	Bhesa indica		•	•					٠	•	٠		٠
8     Canarium strictum     •     •     •     •     •     •     •     •     •     •     •     •     •     •     •     •     •     •     •     •     •     •     •     •     •     •     •     •     •     •     •     •     •     •     •     •     •     •     •     •     •     •     •     •     •     •     •     •     •     •     •     •     •     •     •     •     •     •     •     •     •     •     •     •     •     •     •     •     •     •     •     •     •     •     •     •     •     •     •     •     •     •     •     •     •     •     •     •     •     •     •     •     •     •     •     •     •     •     •     •     •     •     •     •     •     •     •     •     •     •     •     •     •     •     •     •	6	Bischofia javanica									•	٠		
9     Chrysophyllum lanceolatum     •       10     Cinnamomum malabathrum     •       11     Clerodendrum viscosum     •       12     Cullenia exarillata     •     •     •       13     Debregesia longifolia     •     •     •     •       14     Dimocarpus longan     •     •     •     •     •       15     Diospyros assimilis     •     •     •     •     •     •       16     Diospyros sylvatica     •     •     •     •     •     •       17     Drypetes wightii     •     •     •     •     •     •       19     Elaeocarpus munronii     •     •     •     •     •     •       20     Elaeocarpus tuberculatus     •     •     •     •     •     •       21     Elaeocarpus dugatus     •     •     •     •     •     •     •     •     •     •     •     •     •     •     •     •     •     •     •     •     •     •     •     •	7	Calophyllum austroindicum	٠		•	•			•					
10     Cinnamomum malabathrum       11     Clerodendrum viscosum       12     Cullenia exarillata       13     Debregesia longifolia       14     Dimocarpus longan       15     Diospyros assimilis       16     Diospyros sylvatica       17     Drypetes wightii       18     Dysoxylum binectariferum       19     Elaeocarpus munronii       20     Elaeocarpus serratus       21     Elaeocarpus tuberculatus       22     Euodia lunu-ankenda       23     Euonymus angulatus       24     Ficus beddomei       25     Ficus nervosa       26     Ficus tsjahela       27     Filicium decipiens       28     Gomphandra coriacea       30     Holigarna nigra       31     Lepisanthes decipiens       32     Ligustrum perrottetii	8	Canarium strictum		•	•	•		•	•	٠	•	٠		
11     Clerodendrum viscosum     •       12     Cullenia exarillata     •     •     •       13     Debregesia longifolia     •     •     •     •       14     Dimocarpus longan     •     •     •     •     •       14     Dimocarpus longan     •     •     •     •     •     •       15     Diospyros assimilis     •     •     •     •     •     •       16     Dispyros sylvatica     •     •     •     •     •     •       17     Drypetes wightii     •     •     •     •     •     •     •     •     •     •     •     •     •     •     •     •     •     •     •     •     •     •     •     •     •     •     •     •     •     •     •     •     •     •     •     •     •     •     •     •     •     •     •     •     •     •     •     •     •     •     •     •     •     •     •	9	Chrysophyllum lanceolatum		•	•	•								
12     Cullenia exarillata     • • • • • • • • • •       13     Debregesia longifolia     •       14     Dimocarpus longan     •       15     Diospyros assimilis     •       16     Diospyros sylvatica     •       17     Drypetes wightii     •       18     Dysoxylum binectariferum     •       19     Elaeocarpus munronii     •       20     Elaeocarpus serratus     •     •       21     Elaeocarpus tuberculatus     •     •       22     Euodia lunu-ankenda     •     •       23     Euonymus angulatus     •     •       24     Ficus beddomei     •     •       25     Ficus nervosa     •     •       26     Ficus tsjahela     •     •       27     Filicium decipiens     •     •       28     Gomphandra coriacea     •     •       29     Heritiera papilio     •     •       30     Holigarna nigra     •     •       31     Lepisanthes decipiens     •     •       32     Ligustru	10	Cinnamomum malabathrum						•						
13     Debregesia longifolia     •       14     Dimocarpus longan     •       15     Diospyros assimilis     •       16     Diospyros sylvatica     •       17     Drypetes wightii     •       18     Dysoxylum binectariferum     •       19     Elaeocarpus munronii     •       20     Elaeocarpus serratus     •     •       21     Elaeocarpus tuberculatus     •     •       22     Euodia lunu-ankenda     •     •       23     Euonymus angulatus     •     •       24     Ficus tsjahela     •     •       25     Ficus tsjahela     •     •       27     Filicium decipiens     •     •       28     Gomphandra coriacea     •     •       29     Heritiera papilio     •     •       30     Holigarna nigra     •     •       31     Lepisanthes decipiens     •     •       32     Ligustrum perrottettii     •     •	11	Clerodendrum viscosum									•			
14     Dimocarpus longan     •       15     Diospyros assimilis     •       16     Diospyros sylvatica     •       17     Drypetes wightii     •       18     Dysoxylum binectariferum     •       19     Elaeocarpus munronii     •       20     Elaeocarpus serratus     •     •       20     Elaeocarpus tuberculatus     •     •       21     Elaeocarpus tuberculatus     •     •       22     Euodia lunu-ankenda     •     •       23     Euonymus angulatus     •     •       24     Ficus beddomei     •     •       25     Ficus tsjahela     •     •       27     Filicium decipiens     •     •       28     Gomphandra coriacea     •     •       29     Heritiera papilio     •     •       30     Holigarna nigra     •     •       31     Lepisanthes decipiens     •     •       32     Ligustrum perrottettii     •     •	12	Cullenia exarillata	•	•	•	•	•	•	•	•		•	•	•
15     Diospyros assimilis       16     Diospyros sylvatica       17     Drypetes wightii       18     Dysoxylum binectariferum       19     Elaeocarpus munronii       20     Elaeocarpus serratus       20     Elaeocarpus tuberculatus       21     Elaeocarpus tuberculatus       22     Euodia lunu-ankenda       23     Euonymus angulatus       24     Ficus beddomei       25     Ficus nervosa       26     Ficus tsjahela       27     Filicium decipiens       28     Gomphandra coriacea       29     Heritiera papilio       30     Holigarna nigra       31     Lepisanthes decipiens       32     Ligustrum perrottetii	13	Debregesia longifolia		•	•									
16     Diospyros sylvatica     •     •       17     Drypetes wightii     •     •       18     Dysoxylum binectariferum     •     •       19     Elaeocarpus munronii     •     •       20     Elaeocarpus serratus     •     •       21     Elaeocarpus tuberculatus     •     •       22     Euodia lunu-ankenda     •     •       23     Euonymus angulatus     •     •       24     Ficus beddomei     •     •       25     Ficus nervosa     •     •       26     Ficus tsjahela     •     •       27     Filicium decipiens     •     •       28     Gomphandra coriacea     •     •       29     Heritiera papilio     •     •       30     Holigarna nigra     •     •     •       31     Lepisanthes decipiens     •     •     •       32     Ligustrum perrottetii     •     •     •	14	Dimocarpus longan							•	•				
17     Drypetes wightii     •       18     Dysoxylum binectariferum     •       19     Elaeocarpus munronii     •       20     Elaeocarpus serratus     •       21     Elaeocarpus tuberculatus     •       22     Euodia lunu-ankenda     •       23     Euonymus angulatus     •       24     Ficus beddomei     •       25     Ficus nervosa     •       26     Ficus tsjahela     •       27     Filicium decipiens     •       28     Gomphandra coriacea     •       30     Holigarna nigra     •     •       31     Lepisanthes decipiens     •     •       32     Ligustrum perrottetii     •     •	15	Diospyros assimilis				•								
18     Dysoxylum binectariferum     •     •       19     Elaeocarpus munronii     •     •       20     Elaeocarpus serratus     •     •       21     Elaeocarpus tuberculatus     •     •       22     Euodia lunu-ankenda     •     •       23     Euonymus angulatus     •     •       24     Ficus beddomei     •     •       25     Ficus nervosa     •     •       26     Ficus tsjahela     •     •       27     Filicium decipiens     •     •       28     Gomphandra coriacea     •     •       30     Holigarna nigra     •     •       31     Lepisanthes decipiens     •     •       32     Ligustrum perrottetii     •     •	16	Diospyros sylvatica			•	•	•					•		
19     Elaeocarpus munronii     •     •       20     Elaeocarpus serratus     •     •       21     Elaeocarpus tuberculatus     •     •       22     Euodia lunu-ankenda     •     •       23     Euonymus angulatus     •     •       24     Ficus beddomei     •     •       25     Ficus nervosa     •     •       26     Ficus tsjahela     •     •       27     Filicium decipiens     •     •       28     Gomphandra coriacea     •     •       30     Holigarna nigra     •     •       31     Lepisanthes decipiens     •     •       32     Ligustrum perrottetii     •     •	17	Drypetes wightii							•					
20     Elaeocarpus serratus       21     Elaeocarpus tuberculatus       22     Euodia lunu-ankenda       23     Euonymus angulatus       24     Ficus beddomei       25     Ficus nervosa       26     Ficus tsjahela       27     Filicium decipiens       28     Gomphandra coriacea       29     Heritiera papilio       30     Holigarna nigra       31     Lepisanthes decipiens       32     Ligustrum perrottetii	18	Dysoxylum binectariferum		•	•	•		•	•					
21     Elaeocarpus tuberculatus       22     Euodia lunu-ankenda       23     Euonymus angulatus       24     Ficus beddomei       25     Ficus nervosa       26     Ficus tsjahela       27     Filicium decipiens       28     Gomphandra coriacea       29     Heritiera papilio       30     Holigarna nigra       31     Lepisanthes decipiens       32     Ligustrum perrottetii	19	Elaeocarpus munronii		•	•	•	•							
22     Euodia lunu-ankenda     •       23     Euonymus angulatus     •       24     Ficus beddomei     •       25     Ficus nervosa     •       26     Ficus tsjahela     •       27     Filicium decipiens     •       28     Gomphandra coriacea     •     •       29     Heritiera papilio     •     •       30     Holigarna nigra     •     •       31     Lepisanthes decipiens     •     •       32     Ligustrum perrottetii     •     •	20	Elaeocarpus serratus	•		•			•	•	•	•	•		
23     Euonymus angulatus     •       24     Ficus beddomei     •       25     Ficus nervosa     •       26     Ficus tsjahela     •       27     Filicium decipiens     •       28     Gomphandra coriacea     •     •       29     Heritiera papilio     •     •       30     Holigarna nigra     •     •       31     Lepisanthes decipiens     •     •       32     Ligustrum perrottetii     •     •	21	Elaeocarpus tuberculatus		•	•	•		•	•	•	•	•		
24     Ficus beddomei     •       25     Ficus nervosa     •       26     Ficus tsjahela     •       27     Filicium decipiens     •       28     Gomphandra coriacea     •     •       29     Heritiera papilio     •     •       30     Holigarna nigra     •     •       31     Lepisanthes decipiens     •     •       32     Ligustrum perrottetii     •     •	22	Euodia lunu-ankenda												•
25Ficus nervosa•26Ficus tsjahela•27Filicium decipiens•28Gomphandra coriacea••29Heritiera papilio••30Holigarna nigra••31Lepisanthes decipiens••32Ligustrum perrottetii••	23	Euonymus angulatus		•	•									
26     Ficus tsjahela     •       27     Filicium decipiens     •       28     Gomphandra coriacea     •     •       29     Heritiera papilio     •     •       30     Holigarna nigra     •     •       31     Lepisanthes decipiens     •     •       32     Ligustrum perrottetii     •     •	24	Ficus beddomei	•		•	•								
27  Filicium decipiens    28  Gomphandra coriacea    29  Heritiera papilio    30  Holigarna nigra    31  Lepisanthes decipiens    32  Ligustrum perrottetii	25	Ficus nervosa										•		
28     Gomphandra coriacea     •     •     •     •     •     •     •     •     •     •     •     •     •     •     •     •     •     •     •     •     •     •     •     •     •     •     •     •     •     •     •     •     •     •     •     •     •     •     •     •     •     •     •     •     •     •     •     •     •     •     •     •     •     •     •     •     •     •     •     •     •     •     •     •     •     •     •     •     •     •     •     •     •     •     •     •     •     •     •     •     •     •     •     •     •     •     •     •     •     •     •     •     •     •     •     •     •     •     •     •     •     •     •     •     •     •     •     •     •     •     •     •     •     •     •     •	26	Ficus tsjahela									•			
29  Heritiera papilio  •    30  Holigarna nigra  •    31  Lepisanthes decipiens  •    32  Ligustrum perrottetii  •	27	Filicium decipiens		•										
30     Holigarna nigra       31     Lepisanthes decipiens       32     Ligustrum perrottetii	28	Gomphandra coriacea				•	•		•			•		
31 Lepisanthes decipiens • •   32 Ligustrum perrottetii • •	29	Heritiera papilio			•			•						
32 Ligustrum perrottetii •	30	Holigarna nigra						•	•	•	•	•		
	31	Lepisanthes decipiens		•	•	•								
33 Litsea floribunda • •	32	Ligustrum perrottetii	٠											•
	33	Litsea floribunda			•	•								

#### Ripe fruit and seed availability of mid-elevation rainforest trees in Anamalai hills

S. No.	Species	J	F	Μ	Α	Μ	J	J	А	S	0	Ν	D
34	Litsea glabrata/oleoides			•	٠	٠	•	•					_
35	Litsea insignis					٠	•						
36	Macaranga peltata					٠							
37	Maesa indica								•	•			
38	Mallotus tetracoccus		•	•						•		•	
39	Mastixia arborea			•	•	٠		•		•			٠
40	Meliosma pinnata							•					
41	Meliosma simplicifolia								•				
42	Mesua ferrea		•	•					•				
43	Myristica dactyloides		•	•	•	•	•	•					
44	Neolitsea scrobiculata		•	•							٠		
45	Neolitsea zeylanica			•		•	•	•					
46	Nothopegia racemosa		•	•	•	•							
47	Olea dioica				•								
48	Oreocnide integrifolia									•	•		
49	Ormosia travancorica	•	•	•	•								•
50	Palaquium ellipticum		•	•	•	•	•	•	•	•			
51	Persea macrantha		•	•	•								
52	Poeciloneuron indicum			•	•								
53	Prunus ceylanica		•	•						•	•		
54	Scolopia crenata				•	•					٠		
55	Semecarpus travancorica		•	•	•				•				
56	Sterculia guttata		•	•									•
57	Symplocos cochinchinensis												•
58	Syzygium densiflorum						•			•			
59	Syzygium gardneri				•		•	•					
60	Toona ciliata	•	•										
61	Trichilia connaroides							•	•	•	•		
62	Turpinia malabarica							•	•	•	•		
63	Vateria indica						•	•	•	•			
64	Vepris bilocularis				•	•							
65	Vernonia arborea			•									

# Restoration of shola-grassland ecosystems: Insights from the Palni hills

#### Bob Stewart & Tanya Balcar

Vattakanal Conservation Trust (VCT), Kodaikanal

#### INTRODUCTION

The shola-grassland ecosystem is a unique ecosystem found in the upper reaches of the Western Ghats. The altitude range of this ecosystem varies in different locations. Some scientists have fixed the lower limit as low as 1500 m. Others, for example in Karnataka, often refer to midelevation (1100 m to 1200 m) areas as shola/grasslands. In the Palni hills, some sholas cover slopes from 1600 m to over 2000 m, with only a few species specialising at the extremes of this range. The picture is further complicated by the migration of several species to higher altitudes in recent years. This could be an ongoing process of post-glacial migration or the product of a more recent warming phenomenon or both.

For all practical purposes during 18 years of maintaining a shola tree nursery, our reference sholas for seed collections begin at 1700 m (1600 m) rising to 2400 m. It is common for sholas to be described as stunted, with a canopy like a tightly-knit carpet or a cauliflower. Individual trees can, however, be massive in girth and spread of canopy, with some very notable individuals reaching heights of 40 m to 60 m.

When talking of this ecosystem, it should also be noted that there is significant variation in both structure and species composition between and within different hill ranges. The Palni hills climate is notably warmer, drier, and more sheltered than its westerly counterparts. The trees here are not only larger, but apparently older as indicated by the common occurrence of hollowed trees.

#### Community involvement

Our successful restoration of Pambar and Vattakanal Sholas depended on the active cooperation of local communities especially during the early years. The year 1991 was a benchmark year with community meeting, films, guest speakers, and the engagement of a newly formed youth group in tree planting. The meetings not only won a generalised, although uneven, commitment to save the shola, but were the key to distributing thousands of utility tree species for firewood, timber, and fodder needs. This phase ended in 1993, with 16,000 saplings planted including shola species. *Acacia* species were particularly important, quickly supplying an abundance of firewood that probably accounted for most of the cutting in the sholas. Having the local communities on board also kept out logging gangs who had previously been processing large-sized timber trees.

The other side of community involvement crucially focused on social and economic development, especially in Vattakanal, an extremely poor community with absolutely no infrastructure barring a rough jeep track linking it to Kodaikanal. The engagement of the youth group in particular resulted over the years in the building of a community centre, a crèche, a water harvesting cum delivery system and electrification for the village.

#### **Restoration work**

From 1993, we focused almost exclusively on shola and grassland species, including shrubs, lianas, and herbs. Vattakanal Shola was able to restore its wasted understorey with almost no further intervention, but the arms and extremities of Pambar Shola had shattered canopies and weed-infested understories. Worst of all a weed-infested basin of some 11 hectares, once under potato cultivation, threatened to burn again as it had in 1989. Beneath the weeds lay over 4000 of our saplings planted with the cooperation of the Forest Department in 1992.

It wasn't until 2001, that we managed to achieve further cooperation and we were able to return. Suppression of the tangled mass of weeds such as bracken (*Pteridium aquilinum*),

*Rubus* species, and *Eupatorium adenophorum* (= *Ageratina adenophora*) quickly allowed our earlier plantings to emerge together with some natural regeneration. A further planting of 3000 (exact figure) dominant species since 2001 have been individually tagged, regularly monitored, with annual censuses.



#### NURSERY AND AFTERCARE METHODOLOGY

Perhaps the most important difference in practice between VCT and NCF is in our nursery and aftercare methodology. Our colder climate allows for only agonisingly slow growth of most of our species. After three years of nursery care, we might expect only a stick-like plant of c. 1 m. Planting out at this age means they would have to survive for up to 7 years before they could be regarded as safe from predation. During the current phase of restoration, we have shifted steadily to a minimum of 5 years nursery care and intensive aftercare (wire-mesh and poles) at the cost of Rs 15/- per tree for species vulnerable to gaur grazing (*Bos gaurus*). We prefer these species to be taller than 2 m so that their period of vulnerability is much reduced. The wire-mesh can be shifted upwards as the crown rises. We are only one year into this practice and no protected trees have been damaged. We feel we have the potential for 100% survival rate but put it conservatively at 97%.

Damaged trees protected thus are also recovering despite repeated grazing over several years. Shola trees live for many hundreds of years so maximum investment in each individual plant is well warranted. If you are pursuing a longer period of nursery care, it is essential that saplings are given a suitably sized container/plastic/cement bag. Overgrown saplings will "ossify" in their bags. Fortunately, most shola trees have a branching root habit well adapted to container life, only a few have fast tap root growth.

#### **Species selection**

Our planting methodology regarding species selection follows the *maximum diversity method*. Species that were not found in the immediate locality of the restoration site were also planted if they were found in reference sholas. Most of these reference sites are within easy walking distance of the restoration site and may be reasonably considered to belong to one ecosystem. This also allowed us to introduce rare, threatened, and even locally extinct species into the

restoration areas. This reasoning would also apply in the Palnis to surviving fragments of grassland in grassland restoration. No particular reference site would provide an adequate species composition and structure to make a definitive model.

We have broken guidelines with a few species, bringing propagules from the Anamalais or Nilgiris where Palni materials have either become locally extinct or so scarce that no propagules for all practical purposes are available. Regarding extra costs using the maximum diversity method, evaluation is difficult. As the nursery is a permanent fixture, it is hard to say what extra cost a slow species entails. It would have been impossible for us to refuse any species and we could not have known then what constituted a *framework species*. Growing is knowing! Budgets should, if possible, accommodate maximum diversity.

#### ROLE OF WEEDS AND EXOTIC SPECIES

#### Role of weeds in shola restoration 1992 - 2001

Shola degradation is usually accompanied by weed invasion that prevents shola regeneration even if the shola is protected. In our planting of 1992, a large number of exotics (our utility species) were planted accidentally in our absence. This in most cases proved to be beneficial because, unlike shola species, they were able to beat the ensuing regrowth of weeds. When we re-entered the plot in 2001, we found many of our shola plantings benefiting from the proximity of exotics that had suppressed the worst of the weeds. *Acacia* species had also provided a good deal of firewood locally in what were the early days of restoration.

#### Use of exotic trees as weed suppressants

In some instances, where labour is scarce and weeds an impediment to shola regeneration, the inclusion of some exotics may be appropriate. Probably the most promising species for weed suppression in the Pambar restoration was *Euodia fraxinifolia*, a fast-growing tree from the Himalaya that has a tendency to die off in its second decade, eventually being replaced by long-lived shola trees. *Acacia mearnsii* is also an excellent nurse tree for shola and does not sucker from the roots. *Acacia melanoxylon, A. decurrens*, and *A. dealbata* are seriously problematic as they sucker from the roots when cut. Another Himalayan species, *Prunus cerasoides*, also made it into the planting. It is the only truly invasive plant able to quickly overtop the shola canopy. The plant needs serious control here and should never be raised outside of the Himalaya.

#### Weed eradication 2001 - 2006

In our expanded plantings in this plot since 2001, we have resorted to labour-intensive manual weeding. This involves primary slashing, pulling, and composting, with a second weeding a year later. This is enough to get saplings up and away, but we have indulged in the luxury of repeated weeding that has assisted our shrub and herbaceous plantings and allowed for the early recruitment of other native species.

After 15 years of restoration within the areas of shattered canopy, there is copious regeneration. The earliest plantings have attained forest status while the plantings since 2001 are attaining heights in excess of 4 m.

#### Where not to restore shola

All shola tree plantings should be aimed at restoring existing, usually weed-infested, sholas or as roadside ornamentals. Other plantings, for example in plantations, are a waste of resources as these usually shelter naturally occurring native saplings. They should never be planted in grassland either within or outside protected areas.

#### **GRASSLAND RESTORATION**

We are still at the embryonic stage of development regarding grassland restoration. Restoration of grassland is important for biodiversity and essential for the recovery of water bodies destroyed by industrial timber plantations. Water security is a key issue here.

The immediate priority in all montane grassland ecosystems is the removal of exotics that are currently invading pristine grasslands, or that have been recently planted in grasslands. This applies also to the very rare mid-range forest and grassland landscapes at c. 1100 m still to be found in Kerala (Periyar).

Restoration of destroyed wetlands and catchment areas will require the removal of all exotic tree species and the manipulation of what is termed the Initial Floristic Community (IFC, following Egler 1954), in a way that nudges or propels the successional recovery in a desirable direction. There are no examples as yet for us to reference where manipulation has been practiced. We do know that without restorative intervention, felling of dense plantation usually leads to a succession along a weedy path to a weedy climax, as seen in the Palnis. Apart from the re-emergence of *Acacia mearnsii*, for example, from the seed bank, thorny *Rubus* species are an emerging new threat. *Rubus*, normally a species of the wayside or the shola border, spreads through plantations and forms dense thickets following removal of plantation species.

Therefore, influencing the IFC requires secondary weeding and introduction of desirable species either by broadcasting seed, or "island" plantings that can spread into the wider landscape. Experimentation and pilot projects are required here.

VCT have been cultivating key grassland species for many years, but only began a grassland nursery for restoration purposes in April 2005. We have c. 300 species in cultivation of open grassland, marsh, and forest border (ecotone). In the area of the ecotone, plants are found that belong neither to open grassland nor within the closed shola canopy. It is a very large plant community consisting of trees, shrubs, lianas, vines, ferns, and grasses.

We suggest that wherever foresters are growing trees for restoration they begin to add grasses and ecotone species to their nurseries without waiting for a programme of grassland restoration. Grasses anyway help in forest restoration by establishing a desirable ground-level vegetation thereby helping to suppress weeds.

#### When not to restore

Very old exotic plantations with mature trees do not consume vast quantities of water; they are usually home to a growing number of native species. Some manipulation may be useful but destruction of these maturing ecosystems would cause more harm than good.

#### Tips on cultivation

- 1. Specimen plants should be brought to the nursery for easy seed collection and division.
- 2. Most grasses divide easily for rapid multiplication.
- 3. Small seeds should be sown in trays under glass without direct sunlight.
- 4. Turfs made in trays from disturbed lumps of grassland are easily sliced for reproduction, providing instant biodiversity from the seed bank.
- 5. Fire-line collections provide excellent material, are easy to harvest and no harm is done to the ecosystem.
- 6. No plastic bags should be used. Reusable plastic pots and trays are very labour saving.
- 7. Potted plants and turfs make well-rooted materials for easy planting in the field.

#### Full range of woody species for shola restoration in the Palni Hills

The list in the Table below is designed to indicate to foresters what trees and shrubs are desirable for cultivation according to planting circumstances, marked by ease of cultivation, vulnerability, and imperatives of biodiversity and conservation.

Plants that are *framework species*, indicated by an asterisk (\*), fall into four categories. There are 14 fast and reliable species with 4 being typically edge and nurse species. In addition, there are 9 fast but vulnerable species, 4 slow but reliable species, and 5 rare but reliable species.

S. No.	Name	Growth rate	Ease	Seed availability	Bison palatability	Status
1	Actinodaphne bourneae	slow	difficult	scarce	resistant	rare
2	Actinodaphne malabarica	slow	mode ra te	s ca rce	resistant	rare
3	Alseodaphne semecarpifolia	slow	di ffi cult	s ca rce	resistant	rare
4	Alstonia venenata*	fast	easy	abundant	resistant	common, pioneer
5	Antidesma menasu	slow >1900m	easy	abundant	vulnerable	common, esp. >1800m.
6	Ardisia rhomboidea	slow	difficult	s ca rce , cuttings	?	ra re , unde rs to re y
7	Bentinckia condapanna	slow	di ffi cult	s ca rœ	vulnerable	ra re , es tablished > 1800m.
8	Bischofia javanica*	fast	easy	abundant	resistant	common c. 1800m.
9	Beilschmeidia wightii	slow	easy	moderate	resistant	common
10	Casearia thwaitesii	slow	easy	s ca rce	resistant	res tri cted
11	Casearia zeylanica	slow	easy	fairlyscarce	resistant	common
12	Cassine paniculata*	slow	easy	locally abundant	resistant	restricted, rare
13	Celtis tetrandra*	fast	easy	moderate	vul ne rable	common
14	Celtis timorensis*	fast	easy	abundant	vul ne rable	common
15	Chionanthus ramiflora var. peninsularis*	fast	easy	abundant	vulnerable	common
16	Cinnamonum wightii	slow	di ffi cult	fairlyscarce	resistant	common
17	Cryptocar ya stocksii*	slow	easy	fairlyscarce	resistant	res tri cted
18	Daphniphyllum neilgherrense*	moderate	easy	abundant	resistant	common, pioneer
19	Elaeocarpus blascoi	slow	di ffi cult	s carce, cuttings?	?	onlyone tree
20	Elaeocarpus munronii*	fast	easy	locally abundant	vul ne rable	rare
21	Elaeocarpus tuberculatus*	fast	easy	fairly abundant	vulnerable	common esp. c 1800m.
22	Elaeocarpus recurvatus	slow	di ffi cult	fairlyscarce	vulnerable	common
23	Elaeocarpus variabilis (= E. glandulosus)*	mode ra te	easy	abundant	some resistan <i>c</i> e	common
24	Euodia lunu-ankenda	fast	?	s ca rœ	?	FD. Introduction > 2000m.
25	Eurya nitida	slow	slow	s ca rœ	?	common, pioneer
26	Euonymus crenulatus	slow	easy	fairlyscarce	vul ne rable	common, understorey

S.No.	Name	Growth	Ease	Seed	Bison	Status
		rate		availability	palatability	
27	Glochidion velutinum	mode ra te	easy	viable seed s ca rce	some resistanœ	common
28	Gomphandra coriacea	slow	easy	fairlyscarce	vulnerable	common, understorey
29	Gordonia obtusa	slow	easy	fairlyscarce	some resistance	restricted
30	llex denticulata	slow	difficult	s ca rœ	some resistanœ	rare
31	llex wightiana*	fast	easy	abundant	vulnerable	common
32	Isonandra perrottetiana	slow	easy	s ca rœ	vulnerable	locally abundant
33	Ixora notoniana	slow	easy	fairlyscarce	?	common, edge species
34	Lasianthus species	slow	di ffi cult	moderate, cuttings	?	common, understorey
35	Ligustrum perrottetii*	fast	easy	abundant	some resistance	common, edge species
36	Litsea floribunda	slow	easy	s ca rœ	resistant	common
37	Litsea glabrata*	fast	easy	abundant	resistant	common
38	Litsea sp.	slow	di ffi cult	occasional abund.	resistant	res tricted, plateau Shola
39	Litsea quinqueflora	slow	easy	scarce	resistant	common, edg species
40	Litsea wightiana*	m ode ra te	easy	abundant	resistant	common, pioneer
41	Macaranga indica*	fast	easy	abundant	vulnerable	common, pioneer
42	Mallotus tetracoccus*	fast	easy	fairly abundant	resistant	common esp. 1800m. P
43	Meliosma pinnata ssp. arnottiana*	fast	easy	abundant	resistant	common, pioneer
44	Meliosma simplicifolia ssp. pungens*	moderate	easy	abundant	resistant	common
45	Memecylon randerianum	slow	di ffi cult	s ca rœ	?	restricted, rar
46	Michelia nilagirica var. nilagirica*	fast	easy	abundant	vulnerable	common, pioneer
47	Microtropis ramiflora	mode ra te	easy	locally abundant	some resistanœ	common
48	Myrsine wightiana	slow	easy	s ca rœ	vulnerable	rare
49	Neolitsea fischeri*	slow	easy	s ca rœ	resistant	restricted, rar
50	Neolitsea foliosa var. caesia	slow	easy	fairly abundant	resistant	common, edg species
51	Neolitsea zeylanica*	slow	easy	abundant	resistant	common
52	Nothapodytes nimmoniana	slow	slow	fairly abundant	resistant	common, edg understore y
53	Nothopegia monadelpha	slow >1800m	mode ra te	locally abundant	?	common < 1800m.
54	Olea paniculata	slow >1900m	mode ra te	s ca rœ	vulnerable	fairly commor
55	Osbeckia reticulata*	fast	easy	abundant	resistant	common, edg large shrub
56	Pavetta breviflora	slow	easy	fairly abundant	resistant	common, understorey
57	Persea macrantha*	fast	easy	abundant	resistant	common c. 1800m.

S. No.	Name	Growth	Ease	Seed	Bison	Status
		rate		availability	palatability	
58	Phoebe wightii*	slow	easy	locally abundant	resistant	common
59	Photinia integrifolia var. integrifolia	mode ra te	easy	abundant, cuttings	vul ne rable	common, edge, grassland
60	Pittosporum neelgherrense*	fast	easy	abundant	vul ne rable	common, edge species
61	Pittosporum tetraspermum	fast	easy	locally abundant	vulnerable	res tricted to Pambar Shola
62	Prunus ceylanica*	fast	easy	abundant	vulnerable	common
63	Psychotria nilgiriensis var. nilgiriensis	slow	di ffi cult	common, cuttings	?	common, understorey
64	Psydrax ficiformis*	slow	easy	s ca rce , cuttings	resistant	rare
65	Rhododendron arboreum ssp. nilagiricum	slow	di ffi cult	abundant, cuttings	resistant	common, pioneer, edge
66	Schefflera racemosa*	fast	easy	occasional abund.	vulnerable	common, pioneer
67	Scolopia crenata*	mode ra te	easy	locally abundant	resistant, armed	common, esp. c 1800m.
68	Symplocos cochinchinensis ssp. Iaurina	slow (white fly)	di ffi cult	abundant	some resistance	common, pioneer, edge
69	Tarenna flava	slow	easy	s ca rce	some resistanœ	restricted
70	Toona ciliata ssp. ciliata	?	?	s ca rœ	?	common c. 1800m.
71	Turpinia nepalensis	mode ra te	easy	abundant	vulnerable	common
72	Syzigium caryophyllatum*	slow	easy	locally abundant	resistant	occasional
73	Syzigium cumini*	mode ra te	easy	abundant	resistant	common esp. c. 1800m
74	Syzigium densiflorum*	slow	easy	abundant	resistant	common, pioneer
75	Vaccinium leschenaultii	slow	di ffi cult	abundant	vul ne rable	common, grassland, edge
76	Viburnum cylindricum*	fast	easy	abundant	resistant	common, pioneer, edge
77	Viburnum punctatum	mode ra te	easy	abundant	some resistanœ	common, pioneer, edge
78	Xantholis tomentosa var. elengioides*	slow	easy	s ca rce	resistant, armed	restricted, rare

All nomendature according to *The Flora of the Palni Hills*, K. M. Matthew, 1999 Note: Some pioneers are also climax species.

#### **Basic definitions**

**Biodiversity** refers to the naturally occurring taxonomic and genetic diversity of life forms present and the community structure thereby created, and the ecological roles performed. Two related aspects of biodiversity are **species composition**, i.e. the taxonomic array of species present, and **species richness**, i.e. the number of different species present.

**Ecological processes or ecosystem functions** are the dynamic attributes of ecosystems, including interactions among organisms and interactions between organisms and their environment. Ecological processes are the basis for self-maintenance in an ecosystem.

**Landscape** is a mosaic of two or more ecosystems that exchange organisms, energy, water and nutrients

**Ecological restoration:** The process of assisting the recovery of an ecosystem that has been degraded, damaged, or destroyed

**Ecosystem management:** Action intended to guarantee the continued well-being of either a relatively undisturbed or restored ecosystem

**A destroyed ecosystem** is that in which when **degradation** or **damage** has removed all macroscopic life, and commonly ruins the physical environment as well

**Exotic species** of plant or animal is one that was introduced into an area where it did not previously occur through relatively recent human activities. **Invasive** exotic species commonly compete with and replace native species. **Weeds** are proliferating species that are usually exotic and often invasive, which establish and propagate widely.

**Succession** is the dynamic and continuous process of establishment and maturation of an ecosystem in a newly exposed or disturbed area.

**Pioneer species** are species that first appear, easily establish, and grow in open, highly degraded sites; in forest areas, these may include grasses, herbs, vines, and trees such as *Macaranga* species.

**Mid-successional species** are species of regenerating forest that establish under pioneer vegetation and gradually replace them before giving way to mature forest species.

**Sustainable cultural practices** are traditional human land uses that maintain biodiversity and productivity. In this context, the biota is valued as much for its importance to ecosystem stability as it is for its short-term worth as commodities. Perhaps all natural ecosystems are culturally influenced in at least some small manner, and this reality merits acknowledgement in the conduct of restoration.

Rainforest type	Top canopy species	Mid-storey species
Low-elevation	Dipterocarpus indicus	Drypetes longifolia
(below 700 m)	Hopea parviflora	Reinwardtiodendron anamallayanum
	Palaquium ellipticum	Fahrenheitia zeylanica
	Palaquium bourdilloni	Baccaurea courtallensis
	Mesua ferrea	Harpullia arborea
	Vateria indica	Filicium decipiens
	Calophyllum polyanthum	Polyalthia fragrans
	Poeciloneuron indicum	Cleidion spiciflorum
	Myristica dacytloides	Knema attenuata
	Holigarna beddomei	Dimocarpus longan
	Bombax ceiba	Hydnocarpus pentandra
Mid-elevation	Cullenia exarillata	Olea dioica
(700 to 1,400 m)	Mesua ferrea	Drypetes wightii/malabarica
(700 to 1,400 m)	Palaquium ellipticum	Trichilia connaroides
	Myristica dactyloides	Cinnamomum malabathrum
	Elaeocarpus tuberculatus	
	-	Actinodaphne angustifolia
	Syzygium gardneri	Oreocnide integrifolia
	Ormosia travancorica	Antidesma menasu
	Litsea glabrata/oleoides	Gomphandra coriacea
	Bischofia javanica	Semecarpus travancorica
	Artocarpus heterophyllus	Persea macrantha
High-elevation	Syzygium densiflorum	Ardisia rhomboidea
(1,400 to 1,700 m)	Bhesa indica	Gomphandra coriacea
	Gordonia obtusa	Symplocos racemosa
	Litsea bourdilloni	Symplocos kanarana
	Cryptocarya sp.	Isonandra lanceolata
	Casearia rubescens	Garcinia kova
	Actinodaphne malabarica	Garcinia pictorius
	Prunus ceylanica	Persea macrantha
	Dysoxylum binectariferum	Antidesma menasu
	Elaeocarpus serratus	Oreocnide integrifolia
Montane shola	Suziaium donaiflarum	Comphandra coriacea
(> 1,700 m)	Syzigium densiflorum Celtis timorensis	Gomphandra coriacea Euonymus crenulatus
(~ ±,700 m)	Litsea wightiana	Nothapodytes nimmoniana
	5	
	Cinnamomum wightii Drunus coulanica	Memecylon randerianum
	Prunus ceylanica	Ardisia rhomboidea
	Meliosma simplicifolia	Mahonia leschenaultii (edge)
	llex wightiana	Pavetta breviflora
	Michelia nilagirica	Ixora notoniana
	Schefflera racemosa	Lasianthus venulosus
	Elaeocarpus variabilis	Lasianthus acuminatus
	Chionanthus ramiflora	Psychotria nilgiriensis

# Characteristic tree species in rainforests at different altitudes

#### Exotic species to note in the mid- and high-elevation areas of the Anamalai hills

#### Understorey species

- 1. Lantana camara
- 2. Eupatorium glandulosum
- 3. Mikania mikrantha
- 4. *Coffea canephora* (Robusta coffee)
- 5. *Coffea arabica* (Arabica coffee)
- 6. Montanoa bipinnatifida
- 7. Ipomoea indica

#### Exotic tree species

- 1. Spathodea campanulata
- 2. Maesopsis eminii
- 3. Acacia meamsii
- 4. Eucalyptus sp.
- 5. Pinus sp.

Highly invasive Highly invasive Highly invasive Highly invasive Moderately invasive Highly invasive Highly invasive

African tulip, invasive in forests African tree, invasive in forests Australian wattle, invasive in grasslands Australian species, disturbs vegetation



# nature conservation foundation.

\_science for conservation

3076/5, 4th Cross, Gokulam Park, Mysore 570 002, INDIA T: +91-821-251 5601 • F: +91-821-251 3822 • www.ncf-india.org