

Expert Guide to the Asset History Sheet Report

Thomas Michael www.michaelmanagement.com

Meet Thomas

•Thomas Michael

- Started with SAP in 1993 in Germany
- Asset Accounting Expert
- Author of

'SAP Asset Reporting Guide' – Speaker at national SAP conferences

- ASUG volunteer Market Leader for Asset Accounting
- tmichael@michaelmanagement.com



X

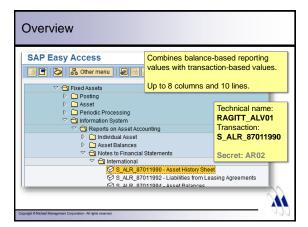


Agenda

- Overview
- Selection screen
- Report output
- · Limitations of standard report
- Report enhancement
- Configuration
- Summary

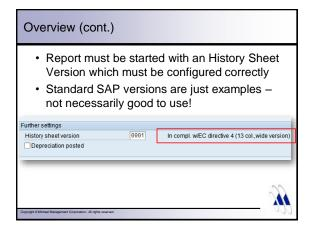
Introduction

- The Asset History Sheet report is the most powerful report in Asset Accounting
- Roll-forward layout (beginning balances + asset activity = ending balances)
- · All asset activity on 1 page
- Unique hybrid report combines balancedbased report with transaction-based report
- Must be configured correctly to be used in your company



Overview (cont.)

- Most powerful report in AA because the logic and layout can be configured according to a company's requirements
- Roll-forward layout (Beg. Balances +/- Activity = Ending Balances)
- Not to be confused with the Asset History report



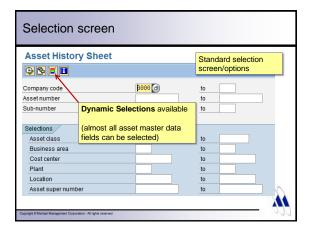
Overview (cont.)	
 Sample versions <u>Do not use</u> these for your company! 	Charles hadrog where wersion (1): 21 Endors hand Image: Charles hadrog had

Overview (cont.)

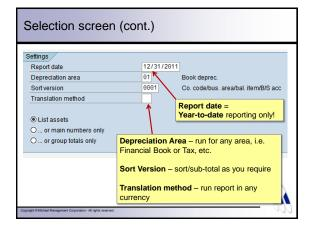
chael Management Corporation - All rights reserved

- History Sheet Version determines:
 Report layout (columns and rows)
 - What values appear in what fields
 - What values to leave out
 - If the report is complete or not
- In other words, you can determine how values will show up on your own history sheet version!

- · Overview
- Selection screen
- Report output
- · Limitations of standard report
- Report enhancement
- Configuration
- Summary









Selection screen (cont	t.)
Display options	ALV = 1 row per asset (for easy Excel download)
Further selections Balance sheet account	to
Capitalization date Depreciation key	History sheet version Contains layout & report logic Select the correct version
Further settings History sheet version	0001 In compl. w/EC directive 4 (
Copyright © Michael Managument Corporation - All rights in Copyright © Michael Managument Corporation - All rights in	




- Overview
- Selection screen
- Report output
- · Limitations of standard report
- Report enhancement
- Configuration
- Summary

							_
Asset History							
Report dat Created o	Asset History	Sheet - 01			incomplete	L Add to	1
ompanyCode 000			_				
Asset SNo APC FY start Dep. FY start Bk.val.FY strt	. Cap.date Asset des Acquisition Dep. for year	cription Retirement Dep.retir.		Vrong History			
DR. VAL. PT SUL				according to I		GAAP)!	!
3378 0	01/01/2004 Company C	ar (Lincoln)	/	And it's <i>incon</i>		GAAP)!	!
	01/01/2004 Company C 0.00 6,242.00-	ar (Lincoln) 0.00 0.00				49,930.00 43,333.00- 6.597.00	_
3376 0 49,930.00 37,091.00- 12,839.00 3379 0	0.00 6,242.00- 01/01/2004 Company C	0.00 0.00 ar (Pontiac)	0.00 0.00	And it's incon	0.00 0.00	49,930.00 43,333.00 6,597.00	
3376 0 49,930.00 37,091.00- 12,839.00 3379 0 33,800.00 25,109.00- 8,691.00	0.00 6,242.00- 01/01/2004 Company C 0.00 4,225.00-	0.00 0.00 ar (Pontiac) 0.00 0.00	0.00	And it's <i>incon</i> 0.00 0.00 0.00 0.00 0.00	nplete!	49,930.00 43,333.00-	
3378 0 49,938,00 37,091,00- 12,839,00 3379 0 33,808,00 25,109,00- 8,691,00 3380 0	0.00 6,242.00- 01/01/2004 Company C 0.00 4,225.00- 01/01/2004 Company C	0.00 0.00 ar (Pontiac) 0.00 0.00 ar (Chrysler)	0.00 0.00 0.00 0.00	And it's incon 0.00 0.00 usp 0.00 0.00 0.00	0.00 0.00	49,930.00 43,333.09 6,597.00 33,800.00 29,334.00 4,466.00	
3376 0 49,930.00 37,091.00- 12,839.00 3379 0 33,800.00 25,109.00- 8,691.00	0.00 6,242.00- 01/01/2004 Company C 0.00 4,225.00-	0.00 0.00 ar (Pontiac) 0.00 0.00	0.00 0.00 0.00	And it's <i>incon</i> 0.00 0.00 0.00 0.00 0.00	0.00 0.00	49,930.00 43,333.00 6,597.00 33,800.00 29,334.00	-
3376 0 49,930.00 37,991.00- 12,939.00 3379 0 33,800.00 25,109.00- 6,691.00 22,212.00- 7,668.00 *Company Code	0.00 6,242.00- 01/01/2004 Ceepany C 0.00 4,225.00- 01/01/2004 Ceepany C 0.00 3,738.00-	0.00 0.00 ar (Pontiac) 0.00 ar (Chrysler) 0.00 0.00 IDES US INC	0.00 0.00 0.00 0.00 0.00 0.00	And it's <i>incon</i> 0.00 0.00 USD 0.06 0.00 USD 0.00 0.00 0.00 USD	0.00 0.00 0.00 0.00 0.00	49, 930, 00 43, 333, 00- 6, 597, 00 33, 800, 00 29, 334, 00- 4, 466, 00 29, 900, 00 25, 950, 00- 3, 950, 00	-
3370 0 49,930,00 37,091,00- 37,991,00- 12,839,00 3379 0 33,809,00 25,109,00- 36,951,00 369,00 3380 0 29,900,00 00 22,212,00- 00	0.00 6,242.00- 01/01/2004 Company C 0.00 4,225.00- 01/01/2004 Company C 0.00 3,736.00-	0.00 0.00 ar (Pontiac) 0.00 0.00 ar (Chrysler) 0.00	0.00 0.00 0.00 0.00 0.00	And it's <i>incon</i> 0.00 0.00 0.00 0.00 0.00 0.00 0.00	0.00 0.00 0.00 0.00	49,930.00 43,333.00- 6,597.00 33,800.09 29,334.00- 4,466.00 29,900.00 25,950.00-	

X



Output	with PL	ANNE	D dep	reciatio	'n	
Asset History S	heet					
	772%	- 4 🖬 🐨 🖦	H • • 1	🔒 🛃 Assets	Break down grp.asse	M 🗋 WL 🛛 Add to
Report date: 1	2/31/2011 Asset 1 2/28/201 In com	istory Sheet -				
Atset SNn C APC FY start Dep, FY start	ap.date Asset de Acquisition Dep. for year	Retionent Dep.retr.	Transfer Dep.transfer	Crcy Post-capital. Dep.post-cap.	Invest.support	Current APC Accumul, dep.
Bk.val.FY strt						Curr.bk.val.
49,930.00 37,091.00- 12,839.00	0.00 6,242.00	0.00	0.00	USD 0.00 0.00	0.00 0.00	49,930.00 43,333.00- 6,597.00
Values as	of the	ar (Pontiac) 0.00	0.00 0.00		of the Rep	ort Date
³³ Beginnin Year	g of the Fis	cal ^{ler)}	0.00 0.00	USD 0.00 0.00	0.00 0.00	29,900.00 25,950.00- 3,950.00
Company Code 113,630.00 84,412.00- 29,218.00	3000 0.00 14,205.00-	IDES US INC 0.00 0.00	0.00 0.00	USD 0.00 0.00	0.00 0.00	113,630.00 98,617.00- 15,013.00
Copyright © Michael Manageme	ant Corporation - All rights res	ened				- 17



Asset History Sheet Image: Call of V S	Output with PLANNED depreciation	
Next date 12/31/2011 Allet History Dielet - 01 Book degree construction 12/22/2011 La cool - wEE structive 4 (12 col - wHo version) (Incomplete) construction 12/22/2011 La cool - wEE structive 4 (12 col - wHo version) (Incomplete) construction Allet Bio Allet Incomplete Mat Bio Allet Bio Allet Incomplete 3776 0 0 0.00 0.00 0.00 0.00 378.00 0 0.00 0.00 0.00 0.00 0.00 43,333.00 378.00 0 0.00 0.00 0.00 0.00 0.00 0.00 0.00 0.00 0.00 43,333.00 0.00 0.00 0.00 0.00 0.00 43,933.00 0.00<	Asset History Sheet	
Associ data 12/31/2811 Asstet Hittory Sheet - 81 Book degree Conservation 8/2/28/281 In coop1 - wRC directive 4 (12 col , wRo version) (incomplete) Conservation 8/2/28/281 In coop1 - wRC directive 4 (12 col , wRo version) (incomplete) Conservation Asstet Hittory Sheet - 81 Book degree Francter Post-ceptial Invest support Marc P1 stett Asstet Hittory Sheet - 80 February Book Francter Post-ceptial Invest support 3376 0 0 0.00 <td< th=""><th>K () N C A Y Y Y K L S D T D E F N E C Assets Break down grp asset D W.</th><th>Add to</th></td<>	K () N C A Y Y Y K L S D T D E F N E C Assets Break down grp asset D W.	Add to
Operation State	Report date: 12/31/2011 Asset History Sheet - 01 Book deprec.	
Display Contract of the product of the pr	Created on: 02/28/2011 In compl. w/EC directive 4 (13 col.,wide version) (incomplete)	1
Arter Use Part - State of the state of		
Arc Op/En Figure set bits Transfer Pet-cast fail Invest-cast fail <th></th> <th></th>		
Bit ist IP/strit Corr lik vit 3776 0 0 0/01/2004 (costant) Car (Lite(cili)) 000 0.40 0.40 44,933,00 44,933,00 44,933,00 44,933,00 44,933,00 44,933,00 44,933,00 44,933,00 44,933,00 44,933,00 44,933,00 44,933,00 44,933,00 45,933	APC FY start Acquisition Retirement Transfer Post-capital, Invest.support Currer	
44, 50, 00 7, 70, 00 0, 00 6, 242, 00 0, 00 7, 444, 00 0, 00 0, 00 0, 00 0, 00 0, 00 0, 00 0, 00		
48 30.00 7.00 0.00 6.242.00 0.00 0.00	3376 0 0 /01/2004 Company Car (Lincoln) USD	
310 310 0 <td>49,930.00 0.00 0.00 0.00 0.00 0.00 49,9</td> <td></td>	49,930.00 0.00 0.00 0.00 0.00 0.00 49,9	
3379 0 0170172042 (consume) Car (PostTatac) UED 0.00 33,000.00 25,000.01 33,000.00 25,000.01 33,000.00 20,300.01		
25:19:00.00- 32:59:00 Asset transactions between Beginning of the Fiscal Year and Report Date 25:00:00- 7:68:00 90.00 3:99:00 90.00 3:99:00 26:00- 7:68:00 2000 1055 1/5 1/36 90.00 0:00 0.00 0:00 90.00 0:00 0.00 0:00 1035 1/36 26:00- 54:42:00 2000 1055 1/36 90.00 0:00 0.00 0:00 103.00 0:00 <	12,039.00 0,00 3379 0 01/01/2004 Company Car (Pontiac) USD 0,00	17.00
Beginning of the Fiscal Year and Report Date 4:44.60 22,212,04 Beginning of the Fiscal Year and Report Date 5:500.00 700mmy Core 3000 0.00 0.00 0.00 1055.05 100 *00mmy Core 3000 1055.05 100 0.00 0.00 0.00 103.05 100 *00mmy Core 3000 112,855.00 0.00 0.00 0.00 113.05 100		
3300 0 0170 Beginning of the Fiscal Year and Report Date 2 600 2 7 800 0 2 7 900 000 2 7 900 0 2 900 0 2 900 0 2 900 0		
22,212,00- 205,993,00 7,683,00 3,959,00 *Company Code 3000 113,830,00 0.00 0.00 0.00 44,422,00 11,285,00 0.00 0.00 0.00	2200 0 01/01	0.00
7,688,60 3,689,60 *Company Code 0.00 1065.05 100 0.00 100 10,60,60	29,900.00 Beginning of the Fiscal Year and Report Date 29,9	
*Company Code 3800 IDES US INC USD 1.00 1.00 1.00 1.00 1.00 1.00 1.00 1.0		
113,830.00 0.00 0.00 0.00 0.00 0.00 113,830.00 84,412.00- 14,205.00- 0.00 0.00 0.00 0.00 98,617.00		
84,412.00- 14,205.00- 0.00 0.00 0.00 0.00 98,617.00	*Company Code 3000 IDES US INC USD	10.00
29,218.00 15,013.00		




Market Bit Case of the second											
Augest att::::::::::::::::::::::::::::::::::	Asset	History	Sheet								
Image: 12/2 Created on: 12/2 Dec. PT data determined by Asset History Sheet Version Transfer Dec. Colspan="2">Colspan="2">Colspan="2">Colspan="2">Colspan="2">Colspan="2">Colspan="2">Colspan="2">Colspan="2">Colspan="2" Transfer Dec. Colspan="2" Colspan="2" Colspan="2" Colspan="2" Colspan="2" Colspan="2" Colspan="2" Colspan="2" Colspan="2" Colspan="2" Colspan="2" Colspan="2" Colspan="2" <th <="" colspan="2" th=""><th>4</th><th>> > C</th><th>Berne</th><th>mber: Colun</th><th>ns/Rows</th><th>r 1/2</th><th>alues a</th><th>re rp.ass</th><th>et 🗋 WL Add to</th></th>	<th>4</th> <th>> > C</th> <th>Berne</th> <th>mber: Colun</th> <th>ns/Rows</th> <th>r 1/2</th> <th>alues a</th> <th>re rp.ass</th> <th>et 🗋 WL Add to</th>		4	> > C	Berne	mber: Colun	ns/Rows	r 1/2	alues a	re rp.ass	et 🗋 WL Add to
District District Create Stress Constraint Constrai		eport date:						-			
User Diso Call date Asset description Trend P Protocol Diso D			02/2 detern	Inted by AS	Set History	y 31	leet ve	ISION	1		
User Diso Call date Asset description Trend P Protocol Diso D		ode									
MC (P) start: Acquisition Dep 07 start: News support Dep 07 start: News support Dep 07 start: Current AP (Notice 1) dep 000 start: Current AP (Notice 1) dep (Notice 1) dep (Notice 1) dep (Notice 1) dep (Notice	000										
Des Point and Po			Cap.date Asse	description			Crcy				
Bit value Open val											
379 0 01/01/2004 Company Car (Lincoln) UD 0 <th0< th=""> <th0< th=""> <</th0<></th0<>	Dep Bk v	al FY start	Dep. for year	Dep.retir.	Dep.transfer	Dep.	post-cap.	Write-ups			
40:00:00 0:00											
17.081.00 12,150.00 0.09 </th <th></th> <th></th> <th></th> <th></th> <th>0.00</th> <th></th> <th></th> <th>0.00</th> <th>40,000,00</th>					0.00			0.00	40,000,00		
12 130 0											
33.800.00 0.00 Typical Layout: 0.00 Classical display 33.800.00 0.100 1.25.00 0.00 1.25.00 0.00 1.000 0.00 1.000 0.0			0,242.00	0.00	0.00		0.00	0.00			
21 108 4.228 Beginning values 0.00 Classification usples 30 90 00 0 4.228 0.00 2.30 0.00 4.229 0.00 4.229 0.00 4.229 0.00 4.229 0.00 4.229 0.00 4.229 0.00 4.229 0.00 4.229 0.00 4.229 0.00 4.229 0.00 4.229 0.00 4.229 0.00 4.229 0.00 4.229 0.00 4.229 0.00 4.229 0.00 4.229 0.00 4.229 0.00 112.639 0.00 112.639 0.00 112.639 0.00 112.639 0.00 112.639 0.00 112.639 0.00 112.639 0.00 112.639 0.00 112.639 0.00 112.639 0.00 112.639 0.00 112.639 0.00 112.639 0.00 112.639 0.00 112.639 0.00 112.639 0.00 112.639 0.00 112.639 0.00 112.639											
30 601 00 01/07/3004 Composition Beginning values 100 100 ALV display) 7,666 00 7,056 00 - Acquisitions 0.00 ALV display) *Composition 4,850 00 - Acquisitions 0.00 ALV display) *Composition 4,850 00 + Acquisitions 0.00 0.00 112,830 00 *Composition 4,950 00 + Acquisitions 0.00 0.00 112,830 00 *Composition 14,855 00 + Acquisitions 0.00 0.00 112,830 00			0.00	Typical La	yout:			Classi	cal display		
3389 309 60 01/07/2004 Carustitions 600 Carustitions 600 ALV display 22,212.06 3,738.00 - Retirements - Retirements - ALV display - Retirements - - - - Retirements -			4,225.00-	Designation	, aluan		0.00				
29,000,00 0 + Acquisitions 0.00 ALV display) 22,122,00,00 - Retirements - Retirements </td <td>3380</td> <td></td> <td>91/01/2004 Comp</td> <td>Beginning v</td> <td>/alues</td> <td></td> <td>1150</td> <td>(as op</td> <td>posed to</td>	3380		91/01/2004 Comp	Beginning v	/alues		1150	(as op	posed to		
22,212,20- 7,668,00 3,778,00- 20,00 - Retirements 0.00 PLCV display/ 0.00 Operation PLCV display/		29,900.00		+ Acquisiti	ions						
*Company Code 3000 +/- Transfers 0.00 113,850 00 +14,265.00 22,218 00 + 14,265.00 22,218 00 + 14,265.00 23,218 00 + 14,265.00 24,218 00 24,218 00 24			3,738.00-				0.00	ALV OI	spiay)		
113,630.00 0.00 113,630.00 0.00 113,630.00 +/- Other adjustments 0.00 0.00 113,630.00 113,630.00 0.00 98,617.00- 29,218.00 14,205.00 +/- Other adjustments 0.00 0.00 113,030.00 15,013,00		7,688.00		 Retireme 	ents				3,800.00		
113,630.00 84,412.00- 14,205.00 4/- Other adjustments 0.00 0	+Company	Code	2000	+/ Tranef	are		1150				
84,412.00- 14,205.00 +/- Other adjustments 0.00 0.00 98,817.00- 29,218.00 15,013.00				T/- 1121151	515			0.00	113 630 60		
29.218.00 15.013.00				+/- Other a	adjustment	s					
= Ending values						~					

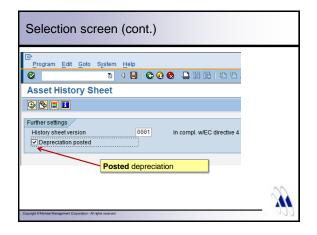


Output	t with P	LANNE	ED de	oreciat	ion		
Asset History	12/31/2011 Asset	History Sheet - apl. w/EC directi	01 Book deprec.			t WL Add to	
Asset SNo. APC FY start Dep. FY start Bk.val.FY strt	Cap.date Asset d Acquisition Dep. for year	escription Retirement Dep.retir.	Transfer Dep.transfer	Crcy Post-capital. Dep.post-cap.	Invest.support Write-ups	Current APC Accumul. dep. Curr.bk.val.	
3378 0 49,930.00 37,091.00- 12,839.00	01/01/2004 Company 0.00 6,242.00	0.00	0.00 0.00	USD 0.09 0.09	0.00 0.00	49,930.00 43,333.00- 6,597.00	
3379 0 33,809.00 25,109.00- 8,691.00 3380 0	01/01/2004 Company 0.00 PLANN	VED depre	ciation va	lues for as	set	33,800.00 29,334.00- 4,466.00	
29,900.00 22,212.00 7,688.00	(Year-to	,			0.00	29,900.00 25,950.00- 3,950.00	
*Company Code 113,630.00 84,412.00- 29,218.00	3000 0.00 14,205.00+	IDES US INC 0.00 0.00	0.00 0.00	USD 0.00 0.00	0.00	113,630.00 98,617.00- 15,013.00	2
Copyright © Michael Manag	ement Corporation - All rights	a reserved				_ (£),












Output	t with P	OSTE	D depr	eciatio	n	
	Sheet Based 0		esed on Posted De	preciation - 01	Break down grp.asse book deprec. mplete)	t WL Add to
Asset SNo. APC FY start Dep. FY start BK.val.FY strt	Cap.date Asset d Acquisition Dep. for year	escription Retirement Dep.retir.	Transfer Dep.transfer	Crcy Post-capital. Dep.post-cap.	Invest.support Write-ups	Current APC Accumul. dep. Curr.bk.val.
3378 0 49,930.00 37,091.00- 12,839.00	01/01/2004 Company 0.00 0.00	0.00 0.00	0.00 0.00	USD 6.00 9.99	0.00 0.00	49,930.00 37,091.00- 12,839.00
3379 0 33,800.00 25,109.00- 8,691.00 3380 0	01/01/2004 Company 0.00 01/01/2004 Who	car (Pontiac) 0.00 ere did the	e.ee e deprecia	e.ee	0.00	33,800.00 25,109.00- 8,691.00
29,909.00 22,212.00- 7,688.00	01/01/2004				0.00 0.00	29,900.00 22,212.00- 7,688.00
Company Code 113,630.00 84,412.00- 29,218.00	3000 0.00 0.00	IDES US INC 0.00 0.00	0.00 0.00	USD 0.00 0.00	0.00 0.00	113,630.00 84,412.00- 29,218.00



Output with F	POSTE	D depre	cia	ation		
Asset Explorer						
S		PLANNED	dep	reciatio	n values f	or asset in
Assel 3000-33780000		the Asset E 3378 2011 es Posted values % 0 posted/place		Company C Company C Comparisons	ar (Lincoln) Parameter	AWUTN)
En to orace mourried in	Statu	s Status	Per	 ord. dep. 	= Upind dep.	
	△ Plant	ned Planned	1	521.00-	0.00	
	🛆 Plan	ned Planned	2	520.00-	0.00	
Objects related to asset	△ Plant	ned Planned	3	520.00-	0.00	
🗢 🗋 Equipment	Plan			520.00-	0.00	00
🚽 Company Car (Lincoli C0	A Plant	ned Planned	5	520.00-	0.00	22
🗢 🗋 Vendor	🛆 Plan			520.00-	0.00	
	Diane	Disposed	7	500.00	0.00	



- Overview
- Selection screen
- Report output
- Limitations of standard report

X

- Report enhancement
- Configuration

right © Michael Management Corporation - All rights reserved

Summary

Report Limitations



• Asset History Sheet = most powerful report in Asset Accounting - however...



Report Limitations



X

- However...
- Can only be run on year-to-date basis; not for individual periods or ranges of periods, i.e.
 - · Can't run it for the month of March
 - Can't run it for Q2

Ø Michael Management Corporation - All rights reserved

- Cannot be run for individual periods for prior, closed fiscal years, i.e.
 - Can't run it for last September or any other period for prior years
 - · Can only run it for 12/31 for closed FYs

Report Limitations (cont	t.)	
Settings		(P
Report date	09/30/2	009 🗗
Depreciation area	01	Book deprec.
Sort version	No from/to p Always just	period! Year-to-Date possible!
No prior periods in prior, closed fiscal years!		
Report date 09/30/2009	is invalid for th	is report
Copyright & Michael Management Corporation- All rights reasoned		



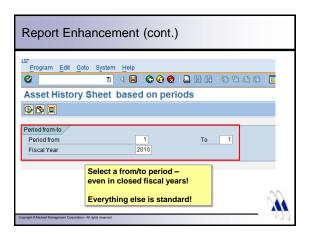
- · Overview
- Selection screen
- · Report output
- · Limitations of standard report
- Report enhancement
- Configuration
- Summary



X

Report Enhancement

- The enhancement solves these problems!
- Run the Asset History Sheet for any period in open or closed fiscal years
- Report does not have to be run year-to-date
- Will display the beginning period values (not beginning of the year)





Report Enhancement (cont.)												
Asse	Asset History Sheet based on periods									ds		
<u>2</u>	8	7 7 2 36 6		5 🖪 🔽 强 [lñ	• •••••••••••••••••••••••••••••••••••	i			to per		
ln c	ompl.	History Sheet w/EC directive 4 (13 col., tte: 05/31/2011 - Created	vide v	ersion) (incompl		ods - Per	io	d 3 To 5	5	01 B	00	k deprec
Asset	SNo.	Asset description	E	APC FY start	Е	Dep. FY start	Ð	Bk.val.FY strt	r Ad	quisition	n	Dep. for year
3378	0	Company Car (Lincoln)	Т	49,930.00		37,612.00-		12,318.00		0.00		780.00-
3379	0	Company Car (Pontiac)		33,800.00		25,462.00-		8,338.00		0.00		528.00-
3380	0	Company Car (Chrysler		29,900.00		22.524.00-	_	7,376.00		0.00		467.00-
		100 Vehicles	1.1	113,630.00	۰.	85,598.00-		28,032.00	۰.	0.00	۰.	1,775.00-
		quis. and production co	sts =		••				••	0.00	**	1,775.00-
Compar	ny Cod	e 3000 IDES US INC	-	- 113.630.00						0.00	**	 1,775.00-
				nning-of-t g-of-the-s					ıd!			2

Report Enhancement (cont.)

- Report enhancement:
 - makes monthly G/L reconciliation fast & easy
 - simply sub-total by G/L account and compare to $\ensuremath{\mathsf{FS10N}}$
 - allows prior-year reporting for any period or range
 - installs in 30 minutes
- Learn more & see demo:
 - http://www.michaelmanagement.com/sdt01.asp



X

Agenda

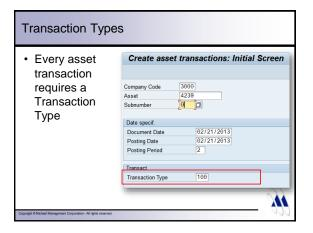
- Overview
- Selection screen
- Report output
- · Limitations of standard report
- Report enhancement
- Configuration

Michael Management Corporation - All rights reser

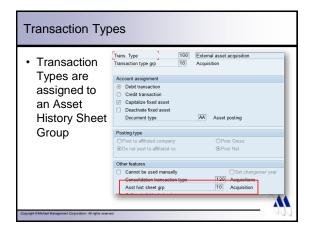
Summary

Configuration


- Understanding transaction types, asset history sheet groups, asset history sheet positions
- Configuration & Testing













To-Do

- · Things you need to do in your SAP system:
 - Go through all transaction types and identify the ones you are actually using
 - Consider locking the rest or using the user exit to limit access to specific power users
 - Verify that all transaction types you are using are assigned to the correct AHS Group
 - Remember that different countries have different accounting rules




Asset History Sheet Versions · Asset History Sheet Versions contain socalled Positions (or 'buckets' of values, i.e. Acquisitions, Retirements, etc.) Maintain Asset History Sheet Version: EN 0001 🕄 Details Left column Right column 🛱 0001 In compl. w/EC directive 4 (13 col.,wide version) Ast.hist.sht.version Language Key EN Hist. sheet positions Colun APC FY start 02 Acquisition Line Retirement Transfer 04 Dep. FY start Line Dep. for year Dep.retir. Dep.transfe 06 Bk val FY strt М Line


Asset History Sheet Positions

• Asset History Sheet Groups are assigned to Positions (this connects the asset transaction with a place or 'bucket' on the report)

Maintair Information			et Hist e ious page	Next page	Version 000	1	
fersion [0001		L	n 02 Co 10	Hist.sht.item	Acquisition	
Allocation to h	iist. sheet p	ositions					
Grp Name at	sset hist. s	heet group			Trn Ord Spc U	ep* *-App-* p1 6B Trn Ord	
10 Acquisit 12 Reverse	ion acquisition	in followin	1 Vears		X		
15 Down pa			y years]	X		
Copyright @ Michael M							



Asset History Sheet Positions								
 Assign a Group to a Position by placing an X in the column. A period indicates that this group/position has already been assigned elsewhere on your Asset History Sheet version. 								
Maintain Items In Asset History Sh Information Item- Item- Previous page Next pag assigning a group to a position!								
/ersion 0001 Ln 02 Co Allocation to hist, sheet positions	10 Hist.sht.item Acquisition							
Allocation to hist, sheet positions	*Acc.dep* *-App-*							
Grp Name asset hist, sheet group	Trn Ord Spc Upl 6B Trn Ord							
10 Acquisition								
12 Reverse acquisition in following years	×							
15 Down payment								
lool low								
Copyright @Michael Management Corporation - All rights reserved	555							



Asset History Sheet Positions • The columns represent: • TRN = Transaction value • Acc. dep. = Ordinary, special or unplanned depreciation Maintain Items In Asset History Sheet Version 0001 Information Item- Item+ Previous page Next page /ersion 0001 Ln 02 Co 10 Hist.sht.item Acquisition Allocation to hist. sheet positions *---Acc.dep.--* *-App Trn Ord Spc Up1 Grp Name asset hist, sheet group 6B Trn Or 10 Acquisition 12 Reverse acquisition in following years Х 15 Down payment X yright © Michael Management Corporation - All rights reserved



Asset History Sheet Versions										
 When you have assigned all groups to a position SAP will automatically indicate that your Asset History Sheet Versions is complete. 										
Maintain Asset History Sheet Version: EN 0001										
Statils Left column Right column										
Ast.hist.sht.ve Language Key		0001 EN	n con	npl. w/EC direct	tive 4 (13 col.,wide ve	rsion)			
Hist. sheet p	ositions		00							
Line	02	Column	00	Column	10	Column	20	Column		
Line	02	APC FY start Dep. FY start		Acquisition Dep. for year		Retirement Dep.retir.		Dep.transfer	20	
Line	04	Bk val FY strt		Dop. Ior year		Dep.reult.		Dep.transier		
Copyright © Michael Mane	gement Corp	ration - All rights reserved	-		-					

To-Do

- Things you need to do in your SAP system:
 - Create your own AHS Version
 - Consider creating multiple versions for different reporting requirements (i.e. book vs tax, etc.)

X

- Make sure all versions are complete

Agenda

- Overview
- Selection screen
- Report output
- · Limitations of standard report
- Report enhancement
- Configuration

O Michael Management Corporation - All rights reserve

Summary





Five Key Ideas

- Asset History Sheet is the most powerful report in Asset Accounting
- History Sheet version must be configured according to your requirements – do not use SAP samples
- Report shows Beginning/Ending Balances plus asset activity for the reporting timeframe

M

М

Five Key Ideas (cont.)

- Standard report has significant limitations:
 No period reporting possible
 - No period reporting for prior/closed FY
- MMC report enhancement allows:
 - Run report by period with period-correct beginning / ending values
 - Run report for prior, closed years and periods

Controlling 2016 Conference

- http://controlling.erpcorp.com/
- September 12-15, 2016 in San Diego
- Thomas is presenting sessions on:
 - What every SAP Controlling professional needs to know when it comes to your career, training, and salary
 - Top 10 best practices for year-end closing in PS and AA
- Use discount code AssetsWebinar for \$100 off of registration through May 31, 2016

 \mathbf{M}

Q&A • Comments & Questions • How to contact me: Thomas Michael at tmichael@michaelmanagement.com