Profile of Aromatic Plant: Actinodaphne glomerata



Forest Chemis ree

Harlinda Kuspradini, Farida Fitriani Purba dan Irawan Wijaya Kusuma

Laboratorium Kimia Hasil Hutan, Fakultas Kehutanan Unmul Jl. Ki Hajar Dewantara Kampus Gunung Kelua Samarinda

E-Mail: hkuspradini@fahutan.unmul.ac.id



ABSTRACT

The chemical and bioactivity profile of *Actinodaphne glomerata* leaves oil were established to investigate its potential uses. The essential oil was evaluated for physical and chemical characteristic such as color, yield, refractive index and solubility in ethanol. *A. glomerata* has a light yellow color and 0,23% yield. The refractive index value and ratio of oil and ethanol were 1,42 and 1:1,2, respectively. Twenty three compounds of *A. glomerata* leaves oil were identified by gas chromatography. The main compounds were linoleic acid chloride, β-sitosterol and spathulenol. The oil of *A. glomerata* were effective to inhibit the microorganisms such as *Candida albicans* and *Staphylococcus aureus* at 1% concentration.

Keywords: Actinodaphne glomerata, composition, essential oil.

INTRODUCTION

Many Lauraceae plants contain high concentrations of essential oil. The genus of *Actinodaphne* belongs to family Lauraceae comprises 70 species of evergreen trees and shrubs. *A. glomerata* is sub-canopy tree up to 24 m tall and 43 cm. In undisturbed sub-montan forest up to 1000 m altitude. Distributed in Peninsular Malaysia, Sumatera, Java and Borneo. It is well known that medicinal and aromatic plants containing active compounds are able to inhibit microbial growth and act as antimicrobial agents. The bioactivities of plant oils have demonstrated great influences and used or various purposes including perfumes, cosmetics, aromatherapy, phytotherapy, spices and nutrition (Lis-Balchin,1997; Buchbauer, 2000; Mercier et al., 2005). Essential oils have been shown to possess antimicrobial properties (Prabuseenivasan et al., 2006). The medicines were complementary used by many essential oils for bacterial and fungal infections including boils, acne, gingivitis, and vaginal candidiasis. Some numerous books and articles in the popular press said that essential oils have been recommended for use as home remedies for treatment of vaginal candidiasis. Hence, in the present study, work has been carried out to determine the physical and chemical profile of *A. glomerata* oil as well as their antimicrobial activity.


METHODE







Fig. 1 Steam distillation of *Actinodaphne glomerata* leaf





Physical Characteristic of Essential oil

The essential oil of A. glomerata were obtained by steam

distillation and their physical characteristic were identified by

refractometer and picnometer to determine the refractive index and

The yield of oil was 0,23%. The refractive index value and ratio of

Chemical Characteristic of Essential oil

The A. glomerata leaf oil was identified by gas chromatography.

The oil contain twenty three compounds. Identification of each

chemical component showed that the essential oil consisted of

39.11% terpenes and derivatives, 0,62% benzene and derivatives,

61,11% aliphatic and mixture compound with derivatives. The

main compounds were linoleic acid chloride (38,36%), β-sitosterol

Antimicrobial Activity Characteristic of Essential oil

The oil from A. glomerata more effective to inhibit the Candida

albicans than Staphylococcus aureus in 100% concentration. Anti

microorganisms activity was influenced by several factors such as

chemical composition. The terpenes content was suspected

responsible for the anti microorganisms activity by the essential oil

oil and ethanol were 1,42 and 1:1,2, respectively.








Fig. 3 Antimicrobial acivity by agar difussion methode

RESULT AND DISCUSSION

oil/ethanol rasio., respectively.

(18,77%) and spathulenol (6,19%).



Fig. 3 Essential oil of Actinodaphne glomerata leaf

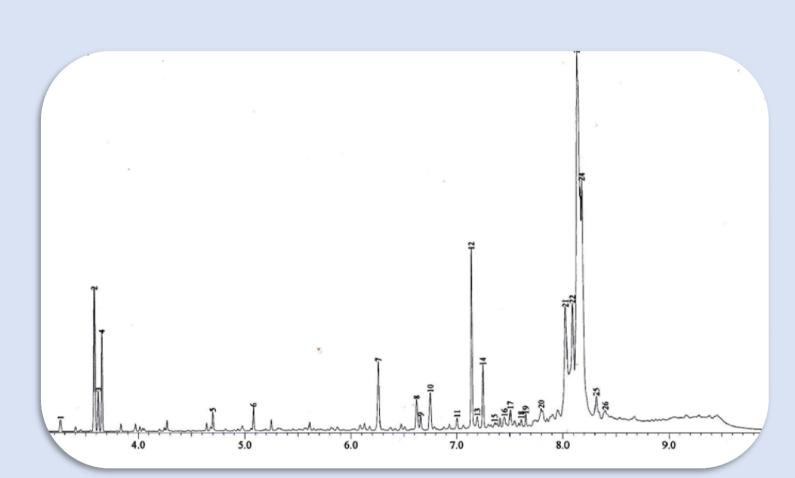


Fig. 4 GC-MS profile of Actinodaphne glomerata leaf oil

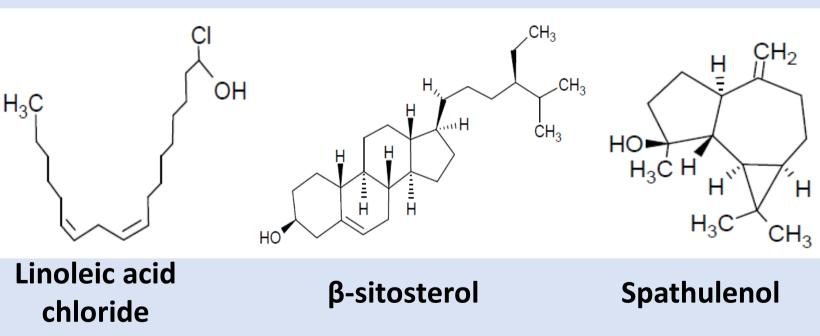


Fig. 5 Three major compound in of *Actinodaphne glomerata* leaf oil

Table 1 Antimicrobial Activity of *Actinodaphne glomerata* leaf oil

Microbes	Diameter of Inhibition (mm)		
	1 %	10 %	100%
C. albicans	9.33±0.58	12.89±0.53	50.00±0.00
S. aureus	10.67±0,39	15.22±0,58	22.45±0.72

!!! GAMBAR ANTI BAKTERI DALAM PETRI DISH !!!

Fig. 5 Antimicrobial Activity of *Actinodaphne glomerata* leaf oil

CONCLUSION

The main compounds the essential oils from A. glomerata were linoleic acid chloride, β -sitosterol and spathulenol.

This study proved that the essential oils from *A. glomerata* have potency to inhibit the growth of *S. aureus and C. albicans*.

REFERENCES

against Listeria monocytogenes. J. Applied Bacteriology 82, 759–762
Buchbauer, G., 2000. The Detailed Analysis of Essential Oils Leads to The
Understanding of Their Properties. Perfumer & Flavorist 25, 64–67.
Burkill, I.H., 1935. A Dictionary of the Economical Products of the Malay

Lis-Balchin, M., Deans, S.G., 1997. Bioactivity of selected plant essential oils

Peninsula London.
Mercier, D., Knevitt, A., 2005. *Using Topical Aromatherapy for The Management of Fungating Wounds in A Palliative Care Unit. J.*Wound Car. 14(10), 497-

498
Prabuseenivasan, S., Jayakumar, M., Ignacimuthu, S., 2006. *In Vitro Antibacterial Activity of Some Plant Essential Oils. BMC Complementary and Alternative Medicine*, 6:39 doi:10.1186/1472-6882-6-39.