## Species Profile \*\*

## Freshwater Mussels, Sentinals of the water

by Michelle Kelly, Aquatic Education Specialist March 2012


#### Download this article PDF

Freshwater Mussels

Phylum Mollusca - From the Latin word

molluscus (mol'-us-kus): means soft of

body



## Identification

Freshwater mussels, also called naiads or unionids by scientists, consist of a soft body enclosed by a hard shell made up of two shell halves called valves. Inside the shell a thin tissue called the mantle completely surrounds the soft body. This mantle is also the part of the body that secretes the two valves of the shell. The valves, which are held together by an elastic-like hinge, have

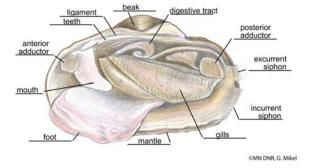
the ability to be closed by two strong adductor muscles whenever the animal senses a threat.

Mussels are closely related to other <u>bivalves</u> [XXX] (marine mussels and clams), as well as <u>snails</u> [XXX] and even <u>octopuses</u>. [XXX]

#### Food

Mussels living in our lakes and rivers filter oxygen and tiny plankton [XXI] and nutrient particles from the water, cleansing the water in the process and absorbing what they consume into their bodies and shells.

They do this by drawing water in through their incurrent siphon, moving the water over their gills, and then passing the water out through their excurrent siphon. Oxygen is absorbed through the gills, and food in the water, mostly particulate organic matter and phytoplankton, is carried to the mussel's mouth by tiny hair-like cilia located on their gills.



Freshwater mussel anatomy

#### **Habitat**

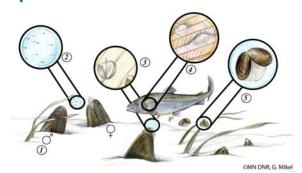


Freshwater mussels on the St. Croix River

They may be eye-catching, but mussels remain unfamiliar to most people because they spend their lives partially buried in river and lake bottoms, where they can be mistaken for rocks. Most people are not aware of the many different kinds of animals that live under the water of our lakes and streams. Mussels are one of these often overlooked animals

Freshwater mussels inhabit lakes and rivers throughout the world, but they reach their greatest diversity in North America, where about 300 species are found. They often live in multi-species communities called mussel beds. These beds can support 30 or more species and are generally more diverse in rivers and streams than in lakes.

## Reproduction



Freshwater mussel life cycle

Freshwater mussels have a complicated life history that is tightly linked to freshwater fishes. Males release sperm, (in illustration: 1, 2), into the water that are drawn in by the females. The fertilized eggs are brooded in the female's gills (in illustration: 3), where they develop into tiny larvae called **glochidia** [EXT]. The glochidia are then released by the female mussels and attach to fish gills (in illustration: 4) or skin as temporary parasites.

Over a few weeks to several months the glochidia develop, or metamorphose [XXI], into juvenile mussels while attached to the host fish. When this process is complete the juveniles detach from the host (in illustration: 5), fall to the lake or

stream bed, and begin their lives as free living mussels. Some freshwater mussels require one particular species of fish as a host for their larvae whereas others may use many. One mussel species, the **salamander mussel**, is very specialized in that it only uses the gills of an amphibian, the **mudpuppy**, as its larval host. Attaching to a host is also the primary way that mussels are distributed throughout a water body; therefore, a mussel species' distribution is directly related to the host fish's distribution.

To improve the larvae's chances of contacting a suitable host, many mussel species have evolved elaborate methods to lure fish to the pregnant females. Females display and actively move their mantle lures to attract the host. When a fish strikes the lure, glochidia are released and attach to the fish.

The <u>plain pocketbook</u> [EXT] mussel has a modified mantle flap that mimics a minnow to attract predator fish like the largemouth bass (see video).

Other mussel species package their developing glochidia into cases called "conglutinates." These conglutinates may resemble insects on which fish normally feed. When a fish attempts to eat this "imposter insect" the fish becomes infected with the mussel's glochidia.

Plain pocketbook (Lampsilis cardium) mantle display

#### **Predators**

Primary predators of freshwater mussels are muskrats, otters, raccoons, geese, ducks, flatworms (on juvenile mussels), fish, and humans.

## **Ecological Role**

Mussels play a key role in aquatic environments. As filter feeders, mussels, often spending their entire life in a small area of the stream bed, are sensitive to changes in their environment and serve as indicators, or sentinels of the health of our lakes and streams.

As sentinels of a river's health, Minnesota's native freshwater mussels provide us with an important measure of our society's impacts on rivers.

Freshwater mussels are also considered to be "ecosystem engineers" because they modify aquatic habitat, making it more suitable for themselves and other organisms.

#### **Fun Facts**

■ The Minnesota Department of Natural Resources has initiated a statewide mussel survey project. The information gained about the distribution and abundance of our mussel resources will be used to protect remaining areas where mussels and the water

# Threats to Freshwater Mussel Survival

- Dams that fragment river connections and form silt-laden impoundments
- Stream channelization or ditching, stream dredging, wetland drainage and field tiling that leads to rapid water runoff, bank erosion, and streambed destabilization
- Commercial harvesting
- Water Pollution
- Zebra mussels

resources that sustain them are healthy, and to target areas where conditions indicate that improvements are needed.

■ No live mussels may be collected in Minnesota. If you pick up a live mussel, return it to the water immediately. Currently, with a <u>fishing license</u>, a person may possess up to 24 whole or 48 half shells of dead mussels. However, it is illegal to collect state listed species. Since many common species look like listed species, and even experts can sometimes confuse them, it is best to leave mussels where you find them.

See Lesson 3:7 - Mussel
Mania FDF (25 pages | 2.6 MB) for
more information and an activity
on the impacts of Zebra Mussels
on Freshwater Mussels in
Minnesota.

- Minnesotans often mistakenly use the term clam when referring to a freshwater mussel. Have you ever heard of a <u>fat mucket [XXI]</u>, <u>purple wartyback</u>, <u>pink heelsplitter [XXI]</u>, <u>black sandshell</u>, or <u>lilliput</u> [XXI]? All are Minnesota mussels.
- Mussels are long-lived animals meaning they can live for several decades and in some instances a century or more.
- Freshwater mussels live on every continent except Antartica. North America has the most nearly 300 species, including 48 in Minnesota.

### Resources

<u>Mussel Bound in Minnesota</u> - July-August 2000 <u>Young Naturalist</u> Article, <u>Minnesota</u> <u>Conservation Volunteer</u>

Field Guide to the Freshwater Mussels of Minnesota - available for purchase from Minnesota's Bookstore EXT

Freshwater Mussels - by the Minnesota DNR

Glossary of Terms related to freshwater mussels - by the Minnesota DNR

Links to other freshwater mussel resources and scientific references