2022-23 Game Notes



Rick Kindhart **Director of Athletics Communications**

Office: (417) 836-4585 Cell: (417) 849-5865 Email: RKindhart@MissouriState.edu

BEARS SCHEDULE

Sat.	5	Newman (Exn.)	VV /8-58
Wed.	9	Missouri S&T	W 82-47
Wed.	16	at Brigham Young (BYUtv)	L 64-66
Sat.	19	Middle Tennessee (KOZL-TV/ESPN3)	W 75-51
Fri.	25	vs. UNC Wilmington ^A (FIOHOODS)	L 54-68
Sat.	26	vs. Ball State [^] (FloHoops)	L 64-67
Sun.	27	vs. Oakland^ (FloHoops)	W 76-64
Wed.	30	at UIC* (ESPN+)	W 66-51
neci	. NAD	ED (9.II)	

DECE	EMB	PER (2-4)						
Sat.	3	vs. Bradley* (ESPN+)	L 40-58					
Wed.	7	at Saint Mary's (wccsports)	L 46-66					
Sat.	10	Purdue Fort Wayne (ESPN+)	L 61-65					
Fri.	16	at Oral Roberts (ORUSports)	L 77-80					
Sun.	18	Central Michigan (ESPN+)	W 79-58					
Thu.	22	Sam Houston (ESPN+)	canceled					
Wed.	28	at Northern Iowa* (ESPN+)	W 79-67					
IANIIADV (C.9)								

January 15:31

_	4	D 1 *	14/ 50 40
Sun.	1	Drake* (ESPN+)	W 52-49
Wed.	4	Evansville* (ESPN+)	W 85-62
Sat.	7	at Belmont* (ESPN+)	L 61-74
Wed.	11	at Illinois State* (ESPN+)	L 66-76 (ot)
Sun.	15	Indiana State* (ESPN+)	W 64-62
Wed.	18	at Drake* (MVC-TV Network)	W 65-62 (ot)
Sat.	21	Southern Illinois* (ESPN+)	L 57-61
Tue.	24	UIC* (ESPN+)	W 63-59
Sat.	28	at Murray State* (MVC-TV Network)	1:00 p.m.

FEBR	RUA	RY (0-0)	
Wed.	1	Valparaiso* (ESPN+)	7:00 p.m.
Sun.	5	at Southern Illinois* (MVC-TV Network)	1:00 p.m.
Wed.	8	Belmont* (MVC-TV Network)	6:00 p.m.
Sun.	12	at Evansville* (ESPN+)	1:00 p.m.
Wed.	15	at Bradley* (ESPN+)	7:00 p.m.
Sat.	18	Northern lowa* (ESPN3)	3:00 p.m.
Tue.	21	Murray State* (CBS Sports Net)	6:00 p.m.
Sun.	26	at Indiana State* (Wildcard)	12:00 p.m.

MARCH (0-0)

Thu.	2-	MVC Tournament \$ TBA	
Sun.	5		

^Baha Mar Nassau Championship, Bahamas (1-2); *MVC Games (6-4); \$ MVC Tournament, St. Louis (0-0)

COACHING STAFF

	Dana Ford
Record at Missouri State.	83-61 (5th season)
Career Record	140-126 (9th season)
Associate Head Coach	Jase Herl (5th season)
Alma Mater	
Assistant Coach	Sheldon Everett (5th season)
	South Carolina, 2004
Assistant Coach	.Buzzy Caruthers (1st season)
	Hampton, 2006
Basketball Operations	Marty Gross (1st season)
	Jacksonville, 1977
	Randy Peele (1st season)
	Virginia Wesleyan, 1980
	encer Brown, Matthew Morgan
	chJared Brugmann
Athletic Trainer	Mark Ortiz



GREAT SOUTHERN BANK



MISSOURI STATE AT MURRAY STATE

GAME 22



Missouri State **BEARS**

11-10 (7-4 MVC)

11-10 (6-5 MVC)

RACERS

DATE: Saturday, Jan. 28, 2023 TIME: 1:06 p.m. (Central) LOCATION: CFSB Center (8,600)

Murray, Kentucky **SERIES:** Series tied, 3-3

Last Meeting: MSU 71, Murray St. 69 (12/3/19)

MVC-TV Network

(Scott Warmann, Kevin Lehman)

KWTO 93.3 FM | MSU Bears Radio Network RADIO:

(Corey Riggs, Mike Keltner)

LIVE STATS: StatBroadcast.com



FOLLOW THE BEARS









MissouriStateBears.com



MVC-Sports.com



#MSUBears | #BearsUnite

THE TEN COUNT

- ♦ With wins in 3 of its last 4 contests, Missouri State closes out January with a trip to Murray State on Saturday (1 p.m., MVC-TV Network). The Bears and Racers are meeting for the first time as MVC foes, but have split six previous meetings, including postseason meetings in the NAIA National Tournament (1943 and 1952), NIT (2011) and CIT (2014).
- ♦ During coach Dana Ford's tenure as MSU's head coach, the Bears have won more MVC road games (24) than any other Valley program. Under Ford, the Bears are 24-17 on The Valley Road over the last 5 seasons (3-2 this year).
- ♦ Over the last 3 games, **Alston Mason** (So., Overland Park, Kan.) is averaging **13.7** points while converting 14-of-16 (.875) free throws. His start against UIC on Tuesday was his first since Dec. 16, and he responded with career highs in points (19), rebounds (5) and assists (5) in the home win over the Flames.
- ♦ Dalen Ridgnal (Sr., Kansas City, Mo.) will be playing in his 50th DI game on Saturday. During his time at Georgia and Missouri State, he has racked up 202 points and 175 rebounds in 49 contests. In true road games this season, Ridgnal is shooting 50.0 percent (14-of-28) from 3-point range and averaging 8.0 points per game.
- ◆ Jonathan Mogbo (Jr., West Palm Beach, Fla.) is the only Bear to start each of the last 10 games. In that span, the Bears are 7-3, and Mogoo is averaging 9.6 points, 7.1 rebounds, 2.3 steals and 1.3 blocks with 6 double-figure scoring games and 3 double-doubles. He is the only MVC player to rank in the top-5 in the league in steals (2nd) and blocks (5th).
- Bryan Trimble Jr. (Sr., Kansas City, Mo.) is averaging 12.8 points per game over the last 4 contests, while converting 14-of-33 (.424) 3-pointers and 9-of-9 (1.000) free throws. He ranks 79th among active DI players in 3-pointers with 218.
- ◆ The Bears rank 41st nationally -- and tops in the MVC -- in bench points per game (25.95). MSU also ranks 8th nationally in bench minutes (42.2 pct.) with Bear reserves scoring at least 20 points in 15-of-21 games this season and combining for 30 points on 7 occasions. MSU's bench has outscored its opponent's reserves 18 times this year.
- ◆ Donovan Clay (Sr., Alton, Ill.) has posted an assist in 22 straight games and has led MSU in assists 13 times this season, including 3.9 assists per game in MVC games. His 76 assists this season is a new career best and is on pace to become MSU's first 100-assist performer since 2018-19 (Josh Webster).
- ♦ Since returning to the starting lineup on Jan. 1 (8 games), Clay is averaging team-highs with 16.1 points, 3.9 assists and 36.9 minutes per game. Sunday is Clay's 22nd birthday.
- ◆ Damien Mayo Jr. (Fr., St. Louis, Mo.) has recorded multiple rebounds in 9 of his last 10 appearances while firing at a 50-percent clip (19-for-38) from the field in that span.
- MSU ranks 28th nationally in scoring defense, allowing just 62.5 points per game this season (61.9 in MVC games).
- ◆ Despite early-season difficulties at the free throw line, Missouri State is shooting 75.8 percent from the charity stripe (47-of-62) over its last 4 games, which is 4th in the MVC in that span.
- ♦ Kendle Moore (So., Danville, Ill.) needs ONE 3-pointer to reach 200 in his career (141 games), which currently ranks 107th among active DI players. He also needs 18 points to reach the 1,200-point milestone in his collegiate career.

MAROON FIVE*



ALSTON MASON G, 6-2, 175, So. Overland Park, Kan. G-GS PPG RPG APG 3FG 20-9 7.6 1.5 1.7 20 21-16 7.0 2.5 1.2 27 G-GS PPG RPG APG 3FG 16-9 1.8 1.1 0.2 5

KENDLE MOORE G, 6-0, 155, Sr. Danville, III.

4

RAPHE AYRES G, 6-5, 205, RSo. Arlington, Va.



G/F, 6-8, 230, Sr. Alton. III.



*Previous game starters

F, 6-8, 235, Jr. W. Palm Beach, Fla.
 G-GS
 PPG
 RPG
 APG
 3FG
 G-GS
 PPG
 RPG
 APG
 ST

 21-19
 10.7
 5.7
 3.6
 41
 19-17
 7.9
 6.2
 1.5
 33

No.	Name	Pos.	Ht.	Wt.	Yr.	Birthdate
0	Chance Moore Brookhaven, Ga. (McEach	G nern High Ind	6-6 dians) L	205 Jniv. of Arka	So. ansas	3/3/03
1	Alston Mason Overland Park, Kan. (Blue	G /alley Northv	6-2 vest Hig	175 h Huskies)	So. Univ. of C	2/15/02 Oklahoma
2	Jonathan Mogbo West Palm Beach, Fla. (Fo	F orest Hill Hiç	6-8 gh Falco	225 ons) Northe	Jr. astern O	10/29/01 kla. A&M
3	Kendle Moore Danville, III. (Danville High	G Vikings) Co	6-0 olorado	155 State Unive	Sr. ersity	10/3/99
4	Kanon Gipson Rogersville, Mo. (Logan-Ro	G gersville Hig	6-3 h Wildca	160 ats) We Are	Fr. United P	2/12/03 rep
5	Donovan Clay* Alton, III. (Alton High Redb	G/F pirds) Valpar	6-8 aiso Un	230 liversity	Sr.	1/29/01
10	Damien Mayo Jr. St. Louis, Mo. (Chaminade	G e High Red l	6-3 Devils) I	205 Link Year P	Fr. rep	2/10/04
11	Raphe Ayres* Arlington, Va. (Vermont Ac	G ademy Wild	6-5 lcats)	205	So.	12/19/00
12	Bryan Trimble Jr. Kansas City, Mo. (Sunrise	G Christian A	6-3 cademy	205 Buffaloes)	Sr. Akron U	6/26/98 niversity
15	Matthew Lee San Juan, Puerto Rico (Do	G ohn [Ohio] F	6-0 Prep Cou	175 ugars) Sain	Sr. t Peter's	10/25/99 University
20	Tommy Pinegar Springfield, Mo. (Greenwo	G od High Blu	6-2 ejays)	175	Fr.	7/18/03
21	James Graham Milwaukee, Wis. (Nicolet H	G/F High Knights	6-7 s) Unive	215 rsity of Mar	Jr. yland)	6/18/03
30	David Hill Williamsport, Pa. (St. John	G n Neumann	6-1 Regiona	185 al Acad. Go	Fr. Iden Kni	9/26/02 ghts)
33	Dawson Carper* Colorado Springs, Colo. (F	F Rampart Hig	6-11 h Rams	260 s) Universit	Sr. y of Haw	5/9/00 aii
34	Dalen Ridgnal Kansas City, Mo. (Lincoln	F Prep Acade	6-7 my Tige	215 ers) Univ. of	Sr. Georgia	1/1/01
25	N.J. Benson	F	6-8	225	Fr.	11/24/03

ALPHABETICAL ROSTER

No.Name		Pos.	Ht.	Wt.	Yr.	Hometown (High School/Previous College)
11	Raphe Ayres	G	6-5	205	So.	Arlington, Va. (Vermont Academy)
35	N.J. Benson	F	6-8	225	Fr.	Mt. Vernon, III. (Mt. Vernon Township High)
33	Dawson Carper	F	6-11	260	Sr.	Colorado Springs, Colo. (Rampart High / Hawaii)
5	Donovan Clay	G/F	6-8	230	Sr.	Alton, III. (Alton High / Valparaiso)
4	Kanon Gipson	G	6-3	160	Fr.	Rogersville, Mo. (We Are United Prep)
21	James Graham	G/F	6-7	215	Jr.	Milwaukee, Wis. (Nicolet High / Maryland)
25	David Hill	G	6-1	185	Fr.	Williamsport, Pa. (Neumann Regional Acad.)
15	Matthew Lee	G	6-0	175	Sr.	San Juan, Puerto Rico (Dohn (Ohio) Prep / St. Peters)
1	Alston Mason	G	6-2	175	So.	Overland Park, Kan. (Blue Valley NW High / Oklahoma)
10	Damien Mayo Jr.	G	6-3	205	Fr.	St. Louis, Mo. (Link Year Prep)
2	Jonathan Mogbo	F	6-8	225	Jr.	West Palm Beach, Fla. (Forest Hill High / NE Okla. A&M)
0	Chance Moore	G	6-6	205	So.	Brookhaven, Ga. (McEachern High / Arkansas)
3	Kendle Moore	G	6-0	155	Sr.	Danville, III. (Danville High / Colorado State)
20	Tommy Pinegar	G	6-2	175	Fr.	Springfield, Mo. (Greenwood High)
34	Dalen Ridgnal	F	6-7	215	Sr.	Kansas City, Mo. (Lincoln Academy / Georgia)
12	Bryan Trimble Jr.	G	6-3	205	Sr.	Kansas City, Mo. (Sunrise Christian Acad. / Akron)

Head Coach: Dana Ford (Illinois State, 2006) (5th season)

Associate Head Coach: Jase Herl (Colorado Mesa, 2010) (5th season)
Assistant Coach: Sheldon Everett (South Carolina, 2004) (5th season, 3rd season as asst. coach)

Assistant Coach: Buzzy Caruthers (Hampton, 2006) (1st season)

Special Assistant to the Head Coach: Randy Peele (Virginia Wesleyan, 1980) (1st season)

Director of Basketball Operations: Marty Gross (Jacksonville, 1977) (1st season)

35 Mt. Vernon, III. (Mt. Vernon Township High Rams)

	ATINN	

Raphe Ayres rhyr	nes with "safe" AIRS
Kanon Gipson	cannon
Jonathan Mogbo	MOG-boe
Tommy Pinegar	PIN-uh-grr
Dalen Ridgnal	like "Original"
Coach Jase Herl	hurl

BREAKDOWN BY EXPERIENCE

Iotal Squad Members	16
Returning Lettermen	3
Raphe Ayres, Dawson Carper, Donovan Clay	
Newcomers	13
Returning Starters (GS)	1
Donovan Clay (34)	
Starters Not Returning (GS)	4
Gaig Prim (34), Ja'Monta Black (33),	
Isiaih Mosley (32), Lu'Cye Patterson (26)	
Seniors	6
Juniors	2
Sophomores	3
Freshmen	5

BREAKDOWN BY HEIGHT

b-11	Dawson Carper
6-8	N.J. Benson, Donovan Clay,
	Jonathan Mogbo

6-7 James Graham, Dalen Ridgnal

6-6 Chance Moore 6-5 Raphe Ayres

6-3 Kanon Gipson, Damien Mayo Jr., Bryan Trimble Jr.

6-2 Alston Mason, Tommy Pinegar

6-1 David Hill

6-0 Matthew Lee, Kendle Moore

BREAKDOWN BY HOME STATE

Colorado (1)

Colorado Springs — Dawson Carper Florida (1)

West Palm Beach — Jonathan Mogbo

Georgia (1) Brookhaven — Chance Moore

Illinois (3)

Alton — Donovan Clay Danville — Kendle Moore Mt. Vernon - N.J. Benson

Kansas (1)

Overland Park — Alston Mason

Missouri (5)

Kansas City — Dalen Ridgnal, Bryan Trimble Jr. Rogersville — Kanon Gipson Springfield — Tommy Pinegar St. Louis — Damien Mayo Jr.

Pennsylvania (1)

Williamsport — David Hill

Virginia (1)

Arlington — Raphe Ayres

Wisconsin (1)

Milwaukee — James Graham

Puerto Rico (1)

San Juan — Matthew Lee

IN-SEASON BIRTHDAYS

November

24 N.J. Benson (19)

December

19 Raphe Ayres (23)

January

Dalen Ridgnal (22) Donovan Clay (22) 29

February

10 Damien Mayo Jr. (19)

Kanon Gipson (20) 12 15 Alston Mason (21)

March

Chance Moore (20)

2022-23 MVC STANDINGS (1/28/23)

Team	MVC	GB	Pct.	All	Pct.	Н	Α	Stk
Southern Illinois	9-2	-	.818	17-5	.773	10-1	6-3	W5
Belmont	9-2	-	.818	16-6	.727	8-1	6-4	W7
Northern Iowa	8-3	1	.727	12-9	.571	8-4	3-3	W3
Missouri State	7-4	2	.636	11-10	.524	7-3	3-5	W1
Drake	7-4	2	.636	16-6	.727	10-1	2-5	W2
Bradley	7-4	2	.636	14-8	.636	11-1	3-4	W1
Murray State	6-5	3	.545	11-10	.524	7-1	2-8	L1
Indiana State	6-5	3	.545	13-9	.591	7-3	4-5	L5
Valparaiso	3-8	6	.273	9-13	.409	6-4	2-8	L1
Illinois State	3-8	6	.273	8-14	.364	5-5	3-5	L4
UIC	1-10	8	.091	9-13	.409	5-5	2-8	L8
Evansville	0-11	9	.000	4-18	.182	2-7	1-9	L9

THIS WEEK IN THE VALLEY

oaturaay, van. 20
Northern Iowa at Indiana State*
Missouri State at Murray State'
Evansville at Valparaiso*

Indiana State at Evansville*.

Northern Iowa at Drake*

Saturday Ian 28

missouri otate at marray otate	
Evansville at Valparaiso*	6:00 p.m.
Sunday, Jan. 29	
Bradley at UIC*	2:00 p.m.
Drake at Belmont*	
Southern Illinois at Illinois State*	2:00 p.m.
Wednesday, Feb. 1	
Valparaiso at Missouri State*	7:00 p.m.
Southern Illinois at Bradley*	7:00 p.m.
Belmont at Murray State*	7:00 p.m.
UIC at Illinois State*	7:00 p m

12:00 p.m.

1.00 n m

.7:00 p.m.

.8:00 p.m.

MISSOURI STATE RADIO NETWORK

Ava	KKOZ (1430 AM)
	KKOZ (92.1 FM)
	y KRLL (1420 AM)
Kansas City	KWOD (1660 AM)
Poplar Bluff	KLID (1340 AM)
Springfield (Flagship)	KWTO (101.3 FM)
Online	. Varsity App www.RadioSpringfield.com

MISSOURI STATE CAREER HIGHS

Player	Pts.	Reb.
0 - Chance Moore	23	11
1 - Alston Mason	19	5
2 - Jonathan Mogbo	14	12
3 - Kendle Moore	26	7
5 - Donovan Clay	22	15
10 - Damien Mayo, Jr	10	6
11 - Raphe Ayres	10	5
12 - Bryan Trimble, Jr	33	6
15 - Matthew Lee	20	6
21 - James Graham	13	7
33 - Dawson Carper	20	11
34 - Dalen Ridgnal	24	11
35 - N.J. Benson		8

MVC ROAD WINS IN FORD ERA

Team	'19	'20	'21	'22	'23	Total
Missouri State	5	3	7	6	3	24
Drake	5	1	7	7	2	22
Northern Iowa	3	5	3	6	3	20
Southern Illinois	4	3	1	4	4	16
Bradley	4	4	2	3	2	15
Indiana State	2	3	5	1	3	14
Valparaiso	3	2	4	2	2	13
Illinois State	2	1	3	0	1	7
Evansville	2	0	1	1	0	4
Belmont					4	4
Murray State					2	2
UIC					0	0
Loyola Chicago	4	4	7	6		21

MVC DOUBLE-FIGURE VICTORIES LAST 3 YEARS

1.	Loyola Chicago	18
2.	Missouri State	16
3.	Bradley	14
	Drake	14
	Northern Iowa	12

HEAD COACH DANA FORD

Dana Ford (Illinois State, 2006) is 83-61 (.576) in his fifth season as Missouri State head coach, including a 50-19 (.725) ledger at Great Southern Bank Arena, 26-31 record in away games, and 7-11 mark at neutral sites. He is now 140-126 (.526) in his ninth season as a head coach, including four seasons at Tennessee State. Ford is also 51-32 in Valley games (27-15 at home, 24-17 away).

Coach Ford is 2-4 vs. Murray State (1-1 as head coach of the Bears and 0-3 at CFSB Center).

He picked up his 100th career victory on Feb. 7, 2021 with a Bears' win at Illinois State (72-62) and coached his 100th game at Missouri State on Dec. 15, 2021 vs. South Dakota State. His win over Oakland on Nov. 27 in The Bahamas was his 75th victory at MSU, while his OT victory at Drake (1/18/23) was his 50th MVC win.

CBS Sports' Jon Rothstein listed Missouri State head coach Dana Ford among his "20 coaches on the rise entering the 2022-23 college basketball season."

In a breakout 2021-22 campaign, Missouri State finished the season as one of the nation's most-efficient offensive teams, ranking 2nd nationally in free throw

percentage (.797), 14th in field goal percentage (.482) and 23rd in 3-point FG percentage (.374) -- the only DI team to rank in the top 25 in all three. KenPom also rated the Bears 21st in effective FG percentage (54.6) and 23rd in adjusted offensive efficiency (113.2). MSU led the MVC in all of those metrics, except 3-point percentage, while also leading The Valley in scoring (77.3) and turnovers per game (10.6), which ranked 38th and 34th in the country, respectively.

Likewise, the 2021-22 Bears finished as runners-up in the Missouri Valley Conference, racking up a 23-11 overall record and 13-5 record in the league. The Bears' season win total was the program's most since 2011 and the 10th-best in team history. The squad advanced to the MVC Tournament semifinals for the third straight year and also represented The Valley in the NIT in Ford's first postseason tournament showing at MoState. The Bears also set team records for 3-point field goals (283) while boasting two first-team all-conference players in the school's alltime best scoring tandem – Gaige Prim and Isiaih Mosley -- while Donovan Clay earned MVC All-Defensive Team honors, Isaac Haney landed on the MVC All-Freshman Team and Jaylen Minnett was on the MVC All-Bench squad.

For the third time in his career, Ford was a finalist for the Ben Jobe Award at the conclusion of the 2021-22 season. He was introduced as Missouri State's 18th men's basketball coach on March 22, 2018 after coaching the previous four seasons at Tennessee State. The native of Tamms, Illinois was 57-65 (.467) at Tennessee State, including a 52-39 ledger in his last three seasons in Nashville. He coached five All-OVC players and two OVC All-Newcomer Team selections during his tenure at TSU. Under his leadership, TSU doubled its home attendance average and twice earned votes in the AP Top 25 poll in 2016-17.

Ford, 38, earned the Ben Jobe Award in 2016 as the nation's top Division I minority coach. That same year, he was named Ohio Valley Conference Coach of the Year and NABC District 19 Coach of the Year after engineering one of the biggest turnarounds in NCAA history, from a 5-26 record in his first season to a 20-11 mark in 2015-16.

He has served as an assistant at Tennessee State, Wichita State and Illinois State and was responsible for recruiting future NBA talents such as Robert Covington (Trail Blazers) and Fred Van Vleet (Raptors).

THE SERIES

The Bears and Racers have six times previously -- four in the postseason -- with the series tied, 3-3.

The clubs met twice in the NAIA national playoffs with Murray State winning an opening-round game in 1943, and the Bears returning the favor in the 1952 national championship game. Also in the postseason, Missouri State defeated Murray State, 89-76 in the first round of the NIT at Great

Southern Bank Arena (3/15/11). The Racers avenged the loss

in the second round of the 2014 CIT, defeating the Bears, 66-63, in Springfield (3/19/14).

In Dana Ford's first season at Missouri State, the Bears and Racers played in Murray (11/24/18). Ja Morant scored 29 points, snagged 13 rebounds, tallied 12 assists and knocked down 6 3-pointers to lead the Racers to a 77-66 win. The Bears got 18 points from Jarred Dixon and 11 from Kabir Mohammed (4-of-7 FG) while Tulio Da Silva snagging 11 boards.

The next season in Springfield (12/3/19), Keandre Cook scored 9 of his 15 points in the final 93 seconds of the game to help lead Missouri State to a thrilling 71-69 victory. Three of Cook's scoring chances in the final minuteand-a-half restored the lead for MSU. His two free throws with 3.7 seconds remaining put the Bears up 71-66 and essentially put the game out of reach, despite a buzzer-beater from 35 feet from the Racers to trim the final margin to two points. Tulio Da Silva led the Bears with 16 points and a game-high 11 rebounds for his second double-double of the season. Gaige Prim also accounted for 10 points off the bench for the Bears who were playing their first home game in three weeks.

BEARS ON THE AIR

All games air live on the Bears Radio Network with Springfield flagship station KWTO (93.3 FM) providing the feed to the five-station network and online at RadioSpringfield.com.

Play-by-play duties this season will be split between Don West and Corey Riggs with former MSU great Mike Keltner (1970-74) providing color commentary.

Missouri State hall of fame broadcaster Art Hains continues to recover from a serious health threat. Hains has spent 41 seasons as the Voice of the Bears and celebrated his 1,000th MSU basketball broadcast on Jan. 2, 2013 and his 2,500th MSU event on Nov. 9, 2019.



All-Time Series (began 1984)	
MSU Series Record (Streak)	3-3 (W1)
Home (GSB Arena)	2-1 (2-1)
Away	0-1
Neutral (Arch Madness)	1-1 (0-0)
Last Meeting in St. Louis	never met

Last	wiceting ii	I Ot. L	Juis		
Current	Bears vs.	Murra	y State)	
Player	G-GS	Pts.	Reb.	Ast.	Other
Lee	1-1	9	3	4	1/3 3pt

2022-23 BEARS AWARDS

Donovan Clay	
MVC All-Defensive Team	2021-22
Preseason All-MVC (2nd Team)	2022-23

Dalen Ridgnal
MVC Newcomer of the Week.....1/2/23

BEARS TRANSFERS FROM DI PROGRAMS

Dawson Carper	
James Graham	
Matthew Lee	Saint Peters
Alston Mason	Oklahoma
Chance Moore	Arkansas
Kendle Moore	Colorado State
Dalen Ridgnal	
Bryan Trimble Jr	Akron

MVC PRESEASON POLL

1. Drake (52)	646
2. Bradley (1)	542
3. Southern Illinois (1)	
4. Missouri State	418
5. Northern Iowa	416
6. Belmont	388
7. Indiana State	344
8. Murray State	324
9. Valparaiso	234
10. Illinois State	186
11. UIC	109
12. Evansville	68

MOSTATE ALL-TIME BIGGEST COMEBACKS

Deficit/Time	Opponent (Date)	Final
23, 4:17 1st	vs. Southern Illinois (3/6/05).	W 65-61
22, 3:09 1st	at Winthrop (11/25/07)	W 73-69
16, 14:00 2nd	at Evansville (1/7/04)	W 95-85 (2ot)
16, 13:08 2nd	at Drake (1/31/07)	W 87-82 (ot)
16, 3:53 1st	Illinois State (1/2/13)	W 78-70 (ot)
15, 16:34 2nd	New Orleans (11/20/99)	W 58-52
15, 19:32 2nd	Illinois State (2/2/02)	W 68-63
15, 6:24 1st	Arkansas St. (12/18/02)	W 72-65 (ot)
15, 12:21 1st	Bradley (1/4/08)	W 91-80
15, 17:01 2nd	Creighton (1/22/11)	W 67-66
15, 5:50, 1st	at Drake (1/20/16)	W 79-70
14, 14:46, 2nd	at Bradley (1/12/19)**	W 69-64
14, 3:03, 1st	at Drake (1/18/23)**	
** under coach Dana Fo		,

BEARS IN PRO BASKETBALL

Blake Ahearn (coach / NBA)	Memphis Grizzlies
Alize Johnson (NBA)	San Antonio Spurs
Keandre Cook (France)	ADA Blois Basket 41's
Will Creekmore (Japan)	Saitama
Jarmar Gulley (China)	Zhejiang
Gaige Prim (South Korea)	Mobis Phoebus
Jarrid Rhodes (Romania)	Constanta
Ronnie Rousseau III (Georgia)	Mega
Kyle Weems (Italy)	Virtus BO

SINGLE-SEASON DUNK LEADERS - SINCE 2008

Tulio Da Silva (2018-19)	.42
Obediah Church (2015-16)	37
Obediah Church (2016-17)	35
Obediah Church (2017-18)	29
Tulio Da Silva (2019-20)	28
Jonathan Mogbo (2022-23)	21
Donovan Clay (2021-22)	20
Kyle Weems (2009-10)	18
Wade Knapp (2008-09)	
J.T. Miller (2017-18)	15
,	

2022-23 Dunk-o-meter

	Season	Career
Jonathan Mogbo	21	21
Donovan Clay	8	28
N.J. Benson		
Chance Moore		
Dalen Ridgnal	5	5
James Graham		

CLAY HITS 1.000-POINT MILESTONE

With his hook shot off the glass with 8:21 left in the second half, **Donovan Clay** (Sr., Alton, Ill.) eclipsed 1,000 career points in Missouri State's win over Drake on Jan. 1. Clay reached the **1,000**-point club in his **111**th career game (48th at MSU). Clay also racked up his 50th career double-figure scoring game in the win with 15 points.

RIDGNAL EARNS MVC NEWCOMER OF THE WEEK HONORS ON JAN. 2

Missouri State forward **Dalen Ridgnal** (Kansas City, Mo.) was named the Missouri Valley Conference Newcomer of the Week, the league on Jan. 2 after leading the Bears to a 2-0 week, including a victory over the MVC preseason favorite Drake and a rare road win at UNI. For the week, the Georgia transfer averaged **16.0** points and **7.5** rebounds, both team highs, while squaring up **7-of-14** 3-pointers (.500) and 11-of-19 (.579) field goals.

Ridgnal began the week with a game-high and career-high 24 points at UNI on Dec. 28 to give the Bears just their fifth win ever at McLeod Center in Cedar Falls. He also snagged a game-high 11 rebounds in the victory at UNI for his first career double-double and just the second by a Bear this season. He finished 5-of-9 (.556) from 3-point range and 8-of-13 (.615) overall from the field with a block, a steal and an assist in 34 minutes.

He followed the UNI game with another solid effort in MSU's win over Drake on Jan. 1, finishing with 8 points, 4 rebounds, a pair of threes, a block and a steal.

BEARS AND BEARKATS CANCELED

Missouri State's game versus Sam Houston, scheduled for Dec. 22 at Great Southern Bank Arena, was canceled due to the threat of extreme winter weather in the Springfield area. The game was not rescheduled for this season, although the goal is to complete the home-and-home series in Springfield next season.

ROAD WARRIORS

MSU is one of just 12 Division I teams that played on the road in four different time zones during the non-conference portion of its 2022-23 schedule. MSU's trips to BYU (Mountain), Nassau (Eastern), Saint Mary's (Pacific) and Oral Roberts (Central) highlight a non-MVC slate that took the Bears some **11,812** air and ground miles.

ROAD WARRIORS II

Over the last 3 seasons, the Bears are 16-7 in Valley road games and 18-12 in true road games. Likewise, during Dana Ford's five seasons as head coach at Missouri State, the Bears have won a league-high 23 MVC road wins.

NIIMRER 750

Missouri State captured its **750th** victory at the Division I level with a 79-67 win at UNI on Dec. 28. The Bears are in their 41st season as an NCAA DI program (since the 1982-83 season).

NEAR-RECORD COMEBACK AT ORU

The Bears nearly matched a club record at Oral Roberts on Dec. 18 for largest deficit overcome for victory (23 points). MSU fell behind 60-37 with 15:53 to go, then reeled off a 24-4 run over the next seven minutes to close its deficit to 64-61 with 9:15 remaining. The Bears tied the game twice from there, then captured a 75-73 lead on a layup by **Damien Mayo Jr.** with 1:34 left. ORU ultimately closed out the game on a 7-2 run to capture an 80-77 decision.

THREE-POINT DEMO

The Bears shattered the program and arena records for 3-point field goal attempts on Dec. 10 by launching **41** shots from downtown against visiting Purdue Fort Wayne, making 7. The previous record of 38 was achieved twice.

THE APPEAL OF THE STEAL

The Bears posted back-to-back games with 10 or more steals for the first time since Feb. 29 to March 6, 2020 after securing 11 takeaways at UIC (Nov. 30) and 10 vs. Bradley (Dec. 3).

ACADEMIC STANDOUTS

Eight basketball Bears were recognized on Jan. 24 for their academic excellence during the fall 2022 semester. **Dawson Carper, Matthew Lee, Alston Mason, Damien Mayo Jr., Jonathan Mogbo, Kendle Moore, Tommy Pinegar,** and **Dalen Ridgnal** all achieved a 3.0 GPA or higher for the term, earning a spot on the Athletic Director's Honor Roll, which included a record 276 student-athletes (fall 2022).

HAZING THE NEW KIDS

Missouri State ushered in UIC's membership in the Missouri Valley on Nov. 30 with a 66-51 win road win over the Flames at the Credit Union 1 Arena. **Donovan Clay** (Sr., Alton, III.) and **Chance Moore** (So., Brookhaven, Ga.) led MSU with 17 points apiece, while **Jonathan Mogbo** (Jr., West Palm Beach, Fla.) secured a team-high 10 rebounds. Clay also dished out a game-high 7 assits and blocked 3 shots in the victory.

MSU finished with 11 steals, 10 blocks and out-rebounded the Flames by a 50-40 margin.

BEARS PICKED FOURTH IN VALLEY POLL

The Missouri Valley Conference released its preseason poll and all-conference team on Oct. 19, and Missouri State was predicted to finish fourth in the 12-team league.

Drake received 52 of the 54 possible first-place votes and 646 total points to earn the coveted position as MVC preseason favorite with Bradley (542) and Southern Illinois (537) each picking up one first-place vote in the second and third positions, respectively. **Missouri State** (418) edged out defending champion Northern Iowa (416) for the No. 4 position with Valley newcomer Belmont (388) tabbed sixth. The remainder of the poll includes Indiana State (344), Murray State (324), Valparaiso (234), Illinois State (186), UIC (109) and Evansville (68) in positions 7-12.

CLAY EARNS VALLEY PRESEASON HONORS

One of the league's top lock-down defenders, **Donovan Clay** (Sr., Alton, III.) was named to the *Preseason All-MVC* second team, the league announced Oct. 19. It marks Clay's second Preseason All-MVC honor of his career, also garnering preseason laurels in 2020-21.

Last season, Clay earned MVC All-Defensive Team honors after compiled 36 blocks and 21 steals, ranking 4th in the MVC in blocks and tied for 5th in rebounding (6.2). He made 34 starts, averaging 8.4 points with a 53.7 FG pct.

CLASS SCORING BY GAME

LLADD DLUKING BY G	AIVIE			
Game	Sr.	Jr.	So.	Fr.
Missouri S&T	28	11	31	12
at Brigham Young	35	3	24	2
Middle Tennessee	34	0	35	6
vs. UNCW^	36	3	12	3
vs. Ball State [^]	30	2	26	6
vs. Oakland^	40	21	10	5
at UIC*	29	12	17	8
Bradley*	18	7	4	11
at Saint Mary's	17	3	24	2
Purdue Fort Wayne	19	3	37	2
at Oral Roberts	20	23	23	11
Central Michigan	25	24	20	10
at Northern Iowa*		10	28	13
Drake*	36	7	9	0
Evansville*	34	14	26	11
at Belmont*		7	17	2
at Illinois State* [OT]	30	12	24	0
Indiana State*		6	2	2
at Drake* [OT]	43	2	16	4
Southern Illinois*		15	24	2
UIC*				
at Murray State*				
Valparaiso*				
at Southern Illinois*				
Belmont*				
at Evansville*				
at Bradley*				
Northern Iowa*				
Murray State*				
Indiana State*				
MVC Tournaent \$				
TOTAL		199	398	116

BEARS BENCH POINTS. SINGLE GAME

55 vs. Valparaiso (3/7/20), at St. Louis 55 at Oral Roberts (12/16/22)

53 vs. Tulsa (11/16/13)

51 vs. Drake (2/12/20)

50 vs. Northern Iowa (1/25/09)

50 vs. William Woods (12/30/18)

PRESEASON ALL-MVC TEAM

FIRST TEAM

Tucker DeVries, Drake (Preseason Player of the Year) Marcus Domask, Southern Illinois Ben Krikke, Valparaiso Rienk Mast. Bradlev Roman Penn, Drake Ben Sheppard, Belmont

SECOND TEAM

Bowen Born, UNI

Donovan Clay, Missouri State

Lance Jones, Southern Illinois Cooper Neese, Indiana State Garrett Sturtz Drake

THIRD TEAM

Cameron Henry, Indiana State Kobe King, Valparaiso Rob Perry, Murray State Austin Phyfe, UNI D.J. Wilkins, Drake

WEEKLY MEDIA AVAILABILITY

The Missouri Valley Conference conducts a weekly coaches Zoom press conference every Monday at 9:30 a.m. through Feb. 27. This virtual news conference includes all 12 league head coaches and also serves at MSU's weekly coach availability. Dana Ford's time is set for 9:36 a.m. Please contact Rick Kindhart for the Zoom link.



NEW FACES LEAD THE PACES

The Bears have one of the "newest" teams in all of Division I basketball with just 3 returning players from last season (one returning starter) and 12.5 percent of the team's scoring). The new-look roster this winter includes 14 newcomers -- including 7 Division I transfers, 1 juco transfer and 6 freshmen.

BAHA MAR NASSAU CHAMPIONSHIP RECAP

MSU finished 1-2 and took seventh place at the Baha Mar Nassau Championship, Nov. 25-27, in The Bahamas. The Bears opened the tournament with a 68-54 loss to eventual champion UNCW, a game in which MSU led by 8 midway through the first half. UNCW pushed ahead 54-43 with 9:12 to go, but Bryan Trimble Jr.'s two free throws at the 3:11 mark trimmed MSU's deficit to 6. Kendle Moore scored 12 points to lead the Bears.

On day two, there were 5 ties and 6 lead changes against Ball State, but Missouri State had an 11-minute stretch without a field goal that pushed the Cardinals ahead 66-56 with a minute to go. The Bears made a run at it, getting within 66-64 with 10 seconds left, but could not close out the "magic minute" in a 67-64 loss.

In the finale, five Bears scored in double figures to top Oakland, 76-64. Trimble Jr. had a team-high 14 points behind four triples. MSU had 19 assists and its 38-13 run over a 14-minute stretch helped MSU seal the win.

TAKE A CHANCE ON ME

Arkansas transfer Chance Moore (So., Brookhaven, Ga.) was MSU's top scorer in the team's season opener vs. Missouri S&T on Nov. 9. Moore was 6-of-10 from the field, 3-of-5 from 3-point range and 3-for-4 at the stripe for a game-high 18 points in the 35-point Bears' victory. He followed that up with a double-double at BYU on Nov. 16, scoring 18 points and snagging a game-high 11 rebounds in Provo and then went 8-for-9 from the field for a gamehigh (and career high) 19 points vs. Middle Tennessee on Nov. 19. He played a total of 8 minutes (over 5 games) at Arkansas as a true freshman last season before coming to Springfield.

LEE TO MISS REMAINDER OF THE SEASON

Head coach Dana Ford announced Nov. 19 that senior point guard Matthew Lee (San Juan, P.R.) will miss the remainder of the season after suffering a torn Anterior Cruciate Ligament (ACL) in the second half of the team's game at Brigham Young. A transfer from Saint Peter's University, Lee started both of MSU's first two games of the season and led the team in assists both times (4.0 per game) while also averaging 5.0 points, 2.5 rebounds and 19.0 minutes per game. Lee would have his additional Covid (fifth) year of eligibility remaining for next season.

Bears fall to byu on buzzer beater

On Nov. 16, a jumper off the glass from Dallin Hall with 1.5 seconds to go lifted Brigham Young to a 66-64 win over visiting Missouri State. The game featured 11 ties and 14 lead changes before 12,587 fans at Marriott Center. Chance Moore led Missouri State with 18 points and 11 rebounds off the bench while contributing three treys. Bryan Trimble added 11 points, also with three triples, for the Bears. MSU trailed by 10 points with 12:47 to go, falling behind 50-40. But the Bears then exploded for a 15-3 run over the next three-and-a-half minutes to take the lead and later tied the game on a bucket by Alston Mason with 7.2 seconds to go.

EXHIBITION RECAP

Behind a 20-point performance from Akron transfer Bryan Trimble Jr., Missouri State coasted to a 78-58 victory over Newman in exhibition play on Nov. 5. Trimble finished 7-of-13 from the field and 6-of-12 from 3-point range to pace the Bears, who led by as many as 24 in the second half. Donovan Clay, the club's only returning starter, posted a double-double with 15 points and 10 rebounds.

Matthew Lee and Chance Moore also scored in double figures for Dana Ford's squad with 12 and 10 points, respectively. MSU had 30 points in the paint and shot 48.3 percent from the field with 10 3-pointers.

Johnson active in NBA, Gets time with team usa

Former Bear standout Alize Johnson (2016-18) is in his fifth season in the NBA, signing a one-year deal with the San Antonio Spurs in November. Johnson has played in 5 games this season (scoring 7 points and snagging 10 rebounds in 30 minutes on the floor). Also in November, Johnson was one of the forwards who represented USA Basketball in the World Cup qualifier, Nov. 11-14 in Washington, D.C. The second-round drat pick of the Pacers (2018) has also played for the Pacers. Nets. Bulls and Pelicans in his pro career. The two-time All-MVC first-team selection was named MVC Newcomer of the Year in 2017 and finished second in the MVC Player of the Year voting his senior year. He scored 982 points in two seasons with the Bears (14.9 ppg) along with 735 rebounds (11.1 rpg), currently ranking 32nd on MSU's career scoring list and 6th on MSU's all-time rebounding chart in just two seasons.

REDSHIRTS ANNOUNCED

Bears head coach Dana Ford announced that freshmen Kanon Gipson (G, Rogersville, Mo.), David Hill (G, Williamsport, Pa.) and Tommy Pinegar (G, Springfield, Mo.) will redshirt during the 2022-23 season. These players will have four seasons of eligibility remaining.

LEE CARRIES ON FAMILY LEGACY

Point guard Matthew Lee (Sr., San Juan, Puerto Rico) made national headlines last season after helping lead Saint Peter's to the NCAA Elite Eight. After guiding his club to NCAA wins over Kentucky, Murray St. and Purdue, Lee landed on the cover of Sports Illustrated, some 45 years after his father, Butch Lee, was on the cover. Butch is the only Puerto Rican to win both NCAA (Marquette) and NBA (Lakers) basketball titles.

KEEPING TALLY IN THE VALLEY

Since Dana Ford took the helm in 2018, the Bears have reeled off four straight Valley seasons with a .500 record or better, including 10 or more wins three times. MSU last reached four straight .500 league seasons in a six-year stretch from 2001-02 to 2006-07, some 15 years ago. The Bears have also finished second or third in the MVC standings in three of Ford's first four seasons at the helm.

MISSOURI STATE OUICK FACTS

UNIVERSITY INFORMATION Year Founded1905
Location
Nickname
INTERCOLLEGIATE ATHLETICS
Director of Athletics
ATHLETICS COMMUNICATIONS Main Office Phone
Cell Phone(417) 849-5865
GREAT SOUTHERN BANK ARENA Facility Great Southern Bank Arena (11,000) Opened Nov. 22, 2008 All-Time Home Record 161-71 (.694), 15th yr. Press Row Phone (417) 836-8145
TEAM INFORMATION 2021-22 MSU Season Record 23-11 Home Away Neutral 12-4 8-5 3-2 Missouri Valley Conference Record 13-5 (2nd) Starters Returning/Lost 1/4 Letterwinners Returning/Lost 3/6 New Squad Members 14 TEAM HISTORY First Year of Basketball 1907-08 (111th season) All-Time Record 1739-1038 (.626) Number of NCAA Tournament Appearances 6 (3-6) Number of NIT Appearances 10 (10-10) Number of CIT Appearances 2 (4-1)
COACHING STAFF Head Coach

BEARS BASKETBALL HISTORY

The Bears have an all-time record of **1739-1038** (.626), now in their 111th season; a **755-521** (.592) ledger in their 41st Division I season; and a **320-265** (.547) mark in their 33rd season in the Missouri Valley Conference. MSU is also **161-71** (.694) in its 15th season at Great Southern Bank Arena.

During the Division I era, MSU has made NCAA Tournament appearances in 1987, 1988, 1989, 1990, 1992, and 1999. With NCAA Tournament wins over Wisconsin and Tennessee, the 1999 Bears advanced to the NCAA Sweet 16 for the first time in program history. The Bears have appeared in the National Invitation Tournament 10 times -- 1986, 1991, 1993, 1997, 2000, 2005, 2006, 2007, 2011 and 2022. The 1986, 1993 and 2006 squads all reached the NIT quarterfinals. MSU has also appeared in the CIT twice -- 2010 (champions) and 2014.

MSU won NAIA national championship titles in 1952 and 1953 under the late coach Bob Vanatta, while making six NAIA national tournament trips from 1939-1954. MSU also appeared in the NCAA Division II Tournament 10 times, finishing as national runners-up four times -- 1959, 1967, 1969 and 1974.

MSU has won 24 regular-season conference titles, including the 2010-11 MVC championship. The Bears have also recorded 28 seasons of 20 or more victories, including 15 in the Division I era.

FIFTY-ONE STRAIGHT WINNING SEASONS AT HOME

With its win over Evansville on Jan. 29, 2022, the Bears secured their **51st** straight winning season at home. Missouri State has been over .500 in home every season since 1971-72, encompassing three different home venues. Now in its 15th season at Great Southern Bank Arena, MSU is **161-71** (.694) all-time at "The Vault."

MISSOURI STATE UNIVERSITY

Missouri State University is a public, comprehensive university system with a mission in public affairs, whose purpose is to develop educated persons while achieving five goals: democratizing society, incubating new ideas, imagining Missouri's future, making Missouri's future, and modeling ethical and effective behavior.

With an enrollment of **23,307** (fall 2022), MSU is the second-largest institution for higher learning in Missouri, and its identity is distinguished by its statewide mission in public affairs. This mission requires a campus-wide commitment to foster competence and responsibility in the common vocation of citizenship. MSU is a selective admissions, graduate-level, teaching and research institution.

Notable Missouri State alums include: John Goodman (actor), Kathleen Turner (actress), Luke Voit (Washington Nationals), Ryan Howard (2009 NLCS MVP, Philadelphia Phillies), Deidre Goodwin (actress), David Glass (late owner, Kansas City Royals), John Q. Hammons (businessman, hotel developer), Bob Holden (43rd governor of Missouri), Bill Mueller (2003 American League batting champ), and Jackie Stiles (WBB Hall of Fame).

MSU is a member of the MVC in 14 sports with affiliate membership in the Missouri Valley Football Conference (MVFC), Mid-American Conference (men's swimming) and Coastal Collegiate Sports Association (beach volleyball). American League batting champ), and Jackie Stiles (WBB Hall of Fame).

MSU plays in the Missouri Valley in 14 sports with membership in the Missouri Valley Football Conference, Mid-American Conference (men's swimming) and Coastal Collegiate Sports Association (beach volleyball).

REBOUND FOUNDATION

Bears head coach Dana Ford and his wife Christina are the founders of the Rebound Foundation which raises funds and awareness to help renew and restore women who have experienced a life of domestic abuse. The foundation provides a stable home and fresh start to abuse victims and their children. The Rebound Foundation currently provides services in Springfield and Chicago. The 2023 Rebound Foundation Game is **Feb. 21** vs. Murray State.

MISSOURI VALLEY CONFERENCE

The nation's second-oldest NCAA Division I conference continues to be a leader in college athletics and is one of the nation's most progressive conferences. League members have worked together to put a high value on league harmony and invest in athletic programs to compete at the highest level.

In 2018, Loyola University of Chicago advanced to the Final Four, giving the MVC a representative on the biggest stage in college basketball for the second time in six seasons (Wichita State, 2013). MVC participation in ESPN's multi-team events and elite tournaments, have added strong opponents and more national television exposure to non-conference scheduling. The MVC also boasts tradition from the likes of Hall of Famers Larry Bird and Oscar Robertson among a list of more than 260 players drafted to the NBA.

#BEARS UNITE

Missouri State's student-athletes across all 17 intercollegiate sports are wearing a #BearsUnite patch on their uniforms or team gear as a symbol of unity in the fight against injustice and discrimination. Missouri State Director of Athletics Kyle Moats, who is in his 14th year as AD, announced June 4, 2020 the implementation of a department-wide educational initiative that values inclusion of diversity, tolerance and social responsibility. Year one initiatives include: departmental training; community engagement programs; and a formal reporting procedure for discriminatory behavior of any kind.



2022-23 Season Statistics (11-10)

No.	Player	G-GS	Min	Ave	FG-A	Pct	3FG-A	Pct	FT-A	Pct	OR-DR	Reb	Ave	PF-D	Α	TO	BS	ST	Pts	Ave
0	Chance Moore	20-3	432	21.6	76-170	.447	35-95	.368	36-59	.610	15-60	75	3.8	39-1	14	27	9	13	223	11.2
5	Donovan Clay	21-19	644	30.7	87-185	.470	9-32	.281	41-62	.661	38-81	119	5.7	57-2	76	60	18	21	224	10.7
12	Bryan Trimble Jr.	15-10	377	25.1	38-117	.325	33-100	.330	11-11	1.000	2-34	36	2.4	28-1	12	6	2	6	120	8.0
2	Jonathan Mogbo	19-17	435	22.9	62-111	.559	0-0	.000	27-56	.482	41-77	118	6.2	36-1	28	33	22	33	151	7.9
1	Alston Mason	20-9	419	21.0	53-145	.366	20-73	.274	25-30	.833	8-21	29	1.5	22-0	33	26	0	14	151	7.6
3	Kendle Moore	21-16	502	23.9	51-133	.383	27-79	.342	17-22	.773	16-36	52	2.5	36-0	26	34	0	24	146	7.0
34	Dalen Ridgnal	21-9	406	19.3	43-96	.448	24-62	.387	17-21	.810	30-64	94	4.5	36-0	11	14	9	14	127	6.0
15	Matthew Lee	2-2	38	19.0	4-13	.308	1-5	.200	1-2	.500	1-4	5	2.5	2-0	8	4	1	1	10	5.0
33	Dawson Carper	7-2	96	13.7	13-23	.565	0-0	.000	6-15	.400	7-12	19	2.7	12-0	2	7	4	1	32	4.6
21	James Graham	11-2	214	19.5	17-40	.425	14-33	.424	0-0	.000	8-15	23	2.1	13-0	2	7	9	4	48	4.4
10	Damien Mayo Jr.	20-6	366	18.3	28-71	.394	4-21	.190	5-16	.313	15-35	50	2.5	25-0	23	20	7	7	65	3.3
35	N.J. Benson	17-1	163	9.6	22-37	.595	0-0	.000	7-18	.389	17-21	38	2.2	17-0	3	11	6	2	51	3.0
11	Raphe Ayres	16-9	158	9.9	8-20	.400	5-16	.313	7-8	.875	3-15	18	1.1	16-1	3	7	0	5	28	1.8
	Team			(Dea	dball Reb	ounds:	: MSU - 6	4, Op _l	onents -	57)	31-25	56	2.7			13				
Mi	ssouri State	21	4250	202.4	502-1161	.432	172-516	.333	200-320	.625	232-500	732	34.9	339-6	241	269	87	145	1376	65.5
Op	ponents	21	4250	202.4	468-1106	.423	144-435	.331	233-330	.706	179-482	661	31.5	297-5	218	269	72	129	1313	62.5

Date	Site	Att.	Opponent	W/L	Score	Record	Point Leader	Rebound Leader	Assist Leader
11/5	Home	1,041	Newman (Exh.)	W	78-58		Trimble 20	Clay 10	Ayres, Clay, Mayo 3
11/9	Home	3,008	Missouri S&T	W	82-47	1-0	C.Moore 18	Clay, Mogbo 7	Lee 4
11/16	Away	12,587	Brigham Young	L	64-66	1-1	C.Moore 18	C.Moore 11	Lee 4
11/19	Home	3,003	Middle Tennessee	W	75-51	2-1	C.Moore 19	Clay 5	Clay 9
11/25	Neut	374	UNC Wilmington [^]	L	54-68	2-2	K.Moore 12	Clay, C.Moore 6	Clay 3
11/26	Neut	368	Ball State [^]	L	64-67	2-3	K.Moore 14	Clay 6	Clay 3
11/27	Neut	260	Oakland [^]	W	76-64	3-3	Trimble 14	Clay 7	Mason, Mayo, K.Moore 4
11/30	Away	1,174	UIC*	W	66-51	4-3	Clay, C.Moore 17	Mogbo 10	Clay 7
12/3	Home	3,582	Bradley*	L	40-58	4-4	Benson, K.Moore 7	Clay 6	Mason 2
12/7	Away	2,860	Saint Mary's	L	46-66	4-5	Mason, C.Moore 12	Carper, Clay 6	Mason 2
12/10	Home	3,887	Purdue Fort Wayne	L	61-65	4-6	C.Moore 23	Clay, C.Moore 6	Clay, Mason, Trimble 3
12/16	Away	4,691	Oral Roberts	L	77-80	4-7	Mogbo 14	Mogbo, Ridnal 7	Clay, Mogbo 4
12/18	Home	2,020	Central Michigan	W	79-58	5-7	Ridgnal 16	Ridgnal 8	Clay, Mayo 4
12/28	Away	4,123	Northern Iowa*	W	79-67	6-7	Ridgnal 24	Ridgnal 11	Clay, Mogbo 4
1/1	Home	2,836	Drake*	W	52-49	7-7	Clay 15	Clay, Mogbo 8	Clay 5
1/4	Home	2,567	Evansville*	W	85-62	8-7	C.Moore 19	Mogbo 10	Clay 6
1/7	Away	2,006	Belmont*	L	61-74	8-8	Clay 20	Clay 8	Mogbo 3
1/11	Away	3,112	Illinois State*	L	66-76	8-9 (ot)	C.Moore 17	Mogbo 12	Clay, Mason, Mogbo 3
1/15	Home	3,210	Indiana State*	W	64-62	9-9	Clay 21	Ridgnal 10	K.Moore 3
1/18	Away	2,518	Drake*	W	65-62	10-9 (ot)	Clay, Trimble 16	K.Moore 7	Clay 6
1/21	Home	3,782	Southern Illinois*	L	57-61	10-10	Mogbo 14	Mogbo 11	Clay 4
1/24	Home	3,026	UIC*	W	63-59	11-10	Clay, Mason 19	Clay, Graham 7	Mason 5
1/28	Away		Murray State*						
2/1	Home		Valparaiso*						
2/5	Away		Southern Illinois*						
2/8	Home		Belmont*						
2/12	Away		Evansville*						
2/15	Away		Bradley*						
2/18	Home		Northern Iowa*						
2/21	Home		Murray State*						
2/26	Away		Indiana State*						
3/2-5	Neut		MVC Tournament \$						

[^]Baha Mar Nassau Championship, Nassau, Bahamas (1-2, 7th); \$ MVC Tournament, Enterprise Center, St. Louis (0-0).

Missouri State Miscellaneous Statistics

MSU Scoring Margin: +3.0; MSU Rebound Margin: +3.4.

Double-Figure Scoring Games (56): C.Moore 11, Clay 10, Mason 8, Mogbo 8, Ridgnal 5, Trimble 5, K.Moore 4, Graham 2, Ayres 1, Carper 1, Mayo 1. Opponents: 56. 20-Point Games (5): Clay 2, C.Moore 1, Ridgnal 1, Trimble 1. Opponents: 9. 30-Point Games (0): --. Opponents: 0.

Double-Figure Rebound Games (7): Mogbo 4, Ridgnal 2, C.Moore 1; Opponents: 8.

Double-Figure Scoring-Rebound Games (5): Mogbo 3, C.Moore 1, Ridgnal 1; Opponents: 3.

Games Leading MSU in Scoring: C.Moore 9, Clay 6, Mason 2, Mogbo 2, K.Moore 2, Ridgnal 2, Trimble 2, Benson 1.

Games Leading MSU in Rebounding: Clay 11, Mogbo 7, Ridgnal 4, C.Moore 3, Carper 1, Graham 1, K.Moore 1.

Games Leading MSU in Assists: Clay 13, Mason 6, Mogbo 4, Lee 2, Mayo 2, K.Moore 2, Trimble 1.

By Periods	1st	2nd	OTs	Total
Missouri State	687	675	14	1376
Opponents	632	660	21	1313

Margin	1	2	3	4	5	6	7	8	9	10	11	12	13	14	15	16	17	18	19	20	21	23	24	35
Wins	-	1	2	1	-	-	-	-	-	-	-	2	-	-	1	-	-	-	-	-	1	1	1	1
Losses	-	1	2	2	-	-	-	-	-	1	-	-	1	1	-	-	-	1-	-	1	-	-	-	-

MSU is 11-10 overall, 7-3 home, 3-5 away, 1-2 neutral, 1-1 overtime, 7-4 MVC, 4-6 non-conference, 4-3 November, 2-4 December, 5-3 January, 0-0 February, 0-0 March.

⁴⁻⁰ Sunday, 0-0 Monday, 1-0 Tuesday, 5-3 Wednesday, 0-0 Thursday, 0-2 Friday, 1-5 Saturday.

^{*} MVC games (7-4 Overall, 4-2 at Home; 3-2 Away).

Attendance: Home - 30,921 in 10 dates (3,092); Road - 34,077 in 8 dates (4,260); Neutral - 1,002 in 3 dates (334); Total - 66,000 in 21 dates (3,143).

2022-23 MVC-ONLY SEASON STATISTICS (7-4)

No.	Player	G-GS	Min	Ave	FG-A	Pct	3FG-A	Pct	FT-A	Pct	OR-DR	Reb	Ave	PF-D	Α	то	BS	ST	Pts	Ave
5	Donovan Clay	11-10	374	34.0	62-131	.473	8-24	.333	22-35	.629	24-40	64	5.8	28-1	43	34	16	10	154	14.0
0	Chance Moore	11-1	237	21.5	32-91	.352	19-57	.333	15-30	.500	7-24	31	2.8	22-1	6	18	7	8	98	8.9
2	Jonathan Mogbo	11-11	291	26.5	40-76	.526	0-0	.000	18-40	.450	32-46	78	7.1	22-1	17	21	12	22	98	8.9
12	Bryan Trimble Jr.	7-2	183	26.1	18-56	.321	17-46	.370	9-9	1.000	2-18	20	2.9	12-0	1	3	2	2	62	8.9
34	Dalen Ridgnal	11-8	262	23.8	26-52	.500	16-33	.485	12-14	.857	17-37	54	4.9	24-0	9	9	8	8	80	7.3
3	Kendle Moore	11-7	273	24.8	24-71	.338	14-42	.333	11-12	.917	7-18	25	2.3	22-0	13	20	0	14	73	6.6
1	Alston Mason	10-2	176	17.6	18-59	.305	3-28	.107	16-18	.889	1-8	9	0.9	8-0	14	11	0	6	55	5.5
35	N.J. Benson	7-0	68	9.7	11-15	.733	0-0	.000	4-6	.667	7-9	16	2.3	8-0	3	4	3	2	26	3.7
10	Damien Mayo Jr.	10-5	194	19.4	14-37	.378	1-9	.111	2-6	.333	10-21	31	3.1	12-0	9	11	3	3	31	3.1
21	James Graham	4-1	82	20.5	3-13	.231	2-10	.200	0-0	.000	4-6	10	2.5	4-0	1	3	7	3	8	2.0
33	Dawson Carper	1-0	8	8.0	1-2	.500	0-0	.000	0-0	.000	1-0	1	1.0	0-0	0	0	0	0	2	2.0
11	Raphe Ayres	10-8	102	10.2	3-9	.333	3-8	.375	2-2	1.000	2-13	15	1.5	12-1	1	6	0	4	11	1.1
	Team			(Dea	dball Reb	ounds	: MSU - 3	31, Op	ponents -	· 22)	18-19	37	3.4			5				
Mis	ssouri State	11	2250	204.5	252-612	.412	83-257	.323	111-172	.645	132-259	391	35.5	174-4	117	145	58	82	698	63.5
Ор	ponents	11	2250	204.5	239-572	.418	82-240	.342	121-163	.742	91-261	352	32.0	162-4	117	146	32	83	681	61.9

Date	Site	Att.	Opponent	W/L	Score	Record	Point Leader	Rebound Leader	Assist Leader
11/30	Away	1,174	UIC*	W	66-51	1-0	Clay, C.Moore 17	Mogbo 10	Clay 7
12/3	Home	3,582	Bradley*	L	40-58	1-1	Benson, K.Moore 7	Clay 6	Mason 2
12/28	Away	4,123	Northern Iowa*	W	79-67	2-1	Ridgnal 24	Ridgnal 11	Clay, Mogbo 4
1/1	Home	2,836	Drake*	W	52-49	3-1	Clay 15	Clay, Mogbo 8	Clay 5
1/4	Home	2,567	Evansville*	W	85-62	4-1	C.Moore 19	Mogbo 10	Clay 6
1/7	Away	2,006	Belmont*	L	61-74	4-2	Clay 20	Clay 8	Mogbo 3
1/11	Away	3,112	Illinois State*	L	66-76 (ot) 4-3	C.Moore 17	Mogbo 12	Clay, Mason, Mogbo 3
1/15	Home	3,210	Indiana State*	W	64-62	5-3	Clay 21	Ridgnal 10	K.Moore 3
1/18	Away	2,518	Drake*	W	65-62 (ot) 6-3	Clay, Trimble 16	K.Moore 7	Clay 6
1/21	Home	3,782	Southern Illinois*	L	57-61	6-4	Mogbo 14	Mogbo 11	Clay 4
1/24	Home	3,026	UIC*	W	63-59	7-4	Clay, Mason 19	Clay, Graham 7	Mason 5
1/28	Away		Murray State*						
2/1	Home		Valparaiso*						
2/5	Away		Southern Illinois*						
2/8	Home		Belmont*						
2/12	Away		Evansville*						
2/15	Away		Bradley*						
2/18	Home		Northern Iowa*						
2/21	Home		Murray State*						
2/26	Away		Indiana State*						

* MVC games (7-4 Overall, 4-2 at Home; 3-2 Away).
1-0 November, 1-1 December, 5-3 January, 0-0 February, 0-0 March.
2-0 Sunday, 0-0 Monday, 1-0 Tuesday, 4-1 Wednesday, 0-0 Thursday, 0-0 Friday, 0-3 Saturday.
Attendance: Home - 19,003 in 6 dates (3,167); Road - 12,933 in 5 dates (2,586); Total - 31,936 in 11 dates (2,903)

Missouri State Miscellaneous Statistics

MSU Scoring Margin: +1.5; MSU Rebound Margin: +3.5.

Double-Figure Scoring Games (29): Clay 8, Mogbo 5, C.Moore 5, Ridgnal 3, Trimble 3, Mason 2, K.Moore 2, Mayo 1. Opponents: 31.

20-Point Games (4): Clay 2, Ridgnal 1, Trimble 1. Opponents: 6. 30-Point Games (0): --. Opponents: 0.

Double-Figure Rebound Games (6): Mogbo 4, Ridgnal 2; Opponents: 4.

Double-Figure Scoring-Rebound Games (4): Mogbo 3, Ridgnal 1. Opponents: 1.

Games Leading MSU in Scoring: Clay 6, C.Moore 3, Benson 1, Mason 1, Mogbo 1, K.Moore 1, Ridgnal 1, Trimble 1.

Games Leading MSU in Rebounding: Mogbo 5, Clay 4, Ridgnal 2, Graham 1, K.Moore 1.

Games Leading MSU in Assists: Clay 7, Mogbo 3, Mason 2, Clay 1, K.Moore 1.

By Periods	1st	2nd	OTs	Total
Missouri State	339	345	14	698
Onnonents	321	330	21	681

Margin	1	2	3	4	5	6	7	8	9	10	11	12	13	14	15	16	17	18	19	20	23	30	35	40	
Wins	-	1	2	1	-	-	-	-	-	-	-	1	-	-	1	-	-	-	-	-	1	-	-	-	
osses	_	_	_	1	_	_	_	_	_	1	_	_	1	_	_	_	_	1	-	_	_	_	_	_	

2022-23 SUPERLATIVES

MSU Game Highs		Individual		Team
Points	24	Dalen Ridgnal at Northern Iowa, 12/28/22	85	vs. Evansville, 1/4/23
Points, Half	16	Dalen Ridgnal vs. Central Michigan, 12/18/22 (1st) Dalen Ridgnal at Northern Iowa, 12/28/22	51	vs. Missouri S&T, 11/9/22 (1st)
Field Goals Made	9	Chance Moore vs. Purdue Fort Wayne, 12/10/22	32	vs. Missouri S&T, 11/9/22
Field Goal Attempts	19	Donovan Clay at Belmont, 1/7/23 Donovan Clay vs. UIC, 1/24/23	73	vs. Evansville, 1/4/23 at UIC, 11/30/22
Field Goal Percentage (min 5 FG) (min10 FG)	.889	Chance Moore (8-9), vs. Middle Tennessee, 11/19/22	.552	vs. Missouri S&T (32-58), 11/9/22
3 Pt Field Goals Made	5	Dalen Ridgnal at Northern Iowa, 12/28/22	12	vs. Middle Tennessee, 11/19/22
		Chance Moore vs. Evansville, 1/4/23 Bryan Trimble Jr. vs. Indiana State, 1/15/23		vs. Oakland, 11/27/22 at Oral Roberts, 12/16/22
3 Pt FG Attempts	12	Bryan Trimble Jr. vs. Oakland, 11/27/22	41	vs. Purdue Fort Wayne, 12/10/22*
3 Pt FG Percentage (min. 3 3FG)	.750	Alston Mason (3-4) vs. Missouri S&T, 11/9/22 Kendle Moore (3-4) vs. Middle Tennessee, 11/19/22 Chance Moore (3-4) vs. Middle Tennessee, 11/19/22 James Graham (3-4) vs. Oakland, 11/27/22	.458	at Northern Iowa (11-24), 12/28/22 at Drake (11-24), 1/17/23
5 T		James Graham (3-4) at Oral Roberts, 12/16/22	40	UNION 44/05/00
Free Throws Made Free Throw Attempts	8 11	Alston Mason vs. UIC, 1/24/23 Chance Moore at Belmont, 1/7/23	18 34	vs. UNCW, 11/25/22 vs. UNCW, 11/25/22
Free Throw Percentage (min 5 FT)		Bryan Trimble Jr. (5-5), vs. Indiana State, 1/15/23	1.000	vs. Middle Tennessee (7-7), 11/19/22
			.941	vs. Indiana State (16-17), 1/15/23
Rebounds Offensive Rebounds	12 7	Jonathan Mogbo at Illinois State, 1/11/23 Jonathan Mogbo vs. Southern Illinois, 1/21/23	50 20	at UIC, 11/30/22 at Illinois State, 1/11/23
Assists	9	Donovan Clay vs. Middle Tennessee, 11/19/22	20	vs. Middle Tennessee, 11/19/22
Turnovers	5	Donovan Clay vs. Indiana State, 1/15/23	17	at Belmont, 1/7/23
Blocked Shots	4	Donovan Clay vs. Drake, 1/1/23	10	at UIC, 11/30/22
Steals	5	James Graham vs. UIC, 1/24/23 Jonathan Mogbo vs. Evansville, 1/4/23	11	at UIC, 11/30/22
Ciodio	Ü	Solidarian Mogso vo. Evallovillo, 17 1725		vs. Evansville, 1/4/23
Fouls	40	Oleman Manager at III'm in Oleman (a), 4/44/00	27	at Illinois State, 1/11/23
Minutes	42	Chance Moore at Illinois State (ot), 1/11/23 Donovan Clay at Drake, 1/17/23		
Opponent Game Highs		Individual		Team
Points	26	Tucker DeVries at Drake 1/17/23	80	at Oral Roberts, 12/16/22
Points, Half Field Goals Made	17 9	Keaton Hervey vs. Oakland, 11/27/22 (2nd) Max Abmas at Oral Roberts, 12/16/22	45 29	at Oral Roberts, 12/16/22 at Oral Roberts, 12/16/22
Field Goals Made	9	Tucker DeVries vs. Drake, 1/1/23	29	at Oral Roberts, 12/10/22
		Marvin Coleman vs. Evansville, 1/4/23		
Field Goal Attempts	21	Tucker DeVries vs. Drake, 1/1/23	62	vs. Missouri S&T, 11/9/22
Field Goal Percentage (min 5 FG) (min10 FG)	1.000	Cameron Henry (6-6) vs. Indiana State, 1/15/23 Darnell Brodie (5-5) at Drake (11-24), 1/17/23	.558	at Oral Roberts (29-52), 12/16/22
3 Pt Field Goals Made	5	Noah Waterman at Brigham Young, 11/17/22 Keaton Hervey vs. Oakland, 11/27/22	11	at Belmont, 1/7/23
2 Dt EC Attompto	10	Bowen Born at Northern Iowa, 12/28/22 Reggie Bass vs. Central Michigan, 12/18/22	27	vs. UIC, 1/24/23
3 Pt FG Attempts	10	Malachi Poindexter at Illinois State, 1/11/23		
3 Pt FG Percentage (min. 3 3FG)	1.000	D.J. Wilkins (3-3), vs. Drake, 1/1/23 Cameron Henry (3-3), vs. Indiana State, 1/15/23	.600	vs. Evansville (6-10), 1/4/23
Free Throws Made	12	Seneca Knight at Illinois State, 1/11/23	29	at Illinois State, 1/11/23
Free Throw Attempts	13	Payton Sparks vs. Ball State, 11/26/22	32	at Illinois State, 1/11/23
Free Throw Percentage (min 5 FT)	1 000	Seneca Knight at Illinois State, 1/11/23 Cade Tyson (7-7) at Belmont, 1/7/23	1.000	at Belmont (11-11), 1/7/23
Tree fillow refeelinge (fillif 51 1)	1.000	Cade Tyson (1-1) at Belliont, 1/1/25	1.000	vs. Bradley (4-4), 12/3/22
			.933	at Drake (14-15) 1/17/23
Rebounds	14	Ra Kpedi vs. Purdue Fort Wayne, 12/10/22	42	at Brigham Young, 11/17/22
Offensive Rebounds Assists	7 9	Ra Kpedi vs. Purdue Fort Wayne, 12/10/22 Connor Hickman vs. Bradley, 12/3/22	12 15	at Brigham Young, 11/17/22 & vs. Central Michigan, 2/18/22 vs. Bradley, 12/3/22 & at Belmont, 1/7/23
Turnovers	6	Yacine Toumi, vs. Evansville, 1/4/23	16	done 4 times, last vs. UIC, 1/24/23
Plankad Chata	2	Roman Penn at Drake, 1/17/23	•	at Brigham Valung 11/17/22
Blocked Shots	3	Gideon George at Brigham Young, 11/17/22 Malevy Leons vs. Bradley, 12/3/22	9	at Brigham Young, 11/17/22
Steals	4	done 3 times, last by Jace Carter vs. UIC, 1/24/23	11	vs. Evansville, 1/4/23
Fouls Minutes	43	Roman Penn at Drake, 1/17/23	23	vs. UNCW, 11/25/22
		·		
Team Lows	40	Missouri State		Opponents
Points Points, Half	40 18	vs. Bradley, 12/3/22 vs. Bradley, 12/3/22 (1st)	47 22	vs. Missouri S&T, 11/9/22 done 3 times, last at Drake 1/17/23
Field Goals Made	16	vs. Bradley, 12/3/22 (1st) vs. Bradley, 12/3/22	16	vs. Middle Tennessee, 11/19/22 & at UIC, 11/30/22
Field Goal Attempts	45	vs. UNCW, 11/25/22	47	vs. Middle Tennessee, 11/19/22 & vs. Evansville, 1/4/23
Field Goal Percentage	.314	vs. Bradley (16-51), 12/3/22	.302	at UIC (16-53), 11/30/22
3 Pt Field Goals Made 3 Pt FG Attempts	2 15	vs. UNCW, 11/25/22 & vs. Bradley 12/3/22 vs. Bradley, 12/3/22	3 10	vs. Middle Tennessee, 11/19/22 vs. Evansville, 1/4/23
3 Pt FG Percentage	.105	vs. UNCW (2-19), 11/25/22	.158	vs. Evansville, 1/4/23 vs. Middle Tennessee (3-19), 11/19/22
Free Throws Made	4	done 3 times, last vs. Drake, 1/1/23	4	done 3 times, last vs. Drake, 1/1/23
Free Throw Attempts	7	vs. Middle Tennessee, 11/19/22 & vs. Oakland, 11/27/22	4	vs. Bradley, 12/3/22
Free Throw Percentage Rebounds	.400 25	vs. Purdue Fort Wayne (4-10), 12/10/22 at Saint Mary's, 12/7/22	.500 23	vs. Drake (4-8), 1/1/23 vs. Missouri S&T, 11/9/22
Assists	25 4	at Saint Mary's, 12/7/22 at Saint Mary's, 12/7/22	23 4	vs. Middle Tennessee, 11/19/22
Turnovers	8	at UIC, 11/30/22	7	at Saint Mary's, 12/7/22
Planked Chata	0	vs. Purdue Fort Wayne, 12/10/22	4	done 4 times, lest ve Indiana State 4/45/02
Blocked Shots Steals	0 3	vs. Middle Tennessee, 11/19/22 at Saint Mary's, 12/7/22	1 2	done 4 times, last vs. Indiana State, 1/15/23 at Brigham Young, 11/17/22
Fouls	7	vs. Missouri S&T, 11/9/22	9	done 3 times, last vs. Drake, 1/1/23

LAST TIME IT HAPPENED

The Last Time Missouri State	
Scored 100 Points	
Scored 50 Points in a Half	51, vs. Missouri S&T, 11/9/22 (1st)
Scored Less than 40 Points	
Scored Less than 20 Points in a Half	
25-Point Halftime Lead	MSU 51, Missouri S&T 25, 11/9/22
Shot 80% in a Half	
Shot 70% in a Half	
Shot Under 30% in a Game	
60% of Scoring from Bench	
Failed to make a 3-point basket	
Made 15 3-pointers	
Attempted 40 Free Throws	
Recorded 50-59 Rebounds	
Recorded 60+ Rebounds	
20+ Rebound Margin	+23, vs. Missouri S&T, 11/9/22
20 Offensive Rebounds	
Recorded 20 Assists	
Committed 20-29 Turnovers	24, vs. Southern Illinois, 2/29/20
Committed 30 Turnovers	30, vs. Cleveland State, 2/22/86
Blocked 10 Shots	
Had 15 Steals	

THE LEGET THIS THE OPPOSITE IN	
Scored 100 Points	101, at Oregon State, 12/1/18
Scored 50 Points in a Half	50, at Evansville, 2/26/22 (2nd)
Scored Less than 40 Points	35, vs. Loyola Chicago, 1/23/19
Scored Less than 20 Pts. in a Half.	19, vs. Geo. Washington (1st), 11/24/21
25-Point Halftime Lead	Loyola 41, MSU 16, 1/31/21
Shot 70% in a Half	.700 (14-20), vs. Northern Iowa, 2/20/19 (2nd)
Shot Under 30% in a Game	
Failed to make a 3-point basket	0, Arkansas State, 12/22/10
Made 15 3-pointers	17, at Northern Iowa, 1/29/20
Attempted 40 Free Throws	40. at Texas Tech. 11/22/14

20+ Rebound Margin +20 (49-29), Wichita State. 1/13/16

The Last Time a Missouri State Player ...

Scored 30-39 Points
Scored 40-49 Points 40, Isiaih Mosley, at Loyola Chicago, 1/22/22
Scored 50+ Points 53, Jimmie Dull at Kentucky Wesleyan, 2/7/77
Shot 100% from the Field (Min. 6 FGA) Donovan Clay (7-7), vs. Bradley, 2/23/22
Shot 100% from the Free Throw Line (Min. 10 FTA)
Jarred Dixon (10-10), vs. UNI, 3/3/17
Made Five 3-pointers 5, Bryan Trimble Jr., vs. Indiana St., 1/15/23
Grabbed 15 Rebounds
Grabbed 20 Rebounds 20, Alize Johnson, vs. UNI, 1/4/18
Recorded 10 Assists
Blocked 5 Shots 5, Gaige Prim, vs. Alabama State, 11/13/21
Had 5 Steals 5, Jonathan Mogbo vs. Evansville, 1/4/23
Had a Double-Double. Jonathan Mogbo (14 pts., 11 reb.) vs. Southern III., 1/21/23
Had a 20-20 Game Gaige Prim (29 pts., 21 reb.), at Southern Illinois, 2/17/21
Two Players with Double-Double Isiaih Mosley (23 pts., 11 reb.)
Consecutive Double-Doubles2 straight, Isiaih Mosley, 2/22/22 to 2/26/22
Two Players with 20+ Points Donovan Clay (21), Bryan Trimble (20)
vs. Indiana State, 1/15/23
Five Players Scoring in Double-Figures at UNI, 12/28/22
Ridgnal 24, K.Moore 15, C.Moore 13, Mayo 13, Mogbo 10

The Last Time An Opposing Player ...

Scored 30-39 Points	33, A.J. Green, vs. Northern Iowa, 1/8/22
Scored 40-49 Points	45, Harold Robertson, Lincoln, 1/31/76
Scored 50+ Points	never
Shot 100% from the Field (Min. 6 FGA) (Cameron Henry (6-6), vs. Ind. St., 1/15/23
Shot 100% from the Free Throw Line (Mi	n. 10 FTA)
	Darrell Brown (10-10), vs. Bradley, 3/8/19

Made Five 3-Pointers 5, Bowen Born, at UNI, 12/28/22 Blocked 5 Shots 5, Pauly Paulicap, vs. Manhattan, 11/21/17 Had 5 Steals 5, Connor Barrett, at Valparaiso, 1/9/21 Had a Double-Double...... Jace Carter (19 pts., 11 reb.), vs. UIC, 1/24/23 Had a Triple-Double Ja Morant, at Murray State, 11/24/18,29 points, 13 rebounds, 12 assists Two Players with Double-Double Kevin Obanor (19 pts., 12 reb.) & Emmanuel Nzekwesi (12 pts., 11 reb.) at ORU, 12/21/19 Two Players with 20+ Points Antonio Reeves (22), Josiah Strong (21), at Illinois State, 12/1/21 Five Players Scoring in Double Figures at Illinois State, 1/11/23,

..... Knight 22, Poindexter 16, Lewis 12, Kasubke 11, Burford 10

Official Basketball Box Score -- Game Totals -- Final Statistics Murray State vs Missouri State 12/03/19 7:02 p.m. at JQH Arena, Springfield, Mo.

Total

SERIES RECORDS VS. MURRAY STATE

VS. MURRAY STATE

Series tied	3-3
at Springfield	2-1
at Chicago	0-1
at Neutral Sites	1-1

The Last Time An Opponent ...

MIIRRAY STATE Series tied 3-3

series tieu	3-3		
1942-43	N*	L	44-72
1951-52	N*	W	73-64
3/15/11	H**	W	89-76
3/19/14	H***	L	63-66
11/24/18	Α	L	66-77
12/3/19	Н	W	71-69

*NAIA National Tournament, KC ** NIT first round

***CIT first round

Official Basketball Box Score Game Totals Final Statistics	5
Missouri State vs Murray St.	
11/24/18 7:00 pm at	

Total 3-Ptr

Missouri State 66 • 3-3

22	Player		FG-FGA	FG-FGA	FT-FTA	Off	Def	Tot	PF	TP	Α	TO	Blk	Stl	Min
05	Obediah Church	f	6-10	0-1	3-5	2	7	9	2	15	0	3	1	1	37
10	Szymon Wojcik	f	0-2	0-1	0-0	0	0	0	3	0	0	2	2	0	7
00	Josh Webster	g	4-8	0-1	2-3	1	3	4	3	10	7	1	0	3	36
01	Keandre Cook	g	2-6	0-3	1-2	0	2	2	1	5	1	2	0	0	20
11	Jarred Dixon	g	5-14	1-6	7-10	1	0	1	2	18	2	3	0	0	38
20	Ryan Kreklow		0-2	0-2	0-0	0	2	2	0	0	0	2	0	0	16
23	Kabir Mohammed		4-7	0-0	3-4	3	0	3	4	11	0	1	1	0	14
25	Darian Scott		0-0	0-0	0-0	0	0	0	1	0	0	0	0	0	2
30	Tulio Da Silva		3-7	0-2	1-4	4	7	11	3	7	1	2	1	1	30
	Team					1	1	2							
	Totals		24-56	1-16	17-28	12	22	34	19	66	11	16	5	5	200

Murray St. 77 • 3-0

22	Player	FG-FGA	FG-FGA	FT-FTA	Off	Def	Tot	PF	TP	A	TO	Blk	Stl	Min
04	Brion Sanchious f	1-2	0-0	0-0	2	6	8	2	2	1	0	1	0	22
24	Anthony Smith f	3-3	0-0	2-2	2	2	4	4	8	0	1	1	0	23
10	Tevin Brown	2-9	2-8	0-0	0	1	1	5	6	0	0	1	2	29
11	Shaq Buchanan g	7-13	0-3	6-6	0	1	1	0	20	3	3	1	1	34
12	Ja Morant g		6-12	5-6	1	12	13	3	29	12	7	1	1	40
00	Mike Davis	0-3	0-2	3-4	1	2	3	4	3	0	0	0	1	17
14	Jaiveon Eaves	1-1	1-1	0-0	0	0	0	0	3	0	0	0	1	4
22	Brion Whitley	1-2	0-1	0-0	0	0	0	2	2	0	0	0	1	13
32	Darnell Cowart	1-4	0-0	2-4	2	1	3	1	4	2	3	0	1	18
	Team				1	2	3				1			
	Totals	25-55	9-27	18-22	9	27	36	21	77	18	15	5	8	200

Officials: James Hicks,Andrew Walton,Gene Grimshaw Technical fouls: Missouri State-None. Murray St.-None.

Technical fouls: Missouri State-None. Murray Эс-Толс. Attendance: 2701 2018-19 Men's Basketball. Round: O. Missouri St. vs Murray St.. Played at .

Score by periods	150	zna	Iotai	
Missouri State	25	41	66	
Murray St.	35	42	77	

Def	Tot	PF	TP	A	TO	Blk	Stl	Mi
7	9	2	15			1	1	3
0	0	3	0	0	2	2	0	
3	4	3	10	7	1	0	3	3
2	2	1	5	1	2	0	0	2

01 Realiure Cook	9	2-0	0-3	1-2	U		- 4	1	2	1		U	υĮ	20
11 Jarred Dixon	9	5-14	1-6	7-10	1	0	1	2	18	2	3	0	0	38
20 Ryan Kreklow		0-2	0-2	0-0	0	2	2	0	0	0	2	0	0	16
23 Kabir Mohammed		4-7	0-0	3-4	3	0	3	4	11	0	1	1	0	14
25 Darian Scott		0-0	0-0	0-0	0	0	0	1	0	0	0	0	0	2
30 Tulio Da Silva		3-7	0-2	1-4	4	7	11	3	7	1	2	1	1	30
Team					1	1	2							
Totals		24-56	1-16	17-28	12	22	34	19	66	11	16	5	5	200
FG % 1st Half: 8-24 33.3% 3FG % 1st Half: 0-8 0.0% FT % 1st Half: 9-15 60.0%	2nd	d half: 16 d half: 1 d half: 8	-8 12.5	% Gan	ne: 2 ne: 1 ne: 1	L-16	6	.3%						Deadball ebound: 4

Missouri State

Murray State 69 • 4-4

Total 3-Ptr Rebounds | FG-FGA | FGGA | FT-FFA | OT Per Tot | Ptr | FG-FGA | FT-FFA | OT Per Tot | FG-FGA | FT-FFA | OT Per Tot | FG-FGA | FT-FA | OT Per Tot | FG-FGA | FT-FA | OT Per Tot | FG-FGA | OT Per Tot | OT Player
KJ Williams
Anthony Smith
DaQuan Smith
Tevin Brown
Jaiveon Eaves
Demond Robnson
Devin Gilmore
Darnell Cowart
Jason Holliday
Team A TO Blk
0 1 0
0 1 0
1 1 0
3 1 0
1 1 0
0 0 2
0 1 0
0 2 0
0 2 1 3 200 Missouri State 71 • 4-5 Player
Lamont West
Tulio Da Silva
Tyrik Dixon
Keandre Cook
Ja'Monta Black
Isiaih Mosley
Ford Cooper,Jr.
Josh Hall
Gaige Prim
Team Total 3-Ptr FG-FGA FG-FGA 3-7 2-5 5-8 0-0 3-6 1-4 3-7 2-3 2-5 1-4 1-2 0-0 1-4 1-2 2-4 0-0 5-12 0-0 Rebounds
Off Def Tot PF
0 5 5 3
3 8 11 3
0 4 4 4
0 3 3 4
0 1 1 1 1
0 2 2 1
0 1 1 1 1
1 2 3 4
2 2 4 2
0 3 3 3
6 31 37 23 PF TP 3 8 3 16 4 7 4 15 1 5 1 2 1 3 4 5 2 10 0 0 1 0 0 0 0 1 1 6-8 0-0 7-7 0-0 0-0 0-0 1-2 0-0 25-55 7-18 14-17 FG % 1st Half: 10-25 40.0% 2nd half: 15-30 50.0% Game: 25-55 45.5% 3FG % 1st Half: 3-12 25.0% 2nd half: 4-6 66.7% Game: 7-18 38.9% FT % 1st Half: 2-4 50.0% 2nd half: 12-13 92.3% Game: 14-17 82.4% Officials: Kelly Self, Tyler Kumpf, Ed Crenshaw Technical fouls: Murray State-None. Missouri State-None. Attendance: 3817 A. Smith (MUR) fouled out at 1:05 of 2nd half. 1st 2nd Total 22 47 69 25 46 71 Score by periods

2022-23 TEAM GAME-BY-GAME STATS

TEAM			1H-2H-(OT)	FG-FGA	PCT.	3PT-A	PCT.	FT-A	PCT.		D-REB.	TOT. m	ngn	PF-DQ		TO			BNCH
MISSOURI STATE	W	85	51-31	32-58	.552	11-26	.423	7-11	.636	11	35	46	-23	7-0	14	16	5	6	45
Missouri S&T		47	25-22	19-62	.306	5-19	.263	4-6	.667	9 11	14	23		11-0	11	13	6 1	5	20
MISSOURI STATE	-1	64	35-29	24-61	.393	7-22	. 318 .360	9-15 11-20	.600	12	26 30	37	5	18-0	11	9 13	9	6 2	37
at Brigham Young MISSOURI STATE		66 75	36-30 41-34	23-56 28-56	.411 .500	9-25 12-27	.300	7-7	.550 1.000	7	22	42 29		16-0 18-0	10 20	12	0	9	32 30
Middle Tenn.	W	75 51	22-29	16-47	.340	3-19	.158	16-21	.762	10	20	30	1	12-0	4	16	3	3	22
MISSOURI STATE		54	28-26	17-47 17-45	.378	2-19	.105	18-34	.529	12	23	25		19-1	7	15	2	4	22
vs. UNCW^	-1	68	29-39	23-53	.434	5-18	.278	17-21	.810	9	25	34	-1	23-0	13	12	3	9	29
MISSOURI STATE	-5	64	38-26	23-51	.426	9-21	.429	9-16	.563	11	20	31 .	4	23-0	7	14	3	8	26
vs. Ball State [^]	-1	67	35-32	23-51	.451	8-18	.444	13-21	.619	9	23	32		13-0	12	14	4	7	13
MISSOURI STATE		76	33-43	30-61	.492	12-29	.414	4-7	.571	10	23		- 5	15-0	19	9	3	8	20
vs. Oakland^	1,1	64	33-31	23-50	.460	10-25	.400	8-12	.667	6	22	28	r)	9-0	10	14	3	3	16
MISSOURI STATE	100	66	32-34	27-73	.370	6-23	.261	6-13	.462	19	31		-10	17-0	14	8	10	11	28
at UIC*	W	51	26-25	16-53	.302	7-21	.333	12-19	.632	10	30	40	10	13-0	11	15	5	3	9
MISSOURI STATE		40	18-22	16-51	.314	2-15	.133	6-11	.545	7	20	27	12	11-0	5	13	3	10	17
Bradley*	т.	58	26-32	23-52	.442	8-24	.333	4-4	1.000	9	30	39	12	16-0	15	16	6	8	15
MISSOURI STATE		46	21-25	17-47	.362	7-20	.350	5-10	.500	4	22	26	_	15-0	4	13	5	3	17
at Saint Mary's		66	26-40	28-55	.509	4-12	.333	6-10	.600	5	26	31	5	9-0	9	7	3	5	16
MISSOURI STATE		61	29-32	25-63	.397	7-41	.171	4-10	.400	11	22	33	^	14-0	10	8	1	9	10
Purdue FW	L	65	30-35	25-53	.472	5-19	.263	10-16	.625	10	29	39 -	6	11-0	11	13	1	3	17
MISSOURI STATE		77	32-45	28-52	.538	12-28	.429	9-12	.750	8	22	30	. 6	20-0	14	12	1	5	55
at Oral Roberts	L	80	45-35	29-52	.558	6-18	.333	16-25	.640	6	18	24	⊦6	11-0	13	8	1	4	8
MISSOURI STATE	W	79	40-39	26-52	.500	10-26	.385	17-26	.654	15	26	41	-15	16-0	18	16	8	5	24
Central Mich.		58	30-28	20-55	.364	7-22	.318	11-15	.733	12	14	20	· IJ	20-1	8	13	7	5	12
MISSOURI STATE	W	79	40-39	29-53	.547	11-24	.458	10-14	.714	6	23	29	1	12-0	14	11	6	9	32
at UNI*		67	29-38	26-55	.473	6-21	.286	9-14	.643	9	21	30		13-1	11	15	1	6	13
MISSOURI STATE	W	52	30-22	20-50	.400	8-24	.333	4-9	.444	8	27	35	-0	11-0	8	15	7	5	22
Drake*		49	23-26	20-57	.351	5-13	.385	4-8	.500	10	25	35		9-0	12	10	2	8	3
MISSOURI STATE	W	85 62	40-45	32-65 23-47	.492 .489	9-23	. 391 .600	12-18	.667	16 4	25 20	41 ,	-17	17-0	15 10	12 16	5	11	35 11
Evansville* MISSOURI STATE		61	25-37 35-26	23-47 22-49	.409	6-10 7-19	.368	10-18 10-19	.556 .526	13	20	00		15-1 14-0	8	17	ა 7	6	19
at Belmont*	-1	74	37-20 37-37	26-56	.464	11-26	.423	11-11	1.000	10	20	30	+3	12-0	15	12	4	10	13
MISSOURI STATE	-	66	34-27-5	21-62	.339	8-34	.235	16-26	.615	20	21	4.4	_	27-4	12	15	4	5	7
at Illinois St.*		76	30-31-15	20-50	.400	7-24	.292	29-32	.906	10	26	36	+5	20-0	6	13	3	9	25
MISSOURI STATE		64	35-29	20-52	.385	8-22	.364	16-17	.941	12	20	22	^	20-0	7	14	5	4	24
Indiana St.*	W	62	31-31	24-49	.490	6-23	.261	8-14	.571	7	19	26	۰6	18-0	11	11	1	5	10
MISSOURI STATE		65	21-35-9	22-47	.468	11-24	.458	10-15	.667	4	25	29		18-0	11	15	2	9	36
at Drake*	W	62	34-22-6	21-54	.369	6-25	.240	14-15	.933	6	24	30	1	14-0	5	14	2	7	7
MISSOURI STATE		57	25-32	21-52	.404	8-24	.333	7-12	.583	15	21	36		10-0	10	11	3	4	28
Southern III.*	L	61	30-31	23-51	.451	10-26	.385	5-6	.833	8	20	28 -	⊦8	14-0	9	8	2	7	20
MISSOURI STATE	100	63	29-34	22-58	.379	5-25	.200	14-18	.778	12	26	38		17-0	13	14	6	8	13
UIC*	W	59	30-29	17-48	.354	10-27	.370	15-22	.682	8	26	34 +	- 4	18-2	12	16	3	9	7
MISSOURI STATE																			
at Murray St.*																			
MISSOURI STATE																			
Valparaiso*																			
MISSOURI STATE																			
at Southern III.*																			
MISSOURI STATE																			
Belmont* MISSOURI STATE																			
at Evansville*																			
MISSOURI STATE																			
at Bradley*																			
MISSOURI STATE																			
Northern Iowa*																			
MISSOURI STATE																			
Murray St.*																			
MISSOURI STATE																			
at Indiana St.*																			
MISSOURI STATE																			
MVC Tournament \$																			

2022-23 INDIVIDUAL GAME-BY-GAME STATS (PTS-REB-AST)

0		0-C.Moore P-R-A			3-K.Moore	5-Clay P-R-A	10-Mayo P-R-A	11-Ayres P-R-A	12-Trimble	15-Lee P-R-A	21-Graham P-R-A	33-Carper P-R-A	34-Ridgnal 38	5-Benson P-R-A
Opponer			P-R-A	P-R-A	P-R-A				P-R-A					
11/9	Missouri S&T	18-6-0	13-1-1	11-7-1*	8-5-2*	4-7-2*	4-2-1	0-0-0	9-3-2*	5-4-4*	INJ	INJ	2-5-1	8-3-0
11/16	at Brigham Young	18-11-1	6-1-1	3-6-1*	0-3-1*	8-5-2*	2-0-0	DNP	11-1-1*	5-14*	INJ	9-6-0	2-1-0	0-0-0
11/19	Middle Tenn.	19-4-1	16-4-3*	0-2-0*	9-3-1*	15-5-9*	4-1-2	0-0-0	5-2-2*	INJ	0-0-0	2-2-1	3-3-1	2-2-0
11/25	vs. UNCW [^]	7-6-0	5-5-2*	3-5-0*	12-2-0*	5-6-3*	0-2-1	0-0-0	7-2-0	INJ	DNP	10-1-1	2-2-0	3-3-0
11/26	vs. Ball State [^]	14-1-0	12-3-2*	2-0-0	9-1-1*	5-6-3*	0-3-1	DNP	9-3-0*	INJ	0-0-0	3-3-0*	4-4-0	6-4-0
11/27	vs. Oakland [^]	INJ	10-2-4*	8-6-2*	13-5-4*	11-7-2*	5-6-4	DNP	14-2-3	INJ	13-2-0	2-0-0	0-1-0	0-1-0
11/30	at UIC*	17-4-1	0-0-0*	9-10-0*	6-2-1*	17-9-7*	0-5-1	DNP	6-2-1	INJ	3-3-1	DNP	0-0-0	8-8-2
12/3	Bradley*	0-3-0	4-0-2	5-4-0*	7-1-1*	4-6-1*	4-3-1*	0-3-0	5-2-0*	INJ	2-0-0	2-1-0	0-0-0	7-2-0
12/7	at Saint Mary's	12-3-1	12-0-2*	INJ	6-2-0*	7-6-1*	2-0-0	0-0-0	0-1-0*	INJ	3-2-0	4-6-0*	0-5-0	0-1-0
12/10	Purdue Ft. Wayne	23-6-1*	14-3-3*	DNP	7-3-0*	4-6-3*	0-0-0	DNP	3-2-3*	INJ	3-4-0	DNP	5-4-0	2-5-0
12/16	at Oral Roberts	8-2-1*	5-0-1*	14-7-4	5-2-2*	2-4-4*	9-2-1	10-2-1	DNP	INJ	9-3-0	DNP	13-7-0	2-1-0*
12/18	Central Michigan	6-5-3	3-1-0	12-7-3*	4-1-2	9-3-4	8-3-4*	7-2-1*	DNP	INJ	12-2-1*	DNP	16-8-0*	2-2-0
12/28	at Northern Iowa*	13-1-0	DNP	10-3-4*	15-1-1	4-4-4	13-3-3*	0-5-1*	DNP	INJ	0-0-0*	DNP	24-11-1*	DNP
1/1	Drake*	9-5-0	0-0-0	7-8-2*	13-1-0	15-8-5*	0-4-1*	0-1-0*	DNP	INJ	INJ	INJ	8-4-0*	DNP
1/4	Evansville*	19-5-1	4-0-1	14-10-1*	3-1-3	17-9-6*	2-2-1*	3-2-0*	DNP	INJ	INJ	INJ	14-9-1*	9-3-1
1/7	at Belmont*	12-3-0	0-0-0	7-4-3*	7-3-2	20-8-1*	2-4-0*	5-2-0*	DNP	INJ	INJ	INJ	8-6-2*	0-1-0
1/11	at Illinois State*	17-7-2*	4-2-3	12-12-3*	4-1-0*	12-2-3*	0-1-0	3-1-0	0-1-0	INJ	INJ	INJ	14-7-1*	0-0-0
1/15	Indiana State*	0-1-0	2-0-0	6-6-0*	4-4-3*	21-3-2*	DNP	0-0-0*	20-1-0	INJ	INJ	INJ	9-10-2*	2-2-0
1/18	at Drake*	3-0-1	13-1-1	2-5-1*	8-7-1*	16-3-6*	4-2-0	0-1-0*	16-5-0	INJ	INJ	INJ	3-2-1*	DNP
1/21	Southern Illinois*	3-1-0	4-2-2	14-11-1*	6-4-0*	9-5-4*	4-2-2	0-0-0*	12-6-0	INJ	INJ	INJ	0-4-1*	DNP
1/24	UIC*	5-1-1	19-5-5*	12-5-2*	0-0-1*	19-7-4*	2-5-0	0-0-0*	3-3-0	INJ	3-7-0	INJ	0-1-0	
1/28	at Murray State*			• _										
2/1	Valparaiso*													
2/5	at Southern Illinois*													
2/8	Belmont*													
2/12	at Evansville*													
2/15	at Bradley*													
2/18	Northern Iowa*													
2/21	Murray State*													
2/26	at Indiana State*													
3/2-5	MVC Tournament\$													
	-Asst. *game started													
ris-reb	-Assi. yanie staneu	0-C.Moore	1-Mason	2-Mogbo	3-K.Moore	5-Clay	10-Mayo	11-Ayres	12-Trimble	15-Lee	21-Graham	33-Carper	34-Ridgnal 35	5-Benson
						,								



2022-23 Basketball Staff

Left to Right: Sheldon Everett (asst. coach), Randy Peele (special asst.), Marty Gross (basketball ops.), Buzzy Caruthers (asst. coach), Dana Ford (head coach), Jase Herl (associate head coach), Jared Brugmann (strength & conditioning), Spencer Brown (grad. asst.), Matthew Morgan (grad. asst.).

BREAKING DOWN THE 2022-23 BEARS

Missouri State Record When	
	nder Ford 2022-23
Controlling the Tip	
Opponents Control Tip	
Scoring First Opponents Score First	50-19 9-4
• •	
Leading at Half	
Trailing at Half Tied at the Half	
Leading with 5:00 Left	
Trailing with 5:00 Left	76-7 10-0 6-51 1-0
Tied with 5:00 Left	1-3 0-1
In Overtime	
When Outrebounding Opponent	
When Outrebounded by Opp	
When Rebounds are Same	5-1 1-0
When MSU Commits More TO	35-30 5-6
When Opp. Commit More TO	40-21 6-3
When Turnovers are Same	8-10 0-1
When MSU Shoots 50% or Better	41-5 4-1
When MSU Shoots Less than 50%.	
When Opp. Shoot 50% or Better	
When Opp. Shoot Less than 50% When MSU Shoots Better than Opp.	
When Opp. Shoot Better than MSU.	10-50 1-10
When MSU Shoots 40% 3pt	
When MSU Shoots Less than 40% 3	nt 47-49 6-8
When Opp. Shoots 40% 3pt	17-29 2-2
When Opp. Shoots Less than 40% 3	pt 66-32 9-8
When MSU Shoots Better 3pt%	
When Opp. Shoots Better 3p%	
When MSU has More FT Attempts	
When Opponents have More FT Att. When Free Throw Attempts are Sam	32-37 4-4
When MSU Shoots 80% FTWhen MSU Shoots Less than 80% F	32-13 2-0 T 51-48
When Opponents Shoot 80% FT	17-25 1-5
When Opp. Shoot Less than 80%	66-36 10-5
When MSU Shoots Better FT%	
When Opp. Shoots Better FT% When Teams Shoot Same FT%	
When MSU Bench Outscores Opp When Opp. Bench Outscores MSU	42-2911-7
When Bench Points are Same	
Following an MSU Win #	
Following an MSU Loss #	
# Season openers not factored in	
When 0 Players in Double Figures	0-2 0-1
When 1 Player in Double Figures	
When 2 Players in Double Figures When 3 Players in Double Figures	
When 4 Players in Double Figures	
When 5 or More Players in Dbl Figur	
In White Uniforms (0-0 A, 0-1 N)	46-21 6-4
In Maroon Uniforms (0-0 H, 0-1 N)	17-22 1-4
In Black Uniforms (0-1 H, 1-0 N, 2-0	A) 8-5 3-1
In Gray Uniforms (1-0 H)	
In White Alt. Uniforms (0-0 H) In Maroon Color Rush (0-0 H)	
In NovemberIn December	
In January	25-17 5-3
In February	23-11 0-0
In March	
Day	
Night	53-41 7-6

	Under Ford	
On Sunday		
On Monday		
On Tuesday		
On Wednesday		
On Thursday		
On Friday		
On Saturday	21-22.	1-5
Team Misc. Stats:		
Jump Balls Controlled		
Missouri State (63)	72.	9
Opponents (60)	72.	12
Dunks		
Missouri State (156)	240 .	47
Opponents (105)		
Charges Drawn		
Missouri State (112)	158	17
Opponents (60)		
Points in Paint	4404	040
Missouri State (3863)		
Opponents (3382)	3922 .	540
Points Off Turnovers		
Missouri State (1658)		
Opponents (1517)	1751 .	234
Second-Chance Points		
Missouri State (1181)	1409.	228
Opponents (1085)	1243.	158
Fast-Break Points		
Missouri State (847)	1052	205
Opponents (785)		
Bench Scoring Missouri State (2159)	2704	EAE
Opponents (2212)		
	2332.	520
Point Distribution		
Seniors (3593)		
Juniors (3508)		
Sophomores (969)		
Freshmen (856)		
IU(al (8926)	10,302.	13/0

Technical Fouls	Under Ford 2022-23
Missouri State	
Dalen Ridgnal	22
Bryan Trimble Jr	11
Bench	80
Opponents	296
Technical Free Throws	
Missouri State	32-38 4-4
Bryan Trimble Jr.	
Chance Moore	
Alston Mason	
Opponents	
3-Second Violation	
Missouri State	a n
Opponents	
• •	101
Shot Clock Expired	
Missouri State	
Opponents	16
Five-Second Violation (guard)	
Missouri State	00
Opponents	
Five-Second Violation (in-bound	le)
Missouri State	2 0
Opponents	1 1
• •	
10-Second Violation	
Missouri State	20
Opponents	1
Missouri State's First Points	
Lay-up	9
Jumper	4
Dunk	44
3-Pointer	
Tip-in	
Hook Shot	
Free-Throw	0
By Game Ball	
Nike	9-289-8
Wilson	
Adidas	
Spalding	







BEARS IN MVC AND NCAA RANKINGS (1/25/23)

Category	NCAA*	MVC*	Avg.	NCAA Leader	Avg.
Winning Percentage	188	7	52.4	Col. of Charleston	95.5
Scoring Offense	316	10	65.5	Gonzaga	86.5
Scoring Defense	28	3	62.5	Houston	53.4
Scoring Margin	177	7	3.0	Houston	21.7
Rebound Margin	105	2	3.4	Purdue	11.3
Field Goal Percentage	247	9	43.2	Gonzaga	51.8
Field Goal Percentage Defense	136	5	42.3	Tennessee	34.2
Three Point Percentage	222	5	33.3	Utah St.	42.7
Three Pointers Per Game	101	3	8.2	Cornell	11.7
Three Point Percentage Defense	162	7	33.1	Tennessee	21.8
Free Throw Percentage	341	11	62.5	Villanova	83.2
Assists Per Game	301	10	11.5	Xavier	21.2
Assist/Turnover Ratio	282	10	0.90	Virginia	1.78
Blocks Per Game	74	2	4.1	Utah Valley	6.5
Steals Per Game	146	6	6.9	Missouri	11.4
Turnovers Per Game	185	8	12.8	Penn St.	8.7
Turnover Margin	193	8	0.0	UCLA	7.0
Fouls Per Game	118	5	16.1	Butler	12.8
Bench Points per game	41	1	25.95	Fla. Atlantic	37.70
*NCAA rankings out of 352 teams; MVC	out of 12 tea	ams;	= Top 50	+ national rankings; Bold	- leads MVC

Opening Tips Won-Lost Jonathan Mogbo Dawson Carper		Season
Dawson Carper	9-8	9-6
	0-2	0-2
Donovan Clay	0-1	0-
N.J. Benson	0-1	0-
Overtime Tips Won-Lost Jonathan Mogbo	0-2	0-2
First MSU Points		
Jonathan Mogbo	6	!
Donovan Clay		
Alston Mason		
Damien Mayo Jr Dalen Ridgnal		
Bryan Trimble Jr		
N.J. Benson		
Dawson Carper		
Matthew Lee		
Kendle Moore		
Led Bears in Scoring		
Chance Moore		
Donovan Clay		
Alston Mason		
Jonathan Mogbo		
Kendle Moore Dalen Ridgnal		
Daien Ridgnai Bryan Trimble Jr		
N.J. Benson		
Double-Figure Scoring Games		
Chance Moore		
Donovan Clay		
Alston Mason		
Jonathan Mogbo		
Bryan Trimble Jr		
Dalen Ridgnal		
Kendle Moore James Graham		
Dawson Carper	3 (Z) 6 (1)	
Raphe Ayres		
Damien Mayo Jr		
Matthew Lee		
20-Point Games		
Donovan Clay	8 (3)	
Bryan Trimble Jr	6 (1)	'
Chance Moore		
Dalen Ridgnal	1 (1)	······ ′
Dawson Carper		
Kendle Moore Matthew Lee		
Led Bears in Rebounding	1 (0)	
Donovan Clay	18	1 ⁻
Jonathan Mogbo	7	
Dalen Ridgnal	4	4
Chance Moore	3	
Dawson Carper		
James Graham		
Kendle Moore		······ ′
Double-Figure Rebounding Games Jonathan Mogbo	4	,
Dalen Ridgnal	2	
Chance Moore		
Donovan Clay	7 (5)	(
Dawson Carper		(
Scoring-Rebounding Double-Doub		
Jonathan Mogbo	3	(
Dalen Ridgnal		
Chance Moore Donovan Clay	1 5	······································
Donovan Clay Dawson Carper		
Led Bears in Assists		
Donovan Clay	21	13
Alston Mason	6	(
	4	4
	2	
Matthew Lee		,
Matthew Lee Damien Mayo Jr	2	4
Matthew Lee Damien Mayo Jr Kendle Moore	2	2
Jonathan Mogbo Matthew Lee Damien Mayo Jr Kendle Moore Bryan Trimble Jr	2	2
Matthew Lee Damien Mayo Jr Kendle Moore	2 1	

Misc. Scoring	In Paint MSU-Opp	Off T/O MSU-Opp	2nd Ch. MSU-Opp	Fast Brk MSU-Opp	Bench MSU-Opp	Total MSU-Opp	Best Run
11/9 Missouri S&	kT38-20	16-12	8-6	14 -6	45-20	82 -47	16-0 (+24 to +40)
11/16 at Brigham	Young26-22	15-6	16-16	5-5	37-32	64-66	15-3 (-10 to +2)
11/19 Middle Tenr	nessee 32-20	13-7	7-6	17-6	30-22	75-51	14-2 (+5 to +17)
11/25 vs. UNCW^	28-24	6-15	8-6	10-12	22-29	54-68	6-0 (+2 to +8)
11/26 vs. Ball Sta	te^28-26	15-13	13-4	10-10	26-13	64-67	8-0 (-1 to +7)
11/27 vs. Oakland	ı^36-22	19-4	11-5	8-6	20-16	76-64	18-3 (+0 to +15)
11/30 at UIC*	42-14	14-7	21 -8	14-1	28-9	66-51	11-0 (-9 to +2)
12/3 Bradley*	20-22	5-7	7-6	2-4	17-15	40-58	10-3 (-14 to -7)
12/7 at Saint Ma	ry's18-48	2-9	6-6	2-6	17-16	46-66	12-5 (-8 to -1)
12/10 Purdue For	t Wayne 32-30	14-3	12-7	8-10	10-17	61-65	8-0 (-10 to -2)
12/16 at Oral Rob		11-12	11-8	8-11	55- 8	77-80	24-4 (-23 to -3)
12/18 Central Mic	higan32-22	11-16	15-8	14-6	24-12	79-58	13-0 (+16 to +29)
12/28 at Northern	lowa* 32-36	20 -10	8-10	15-9	32-13	79-67	10-2 (+1 to +9)
1/1 Drake*	22-24	13-13	2-11	10-10	22-3	52-49	7-0 (-1 to +6)
1/4 Evansville*.	46 -26	14-11	19-4	14-19	35-11	85-62	15-5 (+16 to +26)
1/7 at Belmont*	30-26	17-23	11-7	8-6	19-13	61-74	15-5 (-8 to +2)
1/11 at Illinois St	ate*26-26	17-13	19-11	7-3	7-25	66-76	12-3 (-7 to +2)
1/15 Indiana Sta	te*20-34	15-16	16-8	8-6	24-10	64-62	8-2 (+7 to +13)
1/18 at Drake*	22-24	19-11	2-9	5-0	36-7	65-62	14-4 (-13 to -3)
1/21 Southern III	inois* 26-22	11-12	14-10	5-6	28-20	57-61	13-4 (-11 to -2)
1/24 UIC*	34-14	14-13	11-3	19 -1	13-7	63-59	11-0 (-3 to +8)
1/28 at Murray S	tate*						,
2/1 Valparaiso*							
2/5 at Southern	Illinois*						
2/8 Belmont*							
2/12 at Evansvill	e*						
2/15 at Bradley*							
2/18 Northern lo							
2/21 Murray Stat	te*						
2/26 Indiana Sta	te*						
3/2-5 MVC Tourn	ament \$						
	618-540	284-234	228-158	205-141	545-320	1376-1313	

Largest deficits overcome for victory:
14, at Drake (trailed 32-18 with 3:03 left in 1st half)
10, vs. Oakland (trailed 23-13 with 8:39 left in 1st half)
9, at UIC (trailed 11-2 with 14:15 left in 1st half)

Wire-to-wire victories: vs. Missouri S&T, 11/9/22 vs. Evansville, 1/4/23 vs. Indiana State, 1/15/23

Kendle Moore	7-9	7-9
Raphe Ayres	7-2	7-2
Dalen Ridgnal	6-3	6-3
Bryan Trimble Jr		
Damien Mayo Jr	4-2	4-2
Alston Mason	4-5	4-5
James Graham	2-0	2-0
Matthew Lee	1-1	1-1
N.J. Benson	0-1	0-1
Dawson Carper	0-2	0-2
Chance Moore		
First MSU Substitute		
Chance Moore	8	8
N.J. Benson	7	7
Damien Mayo Jr	6	6
Kendle Moore	4	4
Bryan Trimble Jr	44	4
Alston Mason		
James Graham	22	2

Dawson Carper	12	1
Jonathan Mogbo		
Dalen Ridgnal		
Dunks at MSU		
Jonathan Mogbo	21	21
Donovan Clay		
N.J. Benson		
Chance Moore	6	6
Dalen Ridgnal	5	5
James Graham		
Dawson Carper	4	0
Charges Drawn at MSU		
Raphe Ayres	3	3
Alston Mason	3	3
Damien Mayo Jr		
Kendle Moore		
Jonathan Mogbo	2	2
Dawson Carper		
Bryan Trimble Jr	1	1
Donovan Clay	2	0

Donovan Clay2....

2022-23 Starting Lineups

G-G-F-F-C (* - Most recent lineup)	W-L
Mason-Trimble-K.Moore-Clay-Mogbo	3-1
Mayo-Ayres-Graham-Ridgnal-Mogbo	2-0
K.Moore-Ayres-Clay-Ridgnal-Mogbo	2-1
Mayo-Ayres-Clay-Ridgnal-Mogbo	2-1
Lee-Trimble-K.Moore-Clay-Mogbo	1-1
Mason-Ayres-K.Moore-Clay-Mogbo*	1-0
Mason-K.Moore-C.Moore-Clay-Benson	0-1
Mason-Trimble-K.Moore-C.Moore-Clay	0-1
Mayo-K.Moore-Trimble-Clay-Mogbo	0-1
K.Moore-C.Moore-Clay-Ridgnal-Mogbo	
Mason-Trimble-K.Moore-Clay-Carper	



No. of Starting Lineups
2008-0913
2009-105
2010-111
2011-121
2012-1314
2013-14 11
2014-1510
2015-1611
2016-179
2017-189
2018-197
2019-2010
2020-213
2021-22 6

Points	Individual Records	Isiaile Manday, Missaudi Otata ya Madhama I
Ponts Season Soring Average		
Season Scoring Average. 204 Fornis. Career. 992 Fornis Coppened Career. 992 Fornis Career. 993 For		
Points, Opponent Carteer 92		
Points, Opponent Career. 92 Desmond Yates, Michael Francesse (4 games, 23 0.pog) (Doug McDermott 69, 3g) Felid Goal Altempts 24 Doug McDermott, Chergithor was Missourd State, No. 22, 2077 24 Michael DeLoach, Norfolk State vs. Missourd State, No. 22, 2077 25 Michael DeLoach, Norfolk State vs. Missourd State, No. 22, 2077 25 Michael DeLoach, Norfolk State vs. Missourd State, No. 22, 2077 27 27 27 27 27 27 27		
Field Goal Altempts		
Field Goal Attempts		
Field Goal Pet^ (min 5 FG)		
Field Goal Pct^ (min 5 FG)	Field Goal Attempts24	
Field Coal Pct.\taum. Field		
Turillo Da Silva (8-8) Missouri State vs. Birlandy Feb. 10, 2019	F: 110 1B (A/ : 5E0) 1000	
Control Cont	Field Goal Pct. ⁴ (min 5 FG)1.000	
Communication Communicatio		
Seht Tuttle (10-12), Northern lowa vs. Missouri Stale, Peb. 15, 2015 Three-Point FG Att	(: 40.50)	
Three-Point FG 11. Three-Point FG 12. Three-Point FG 12. Three-Point FG 12. Three-Point FG 12. Three-Point FG Pct.*. 1.000 Jow Mortinger (5-5), Clased vs. Missouri State, Nov. 14, 2016 Nathan Schee (5-6), Missouri State, Nov. 14, 2016 Nathan Schee (5-6), Missouri State, vs. Missouri State, Nov. 14, 2016 Nathan Schee (5-6), Missouri State, vs. Missouri State, Nov. 14, 2017 Sah Mosley (5-5), Missouri State vs. Missouri State, Nov. 14, 2017 Sah Mosley (5-5), Missouri State vs. Missouri State, Nov. 12, 2011 Nathan Schee (5-6), Missouri State vs. Missouri State, Nov. 22, 2009 Free Trows Altempts. 21. Devryte Brown, Indiana State vs. Missouri State, 12, 2013 Sap Prim Missouri State vs. Missouri State, Feb. 12, 2015 Gaip Prim Missouri State vs. State vs. Stochem Illinois, Feb. 10, 2010 John Scheman Maletti (1-1), Missouri State vs. Stochem Illinois, Feb. 10, 2010 John Scheman Maletti (1-1), Missouri State vs. Stochem Illinois, Feb. 10, 2010 John Scheman Maletti (1-1), Missouri State vs. Stochem Illinois, Feb. 10, 2010 John Scheman Maletti (1-1), Missouri State vs. Stochem Illinois, Feb. 10, 2010 John Scheman Maletti (1-1), Missouri State vs. Stochem Illinois, Feb. 10, 2010 John Scheman Maletti (1-1), Missouri State vs. Stochem Illinois, Feb. 10, 2010 John Scheman Maletti (1-1), Missouri State vs. Stochem Illinois, Feb. 10, 2010 John Scheman Maletti (1-1), Missouri State vs. Stochem Illinois, Feb. 10, 2010 John Scheman Maletti (1-1), Missouri State vs. Stochem Illinois, Feb. 10, 2010 John Scheman Maletti (1-1), Missouri State vs. Stochem Illinois, Feb. 10, 2011 John Scheman Maletti (1-1), Missouri State vs. Stochem Illinois, Feb. 10, 2016 John Scheman Maletti (1-1), Missouri State vs. Stochem Illinois, Feb. 10, 2016 John Scheman Maletti (1-1), Missouri State vs. Stochem Illinois, Feb. 25, 2015 John Scheman Maletti (1-1), Missouri State vs. Stochem Illinois, Feb. 25, 2015 John Scheman Maletti (1-1), Missouri State, Feb. 25, 2015 John Scheman Maletti (1-1), Missouri State, Feb. 25, 2015	(min. 10 FG)833	
Three-Point FG Att.	TI D: (50	
Three-Point FG Pct.*		, , , , , , , , , , , , , , , , , , , ,
Three-Point FG Pet.* 1,000 Joe Wolfinger (5-5), Citadel vs. Maryland Eastern Shore, Nov. 22, 2009 1,000 Jemins Mailatt (5-5), Missouri State vs. Bridley, Feb. 14, 2021 1,000 1,000 Nathan Scheer (6-5), Missouri State vs. Bridley, Feb. 14, 2021 1,000 1,000 Nathan Scheer (6-5), Missouri State vs. Bridley, Feb. 14, 2021 1,000	Inree-Point FG Att	
James Jame	There a Delicat FO Det A	
Nathan Scheer (5-5). Missouri State, vs. Bouthern Illinois, Dec. 30, 2012		
Sisaih Moseley (5-5), Missouri State vs. Bradley, Feb. 14, 2021		
Free Trrow Attempts		
Gaige Prim. Missouri State vs. Indiana State, Feb. 15, 2022		
Piere Trow Attempts		
Gaige Prim. Missouri State v.s. Indiaina State, Feb. 15, 2022		
Free Triow Pet.	riee inrow Attempts21	
Rebounds Campaign	Free Throw Det A	
Egidijus Mockevious Evansville vs. Missouri State. Jan. 2, 2016		
Offensive Rebounds 11 Josin Cunningham, Bradley vs. Missourf State, 201-18 (b. 50, 31-10g) Rebounds, Season. 166 Alize Johnson, Missourf State, 201-18 (b. 50, 18-10g) Season Rebounding Average 1.31 Alize Johnson, Missourf State, 200-18 (27 Og, 6.2 rpg) Assists. 1.53 Josh Webser, Missourf State, vs. UAPB, Dec. 22, 2018 Assists. 1.5 Josh Webser, Missourf State, vs. UAPB, Dec. 22, 2018 Bisalis 6 District More Medical State, vs. UAPB, Dec. 22, 2018 Blocked Shots. 7.6 Gregory Echenique, Creighton vs. Missourf State, Jan. 22, 2011 Minutes 5.6 Chris Kendrik, Missouri State vs. William Leval, Loye, 10, 10, 10, 10, 10, 10, 10, 10, 10, 10	kepounds, Game21	
Rebounds, Season 196	Offension Debaum I	
Season Rebounding Average		
Rebounds, Career		
Assists		, , , , , , , , , , , , , , , , , , , ,
Turnovers		
Blocked Shots.		
Steats		
Minutes		
Minutes	Steals6	
Points		
Points	Minutes 55	Chris Kendrix, Missouri State vs. Bradley, Feb. 25, 2015 (3ot)
Points	Team Records	
Points, Half.		Missouri State vs. William Woods, Dec. 30, 2018
Fewest Points		
Contral Arkansas vs. Missouri State, Dec. 13, 2008 (1st half)		
Loyola Chicago vs. Missouri State, Jan. 23, 2019 (2nd half) Scoring Margin		
Scoring Margin	T GWGSt T GIRLS, TIGHT	
Field Goals	Scoring Margin +73	
Fewest Field Goals		
Field Goal Attempts		
Stetson vs. Missouri State, Nov. 11, 2018		
Fewest Field Goal Att.	Tiola Coarracompto	
Field Goal Percentage	Fewest Field Goal Att 33	
Field Goal Pct. Half Sato Jacksonville State (17-21), vs. Missouri State, Nov. 13, 2016		
Lowest Field Goal Pct. 192		
Three-Point FG.		
Three-Point FG Att.		
Three-Point FG Pct.+		
Indiana State (11-14) vs. Missouri State, Jan. 19, 2010 (ot)		
Free Throws 33 Missouri State vs. Tulsa, Nov. 16, 2013 Free Throw Attempts 49 Missouri State vs. Tulsa, Nov. 16, 2013 Fewest Free Throw Att 2 Northern lowa vs. Missouri State, Feb. 15, 2015 Free Throw Percentage (min. 5 Att.) 1.000 Missouri State (9-9) vs. Bradley, Feb. 21, 2018 1.000 1.000 Missouri State (7-7) vs. Missouri State, Feb. 5, 2011 1.000 Loycla Chicago (7-7) vs. Missouri State, Feb. 5, 2015 1.000 Missouri State (7-7) vs. Missouri State, Feb. 5, 2015 1.000 Missouri State (7-7) vs. Missouri State, Feb. 14, 2009 1.000 Loycla Chicago (7-7) vs. Missouri State, Feb. 14, 2009 1.001 Liberty (4-15) vs. Missouri State, Feb. 14, 2009 1.002 Liberty (4-15) vs. Missouri State, Nov. 26, 2013 1.003 Missouri State vs. William Woods, Dec. 30, 2018 0.014 Missouri State vs. William Woods, Dec. 30, 2018 0.015 Missouri State vs. Bradley, Jan. 3, 2009 Missouri State vs. Bradley, Jan. 3, 2009 Missouri State vs. Oral Roberts, Dec. 14, 2016 Fewest Rebounds 9 1.002 Missouri State vs. Central Arkansas, Dec. 4, 2010 Mis		
Free Throw Attempts		
Fewest Free Throw Att.		
Free Throw Percentage (min. 5 Att.)		
1.000		
1.000	0 (,	
1.000		
December		
Lowest Free Throw Pct. (min. 10 Att.)		
Total Rebounds 56 Missouri State vs. William Woods, Dec. 30, 2018 Offensive Rebounds 25 Missouri State vs. Bradley, Jan. 3, 2009 Fewest Rebounds 9 Loyola Chicago vs. Missouri State, Jan. 23, 2019 Rebound Margin +32 Missouri State vs. Central Arkansas, Dec. 4, 2010 Assists 24 Missouri State vs. Central Arkansas, Dec. 4, 2010 Missouri State vs. Kennesaw State, Dec. 17, 2011 Missouri State vs. Evangel, Dec. 30, 2021 Turnovers 24 Missouri State vs. Southern Illinois, Feb. 29, 2020 Fewest Turnovers 3 Missouri State vs. Creighton, Jan. 18, 2012 Missouri State vs. Bradley, March 2, 2013 Missouri State vs. Drake, Feb. 24, 2016 Steals 11 Missouri State vs. Drake, Feb. 24, 2016 Steals 14 SEMO vs. Missouri State, Dec. 17, 2016 Missouri State vs. Southern Illinois, Feb. 29, 2020 Fouls 3 Tulsa vs. Missouri State, Nov. 16, 2013 Fewest Fouls 7 Bradley vs. Missouri State, Nov. 16, 2011 Missouri State vs. Missouri State, Feb. 14, 2021 Missouri State vs. Missouri State, Feb. 6, 2010 to Jan. 30, 2011 Consecutive Wins 29 Missouri State, Feb. 6, 2010 to Jan. 30,		
Offensive Rebounds 25 Missouri State vs. Bradley, Jan. 3, 2009 Missouri State vs. Oral Roberts, Dec. 14, 2016 Fewest Rebounds .9 Loyola Chicago vs. Missouri State, Jan. 23, 2019 Rebound Margin +32 Missouri State (51), vs. Avila (19), Nov. 19, 2014 Assists .24 Missouri State vs. Central Arkansas, Dec. 4, 2010 Missouri State vs. Kennesaw State, Dec. 17, 2011 Missouri State vs. Evangel, Dec. 30, 2021 Turnovers .24 Missouri State vs. Southern Illinois, Feb. 29, 2020 Fewest Turnovers .3 Missouri State vs. Creighton, Jan. 18, 2012 Missouri State vs. Bradley, March 2, 2013 Missouri State vs. Bradley, March 2, 2013 Blocked Shots .11 Missouri State vs. Drake, Feb. 24, 2016 Steals .14 Missouri State vs. Southern Illinois, Feb. 29, 2020 Fouls .4 Missouri State, Nov. 16, 2013 Fewest Fouls .7 Bradley vs. Missouri State, Nov. 16, 2011 Missouri State vs. Southern Illinois, Feb. 29, 2020 Fouls .7 Bradley vs. Missouri State, Feb. 14, 2021 Missouri State vs. Missouri State, Feb. 6, 2010 to Jan. 30, 2011 Consecutive Wins .9 Missouri State, Feb. 6, 2010 to Jan. 30, 2011 <		
Fewest Rebounds		
Fewest Rebounds .9 Loyola Chicago vs. Missouri State, Jan. 23, 2019 Rebound Margin +32 Missouri State (51), vs. Avila (19), Nov. 19, 2014 Assists 24 Missouri State vs. Central Arkansas, Dec. 4, 2010	Chonsive resourius23	
Rebound Margin	Fewest Rehounds	
Assists		
Missouri State vs. Kennesaw State, Dec. 17, 2011 Missouri State vs. Evangel, Dec. 30, 2021 Turnovers		
Missouri State vs. Evangel, Dec. 30, 2021	, words	
Turnovers 24 Missouri State vs. Southern Illinois, Feb. 29, 2020 Fewest Turnovers 3 Missouri State vs. Creighton, Jan. 18, 2012 Blocked Shots 11 Missouri State vs. Bradley, March 2, 2013 Steals 14 SEMO vs. Missouri State vs. Drake, Feb. 24, 2016 Steals 14 SEMO vs. Missouri State, Dec. 17, 2016 Missouri State vs. Southern Illinois, Feb. 29, 2020 Missouri State vs. Missouri State, Nov. 16, 2013 Fewest Fouls 7 Bradley vs. Missouri State, Feb. 14, 2021 Missouri State vs. Missouri State vs. Missouri State, Feb. 6, 2010 to Jan. 30, 2011 Consecutive Wins 19 Missouri State, Nov. 16, 2009 to Dec. 7, 2011 Consecutive Conference Wins 22 Missouri State, Feb. 6, 2010 to Jan. 30, 2011 Missouri State, Feb. 6, 2010 to Jan. 30, 2011 Missouri State, Feb. 6, 2010 to Jan. 30, 2011	•	
Fewest Turnovers 3 Missouri State vs. Creighton, Jan. 18, 2012 Blocked Shots 11 Missouri State vs. Drake, Feb. 24, 2013 Steals 14 SEMO vs. Missouri State, Dec. 17, 2016 Missouri State vs. Southern Illinois, Feb. 29, 2020 Fouls 34 Tulsa vs. Missouri State, Nov. 16, 2013 Fewest Fouls 7 Bradley vs. Missouri State, Feb. 14, 2021 Missouri State vs. Missouri State, Feb. 6, 2010 to Jan. 30, 2011 Consecutive Non-Conference Wins 22 Missouri State, Feb. 6, 2010 to Jan. 30, 2011 Missouri State, Feb. 6, 2010 to Jan. 30, 2011 Missouri State, Feb. 6, 2010 to Jan. 30, 2011	Turnovers 24	
Missouri State vs. Bradley, March 2, 2013		
Blocked Shots	1 GWGSt 1411104G15	
Steals 14 SEMO vs. Missouri State, Dec. 17, 2016 Fouls 34 Tulsa vs. Missouri State, Nov. 16, 2013 Fewest Fouls 7 Bradley vs. Missouri State, Feb. 14, 2021 Missouri State vs. Missouri S&T, Nov. 10, 20 Consecutive Wins 19 Missouri State, Feb. 6, 2010 to Jan. 30, 2011 Consecutive Conference Wins 22 Missouri State, Feb. 6, 2010 to Jan. 30, 2011 Missouri State, Feb. 6, 2010 to Jan. 30, 2011 Missouri State, Feb. 6, 2010 to Jan. 30, 2011	Blocked Shots	
Southern Illinois, Feb. 29, 2020		
Fouls 34 Tulsa vs. Missouri State, Nov. 16, 2013 Fewest Fouls 7 Bradley vs. Missouri State, Feb. 14, 2021 Missouri State vs. Missouri S&T, Nov. 10, 20 Consecutive Wins 19 Missouri State, Feb. 6, 2010 to Jan. 30, 2011 Consecutive Non-Conference Wins 22 Missouri State, Nov. 16, 2009 to Dec. 7, 2011 Consecutive Conference Wins 7 Missouri State, Feb. 6, 2010 to Jan. 30, 2011	oleais14	
Fewest Fouls	Equip .	
Consecutive Wins 19 Missouri State, Feb. 6, 2010 to Jan. 30, 2011 Consecutive Non-Conference Wins 22 Missouri State, Nov. 16, 2009 to Dec. 7, 2011 Consecutive Conference Wins 7 Missouri State, Feb. 6, 2010 to Jan. 30, 2011		
Consecutive Non-Conference Wins		
Consecutive Conference Wins		
Consecutive Losses		
	Consecutive Losses4	Missouri State, Jan. 26 to Feb. 1, 2021

+ - Minimum 10 attempts per game and 6 per half.; ^ - Minimum 5 FG, 3 3-pointers and 5 FT made.

Year-by-Year at Great Southern Bank Arena

Year	W-L	Pct.	Attendance	Avg.
2008-09	9-8	.529	121,502	7,147
2009-10	19-2	.905	139,543	6,645
2010-11	16-1	.974	129,118	7,595
2011-12	8-7	.533	105,750	7,050
2012-13	8-7	.533	91,207	6,080
2013-14	14-3	.824	88,690	5,217
2014-15	8-6	.571	74,201	5,300
2015-16	8-7	.533	62,106	4,140
2016-17	11-6	.647	71,161	4,186
2017-18	10-5	.667	67,764	4,518
2018-19	11-4	.733	77,255	5,150
2019-20	11-4	.733	59,144	3,943
2020-21	9-4	.692	15,826	**1,217
2021-22	12-4	.750	59,949	3,747
2022-23	7-3	.700	30,921	3,092
Totals	161-71	.694	1,198,020	

Great Southern Bank Arena Attendance Highs

11,077 vs. Wichita State, Feb. 26, 2011 (W 69-64)
10,881 vs. Arkansas, Nov. 22, 2008 (W 62-57)
10,776 vs. #6 Wichita State, Jan. 11, 2014 (L 69-72, ot)
10,655 vs. Creighton, Jan. 22, 2011 (W 67-66)
10,008 vs. Illinois State, Jan. 1, 2010 (W 68-64)
9,901 vs. Northern Iowa, Jan. 30, 2011 (L 59-60)
9,376 vs. Northern Iowa, Jan. 28, 2012 (W 63-51)
9,134 vs. Evansville, Jan. 11, 2011 (W 65-50)
9,124 vs. #18 Creighton, Jan. 18, 2012 (L 65-66)
9,111 vs. Bradley, Jan. 9, 2010 (W 88-69)
9,101 vs. Creighton, Feb. 6, 2010 (W 70-52)
9,087 vs. #25 UNI, Jan. 30, 2010 (L 54-55)

Great Southern Bank Arena Career Records

Scoring	G	Points	Avg.
Kyle Weems (2008-12)	70	982	14.0
Isiaih Mosley (2019-22)	44	679	15.4
Jarred Dixon (2015-19)	61	630	10.3
Gaige Prim (2019-22)	40	592	14.8
Will Creekmore (2008-11)	50	493	9.9
Alize Johnson (2016-18)	32	476	14.9
Adam Leonard (2009-11)	38	457	12.0
Keandre Cook (2018-20)	30	432	14.4
Ryan Kreklow (2015-19)	60	429	7.2
Jarmar Gulley (2011-12, 13-14)	32	426	13.3
Rebounding	G	Reb	Avg.
Kyle Weems (2008-12)	70	433	6.2
Alize Johnson (2016-18)	32	390	12.2
Obediah Church (2015-18)	51	304	6.0
Gaige Prim (2019-22)	40	281	7.0
Will Creekmore (2008-11)	50	264	5.3

MSU vs. All Oppone	ents at G	Great Southern Bank <i>A</i>	\rena
Air Force	1-0	Md. Eastern Shore	1-0
Alabama A&M	2-0	Middle Tennessee	2-1
Alabama State	2-0	Miss. Valley State	1-0
Arkansas	1-0	Missouri S&T	
Arkansas-Pine Bluff	1-0	Murray State	2-1
Arkansas State	3-0	Nevada	
Auburn	1-0	Norfolk State	
Avila	1-0	North Dakota State	1-1
Bradley	12-4	Northern Iowa	3-10
Brigham Young	0-1	Northwestern State	
UC-Irvine	1-0	Oklahoma State	0-1
Cameron		Old Dominion	
Central Arkansas		Oral Roberts	
Central Michigan	1-0	Pacific	
Chicago State	1-0	Pepperdine	
The Citadel		Philander Smith	
Cleveland State	1-0	Purdue Fort Wayne	0-1
Colorado State		Robert Morris	
Creighton	3-3	Saint Louis	
Drake		San Diego State	
Eastern Illinois		South Dakota State	
Eastern Michigan		Southeast Missouri St	2-2
Emporia State	1-0	Southern Illinois	
Evangel		Southern University	1-0
Evansville	10-4	Stetson	
Fontbonne	1-0	TAMU-Corpus Christi	
Grambling		UIC	
Hampton	2-0	UT-Martin	
Illinois State		Tulsa	
Indiana State		Utah	
IUPUI		Utah State	
Jacksonville		Valparaiso	3-3
Jacksonville State		Western Kentucky	1-0
Kennessaw State		Wichita State	
Liberty		William Jewell	
Little Rock		William Woods	
Louisiana Tech		Wright State	1-0
Loyola Chicago	5-5	Neutral-site records at JQH A	rena:
Malone	1-0	Neutral-site records at JQH A Arkansa St. 0-2; UC Irvine 1-1 Citadel 2-0; Mich. 1-1; UMES 0-2; Middle Tenn. 2-0; Nor.	Eastern folk St. 0-2;

November 9, 2022, Great Southern Bank Arena, Springfield Missouri State 82. Missouri S&T 47

Newcomers Chance Moore and Alston Mason paced Missouri State's scoring with 18 and 13 points, respectively, to help lead the Bears to an 82-47 opening-night win over visiting Missouri S&T here Wednesday.

Fellow MoState newcomer Jonathan Mogbo added 11 points and 7 rebounds with Preseason All-MVC standout Donovan Clay also snagging a game-high 7 boards in the winning cause.

Coach Dana Ford's Bears doubled up the Miners on the glass, out-rebounding the visitors by a 46-23 margin and holding them to just six second-chance points. The Bears also shot 55.2 percent from the field with 11 3-pointers.

Missouri State's wealth of new talent was evident early with Matthew Lee scoring the first points of the season in the opening minute. Fellow transfers Jonathan Mogbo, Kendle Moore and Bryan Trimble Jr. then pitched in buckets before the first media timeout. By halftime, 10 of the 11 players who saw action found the scoring column, and the Bears held a 51-25 lead.

MSU shot 69 percent from the field in the opening 20 minutes and carried that momentum into the second half. Coming out of the first media timeout of the second stanza, five different Bears scored as part of a 16-0 run that pushed the home side ahead 71-31 with 12:37 to go.

Less than three minutes later. Trimble knocked down back-to-back 3-pointers to make it a 77-33 game and provide the Bears with their biggest cushion of the

Missouri S&T was led by Ikenna Okeke and Andrew Young who each contributed 14 points while combining for four of the Miners' five 3-pointers.

Aside from the rebounding advantage, the Bears held Missouri S&T to 30.6 percent from the field (19-of-62), forced 13 turnovers and racked up 6 steals and 5 blocks. Mogbo rejected three shots to lead all players.

Missouri State 82, Missouri S&T 47

Great Southern Bank Arena, Springfield, Mo. (Attendance 3,008)

MISSOURI S&T	FG	3Pt	FT	OR	DR	Reb	PF	Pts.	Α	то	Bk	St	Min
Ryan Parker, f	. 2-4	1-3	0-0	0	0	0	2	5	0	0	1	1	20
Ikenna Okeke, g	5-10	2-3	2-2	2	1	3	2	14	0	2	0	1	21
Julien Smith, g	1-10	0-3	0-0	0	2	2	0	2	1	2	0	1	21
Kaden Froebe, g	. 2-4	0-0	0-0	2	0	2	0	4	3	1	0	1	16
Lovell Williams, g	. 1-8	0-3	0-0	0	3	3	2	2	2	0	1	1	22
Dylan Singleton	1-11	0-2	0-2	1	1	2	1	2	0	3	0	0	21
Kelly Vaughn	. 0-1	0-1	0-0	0	1	1	0	0	1	1	0	0	11
Andrew Ellinghouse	. 0-3	0-1	0-0	0	0	0	1	0	1	1	0	0	13
Michael Appiah Brefo	. 1-2	0-0	0-0	2	2	4	1	2	1	2	2	0	19
Andrew Young	. 5-6	2-3	2-2	1	0	1	2	14	1	0	2	0	20
Micah Johnson	. 1-3	0-0	0-0	0	2	2	0	2	1	1	0	0	16
TEAM				1	2	3	[Deadb	all: 2				
Totals19 Percentages: Field Goal .3			4-6 G .263	9 3, Free	14 Th	23 row .6	11 667.	47	11	13	6	5	200
MISSOURI STATE	FG	3Pt	FT	OR	DR	Reb	PF	Pts.	Α	TO	Bk	St	Min
Jonathan Mogbo, f	. 5-5	0-0	1-1	1	6	7	0	11	1	1	3	1	22
Donovan Clay, f	. 2-3	0-0	0-0	1	6	7	3	4	2	4	0	0	21
Kendle Moore, g	. 3-7	1-3	1-2	1	4	5	0	8	2	2	0	1	21
Bryan Trimble Jr., g	. 3-6	3-6	0-0	0	3	3	0	9	2	1	0	1	24
Matthew Lee, g		0-1	1-2	1	3	4	1	5	4	2	1	1	20
Chance Moore	6-10	3-5	3-4	0	6	6	0	18	0	0	1	0	17
Alston Mason	. 5-6	3-4	0-0	0	1	1	0	13	1	3	0	2	17
Damien Mayo Jr	. 1-4	1-3	1-2	1	1	2	1	4	1	1	0	0	18
Raphe Ayres	. 0-2	0-2	0-0	0	0	0	1	0	0	0	0	0	12
Dalen Ridgnal	. 1-5	0-2	0-0	3	2	5	0	2	1	1	0	0	16
N.J. Benson		0-0	0-0	1	2	3	1	8	0	1	0	0	12
TEAM				2	1	3	[Deadb	all: 4				

Percentages: Field Goal .552, 3-Point FG .423, Free Throw .636.

Halftime: MSU 51, MST 25; Officials: Kelly Self, Owen Shortt, Blanca Burns.

Score by Periods	1st	2nd	Total	
Missouri S&T	25	22	47	
Missouri State	51	31	82	

GAME 2

November 16, 2022, Marriott Center, Provo, Utah Brigham Young 66. Missouri State 64

A jumper off the glass from Dallin Hall with 1.5 seconds to go lifted Brigham Young to a 66-64 win over Missouri State in a game that featured 11 ties and 14 lead changes before 12,587 fans at Marriott Center.

Chance Moore led Missouri State with 18 points and 11 rebounds off the bench while contributing three treys. Bryan Trimble added 11 points with three triples.

Noah Waterman was the leading scorer for BYU (2-1) with 15 points, all on 3-pointers, while Spencer Johnson scored 10.

Missouri State trailed by 10 points with 12:47 to go, falling behind 50-40 on Waterman's fifth trey of the game. But the Bears then exploded for a 15-3 run over the next three-and-a-half minutes to take the lead.

Donovan Clay's layup at the 7:56 mark gave MSU a 55-53 lead. Shortly thereafter, Bryan Trimble Jr.'s free throw gave MSU a 56-53 advantage.

Down the stretch, Trimble's three off the glass with just under three minutes to go gave the Bears a 62-61 lead. The Bears came up with clutch plays from there, none greater than Alston Mason's layup with 7.2 to play that knotted things up

After Hall's key bucket, the Bears had 1.5 seconds for a desperation shot, but couldn't pull off the road upset to fall by two.

MSU finished 24-of-61 (.393) overall, including 7-of-22 (.318) from long range and 9-of-16 (.600) at the line in a violent environment. MSU finished with just 9 turnovers and snagged 6 steals with Lee dishing out a team-high 4 assists.

BYU was 23-of-56 (.411) overall and 9-of-25 (.360) from long range and 11-of-20 .550) at the stripe with a 42-37 rebounding advantage. BYU* blocked 9 shots and matched Missouri State's 16 second-chance points.

In the opening half, there were eight ties and six lead changes with BYU's 7-0 run just before the intermission giving the home side a narrow 36-35 advantage at the midway point.

Chance Moore's 10 points led the Bears, and his streak of seven straight points midway through the opening stanza gave MSU a 30-29 lead with 4:21 to go in the half. But after a Lee jumper gave the Bears a 32-29 advantage, BYU reeled off seven unanswered. Lee ended the half with a banked-in 3-pointer to cut the MSU deficit to 36-35 at the break.

Brigham Young 66, Missouri State 64

Marriott Center, Provo, Utah. (Attendance 12.587)

MISSOURI STATE (1-1) FG	3Pt	FT	OR	DR	Reb	PF	Pts.	Α	то	Bk	St	Min
Jonathan Mogbo, f1-6	0-0	1-4	3	3	6	3	3	1	1	0	2	18
Donovan Clay, f2-5	0-0	4-6	1	4	5	2	8	2	0	0	0	32
Kendle Moore, g 0-3	0-2	0-0	0	3	3	2	0	1	1	0	1	23
Bryan Trimble Jr., g 4-7	3-5	0-0	0	1	1	3	11	1	0	0	0	23
Matthew Lee, g 2-8	1-4	0-0	0	1	1	1	5	4	2	0	0	18
Chance Moore 6-13	3-6	3-3	2	9	11	3	18	1	1	0	0	28
Alston Mason 3-10	0-3	0-0	1	0	1	2	6	1	1	0	1	23
Damien Mayo Jr 1-2	0-1	0-0	0	0	0	0	2	0	0	0	1	5
Dawson Carper 4-5	0-0	1-2	2	4	6	2	9	0	0	1	1	21
Dalen Ridgnal 1-2	0-1	0-0	1	0	1	0	2	0	0	0	0	8
N.J. Benson0-0	0-0	0-0	0	0	0	0	0	0	0	0	0	1
TEAM			1	1	2	[Deadb	all: 2	3			
Totals24-61	7-22	9-15	11	26	37	18	64	11	9	1	6	200

Percentages: Field Goal .393, 3-Point FG .318, Free Throw .600.

BRIGHAM YOUNG (2-1) FG	3Pt	FT	OR	DR	Reb	PF	Pts.	Α	TO	Bk	St	Min
Gideon George, f2-10	0-3	2-4	3	6	9	3	6	1	2	3	0	30
Fousseyni Traore, f 3-5	0-0	0-0	2	3	5	2	6	0	1	1	0	20
Jaxson Robinson, g 2-6	1-4	2-2	0	3	3	2	7	2	3	1	0	29
Rudi Williams, g 2-4	1-2	0-0	0	2	2	1	5	2	3	1	0	21
Spencer Johnson, g 4-7	1-3	1-4	1	3	4	2	10	0	1	0	0	27
Noah Waterman 5-6	5-6	0-0	0	2	2	1	15	0	1	0	0	12
Trey Stewart 0-3	0-1	1-2	1	0	1	1	1	2	0	0	1	12
Atiki Ally Atiki3-7	0-0	1-2	5	6	11	2	7	1	2	2	1	20
Richie Saunders 1-3	1-3	0-0	0	0	0	0	3	1	0	0	0	10
Dallin Hall 1-5	0-3	4-6	0	4	4	2	6	1	0	1	0	19
TEAM			0	1	1	[Deadb	all: 4				
Totals23-56	9-25	11-20	12	30	42	16	66	10	13	9	2	200

Percentages: Field Goal .411, 3-Point FG .360, Free Throw .550.

Halftime: BYU 36, MSU 35; Officials: John Higgins, Bert Smith, Larry Spaulding.

Score by Periods 1st	2nd	Total	
Missouri State35	29	64	
Brigham Young36	30	66	

November 19, 2022, Great Southern Bank Arena, Springfield Missouri State 75. Middle Tennessee 51

Missouri State shot 50 percent from the field and went 12-for-27 from 3-point land for a 75-51 victory over visiting Middle Tennessee.

Chance Moore scored a career-high 19 points off the bench and made his first eight shots before finishing 8-for-9. Alston Mason added 16 with four triples, and Donovan Clay scored 15 with a career-best 9 assists as the Bears dished out 20 helpers on 28 made baskets.

It marked the most assists by a Missouri State player since Gaige Prim handed out 9 dimes vs. Northwestern State on Dec. 19, 2020.

Missouri State took the lead for good during a 14-3 run in the opening minutes, with Mason hitting a pair of 3-pointers and Kendle Moore capping it with another for a 19-8 advantage with 11:26 on the first-half clock.

Chance Moore hit all three of his long balls in a 14-2 MSU run for a 37-20 margin with 1:32 left in the opening half, and Mason beat the halftime buzzer with a layup for a 41-22 Bears advantage at intermission after the home club went 8-for-14 deep and 16-for-28 overall in the opening 20 minutes.

Another Kendle Moore triple put the Bears up by 20 for the first time at 44-24 early in the second half, and Middle Tennessee (2-2) would get no closer than 15 from there as the Bears' lead grew to as many as 29 in the waning minutes.

Missouri State's defense held the Blue Raiders to 34 percent overall and 3-for-19 from long range while grabbing 9 steals and forcing 16 MTSU turnovers. In his 100th career game, Clay had three of those thefts while Kendle Moore, Chance Moore and Dalen Ridgnal nabbed two apiece.

Clay's five rebounds were a team high with nine players grabbing multiple boards, and the Bears made all seven of their free throw attempts.

Missouri State 75, Middle Tennessee 51

Great Southern Bank Arena, Springfield, Mo. (Attendance 3,003)

MIDDLE TENN. (2-2)	FG	3Pt	FT	OR	DR	Reb	PF	Pts.	Α	TO	Bk	St	Min
Tyler Millin, f	1-5	1-3	0-0	1	1	2	2	3	0	0	1	0	15
DeAndre Dishman, f	4-6	0-0	0-0	1	2	3	1	8	1	1	1	1	21
Eli Lawrence, g	2-9	0-4	3-4	1	4	5	1	7	1	1	0	0	26
Teafale Lenard, g	2-4	0-2	2-2	1	3	4	1	6	0	4	1	1	29
Camryn Weston, g	1-1	0-0	3-4	1	3	4	2	5	1	5	0	1	25
Jestin Porter	0-5	0-3	2-4	0	1	1	1	2	0	1	0	0	19
Elias King	6-11	2-4	2-2	2	4	6	1	16	0	2	0	0	28
Tre Green	0-0	0-0	4-5	0	0	0	0	4	0	0	0	0	4
Trevon Smith	0-5	0-3	0-0	0	1	1	0	0	0	0	0	0	14
Christian Fussell	0-0	0-0	0-0	0	0	0	2	0	1	0	0	0	7
Jared Coleman-Jones	0-1	0-0	0-0	1	1	2	1	0	0	2	0	0	12
TEAM				2	0	2	[Deadb	all: 5				
Totals					20	30	12	51	4	16	3	3	200
Percentages: Field Goal .	340, 3	-Point F	FG .158	B, Free	e I hi	ow .	102.						
	.340, 3- FG	-Point F 3Pt	G .158			Reb		Pts.	Α	то	Bk	St	Min
Percentages: Field Goal .	FG							Pts.	A	TO	Bk	St 0	Min 6
Percentages: Field Goal . MISSOURI STATE (2-1)	FG 0-1	3Pt	FT	OR	DR	Reb	PF						
Percentages: Field Goal . MISSOURI STATE (2-1) Jonathan Mogbo, f	FG 0-1 5-11	3Pt 0-0	FT 0-0	OR	DR	Reb 2	PF 0	0	0	1	0	0	6
Percentages: Field Goal . MISSOURI STATE (2-1) Jonathan Mogbo, f Donovan Clay, f	FG 0-1 5-11 5-11	3Pt 0-0 0-1	FT 0-0 5-5	0R 1 0	DR 1 5	Reb 2 5	PF 0 3	0	0	1	0	0	6 34 32
Percentages: Field Goal . MISSOURI STATE (2-1) Jonathan Mogbo, f Donovan Clay, f Alston Mason, g	FG 0-1 5-11 5-11 3-5	3Pt 0-0 0-1 4-7	0-0 5-5 2-2	0 1 0 1	DR 1 5 3	2 5 4	0 3 1	0 15 16	0 9 3	1 3 1	0 0 0	0 3 0	6
Percentages: Field Goal . MISSOURI STATE (2-1) Jonathan Mogbo, f Donovan Clay, f Alston Mason, g Kendle Moore, g	FG 0-1 5-11 5-11 3-5 2-9	0-0 0-1 4-7 3-4	0-0 5-5 2-2 0-0	0R 1 0 1 2	1 5 3 1	2 5 4 3	0 3 1 2	0 15 16 9	0 9 3 1	1 3 1 0	0 0 0 0	0 3 0 2	6 34 32 18
Percentages: Field Goal . MISSOURI STATE (2-1) Jonathan Mogbo, f Donovan Clay, f Alston Mason, g Kendle Moore, g Bryan Trimble Jr., g	FG 0-1 5-11 5-11 3-5 2-9 8-9	0-0 0-1 4-7 3-4 1-8	0-0 5-5 2-2 0-0 0-0	0 1 0 1 2 0	1 5 3 1 2	2 5 4 3 2	0 3 1 2 2	0 15 16 9 5	0 9 3 1 2	1 3 1 0 1	0 0 0 0	0 3 0 2 0	6 34 32 18 25 23
Percentages: Field Goal . MISSOURI STATE (2-1) Jonathan Mogbo, f Donovan Clay, f Alston Mason, g Kendle Moore, g Bryan Trimble Jr., g Chance Moore	FG 0-15-11 3-5 2-9 8-9 2-3	0-0 0-1 4-7 3-4 1-8 3-4	0-0 5-5 2-2 0-0 0-0 0-0	1 0 1 2 0 0	1 5 3 1 2 4	2 5 4 3 2 4	0 3 1 2 2 4	0 15 16 9 5	0 9 3 1 2	1 3 1 0 1 3	0 0 0 0 0	0 3 0 2 0 2	6 34 32 18 25 23 20
Percentages: Field Goal . MISSOURI STATE (2-1) Jonathan Mogbo, f	FG 0-15-115-11 3-5 2-9 8-9 2-3 0-1	3Pt 0-0 0-1 4-7 3-4 1-8 3-4 0-1	0-0 5-5 2-2 0-0 0-0 0-0 0-0	1 0 1 2 0 0	1 5 3 1 2 4 1	2 5 4 3 2 4 1	0 3 1 2 2 4 1	0 15 16 9 5 19 4	0 9 3 1 2 1 2	1 3 1 0 1 3 1	0 0 0 0 0 0	0 3 0 2 0 2	6 34 32 18 25
Percentages: Field Goal . MISSOURI STATE (2-1) Jonathan Mogbo, f	FG 0-15-115-11 3-5 2-9 8-9 2-3 0-1 0-0	3Pt 0-0 0-1 4-7 3-4 1-8 3-4 0-1 0-1	0-0 5-5 2-2 0-0 0-0 0-0 0-0 0-0	1 0 1 2 0 0 0	1 5 3 1 2 4 1 0	2 5 4 3 2 4 1 0	0 3 1 2 2 4 1	0 15 16 9 5 19 4 0	0 9 3 1 2 1 2	1 3 1 0 1 3 1 0	0 0 0 0 0 0	0 3 0 2 0 2 0	6 34 32 18 25 23 20 3
Percentages: Field Goal . MISSOURI STATE (2-1) Jonathan Mogbo, f	FG 0-15-11 3-5 2-9 8-9 2-3 0-1 0-0 1-1	0-0 0-1 4-7 3-4 1-8 3-4 0-1 0-1 0-0	0-0 5-5 2-2 0-0 0-0 0-0 0-0 0-0	0R 1 0 1 2 0 0 0 0 0	1 5 3 1 2 4 1 0	2 5 4 3 2 4 1 0	0 3 1 2 2 4 1 1 0	0 15 16 9 5 19 4 0	0 9 3 1 2 1 2 0	1 3 1 0 1 3 1 0 0	0 0 0 0 0 0	0 3 0 2 0 2 0 0	6 34 32 18 25 23 20 3 2
Percentages: Field Goal . MISSOURI STATE (2-1) Jonathan Mogbo, f	FG 0-15-11 3-5 2-9 8-9 2-3 0-1 0-0 1-1	0-0 0-1 4-7 3-4 1-8 3-4 0-1 0-1 0-0 0-0	0-0 5-5 2-2 0-0 0-0 0-0 0-0 0-0 0-0	0R 1 0 1 2 0 0 0 0 0	1 5 3 1 2 4 1 0 0	2 5 4 3 2 4 1 0 0 2	0 3 1 2 2 4 1 1 0 1	0 15 16 9 5 19 4 0 0	0 9 3 1 2 1 2 0 0	1 3 1 0 1 3 1 0 0	0 0 0 0 0 0 0	0 3 0 2 0 2 0 0 0	6 34 32 18 25 23 20 3 2
Percentages: Field Goal . MISSOURI STATE (2-1) Jonathan Mogbo, f	FG 0-15-11 3-5 2-9 8-9 2-3 0-1 0-0 1-1 1-1	3Pt 0-0 0-1 4-7 3-4 1-8 3-4 0-1 0-1 0-0 1-1	0-0 5-5 2-2 0-0 0-0 0-0 0-0 0-0 0-0 0-0	0R 1 0 1 2 0 0 0 0 0 0 1 1	1 5 3 1 2 4 1 0 0 1 2	2 5 4 3 2 4 1 0 0 2 3	PF 0 3 1 2 2 4 1 1 0 1 1 2 2	0 15 16 9 5 19 4 0 0 2 3	0 9 3 1 2 1 2 0 0 1 1 0	1 3 1 0 1 3 1 0 0 0 0	0 0 0 0 0 0 0 0	0 3 0 2 0 2 0 0 0 0	6 34 32 18 25 23 20 3 2 12

Score by Periods	1St	2na	Iotai	
Middle Tennessee	. 22	29	51	
Missouri State	. 41	34	75	

GAME 4

November 25, 2022, Baha Mar Convention Center, Nassau **UNC Wilmington 68. Missouri State 54**

A key 7-0 run midway through the second half gave UNC Wilmington the game's first double-digit lead, and the momentum swing pushed the Seahawks to a 68-54 win over Missouri State here Friday in the opening round of the Baha Mar Basketball Nassau Championship.

The Bears held a share of the lead all but one minute of the first half but could only convert seven field goals over the game's final 20 minutes to let their early advantage slip away. Still, MoState trimmed an 11-point deficit down to six with 3 minutes, 11 seconds remaining after a pair of technical free throws by Bryan Trimble Jr. made it a 59-53 contest.

But UNCW closed out the game on a 9-1 run, getting a back-breaking three by Donovan Newby that gave his team its biggest lead of the night, 66-53, with 1:43

Trazarien White led UNCW with 16 points and a game-high 11 rebounds, while Jamari Thomas added 13 points, and Newby scored 11.

Kendle Moore was Missouri State's top scorer with 12 points, while Dawson Carper added 10 points off the bench.

Donovan Clay led the Bears in rebounds (6) and assists (3), while Chance Moore finished with 7 points and 6 boards.

On a tough shooting day, the Bears couldn't find their touch from most areas, finishing just 2-of-19 (.105) from 3-point range, 18-for-34 (.529) from the foul line and 17-of-45 (.378) overall from the field. Despite the difficult shooting metrics, the Bears out-rebounded UNCW by a 35-34 margin, allowing just six second-chance

Missouri State trailed 29-28 at the intermission, however its deficit grew to seven before the first media timeout. But coming out of the first break of the second half, Trimble drained a three, and Kendle Moore's running one-hander with just under 15 minutes to go made it a two-point game.

Midway through the final period, Nick Farrar's jumper, Newby's three, and Shykeim Phillips' fast-break bucket capped a 7-0 run by UNCW, giving coach Takayo Siddle's a 54-43 led with just over nine minutes to go.

In the opening half, the Bears held an eight-point advantage midway through the stanza but after Kendle Moore's transition layup gave MSU a 15-7 lead, MSU managed just two field goals over a nine-minute stretch. A corner three from Kendle with five seconds left in the half trimmed UNCW's lead to one at the break.

FG 3Pt FT OR DR Reb PF Pts. A TO Bk St Min

UNC Wilmington 68, Missouri State 54

UNCW (3-3)

Baha Mar Convention Center, Nassau, The Bahamas (Attendance 374)

Trazarien White, f4-12	0-4	8-11	3	8	11	3	16	3	3	1	4	36
Amari Kelly, f 0-1	0-1	2-2	0	1	1	4	2	0	0	1	1	25
Jamarii Thomas, g4-11	0-3	5-6	2	2	4	4	13	3	2	1	1	28
Shykeim Phillips, g 4-9	0-0	0-0	0	3	3	4	8	2	2	0	3	26
Noah Ross, g 0-1	0-1	0-0	0	0	0	1	0	0	0	0	0	7
Eric Van Der Heijden 0-0	0-0	0-0	0	0	0	0	0	1	0	0	0	3
Maleeck Harden-Hayes 4-7	0-0	2-2	2	3	5	1	10	2	2	0	0	25
Nolan Hodge0-0	0-0	0-0	0	0	0	0	0	0	0	0	0	2
Jamahri Harvey 1-3	1-3	0-0	0	1	1	2	3	0	0	0	0	7
Khamari McGriff0-0	0-0	0-0	0	1	1	1	0	0	0	0	0	2
Nick Farrar2-4	1-2	0-0	0	3	3	3	5	2	1	0	0	13
Donovan Newby 4-5	3-4	0-0	0	2	2	0	11	0	1	0	0	26
TEAM			2	1	3		Deadb	all: 2	1			
Totals23-53	5-18	17-21	9	25	34	23	68	13	12	3	9	200
		17-41	,	20	J-T	20	00	10	14		•	200
Percentages: Field Goal .434, 3			-				00	10	12	3	,	200
			B, Free	e Thi		310.	Pts.	A	TO	Bk	-	Min
Percentages: Field Goal .434, 3	-Point	FG .278	B, Free	e Thi	ow .8	310.					-	
Percentages: Field Goal .434, 3 MISSOURI STATE (2-2) FG	-Point 3Pt	FG .278 FT	3, Free	Thi	row .8	910. PF	Pts.	Α	то	Bk	St	Min
Percentages: Field Goal .434, 3 MISSOURI STATE (2-2) FG Jonathan Mogbo, f	3Pt 0-0	FG .278 FT 1-2	8, Free OR 1	DR 4	row .8	310. PF	Pts.	A	TO	Bk	St 1	Min 12
MISSOURI STATE (2-2) FG Jonathan Mogbo, f	3Pt 0-0 0-0	FG .278 FT 1-2 3-4	3, Free OR 1 2	DR 4 4	Reb 5 6	310. PF 2 5	Pts. 3 5	A 0 3	TO 2 2	Bk 0 1	St 1 0	Min 12 28
Percentages: Field Goal .434, 3 MISSOURI STATE (2-2) FG Jonathan Mogbo, f	3Pt 0-0 0-0 0-5	FG .278 FT 1-2 3-4 5-8	3, Free OR 1 2 2	DR 4 4 3	Fow .8	PF 2 5 1	Pts. 3 5 5	A 0 3 2	TO 2 2 3	Bk 0 1 0	\$t 1 0	Min 12 28 28
MISSOURI STATE (2-2) FG Jonathan Mogbo, f	3Pt 0-0 0-0 0-5 1-5	FG .278 FT 1-2 3-4 5-8 1-2	9, Free OR 1 2 2 1	DR 4 4 3 1	Frow .8	2 5 1 0	Pts. 3 5 12	A 0 3 2 0	TO 2 2 3 2	Bk 0 1 0 0	1 0 0	Min 12 28 28 29
Percentages: Field Goal .434, 3 MISSOURI STATE (2-2) FG Jonathan Mogbo, f	3Pt 0-0 0-0 0-5 1-5	FG .278 FT 1-2 3-4 5-8 1-2 2-2	0R 1 2 2 1 0	DR 4 4 3 1 2	Frow .8	2 5 1 0 4	Pts. 3 5 5 12 7	A 0 3 2 0 0	TO 2 2 3 2 1	Bk 0 1 0 0 0 0	1 0 0 1 0	12 28 28 29 23
Percentages: Field Goal .434, 3 MISSOURI STATE (2-2) FG Jonathan Mogbo, f	3Pt 0-0 0-0 0-5 1-5 1-5 0-4	FG .278 FT 1-2 3-4 5-8 1-2 2-2 3-3	0R 1 2 2 1 0 3	4 4 3 1 2 3	Frow .8 Reb 5 6 5 2 2 6	2 5 1 0 4 2	Pts. 3 5 5 12 7	A 0 3 2 0 0 0	TO 2 2 3 2 1 2	0 1 0 0 0	1 0 0 1 0	12 28 28 29 23 26
Percentages: Field Goal .434, 3 MISSOURI STATE (2-2) FG Jonathan Mogbo, f	3Pt 0-0 0-0 0-5 1-5 1-5 0-4 0-0	FG .278 FT 1-2 3-4 5-8 1-2 2-2 3-3 0-2	9, Free OR 1 2 2 1 0 3 0	4 4 3 1 2 3 2	Frow .8 Reb 5 6 5 2 2 6 2	2 5 1 0 4 2	Pts. 3 5 5 12 7 7 0	A 0 3 2 0 0 0	TO 2 2 3 2 1 2 1	Bk 0 1 0 0 0 0 0	1 0 0 1 0 1	12 28 28 29 23 26 15
Percentages: Field Goal .434, 3 MISSOURI STATE (2-2) FG Jonathan Mogbo, f	3Pt 0-0 0-0 0-5 1-5 1-5 0-4 0-0 0-0	FG .278 FT 1-2 3-4 5-8 1-2 2-2 3-3 0-2 0-0	0R 1 2 2 1 0 3 0	4 4 3 1 2 3 2	5 6 5 2 2 6 2	PF 2 5 1 0 4 2 1 0	Pts. 3 5 5 12 7 7 0 0	0 3 2 0 0 0 1	TO 2 2 3 2 1 2 1 0	Bk 0 1 0 0 0 0 0 0 0 0 0 0	\$t 1 0 0 1 0 1 0 0 0	Min 12 28 28 29 23 26 15 2

Percentages: Field Goal .378, 3-Point FG .105, Free Throw .529...

Halftime: UNCW 29, MSU 28; Officials: Landon Brandes, JemelSpearman, Blake Harris. Technical Fouls: Trimble (MSU); Kelly (UNCW); White (UNCW); Harden-Hayes (UNCW).

1 0 1

Totals.......17-45 2-19 18-34 12 23 35 19 54 7 15 2 4 200

Score by Periods	1st	2nd	Total	
UNC Wilmington	29	39	68	
Missouri State	28	26	54	

Deadball: 7

November 26, 2022, Baha Mar Convention Center, Nassau Ball State 67. Missouri State 64

In a wild, roller-coaster second half, Missouri State came up just short against Ball State, falling 67-64, despite a courageous effort in the game's final minute.

With 59 seconds to go, the Bears trailed by 10 and had not made a field goal in 11 minutes. But then something clicked.

Alston Mason's spinning layup at the 54-second mark ended the dry stretch for Missouri State, then Jonathan Mogbo's dunk after a Ball State turnover made it a 66-60 game. The Bears then took the ball away again with Mason snagging a steal and layup with 31 ticks to go.

Donovan Clay then snatched another Bears' steal on the ensuing play, but couldn't capitalize. However, a Ball State traveling call with 16 seconds left in the game gave the Bears the ball back, and this time Clay converted with a put-back off a Mason missed three to make it a 66-64 game.

Needing to foul with just under 10 seconds left, the Bears put 50-percent foul shooter Payton Sparks on the line. Sparks made one of his two charity shots to make it a three-point game and keep MoState in the game on its final possession.

But the final-minute magic ran out on the Springfield team on its final possession of the afternoon. Clay's drive to the rim with two seconds to go certainly drew contact. But with no whistle, the missed layup led to a scrum for the rebound, and ultimately left Kendle Moore with the ball in no-man's land. Unable to get the ball behind the arc to attempt a three, the Bears ran out of time and the clock struck zero in a hard-fought, three-point defeat.

Chance Moore scored 14 points in just under 14 minutes to lead MSU (2-3), while Mason added 12 points.

Sparks led Ball State with 24 points and 12 rebounds, while Jarron Coleman and Demarius Jacobs added 10 points apiece for the Cardinals.

The Bears led by three at the intermission, and held the advantage until the 8-minute mark when Clay's free throw made it a 53-53 game. Ball State then throttled the momentum away, going on a 12-3 run over the next six minutes to lead by nine and then taking a 66-56 lead on a Sparks free throw with 59 seconds left.

In the first half, Missouri State shot 58 percent and connected on 7-of-10 threes to take a 38-35 advantage into the break.

The Bears answered a Ball State 10-0 run midway through the opening stanza with an 8-0 run of their own moments later. Threes by Trimble and Chance Moore preceded a layup by N.J. Benson to push MSU back on top 30-23 with 4:44 to go before the intermission. Later, Moore's back-to-back scores gave the Bears their biggest lead of the half, 38-27, with just under two minute on the clock.

Ball State 67, Missouri State 64

Baha Mar Convention Center, Nassau, The Bahamas (Attendance 368)

MISSOURI STATE (2-3) FG	3Pt	FT	OR	DR	Reb	PF	Pts.	Α	TO	Bk	St	Min
Donovan Clay, f2-6	0-0	1-4	1	5	6	4	5	3	4	0	2	24
Dawson Carper, f 1-4	0-0	1-2	1	2	3	3	3	0	3	0	0	13
Alston Mason, g 4-13	3 2-5	2-2	2	1	3	1	12	2	1	0	1	33
Kendle Moore, g 3-6	2-4	1-2	1	0	1	2	9	1	2	0	2	26
Bryan Trimble Jr., g 3-8	3-8	0-0	0	3	3	5	9	0	0	0	0	22
Chance Moore 4-5	2-2	4-6	0	1	1	0	14	0	0	0	0	14
Jonathan Mogbo 1-1	0-0	0-0	0	0	0	2	2	0	1	2	1	6
Damien Mayo Jr 0-3	0-1	0-0	1	2	3	1	0	1	1	1	2	23
James Graham 0-1	0-0	0-0	0	0	0	2	0	0	0	0	0	7
Dalen Ridgnal 2-3	0-1	0-0	1	3	4	1	4	0	1	0	0	13
N.J. Benson 3-4	0-0	0-0	2	2	4	2	6	0	1	0	0	19
TEAM			2	1	3	[Deadb	all: 5				
=							• •	_		-	-	

•													
BALL STATE (4-2)	FG	3Pt	FT	OR	DR	Reb	PF	Pts.	Α	то	Bk	St	Min
Payton Sparks, c	8-10	1-1	7-13	2	10	12	2	24	2	2	1	2	32
Jarron Coleman, g	4-18	2-7	0-0	2	6	8	0	10	2	2	0	2	35
Demarius Jacobs, g	4-5	1-1	1-1	0	0	0	4	10	3	1	1	1	25
Jaylin Sellers, g	2-7	1-4	2-2	0	2	2	1	7	0	1	0	0	29
Jalen Windham, g	1-3	1-1	0-0	1	1	2	2	3	0	2	0	0	15
Luke Bumbalough	2-3	2-3	2-3	0	1	1	2	8	3	1	0	0	21
Mickey Pearson	1-2	0-0	1-2	1	1	2	2	3	0	2	1	1	26
Basheer Jihad	0-1	0-0	0-0	0	0	0	0	0	1	0	1	0	8
Kaiyem Cleary	1-2	0-1	0-0	0	0	0	0	2	1	1	0	1	9
TEAM				3	2	5	[Deadb	all: 6	2			
Totals	. 23-51	8-18	13-21	9	23	32	13	67	12	14	4	7	200

Percentages: Field Goal .451, 3-Point FG .444, Free Throw .619.

Halftime: MSU 38, BSU 35; Officials: Allen Sutton, Alexander Thompson, Kellen Miliner. Technical Fouls: Ridgnal (MSU), Sparks (BSU).

Score by Periods 1st	2nd	Total	
Missouri State38	26	64	
Ball State35	32	67	

GAME 6

November 27, 2022, Baha Mar Convention Center, Nassau Missouri State 76. Oakland 64

Five Missouri State players scored in double figures, and the Bears shot 56 percent from the field in the second half to dispatch Oakland, 76-64, in the seventh-place game of the Baha Mar Hoops Nassau Championship.

The Bears (3-3), who ran into second-half scoring droughts in their first two games of the tournament, left nothing to risk Sunday. After going into the half tied, 33-33, MSU opened the second stanza on an 18-3 run, forcing two Oakland timeouts and seizing a 15-point lead for the first time on a three from Kendle Moore less than six minutes into the final period.

Missouri State racked up a dozen threes on the afternoon, including four from Bryan Trimble Jr., who reached career trey No. 200 in the win. He finished with a team-high 14 points, while Moore scored 13, and James Graham added a career-high 13 in reserve.

Donovan Clay added 11 points in the win, and Alston Mason scored 10 while sharing the team lead in assists with four. Damien Mayo Jr. and Kendle Moore also dished out four assists apiece as part of a 19-assist game for the maroon side.

With just under eight minutes to play, Graham's dunk sparked another MSU run as Mason tacked on a pair of treys, and Clay racked up two high-percentage shots at the rim to give MSU a 72-51 advantage with 4:46 remaining.

The 10-3 mini-run covered three minutes and put the icing on the cake for the Missouri State victory.

From there, former Bear Keaton Hervey scored Oakland's next 11 points with the game already in hand, giving him a game-high 24 points to lead the Golden Grizzlies (2-6) from the Horizon League.

Missouri State just missed a 50-percent shooting effort, firing 30-of-61 (.492) overall and 12-for-29 (.414) from long range. MSU also owned a 33-28 rebounding advantage.

The Bears collected 36 points in the paint, their most since opening night, and posted 19 points off 14 Oakland turnovers.

Oakland was 23-of-50 (.460) overall, 10-for-25 (.400) from downtown and 8-of-12 (.667) at the line.

In the first half, the Bears got off to a slow start, making just two of their first 11 shots, but finished the opening stanza with some momentum. After trailing 23-13 with 8:39 left in the period, MSU outscored Oakland by a 20-10 margin down the stretch, making 10-of-18 shots in that span, to knot things up, 33-33.

Kendle Moore and Trimble Jr. each scored eight points in the opening half, with Graham burying a pair of key 3-pointers in the final two minutes to stage the comeback.

Missouri State 76, Oakland 64

Baha Mar Convention Center, Nassau, The Bahamas (Attendance 260)

OAKLAND (2-6) FG	3Pt	FT	OR	DR	Reb	PF	Pts.	Α	то	Bk	St	Min
Keaton Hervey, f7-11	5-7	5-6	2	3	5	2	24	0	1	1	0	37
Trey Townsend, f 6-13	0-2	1-4	1	4	5	1	13	3	3	1	0	36
Chris Conway, f2-2	0-0	0-0	1	2	3	1	4	0	1	1	0	17
Rocket Watts, g 0-6	0-4	0-0	0	4	4	0	0	0	0	0	0	19
Jalen Moore, g 3-8	1-4	0-0	0	3	3	2	7	4	5	0	1	35
Lorne Bowman II 0-1	0-1	0-0	0	2	2	0	0	1	0	0	0	5
Will Shepherd 0-1	0-1	0-0	0	0	0	2	0	1	0	0	0	7
Blake Lampman4-5	3-4	2-2	0	2	2	1	13	1	2	0	1	28
Osei Price1-3	1-2	0-0	1	1	2	0	3	0	2	0	1	14
Darius Sherman 0-0	0-0	0-0	0	0	0	0	0	0	0	0	0	2
TEAM			1	1	2	[Deadba	all: 2				

MISSOURI STATE (3-3) FG	3Pt	FI	OR	DΚ	Reb	PF	Pts.	Α	10	Bĸ	St	Min
Jonathan Mogbo, f4-7	0-0	0-0	1	5	6	2	8	2	1	2	2	27
Donovan Clay, f4-6	0-0	3-4	3	4	7	4	11	2	2	0	2	28
Alston Mason, g 4-9	2-6	0-0	0	2	2	2	10	4	2	0	0	34
Kendle Moore, g 5-10	3-6	0-0	1	4	5	2	13	4	1	0	1	27
Bryan Trimble Jr., g 5-13	4-12	0-0	0	2	2	0	14	3	0	0	2	33
Damien Mayo Jr 2-6	0-0	1-1	1	5	6	3	5	4	2	1	0	24
James Graham5-6	3-4	0-0	1	1	2	0	13	0	0	0	0	16
Dawson Carper 1-1	0-0	0-0	0	0	0	1	2	0	0	0	0	2
Dalen Ridgnal 0-1	0-1	0-0	1	0	1	1	0	0	0	0	1	3
N.J. Benson 0-2	0-0	0-2	1	0	1	0	0	0	0	0	0	6
TEAM			1	0	1	[Deadba	all: 2	1			

Percentages: Field Goal .492, 3-Point FG .414, Free Throw .571.

Halftime: MSU 33, OU 33; Officials: Bobby Bissant III, Chuck McCoy, Mike Fieldbinder.

Totals......30-61 12-29 4-7 10 23 33 15 76 19

Score by Periods 1st	2nd	Total	
Oakland 33	31	64	
Missouri State33	43	76	

November 30, 2022, Credit Union 1 Arena, Chicago, III. Missouri State 66. UIC 51

Missouri State got 17 points apiece Donovan Clay and Chance Moore, dominated the glass and used a solid defensive effort to turn back home standing UIC, 66-51, in the Missouri Valley Conference opener for both clubs.

The win marked head coach Dana Ford's 22nd conference road victory during his tenure at MoState, the most by any Valley team in that span.

The Bears racked up 11 steals, 10 blocks and out-rebounded the Flames by a 50-40 margin to overcome a rough shooting effort. But with wins on The Valley road appraising so high, Ford says the sweet taste of victory goes well at the end of a long road trip.

The Bears scored 42 points in the paint and registered 14 points on fast break situations to keep the home club at arm's length most of the second half.

UIC was led by Jace Carter's 15 points, while Jalen Jackson scored 14. Toby Okani also had a game-high 12 rebounds for the league newcomers.

MSU was supported with a 9-point, 10-rebound effort from Jonathan Mogbo, while N.J. Benson matched his season high with 8 points.

The Bears extended their six-point halftime lead to double figures right after the intermission, getting a transition bucket from Mogbo and a layup from Chance Moore to lead 36-26. Later, a Clay-led 6-0 run quieted the home crowd after UIC had trimmed MSU's lead to seven. Clay's dunk with 10:28 remaining in the game capped the stretch and extended the Bears' lead to 50-37.

By the seven-minute mark, Mogbo's close-range finish gave the Bears a 55-39 lead, which was its most to that point. Only Kendle Moore's final layup of the night put the visitors up by a greater margin at 17.

The Bears were 27-of-73 (.370) overall from the field, 6-for-23 (.261) from long range and 6-of-13 (.462) at the line with just 8 turnovers and 14 assists.

UIC was held to 30.2 percent on 16-of-53 field goal attempts. The Flames were also 7-of-21 (.333) from distance and 12-of-19 (.632) at the line with 15 turnovers.

Missouri State also converted its 19 offensive rebounds into 21 second-chance points on the night. It marked the first-ever November conference game in program history.

In the opening half, the home club made four of its first seven shots, while the Bears had trouble finding their mark. But after working through an early 11-2 deficit, Missouri State embarked on an impressive 11-0 outburst in the span of two minutes to capture the lead and never looked back.

Benson had four points on the decisive run, while Clay had seven, and the Bears wouldn't trail again, leading by as many as seven before the breaker after Clay's layup at the 5:52 mark.

Missouri State 66, UIC 51

Credit Union 1 Arena, Chicago, III. (Attendance 1,174)

MISSOURI STATE (4-3) FG	3Pt	FT	OR	DR	Reb	PF	Pts.	Α	то	Bk	St	Min
Jonathan Mogbo, f 3-9	0-0	3-6	5	5	10	0	9	0	0	2	2	17
Donovan Clay, f 8-14	0-1	1-2	2	7	9	3	17	7	4	3	3	33
Alston Mason, g 0-2	0-2	0-0	0	0	0	1	0	0	0	0	2	11
Kendle Moore, g2-8	0-2	2-2	0	2	2	4	6	1	2	0	2	18
Bryan Trimble Jr., g 2-10	2-6	0-0	0	2	2	2	6	1	1	0	0	33
Chance Moore7-11	3-5	0-3	0	4	4	1	17	1	0	1	0	24
Damien Mayo Jr 0-8	0-3	0-0	4	1	5	3	0	1	0	1	0	24
James Graham 1-5	1-4	0-0	2	1	3	0	3	1	0	2	1	24
Dalen Ridgnal0-0	0-0	0-0	0	0	0	0	0	0	0	0	0	1
N.J. Benson 4-6	0-0	0-0	3	5	8	3	8	2	1	1	1	15
TEAM			3	4	7	[Deadb	all: 3				
Totals27-73 Percentages: Field Goal .370, 3			19 Free	31 Th	50 row 4	17 162	66	14	8	10	11	200
3												
UIC (5-3) FG	3Pt	FT			Reb		Pts.	Α	то	Bk	St	Min
-							Pts.	A	TO	Bk	St 0	Min 19
UIC (5-3) FG	3Pt	FT	OR	DR	Reb	PF						
UIC (5-3) FG Cameron Fens, c0-0	3Pt 0-0	FT 2-2	OR	DR 3	Reb 3	PF	2	0	1	1	0	19
UIC (5-3) FG Cameron Fens, c 0-0 Jace Carter, g 6-14	3Pt 0-0 3-8	FT 2-2 0-2	OR 0 1	3 3	Reb 3 4	PF 1 1	2 15	0	1 2	1	0	19 34
UIC (5-3) FG Cameron Fens, c	3Pt 0-0 3-8 1-2	2-2 0-2 5-8	0 1 0	3 3 4	3 4 4	1 1 1	2 15 14	0 0 0	1 2 0	1 0 1	0 1 2	19 34 36
UIC (5-3) FG Cameron Fens, c 0-0 Jace Carter, g 6-14 Jalen Jackson, g 4-8 Tre Anderson, g 1-11	3Pt 0-0 3-8 1-2 1-6	2-2 0-2 5-8 4-4	0 1 0 1	3 3 4 3	3 4 4 4	PF 1 1 1 1	2 15 14 7	0 0 0 4	1 2 0 4	1 0 1 0	0 1 2 0	19 34 36 30
UIC (5-3) FG Cameron Fens, c 0-0 Jace Carter, g 6-14 Jalen Jackson, g 4-8 Tre Anderson, g 1-11 Toby Okani, g 2-9	3Pt 0-0 3-8 1-2 1-6 0-0	2-2 0-2 5-8 4-4 0-0	0 1 0 1 3	3 3 4 3 9	3 4 4 4 4 12	1 1 1 1 2	2 15 14 7 4	0 0 0 4 3	1 2 0 4 5	1 0 1 0 2	0 1 2 0 0	19 34 36 30 35
UIC (5-3) FG Cameron Fens, c 0-0 Jace Carter, g 6-14 Jalen Jackson, g 4-8 Tre Anderson, g 1-11 Toby Okani, g 2-9 Steven Clay 0-1	3Pt 0-0 3-8 1-2 1-6 0-0 0-0	2-2 0-2 5-8 4-4 0-0 0-0	0 1 0 1 3 0	3 3 4 3 9 0	3 4 4 4 12 0	1 1 1 1 2 1	2 15 14 7 4 0	0 0 0 4 3 0	1 2 0 4 5	1 0 1 0 2	0 1 2 0 0	19 34 36 30 35 3
UIC (5-3) FG Cameron Fens, c 0-0 Jace Carter, g 6-14 Jalen Jackson, g 4-8 Tre Anderson, g 1-11 Toby Okani, g 2-9 Steven Clay 0-1 Christian Jones 2-6	3Pt 0-0 3-8 1-2 1-6 0-0 0-0 1-1	2-2 0-2 5-8 4-4 0-0 0-0 1-3	0 1 0 1 3 0 1	3 3 4 3 9 0 2	3 4 4 4 12 0 3	1 1 1 1 2 1 2	2 15 14 7 4 0 6	0 0 0 4 3 0 3	1 2 0 4 5 0	1 0 1 0 2 0	0 1 2 0 0 0	19 34 36 30 35 3 22
UIC (5-3) FG Cameron Fens, c 0-0 Jace Carter, g 6-14 Jalen Jackson, g 4-8 Tre Anderson, g 1-11 Toby Okani, g 2-9 Steven Clay 0-1 Christian Jones 2-6 Griffin Yaklich 0-1	3Pt 0-0 3-8 1-2 1-6 0-0 0-0 1-1 0-1	2-2 0-2 5-8 4-4 0-0 0-0 1-3 0-0	0 1 0 1 3 0 1 0	3 3 4 3 9 0 2	3 4 4 4 12 0 3 1	1 1 1 1 2 1 2 0	2 15 14 7 4 0 6	0 0 0 4 3 0 3	1 2 0 4 5 0 1	1 0 1 0 2 0 1 0	0 1 2 0 0 0 0	19 34 36 30 35 3 22 3
UIC (5-3) FG Cameron Fens, c 0-0 Jace Carter, g 6-14 Jalen Jackson, g 4-8 Tre Anderson, g 1-11 Toby Okani, g 2-9 Steven Clay 0-1 Christian Jones 2-6 Griffin Yaklich 0-1 Jaden Brownell 0-0	3Pt 0-0 3-8 1-2 1-6 0-0 0-0 1-1 0-1 0-0	2-2 0-2 5-8 4-4 0-0 0-0 1-3 0-0 0-0	0 1 0 1 3 0 1 0	3 3 4 3 9 0 2 1 2	3 4 4 4 12 0 3 1 2	1 1 1 1 2 1 2 0 1	2 15 14 7 4 0 6 0	0 0 0 4 3 0 3 0	1 2 0 4 5 0 1 0	1 0 1 0 2 0 1 0	0 1 2 0 0 0 0 0	19 34 36 30 35 3 22 3 4

10 30 40 13 51 11 15

3 200

Percentages: Field Goal .302, 3-Point FG .333, Free Throw .632.

Halftime: MSU 32, UIC 26; Officials: Kelly Self, Roland Simmons, Eric Lowe.

Score by Periods	1st	2nd	Total	
Missouri State	. 32	34	66	
UIC	. 26	25	51	

GAME 8

December 3, 2022, Great Southern Bank Arena, Springfield **Bradley 58. Missouri State 40**

In its long-awaited return to Great Southern Bank Arena on Saturday, Missouri State ran into a determined Bradley squad and couldn't seem to gain a foothold against the more-experienced Braves in a 58-40 MVC setback.

The Bears shot just 31.4 percent from the field but made up for it early with several key defensive stands and solid rebounding. The game was tied, 8-8, eight minutes in, before the visitors ultimately used the three ball to gain separation and take a low-scoring 26-18 lead into the intermission.

Jonathan Mogbo, who had a dunk for the first points of the game, led the home side with five points in the opening stanza. Bradley's only two treys of the opening period came in the final four minutes with Christian Davis and Connor Hickman giving the Braves (6-3, 2-0 MVC) an 11-point lead at the 2:32 mark with back-to-

Bradley went to all-conference post Rienk Mast early and often in the second half as the 6-foot-9 junior accounted for six of the Braves' first eight points of the final period and pushed them up 34-22 with his hook shot at the 17-minute mark.

Missouri State seemed to steady its ship shortly thereafter as Kendle Moore and Bryan Trimble Jr. hit back-to-back 3-pointers to get the Bears back within 36-28. At the midway point, Moore's steal and layup preceded a layup by Dawson Carper that cut MSU's deficit to 39-32.

But Bradley would bury five 3-pointers in the next seven minutes to take away any momentum the Bears had. By the time, the dust settled, Bradley finished out a 19-4 run with Hickman's second triple of the evening, giving the Braves their largest lead of the night, 58-36.

Alston Mason scored Missouri State's final four points to trim the game's final

Coming off a four-game, nine-day road swing, Missouri State finished 16-of-51 from the field, 2-of-15 (.133) from long range and 6-of-11 (.545) at the line with 13

Bradley out-rebounded the Bears by a 22-12 margin in the second half and 39-27 overall.

Mast was the game's only double-figure scorer with 15 points on 6-of-11 from the field, while Malevy Leons tallied 8 points and 10 boards for the visitors.

Kendle Moore and N.J. Benson led Missouri State with 7 points apiece, while Donovan Clay's 6 rebounds was tops among all Bears.

Missouri State, which swept Bradley each of the past two seasons, snagged 10 steals for the second game in a row.

Bradley 58, Missouri State 40

Great Southern Bank Arena, Springfield, Mo. (Attendance 3,582)

BRADLEY (6-3)	FG	3Pt	FT	OR	DR	Reb	PF	Pts.	Α	TO	Bk	St	Min
Malevy Leons, f	3-11	0-5	2-2	4	6	10	2	8	0	1	3	3	36
Darius Hannah, f	2-4	0-0	0-0	1	1	2	4	4	0	3	0	1	15
Rienk Mast, f	6-11	1-2	2-2	1	5	6	3	15	2	2	2	0	25
Connor Hickman, g	3-8	2-5	0-0	2	5	7	2	8	9	3	0	1	35
Duke Deen, g	2-6	2-5	0-0	0	5	5	4	6	2	1	0	1	26
James Weathers	0-0	0-0	0-0	0	1	1	0	0	0	2	0	0	9
Christian Davis	3-4	2-3	0-0	1	2	3	1	8	0	0	0	1	18
Ville Tahvanainen	4-8	1-4	0-0	0	3	3	0	9	2	2	1	0	33
Connor Linke	0-0	0-0	0-0	0	0	0	0	0	0	1	0	1	3
TEAM				0	2	2	[Deadb	all: 0	1			
Totals	23-52	8-24	4-4	9	30	39	16	58	15	16	6	8	200
Percentages: Field Goa	ıl .442, 3	-Point F	G .333	, Free	e Th	row 1	.000						

MISSOURI STATE (4-4)	FG	3Pt	FT	OR	DR	Reb	PF	Pts.	Α	то	Bk	St	Min
Jonathan Mogbo, f	2-4	0-0	1-2	1	3	4	1	5	0	0	0	1	15
Donovan Clay, f	2-5	0-0	0-2	0	6	6	3	4	1	2	2	0	20
Kendle Moore, g	2-8	1-4	2-2	0	1	1	1	7	1	2	0	2	25
Damien Mayo Jr., g	2-3	0-0	0-0	1	2	3	1	4	1	0	0	1	21
Bryan Trimble Jr., g	2-8	1-6	0-0	0	2	2	0	5	0	0	0	0	23
Chance Moore	0-7	0-2	0-1	1	2	3	1	0	0	3	0	2	18
Alston Mason	1-5	0-1	2-2	0	0	0	0	4	2	3	0	1	17
Raphe Ayres	0-1	0-1	0-0	1	2	3	1	0	0	0	0	2	10
James Graham	1-3	0-1	0-0	0	0	0	1	2	0	1	1	1	23
Dawson Carper	1-2	0-0	0-0	1	0	1	0	2	0	0	0	0	8
Dalen Ridgnal	0-1	0-0	0-0	0	0	0	1	0	0	0	0	0	1
N.J. Benson	3-4	0-0	1-2	1	1	2	1	7	0	0	0	0	19
TEAM				1	1	2	[Deadba	all: 3	2			

Percentages: Field Goal .314, 3-Point FG .133, Free Throw .545.

Halftime: BU 26, MSU 18; Officials: Bret Smith, Ervin Wilson, Jeff Mallham.

Score by Periods	1st	2nd	Total	
Bradley	26	32	58	
Missouri State	18	22	40	

December 7, 2022, University Credit Union Pav., Moraga, Calif. Saint Mary's 66. Missouri State 46

Missouri State trailed Saint Mary's by five at the midway point and showed the defensive intensity it needed to stay in the game early. But the home-standing Gaels outscored the visitors by 15 in the second half and used a physical inside presence to gain separation down the stretch in a 66-46 road loss.

Saint Mary's collected 48 points in the paint and shot 51 percent from the field while outscoring Missouri State by a 29-15 margin over the last 14 minutes.

Alston Mason and Chance Moore led MSU's scoring efforts with 12 points apiece, both accounting for two 3-pointers.

It marked the Bears second trip to Moraga in as many seasons to take on the nationally-prominent Gaels squad.

The Bears used a scrappy defensive effort to stay within 26-21 in the first half, getting within one point of the lead on three occasions. But after a layup from Donovan Clay opened up the second half, SMC went on a 7-0 run to lead by double figures for the first time, 33-23, and forced a Bears timeout with 16:44 remaining.

Back-to-back MSU 3-pointers by Chance Moore and Mason brought the visitors back within 37-31, at the 14:27 mark, but that was as close as the Bears would get. Saint Mary's allowed MSU just two field goals over the next eight minutes – a three by James Graham and a transition bucket by Dawson Carper – while the Gaels' lead ballooned to 18.

Mitchell Saxen was part of the SMC size that gave the Bears fits. He made 7-of-10 shots in the first half and finished with 19 points. The Gaels' other big man Alex Ducas scored 9 points, all in the second half, to contribute to the inside threat by the home club.

The Bears were out-rebounded, 31-26, but allowed just 6 second-chance points on the evening with the Gaels collecting just five offensive caroms.

MSU finished 17-of-47 (.362) overall from the field, while converting 7-of-20 (.350) from long range and 5-of-10 (.500) at the foul line with 13 turnovers. MSU also had just 6 second-chance points and racked up 5 blocked shots.

In the first half, SMC led 12-4 just four minutes into the game, but MSU unreeled a 12-5 run over the next six minutes to close the gap to 17-16 after back-to-back buckets from Donovan Clay. With less than three minutes to go in the period and MSU trailing 22-19, Clay hit the deck on a jumper from the right-side, but with no call, the Gaels found an easy layup on the other end by Logan Johnson to extend their advantage to five. The clubs traded buckets from there to give the home side a five-point lead at the break.

Clay and Carper led the Bears with 6 rebounds apiece on the night, while Dalen Ridgnal snagged 5 boards.

Saint Mary's 66, Missouri State 46

University Credit Union Pavilion, Moraga, Calif. (Attendance 2,860)

MISSOURI STATE (4-5) FG	3Pt	FT	OR	DR	Reb	PF	Pts.	Α	то	Bk	St	Min
Donovan Clay, f3-9	1-3	0-0	2	4	6	2	7	1	3	1	1	32
Dawson Carper, f 1-5	0-0	2-4	2	4	6	2	4	0	2	3	0	22
Alston Mason, g 5-8	2-2	0-0	0	0	0	2	12	2	3	0	1	22
Kendle Moore, g2-7	1-3	1-2	0	2	2	2	6	0	2	0	0	28
Bryan Trimble Jr., g 0-2	0-2	0-0	0	1	1	1	0	0	0	0	1	23
Chance Moore 4-9	2-5	2-4	0	3	3	1	12	1	0	0	0	23
Damien Mayo Jr 1-2	0-1	0-0	0	0	0	1	2	0	0	0	0	11
Raphe Ayres 0-1	0-1	0-0	0	0	0	0	0	0	0	0	0	4
James Graham 1-2	1-2	0-0	0	2	2	2	3	0	0	0	0	18
Dalen Ridgnal0-1	0-1	0-0	0	5	5	1	0	0	0	0	0	9
N.J. Benson 0-1	0-0	0-0	0	1	1	1	0	0	1	1	0	8
TEAM			0	0	0	[Deadba	II: 5	2			
Totals 17-47		• .•	4	22	26	15	46	4	13	5	3	200
Percentages: Field Goal .362, 3	8-Point	FG .350	, Free	e Th	row .	500.						
SAINT MARY'S (7-3) FG	3Pt	FT	OR	DR	Reb	PF	Pts.	Α	TO	Bk	St	Min
Kyle Bowen, f 1-5	1-2	0-0	2	6	8	1	3	1	1	1	0	30
Mitchell Saxen, c 8-13	0-1	3-7	1	5	6	3	19	1	0	2	2	36
Logan Johnson, 3-7	0-0	0-0	0	3	3	2	6	3	3	0	0	26
Aidan Mahaney, g6-11	1-2	0-0	0	4	4	0	13	2	0	0	2	34
Alex Ducas, g 3-6	1-3	2-2	0	3	3	1	9	0	1	0	1	30
Harry Wessels 2-2	0-0	0-0	1	1	2	0	4	0	0	0	0	4
Augustas Marciulioni 3-5	1-2	1-1	0	1	1	1	8	2	1	0	0	17
Joshua Jefferson 1-1	0-0	0-0	1	0	1	0	2	0	0	0	0	4
Joshua Jefferson 1-1 Chris Howell 0-2	. –	0-0 0-0	1	0	1 1	0 1	2	0	0	0	0	4 10
*	0-0	0 0		•	-	-	_	-	-	-	-	
Chris Howell 0-2	0-0 0-1	0-0	0	1	1	1	0	0	0	0	0	10

Percentages: Field Goal .509, 3-Point FG .333, Free Throw .600.

Halftime: SMC 26, MSU 21; Officials: Scott Brown, Glen Mayberry, Michael Greenstein.

Score by Periods 1st	2nd	Total
Missouri State21	25	46
Saint Mary's26	40	66

GAME 10

December 10, 2022, Great Southern Bank Arena, Springfield Purdue Fort Wayne 65. Missouri State 61

Missouri State's steal and fast-break dunk by Chance Moore with 1:58 to go tied the game and erased what was once a 10-point second-half deficit against visiting Purdue Fort Wayne. But the Mastodons outscored the Bears 8-4 in the final two minutes, including 4-of-6 free throws, to steal a 65-61 victory.

The Bears were led by 23 points and 6 rebounds by Chance Moore in his first collegiate start, while Alston Mason scored 14 and dished out 3 assists. Donovan Clay also pitched in 6 rebounds and 3 assists for MSU.

MoState also broke a school record for 3-point field goal attempts with 41, the fifth most in Missouri Valley Conference history.

Meanwhile, the Bears held PFW to 5-of-19 (.263) from downtown after the Mastodons came in averaging 10.6 threes per game.

After trailing by one at the half, the Bears came out the second half with quick buckets from Mason and Clay to tie things up, 33-33. But the visitors responded with their best surge of the night, reeling off 10 unanswered points over the next three minutes to lead 43-33, the largest margin of the night for either team.

MSU responded immediately with James Graham hitting a triple off the bench ahead of Mason's first of two treys. Chance Moore's runner at the 12-minute mark closed MSU's gap to 43-41 and set the pace for a back-and-forth ending.

Down the stretch, Moore took over for the Bears and used a layup and four free throws to bookend a 3-pointer by Dalen Ridgnal, which ultimately knotted things up, 50-50, at the 7:39 mark.

MSU would throttle control back from there with Mason hitting a step-back jumper and then another clutch triple that gave the Bears a 55-52 advantage with just under five minutes on the clock. PFW then got a controversial three-shot foul opportunity on its next possession as Jarred Godfrey tied it up with three makes, and then gave the Mastodons the lead with another bucket before the media break.

But Chance Moore's fast-break dunk with 1:58 to go tied the score for the eighth and final time as the sophomore threw down his fourth slam of the game in making it a 57-57 contest.

In crunch time, Godfrey scored again before Ra Kpedi's dunk gave the visitors a four-point cushion. Then with 35 seconds to go, Clay went to the line a chance to pull the Bears closer. But he missed the front end of the one-and-one, which forced MoState to foul.

In the first half, the Bears pushed ahead by eight after Chance Moore's third dunk of the half made it 27-19 with just over five minutes left in the period. MSU cooled off to the tune of 1-of-8 field goals in a critical stretch before the intermission, while the Mastodons ended the period on an 11-2 run to lead 30-29 at the midway point.

Purdue Fort Wayne 65, Missouri State 61

Great Southern Bank Arena, Springfield, Mo. (Attendance 3,887)

PURDUE FT. WAYNE (7-4)FG	3Pt	FT	OR	DR	Reb	PF	Pts.	Α	то	Bk	St	Min
Bobby Planutis, f2-5	1-4	0-0	0	2	2	0	5	2	1		0	30
Ra Kpedi, f 4-7	0-0	0-2	7	7	14	2	8	0	4	0	0	30
Jarred Godfrey, g 5-13	2-4	5-7	0	7	7	1	17	4	1	0	1	35
Damian Chong Qui, g 3-7	0-1	0-0	0	1	1	0	6	2	1	0	1	32
Deonte Billups, g 3-9	2-7	4-5	0	2	2	1	12	1	1	1	0	27
Johnathan DeJurnett 2-2	0-0	0-0	0	2	2	2	4	0	0	0	0	5
JoJo Peterson2-3	0-0	1-2	1	3	4	3	5	0	1	0	1	11
Quinton Morton-Rober 1-2	0-1	0-0	0	0	0	1	2	2	4	0	0	10
Anthony Roberts2-4	0-2	0-0	0	3	3	0	4	0	0	0	0	15
Eric Mulder 1-1	0-0	0-0	2	1	3	1	2	0	0	0	0	5
TEAM			0	1	1	[Deadb	all: 3				
Totals25-53	5-19	10-16	10	29	39	11	65	11	13	1	3	200
Percentages: Field Goal .472, 3	-Point	FG .263	, Free	e Th	ow .6	325.						
MISSOURI STATE (4-6) FG	3Pt	FT	OR	DR	Reb	PF	Pts.	Α	то	Bk	St	Min
Donovan Clay, f2-6												
	0-4	0-1	3	3	6	1	4	3	3	0	3	33
Chance Moore, g 9-15	0-4 1-6	0-1 4-5	3	3 5	6	1 4	4 23	3	3		3	33 30
Chance Moore, g 9-15 Alston Mason, g 6-14			-	-	-			-	-	0	-	
	1-6	4-5	1	5	6	4	23	1	1	0	1	30
Alston Mason, g 6-14	1-6 2-9	4-5 0-0	1	5	6	4	23 14	1	1	0 0	1	30 36
Alston Mason, g 6-14 Kendle Moore, g 3-5	1-6 2-9 1-2	4-5 0-0 0-0	1 1 1	5 2 2	6 3 3	4 4 1	23 14 7	1 3 0	1 0 1	0 0 0 0	1 3 1	30 36 20
Alston Mason, g	1-6 2-9 1-2 1-8	4-5 0-0 0-0 0-0	1 1 1 0	5 2 2 2	6 3 3 2	4 4 1 1	23 14 7 3	1 3 0 3	1 0 1 0	0 0 0 0	1 3 1 0	30 36 20 21
Alston Mason, g	1-6 2-9 1-2 1-8 0-1	4-5 0-0 0-0 0-0 0-0	1 1 1 0 0	5 2 2 2 0	6 3 3 2 0	4 4 1 1 0	23 14 7 3 0	1 3 0 3 0	1 0 1 0 0	0 0 0 0 0	1 3 1 0 0	30 36 20 21 3
Alston Mason, g	1-6 2-9 1-2 1-8 0-1 1-6	4-5 0-0 0-0 0-0 0-0 0-0	1 1 1 0 0	5 2 2 2 0 3	6 3 3 2 0 4	4 4 1 1 0 2	23 14 7 3 0 3	1 3 0 3 0 0	1 0 1 0 0 2	0 0 0 0 0 0	1 3 1 0 0	30 36 20 21 3 30
Alston Mason, g. 6-14 Kendle Moore, g. 3-5 Bryan Trimble Jr. g. 1-8 Damien Mayo Jr. 0-1 James Graham 1-7 Dalen Ridgnal 2-6	1-6 2-9 1-2 1-8 0-1 1-6 1-5	4-5 0-0 0-0 0-0 0-0 0-0 0-2	1 1 1 0 0 1 1	5 2 2 2 0 3 3	6 3 3 2 0 4 4	4 4 1 1 0 2 1 0	23 14 7 3 0 3 5	1 3 0 3 0 0 0	1 0 1 0 0 2	0 0 0 0 0 0	1 3 1 0 0 1	30 36 20 21 3 30 17

Percentages: Field Goal .397, 3-Point FG .171, Free Throw .400.

Halftime: PFW 30, MSU 29; Officials: Owen Short, Roland Simmons, Jeff Campbell.

Score by Periods	1st	2nd	Total	
Purdue Fort Wayne	. 30	35	65	
Missouri State	. 29	32	61	

December 16, 2022, Mabee Center, Tulsa, Okla. Oral Roberts 80. Missouri State 77

Down by 23 points with just under 16 minutes to go, Missouri State used a young rotation that never left the floor and eventually took the lead with 94 seconds to go. But home standing Oral Roberts narrowly beat the shot clock on a game-winning dunk with 19 seconds remaining to steal an 80-77 victory.

Jonathan Mogbo led the Bears with a career-high 14 points. His two free throws with 49 seconds remaining got the Bears back within 78-77 before the Golden Eagles ran a give-and-go play to 7-foot-5 Connor Vanover for the dunk as the shot clock expired. Damien Mayo Jr.'s desperation three for MSU from the left wing as time expired was on-line but came up just short in the final moments of an otherwise uplifting stretch for the MoState.

In addition to Mogbo's effort down the stretch, Dalen Ridgnal (13) and Raphe Ayres (10) also tallied career highs for the Bears as part of their second-half resurgence. James Graham and Damien Mayo Jr. each added 9 points as part of the "youth movement" MSU used over the last 16 minutes.

Mayo's layup with 94 seconds to play broke a 73-73 tie and gave the Bears their only lead of the night. ORU (9-3) responded with a 5-0 run on a layup from Kareem Thompson and a traditional three-point play from Patrick Mwamba at the one-minute mark that gave the home side a three-point lead heading down the stretch

Mogbo's two free throws at the 49-second mark trimmed the deficit to one, but MSU couldn't close out what would have tied a school record for the largest deficit overcome for victory.

Missouri State had its best offensive effort since opening night, converting 28-of-52 field goal attempts for 53.8 percent, while matching a season-high with 12 triples, including three apiece by James Graham and Ridgnal.

In the first half, ORU made 8 of its first 9 shots and ended the stanza at 69 percent from the field with three players in double figures while capitalizing on a chilling foul discrepancy to lead 45-32 at the midway point.

Chance Moore's 8 points in the first half led Missouri State as he was one of seven Bears to hit a 3-pointer on the night and joined Graham and Ridgnal with multiple treys.

MSU outscored the home side by a 45-35 margin in the second half with the Bears racking up a season-high 55 bench points to ORU's 8. Missouri State also owned a 30-26 rebounding advantage, allowing just 8 second-chance points.

The Golden Eagles finished 29-of-52 (.558) from the field, 6-of-18 (.333) from distance and 16-of-25 (.640) at the stripe with MSU whistled for 20 fouls.

Oral Roberts 80, Missouri State 77

Mabee Center, Tulsa, Okla. (Attendance 4,692)

MISSOURI STATE (4-7) FG	3Pt	FT	OR	DR	Reb	PF	Pts.	Α	TO	Bk	St	Min
Donovan Clay, f1-1	0-0	0-0	0	4	4	1	2	4	1	0	0	20
N.J. Benson, f 1-1	0-0	0-2	0	1	1	1	2	0	1	0	0	13
Chance Moore, g3-6	2-3	0-0	1	1	2	2	8	1	2	1	1	18
Alston Mason, g 2-5	1-3	0-0	0	0	0	1	5	1	1	0	0	15
Kendle Moore, g2-7	1-6	0-0	1	1	2	3	5	2	2	0	1	19
Jonathan Mogbo6-7	0-0	2-3	2	5	7	3	14	4	1	0	0	27
Damien Mayo Jr 4-8	1-2	0-0	1	1	2	2	9	1	0	0	0	22
Raphe Ayres 3-5	1-3	3-3	0	1	1	2	10	1	1	0	1	17
James Graham 3-4	3-4	0-0	1	2	3	1	9	0	1	0	0	25
Dalen Ridgnal3-8	3-7	4-4	2	5	7	4	13	0	1	0	2	24
TEAM			0	1	1	[Deadba	all: 1	1			
Totals 28-52	12-28	9-12	8	22	30	20	77	14	12	1	5	200
Percentages: Field Goal .538, 3	3-Point	FG .429	, Free	Th	row .ī	750.						
ORAL ROBERTS (9-3) FG	3Pt	FT	OR	DR	Reb	PF	Pts.	Α	то	Bk	St	Min
Connor Vanover, f 5-8	1-1	8-9	4	4	8	1	19	1	0	0	0	27
Kareem Thompson, g 3-7												
rarcon monpoon, g o-r	0-3	0-0	0	4	4	3	6	5	2	0	0	32
Max Abmas, g 9-16		0-0 3-4	0	4	4 3	3	6 23	5 1	2	0	0	32 40
	2-6		-				-		_	-	-	40
Max Abmas, g	2-6 2-2	3-4	0	3	3	2	23	1	0	0	0	
Max Abmas, g	2-6 2-2 1-6	3-4 2-2	0	3	3	2	23 14	1	0	0	0	40 34
Max Abmas, g	2-6 2-2 1-6 0-0	3-4 2-2 1-7	0 0	3 3 1	3 3 1	2 0 1	23 14 10	1 3 1	0 2 2	0 0	0 2 2	40 34 30
Max Abmas, g	2-6 2-2 1-6 0-0	3-4 2-2 1-7 1-2	0 0 0 1	3 3 1 0	3 3 1	2 0 1 0	23 14 10 5	1 3 1 0	0 2 2 0	0 0 0 1	0 2 2 0	40 34 30 10

Percentages: Field Goal .558, 3-Point FG .333, Free Throw .643.

Halftime: ORU 45, MSU 32; Officials: Nathan Bemis, Shane Staggs, Rhett Lamoreaux.

Totals......29-52 6-18 16-25 6 18 24 11 80 13 8

Score by Periods 1s	st	2nd	Total	
Missouri State	32	45	77	
Oral Roberts4	15	35	80	

GAME 12

December 18, 2022, Great Southern Bank Arena, Springfield Missouri State 79, Central Michigan 58

All ten players who saw action for Missouri State landed in the scoring column as the Bears dispatched visiting Central Michigan, 79-58.

Dalen Ridgnal scored 16 points and snagged a game-high 8 rebounds in his first MSU start, while Jonathan Mogbo and James Graham added 12 points apiece for the winning side, which shot an even 50-percent from the field and trashed a four-game losing skid.

It was the first career starts for Graham as well as third-year squadman Raphe Ayres, who finished with 7 points, while the rest of the new-look starting lineup included Damien Mayo Jr., Mogbo and Ridgnal. Mayo tallied 8 points and dished out 4 assists to help the winning cause.

Missouri State built off a 10-point halftime lead with a 10-2 surge in the first four minutes of the second half to extend its lead to 18. Near the midway point in the half, the Bears used a 13-0 run over a three-minute stint to stretch their lead from 16 to 29. Kendle Moore started the rally before three straight 3-pointers by Graham and Alston Mason ahead of a pair of free throws from Donovan Clay made it a 66-37 game.

Graham's final 3-pointer of the night made it a 76-44 game with 4:26 to go – Missouri State's largest lead of the night – to put the contest out of reach.

The Bears held Central Michigan to 36.4 percent from the field on 20-of-55 attempts, 7-of-22 (.318) from 3-point range and 11-of-15 (.733) at the line. CMU scored six of its 10 second-half field goals in the last five minutes of the game.

Reggie Bass scored a game-high 18 points for the Chippewas, while Brian Taylor scored 12 for the visitors.

MSU posted its second-straight 50-percent shooting game, racking 26-of-52 field goals, while dropping in 10-of-26 (.385) 3-pointers and 17-of-26 (.664) at the stripe. The Bears also out-rebounded CMU by a 41-26 margin, their second-largest margin of the season, to go with 15 second-chance points.

Led by 3 rejections from Mogbo, the Bears also blocked 8 shots, while dishing out 18 assists, including 4 apiece from Mayo and Clay.

In the first half, a Ridgnal-led 10-0 run midway through the opening stanza catapulted the Bears to a 26-20 lead and swelled to a 12-point advantage just before the half. Ridgnal finished the half with 16 points and 6 rebounds to lead MSU's efforts, while marking the most points by a MoState player in a half this season.

Missouri State 79, Central Michigan 58

Great Southern Bank Arena, Springfield, Mo. (Attendance 2,020)

CENTRAL MICH. (4-7) FG	3Pt	FT	OR	DR	Reb	PF	Pts.	Α	то	Bk	St	Min
Ola Ajiboye, f3-3	0-0	0-0	2	0	2	4	6	0	1	2	0	26
Miroslav Stafl, f1-3	1-1	0-0	0	1	1	5	3	0	1	1	0	14
Brian Taylor, g 6-15	0-3	0-0	2	2	4	3	12	1	2	0	3	33
Reggie Bass, g 4-13	4-10	6-8	0	1	1	2	18	2	4	1	1	37
Jesse Zarzuela, g2-10	1-6	2-2	1	1	2	2	7	4	3	0	1	31
Carrington McCaskill 0-1	0-0	0-0	0	2	2	0	0	0	0	0	0	7
Markus Harding 0-1	0-0	3-4	3	0	3	3	3	1	1	1	0	15
Nicolas Pavrette 3-5	0-0	0-1	1	3	4	1	6	0	0	2	0	15
Max Majerle 1-4	1-2	0-0	0	2	2	0	3	0	1	0	0	22
TEAM			3	2	5	[Deadba	all: 3				

MISSOURI STATE (5-7)	FG	3Pt	FT	OR	DR	Reb	PF	Pts.	Α	TO	Bk	St	Min
Jonathan Mogbo, f	4-7	0-0	4-6	0	7	7	2	12	3	4	3	4	26
James Graham, f	4-7	4-7	0-0	1	1	2	2	12	1	1	2	0	34
Dalen Ridgnal, f6	-16	3-10	1-1	2	6	8	3	16	0	2	1	0	29
Damien Mayo Jr., g	3-4	1-2	1-5	1	2	3	3	8	4	3	2	1	31
Raphe Ayres, g	2-2	1-1	2-3	1	1	2	0	7	1	0	0	0	18
Chance Moore	2-5	0-3	2-4	1	4	5	1	6	3	0	0	0	16
Alston Mason	1-2	1-1	0-0	0	1	1	0	3	0	0	0	0	3
Kendle Moore	1-3	0-2	2-2	1	0	1	0	4	2	1	0	0	18
Donovan Clay	3-5	0-0	3-3	1	2	3	4	9	4	4	0	0	18
N.J. Benson	0-1	0-0	2-2	1	1	2	1	2	0	0	0	0	7
TEAM				6	1	7		Deadb	all: 4	1			
Totals26	-52	10-26	17-26	15	26	41	16	79	18	16	8	5	200

Percentages: Field Goal .500, 3-Point FG .385, Free Throw .654.

Halftime: MSU 40, CMU 30; Officials: Antinio Petty, Jeb Hartness, K.B. Burdett Jr.

Score by Periods	1St	2na	iotai	
Central Michigan	30	28	58	
Missouri State	40	39	79	

December 28, 2022, McLeod Center, Cedar Falls, Iowa Missouri State 79. Northern Iowa 67

Missouri State got 24 points and 11 rebounds from Dalen Ridgnal and shot 55 percent from the field to dominate home-standing Northern Iowa, 79-67.

The Bears (6-7, 2-1 MVC) also got double-figure scoring efforts from Kendle Moore with 15 points, Chance Moore and Damien Mayo Jr. with 13 apiece, and Jonathan Mogbo with 10 points and 4 assists.

The Panthers saw their two-game win streak end with Bowen Born scoring a team-high 21 points, while Tytan Anderson scored 15 points and snagged 6 boards

The Bears extended an 11-point halftime lead with a three from Ridgnal and a layup from Mogbo that ultimately led to a quick timeout by the Panthers. Less than five minutes later, Mogbo forced another UNI timeout on back-to-back layups that pushed the Bears up 55-37 with just under 12 minutes to play.

The Bears burned a timeout with 9:45 to go, but after the timeout, Ridgnal lit up two more 3-pointers to give MSU its biggest lead of the night, 64-42, and matched that on a steal and dunk by Donovan Clay with 3:08 remaining that made it 76-54.

Down the stretch, the Panthers were active in the back court and racked up three of their six steals in the game in the final three minutes to chip away and use a 9-0 run to make it 76-63 inside two minutes.

But the Bears weathered the storm with Kendle Moore and Ridgnal hitting clutch free throws to put the win on ice.

It marked MSU's 23rd MVC road win of the Dana Ford era and the 750th win for the Missouri State program since the move to Division I status in 1982-83.

Missouri State hit the 50-percent mark for the third straight game, making 29-of-53 (.547) shots overall and burying 11-of-24 (.458) from long range. The Bears were also 10-of-14 (.714) from the line with 14 assists and 9 steals.

UNI finished 26-of-55 (.473) overall, 6-of-21 (.286) from downtown and 9-of-14 (.643) at the stripe. The Panthers out-rebounded the Bears by a narrow 30-29 margin and committed 15 turnovers.

In the first half, both teams shot 60 percent from the field, but Kendle Moore's 11 points and no second-chance points for the Panthers led to a 40-29 Bears advantage at the midway point. Missouri State turned a four-point advantage into a nine-point lead late in the opening half with a 10-2 run that started with a three by Kendle Moore and ended with five points from Chance Moore.

Coming out of an MSU timeout with 2:39 to go in the half, MSU exploded for another 7-0 outburst to push ahead by 14, its largest of the stanza. An alley-oop dunk to Ridgnal kicked off the outburst before Mayo scored from close range, and Kendle Moore's third trey of the half made it a 40-26 contest.

Born, who came into the night leading the league in scoring, ended the first half with a contested three from the right wing to make it a 40-29 contest at the half.

MISSOURI STATE (6-7) FG 3Pt FT OR DR Reb PF Pts. A TO Bk St Min

Missouri State 79, Northern Iowa 67

McLeod Center, Cedar Falls, Iowa (Attendance 4,123)

Jonathan Mogbo, f	5-9	0-0	0-0	1	2	3	3	10	4	2	0	1	26
James Graham, f	0-0	0-0	0-0	0	0	0	0	0	0	0	0	0	9
Dalen Ridgnal, f	8-13	5-9	3-4	4	7	11	4	24	1	1	1	1	35
Damien Mayo Jr., g	6-7	1-1	0-2	0	3	3	1	13	3	2	1	2	36
Raphe Ayres, g	0-1	0-0	0-0	0	5	5	0	0	1	0	0	1	15
Chance Moore	5-10	2-6	1-2	0	1	1	1	13	0	2	3	1	24
Kendle Moore	4-10	3-7	4-4	0	1	1	2	15	1	1	0	1	29
Donovan Clay	1-3	0-1	2-2	1	3	4	1	4	4	2	1	2	26
TEAM				0	1	1	[Deadb	all: 1	1			
Totals	29-53	11-24	10-14	6	23	29	12	79	14	11	6	9	200
Percentages: Field Goal .	547, 3	-Point I	FG .458	B, Free	e Th	row .	714.						
LINII (E O)	FG	3Pt	ET	0.0	DD	Reb	DE	Pts.	Α	то	Bk	04	Min
UNI (5-8)	FG	JPI	FT	UR	אט	Ken	PF	rıs.	А	10	DK	οι	IVIIII
Michael Duax, f		0-3	0-1	1	4	5	5	10		2	0	0	34
	. 5-12												
Michael Duax, f	.5-12	0-3	0-1	1	4	5	5	10	2	2	0	0	34
Michael Duax, f	.5-12 2-3 1-4	0-3 0-1	0-1 0-0	1	4 5	5	5 1	10	2 2	2	0	0	34 16
Michael Duax, f	. 5-12 2-3 1-4 . 7-12	0-3 0-1 0-3	0-1 0-0 0-0	1 0 0	4 5 1	5 5 1	5 1 3	10 4 2	2 2 3	2 1 4	0 0	0 0 3	34 16 30
Michael Duax, f	. 5-12 2-3 1-4 . 7-12 5-9	0-3 0-1 0-3 5-8	0-1 0-0 0-0 4-5	1 0 0	4 5 1	5 5 1	5 1 3 0	10 4 2 23	2 2 3 1	2 1 4 3	0 0 0 0	0 0 3 1	34 16 30 34
Michael Duax, f	. 5-12 2-3 1-4 . 7-12 5-9 3-6	0-3 0-1 0-3 5-8 0-1	0-1 0-0 0-0 4-5 5-6	1 0 0 0 2	4 5 1 1 4	5 5 1 1 6	5 1 3 0 1	10 4 2 23 15	2 2 3 1	2 1 4 3 0	0 0 0 0	0 0 3 1	34 16 30 34 36
Michael Duax, f	. 5-12 2-3 1-4 . 7-12 5-9 3-6 1-1	0-3 0-1 0-3 5-8 0-1 0-0	0-1 0-0 0-0 4-5 5-6 0-2	1 0 0 0 2 3	4 5 1 1 4 1	5 5 1 1 6 4	5 1 3 0 1	10 4 2 23 15 6	2 2 3 1 1 2	2 1 4 3 0 1	0 0 0 0 1	0 0 3 1 1 0	34 16 30 34 36 20
Michael Duax, f	. 5-12 2-3 1-4 . 7-12 5-9 3-6 1-1	0-3 0-1 0-3 5-8 0-1 0-0 0-0	0-1 0-0 0-0 4-5 5-6 0-2 0-0	1 0 0 0 2 3 0	4 5 1 1 4 1 0	5 5 1 1 6 4 0	5 1 3 0 1 0	10 4 2 23 15 6 2	2 2 3 1 1 2 0	2 1 4 3 0 1 0	0 0 0 0 1 0	0 0 3 1 1 0 0	34 16 30 34 36 20
Michael Duax, f	. 5-12 2-3 1-4 . 7-12 5-9 3-6 1-1 0-4	0-3 0-1 0-3 5-8 0-1 0-0 0-0 0-3	0-1 0-0 0-0 4-5 5-6 0-2 0-0	1 0 0 0 2 3 0	4 5 1 1 4 1 0 0	5 5 1 1 6 4 0	5 1 3 0 1 0 0	10 4 2 23 15 6 2	2 2 3 1 1 2 0	2 1 4 3 0 1 0 0	0 0 0 0 1 0 0	0 0 3 1 1 0 0	34 16 30 34 36 20 1
Michael Duax, f	.5-12 2-3 1-4 .7-12 5-9 3-6 1-1 0-4 0-0	0-3 0-1 0-3 5-8 0-1 0-0 0-0 0-3 0-0	0-1 0-0 0-0 4-5 5-6 0-2 0-0 0-0	1 0 0 0 2 3 0 1	4 5 1 1 4 1 0 0	5 5 1 1 6 4 0 1	5 1 3 0 1 0 0 1 0	10 4 2 23 15 6 2 0	2 2 3 1 1 2 0 0	2 1 4 3 0 1 0 0 0	0 0 0 0 1 0 0 0	0 0 3 1 1 0 0 1	34 16 30 34 36 20 1 16

Percentages: Field Goal .473, 3-Point FG .286, Free Throw .643.

Halftime: MSU 40, UNI 29; Officials: Ray Natili, Kipp Kissinger, Brooks Wells.

Totals.......26-55 6-21 9-14 9 21 30 13 67 11 15

1 6 200

Score by Periods 1st	2nd	Total	
Missouri State40	39	79	
Northern Iowa29	38	67	

GAME 14

January 1, 2023, Great Southern Bank Arena, Springfield Missouri State 52. Drake 49

Donovan Clay scored three points in the final 77 seconds and finished with a team-high 15 points on the afternoon to lift Missouri State to a 52-49 home win over visiting Drake.

Clay's jumper with 1:07 to go erased Drake's narrow one-point lead, and pushed the Bears ahead 50-49. That score held until Clay attacked the rim with 21 seconds left in the game and got fouled before making one-of-two at the line.

Missouri State's defense then stepped up big, forcing the Bulldogs (11-4, 2-2) to miss their last four field goal attempts of the night, while Jonathan Mogo's free throw with 3.8 seconds remaining pushed the home club up by its final winning margin of three.

Mogbo's defensive rebound off a miss from Sardaar Calhoun moments earlier was his eighth of the game, matching Clay for team-high rebounding honors, and was one of the biggest caroms of the ball game.

It took nearly four minutes to sort out the game's final three seconds, but in the end, Drake's Roman Penn lost the ball in the corner, and the Bears secured their third straight victory.

Kendle Moore joined Clay in double figures for Missouri State with 13 points off the bench, while Chance Moore scored 9. Clay also dished out a team-high 5 assists. blocked 4 shots and eclipsed 1.000 career points in the victory.

Drake was led by Tucker DeVries with 20 points, while D.J. Wilkins scored 11, and Darnell Brodie snagged a game-high 13 rebounds.

The Bears shot an even 40 percent from the field (20-of-50) overall and 8-of-24 (.333) from distance, including three triples by Chance Moore. MSU was 4-of-9 at the line (.444), while matching DU on the glass, 35-35.

Drake finished 20-of-57 (.351) overall, 5-of-13 (.385) from downtown and 4-of-8 (.500) at the line with 10 turnovers. The Bulldogs secured 11 second-chance points off 10 offensive rebounds, compared to MSU's 2 second-chance points.

The victory marked Missouri State's third in the last four meetings with Drake. The teams will square off again in Des Moines on Jan. 18.

In the first half, the Bears took it to the Valley preseason favorites from the jump, pushing ahead by seven early on a steal and dunk by Dalen Ridgnal. Chance Moore's first 3-pointer of the day then pushed MSU up 17-7 to give the home club a double-figure lead for the first time.

Drake would cut the Bears' lead to four on two occasions before the break, but in both instances, MSU had an answer. Clay's driving layup ended an 0-for-6 stretch for the home club with six minutes left in the stanza and started a 5-0 mini-run. Later, Chance Moore's second triple of the period and Clay's late layup pushed MoState ahead 30-21. DeVries' jumper at the buzzer got the Bulldogs back within 30-23 at the midway point.

Missouri State 52. Drake 49

Great Southern Bank Arena, Springfield, Mo. (Attendance 2,836)

DRAKE (11-4) FG	3Pt	FT	OR	DR	Reb	PF	Pts.	Α	то	Bk	St	Min
Darnell Brodie, f2-6	0-0	1-4	5	8	13	1	5	0	1	1	1	30
D.J. Wilkins, g 4-4	3-3	0-0	0	2	2	2	11	1	1	0	1	32
Roman Penn, g 3-10	0-1	0-0	0	2	2	3	6	8	4	1	3	32
Garrett Sturtz, g2-7	0-1	0-0	0	4	4	1	4	2	0	0	0	27
Tucker DeVries, g 9-21	2-4	0-0	1	3	4	0	20	0	1	0	0	38
Conor Enright 0-2	0-1	0-0	0	2	2	1	0	1	1	0	1	13
Okay Djamgouz0-0	0-0	0-0	0	0	0	0	0	0	0	0	0	1
Sardaar Calhoun 0-6	0-2	2-2	2	2	4	0	2	0	2	0	1	17
Eric Northweather 0-1	0-1	1-2	0	2	2	1	1	0	0	0	1	10
TEAM			2	0	2	[Deadb	all: 3				
Totals20-57	5-13	4-8	10	25	35	9	49	12	10	2	8	200
Percentages: Field Goal .351,	3-Point	FG .385	5, Free	e Th	row .	500.						
Percentages: Field Goal .351, MISSOURI STATE (7-7) FG		FG .385 FT			row . Reb		Pts.	Α	то	Bk	St	Min
	3Pt						Pts.	A	TO	Bk	St 4	Min 30
MISSOURI STATE (7-7) FG	3Pt 0-0	FT	OR	DR	Reb	PF						
MISSOURI STATE (7-7) FG Jonathan Mogbo, f 3-6	3Pt 0-0 0-1	FT 1-5	OR 2	DR 6	Reb 8	PF 3	7	2	3	2	4	30
MISSOURI STATE (7-7) FG Jonathan Mogbo, f	3Pt 0-0 0-1 2-5	FT 1-5 1-2	OR 2 3	6 5	Reb 8 8	PF 3 1	7	2 5	3	2 4	4	30 35
MISSOURI STATE (7-7) FG Jonathan Mogbo, f	3Pt 0-0 0-1 2-5 0-3	1-5 1-2 0-0	2 3 0	6 5 4	8 8 4	3 1 3	7 15 8	2 5 0	3 3 0	2 4 1	4 0 1	30 35 36
MISSOURI STATE (7-7) FG Jonathan Mogbo, f	3Pt 0-0 0-1 2-5 0-3 0-1	1-5 1-2 0-0 0-0	2 3 0 1	6 5 4 3	8 8 4 4	3 1 3 1	7 15 8 0	2 5 0	3 3 0 0	2 4 1 0	4 0 1 0	30 35 36 32
MISSOURI STATE (7-7) FG	3Pt 0-0 0-1 2-5 0-3 0-1 3-7	1-5 1-2 0-0 0-0 0-0	2 3 0 1	6 5 4 3 0	8 8 4 4 1	3 1 3 1 0	7 15 8 0	2 5 0 1	3 3 0 0	2 4 1 0	4 0 1 0 0	30 35 36 32 8
MISSOURI STATE (7-7) FG Jonathan Mogbo, f	3Pt 0-0 0-1 2-5 0-3 0-1 3-7 0-0	1-5 1-2 0-0 0-0 0-0 0-0	2 3 0 1 1 0	6 5 4 3 0 5	8 8 4 4 1 5	3 1 3 1 0 2	7 15 8 0 0 9	2 5 0 1 0	3 3 0 0 0 3	2 4 1 0 0	4 0 1 0 0	30 35 36 32 8 27
MISSOURI STATE (7-7) F0	3Pt 0-0 0-1 2-5 0-3 0-1 3-7 0-0 3-7	1-5 1-2 0-0 0-0 0-0 0-0 0-0	2 3 0 1 1 0 0	6 5 4 3 0 5	8 8 4 4 1 5	3 1 3 1 0 2 0 1	7 15 8 0 0 9	2 5 0 1 0 0 0	3 3 0 0 0 3 0	2 4 1 0 0 0	4 0 1 0 0 0	30 35 36 32 8 27 2

Percentages: Field Goal .400, 3-Point FG .333, Free Throw .444.

Halftime: MSU 30, DU 23; Officials: Gary Maxwell, Gerry Pollard, Antinio Petty.

Score by Periods	1st	2nd	Total	
Drake	. 23	26	49	
Missouri State	. 30	22	52	

January 4, 2023, Great Southern Bank Arena, Springfield Missouri State 85. Evansville 62

Missouri State had four players score in double figures, including a double-double from Jonathan Mogbo, to score an 85-62 conference win over visiting Evansville, extending the Bears' win streak to four in a row.

Mogbo's 14 points and 10 rebounds marked his first Division I double-double, while Chance Moore poured in a team-high 19 points on five 3-pointers. Missouri State (8-7, 4-1 MVC) also got 17 points and 9 boards from Donovan Clay, while Dalen Ridgnal added 14 points and 9 rebounds in a wire-to-wire MSU victory.

Evansville got a game-high 22 points from Marvin Coleman and 18 points from Kenny Strawbridge in the third straight Valley loss for the Aces.

Missouri State took a double-figure lead less than eight minutes into the game, using an 8-0 surge to push ahead 22-10 at the 11:47 mark of the first half. Chance Moore, Damien Mayo Jr., Clay and Ridgnal each score baskets in the run.

Later in the half, a Clay-led 6-0 mini-run gave MoState a 39-23 lead just before the intermission, their largest of the period for the home side.

The Bears, however, put things out of reach in the second half. A free throw from freshman N.J. Benson, who scored a season-high 9 points, at the 15:49 mark gave the home side a 47-27 lead for its first 20-point lead.

After Evansville cut its deficit to 16, the Bears turned to Moore who scored eight points as part of a 15-5 Missouri State run over the next four-and-a-half minutes. Ridgnal also had four points during that stretch that culminated in a 66-40 lead for MoState with 9:23 to play.

The Bears would match that 26-point advantage twice more before the final horn and cruised to their fifth home victory of the season.

Clay led all players with 6 assists, marking the sixth straight game he has led Missouri State in that category. Mogbo was equally strong in filling the box score with a game-high and season-high 5 steals.

For the ball game, MSU finished 32-of-65 (.492) from the field, 9-of-23 (.381) from distance and 12-of-18 (.667) at the line with a 41-24 rebounding margin – their largest since opening night. As a team, the Bears racked up 15 assists and 11 steals on the night.

Evansville was a respectable 23-of-47 (.489) from the field and 6-of-10 (.600) from distance, while converting 10-of-18 (.556) free throws with 16 turnovers. Yacine Toumi snagged 4 of the visitors' 11 steals on the night with Coleman racking up 8 rebounds and 4 assists for the Aces.

The victory marks the second time in three seasons the Bears have started 4-1 in Valley play under Dana Ford, who earned his 80th win at Missouri State in the contest.

EC 204 ET OD DD Dob DE Dto A TO Dk St Min

Missouri State 85, Evansville 62

EVANCVILLE (4.42)

Great Southern Bank Arena, Springfield, Mo. (Attendance 2,567)

EVANSVILLE (4-12) FG	3Pt	FI	OR	DR	Reb	PF	Pts.	Α	10	BK	St	Min
Yacine Toumi, f 3-8	0-0	0-2	2	4	6	2	6	1	6	1	4	35
Sekou Kalle, f 1-3	0-0	0-0	0	1	1	1	2	1	1	0	2	12
Gage Bobe, g 1-1	1-1	0-0	0	0	0	0	3	1	0	0	0	18
Marvin Coleman, g 9-15	3-4	1-2	0	8	8	1	22	4	1	0	3	39
Kenny Strawbridge, g 5-13	1-4	7-9	0	2	2	2	18	2	2	0	0	34
Antoine Smith Jr 1-2	1-1	0-0	0	0	0	5	3	0	2	0	1	24
Chris Moncrief 1-2	0-0	1-2	0	2	2	1	3	1	1	1	0	14
Gabe Spinelli 2-3	0-0	1-3	0	1	1	0	5	0	2	0	1	14
Preston Phillips 0-0	0-0	0-0	0	0	0	3	0	0	1	1	0	10
TEAM			2	2	4	[Deadb	all: 3				
Totals23-47	6-10	10-18	4	20	24	15	62	10	16	3	11	200
Percentages: Field Goal .489, 3	-Point	FG .600	, Free	e Th	row .	556.						
MISSOURI STATE (8-7) FG	3Pt	FT	OR	DR	Reb	PF	Pts.	Α	TO	Bk	St	Min
Jonathan Mogbo, f 6-10	0-0	2-4	5	5	10	1	14	1	3	1	5	23
Donovan Clay, f7-16	0-1	3-4	4	5	9	2	17	6	6	1	1	37
Dalen Ridgnal, f 5-9	2-4	2-2	3	6	9	2	14	1	0	2	0	33

Jonathan Mogbo, f 6-10	0-0	2-4	5	5	10	1	14	1	3	1	5	23
Donovan Clay, f7-16	0-1	3-4	4	5	9	2	17	6	6	1	1	37
Dalen Ridgnal, f 5-9	2-4	2-2	3	6	9	2	14	1	0	2	0	33
Damien Mayo Jr., g 1-2	0-0	0-0	0	2	2	0	2	1	0	0	0	9
Raphe Ayres, g 1-1	1-1	0-0	0	2	2	4	3	0	2	0	1	23
Chance Moore 6-13	5-9	2-4	2	3	5	3	19	1	1	1	0	29
Alston Mason2-4	0-2	0-0	0	0	0	1	4	1	0	0	1	12
Kendle Moore 1-6	1-6	0-0	0	1	1	2	3	3	0	0	2	19
N.J. Benson 3-4	0-0	3-4	2	1	3	2	9	1	0	0	1	15
TEAM			0	0	0		Deadb	all: 3				

Totals.......32-65 9-23 12-18 16 25 41 17 85 15 12 5 11 200

Percentages: Field Goal .492, 3-Point FG .391, Free Throw .667.

Halftime: MSU 40, UE 25; Officials: Gene Grimshaw, Ammy Bonner, Roland Simmons.

Score by Periods 1st	2nd	Total	
Evansville25	37	62	
Missouri State40	45	85	

GAME 16

January 7, 2023, Curb Event Center, Nashville, Tenn. Belmont 74. Missouri State 61

Donovan Clay posted 20 points for Missouri State, but the visiting Bears committed a season-high 17 turnovers and were unable to stop a hot-shooting Belmont squad in a 74-61 setback here Saturday in Missouri Valley Conference play.

In the first-ever meeting between the two teams, the home standing Bruins turned MSU's mishaps into 23 points off turnovers and buried 11 threes to snap MSU's four-game MSU win streak.

Cade Tyson led Belmont with 20 points behind three triples, while Ben Shepherd scored 17. also with three treys.

The Bears shot an efficient 45 percent on the offensive end and connected on seven 3-pointers of their own. However, an eight-and-a-half minute scoring drought for the visitors midway through the second half was pivotal.

After Chance Moore's 3-pointer with 15:10 to play pulled the Bears within 47-43, the only scoring Missouri State did during the ensuing stretch was four free throws from Moore. Meanwhile, Belmont pushed ahead 61-47 with 7:26 to play.

Moore was the only other Bear in double figures with 12 points.

Clay, who scored a season-high and was just two points shy of his career high, posted three field goals in the last four-plus minutes of the contest to help MSU finish strong. Belmont's largest lead, 74-59, with 1:17 remaining, was answered by a basket by Clay and a pair of free throws from Raphe Ayres in the final minute to cement the final margin.

The Bruins finished 26-of-56 (.464) overall from the field and 11-of-26 (.423) from distance while converting a perfect 11-of-11 at the stripe.

The Bears out-rebounded Belmont by a 33-30 margin, led by 8 caroms from Clay. Jonathan Mogbo accounted for 3 of the visitors' 7 blocks and led MSU in assists with 3

In the first half, the Bears fell behind by as many as eight points twice but rallied both times and used a 14-5 run late in the period to take a 32-30 lead on a Kendle Moore layup with 2:37 before the intermission. Belmont responded with a 7-0 outburst to retake the lead, but a long trey by Ayres with 19 seconds to go pulled MSU within 37-35 at the midway point.

Missouri State shot 63.6 percent from the field in the opening stanza (14-of-22) but its 9 turnovers led directly to 14 Bruins points in that span to keep the visitors from leading by more than two at any point.

Belmont 74, Missouri State 61

Curb Event Center, Nashville, Tenn. (Attendance 2,006)

MISSOURI STATE (8-8) FG	3Pt	FT	OR	DR	Reb	PF	Pts.	Α	TO	Bk	St	Min
Jonathan Mogbo, f 3-7	0-0	1-4	2	2	4	2	7	3	2	3	2	33
Donovan Clay, f 9-16	2-3	0-2	3	5	8	2	20	1	3	1	0	39
Dalen Ridgnal, f3-3	2-2	0-0	2	4	6	2	8	2	3	2	1	31
Damien Mayo Jr., g 1-4	0-1	0-0	1	3	4	3	2	0	1	0	0	19
Raphe Ayres, g 1-2	1-2	2-2	0	2	2	0	5	0	1	0	0	18
Chance Moore 2-10	1-7	7-11	2	1	3	3	12	0	3	1	0	21
Alston Mason0-2	0-1	0-0	0	0	0	0	0	0	0	0	0	8
Kendle Moore 3-5	1-3	0-0	1	2	3	2	7	2	2	0	3	29
N.J. Benson 0-0	0-0	0-0	0	1	1	0	0	0	1	0	0	2
TEAM			2	0	2	[Deadb	all: 3	1			
Totals22-49	7-19	10-19	13	20	33	14	61	8	17	7	6	200

BELMONT (11-6) FG	3Pt	FT	OR	DR	Reb	PF	Pts.	Α	TO	Bk	St	Min
Cade Tyson, f 5-9	3-5	7-7	0	3	3	2	20	0	0	0	2	38
Drew Friberg, f4-9	3-7	0-0	0	2	2	1	11	0	2	1	0	30
Even Brauns, c 5-7	0-1	0-0	3	4	7	2	10	1	0	2	0	26
Keishawn Davidson, g 1-7	1-3	0-0	0	1	1	1	3	10	2	0	1	33
Ben Sheppard, g 6-14	3-6	2-2	2	4	6	1	17	1	0	1	3	34
Ja'Kobi Gillespie1-2	0-0	0-0	0	2	2	1	2	3	3	0	1	12
Kyler Vanderjagt 0-0	0-0	0-0	0	0	0	0	0	0	0	0	0	1
EJ Bellinger2-4	1-3	0-0	0	1	1	0	5	0	0	0	2	5
Michael Shanks 1-2	0-1	0-0	1	0	1	3	2	0	3	0	1	8
Derek Sabin 0-0	0-0	0-0	0	0	0	0	0	0	0	0	0	5
Frank Jakubicek 1-2	0-0	2-2	2	1	3	1	4	0	0	0	0	8
TEAM			2	2	4	[Deadb	all: 0	2			

Totals......26-56 11-26 11-11 10 20 30 12 74 15 12 4 10 200

Halftime: BEL 37, MSU 35; Officials: Steve Divine, Ed Crenshaw, Eric Lowe.

Score by Periods	1st	2nd	Total
Missouri State	35	26	61
Belmont	37	37	74

Percentages: Field Goal 464 3-Point FG 423 Free Throw 1 000

January 11, 2023, CEFCU Arena, Normal, III. Illinois State 76. Missouri State 66 (ot)

Illinois State made all 10 of its free throws in overtime and 29-of-32 (.906) for the game to help the home-standing Redbirds secure a 76-66 win over visiting Missouri State in a Valley gut-wrencher.

With the score tied at the end of regulation, the Bears (8-9, 4-3 MVC) missed a pair of close-range shots before the buzzer, but jumped out to a 64-61 lead in the extra period thanks to three free throws from Donovan Clay.

But the rest of the OT period belonged to the Redbirds (8-10, 3-4 MVC) who only made two field goals in extra time, but capitalized on their free throw chances when it counted. ISU pulled ahead by two on a pair of foul shots from Kendall Lewis with 2:16 to go and extended their lead on a triple from Luke Kasubke moments later. From there, the home club made all eight free throws in the final 83 seconds to cap a 13-0 run and put the game on ice

Seneca Knight's 22 points led five Redbirds in double-figures with Malachi Poindexter adding 16 points, Lewis scoring 12 and Kasubke adding 11. Darius Buford added 10 points for ISU which also snagged 9 steals as a team.

Chance Moore led MoState with 17 points, while Dalen Ridgnal scored 14 points behind three treys. Clay and Jonathan Mogbo each added a dozen points for the visitors with Mogbo tacking on 12 rebounds, 3 assists, 2 blocks and 2 steals before fouling out

The Bears committed a season-high 27 fouls and matched ISU's 26 points in the paint. Four MSU players fouled out.

Missouri State made 21-of-62 (.339) overall from the field on the night but made just 1-of-15 field goal attempts in the final three minutes of regulation and overtime. Alston Mason's uncontested layup with 30 seconds left in OT ending an 0-for-12 stretch that covered more than eight minutes.

MoState finished 8-of-34 (.235) from 3-point range, 16-for-26 (.615) at the line and a 41-36 rebounding advantage.

At the end of regulation, Ridgnal made 3-of-4 free throws over a 45-second stretch to push Missouri State ahead 61-59 with 28 seconds to go. The Redbirds called timeout and seemed to be in trouble late in the clock before Lewis bailed out ISU with a layup with 6 seconds remaining. In the final moments, Mason's drive to the rim was knocked away, but Mogbo snagged the rebound, and his last-second jumper rimmed out to end regulation, 61-61.

In the first half, Moore led the Bears with 10 points as five different MSU players hit 3-pointers to push the visitors to a 34-30 at the midway point. A 10-2 run by the Bears late in the half, led by Moore and Mogbo, gave MSU a 33-24 lead with less than two minutes left in the opening period. But ISU hit a pair of late threes themselves, both by Poindexter, to cut into MoState's lead late.

Illinois State 76, Missouri State 66 (ot)

CEFCU Arena, Normal, III. (Attendance 3,112)

MISSOURI STATE (8-9)	FG	3Pt	FT	OR	DR	Reb	PF	Pts.	Α	то	Bk	St	Min
Jonathan Mogbo, f	4-7	0-0	4-7	5	7	12	5	12	3	4	2	2	40
Donovan Clay, f	4-7	1-2	3-4	1	1	2	5	12	3	3	0	0	36
Dalen Ridgnal, f4	1-11	3-7	3-4	6	1	7	3	14	1	0	1	1	37
Chance Moore, g5	5-15	2-10	5-9	2	5	7	5	17	2	3	1	1	42
Kendle Moore, g	1-6	1-5	1-2	1	0	1	3	4	0	1	0	0	16
Alston Mason2	2-12	0-6	0-0	1	1	2	1	4	3	2	0	0	27
Damien Mayo Jr	0-1	0-1	0-0	0	1	1	0	0	0	0	0	0	3
Raphe Ayres	1-2	1-2	0-0	0	1	1	5	3	0	1	0	0	10
Bryan Trimble Jr	0-1	0-1	0-0	1	0	1	0	0	0	0	0	1	10
N.J. Benson	0-0	0-0	0-0	0	0	0	0	0	0	1	0	0	4
TEAM				3	4	7	[Deadb	all: 5				
Totals 21	-62	8-34	16-26	20	21	41	27	66	12	15	4	5	225
						• • •		66	12	15	4	5	225
Percentages: Field Goal .3				5, Free	Th	• • •	615.	66 Pts.	12 A	15 TO	4 Bk		225 Min
Percentages: Field Goal .3. ILLINOIS STATE (8-10)	39, 3 FG	-Point	FG .235	5, Free	Th	row .6	615.						
Percentages: Field Goal .3. ILLINOIS STATE (8-10)	39, 3- FG 3-8	-Point 3Pt	FG .235	5, Free	Th	row .6	515. PF	Pts.	Α	то	Bk	St	Min
Percentages: Field Goal .3 ILLINOIS STATE (8-10) Kendall Lewis, f Harouna Sissoko, f	39, 3- FG 3-8 1-2	-Point 3Pt 0-2	FG .235 FT 6-6	5, Free	The The	row .6	915. PF	Pts.	A	TO	Bk	St 2	Min 34
Percentages: Field Goal .3 ILLINOIS STATE (8-10) Kendall Lewis, f	39, 3- FG 3-8 1-2 3-5	-Point 3Pt 0-2 0-0	FG .235 FT 6-6 0-0	5, Free OR 2 0	DR 6	Reb 8 0	3 1	Pts.	A 1 0	TO 3 2	Bk 1 0	St 2 0	Min 34 9
Percentages: Field Goal .3 ILLINOIS STATE (8-10) Kendall Lewis, f Harouna Sissoko, f Luke Kasubke, g	39, 3- FG 3-8 1-2 3-5 5-13	-Point 3Pt 0-2 0-0 3-5	FG .235 FT 6-6 0-0 2-2	5, Free OR 2 0 1	DR 6 0 3	Reb 8 0 4	3 1 1	Pts. 12 2 11	A 1 0 1	TO 3 2 1	1 0 0	St 2 0 2	Min 34 9 40
Percentages: Field Goal .3 ILLINOIS STATE (8-10) Kendall Lewis, f	39, 3- FG 3-8 1-2 3-5 5-13 3-5	-Point 3Pt 0-2 0-0 3-5 4-10 0-0	FG .235 FT 6-6 0-0 2-2 2-2	0R 2 0 1	6 0 3	Reb 8 0 4 3	3 1 1 0	Pts. 12 2 11 16	A 1 0 1 1 1	TO 3 2 1 1 1	1 0 0	2 0 2 2	Min 34 9 40 42
Percentages: Field Goal .3 ILLINOIS STATE (8-10) Kendall Lewis, f	39, 3- FG 3-8 1-2 3-5 5-13 3-5 5-10	-Point 3Pt 0-2 0-0 3-5 4-10 0-0	FG .235 FT 6-6 0-0 2-2 2-2 4-4	5, Free OR 2 0 1 1	6 0 3 2 2	Reb 8 0 4 3	3 1 1 0 4	Pts. 12 2 11 16 10	1 0 1 1	TO 3 2 1 1 2	1 0 0 0	2 0 2 2 2	Min 34 9 40 42 22
Percentages: Field Goal .3 ILLINOIS STATE (8-10) Kendall Lewis, f	39, 3- FG 3-8 1-2 3-5 5-13 3-5 6-10 0-0	-Point 3Pt 0-2 0-0 3-5 4-10 0-0 0-2	FG .235 FT 6-6 0-0 2-2 2-2 4-4 12-13	OR 2 0 1 1 1 2	6 0 3 2 7	Reb 8 0 4 3 3 9	3 1 1 0 4 4	Pts. 12 2 11 16 10 22	A 1 0 1 1 1 1 1 1	TO 3 2 1 1 2 1	1 0 0 0 0 0 0 0	\$t 2 0 2 2 2 0	Min 34 9 40 42 22 36

3 1

10 26 36 20 76

Deadball: 2

1

3 9 225

6 13

Percentages: Field Goal .400, 3-Point FG .292, Free Throw .906.

Halftime: MSU 34, ISU 30; Officials: Steve Honacki, Jabir Walker, Jeff Campbell.

Score by Periods	1st	2nd	ОТ	Total
Missouri State	. 34	27	5	66
Illinois State	. 30	31	15	76

GAME 18

January 15, 2023, Great Southern Bank Arena, Springfield Missouri State 64. Indiana State 62

Led by 21 points from Donovan Clay and 20 from Bryan Trimble Jr., Missouri State led wire to wire and turned back visiting Indiana State, 64-62.

The visiting Sycamores came into the game with a comfortable lead in The Valley standings and left town locked into a three-way tie for the league lead with Belmont and Southern Illinois.

In his longest appearance of the season, Trimble saw 33 minutes off the bench and went 5-of-10 from 3-point range and a perfect 5-for-5 at the line to give MSU a needed offensive boost. On the inside, Clay and Dalen Ridgnal showed up strong, with Clay coming up one point shy of a career high and finishing 7-of-15 from the field with a pair of threes. Ridgnal narrowly missed a double-double with 9 points and 10 rebounds, while securing a key late-game block.

After leading by four at the midway point, the Bears came out strong in the second half, getting back-to-back buckets from Kendle Moore ahead of a triple from Trimble Jr., and a traditional 3-point play from Clay. Before the under-12 timeout, the Bears had extended their lead to 47-37.

From there, Trimble splashed home his fifth trey of the night with just under 11 minutes to go, and Clay's two free throws at the 10:26 mark gave MoState its largest lead of the game at 52-39.

But the experienced Sycamores responded with a 13-4 run over the next seven minutes and turned to Cameron Henry and Courvoisier McCauley to make it a 56-52 game with 3:23 remaining.

Coming out of the final media timeout, Jonathan Mogbo's putback off a Ridgnal miss and Clay's layup a minute later gave MSU an eight-point cushion with a minute-and-a-half to play.

Down the stretch, ISU got a second-chance 3-pointer from Henry, a short hook shot by Robbie Avila and a layup by Cooper Neese to make it a 60-59 game. But when the Bears finally got to the foul line with 18.3 seconds to go, Trimble converted two foul shots to put MSU up by three, and later Ridgnal made it 64-59 with 4.9 left to put the game out of reach.

Neese's desperation three from 30 feet out at the buzzer splashed home to make the final margin two points.

MSU shot a season-best 94.1 percent from the foul line, making 16-of-17, while going 20-of-52 (.385) from the field and 8-for-22 (.364) from distance. The Bears out-rebounded the Sycamores by a 32-26 margin and registered 24 bench points.

Clay and Trimble each scored a dozen points in the first half with the Bears shooting an even 50 percent from the field. Trimble's second three of the half with 13:09 to go gave MSU a 21-11 advantage, their largest of the half.

Missouri State 64, Indiana State 62

Great Southern Bank Arena, Springfield, Mo. (Attendance 3,210)

			,			,							
INDIANA STATE (13-6)	FG	3Pt	FT	OR	DR	Reb	PF	Pts.	Α	TO	Bk	St	Min
Robbie Avila, c	3-5	0-0	0-0	1	2	3	4	6	2	1	0	0	18
Julian Larry, g	1-2	0-0	0-0	0	3	3	2	2	3	5	0	0	20
Cooper Neese, g	.5-11	2-7	0-0	0	2	2	1	12	1	0	0	0	33
Cameron Henry, g	6-6	3-3	2-3	0	5	5	4	17	1	2	0	1	34
Courvoisier McCauley, g	6-14	1-8	2-4	1	3	4	4	15	1	1	0	1	34
Xavier Bledson	1-4	0-2	2-3	1	1	2	0	4	2	1	0	3	21
Masen Miller	0-0	0-0	0-0	0	0	0	0	0	0	0	0	0	1
Jayson Kent	0-2	0-2	1-2	0	2	2	0	1	0	1	0	0	13
Zach Hobbs	0-0	0-0	0-0	0	0	0	0	0	0	0	0	0	1
Trenton Gibson	1-3	0-1	1-1	1	0	1	0	3	1	0	0	0	10
Cade McKnight	1-2	0-0	0-1	0	1	1	3	2	0	0	1	0	15
TEAM				3	0	3	[Deadb	all: 3				
Totals2	4-49	6-23	8-14	7	19	26	18	62	11	11	1	5	200
Percentages: Field Goal .4	490, 3·	-Point	FG .26	1, Free	Th	row .	571.						
MISSOURI STATE (9-9)	FG	3Pt	FT	OR	DR	Reb	PF	Pts.	Α	то	Bk	St	Min
Jonathan Mogbo, f	2-8	0-0	2-2	2	4	6	4	6	0	1	0	0	25
Donovan Clay, f	7-15	2-4	5-6	2	1	3	3	21	2	5	1	0	35
Dalen Ridgnal, f	2-8	1-5	4-4	2	8	10	4	9	2	1	1	2	37
Kendle Moore, g	2-4	0-1	0-0	2	2	4	2	4	3	3	0	1	36
Raphe Ayres, g	0-1	0-1	0-0	0	0	0	2	0	0	1	0	0	9
Chance Moore	0-2	0-1	0-0	0	1	1	1	0	0	1	0	1	8
Alston Mason	1-2	0-0	0-0	0	0	0	0	2	0	0	0	0	5
Bryan Trimble Jr	.5-11	5-10	5-5	0	1	1	3	20	0	1	1	0	34
N.J. Benson	1-1	0-0	0-0	1	1	2	1	2	0	1	2	0	11
TEAM				3	2	5	[Deadb	all: 3				

Percentages: Field Goal .385, 3-Point FG .364, Free Throw .941.

Halftime: MSU 35, ISU 31; Officials: Kipp Kissinger, Rick Crawford, Antinio Petty.

Score by Periods 1st	2nd	Total	
Indiana State 31	31	62	
Missouri State35	29	64	

Totals......20-50 7-24 29-32

January 18, 2023, Knapp Center, Des Moines, Iowa Missouri State 65, Drake 62 (ot)

Missouri State overcame a 14-point deficit and clipped Valley preseason favorite Drake, 65-62, to sweep the season series from the Bulldogs.

Missouri State got 16 points apiece from Donovan Clay and Bryan Trimble Jr., while Alston Mason tacked on 13.

The Bears trailed 32-18 with 3:03 left in the first half and were down 34-21 at the half. The Bears took their first lead of the game with 5:10 left in regulation on a 3-pointer from Clay. Two minutes later, Clay gave MoState the lead again on his second three of the night, pushing the visitors ahead 56-54 at the time.

Drake eventually knotted things up on a pair of free throws by Tucker DeVries with 52 seconds left, which ultimately pushed the game into overtime. DeVries finished with a game-high 26 for the Bulldogs.

In OT, the Bears got an early triple by Kendle Moore and later a layup by Mason to take the lead on both shots as part of six lead changes in extra time. Mason's two free throws with 1:32 to play put the Bears up for good as they came up with three straight defensive stops, while Trimble iced it with a pair of free throws for Missouri State.

The Bears shot 46.8 percent from the field for the night (22-of-47) after making just seven field goals in the opening half. MSU was also 11-of-24 (.458) from downtown and 10-of-15 (.667) at the line with just 5 turnovers in the game's final 25 minutes.

Drake was 21-of-54 (.389) overall, 6-for-25 (.240) from distance and 14-of-15 (.933) at the stripe with a slight 30-29 rebounding advantage. DeVries finished 7-of-18 from the field.

DU set a blistering pace from the jump, turning an early 11-8 lead into a 21-11 advantage less than nine minutes into the contest. That double-figure advantage swelled to 14 late in the half as the Bears went over three minutes without a field goal before Trimble scored MSU's last five points of the half.

During the opening 20 minutes, MSU committed 10 turnovers and surrendered 14 points in the paint to trail 34-21 at the intermission. Trimble led MSU with 8 points in the opening period.

The Bears outscored Drake 35-22 in the second half and matched the largest deficit overcome for victory under coach Dana Ford.

Missouri State 65, Drake 62 (ot)

Knapp Center, Des Moines, Iowa (attendance 2,518)

MISSOURI STATE (10-9) FO	3Pt	FT	OR	DR	Reb	PF	Pts.	Α	то	Bk	St	Min
Jonathan Mogbo, f 1-	1 0-0	0-2	1	4	5	2	2	1	2	0	2	19
Donovan Clay, f6-1	5 2-5	2-3	0	3	3	4	16	6	3	1	1	42
Dalen Ridgnal, f 1-	1 1-1	0-0	0	2	2	4	3	1	3	0	1	28
Kendle Moore, g 3-	6 2-2	0-0	1	6	7	1	8	1	2	0	2	37
Raphe Ayres, g 0-	0-0	0-0	0	1	1	0	0	0	0	0	0	3
Chance Moore 1-3	3 1-3	0-0	0	0	0	3	3	1	1	0	2	19
Alston Mason 4-	8 1-4	4-4	0	1	1	2	13	1	1	0	0	27
Damien Mayo Jr 2-2	2 0-0	0-2	1	1	2	0	4	0	2	1	0	16
Bryan Trimble Jr4-1	1 4-9	4-4	0	5	5	2	16	0	1	0	1	34
TEAM			1	2	3	[Deadb	all: 4				
Totals 22.4	7 11 24	10 15	1	25	20	10	65	11	15	2	٥	225

....... 22-47 11-24 10-15 4 25 29 18 65 11 15 Percentages: Field Goal .468, 3-Point FG .458, Free Throw .667.

DRAKE (14-6) FG	3Pt	FT	OR	DR	Reb	PF	Pts.	Α	то	Bk	St	Min
Darnell Brodie, f 5-5	5 0-0	3-3	1	4	5	3	13	1	2	2	0	38
D.J. Wilkins, g 1-7	7 1-6	2-2	0	1	1	1	5	1	2	0	2	32
Roman Penn, g 3-9	9 1-5	0-0	0	7	7	4	7	2	6	0	1	42
Garrett Sturtz, g 2-5	0-0	0-0	2	4	6	1	4	0	2	0	2	32
Tucker DeVries, g7-18	3-7	9-10	2	3	5	3	26	1	1	0	0	41
Conor Enright 1-1	1-1	0-0	0	2	2	1	3	0	0	0	0	14
Sardaar Calhoun 2-9	0-6	0-0	0	1	1	0	4	0	0	0	1	22
Nate Ferguson 0-0	0-0	0-0	0	1	1	1	0	0	0	0	1	4
TEAM			1	1	2	[Deadba	all: 1	1			
Totals21-54	6-25	14-15	6	24	30	14	62	5	14	2	7	225

Percentages: Field Goal .389, 3-Point FG .240, Free Throw .939.

Halftime: DU 34, MSU 21; Officials: Kelly Self, Randy Heimerman, Roland Simmons.

Score by Periods	1st	2nd	OT	Total
Missouri State	. 21	35	9	65
Drake	. 34	22	6	62

GAME 20

January 21, 2023, Great Southern Bank Arena, Springfield **Southern Illinois 61, Missouri State 57**

Missouri State trimmed an 11-point deficit to just two in the final minute but ultimately could not catch visiting Southern Illinois, falling 61-57 to the first-place Salukis as both teams reached the midway point in the Valley race.

SIU had four players score in double figures, including a team-high 11 points from Lance Jones who knocked down three 3-pointers. But it was Xavier Johnson who hit the game's biggest shot, burying a mid-range jumper on SIU's final possession to give the visitors a four-point lead.

The Bears tried to answer with a jumper from Bryan Trimble Jr., but SIU gathered the rebound and ran out the clock to end MSU's comeback hopes. MoState never led in the contest

Chance Moore's 3-pointer by the Bears drew the home club within 45-42 with 9:25 to go. But the Bears went cold for the four minutes, while a 10-2 run by SIU in that span put the Salukis ahead 55-44, their biggest lead of the game.

Free throws my Alston Mason and Donovan Clay drew MoState back within seven, and later a dunk-back by Jonathan Mogbo made it a 59-54 contest with 1:25 remaining. After getting a defensive stop on SIU's next possession, the Bears turned to Kendle Moore for a huge three from the right wing to make it a 59-57 contest with 42 seconds left.

But as the shot clock expired on SIU's next trip down, Johnson's jumper found its mark and pushed SIU into at least a share of first place in the MVC standings at the midway point in the league standings.

Mogbo scored a game-high 14 points for the Bears on 6-of-9 field goals to go with 11 rebounds in securing his third double-double of the year. Trimble was also in double figures for MSU with 12 points, all in the first half, while Donovan Clay had 9 points, 5 rebounds and 4 assists.

MSU finished 21-of-52 (.404) overall from the field, 8-of-24 (.333) from distance and 7-for-12 (.583) at the line with a 36-28 rebounding advantage. Mogbo snagged 7 offensive rebounds on the afternoon, helping the Bears rack up 14 second-chance points.

The Salukis were 23-of-51 (.451) overall, 10-for-26 (.385) from three and 5-of-6 (.833) at the stripe with 7 steals. SIU standout Marcus Domansk scored 10 points on 3-of-12 field goal attempts, while Johnson and Jawaun Newton also racked up 10 points for the visitors.

In the first half, early turnovers put the Bears in an eight-point hole eight minutes into the contest, but Trimble helped the home club rally. The Akron transfer knocked down three straight treys for the Bears, each of which pulled MSU within one point of the lead. He finished with 12 points in the opening stanza, but SIU scored the last four points of the period to lead 30-25 at the intermission.

Southern Illinois 61, Missouri State 57

Great Southern Bank Arena, Springfield, Mo. (attendance 3,782)

SOUTHERN ILL. (16-5)	FG	3Pt	FT	OR	DR	Reb	PF	Pts.	Α	то	Bk	St	Min
Marcus Domask, f	3-12	1-5	3-3	0	4	4	0	10	2	3	0	0	34
Clarence Rupert, f	0-0	0-0	0-0	0	4	4	3	0	0	0	0	1	14
Lance Jones, g	4-12	3-9	0-0	0	1	1	2	11	2	1	0	1	28
Xavier Johnson, g	4-6	2-4	0-0	0	0	0	2	10	2	0	0	0	31
Jawaun Newton, g	4-6	2-2	0-0	4	2	6	2	10	1	1	0	1	27
Dalton Banks	2-5	1-4	2-2	0	1	1	0	7	0	0	0	2	15
J.D. Muila	4-7	0-0	0-1	2	5	7	3	8	0	1	1	1	21
Troy D'Amico	2-3	1-2	0-0	2	2	4	2	5	1	1	1	1	23
Trent Brown	0-0	0-0	0-0	0	0	0	0	0	1	0	0	0	7
TEAM				0	1	1		Deadba	all: 0	1			
Totals2	23-51	10-26	5-6	8	20	28	14	61	9	8	2	7	200
Percentages: Field Goal	451 3	-Point F	G 385	Free	Th	row !	833						

MISSOURI STATE (10-10) FG 3Pt FT OR DR Reb PF Pts A TO Rk St Min

WI3300KI 31A1E (10-10) FG	JFL	ЕТ	OK	חט	Ken	гг	rts.	^	10	DK	Οl	IAIIII
Jonathan Mogbo, f 6-9	0-0	2-4	7	4	11	1	14	1	2	1	1	30
Donovan Clay, f 3-10	0-1	3-5	3	2	5	2	9	4	2	1	1	36
Dalen Ridgnal, f 0-0	0-0	0-0	0	4	4	1	0	1	1	0	1	20
Kendle Moore, g2-5	2-4	0-0	2	2	4	1	6	0	1	0	0	28
Raphe Ayres, g 0-0	0-0	0-0	0	0	0	0	0	0	0	0	0	2
Chance Moore 1-5	1-3	0-0	0	1	1	1	3	0	1	0	0	12
Alston Mason3-9	1-5	2-3	0	1	1	1	9	2	3	0	1	29
Damien Mayo Jr 2-2	0-0	0-0	0	2	2	1	4	2	1	0	0	13
Bryan Trimble Jr 4-12	4-11	0-0	1	5	6	2	12	0	0	1	0	30
TEAM			2	0	2	[Deadba	all: 1				

Percentages: Field Goal .404, 3-Point FG .333, Free Throw .583.

Totals......21-52 8-24 7-12

Halftime: SIU 30, MSU 25; Officials: Jeff Mallham, Boyd Copeland, Greg Gerritsen.

Score by Periods	1st	2nd	Total	
Southern Illinois	30	31	61	
Missouri State	25	32	57	

15 21 36 10 57 10 11

January 24, 2023, Great Southern Bank Arena, Springfield Missouri State 63. UIC 59

The Missouri State trio of Jonathan Mogo, Chance Moore and Alston Mason each had big moments in the game's final minute to lift the home-standing Bears over visiting UIC, 63-59.

Mason tallied career highs in points (19), rebounds (5) and assists (5) to pace a MoState squad that trialed with just over two minutes to go. Donovan Clay also pitched in 19 points and 7 boards, while Mogbo added 12 points.

After five unanswered points by UIC's Filip Škobalj erased a three-point Bears lead with 2:04 remaining, Clay tied the game, 56-56, with a pair of free throws at the 1:21 mark. The Flames regained the advantage briefly on a free throw by Tre Anderson, but Chance Moore gathered in the rebound on Anderson's second shot, giving the home team the ball down by one and less than a minute remaining.

Moore then stepped up with one of the Bears' biggest shots of the night, a 3-pointer from right wing that rattled home to give the Bears the lead for good with 48 ticks showing on the clock. After Christian Jones missed a 3-pointer on UIC's next possession, the Bears secured the victory at the foul line. Mogo and Mason combined to go 4-for-4 at the line down the stretch to keep UIC just out of reach and push Missouri State to victory.

The Bears overcame a rugged shooting night by going 14-of-18 (.778) at the free throw line, including nine straight makes to end the game – five by Mason. Missouri State was 22-of-58 (.379) overall from the field and 5-for-25 (.200) from long range. MSU also out-rebounded the visitors by a 38-34 margin, allowing just three second-chance points on the evening.

UIC was led by 19 points and 11 rebounds by Jace Carter with Škobalj pitching in 18 points, and Anderson adding 11. Carter's double-double was just the third against the Bears this season.

The Flames finished 17-for-48 (.354) overall from the field, 10-of-27 (.370) from distance and 15-for-22 (.682) at the stripe.

The victory pushed the Bears to 7-3 at Great Southern Bank Arena for the season and handed fifth-year head coach Dana Ford his 50th home victory (50-19).

In the first half, the Bears built a 29-21 lead after a drive and bucket from Mason with 4:15 to go before the intermission. But the Flames rallied after the under-four media timeout, splashing home three unanswered 3-pointers from Carter and Škobali to give the visitors a 30-29 lead at the break.

The Bears got 10 points and 4 assists from Mason in the opening stanza before going into the intermission on a 1-for-13 stretch.

Missouri State 63, UIC 59

Great Southern Bank Arena, Springfield, Mo. (Attendance 3,026)

UIC (9-13)	FG	3Pt	FT	OR	DR	Reb	PF	Pts.	Α	TO	Bk	St	Min
Filip Skobalj, f	6-8	4-6	2-2	2	3	5	1	18	2	1	1	2	34
Jace Carter, g	5-12	3-7	6-8	1	10	11	1	19	4	4	0	4	36
Christian Jones, g	1-3	1-3	0-0	0	4	4	5	3	0	0	0	0	25
Tre Anderson, g	.3-11	2-7	3-5	1	0	1	2	11	1	5	0	1	40
Toby Okani, g	0-8	0-3	1-3	1	5	6	5	1	3	3	2	0	39
Jalen Jackson	1-4	0-1	1-1	0	1	1	2	3	2	1	0	1	15
Griffin Yaklich	0-1	0-0	0-0	0	0	0	0	0	0	0	0	0	4
Jaden Brownell	0-0	0-0	0-0	0	0	0	0	0	0	0	0	0	0+
Cameron Fens	1-1	0-0	2-3	1	0	1	2	4	0	2	0	1	7
TEAM				2	3	5	[Deadb	all: 4				
Totals1	17-48	10-27	15-22	8	26	34	18	59	12	16	3	9	200

Percentages: Field Goal .354. 3-Point FG .370. Free Throw .682.

MISSOURI STATE (11-10) FG	3Pt	FT	OR	DR	Reb	PF	Pts.	Α	TO	Bk	St	Min
Jonathan Mogbo, f 5-7	0-0	2-4	1	4	5	0	12	2	2	1	2	33
Donovan Clay, f 8-19	1-5	2-3	5	2	7	2	19	4	1	1	2	35
Alston Mason, g 5-15	1-7	8-9	0	5	5	2	19	5	2	0	1	38
Kendle Moore, g 0-2	0-1	0-0	0	0	0	3	0	1	1	0	1	6
Raphe Ayres, g 0-0	0-0	0-0	0	0	0	0	0	0	1	0	0	4
Chance Moore 2-5	1-4	0-0	0	1	1	1	5	1	0	0	1	13
Damien Mayo Jr 0-2	0-0	2-2	2	3	5	2	2	0	5	0	0	21
Bryan Trimble Jr 1-3	1-3	0-0	0	3	3	3	3	0	0	0	0	19
James Graham 1-5	1-5	0-0	2	5	7	3	3	0	2	4	1	26
Dalen Ridgnal0-0	0-0	0-0	0	1	1	0	0	0	0	0	0	3
N.J. Benson 0-0	0-0	0-0	0	0	0	1	0	0	0	0	0	2
TEAM			2	2	4	[Deadb	all: 2				
Totals22-58	5-25	14-18	12	26	38	17	63	13	14	6	8	200

Percentages: Field Goal .379, 3-Point FG .200, Free Throw .778.

Halftime: UIC 30, MSU 29; Officials: Marques Pettigrew, Antinio Petty, Darron George. Technical Foul: Anderson (UIC).


2nd	Total	
29	59	
34	63	
	29	29 59



Dana Ford

HEAD COACH Fifth Season

B.S., Illinois State, 2006 Hometown - Tamms, Illinois



A new era for Missouri State men's basketball officially began on March 22, 2018 with the introduction of Dana Ford as the program's 18th head coach.

In a breakout 2021-22 campaign, Missouri State finished the season as one of the nation's most-efficient offensive teams, ranking 2nd nationally in free throw percentage (.797), 14th in field goal percentage (.482) and 23rd in 3-point FG percentage (.374) -- the only DI team to rank in the top 25 in all three. KenPom also rated the Bears 21st in effective FG percentage (54.6) and 23rd in adjusted offensive efficiency (113.2). MSU led the MVC in all of those metrics, except 3-point percentage, while also leading The Valley in scoring (77.3) and turnovers per game (10.6), which ranked 38th and 34th in the country, respectively.

Likewise, the 2021-22 Bears finished as runners-up in the Missouri Valley Conference, racking up a 23-11 overall record and 13-5 record in the league. The Bears' season win total was the program's most since 2011 and the 10thbest in team history. The squad advanced to the MVC Tournament semifinals for the third straight year and also represented The Valley in the NIT in Ford's first postseason tournament showing at MoState. The Bears also set team records for 3-point field goals (283) while boasting two first-team all-conference players in the school's all-time best scoring tandem - Gaige Prim and Isiaih Mosley -while Donovan Clay earned MVC All-Defensive Team honors, and Isaac Haney landed on the MVC All-Freshman Team. Jaylen Minnett was also named to the MVC All-Bench squad.

For the third time in his head coaching career, Ford was a finalist for the Ben Jobe Award at the conclusion of the 2021-22 season.

During his third season in Springfield in 2020-21, the Bears matched a school record with seven conference road wins and finished third in the MVC standings, going 17-7 overall and 12-6 in the league. The Bears advanced to the MVC Tournament semifinals for the second straight season and became the first Valley team since 2015 to post two players on the All-MVC first team without

being a league champion or runner-up. Isiaih Mosley was the Bears first-ever MVC scoring leader and was also the top vote-getter on the Valley's Most-Improved Team, while Gaige Prim also earned All-MVC first-team laurels after finishing 10th nationally in field goal percentage (.599) and earning a spot on the MVC All-Defensive Team. MSU also boasted a player on the MVC All-Newcomer Team in point guard Demarcus Sharp.

Ford was also a national finalist for the Ben Jobe Award and Skip Prosser Award at the conclusion of the 2020-21 campaign.

In 2019-20, Ford engineered a solid season finish that saw the Bears go 9-9 in the Missouri Valley Conference and upset third-seeded Indiana State in the MVC Tournament quarterfinals. The Bears matched or out-rebounded 24-of-33 opponents, including nine of their last 10, to finish 25th nationally in rebound margin (6.2). The Bears also posted their second-best free throw percentage (.749)

of the program's Division I era and had their highest scoring average in league games (71.6) in 10 years. Despite eight losses by four points or less, MSU boasted two All-MVC performers for the second year in a row with second team selection Keandre Cook and third-teamer Gaige Prim, who also was recognized on the MVC All-Newcomer Team.

In his first season at Missouri State in 2018-19, Ford began the year as the fifth-youngest Division I coach in the nation (33) and helped guide the Bears to a third-place finish in The Valley. In addition to pushing the Bears to their first winning conference record (10-8) since the 2010-11 campaign, two MSU players earned All-MVC honors, including the 2019 MVC Newcomer of the Year, and three players who landed spots on the Valley's All-Newcomer team.

Ford orchestrated one of the best turnarounds in NCAA history when he accepted the Tennessee State job in 2014-15 as the nation's youngest Division I head coach at the time. The Tigers went from a 5-26 record his first season to a 20-11 ledger in 2015-16. He earned Ohio Valley Conference Coach of the Year, NABC District 19 Coach of the Year and the Ben Jobe Award for his outstanding efforts that season.

Over his last three years in Nashville, Ford led the Tigers to a combined 52-39 record and coached five All-OVC players in addition to two players recognized on the OVC All-Newcomer Team. Under his leadership, Tennessee State also doubled its home attendance average and twice earned votes in the Associated Press Top 25 poll during the 2016-17 season.

A native of Tamms, Ill., Ford is a 2006 graduate of Illinois State University where he was a four-year letterman for the Redbirds under coaches Tom Richardson and Porter Moser from 2002-06. He was a regular starter and led ISU in steals as a senior.

He went on to successful assistant coaching stints at Winthrop and Wichita State under coach Gregg Marshall and later as associate head coach at Illinois

Year	School	Position	W-L	Pct.	Conf.	Finish	Postseason
2006-07	Winthrop	Graduate Assistant Coach	29-5	.853	14-0	1st	NCAA 2nd Rd
2007-08	Wichita State	Graduate Assistant Coach	11-20	.355	4-14	9th	
2008-09	Chipola (Fla.) CC	Assistant Coach	34-2	.944	12-0	1st	NJCAA Semis
2009-10	Tennessee State	Assistant Coach	9-23	.281	6-12	8th	
2010-11	Tennessee State	Assistant Coach	14-16	.467	10-8	5th	
2011-12	Wichita State	Assistant Coach	27-6	.818	16-2	1st	NCAA 1st Rd.
2012-13	Illinois State	Associate Head Coach	18-15	.545	8-10	6th	
2013-14	Illinois State	Associate Head Coach	18-16	.529	9-9	t4th	CBI 3rd Rd.
2014-15	Tennessee State	Head Coach	5-26	.161	2-14	6th	
2015-16	Tennessee State	Head Coach	20-11	.645	11-5	t2nd	CIT 1st Rd.
2016-17	Tennessee State	Head Coach	17-13	.567	8-8	4th	
2017-18	Tennessee State	Head Coach	15-15	.500	10-8	t5th	
2018-19	Missouri State	Head Coach	16-16	.500	10-8	t3rd	
2019-20	Missouri State	Head Coach	16-17	.485	9.9	t6th	
2020-21	Missouri State	Head Coach	17-7	.708	12-6	3rd	
2021-22	Missouri State	Head Coach	23-11	.676	13-5	t2nd	NIT 1st Rd.
2022-23	Missouri State	Head Coach	11-10	.524	7-4	-	
	Head Coachir	ng Totals	140-126	.526	82-68	.547	
		e Coaching Totals	83-61	.576	51-32	.614	

Ford vs. All Opponents Arkansas-Pine Bluff Arkansas State Austin Peay .. Ball State Belmont. Bradley Brigham Young Buffalo Canisius.... Central Arkansas Central Michigan. Covenant Drake... East Tennessee Eastern Illinois Eastern Kentucky vangel Evanšville George Washington Grambling State.... Hampton Illinois State Indiana State Jacksonville State Kansas..... Kennesaw State Lipscomb .. Little Rock Little Rock Long Beach State Loyola (MD) Loyola Chicago LSU Miami (Fla.) Middle Tennessee Mississispi Valley State Missouri S&T Morehead State Murray State North Dakota State Northern Arizona. Northern Iowa Northwestern State Oakland Ohio..... Oklahoma Oregon State Purdue Purdue Fort Wayne Robert Morris St. Francis Brooklyn St. Joseph's St. Joseph's ... St. Mary's St. Peters Sam Houston Santa Clara....SIUE...South Dakota State Southeast Missouri St Southern Illinois Stetson .. Tennessee Tech Texas Texas <u>Christian</u> UC Davis. UNC Wilmington **UT** Martin Vanderbilt. Virginia.... Virginia Commonwealth 1-0 1-0 Western Kentucky William Jewell... 140-12683-61 at Missouri State . Non-Conference Missouri Valley ...

State under coach Dan Muller. His coaching resume also includes assistant coaching stops at Chipola (Fla.) College and Tennessee State. He was an assistant for two NCAA Tournament teams at Winthrop (2006-07) and Wichita State (2011-12) as well as a NJCAA national final four run at Chipola College (2008-09) and was responsible for recruiting future NBA talents such as Robert Covington (LA Clippers) and Fred Van Vleet (Raptors).

Dana and his wife Christina have two daughters,

Charlie Rose and latest addition Cline (born in July 2020), and three sons. Carson. Cameron and Crain. They are also the parents of another daughter, Promise, who passed in infancy in 2017.

The Fords are also the founders of the Rebound Foundation which raises funds and awareness to help renew and restore women who have experienced a life of domestic abuse. The foundation provides a stable home and fresh start to abuse victims and their children. The Rebound Foundation currently provides homes in Springfield,

Mo., and Chicago, III.

Ford has also received recognition from numerous civic organizations, including a Citizen Service Commendation by the Springfield Police Department in June of 2021 for his help in creating the Bears, Badges and Kids program. Bears, Badges and Kids provides community-wide, basketball-centric events for youth that center on community unity and education.









Donovan Clay

Guard / Forward 6-8 | 230 | Senior Alton, Illinois Alton High | Valparaiso Sociology

2022-23 Highlights

Preseason All-MVC second-team selection ... Shared game-high honors with 19 points, 7 rebounds vs. UIC (1/24/23) at home ... Dished out 4 assists vs. SIU (1/21/23) ... Tallied 16 points, 6 assists in OT road win at Drake (1/18/23) ... Scored game-high 21 points in home win over Indiana State (1/15/23) ... Tallied 12 points and 3 assists at Illinois State (1/11/23) ... Logged season-high 20 points, 8 rebounds at Belmont (1/7/23) ... Narrowly missed a double-double with 17 points, 9 rebounds and 6 assists in win over Evansville (1/4/23) ...

Had team-highs 15 points, 8 rebounds, 5 assists and 4 blocks in home win over Drake (1/1/23) while eclipsing 1,000 career points ... Logged 4 assists at UNI (12/28/22) ... Had 9 points, 4 assists off the bench in win over Central Michigan (12/18/22) ... Led team with 4 assists at Oral Roberts (12/15/22) ... Shared team lead in rebounds (6) and assists (3) vs. Purdue Fort Wayne (12/10/22) with 3 steals ... Matched Carper's team-high 6 rebounds at Saint Mary's (12/7/22) to go with 7 points ... Racked up 6 rebounds and 2 blocks vs. Bradley (12/3/22) ... Posted team-high 17 points to go with 9 rebounds, 7 assists and 3 blocks at UIC (11/30/22) in Valley opener ... Logged 11 points, 7 rebounds, 2 steals and 2 assists in win over Oakland (11/27/22) in Nassau ... Had 6 rebounds vs. Ball State (11/26/22) ... Led team with 6 rebounds, 3 assists in loss to UNCW (11/25/22) ... Had first double-figure scoring effort of season in win over Middle Tennessee (11/19/22) with 15 points, 5 rebounds, 9 assists and 3 steals ... Had 8 points and 5 rebounds at BYU (11/16/22) ... Notched game-high 7 rebounds in season opener vs Missouri S&T

Points 22, vs. Missouri State, 2/25/20 Rebounds 15, vs. Evangel, 12/30/21 Field Goals 11, vs. Missouri State, 2/25/20 **Field Goal Attempts** 20, at Illinois State, 1/23/21 **Three-Point Field Goals** 4, vs. Loyola Chicago, 12/30/19 4. vs. Missouri State. 1/9/21 **Three-Point Field Goal Attempts** 7, done 3x, last vs. Missouri St., 3/5/21 Free Throws 7, vs. Drake 1/11/20 & 2/7/21 Free Throw Attempts

9, done 2x, last vs. Drake, 2/7/21

9. vs. Middle Tennessee. 11/19/22

5, vs. Purdue Northwest, 12/17/20

3, done 5x, last vs. PFW, 12/10/22

Blocked Shots

Steals

Clay Career Highs



Dawson Carper

Forward 6-11 | 260 | Senior Colorado Springs, Colorado Rampart High | Hawaii Sports Management

2022-23 Highlights

Third-year squad member ... Has missed the last 12 games with a knee injury ... Earned start at Saint Mary's (12/8/22) and finished with 4 points, 3 blocks and team-high 6 boards in his most-recent appearance ... Played 8 minutes vs. Bradley (12/3/22) in Valley home opener with a FG ... Posted 3 points, 3 rebounds in 14 minutes vs. Ball State (11/26/22) in first-ever MSU start ...

Scored 10 points on 4-of-5 FG in loss to UNCW (11/25/22) ... Played 12 minutes in win over Middle Tennessee (11/19/22) with 2 points and 2 rebounds ... Posted 9 points and 6 rebounds in first appearance of season, at BYU (11/16/22) on 4-of-5 FG ... Did not play in season opener vs. Missouri S&T (11/9/22) due to injury (knee).

Carper Career Highs
20, at Cal Poly, 2/8/20
Rebounds
11, at Cal Poly, 2/8/20
Field Goals
7, at Cal Poly, 2/14/19
Field Goal Attempts
11, vs. Washington, 12/23/19
Three-Point Field Goals
1, vs. Valparaiso, 2/12/22
Three-Point Field Goal Attempts
1, done 3x, last at Oklahoma, 3/15/22
Free Throws
8, at Cal Poly, 2/8/20
Free Throw Attempts
10, at Cal Poly, 2/8/20
Assists
2, done 5 times
Blocked Shots
3, done 3x, last at Saint Mary's, 12/7/22
Steals
2, vs. UC Santa Barbara, 1/18/20

Donovan	Clay C	aree	r Statist	ics														
Year	G-GS	Min	FG-A	Pct	3FG-A	Pct	FT-A	Pct	OR-DR	Reb	Avg	PF-D	Α	TO	BS	ST	Pts	Avg
2019-20*	35-33	1004	132-292	.452	32-112	.286	33-51	.647	48-114	162	4.6	65-0	59	40	36	20	329	9.4
2020-21*	28-26	910	106-271	.391	20-98	.204	50-73	.685	35-120	155	5.5	76-3	63	64	35	21	282	10.1
2021-22	34-34	1099	116-216	.537	15-48	.313	38-51	.745	44-165	209	6.1	77-3	59	38	36	21	285	8.4
2022-23	21-19	644	87-185	.470	9-32	.281	41-62	.661	38-81	119	5.7	57-2	76	60	18	21	224	10.7
MSU Total	55-53	1743	203-401	.506	24-80	.300	79-113	.699	82-246	328	6.0	134-5	135	98	56	42	509	9.3
NCAA Total	118-112	3657	441-964	.457	76-290	.262	162-237	.684	165-480	645	5.5	275-8	257	202	127	83	1120	9.5
* Valparaiso (NCAA	DI)																	
Dawson (Carper	Care	er Stati	stics														
Year	G-GS	Min	FG-A	Pct	3FG-A	Pct	FT-A	Pct	OR-DR	Reb	Avg	PF-D	Α	TO	BS	ST	Pts	Avg
2018-19*	26-0	210	33-52	.635	0-0		13-32	.406	18-41	59	2.3	36-1	8	16	5	5	79	3.0
2019-20*	28-22	465	73-119	.613	0-0		21-45	.467	45-64	109	3.9	73-2	8	33	16	8	167	6.0
2020-21	3-0	13	0-2	.000	0-0	.000	1-2	.500	0-3	3	1.0	1-0	1	1	1	0	1	0.3
2021-22	26-0	154	18-31	.581	1-2	.500	5-10	.500	14-23	37	1.4	24-0	5	10	9	2	42	1.6
2022-23	7-2	96	13-23	.565	0-0	.000	6-15	.400	7-12	19	2.7	12-0	2	7	4	1	32	4.6
MSU Total	36-2	263	31-56	.554	1-2	.500	12-27	.444	21-38	59	1.6	37-0	8	18	14	3	75	2.1
NCAA Total * at Hawaii (NCAA L	90-22	842	124-204	.608	1-2	.500	40-89	.449	77-131	208	2.3	134-3	22	60	31	15	289	3.2



Kendle Moore

Guard
6-0 | 155 | Senior
Danville, Illinois
Danville High | Colorado St.
Individualized
Studies

2022-23 Highlights

Transfer from Colorado State ... Matched career-high with 7 rebounds in road win at Drake (1/18/23) ... Had team-high 3 assists in home win over Indiana State (1/15/23) ... Snagged 3 steals at Belmont (1/7/23) ... Dished out 3 assists in home win over Evansville (1/4/23) ... Came off the bench to contribute 13 points in win over Drake (1/1/23) with 3 treys ... Racked up 15 points off the bench in win at UNI (12/28/22) with 3 treys and 4-of-4 FT's ... Had a pair of assists in home win over Central Michigan (12/18/22) in reserve appearance ...

Contributed 7 points on 3-of-5 FG vs. Purdue Fort Wayne (12/10/22) ... Scored 6 points with a 3-pointer at Saint Mary's (12/7/22) ... Had team-high 7 points, 2 steals vs. Bradley (12/3/22) in MVC home opener ... Had 6 points, 2 steals at UIC (11/30/22) in Valley opener ... Produced 13 points, 5 rebounds, 4 assists vs. Oakland (11/27/22) in Nassau ... Racked up 9 points vs. Ball State (11/26/22) in Nassau ... Had team-high 12 points in loss to UNCW in Nassau (11/25/22) ... Scored 9 points in just 18 minutes on the floor with 3 treys vs. Middle Tennessee (11/19/22) ... Played 22 minutes in start at BYU (11/16/22) ... Racked up 8 points and 5 rebounds vs. Missouri S&T (11/9/22).

K.Moore Career Highs 26, vs. Colorado Christian, 11/7/18 Rebounds 7, done 5x, last at Drake, 1/18/23 Field Goals 9, done 3x, last at Utah State, 2/26/22 Field Goal Attempts 14, vs. Tulsa, 12/21/19 Three-Point Field Goals 7, vs. Air Force, 2/29/20 Three-Point Field Goal Attempts 12, vs. San Jose State, 1/16/21 Free Throws 7, vs. Montana St., 11/14/18 7, at Utah State, 1/21/21 Free Throw Attempts 8, at Utah State, 1/21/21 9, vs. New Mexico, 1/12/19 **Blocked Shots** 2, at Boise State, 2/27/19 Steals 5, vs. FGCU, 11/20/18



Bryan Trimble Jr.

Guard
6-3 | 205 | Senior
Kansas City, Missouri
Sunrise Christian I Akron
Individualized
Studies

2022-23 Highlights

Transfer from Akron ... Hit double-figures for 3rd straight game with 12 points, 6 rebounds vs. SIU (1/21/23) ... Scored 16 points with 4 treys and 5 rebounds at Drake (1/18/23) with 2 game-clinching FTs in OT ... Had breakout game in home win over Indiana State (1/15/23), posting season-high 20 points on 5-of-10 threes and 5-of-5 FT's ... Played 9 minutes at Illinois State (1/11/23), his first appearance in 6 games, with a steal and a rebound ... Had 3 assists vs. Purdue Fort Wayne (12/10/22) at home

... Scored 5 points in Valley home opener vs. Bradley (12/3/22) ... Had 6 points behind a pair of threes at UIC (11/30/22) ... Produced team-high 14 points vs. Oakland (11/27/22) in Nassau, with 4 treys Logged 9 points, all on 3-pointers, vs. Ball State (11/26/22) ... Posted 7 points vs. UNCW (11/25/22) ... Scored 5 points in starting role vs. Middle Tennessee (11/19/22) ... Was 3-of-5 from three at BYU (11/16/22) and finished with 11 points ... Scored 9 points behind three triples in season opener vs. Missouri S&T (11/9/22) ... Was 6-of-12 from 3-point range with a game-high 20 points vs. Newman in exhibition game (11/5/22)

Trimble Career Highs
Points
33, at Bowling Green, 1/20/22
Rebounds
6, vs. DePaul, 1/12/19
6, vs. Eastern Michigan, 1/26/21
6, vs. Southern Illinois, 1/21/23
Field Goals
10, at Bowling Green, 1/20/22
Field Goal Attempts
16, done 2x, last vs. App St., 11/23/21
Three-Point Field Goals
10, at Bowling Green, 1/20/22
Three-Point Field Goal Attempts
14, done 3x, last vs. App. St, 11/23/21
Free Throws
5, vs. Indiana State, 1/15/23
Free Throw Attempts
5, vs. Bowling Green, 3/11/21
Assists
4, at Toledo, 1/28/22
Blocked Shots
2, vs. DePaul, 1/12/19
Steals
3, done 3x, last vs. App. St., 11/23/21

Kendle M	oore (Caree	r Statist	tics														
Year	G-GS	Min	FG-A	Pct	3FG-A	Pct	FT-A	Pct	OR-DR	Reb	Avg	PF-D	Α	TO	BS	ST	Pts	Avg
2018-19*	32-31	932	98-205	.478	34-106	.321	45-57	.789	5-73	78	2.4	87-0	86	53	3	42	275	8.6
2019-20*	32-32	970	93-203	.458	60-138	.435	42-58	.724	6-65	71	2.2	62-0	69	38	0	42	288	9.0
2020-21*	27-27	800	97-214	.453	48-134	.358	42-46	.913	12-66	78	2.9	67-0	41	52	2	37	284	10.5
2021-22*	29-29	726	71-160	.444	30-94	.319	17-21	.810	9-66	75	2.6	50-1	54	30	1	32	189	6.5
2022-23	21-16	502	51-133	.383	27-79	.342	17-22	.773	16-36	52	2.5	36-0	26	34	0	24	146	7.0
NCAA Total * at Colorado State		5 3930	410-915	.448	199-551	.361	163-204	.799	48-306	354	2.5	302-1	276	207	6	177	1182	8.4
Bryan Tri	mhla	Ir Ca	roor Sta	tictic														

NCAA Total * at Colorado State	141-13: (NCAA DI)	5 3930	410-915	.448	199-551	.361	163-204	.799	48-306	354	2.5	302-1	276	207	6	177	1182	8.4
Bryan Tri	mble J	lr. Ca	reer Sta	tistic	s													
Year	G-GS	Min	FG-A	Pct	3FG-A	Pct	FT-A	Pct	OR-DR	Reb	Avg	PF-D	Α	TO	BS	ST	Pts	Avg
2017-18*	32-0	555	34-95	.358	26-81	.321	6-7	.857	4-33	37	1.2	52-1	13	5	2	8	100	3.1
2018-19*	33-3	537	26-79	.329	24-75	.320	2-2	1.000	2-42	44	1.3	58-0	14	14	9	10	78	2.4
2020-21**	23-20	648	92-233	.395	74-186	.398	19-22	.864	6-43	49	2.1	47-2	10	20	4	19	277	12.0
2021-22**	23-22	647	82-227	.361	61-180	.339	15-21	.714	1-47	48	2.1	43-0	17	18	0	17	240	10.4
2022-23	15-10	377	38-117	.325	33-100	.330	11-11	1.000	2-34	36	2.4	28-1	12	6	2	6	120	8.0
NCAA Total	126-55	2764	272-751	.362	218-622	.350	53-63	.841	15-199	214	1.7	228-4	66	63	17	60	815	6.5

* at St. Johns (NCAA DI); ** at Akron (NCAA DI)



Dalen Ridgnal

Forward 6-7 | 215 | Senior Kansas City, Missouri Lincoln Acad. I Georgia **General Studies**

2022-23 Highlights

Transfer from Georgia ... Logged 9 points, team-high 10 rebounds, 2 steals in home win over Indiana State (1/15/23) ... Recorded 14 points, 7 rebounds and 3 treys at Illinois State (1/11/23) ... Was 3-for-3 from the field with a pair of threes, 6 rebounds and 2 blocks at Belmont (1/7/23) while eclipsing 150 career rebounds ... Registered 14 points, 9 rebounds, and a pair of treys in win over Evansville (1/4/23) ... Posted game-highs and career-highs with 24 points, 11 rebounds and 5 3-pointers on 8-of-13 FG in win at UNI (12/28/22) ... Had

breakout effort in home win over Central Michigan (12/18/22) with 16 points, 8 rebounds, 3 treys in first MSU start ... Played 23 minutes and posted career-high 13 points with 7 rebounds and 3 treys at Oral Roberts (12/15/22) ... Logged 5 points, 4 rebounds in 17-minute outing vs. PFW (12/10/22) with a 3-pointer ... Snagged 5 rebounds in 8-minute stretch at Saint Mary's (12/7/22) to eclipse 100 career caroms ... Had a steal in win over Oakland (11/27/22) ... Posted 4 points and 4 rebounds vs. Ball State (11/25/22) ... Snagged 2 rebounds in 9 minuts vs. UNCW (11/25/22) ... Scored 3 points with 3 rebounds and 2 steals vs. Middle Tennessee (11/19/22) ... Had 2 points at BYU (11/16/22) ... Posted 5 rebounds in 16 minutes off the bench in season opener

vs. Missouri S&T (11/9/22).

Ridgnal Career Highs

Points

24, at Northern Iowa, 12/28/22

Rebounds

11, at Northern Iowa, 12/28/22

Field Goals

8, at Northern Iowa, 12/28/22

Field Goal Attempts

16, vs. Central Michigan, 12/18/22

Three-Point Field Goals

5, at Northern Iowa, 12/28/22

Three-Point Field Goal Attempts

10, vs. Central Michigan, 12/18/22

Free Throws

4, at Oral Roberts, 12/15/22

4, vs. Indiana State, 1/15/23

Free Throw Attempts

4, done 5x, last vs. Indiana St., 1/15/23

Assists

2, done 4x, last vs. Indiana St., 1/15/23

Blocked Shots

2, vs. Evansville, 1/4/23

2, at Belmont, 1/7/23

2, vs. Middle Tennessee, 11/19/22

2, vs. Indiana State, 1/15/23

Jonathan Mogbo

Forward 6-8 | 225 | Junior **West Palm Beach, Florida** Forest Hill High I NE Okla. Admin. Management

2022-23 Highlights

Transfer from Northeastern Oklahoma A&M ... Posted 12 points on 5-of-7 FG and 5 rebounds in home win over UIC (1/24/23) ... Tallied 14 points, 11 rebounds vs. SIU (1/21/23) ... Had steal and dunk in first play of game in road win at Drake (1/18/23) ... Registered 6 rebounds vs. Indiana State (1/15/23) ... Posted 12 points, 12 rebounds, 3 assists at Illinois

State (1/11/23) ... Had 3 blocks, 3 assists at Belmont (1/7/23) ... Logged first career double-double with 14 points, 10 rebounds and 5 steals vs. Evansville (1/4/23) ... Had 7 points, 8 rebounds, 4 steals in start vs. Drake (1/1/23) ... Posted 12 points, 5 rebounds, 3 blocks, 4 steals, 3 assists in win over Central Michigan (12/18/22) ... Had team-high and career-high 14 points at Oral Roberts (12/15/22) on 6-of-7 FG with 7 rebounds ... Did not play at Saint Mary's (12/7/22) or vs. PFW (12/10/22) ... Had 5 points, 4 rebounds vs. Bradley (12/3/22) in Valley home opener ... Narrowly missed a double-double at UIC (11/30/22) in Valley opener with 9 points, 10 rebounds, 2 blocks ... After a one-game hiatus, he returned to starting lineup vs. Oakland (11/27/22) with 8 points, 6 rebounds and 2 blocks ... Blocked 2 shots and made his only shot attempt in loss to Ball State (11/26/22) in Nassau ... Captured 5 caroms vs. UNCW (11/25/22) ... Snagged 6 rebounds and 2 steals at BYU (11/16/22) ... Was 3-of-6 from 3- point range in season opening win over Missouri S&T (11/9/22).

Mogbo Career Highs

14. at Oral Roberts. 12/15/22

14. vs. Evansville, 1/4/23

14, vs. Southern Illinois, 1/21/23

Rebounds

12, at Illinois State, 1/11/23

Field Goals

6, at Oral Roberts, 12/15/22

6, vs. Evansville, 1/4/23

6, vs. Southern Illinois, 1/21/23

Field Goal Attempts

10, vs. Evansville, 1/4/23

Three-Point Field Goal Attempts

Free Throws

4, vs. Central Michigan, 12/18/22

4, at Illinois State, 1/11/23

Free Throw Attempts

7, at Illinois State, 1/11/23

4, at Oral Roberts, 12/15/22

4, at Northern Iowa, 12/28/22

Blocked Shots

3, vs. Missouri S&T, 11/9/22

3, vs. Central Michigan, 12/18/22

3, at Belmont, 1/7/23

Steals

5, vs. Evansville, 1/4/23

Dalen Ridgnal Career Statistics

Year	G-GS	Min	FG-A	Pct	3FG-A	Pct	FT-A	Pct	OR-DR	Reb	Avg	PF-D	Α	TO	BS	ST	Pts	Avg
2019-20*	31-18	747	190-398	.477	44-131	.336	83-114	.728	104-224	328	10.6	86-2	53	60	54	52	507	16.4
2020-21*	29-29	794	206-434	.475	60-155	.387	139-166	.837	125-246	371	12.8	76-0	59	59	64	68	611	21.1
2021-22**	28-1	289	25-70	.357	13-44	.295	12-18	.667	15-66	81	2.9	27-0	11	7	6	4	75	2.7
2022-23	21-9	406	43-96	.448	24-62	.387	17-21	.810	30-64	94	4.5	36-0	11	14	9	14	127	6.0
NCAA Total * at Cowley (Kan.)		695 AA); ** at G	68-166 eorgia (NCAA DI)	.410	37-106	.349	29-39	.744	45-130	175	3.6	63-0	22	21	15	18	202	4.1

Jonathan Mogbo Career Statistics

Year	G-GS	Min	FG-A	Pct	3FG-A	Pct	FT-A	Pct	OR-DR	Reb	Avg	PF-D	Α	TO	BS	ST	Pts	Avg
2020-21*	23-13	522	74-149	.497	3-12	.250	35-57	.614	56-79	135	5.9	57-0	49	40	44	27	186	8.1
2021-22**	30-29	903	174-350	.497	9-26	.346	73-112	.652	83-225	308	10.3	71-1	99	66	42	55	430	14.3
2022-23	19-17	435	62-111	.559	0-0	.000	27-56	.482	41-77	118	6.2	36-1	28	33	22	33	151	7.9
Juco Total	53-42	1425	248-499	497	12-38	316	108-169	639	139-304	443	8.4	128-1	148	106	86	82	616	11 6



Chance Moore

Guard 6-6 | 205 | Sophomore Brookhaven, Georgia McEachern High | Arkansas Undeclared

2022-23 Highlights

Transfer from Arkansas ... Hit go-ahead 3-pointer with 48 seconds left in win over UIC (1/24/23) at home ... Snagged 2 steals in win at Drake (1/18/23) ... Played 42 minutes and posted team-high 17 points in OT loss at Illinois State (1/11/23) ... Posted a dozen points behind 7-of-11 FTs at Belmont (1/7/23) ... Scored team-high 19 points with 5 triples in reserve effort vs. Evansville (1/4/23) ... Knocked down 3 treys in home win over Drake (1/1/23) with 5 rebounds ... Racked up 13 points and 3 blocks in win at UNI (12/28/22) with a pair of treys ... Had 6 points, 5 rebounds, 3 assists in 15-minute effort vs. Central Michigan (12/18/22) ... Posted 8 points at Oral Roberts (12/17/22) with a pair of threes ...

In first collegiate start, logged gamehigh 23 points (on 9-of-15 FG) with 6 rebounds vs. Purdue Fort Wayne (12/10/22) ... Shared team-high with 12 points at Saint Mary's (12/7/22) with a pair of threes ... Snagged 2 steals vs. Bradley (12/3/22) ... Had 17 points at UIC (11/30/22) in Valley opener with 3 treys ... Missed Oakland game (11/27/22) with hip injury ... Had 14 points in 14 minutes off the bench vs. Ball State (11/26/22) in Nassau on 4-of-5 FG ... Posted 7 points, team-high 6 rebounds vs. UNCW (11/25/22) ... Was MSU's top scorer for third straight game with 19 points on 8-of-9 FG and 3-of-4 threes vs. Middle Tennessee (11/19/22) ... Led Bears with 18 points and 11 rebounds at BYU (11/16/22) on 6-of-13 FG with three treys ... Had game-high 18 points in his MSU debut vs. Missouri S&T (11/9/22) behind 6-of-10 shots with 6 rebounds and three triples.

C.Moore Career Highs

Points

23, vs. Purdue Fort Wayne, 12/10/22

Rebounds

11, at BYU, 11/16/22

Field Goals

9, vs. Purdue Fort Wayne, 12/10/22

Field Goal Attempts

15, vs. Purdue Fort Wayne, 12/10/22

15, at Illinois State, 1/11/23

Three-Point Field Goals

5, vs. Evansville, 1/4/23

Three-Point Field Goal Attempts

10, at Illinois State, 1/11/23

Free Throws

7, at Belmont, 1/7/23

Free Throw Attempts

11, at Belmont, 1/7/23

Assists

3, vs. Central Michigan, 12/18/22

Blocked Shots


3, at Northern Iowa, 12/28/22

Steals

2, vs. Middle Tennessee, 11/19/22

2, vs. Bradley, 12/3/22

2, at Drake, 1/18/23



Alston Mason

Guard 6-2 | 175 | Sophomore Overland Park, Kansas Blue Valley NW | Oklahoma Undeclared

2022-23 Highlights

Transfer from Oklahoma ... Had career game in win over UIC (1/24/23) with 19 points, 5 rebounds, 5 assists and 8-of-9 free throws ... Poured in 9 points vs. SIU at home (1/21/23) ... Broke out in win at Drake (1/18/23) with 13 points and 4-for-4 at the line in road victory ... Had key first-half layup in win over Indiana State (1/15/23) ... Dished out 3 assists and scored 4 points in OT loss at Illinois State (1/11/23) ... Did not play at UNI (12/28/22) ... Notched 14 points, 3 assists and 3 steals vs. Purdue Fort Wayne (12/10/22) ... Shared team lead with 12 points on 5-of-8 FG at Saint Mary's (12/7/22) ... Played 17 minutes vs. Bradley (12/3/22) with 4 points, 2 assists in reserve ... Had 2 steals at UIC (11/30/22) ... Posted 10 points, 4 assists in fourth straight start, a 12-point win over Oakland (11/27/22) in Nassau ... Registered 12 points vs. Ball State (11/26/22) on 4-of-13 FG with 3 rebounds ... Points 5 points (all free throws) and 5 rebounds vs. UNCW (11/25/22) ...

Erupted for 16 points, 4 triples and 3 assists in home win over Middle Tennessee (11/19/22) ... Had 6 points at BYU (11/16/22), including game-tying basket with 7 seconds left ... Had 13 points on 5-of-6 shooting in season opener vs. Missouri S&T (11/9/22) ... Played 24 minutes off the bench vs. Newman (11/5/22) in exhibition game with 9 points, 2 assists and 2 steals.

Mason Career Highs

Points

19, vs. UIC, 1/24/23

Rebounds

5. vs. UNCW. 11/25/22

5, vs. UIC, 1/24/23

Field Goals

6, vs. Purdue Fort Wayne, 12/10/22 Field Goal Attempts

15, vs. UIC, 1/24/23

Three-Point Field Goals

4. vs. Middle Tennessee. 11/19/22

Three-Point Field Goal Attempts

9. vs. Purdue Fort Wayne. 12/10/22

Free Throws

8, vs. UIC, 1/24/23

Free Throw Attempts

9, vs. UIC, 1/24/23

Assists

5, vs. UIC, 1/24/23

Steals

3, vs. Purdue Fort Wayne, 12/10/22

Chance Moore Career Statistics

Year	G-GS	Min	FG-A	Pct	3FG-A	Pct	FT-A	Pct	OR-DR	Reb	Avg	PF-D	Α	TO	BS	ST	Pts	Avg
2021-22*	5-0	8	2-4	.500	1-2	.500	0-0	.000	1-2	3	0.6	2-0	0	0	0	0	5	1.0
2022-23	20-3	432	76-170	.447	35-95	.368	36-59	.610	15-60	75	3.8	39-1	14	27	9	13	223	11.2
NCAA Total	25-3	440	78-174	448	36-97	371	36-59	610	16-62	78	3.1	41-1	14	27	q	13	228	9 1

Alston Mason Career Statistics

* at Arkansas (NCAA DI)

* at Oklahoma (NCAA DI)

Year	G-GS	Min	FG-A	Pct	3FG-A	Pct	FT-A	Pct	OR-DR	Reb	Avg	PF-D	Α	TO	BS	ST	Pts	Avg
2021-22*	18-0	108	9-33	.273	3-18	.167	4-6	.667	2-6	8	0.4	6-0	4	14	0	8	25	1.4
2022-23	20-9	419	53-145	.366	20-73	.274	25-30	.833	8-21	29	1.5	22-0	33	26	0	14	151	7.6
NCAA Total	38-9	527	62-178	.348	23-91	.253	29-36	.806	10-27	37	1.0	28-0	37	40	0	22	176	4.6



James Graham

Guard / Forward 6-7 | 215 | Junior Milwaukee, Wisconsin Nicolet High | Maryland Public Relations

2

2022-23 Highlights

Transfer from Maryland ... Had 7 rebounds and 4 blocks in return to MSU rotation in home win over UIC (1/24/23) ... Missed 7 games with a hand injury from 1/1/23 to 1/21/23 ... Earned start in win at UNI (12/28/22) before leaving game with a hand injury ... In first career start, went 4-of-7 from 3-point range to finish with 12 points and 2 blocks vs. Central Michigan (12/18/22) in 34 minutes at home ... Went 3-for-4 from 3-point range for 9 points at Oral Roberts (12/16/22)

Points

... Matched career high with 4 rebounds vs. Purdue Fort Wayne (12/10/22) ... Had a key second-half three at Saint Mary's (12/7/22) ... Blocked 2 shots and had 3 rebounds at UIC (11/30/22) ... Made 5-of-6 FG and drained 3 triples in win over Oakland (11/27/22) for 13 points in Nassau ... Saw 7 minutes in reserve vs. Ball State (11/26/22) ... Played 2 minutes in MSU debut vs. Middle Tennessee at home (11/19/22) ... Did not play in first two games of season due to injury (Achilles).

Career Total 26-9

202

11-31

.355

7-25

13, vs. Oakland, 11/27/22 Rebounds 7, vs. UIC, 1/24/23 Field Goals 5, vs. Oakland, 11/27/22 **Field Goal Attempts** 7, vs. Purdue Fort Wayne, 12/10/22 7, vs. Central Michigan, 12/18/22 Three-Point Field Goals 4, vs. Central Michigan, 12/18/22 **Three-Point Field Goal Attempts** 7, vs. Central Michigan, 12/18/22 Free Throws 2, vs. Quinnipiac, 11/9/21 Free Throw Attempts 2, vs. Quinnipiac, 11/9/21 Assists 1, at Michigan, 1/19/21 1. vs. Central Michigan, 12/18/22 **Blocked Shots**

4, vs. UIC, 1/24/23

1, at UIC, 11/30/22 1, vs. Bradley, 12/3/22

1, vs. UIC, 1/24/23

1, vs. Purdue Fort Wayne, 12/10/22

Steals

Graham Career Highs



Raphe Ayres

Guard 6-5 | 205 | Sophomore Arlington, Virginia Vermont Academy General Business



2022-23 Highlights

Hit a 3-pointer and fouled out of first career game in OT loss at Illinois State (1/11/23) ... Produced 5 points, including a key first-half 3-pointer at Belmont (1/7/23) in his fifth straight start ... Knocked down a 3-pointer in win over Evansville (1/4/23) with a steal in his 10th appearance of season ... Started third straight game in home win over Drake (1/1/23) ... Matched career high with 5 rebounds in win at UNI (12/28/22) in starting effort ... In first career start, led Bears to home win over Central Michigan (12/18/22) with 7 points, 2 rebounds, and a 3-pointer in 19 minutes ... Scored career-high 10 points in 17-minute stint at Oral Roberts (12/17/22) with a 3-pointer, 3-of-3 FTs .. Had 3 rebounds and 2 steals vs. Bradley (12/3/22) in MVC home opener ... Played 2 minutes vs. UNCW in

opening round of Nassau Tournament (11/25/22) ... Saw 2 minutes off the bench in win over Middle Tennessee (11/19/22) ... Played 12 minutes in season opener vs. Missouri S&T (11/9/22) ... Redshirted in 2021-22.

Ayres Career Highs
Points
10, at Oral Roberts, 12/16/22
Rebounds
5, vs. Missouri S&T, 1/17/21
5, at Northern Iowa, 12/28/22
Field Goals
3, at Oral Roberts, 12/16/22
Field Goal Attempts
5, vs. Northwestern State, 12/19/20
5, at Oral Roberts, 12/16/22
Three-Point Field Goals
2, vs. Northwestern State, 12/19/20
Three-Point Field Goal Attempts
4, vs. Northwestern State, 12/19/20
Free Throws
3, at Oral Roberts, 12/16/22
Free Throw Attempts
3, at Oral Roberts, 12/16/22
3, vs. Central Michigan, 12/18/22
Assists
1, done 5x, last at UNI, 12/28/22
Steals
2, vs. Bradley, 12/3/22

James G	raham	Care	er Stati	stics														
Year	G-GS	Min	FG-A	Pct	3FG-A	Pct	FT-A	Pct	OR-DR	Reb	Avg	PF-D	Α	TO	BS	ST	Pts	Avg
2020-21*	8-0	36	4-11	.364	2-9	.222	0-0	.000	0-10	10	1.3	2-0	1	3	0	0	10	1.3
2021-22*	1-0	5	0-1	.000	0-1	.000	2-2	1.000	1-0	1	1.0	0-0	0	1	0	0	2	2.0
2022-23	11-2	214	17-40	.425	14-33	.424	0-0	.000	8-15	23	2.1	13-0	2	7	9	4	48	4.4
NCAA Tota * at Maryland (NC		256	21-52	.404	16-43	.372	2-2	1.000	9-25	34	1.7	15-0	3	11	9	4	60	3.0
Raphe A	yres Ca	areer	Statisti	ics														
Year	G-GS	Min	FG-A	Pct	3FG-A	Pct	FT-A	Pct	OR-DR	Reb	Avg	PF-D	Α	TO	BS	ST	Pts	Avg
2020-21	10-0	44	3-11	.273	2-9	.222	0-0	.000	2-7	9	0.9	2-0	2	2	0	1	8	0.8
2022-23	16-9	158	8-20	.400	5-16	.313	7-8	.875	3-15	18	1.1	16-1	3	7	0	5	28	1.8

.875

5-22

27

1.0

18-1

7-8

.280

36



Damien Mayo Jr.

Guard 6-3 | 205 | Freshman St. Louis, Missouri Link Year Prep Entrepreneurship

2022-23 Highlights

Had 5 rebounds in home win over UIC (1/24/23) ... Contributed 4 points, 2 rebounds and 2 assists on 2-of-2 FG vs. SIU (1/21/23) at home ... Scored 4 points and snagged 2 rebounds in road win at Drake (1/18/23) with a key blocked shot ... Registered 4 rebounds at Belmont (1/7/23) in 5th straight start ... Tallied 4 rebounds in home win over Drake (1/11/23), his third straight start ... Posted career-high 13 points on 6-of-7 field goals in win at UNI (12/28/22) ... Scored 8 points in second start of season with 4 assists and 2 blocks in 31 minutes vs. Central Michigan (12/18/22) ... Dropped 9 points on Oral Roberts (12/16/22) on 4-of-8 FG, with a 3-pointer ... Had 2 points in 11-minute appearance at Saint Mary's (12/7/22) ... Scored 4 points on 2-of-3 FG in first career start vs. Bradley (12/3/22) in 21-minute assignment ... Snagged 5 rebounds at UIC (11/30/22) in

MVC opener ... Had 5 points, 6 rebounds and 4 assists in 24-minute effort vs. Oakland (11/27/22) ... Grabbed 2 rebounds vs. UNCW (11/25/22) ... Notchd 3 boards, 2 steals and several hustle plays in loss to Ball State (11/26/22) in Nassau ... Scored 4 points and dished out 2 assists in home win over Middle Tennessee (11/19/22) ... Played 6 minutes at BYU (11/16/22) with 2 points and a steal ... Recorded 4 points plus 2 rebounds vs. Missouri S&T (11/9/22).

Mayo Career Highs Points 13, at Northern Iowa, 12/28/22 Rebounds 6, vs. Oakland, 11/27/22 **Field Goals** 6, at Northern Iowa, 12/28/22 Field Goal Attempts 8, at UIC, 11/30/22 8, at Oral Roberts, 12/16/22 **Three-Point Field Goals** 1, done 4x, last at UNI, 12/28/22 Three-Point Field Goal Attempts 3, vs. Missouri S&T, 11/9/22 3, at UIC, 1/30/22 Free Throws 2, vs. UIC, 1/24/23 Free Throw Attempts 5, vs. Central Michigan, 12/18/22 Assists 4, vs. Oakland, 11/27/22 **Blocked Shots** 2, vs. Central Michigan, 12/18/22 Steals 2, vs. Ball State, 11/26/22 2, at Northern Iowa, 12/28/22



N.J. Benson

Forward 6-8 | 225 | Freshman Mt. Vernon, Illinois Mt. Vernon Township High Undeclared

2022-23 Highlights

Had 2 points, 2 rebounds and 2 blocks in home win over Indiana State (1/15/23) ... Eclipsed season-high with 9 points on 3-of-4 FG and 3-of-4 FT vs. Evansville (1/4/23) ... Was 2-for-2 at the FT line vs. Central Michigan (12/18/22) in home win ... Played 13 minutes in first career start at Oral Roberts (12/17/22) with 2 points, 1 rebound ... Snagged 5 rebounds in just 10 minutes vs. Purdue Fort Wayne (12/10/22) with a blok ... Posted 7 points on 3-of-4 FG with 2 dunks vs. Bradley (12/3/22) at home ... Had 8 points, 8 rebounds at UIC (11/30/22) in 15-minute appearance with 2 assists. Was 3-of-4 from the field vs. Ball State (11/26/22) for 6 points and 4 rebounds ... Had 3 points, 3 rebounds vs. UNCW (11/25/22), the day after his birthday ... Scored 2 points and pulled 2 rebounds in 9-minute assignment vs. Middle Tennessee (11/19/22) in home win ... Played in first road game at BYU (11/16/22)

... Posted 8 points in 12 minutes off the bench vs. Missouri S&T (11/9/22) behind 4-of-5 FG and 3 rebounds.

Benson Career Highs
9, vs. Evansville, 1/4/23
Rebounds
8, at UIC, 11/30/22
Field Goals
4, vs. Missouri S&T, 11/9/22
4, at UIC, 11/30/22
Field Goal Attempts
6, at UIC, 11/30/22
Three-Point Field Goals
0
Three-Point Field Goal Attempts
0
Free Throws
3, vs. Evansville, 1/4/23
Free Throw Attempts
4, vs. UNCW, 11/25/22
4, vs. Evansville, 1/4/23
Assists
2, at UIC, 11/30/22
Blocked Shots
2, vs. Indiana State, 1/15/23
Steals
1, at UIC, 11/30/22
1, vs. Evansville, 1/4/23

Damien Mayo Jr. Career Statistics Year G-GS Min FG-A Pct

Year	G-GS	Min	FG-A	Pct	3FG-A	Pct	FT-A	Pct	OR-DR	Reb	Avg	PF-D	Α	TO	BS	ST	Pts	Avg
2022-23	20-6	366	28-71	.394	4-21	.190	5-16	.313	15-35	50	2.5	25-0	23	20	7	7	65	3.3
MSU Total	20-6	366	28-71	.394	4-21	.190	5-16	.313	15-35	50	2.5	25-0	23	20	7	7	65	3.3

N.J. Benson Career Statistics

Year	G-GS	Min	FG-A	Pct	3FG-A	Pct	FT-A	Pct	OR-DR	Reb	Avg	PF-D	Α	TO	BS	ST	Pts	Avg
2022-23	17-1	163	22-37	.595	0-0	.000	7-18	.389	17-21	38	2.2	17-0	3	11	6	2	51	3.0
MSU Total	17-1	163	22-37	.595	0-0	.000	7-18	.389	17-21	38	2.2	17-0	3	11	6	2	51	3.0

MSU RECORDS SUMMARY

Games Played

Season: 36, Kyle Weems, Adam Leonard, Jermaine Mallett, Will Creekmore, Nafis Ricks, Caleb Patterson,

Career: 134, Kyle Weems, 2008-12

Winning Games Played Season: 28, Winston Garland, Greg Bell, Basil Robinson, Stan Worthy, 1986-87

Career: 87, Kelby Stuckey, 1985-89

Minutes Played

Game: 59, Kelby Stuckey, vs. Kansas State (3ot), 12/8/87 Season: 1,277, Darryl Reid, 1990-91

Career: 3,995, Johnny Murdock, 1991-95 Average Minutes Played per Game

Season: 37.6, Darryl Reid, 1990-91 Career: 36.5, Mike Robinson, 1978-80

Points Scored

Half: 27, Jimmie Dull, vs. Kentucky Wesleyan, 2/7/77 (1&2) 27, Isiaih Mosley vs. Northern Iowa, 1/8/22 (2nd) Game: 53, Jimmie Dull, vs. Ky. Wesleyan, 2/7/77 Game, Two Players: 78 (Jimmie Dull 53, Charley Moore 25), vs. Kentucky Wesleyan, 2/7/77

First MSU Game: 33, Ryan Thornton, vs. Indiana St, 12/22/90

Season: 720, Winston Garland, 1986-87

Season, Two Players:

1247 (Isiaih Mosley 692, Gaige Prim 555), 2021-22 1179 (Daryel Garrison 617, Dennis HIII 562), 1973-74

Senior Year: 720, Winston Garland, 1986-87 Junior Year: 692, Isiaih Mosley, 2021-22 Sophomore Year: 645, Danny Moore, 1996-97 Freshman Year: 368, Marcus Marshall, 2012-13 First MSU Season: 645, Danny Moore, 1996-97 Career: 1,975, Daryel Garrison, 1971-75 Two-Year Career: 1,248, Winston Garland, 1985-87

Scoring Average

Season: 24.5, Zack Townsend, 1971-72 Career: 18.5, Daryel Garrison, 1971-75 Two-Year Career: 22.2, Mike Robinson, 1978-80

Field Goals Made

Game: 20, Daryel Garrison, vs. Central. Mo., 2/8/75 Season: 277, Curtis Perry, 1969-70 Career: 830, Daryel Garrison, 1971-75 Consecutive: 19, Eric Gray, 2/29/84-3/9/84

Field Goals Attempted

Game: 37, Jimmie Dull, vs. Southeast Mo., 2/26/77 Season: 566, Daryel Garrison, 1973-74 Career: 1755, Daryel Garrison, 1971-75

Field Goal Percentage

Game: 1.000, Lou Shepherd (10/10), vs. NW Missouri, 2/2/67

(most recent), Tulio Da Silva (8/8) vs. Illinois St., 2/10/19 Season: .698 (192/275), Lee Campbell, 1989-90 Career: .680 (281/413), Lee Campbell, 1988-90

Three-Point Field Goals Made

Game: 8, Johnny Murdock, vs. Indiana St., 2/6/93; Johnny Murdock, vs. Oklahoma State, 1/19/94; Johnny Murdock, vs. Drake, 2/18/95; Kevin Ault, vs. Illinois State, 2/15/98 Season: 103, Adam Leonard, 2009-10 Career: 276. Blake Ahearn, 2003-07

Three-Point Field Goals Attempted

Game: 18, Johnny Murdock, vs. Oklahoma St., 1/19/94 Season: 264, Adam Leonard, 2009-10 Career: 720, Johnny Murdock, 1991-95

Three-Point Field Goal Percentage

Game (min. 5 made): 1.000 (6/6), Ron Mvouika, at UNI, 1/18/14

Season: .526 (20/38), Jason Gilbert, 2002-03 Career: .504 (57/113), Winston Garland, 1986-87

Free Throws Made

Game: 19, Bob Curl, vs. Truman State, 12/13/71 Season: 214, Danny Moore, 1996-97 Career: 538, Danny Moore, 1996-99 Consecutive: 60, Blake Ahearn, 12/20/03-2/14/04; and 12/19/04-2/26/05

Free Throws Attempted

Game: 24, Darryl Reid, vs. Hawaii, 11/25/90 Season: 276, Danny Moore, 1996-97 Career: 685, Danny Moore, 1996-99

Free Throw Percentage

Game: 1.000, done last by Jarred Dixon (10/10), vs. UNI 3/3/17

Season: .975, Blake Ahearn, 2003-04 (NCAA)

Career: .946 (435/460), Blake Ahearn, 2003-07 (NCAA) Consecutive FT's:

60 Blake Ahearn (12/20/03 - 2/14/04) 60 Blake Ahearn (12/19/04 - 2/28/05) 51 Blake Ahearn (12/15/05 - 1/29/06) 34 Blake Ahearn (12/22/06 - 1/24/07) 33 Isiaih Mosley (1/22/22 - 2/20/22)

Rebounds

Game: 31, Curtis Perry, vs. UT Arlington, 2/10/70

Game, Two Players: 39

Danny Bolden 21, Lou Shepherd 18, vs. NW Mo. 2/6/67; Curtis Perry 31, Chuck Williams 8, vs. vs. UTA 2/10/70

Season: 495, Alize Johnson, 2017-18 Career: 1,424, Curtis Perry, 1966-70 Two-Year Career: 735, Alize Johnson, 2016-18

Rebound Average

Season: 17.1, Curtis Perry, 1969-70 Career: 13.6, Curtis Perry, 1966-70

Game: 21, Andy Newton, vs. Ky. Wesleyan, 3/1/75

Season: 257. Arnold Bernard. 1990-91 Career: 507, Randy Towe, 1974-79

Personal Fouls

Season: 111, David Brewer, 1990-91 Career: 382, Kyle Weems 2008-12 Games Disqualified on Fouls

Season: 10. Jimmie Dull. 1976-77 Career: 19, Jimmie Dull, 1974-78

Game: 8, Winston Garland, vs. Pittsburgh, 3/12/86

Season: 82, Arnold Bernard, 1990-91 Career: 243, Kevin Ault, 1996-2000

Blocked Shots

Game: 7, Scott Hawk, vs. Ky. Wesleyan, 1/11/77; Ricky Johnson, vs. Valparaiso, 1/29/83; Gaige Prim, at Northern Iowa, 12/27/20 Season: 84, Danny Moore, 1998-99 Career: 201. Obediah Church, 2015-18

Turnovers

Game: 12, Keith Hilliard, vs. Chicago State, 2/20/82 Season: 134, Arnold Bernard, 1990-91 Career: 358, William Fontleroy, 1996-00

Team Records

Points Scored

Half: 66, vs. Central Missouri, 2/8/75 (first half) Game: 130, vs. Central Missouri, 2/8/75

Game, Loss: 97 at Central Missouri (106), 1/11/75 (ot) Game, Regulation Loss: 90 at Indiana State (93), 12/7/68 and vs. Fresno State (100), 11/27/99

Season: 2,628, 2021-22

Season, Scoring Average: 83.0, 1968-69 Season, Scoring Margin: +17.5, 1968-69 Greatest Margin of Victory, Game: 80, MSU 94, Missouri Wesleyan 14, 2/14/1918 Greatest Margin of Defeat, Game: 53, Puget Sound 103, MSU 50, 12/8/80

Field Goals Made

Game: 55, vs. Central Missouri, 2/8/75

Season: 1,004, 1973-74 Field Goals Attempted

Game: 105, vs. Stetson, 3/11/53 Season: 2,234, 1973-74

Field Goal Percentage

Game: .714 (40/56), vs. Texas Wesleyan, 12/3/88; and vs. Louisiana-Monroe (25/35)

Season: .530 (852/1607), 1984-85 Three-Point Field Goals Made

Game: 21, vs. Evangel, 12/30/21 Season: 283, 2021-22

Three-Point Field Goals Attempted

Game: 41, vs. Purdue Fort Wayne, 12/10/22

Season: 756, 2021-22

Three-Point Field Goal Percentage

Game (min. 6 made): .889 (8/9), vs. Tulsa, 12/2/89 Game (min 10 made): .688 (11/16), at Loyola, 2/17/19 Season: .406 (201/495), 2001-02

Free Throws Made

Game: 46, vs. Northwest Missouri State, 1/11/55 Season: 632, 1952-53

Free Throws Attempted

Game: 60, vs. Northwest Missouri State, 1/11/55 Season: 993, 1952-53

Free Throw Percentage

Game: 1.000, done many times, last at UNI (11/11), 2/24/18

Season: .797 (437-548), 2021-22

Rebounds

Game: 77, vs. Central Missouri, 1/28/67 Rebound Margin: +32, vs. Avila, 11/19/14

Season: 1,712, 1951-52

Rebound Average, Season: 54.0, 1968-69

Personal Fouls

Game: 36, vs. Central Missouri, 2/21/53

Season: 667, 2009-10

Assists

Game: 35, vs. Missouri-St. Louis, 1/8/75; vs. Central Missouri, 2/8/75: vs. Kentucky Wesleyan, 3/1/75

Season: 617, 1980-81

Steals

Game: 16, vs. UMSL, 2/7/79; vs. Wis-Superior, 1/25/82; vs. Arkansas, 12/6/82; vs. Chaminade, 2/8/86; vs. Minn.-Duluth, 1/3/87

Season: 299, 1998-99 **Blocked Shots**

Game: 14, vs. Northern Iowa, 3/1/90

Season: 139, 1998-99

Turnovers

Game: 30, vs. Nicholls State, 1/23/82; vs. Cleveland State, 2/22/86

Season: 484, 2007-08

Season Win-Loss Records

Most Games Played: 36, 2009-10 (24-12) Most Games Won: 28, 1986-87 (28-6) Most Games Lost: 22, 2012-13 (11-22) Best Winning Percentage: .929, 1923-24 (13-1) Most MIAA Games Won: 11, 1977-78 (11-1) Most MIAA Games Lost: 11, 1929-30 (5-11)

Best MIAA Winning Pct: 1.000, 1951-52 (10-0); 1965-66

(10-0), 1966-67 (10-0)

Cumulative MIAA Record: 349-207 (.628)

Total MIAA Titles Won: 19 (1928-31-34-35-49-50-52-53-

54-58-59-66-67-68-69-70-73-74-78)

Consecutive MIAA Titles: 5 (1966-67-68-69-70)

MIAA Tourney Record: 1-1 (.500)

Most Mid-Continent Games Won: 13, 1986-87 (13-1) Most Mid-Continent Games Lost: 6, 1984-85 (8-6) Best Mid-Continent Winning Pct: .929, 1986-87 (13-1) Cumulative Mid-Continent Record: 79-24 (.767) Total Mid-Continent Titles: 4 (1987-88-89-90)

Consecutive Mid-Continent Titles: 4 (1987-88-89-90) Mid-Continent Tourney Record: 9-4 (.692) Mid-Continent Tourney Titles: 2 (1987-89) Most MVC Games Won: 15, 2010-11 (15-3) Most MVC Games Lost: 15, 2008-09 (3-15) Best MVC Winning Pct: .833 (15-3), 2010-11 Cumulative Missouri Valley Record: 313-260 (.546)

Missouri Valley Tourney Record: 34-31 (.523) Missouri Valley Tourney Titles: 1 (1992) Most Home Games Played: 21, 2009-10 (19-2) Most Home Games Won: 19, 2009-10 (19-2) Most Road & Neutral Games Played: 19, 1951-52 Most Road & Neutral Games Won: 14, 1951-52

Most Road Games Won: 8, done 10 times, most recently in 2021-22

Most Consecutive Wins

Season: 21, 1948-49 Overall: 22, 1947-49

Home Games, Season: 14, 1948-49, 1958-59, 1968-69

Home Games, Overall: 41, 1/22/57 to 2/20/60 MIAA Games: 29, 2/23/65 to 2/5/68 MIAA Home Games: 23, 1/29/66 to 1/10/70

Mid-Continent Games: 10, 1/26/87 to 2/28/87 Mid-Continent Home Games: 23, 2/8/86 to 2/18/89

MVC Games: 12, 1/23/92 to 2/29/92 MVC Home Games: 8, 12/22/90-2/16/91; 1/15/92-2/29/92

Cons. Winning Seasons: 15, 1945-46 -1959-60

Total 20-Win Seasons: 30

Consecutive 20-Win Seasons: 8, 1985-86 to 1992-93

NAIA Tourney Record: 15-4 (.789) NCAA Division II Tourney Record: 23-10 (.697)

CollegeInsider.com Postseason Tourney Rec: 4-1 (.800) National Invitation Tournament Record: 10-10 (.500) NCAA Division I Tourney Record: 3-6 (.333) All-Time Cumulative Record: 1,728-1028 (.627)

MSU SINGLE-GAME RECORDS

- 53, Jimmie Dull, at Kentucky Wesleyan, 2/7/77

- 43, Jimmie Dull, vs. Southeast Missouri, 1/22/77
 43, Isiaih Mosley, vs. Northern Iowa, 1/9/22
 41, Daryel Garrison, vs. Central Missouri, 2/9/75
- 40, Isiaih Mosley, at Loyola Chicago, 1/22/22
 39, Don Anielak, at Truman State, 1/12/53
- 39, Curtis Perry, vs. Southeast Missouri, 12/13/69 39, Mike Robinson, vs. Missouri S&T, 2/26/79 9. 38, Don Anielak, at Central Missouri, 2/21/53
- 38, Curtis Perry, at Southeast Missouri, 1/31/70 38, Curtis Perry, vs. Missouri S&T, 2/2/70 38, Daryel Garrison, at Central Missouri, 1/11/75
- 38, Marcus Marshall, vs. Eastern Illinois, 11/14/14 14. 37, Jimmie Dull, at Southeast Missouri, 2/26/77
- 37, Jimmie Dull, at Kentucky Wesleyan, 2/24/78
- 37, Mike Robinson, vs. Missouri-St. Louis, 1/19/80 37, Dale Lamberth, at Indiana State, 3/1/08
- 18. 36, Ben Kandlbinder, vs. Stephen F. Austin, 12/2/95
- 36, Danny Moore, at Creighton, 2/15/97 36, Marcus Marshall, 12/17/14 at Tulsa
- 21. 35, Jim Gant, vs. Southern Utah (at Alamosa, Colo.), 12/28/65
- 35, Bob Curl, at Truman State, 12/13/71 35, Clay Holt, at Kansas State, 12/8/87
- 35, Johnny Murdock, vs. Oklahoma State, 1/19/94
- 34, Danny Bolden, vs. Missouri S&T, 1/4/65
 34, Jim Gant, vs. Rockhurst College, 12/1/65

 - 34, Zack Townsend, vs. Southeast Missouri, 2/21/72 34, Mike Robinson, at Central Missouri, 2/5/79 34, Mike Robinson, at Missouri-St. Louis, 2/7/79
 - Mike Robinson, vs. Missouri S&T, 1/26/80

 - 34, Mike Robinson, vs. Truman State, 2/11/80 34, Mike Robinson, at Southeast Missouri, 2/23/80
 - 34, Darryl Reid, at Drake, 1/14/91
- 34, Johnny Murdock, at Indiana State, 2/6/93 35. 33, Dale Mathes, vs. Southern Illinois, 12/5/64

- 33, Lou Shepherd, at Central Missouri, 1/13/68 33, Zack Townsend, at Southeast Missouri, 2/7/72 33, Dennis Hill, vs. Kentucky Wesleyan, 3/1/75

 - 33, Mike Robinson, vs. Southeast Missouri, 1/28/80 33, Ryan Thornton, vs. Indiana State, 12/22/90 33, Coleco Buie, vs. UT Martin, 12/1/95

- 33, Gaige Prim, at Evansville, 2/26/21 33, Isiaih Mosley, vs. Southern Illinois, 1/12/22 33, Isiaih Mosley, vs. Bradley, 2/23/22
- Stalin Musley, vs. Dradley, 26:302.
 S. Sradney, zerost Hamilton, vs. Southeast Missouri, 2/16/52
 Curtis Perry, at Central Missouri, 2/14/70
 Jimmie Dull, vs. Evangel College, 2/17/77
 Jimmie Dull, sc. Central Missouri, 2/6/78
 Jimmie Dull, at Central Missouri, 2/2/18/78
- 32, Jimmie Duli, at Central Missouri, 27 16/78
 32, Darryl Reid, at Green Bay, 1/15/90
 32, Merrill Andrews, vs. Weber State, 12/6/03
 32, Blake Ahearn, vs. Texas A&M-Corpus Christi, 12/3/05
 32, Isiaih Mosley, at Valparaiso, 1/15/22
 32, Gaige Prim, vs. Indiana State, 2/15/22
 54. 31, Don Anielak, vs. Ft. Leonard Wood, 12/5/53

- 31, Jerry Kirksey, vs. Regis, 1/13/59 31, Danny Bolden, at Missouri S&T, 12/13/65 31, Curtis Perry, at Evansville, 1/8/69

- 31, Curtis Perry, at Evansvine, 176/09 31, Chuck Williams, vs. Emporia State, 12/3/69 31, Chuck Williams, vs. Texas-Arlington, 2/10/70 31, Curtis Perry, at Truman State, 2/23/70
- 31, Chuck Williams, vs. Cornell (at Brookings, S.D.), 3/7/70 31. Daryel Garrison, vs. Central Missouri, 1/12/74 31, Dennis Hill, at Kentucky Wesleyan, 2/4/74
- 31, Dennis Hill, at Rockhurst College, 12/4/74
 31, Daryel Garrison, vs. Truman State, 2/17/75
- 31, Dennis Hill, at Southeast Missouri, 2/22/75
- 31, Andy Newton, vs. Lincoln, 1/12/76 31, Jimmie Dull, at Lincoln, 2/4/78
- Jimmie Dull, at Southeast Missouri, 2/25/78
- 31, Kyle Weems, at Creighton, 12/28/11 31, Jarred Dixon, at Oregon State, 12/1/18
- 31, Keandre Cook, vs. Alabama State, 11/10/19

- 31, Isiaih Mosley, vs. Alabama State, 11/13/21 74. 30, done 26 times, last by Alize Johnson, vs. Indiana St., 12/31/16

- 31, Curtis Perry, vs. Texas-Arlington, 2/10/70
- 30, Charles Peterson, at Truman State, 1/24/55
 26, Mike Robinson, vs. Northwest Missouri, 2/9/80
 25, Danny Bolden, vs. Missouri S&T, 2/23/65
- 25, Curtis Perry, vs. Southeast Missouri, 12/13/6925, Curtis Perry, vs. Evansville, 1/7/7024, Curtis Perry, vs. Pittsburg State, 2/7/69
- 24, Mike Robinson, vs. Southeast Missouri, 1/28/80 9. 23, Lou Shepherd, vs. Truman State, 2/7/66
- 23, Lou Snepnerd, vs. Irluman State, 2/1/bb
 33, Mike Robinson, vs. Missouri S&T, 1/5/80
 22, Curtis Perry, vs. Prairie View A&M, 2/21/68
 22, Curtis Perry, at Evansville, 1/8/69
 22, Curtis Perry, vs. Illinois State, 1/27/69

- 22, Curtis Perry, vs. Illinois State, 1/27/69
 22, Curtis Perry, vs. Emporia State, 12/3/69
 22, Curtis Perry, at Illinois State, 2/4/70
 22, Mike Robinson, at Missouri S&T, 2/25/80
 17. 21, Danny Bolden, at Northwest Missouri, 1/13/64
 21, Danny Bolden, vs. Central Wash. (at Chico, Cal.), 12/30/66
 21, Danny Bolden, vs. Central Missouri, 1/7/67
 21, Alize Johnson, at Drake, 2/18/17
 21, Gaige Prim, at Southern Illnois, 2/17/21
 22, O. Curtis Perry, at Northwest Missouri, 12/16/67
- 20. Curtis Perry, at Northwest Missouri, 12/16/67
 Curtis Perry, vs. Southeast Missouri, 1/6/69
 Curtis Perry, vs. Central Missouri, 1/11/69
- 36 | MISSOURI STATE GAME NOTES

- 20, Curtis Perry, vs. Indiana State, 2/28/70 20, Curtis Perry, vs. Cornell (at Brookings, S.D.), 3/7/70
- 20, William Doolittle, vs. Northwest Missouri, 2/17/73 20, William Doolittle, at Central Missouri, 2/9/74
- 20, Scott Hawk, at Kentucky Wesleyan, 2/3/75
- 20, Lee Campbell, vs. Southern Utah State, 12/8/89 20, Lee Campbell, vs. Cleveland State, 1/22/90
- 20, Alize Johnson, at Indiana State, 1/18/17
- 20, Alize Johnson, vs. North Dakota State, 11/17/17 20, Alize Johnson, vs. Northern Iowa, 1/4/18

Field Goals

- 20, Daryel Garrison, vs. Central Missouri, 2/8/75
 19, Jimmie Dull, at Kentucky Wesleyan, 2/7/77

- 18, Curtis Perry, at Southeast Missouri, 1/31/70
 18, Mike Robinson, vs. Missouri S&T, 2/26/79
 17, Curtis Perry, vs. Southeast Missouri, 1/21/3/69
 16, Curtis Perry, vs. Missouri S&T, 2/2/70
 16, Daryel Garrison, at Central Missouri, 1/11/75
 16, Jimmie Dull, vs. Southeast Missouri, 1/22/77

- 16, Jimmie Dull, at Southeast Missouri, 2/26/77 16, Mike Robinson, at Central Missouri, 2/5/79
- 16, Mike Robinson, at Missouri-St. Louis, 2/7/79 16, Mike Robinson, vs. Missouri-St. Louis, 1/19/80
- 16, Mike Robinson, vs. Missouri S&T, 1/26/80
- 16, Mike Robinson, at Southeast Missouri, 2/23/80 16, Isiaih Mosley, vs. Northern Iowa, 1/9/22 16. 15, done 4 times, last by Jimmie Dull, at Central Missouri, 2/18/78

Field Goal Attempts

37, Jimmie Dull, vs. Southeast Missouri, 2/26/77

Field Goal Percentage
1. 1.000, Lou Shepherd (10/10), vs. Northwest Missouri, 2/2/67

- Three-Point Field Goals

 1. 8, Johnny Murdock, at Indiana State, 2/6/93
 8, Johnny Murdock, vs. Oklahoma State, 1/19/94
- 8, Johnny Murdock, at Drake, 2/18/95 8, Kevin Ault, at Illinois State, 2/15/98 7, Clay Holt, vs. Cleveland State, 1/23/88
- 7, Johnny Murdock, at Fordham, 12/21/93 7, Allen Phillips, vs. Northern Iowa, 1/5/00 7, Allen Phillips, vs. TCU, 1/8/00

- , Blake Ahearn, at Evansville, 1/28/04 , Deke Thompson, at Evansville, 2/28/05 , Adam Leonard, at Southern Illinois, 2/3/10
- Adam Leonard, vs. Drake, 2/24/10 Adam Leonard, at Miami (Fla.), 3/21/11

- Adam Leonard, at Miami (Fla.), 3/21/11
 Austin Ruder, vs. Little Rock, 12/4/14
 Marcus Marshall, at Tulsa, 12/17/14
 Jai Monta Black, vs. Little Rock, 12/21/20
 Jai Monta Black, vs. Bradley, 2/13/21
 Jaj Monta Black, at Little Rock, 12/8/21
 Jaylen Minnett, vs. Evangel, 12/30/21
 6, Dale Ribble, at Drake, 1/23/92
 Ben Kandlbinder, at Drake, 2/18/95
 Kevin Ault, vs. Rowling Green State, 12/6
 - 6, Kevin Ault, vs. Bowling Green State, 12/6/97 6, Kevin Ault, at Southern Illinois, 1/15/98 6, Allen Phillips, vs. Western Illinois, 12/3/99

 - Daniel Novak, vs. Bradley, 1/21/01
 - 6, Blake Ahearn, at San Diego, 12/9/03 6, Blake Ahearn, vs. Toledo, 11/11/06

 - 6, Spencer Laurie, vs. Bradley, 1/2/08 6, Dale Lamberth, vs. Whichita State, 1/8/08 6, Kyle Weems, at Arkansas, 12/22/09

 - Kyle Weems, vs. Bradley, 1/9/10
 - 6, Adam Leonard, vs. Louisiana Tech, 3/22/10 6, Kyle Weems, vs. Bradley, 2/9/11

 - 6, Ron Mvouika, at Northern Iowa, 1/18/14 6, Austin Ruder, at Drake, 1/29/14 6, Austin Ruder, vs. Illinois State, 3/7/14
 - 6, Marcus Marshall, vs. Eastern Illinois, 11/14/14
 - 6, Dequon Miller, vs. Illinois State, 1/30/16 6, Austin Ruder, vs. Alabama A&M, 11/11/16
 - Jarred Dixon, vs. Bradley, 2/21/18
 - 6, Ryan Kreklow, vs. USC, 11/20/18 6, Jarred Dixon, at Oregon State, 12/1/18

 - 6, Keandre Cook, vs. Alabama State, 11/10/19
 - 6, Jared Ridder, vs. Northwestern State, 12/19/20 6, Jaylen Minnett, vs. Indiana State, 2/15/22
- **Three-Point Field Goal Attempts** 1. 18, Johnny Murdock, vs. Oklahoma State, 1/19/94 (made 8)
- Three-Point Field Goal Percentage

 - 1.000, Ron Mvoulka (6-6), at Northern Iowa (6/6), 1/18/14 1.000, Kevin Ault (5-5), vs. Northern Iowa, 12/30/98 1.000, Tyler Chaney (5-5), vs. Evansville, 1/9/07 1.000, Jermaine Mallett (5-5), vs. Illinois State, 1/1/11
 - 1.000, Nathan Scheer (5-5), vs. Southern Illinois, 12/30/12 1.000, Isiaih Mosley (5-5), vs. Bradley, 2/14/21 1.000, Jaylen Minnett (5-5), vs. ETSU, 11/23/21
- Free Throws
- 19, Bob Curl, at Truman State, 12/13/71 18, Gaige Prim, vs. Indiana State, 2/15/22 17, Darryl Reid, at Hawaii, 11/25/90
- 16, Daryel Garrison, at Lincoln, 2/2/74 15, Don Anielak, at Truman State, 1/12/53 15, Jimmie Dull, at Kentucky Wesleyan, 2/7/77
- 15, William Fontleroy, vs. Illinois State, 1/18/98 14, Jay Kinser, vs. Northwest Missouri, 1/23/59
- 14, Kelby Stuckey, vs. Southern Illinois, 12/22/88 14. Arnold Bernard, vs. Cleveland State, 1/22/90 14, Arnold Bernard, vs. La.-Monroe (at Honolulu), 11/23/90

Free Throw Attempts

13,done 13 times, last by Marcus Marshall, vs. Wichita State (at St. Louis), 3/8/13

14, Shawn Latimer, at Southern Illinois. 2/16/95

14, Blake Ahearn, vs. Wichita State, 1/7/07

- 24, Darryl Reid, at Hawaii, 11/25/90
 22, Charles Peterson, vs. SE Missouri, 1/8/55
- 3. 21, Bob Curl, vs. Truman State, 12/13/71
 - 21, Gaige Prim, vs. Indiana State, 2/15/22

- 1. 21, Andy Newton, vs. Kentucky Wesleyan, 3/1/75 17, Randy Towe, vs. Northwest Missouri, 1/4/79

- 17, Randy Towe, vs. Northwest Missouri, 2/11/78 15, Randy Towe, vs. Drury, 2/22/79 15, Doug Lewis, vs. Texas Wesleyan, 12/3/88 15, Josh Webster, vs. UAPB, 12/22/18 14, Randy Towe, at Southeast Missouri, 2/25/78
- 14, Randy Towe, at Eastern Illinois, 12/2/78 14, Randy Towe, vs. Southeast Missouri, 2/24/79 14, Doug Lewis, vs. Oral Roberts, 1/23/89
- 13, Andy Newton, vs. Truman State, 1/3/75
 13, Andy Newton, vs. Northwest Missouri, 2/15/75
 13, Randy Towe, at Missouri-St. Louis, 2/8/78
- 13, Randy Towe, vs. Grand Canyon, 12/9/78 13, Randy Towe, at Missouri-St. Louis, 2/7/79 13, Deron Thomas, vs. Albany State, 12/14/79
- 13, Brian Smith, vs. Iowa Wesleyan, 12/22/84 13, Arnold Bernard, vs. Cleveland State, 1/22/90 12, Randy Magers, vs. Missouri S&T, 2/25/74
- 12, Andy Newton, vs. Central Missouri, 2/8/75 12, Randy Towe, at Southeast Missouri, 2/26/77

- 12, Randy Iowe, at Soutneast Missouri, 2/26/17
 12, Randy Towe, vs. Kentucky Wesleyan, 1/10/78
 12, Randy Towe, vs. Benedictine, 11/28/78
 12, Randy Towe, vs. Central Missouri, 2/17/79
 12, Randy Towe, vs. Missouri S&T, 2/26/79
 12, Wes Dunn, vs. Missouri S&T, 1/26/80
 12, Keith Hilliard, vs. Chicago State, 1/28/82
- 12, Keith Hilliatt, vs. Chicago State, 172002
 12, Brian Smith, vs. Eastern Illinois, 2/21/83
 12, Basil Robinson, vs. Missouri-St. Louis, 1/4/86
 12, Basil Robinson, vs. Northern Iowa, 2/10/86
 12, Doug Lewis, vs. Valparaiso, 3/7/89
 12, Arnold Bernard, vs. Northern Iowa, 3/1/90
 12, Arnold Bernard, vs. Prairie View A&M, 12/7/90
 12, Arnold Bernard, vs. Prairie View A&M, 12/7/90

- 12, Arnold Bernard, at Drake, 1/14/91
 12, Arnold Bernard, at Drake, 1/14/91
 12, Arnold Bernard, vs. Wichita State, 2/2/91
 12, Arnold Bernard, vs. Bradley, 2/16/91
 12, William Fontleroy, at Illinois State, 2/15/98
 12, Justin Fuehrmeyer, vs. UNC Greensboro, 11/17/07
 12, Michael Bizoukas, vs. Evansville, 1/15/12

- **Blocked Shots** 7, Scott Hawk, vs. Kentucky Wesleyan, 1/11/77
- 7, Ricky Johnson, at Valparaiso, 1/29/83 7, Gaige Prim, at Northern Iowa, 12/27/20
- 6, Ed Liliensiek, vs. Henderson State, 12/15/79
 6, Ricky Johnson, vs. Southern, 11/29/82
 6, Ricky Johnson, at Central Missouri, 1/30/82
- 6, Jeff Ford, vs. Northern Iowa, 3/1/90 6, Tony Graves, at Drake, 2/18/93 6, Johnny Epps, at Creighton, 1/27/96
- 6, Danny Moore, at Bradley, 2/13/98 6, Danny Moore, vs. Texas Southern, 12/4/98 6, Drew Richards, vs. Harding, 11/16/07
- 6, Obediah Church, vs. Fontbonne, 11/17/16 6, Obediah Church, at Drake, 2/18/17
- 15. 5, done 26 times, last by Gaige Prim vs. Alabama St., 11/13/21 Steals
- 8, Winston Garland, vs. Pittsburgh, 3/12/86
 7, Doug Lewis, at Illinois-Chicago, 2/25/88
 6, Jimmie Dull, vs. Missouri S&T, 1/24/77
- 6, Jimmie Dull, vs. Northwest Missouri, 1/5/78 6, Jimmie Dull, vs. Lincoln, 1/23/78 6, Randy Towe, at Central Missouri, 2/5/79
- 6, Larry Lewis, at Evansville, 2/20/80 6, Keith Hilliard, vs. Wis.-Eau Claire, 12/12/81 6, Winston Garland, vs. Benedictine, 11/23/85
- 6, Arnold Bernard, vs. Washington (at El Paso, Texas), 12/28/90 6, Rodney Perry, vs. Indiana State, 2/20/93 6, Anthony Edwards, at Tulsa, 12/11/93
- 6, Kevin Ault, vs. Long Beach State, 12/9/98 6, Deven Mitchell, vs. Illinois State, 2/26/05 6, Spencer Laurie, vs. Indiana State, 1/15/08
- 6, Chris Kendrix, vs. Utah State, 12/1/15 6, Jarred Dixon, vs. Illinois State, 1/30/16 16. 5, done last by Jonathan Mogbo vs. Evansville, 1/4/23

reer percentages based on minimum 2.0 FG, 1.5 FT, 0.75 3FG made/game 50 games played ason percentages because ason percentages based on minimum 2.0 FG, 1.5 FT, 0.5 3FG made/game

MSU SEASON RECORDS

Poin		70
1. 2.	Winston Garland (1986-87) Isiaih Mosley (2021-22)	69
3.	Curtis Perry (1969-70)	68
4.	Danny Moore (1996-97)	64
5.	Mike Robinson (1979-80)	63
6.	Daryel Garrison (1973-74)	61
8.	Jimmie Dull (1977-78) Zack Townsend (1971-72) Daryel Garrison (1974-75)	51 58
9.	Darvel Garrison (1974-75)	57
10.	Curtis Perry (1968-69)	57
11.	Curtis Perry (1968-69) Jimmie Dull (1976-77) Dennis Hill (1973-74)	56
12.	Dennis Hill (1973-74)	56
13. 14.	Kyle Weems (2010-11)	56
14.	Darryl Reid (1990-91)	55
16.	Darryl Reid (1989-90) Danny Bolden (1966-67)	55
17.	Danny Bolden (1966-67)	54
18. 19.		54
20.	Johnny Murdock (1992-93) Hubert Henderson (1988-89)	53 53
21.	Winston Garland (1985-86)	
22.	Mike Robinson (1978-79)	52
23.	Jim Gant (1965-66) Chuck Williams (1968-69) Don Anielak (1952-53)	52
24. 25.	Chuck Williams (1968-69)	51
26.	Blake Ahearn (2006-07)	50
27.	Blake Ahearn (2006-07) Johnny Murdock (1993-94)	50
28.	Danny Moore (1997-98)	50
29.		50
30.	Kyle Weems (2011-12)	50
31. 32.	Alize Johnson (2017-18) Keandre Cook (2019-20)	49
33.	Kyle Weems (2009-10)	49
34.	Keith Hilliard (1981-82) Alize Johnson (2016-17)	48
35.	Alize Johnson (2016-17)	48
36. 37.	Jim Murphy (1950-51) Dale Lamberth (2007-08)	48
38.	Lee Campbell (1989-90)	48
39.	Chuck Williams (1969-70)	47
40.	Isiaih Mosley (2020-21) Kevin Ault (1997-98) Jarmar Gulley (2013-14)	47
41.	Kevin Ault (1997-98)	47
43.	Jarmar Gulley (2013-14)	47
43. 44.		47
45.	Johnny Murdock (1994-95)	47
46.	Adam Leonard (2009-10)	46
47. 48.		46
	Daryel Garrison (1972-73)	46
50.	Kelby Stuckey (1987-88)	45
51.	Lou Shepherd (1967-68) Terrance McGee (2001-02)	45
	Terrance McGee (2001-02)	45
53.	Clay Holt (1987-88) Anthony Downing (2012-13)	45
55.	Gene Ruble (1948-49)	45
56.	Coleco Buie (1996-97)	44
57.	Art Helms (1953-54)	44
59.	Danny Bolden (1965-66) Kelby Stuckey (1988-89)	44
60.	Allen Phillips (1999-2000)	44
61.	Chuck Williams (1970-71) Handy Johnson (1984-85)	43
62.	Handy Johnson (1984-85)	43
		43
64. 65.	Terrance McGee (2002-03) Jim Gummersbach (1966-67)	
66.	Phil Schlegel (1985-86)	
67.	Bobby Howard (1982-83)	42
68.	Jarred Dixon (2018-19)	42
69. 70	Dequon Miller (2016-17)	
70. 71.	Jim Gant (1964-65) Randy Stange (1984-85)	
72.	Mike Wallace (2001-02)	41
73.	Ben Kandlbinder (1995-96)	41
74.	Keandre Cook (2018-19)	41
75. 76.	Greg Bell (1985-86) Danny Bolden (1964-65)	41 40
, U.	Jermaine Mallett (2010-11)	40
78.	Jack Israel (1958-59)	40
79.	Dequon Miller (2015-16)	40
80. o1	Arnold Bernard (1990-91)	40
81. 82.	Don Anielak (1963-54) Curtis Perry (1967-68)	
JZ.	Scott Brakebill (2001-02)	40
84.	Gaige Prim (2020-21)	40
85.	Jay Kinser (1959-60)	39
86. 87	Will Creekmore (2010-11)	
87.	Jerry Kirksey (1960-61) Joe Ward (1982-83)	
89.	Kevin Ault (1998-99)	38
90.	Ardie McCoy (1969-70)	38
00	Tulio Da Silva (2018-19)	38
92.	Gene Ruble (1949-50)	38
94.	Gaige Prim (2019-20) Jermaine Mallett (2009-10)	
		30
	ring Average	0.4
1. 2.	Zack Townsend (1971-72)	
2. 3.	Curtis Perry (1969-70) Mike Robinson (1979-80)	23
4.	Jim Gant (1965-66)	22.
5.	Jimmie Dull (1976-77) Daryel Garrison (1974-75)	22.
6.		

7.	Jimmie Dull (1977-78)22.0
8. 9.	Winston Garland (1986-87)21.2 Mike Robinson (1978-79)21.0
10.	Daryel Garrison (1973-74)20.6
Gan	nes Played
1.	Weems, Leonard, Mallett, Ricks,
7.	Creekmore, Patterson, (2009-10)36 Weems, Mallett, Creekmore,
1.	Leonard, Ricks, Scheer (2010-11)35
Min	utes Played
1.	Darryl Reid (1990-91)1277
2. 3.	Basil Robinson (1986-87)1191
٥.	Adam Leonard (2009-10)
5.	Dequon Miller (2016-17)1174
6. 7.	Arnold Bernard (1990-91)
8.	Anthony Downing (2012-13) 1133
9.	Winston Garland (1986-87)
10.	Winston Garland (1985-86) 1112
MIII 1.	utes Per Game Darryl Reid (1990-91)37.6
2.	Mike Robinson (1979-80)37.5
3.	Daryel Garrison (1974-75)37.4
4. 5.	Ricky Johnson (1982-83)36.8 Jimmie Dull (1977-78)36.6
6.	Dennis Hill (1974-75)36.2
7.	Daryel Garrison (1973-74)36.1
8. 9.	Clay Holt (1987-88)
10.	William Doolittle (1973-74)36.0
20-	Point Games
1.	Curtis Perry (1969-70)22
2. 3.	Winston Garland (1986-87)21 Zack Townsend (1971-72)20
٥.	Isiaih Mosley (2021-22)20
5.	Daryel Garrison (1973-74)18
6.	Jim Gant (1965-66)
	Mike Robinson (1979-80)
9.	Jimmie Dull (1977-78)
10.	Dennis Hill (1973-74)
	Mike Robinson (1978-79)15
Dou	ble-Figure Scoring Games
1.	Winston Garland (1986-87)34
2.	Danny Moore (1996-97)
4.	Danny Moore (1998-99)30
	Kyle Weems (2009-10)30
	Kula (Maama (2011 12)
	Kyle Weems (2011-12)30 Gaige Prim (2021-2230
8.	Kyle Weems (2011-12)30 Gaige Prim (2021-2230
8.	Kyle Weems (2011-12) 30 Gaige Prim (2021-22 30 Curtis Perry (1968-69) 29 Daryel Garrison (1973-74) 29
8.	Kyle Weems (2011-12) 30 Gaige Prim (2021-22 30 Curtis Perry (1968-69) 29 Daryel Garrison (1973-74) 29 Winston Garland (1985-86) 29
_	Kyle Weems (2011-12) 30 Gaige Prim (2021-22 30 Curtis Perry (1968-69) 29 Daryel Garrison (1973-74) 29 Winston Garland (1985-86) 29 Deven Mitchell (2007-08) 29
_	Kyle Weems (2011-12) 30 Gaige Prim (2021-22 30 Curtis Perry (1968-69) 29 Daryel Garrison (1973-74) 29 Winston Garland (1985-86) 29 Deven Mitchell (2007-08) 29 ble-Figure Scoring & Rebounding Games
Dou 1. 2.	Kyle Weems (2011-12) 30 Gaige Prim (2021-22 30 Curtis Perry (1968-69) 29 Daryel Garrison (1973-74) 29 Winston Garland (1985-86) 29 Deven Mitchell (2007-08) 29 ble-Figure Scoring & Rebounding Games
Dou 1. 2. 3.	Kyle Weems (2011-12) 30 Gaige Prim (2021-22 30 Curtis Perry (1968-69) 29 Daryel Garrison (1973-74) 29 Winston Garland (1985-86) 29 Deven Mitchell (2007-08) 29 ble-Figure Scoring & Rebounding Games Curtis Perry (1968-69) 30 Curtis Perry (1969-70) 23 Alize Johnson (2017-18) 20
Dou 1. 2.	Kyle Weems (2011-12) 30 Gaige Prim (2021-22 30 Curtis Perry (1968-69) 29 Daryel Garrison (1973-74) 29 Winston Garland (1985-86) 29 Deven Mitchell (2007-08) 29 ble-Figure Scoring & Rebounding Games Curtis Perry (1968-69) 30 Curtis Perry (1969-70) 23 Alize Johnson (2017-18) 20 Mike Robinson (1978-79) 18 Lee Campbell (1989-90) 18
Dou 1. 2. 3.	Kyle Weems (2011-12)
Dou 1. 2. 3. 4.	Kyle Weems (2011-12)
Dou 1. 2. 3. 4. 6. 8. 9.	Kyle Weems (2011-12)
Dou 1. 2. 3. 4. 6.	Kyle Weems (2011-12) 30 Gaige Prim (2021-22 30 Ourtis Perry (1968-69) 29 Daryel Garrison (1973-74) 29 Winston Garland (1985-86) 29 Deven Mitchell (2007-08) 29 ble-Figure Scoring & Rebounding Games Curtis Perry (1968-69) 30 Curtis Perry (1969-70) 23 Alize Johnson (2017-18) 20 Mike Robinson (1978-79) 18 Lee Campbell (1989-90) 18 Mike Robinson (1979-80) 17 Alize Johnson (2016-17) 17 Curtis Perry (1967-68) 15 Mike Wallace (2001-02) 14 William Doolittle (1973-74) 13
DOW 1. 2. 3. 4. 6. 8. 9. 10.	Kyle Weems (2011-12) 30 Gaige Prim (2021-22 30 Curtis Perry (1968-69) 29 Daryel Garrison (1973-74) 29 Winston Garland (1985-86) 29 Deven Mitchell (2007-08) 29 ble-Figure Scoring & Rebounding Games Curtis Perry (1968-69) 30 Curtis Perry (1969-70) 23 Alize Johnson (2017-18) 20 Mike Robinson (1978-79) 18 Lee Campbell (1989-90) 18 Mike Robinson (1979-80) 17 Alize Johnson (2016-17) 17 Curtis Perry (1967-68) 15 Mike Wallace (2001-02) 14 William Doolittle (1973-74) 13 Dennis Hill (1974-75) 13
Dou 1. 2. 3. 4. 6. 8. 9. 10.	Kyle Weems (2011-12)
Dou 1. 2. 3. 4. 6. 8. 9. 10.	Kyle Weems (2011-12)
Dou 1. 2. 3. 4. 6. 8. 9. 10. Reb 1. 2. 3.	Kyle Weems (2011-12)
Dou 1. 2. 3. 4. 6. 8. 9. 10.	Kyle Weems (2011-12)
DOU 1. 2. 3. 4. 6. 8. 9. 10. Reb 1. 2. 3. 4. 5. 6.	Kyle Weems (2011-12)
DOU 1. 2. 3. 4. 6. 8. 9. 10. Reb 1. 2. 3. 4. 5. 6. 7.	Kyle Weems (2011-12)
DOU 1. 2. 3. 4. 6. 8. 9. 10. Reb 1. 2. 3. 4. 5. 6.	Kyle Weems (2011-12)
Dou 1. 2. 3. 4. 6. 8. 9. 10. Reb 1. 2. 3. 4. 5. 6. 7. 8.	Kyle Weems (2011-12)
Dou 1. 2. 3. 4. 6. 8. 9. 10. Reh 1. 2. 3. 4. 5. 6. 7. 8. 9. 10. Reh	Kyle Weems (2011-12)
Dou 1. 2. 3. 4. 6. 8. 9. 10. Reb 1. 2. 3. 44. 5. 6. 7. 8. 9. 10. Reb 1. 1.	Kyle Weems (2011-12)
Dou 1. 2. 3. 4. 6. 8. 9. 10. Reh 1. 2. 3. 4. 5. 6. 7. 8. 9. 10. Reh 1. 2. 7. 8. 9. 10. Reh	Kyle Weems (2011-12)
Dou 1. 2. 3. 4. 6. 8. 9. 10. Reb 1. 2. 3. 44. 5. 6. 7. 8. 9. 10. Reb 1. 1.	Kyle Weems (2011-12)
Dou 1. 2. 3. 4. 6. 8. 9. 10. Reb 1. 2. 3. 4. 5. 6. 7. 8. 9. 10. Reb 1. 2. 3. 4. 5. 6. 7. 8. 9. 10. Reb	Kyle Weems (2011-12)
Double 1. 2. 3. 4. 6. 8. 9. 10. Reh 1. 2. 3. 4. 5. 6. 7. 8. 9. 10. Reh 1. 2. 3. 4. 5. 6. 7. 6. 6.	Kyle Weems (2011-12)
Dou 1. 2. 3. 4. 6. 8. 9. 10. Reh 1. 2. 3. 4. 5. 6. 7. 8. 9. 10. Reh 1. 2. 3. 4. 5. 6. 7. 8. 9. 10. Reh 1. 2. 3. 4. 5. 6. 7.	Kyle Weems (2011-12)
Double 1. 2. 3. 4. 6. 8. 9. 10. Reh 1. 2. 3. 4. 5. 6. 7. 8. 9. 10. Reh 1. 2. 3. 4. 5. 6. 7. 6. 6.	Kyle Weems (2011-12)
Dou 1. 2. 3. 4. 6. 8. 9. 10. Reh 1. 2. 3. 4. 5. 6. 7. 8. 9. 10. Reh 1. 2. 3. 4. 5. 6. 7. 8.	Kyle Weems (2011-12)
Dou 1. 2. 3. 4. 6. 8. 9. 10. Reh 1. 2. 3. 4. 5. 6. 7. 8. 9. 10. Reh 1. 2. 3. 4. 5. 6. 7. 8. 9. 10. Fiel	Kyle Weems (2011-12)
Dou 1. 2. 3. 4. 6. 8. 9. 10. Reb 1. 2. 3. 4. 5. 6. 7. 8. 9. 10. Reb 1. 2. 3. 4. 5. 6. 7. 8. 9. 10. Fiel 1.	Kyle Weems (2011-12)
Dou 1. 2. 3. 4. 6. 8. 9. 10. Reh 1. 2. 3. 4. 5. 6. 7. 8. 9. 10. Reh 1. 2. 3. 4. 5. 6. 7. 8. 9. 10. Fiel	Kyle Weems (2011-12)
Dou 1. 2. 3. 4. 6. 8. 9. 10. Reh 1. 2. 3. 4. 5. 6. 7. 8. 9. 10. Reh 1. 2. 3. 4. 5. 6. 7. 8. 9. 10. Fiel 1. 2. 4.	Kyle Weems (2011-12)
Dou 1. 2. 3. 4. 6. 8. 9. 10. Reb 1. 2. 3. 4. 5. 6. 7. 8. 9. 10. Reb 1. 2. 3. 4. 5. 6. 7. 8. 9. 10. Fiel	Kyle Weems (2011-12)

8.	Curtis Perry (1968-69)	242
9. 10.	Mike Robinson (1978-79) Zack Townsend (1971-72)	241
	d Goal Attempts	200
1.	Daryel Garrison (1973-74)	
2. 3.	Curtis Perry (1969-70) Winston Garland (1986-87)	560 545
4.	Dennis Hill (1973-74)	540
5. 6.	Jimmie Dull (1977-78) Curtis Perry (1968-69)	
7.	Mike Robinson (1979-80)	
8.	Jimmy Murphy (1950-51)	
9. 10.	Jim Gant (1965-66) Isiaih Mosley (2021-22)	
Fiel	d Goal Percentage (min. 2.0 FG/game)	
1. 2.	Lee Campbell (1989-90) Derek Thomas (1984-85)	
3.	Obediah Church (2017-18)	
4. 5.	Eric Gray (1983-84)	
6.	Lee Campbell (1988-89) Kelby Stuckey (1987-88)	
7.	David Brewer (1990-91)	
8. 9.	Tamarr Maclin (2001-05) Kelby Stuckey (1986-87)	608
10.	Stan Worthy (1987-88)	
	ee-Point Field Goals	400
1. 2.	Adam Leonard (2009-10)	
	Blake Ahearn (2006-07)	94
4. 5.	Kevin Ault (1997-98) Adam Leonard (2010-11)	
6.	Johnny Murdock (1993-94)	82
7. 8.	Ja'Monta Black (2021-22) Blake Ahearn (2005-06)	
0.	Jaylen Minnett (2021-22)	
10.	Kyle Weems (2009-10) Austin Ruder (2013-14)	
Thre	ee-Point Field Goal Attempts	12
1.	Adam Leonard (2009-10)	264
2.	Johnny Murdock (1993-94)	
3. 4.	Adam Leonard (2010-11) Johnny Murdock (1992-93)	
5.	Kevin Ault (1997-98)	212
6. 7.	Blake Ahearn (2006-07) Ja'Monta Black (2021-22)	
8.	Blake Ahearn (2005-06)	196
9.	Jaylen Minnett (2021-22)	
	Johnny Murdock (1994-95)	
10.	Johnny Murdock (1994-95)ee-Point Field Goal Pct. (min. 0.5 3pt./ga	183
10. Thro	ee-Point Field Goal Pct. (min. 0.5 3pt./ga Jason Gilbert (2002-03)	183 me) 526
10. Thre 1. 2.	ee-Point Field Goal Pct. (min. 0.5 3pt./ga Jason Gilbert (2002-03) Winston Garland (1986-87)	183 me) 526 504
10. Thro 1. 2. 3. 4.	ge-Point Field Goal Pct. (min. 0.5 3pt./ga Jason Gilbert (2002-03) Winston Garland (1986-87) Jeff Ford (1989-90) Andre Rigsby (1990-91)	183 me) 526 504 500
10. Thro 1. 2. 3. 4. 5.	ge-Point Field Goal Pct. (min. 0.5 3pt./ga Jason Gilbert (2002-03)	183 me) 526 504 500 485 469
10. Three 1. 2. 3. 4. 5. 6. 7.	Be-Point Field Goal Pct. (min. 0.5 3pt./ga Jason Gilbert (2002-03)	183 me) 526504500485469466
10. Thro 1. 2. 3. 4. 5. 6. 7. 8.	Be-Point Field Goal Pct. (min. 0.5 3pt./ga Jason Gilbert (2002-03) Winston Garland (1986-87) Jeff Ford (1989-90) Andre Rigsby (1990-91) Dale Lamberth (2005-06) Josh Hotz (1995-96) Blake Ahearn (2006-07) Deke Thompson (2004-05)	183 me) 526504500485469466465
10. Thro 1. 2. 3. 4. 5. 6. 7. 8. 9.	Be-Point Field Goal Pct. (min. 0.5 3pt./ga Jason Gilbert (2002-03) Winston Garland (1986-87) Jeff Ford (1989-90) Andre Rigsby (1990-91) Dale Lamberth (2005-06) Josh Hotz (1995-96) Blake Ahearn (2006-07) Deke Thompson (2004-05)	183 me) 526504500485469466465
10. Thro 1. 2. 3. 4. 5. 6. 7. 8. 9. 10.	Be-Point Field Goal Pct. (min. 0.5 3pt./ga Jason Gilbert (2002-03)	183 me)526504500485469466465444
10. Three 1. 2. 3. 4. 5. 6. 7. 8. 9. 10. Pers 1.	Jason Gilbert (2002-03) Jason Gilbert (2002-03) Winston Garland (1986-87) Jeff Ford (1989-90) Andre Rigsby (1990-91) Dale Lamberth (2005-06) Josh Hotz (1995-96) Blake Ahearn (2006-07) Deke Thompson (2004-05) Robert Yanders (2001-02) Arnold Bernard (1989-90)	183 me)526504500485469465454443
10. Thro 1. 2. 3. 4. 5. 6. 7. 8. 9. 10. Pers	Be-Point Field Goal Pct. (min. 0.5 3pt./ga Jason Gilbert (2002-03) Winston Garland (1986-87) Jeff Ford (1989-90) Andre Rigsby (1990-91) Dale Lamberth (2005-06) Josh Hotz (1995-96) Blake Ahearn (2006-07) Deke Thompson (2004-05) Robert Yanders (2001-02) Arnold Bernard (1989-90) Sonal Fouls David Brewer (1990-91) Art Helms (1952-53) Bill Thomas (1952-53)	183 me)526504500485469466454443111110108
10. Three 1. 2. 3. 4. 5. 6. 7. 8. 9. 10. Pers 1. 2. 3.	Be-Point Field Goal Pct. (min. 0.5 3pt./ga Jason Gilbert (2002-03) Winston Garland (1986-87) Jeff Ford (1989-90) Andre Rigsby (1990-91) Dale Lamberth (2005-06) Josh Hotz (1995-96) Blake Ahearn (2006-07) Deke Thompson (2004-05) Robert Yanders (2001-02) Arnold Bernard (1989-90) Sonal Fouls David Brewer (1990-91) Art Helms (1952-53) Kyle Weems (2009-10)	183 me)526504500485469466454443111110108
10. Three 1. 2. 3. 4. 5. 6. 7. 8. 9. 10. Pers 1. 2. 3.	Be-Point Field Goal Pct. (min. 0.5 3pt./ga Jason Gilbert (2002-03) Winston Garland (1986-87) Jeff Ford (1989-90) Andre Rigsby (1990-91) Dale Lamberth (2005-06) Josh Hotz (1995-96) Blake Ahearn (2006-07) Deke Thompson (2004-05) Robert Yanders (2001-02) Arnold Bernard (1989-90) Sonal Fouls David Brewer (1990-91) Art Helms (1952-53) Bill Thomas (1952-53) Kyle Weems (2009-10) Danny Moore (1996-97)	183 me)526504500485469465454443111110108108
10. Three 1. 2. 3. 4. 5. 6. 7. 8. 9. 10. Pers 1. 2. 3. 5.	Be-Point Field Goal Pct. (min. 0.5 3pt./ga Jason Gilbert (2002-03) Winston Garland (1986-87) Jeff Ford (1989-90) Andre Rigsby (1990-91) Dale Lamberth (2005-06) Josh Hotz (1995-96) Blake Ahearn (2006-07) Deke Thompson (2004-05) Robert Yanders (2001-02) Arnold Bernard (1989-90) Sonal Folls David Brewer (1990-91) Art Helms (1952-53) Bill Thomas (1952-53) Kyle Weems (2009-10) Danny Moore (1996-97) Drew Richards (2006-07) Wade Knapp (2008-09)	183 me)526504504485469466454443111108108105
10. Three 1. 2. 3. 4. 5. 6. 7. 8. 9. 10. Pers 1. 2. 3.	Be-Point Field Goal Pct. (min. 0.5 3pt./ga Jason Gilbert (2002-03) Winston Garland (1986-87) Jeff Ford (1989-90) Andre Rigsby (1990-91) Dale Lamberth (2005-06) Josh Hotz (1995-96) Blake Ahearn (2006-07) Deke Thompson (2004-05) Robert Yanders (2001-02) Arnold Bernard (1989-90) Sonal Fouls David Brewer (1990-91) Art Helms (1952-53) Bill Thomas (1952-53) Kyle Weems (2009-10) Danny Moore (1996-97) Drew Richards (2006-07) Wade Knapp (2008-09) Doug Lewis (1988-89)	183 me)526500485469466464443111110108105105
10. Three 1. 2. 3. 4. 5. 6. 7. 8. 9. 10. Pers 1. 2. 3. 5.	Be-Point Field Goal Pct. (min. 0.5 3pt./ga Jason Gilbert (2002-03) Winston Garland (1986-87) Jeff Ford (1989-90) Andre Rigsby (1990-91) Dale Lamberth (2005-06) Josh Hotz (1995-96) Blake Ahearn (2006-07) Deke Thompson (2004-05) Robert Yanders (2001-02) Arnold Bernard (1989-90) Stonal Fouls David Brewer (1990-91) Art Helms (1952-53) Bill Thomas (1952-53) Kyle Weems (2009-10) Danny Moore (1996-97) Drew Richards (2006-07) Wade Knapp (2008-09) Doug Lewis (1988-89) Kelby Stuckey (1986-87) Tamarr Maclin (1904-05)	183 me)526500485469465454443111110108105105105105
10. Three 1. 2. 3. 4. 5. 6. 7. 8. 9. 10. Pers 1. 2. 3. 3. 5. 6. 9.	Be-Point Field Goal Pct. (min. 0.5 3pt./ga Jason Gilbert (2002-03) Winston Garland (1986-87) Jeff Ford (1989-90) Andre Rigsby (1990-91) Dale Lamberth (2005-06) Josh Hotz (1995-96) Blake Ahearn (2006-07) Deke Thompson (2004-05) Robert Yanders (2001-02) Arnold Bernard (1989-90) Stonal Fouls David Brewer (1990-91) Art Helms (1952-53) Bill Thomas (1952-53) Kyle Weems (2009-10) Danny Moore (1996-97) Drew Richards (2006-07) Wade Knapp (2008-09) Doug Lewis (1988-89) Kelby Stuckey (1986-87) Tamarr Maclin (1904-05) Jarmar Gulley (2013-14)	183 me)526500485469465454443111110108105105105105
10. Three 1. 2. 3. 4. 5. 6. 7. 8. 9. 10. Pers 1. 2. 3. 3. 5. 6. 9.	Be-Point Field Goal Pct. (min. 0.5 3pt./ga Jason Gilbert (2002-03) Winston Garland (1986-87) Jeff Ford (1989-90) Andre Rigsby (1990-91) Dale Lamberth (2005-06) Josh Hotz (1995-96) Blake Ahearn (2006-07) Deke Thompson (2004-05) Robert Yanders (2001-02) Arnold Bernard (1989-90) Stonal Fouls David Brewer (1990-91) Art Helms (1952-53) Bill Thomas (1952-53) Kyle Weems (2009-10) Danny Moore (1996-97) Drew Richards (2006-07) Wade Knapp (2008-09) Doug Lewis (1988-89) Kelby Stuckey (1986-87) Tamarr Maclin (1904-05)	183 me)526504500485469465454443443105105105105105105105105104103103103103
10. Three 1. 2. 3. 4. 5. 6. 7. 8. 9. 10. Pers 1. 2. 3. 5. 8. 9. PFI 1.	Be-Point Field Goal Pct. (min. 0.5 3pt./ga Jason Gilbert (2002-03) Winston Garland (1986-87) Jeff Ford (1989-90) Andre Rigsby (1990-91) Dale Lamberth (2005-06) Josh Hotz (1995-96) Blake Ahearn (2006-07) Deke Thompson (2004-05) Robert Yanders (2001-02) Arnold Bernard (1989-90) Sonal Fouls David Brewer (1990-91) Art Helms (1952-53) Bill Thomas (1952-53) Kyle Weems (2009-10) Danny Moore (1996-97) Drew Richards (2006-07) Wade Knapp (2008-09) Doug Lewis (1988-89) Kelby Stuckey (1986-87) Tamarr Maclin (1904-05) Jarmar Gulley (2013-14) Disqualifications Jimmie Dull (1976-77) Sky Frazier (2005-06)	183 me)526526504500485466466465454444443111108105105105105103103103
10. Three 1. 2. 3. 4. 5. 6. 7. 8. 9. 10. Pers 1. 2. 3. 5. 8. 9.	Be-Point Field Goal Pct. (min. 0.5 3pt./ga Jason Gilbert (2002-03) Winston Garland (1986-87) Jeff Ford (1989-90) Andre Rigsby (1990-91) Dale Lamberth (2005-06) Josh Hotz (1995-96) Blake Ahearn (2006-07) Deke Thompson (2004-05) Robert Yanders (2001-02) Arnold Bernard (1989-90) Stonal Fouls David Brewer (1990-91) Art Helms (1952-53) Bill Thomas (1952-53) Kyle Weems (2009-10) Danny Moore (1996-97) Drew Richards (2006-07) Wade Knapp (2008-09) Doug Lewis (1988-89) Kelby Stuckey (1986-87) Tamarr Maclin (1904-05) Jarmar Gulley (2013-14) Disqualifications Jimmie Dull (1976-77) Sky Frazier (2005-06) Scott Hawk (1974-75)	183 me)526504504509469469466464443111108108105105105103103103
10. Three 1. 2. 3. 4. 5. 6. 7. 8. 9. 10. Pers 1. 2. 3. 5. 8. 9. PFI 1.	Be-Point Field Goal Pct. (min. 0.5 3pt./ga Jason Gilbert (2002-03) Winston Garland (1986-87) Jeff Ford (1989-90) Andre Rigsby (1990-91) Dale Lamberth (2005-06) Josh Hotz (1995-96) Blake Ahearn (2006-07) Deke Thompson (2004-05) Robert Yanders (2001-02) Arnold Bernard (1989-90) Sonal Fouls David Brewer (1990-91) Art Helms (1952-53) Bill Thomas (1952-53) Kyle Weems (2009-10) Danny Moore (1996-97) Drew Richards (2006-07) Wade Knapp (2008-09) Doug Lewis (1988-89) Kelby Stuckey (1986-87) Tamarr Maclin (1904-05) Jarmar Gulley (2013-14) Disqualifications Jimmie Dull (1976-77) Sky Frazier (2005-06)	183 me)526504500485469465454444443111110105105104103103103103
10. Three 1. 2. 3. 4. 5. 6. 7. 8. 9. 10. Pers 1. 2. 3. 5. 8. 9. PFE 1. 3. 5. Free 5. F	Be-Point Field Goal Pct. (min. 0.5 3pt./ga Jason Gilbert (2002-03) Winston Garland (1986-87) Jeff Ford (1989-90) Andre Rigsby (1990-91) Dale Lamberth (2005-06) Josh Hotz (1995-96) Blake Ahearn (2006-07) Deke Thompson (2004-05) Robert Yanders (2001-02) Arnold Bernard (1989-90) Stonal Fouls David Brewer (1990-91) Art Helms (1952-53) Bill Thomas (1952-53) Kyle Weems (2009-10) Danny Moore (1996-97) Drew Richards (2006-07) Wade Knapp (2008-09) Doug Lewis (1988-89) Kelby Stuckey (1986-87) Tamarr Maclin (1904-05) Jarmar Gulle (2013-14) Disqualifications Jimmie Dull (1976-77) Sky Frazier (2005-06) Scott Hawk (1974-75) Arnold Bernard (1990-91) 12 times, last Camyn Boone (2014-17 16 16 16 16 16 16 16 16 16 16 16 16 16	
10. Three 1. 2. 3. 4. 5. 6. 7. 8. 9. 10. Pers 1. 2. 3. 5. 8. 9. PFI 1. 3. 5.	Be-Point Field Goal Pct. (min. 0.5 3pt./ga Jason Gilbert (2002-03) Winston Garland (1986-87) Jeff Ford (1989-90) Andre Rigsby (1990-91) Dale Lamberth (2005-06) Josh Hotz (1995-96) Blake Ahearn (2006-07) Deke Thompson (2004-05) Robert Yanders (2001-02) Arnold Bernard (1989-90) Sonal Fouls David Brewer (1990-91) Art Helms (1952-53) Bill Thomas (1952-53) Kyle Weems (2009-10) Danny Moore (1996-97) Drew Richards (2006-07) Wade Knapp (2008-09) Doug Lewis (1988-89) Kelby Stuckey (1986-87) Tamarr Maclin (1904-05) Jarmar Gulley (2013-14) Disqualifications Jimmie Dull (1976-77) Sky Frazier (2005-06) Scott Hawk (1974-75) Arnold Bernard (1990-91) 12 times, last Camyn Boone (2014-28 Throws Danny Moore (1996-97)	183 me)5265265045004854664664654544444431111101081051051051051031031031031031031031031057777777 .
10. Three 1. 2. 3. 4. 5. 6. 7. 8. 9. 10. Pers 1. 2. 3. 5. Free 1. 2. 3. 3.	Be-Point Field Goal Pct. (min. 0.5 3pt./ga Jason Gilbert (2002-03) Winston Garland (1986-87) Jeff Ford (1989-90) Andre Rigsby (1990-91) Dale Lamberth (2005-06) Josh Hotz (1995-96) Blake Ahearn (2006-07) Deke Thompson (2004-05) Robert Yanders (2001-02) Arnold Bernard (1989-90) Stonal Fouls David Brewer (1990-91) Art Helms (1952-53) Bill Thomas (1952-53) Bill Thomas (1952-53) Kyle Weems (2009-10) Danny Moore (1996-97) Drew Richards (2006-07) Wade Knapp (2008-09) Doug Lewis (1988-89) Kelby Stuckey (1986-87) Tamarr Maclin (1904-05) Jamar Gulley (2013-14) Disqualifications Jimmie Dull (1976-77) Sky Frazier (2005-06) Scott Hawk (1974-75) Arnold Bernard (1990-91) 12 times, last Camyn Boone (2014-27 Throws Danny Moore (1996-97) Danny Moore (1996-97) Danny Moore (1997-98) Kelby Stuckey (1988-89)	183 me)526504500485469466465454444443111100108105104103103103103103103103103103104105105105105105105105105105105105105105106106107107109109101101103103103103103103103103
10. Three 1. 2. 3. 4. 4. 5. 6. 7. 8. 9. 10. Pers 1. 2. 3. 5. Free 1. 2. 3. 4. 4.	Be-Point Field Goal Pct. (min. 0.5 3pt./ga Jason Gilbert (2002-03) Winston Garland (1986-87) Jeff Ford (1989-90) Andre Rigsby (1990-91) Dale Lamberth (2005-06) Josh Hotz (1995-96) Blake Ahearn (2006-07) Deke Thompson (2004-05) Robert Yanders (2001-02) Arnold Bernard (1989-90) Stonal Fouls David Brewer (1990-91) Art Helms (1952-53) Bill Thomas (1952-53) Kyle Weems (2009-10) Danny Moore (1996-97) Drew Richards (2006-07) Wade Knapp (2008-09) Doug Lewis (1988-89) Kelby Stuckey (1986-87) Tamarr Maclin (1904-05) Jarmar Gulley (2013-14) Jisqualifications Jimmie Dull (1976-77) Sky Frazier (2005-06) Scott Hawk (1974-75) Arnold Bernard (1990-91) 12 times, last Camyn Boone (2014-17 throws) Danny Moore (1996-97) Danny Moore (1997-98) Kelby Stuckey (1988-89) Deven Mitchell (2007-08)	
10. Three 1. 2. 3. 4. 5. 6. 7. 8. 9. 10. Pers 1. 2. 3. 5. Free 1. 2. 3. 3.	Be-Point Field Goal Pct. (min. 0.5 3pt./ga Jason Gilbert (2002-03) Winston Garland (1986-87) Jeff Ford (1989-90) Andre Rigsby (1990-91) Dale Lamberth (2005-06) Josh Hotz (1995-96) Blake Ahearn (2006-07) Deke Thompson (2004-05) Robert Yanders (2001-02) Arnold Bernard (1989-90) Sonal Fouls David Brewer (1990-91) Art Helms (1952-53) Bill Thomas (1952-53) Kyle Weems (2009-10) Danny Moore (1996-97) Drew Richards (2006-07) Wade Knapp (2008-09) Doug Lewis (1988-89) Kelby Stuckey (1986-87) Tamarr Maclin (1904-05) Jarmar Gulley (2013-14) Disqualifications Jimmie Dull (1976-77) Sky Frazier (2005-06) Scott Hawk (1974-75) Arnold Bernard (1990-91) 12 times, last Camyn Boone (2014-21) Throws Danny Moore (1996-97) Danny Moore (1996-97) Danny Moore (1997-98) Kelby Stuckey (1988-89) Deven Mitchell (2007-08) Darryl Reid (1980-90) Arnold Bernard (1990-91)	183 me)526526504500485454449445451108108105105105105105105105105105105105105105106106107107108108108108108108108105
10. Three 1. 2. 3. 4. 5. 6. 7. 8. 9. 10. Pers 1. 2. 3. 5. Free 1. 3. 5. Free 1. 2. 3. 4. 5.	Be-Point Field Goal Pct. (min. 0.5 3pt./ga Jason Gilbert (2002-03) Winston Garland (1986-87) Jeff Ford (1989-90) Andre Rigsby (1990-91) Dale Lamberth (2005-06) Josh Hotz (1995-96) Blake Ahearn (2006-07) Deke Thompson (2004-05) Robert Yanders (2001-02) Arnold Bernard (1989-90) Stonal Fouls David Brewer (1990-91) Art Helms (1952-53) Bill Thomas (1952-53) Kyle Weems (2009-10) Danny Moore (1996-97) Drew Richards (2006-07) Wade Knapp (2008-09) Doug Lewis (1988-89) Kelby Stuckey (1986-87) Tamarr Maclin (1904-05) Jarmar Gulley (2013-14) Disqualifications Jimmie Dull (1976-77) Sky Frazier (2005-06) Scott Hawk (1974-75) Arnold Bernard (1990-91) 12 times, last Camyn Boone (2014-1970-198) Kelby Stuckey (1988-89) Deven Mitchell (2007-08) Darryl Reid (1988-89) Deven Mitchell (2007-08) Darryl Reid (1989-90) Arnold Bernard (1990-91) Darryl Reid (1989-90) Arnold Bernard (1990-91)	183 me)526504500485469466465454444443111100105
10. Three 1. 2. 3. 4. 5. 6. 7. 8. 9. 10. Pers 1. 2. 3. 4. 5. Free 1. 2. 3. 4. 5. Free 1. 2. 3. 4. 5. 8. 9.	Be-Point Field Goal Pct. (min. 0.5 3pt./ga Jason Gilbert (2002-03) Winston Garland (1986-87) Jeff Ford (1989-90) Andre Rigsby (1990-91) Dale Lamberth (2005-06) Josh Hotz (1995-96) Blake Ahearn (2006-07) Deke Thompson (2004-05) Robert Yanders (2001-02) Arnold Bernard (1989-90) Sonal Fouls David Brewer (1990-91) Art Helms (1952-53) Bill Thomas (1952-53) Kyle Weems (2009-10) Danny Moore (1996-97) Drew Richards (2006-07) Wade Knapp (2008-09) Doug Lewis (1988-89) Kelby Stuckey (1986-87) Tamarr Maclin (1904-05) Jamar Gulley (2013-14) Disqualifications Jimmie Dull (1976-77) Sky Frazier (2005-06) Scott Hawk (1974-75) Arnold Bernard (1990-91) 12 times, last Camyn Boone (2014-28) Throws Tanny Moore (1996-97) Danny Moore (1996-97) Danny Moore (1997-98) Kelby Stuckey (1988-89) Deven Mitchell (2007-08) Darryl Reid (1980-91) Darryl Reid (1980-91) Darnyl Reid (1988-99) Don Anielak (1952-53)	183 me)526504500485504469469465454443108105151155155155155155155155
10. Three 1. 2. 3. 4. 5. 6. 7. 8. 9. 10. Pers 1. 3. 4. 5. Free 1. 2. 3. 4. 5. Free 1. 2. 3. 4. 5. 8. 9. 10.	Be-Point Field Goal Pct. (min. 0.5 3pt./ga Jason Gilbert (2002-03) Winston Garland (1986-87) Jeff Ford (1989-90) Andre Rigsby (1990-91) Dale Lamberth (2005-06) Josh Hotz (1995-96) Blake Ahearn (2006-07) Deke Thompson (2004-05) Robert Yanders (2001-02) Arnold Bernard (1989-90) Sonal Fouls David Brewer (1990-91) Art Helms (1952-53) Bill Thomas (1952-53) Kyle Weems (2009-10) Danny Moore (1996-97) Drew Richards (2006-07) Wade Knapp (2008-09) Doug Lewis (1988-89) Kelby Stuckey (1986-87) Tamarr Maclin (1904-05) Jamar Gulley (2013-14) Disqualifications Jimmie Dull (1976-77) Sky Frazier (2005-06) Scott Hawk (1974-75) Arnold Bernard (1990-91) 12 times, last Camyn Boone (2014-2) Panny Moore (1996-97) Danny Moore (1996-97) Danny Moore (1997-98) Kelby Stuckey (1988-89) Deven Mitchell (2007-08) Darryl Reid (1989-91) Darnyl Reid (1989-91) Danny Moore (1998-99) Don Anielak (1952-53) Jackie Crawford (1991-92)	183 me)526504500485504469469465454443108105151155155155155155155155
10. Three 1. 2. 3. 4. 5. 6. 7. 8. 9. 10. Pers 1. 2. 3. 4. 5. Free 1. 2. 3. 4. 5. 5. Free 1. 2. 2. 3. 4. 5. 5. 5. Free 1. 2. 2. 3. 4. 5. 5. 5. Free 1. 2. 2. 3. 4. 5. 5. 5. Free 1. 2. 2. 3. 4. 5. 5. 5. Free 1. 2. 2. 3. 4. 5. 5. 5. Free 1. 2. 2. 3. 4. 5. 5. 5. Free 1. 2. 2. 3. 4. 5. 5. 5. Free 1. 2. 2. 3. 4. 5. 5. 5. 5. Free 1. 2. 2. 3. 4. 5. 5. 5. Free 1. 2. 2. 3. 4. 5. 5. 5. Free 1. 2. 2. 3. 4. 5. 5. 5. Free 1. 2. 2. 3. 4. 5. 5. 5. Free 1. 2. 2. 3. 4. 5. 5. 5. Free 1. 2. 2. 3. 4. 5. 5. 5. Free 1. 2. 2. 3. 4. 5. 5. 5. Free 1. 2. 2. 3. 4. 5. 5. 5. Free 1. 2. 2. 3. 4. 5. 5. 5. Free 1. 2. 2. 3. 4. 5. 5. 5. Free 1. 2. 2. 3. 4. 5. 5. 5. Free 1. 2. 2. 3. 4. 5. 5. 5. Free 1. 2. 2. 3. 4. 5. 5. 5. 5. Free 1. 2. 2. 2. 5. 5. 5. 5. 5. 5. 5. 5. 5. 5. 5. 5. 5.	Be-Point Field Goal Pct. (min. 0.5 3pt./ga Jason Gilbert (2002-03) Winston Garland (1986-87) Jeff Ford (1989-90) Andre Rigsby (1990-91) Dale Lamberth (2005-06) Josh Hotz (1995-96) Blake Ahearn (2006-07) Deke Thompson (2004-05) Robert Yanders (2001-02) Arnold Bernard (1989-90) Sonal Fouls David Brewer (1990-91) Art Helms (1952-53) Bill Thomas (1952-53) Bill Thomas (1952-53) Kyle Weems (2009-10) Danny Moore (1996-97) Drew Richards (2006-07) Wade Knapp (2008-09) Doug Lewis (1988-89) Kelby Stuckey (1986-87) Tamarr Maclin (1904-05) Jamrar Gulley (2013-14) Disqualifications Jimmie Dull (1976-77) Sky Frazier (2005-06) Scott Hawk (1974-75) Arnold Bernard (1990-91) 12 times, last Camyn Boone (2014-2) Throws Danny Moore (1996-97) Danny Moore (1997-98) Kelby Stuckey (1988-89) Deven Mitchell (2007-08) Darryl Reid (1989-90) Darryl Reid (1990-91) Darnyl Reid (1990-91) Darnyl Reid (1990-91) Darnyl Reid (1990-91) Danny Moore (1998-99) Don Anielak (1952-53) Jackie Crawford (1991-92)	183 me)52650450048546946646545444444311111010810510510410310310310310310310310310410510
10. Three 1. 2. 3. 4. 5. 6. 7. 8. 9. 10. Pers 1. 3. 4. 5. Free 1. 2. 3. 4. 5. Free 1. 2. 3. 4. 5. 8. 9. 10.	Be-Point Field Goal Pct. (min. 0.5 3pt./ga Jason Gilbert (2002-03) Winston Garland (1986-87) Jeff Ford (1989-90) Andre Rigsby (1990-91) Dale Lamberth (2005-06) Josh Hotz (1995-96) Blake Ahearn (2006-07) Deke Thompson (2004-05) Robert Yanders (2001-02) Arnold Bernard (1989-90) Sonal Fouls David Brewer (1990-91) Art Helms (1952-53) Bill Thomas (1952-53) Kyle Weems (2009-10) Danny Moore (1996-97) Drew Richards (2006-07) Wade Knapp (2008-09) Doug Lewis (1988-89) Kelby Stuckey (1986-87) Tamarr Maclin (1904-05) Jamar Gulley (2013-14) Disqualifications Jimmie Dull (1976-77) Sky Frazier (2005-06) Scott Hawk (1974-75) Arnold Bernard (1990-91) 12 times, last Camyn Boone (2014-2) Panny Moore (1996-97) Danny Moore (1996-97) Danny Moore (1997-98) Kelby Stuckey (1988-89) Deven Mitchell (2007-08) Darryl Reid (1989-91) Darnyl Reid (1989-91) Danny Moore (1998-99) Don Anielak (1952-53) Jackie Crawford (1991-92)	

1 4.		
	Darryl Reid (1990-91)	222
5.	Arnold Bernard (1990-91)	215
6.		207
	Danny Moore (1997-98)	207
8.	Danny Moore (1998-99)	202
9.	Darryl Reid (1989-90)	200
10.	Keith Hilliard (1981-82)	193
Fro	e Throw Percentage (min. 1.5 FT/game)	
1.16		075
2.		
3.		
4.		
5.		
6.		902
7.		900
8.		899
9.		893
10.		872
Acc	ists	
1.		257
2.		2/1
3.		199
4.		
5.		
6.		183
7.	Basil Robinson (1986-87)	
8.		174
9.		170
	Basil Robinson (1985-86)	170
Δοσ	ists Per Game	
1.		ОЗ
2.	Arnold Bernard (1990-91)	
3.		
4.		
5.		6.9
6.		
7.	Brian Smith (1984-85)	
8.		
9.	Keith Hilliard (1981-82)	
10.		
Δςς	ist-to-Turnover Ratio	
1.		4 46
1 2.	Randy Towe (1977-78)	
3.	Randy Towe (1977-78) Brian Smith (1984-85)	3.68
	Brian Smith (1984-85)	3.68 3.63
3.	Brian Smith (1984-85) Josh Webster (2018-19) Michael Bizoukas (2011-12)	3.68 3.63 3.04 2.95
3. 4.	Brian Smith (1984-85) Josh Webster (2018-19) Michael Bizoukas (2011-12)	3.68 3.63 3.04 2.95
3. 4. 5.	Brian Smith (1984-85)	3.68 3.63 3.04 2.95 2.89 .2.618
3. 4. 5. 6.	Brian Smith (1984-85)	3.68 3.63 3.04 2.95 2.89 .2.618
3. 4. 5. 6. 7.	Brian Smith (1984-85)	3.68 3.63 3.04 2.95 2.89 .2.618 .2.615
3. 4. 5. 6. 7. 8.	Brian Smith (1984-85)	3.68 3.63 3.04 2.95 2.89 .2.618 .2.615
3. 4. 5. 6. 7. 8. 9.	Brian Smith (1984-85) Josh Webster (2018-19) Michael Bizoukas (2011-12) Brian Smith (1982-83) Basil Robinson (1986-87) Basil Robinson (1985-86) Brian Smith (1983-84) Wes Dunn (1979-80)	3.68 3.63 3.04 2.95 2.89 .2.618 .2.615
3. 4. 5. 6. 7. 8. 9.	Brian Smith (1984-85) Josh Webster (2018-19) Michael Bizoukas (2011-12) Brian Smith (1982-83) Basil Robinson (1986-87) Basil Robinson (1985-86) Brian Smith (1983-84) Wes Dunn (1979-80)	3.68 3.63 2.95 2.89 .2.618 .2.615 2.54
3. 4. 5. 6. 7. 8. 9. 10. Tur	Brian Smith (1984-85) Josh Webster (2018-19) Michael Bizoukas (2011-12) Brian Smith (1982-83) Basil Robinson (1986-87) Basil Robinson (1985-86) Brian Smith (1983-84) Wes Dunn (1979-80) IIOVETS Arnold Bernard (1990-91)	3.68 3.63 3.04 2.95 2.89 .2.618 .2.615 2.54 2.49
3. 4. 5. 6. 7. 8. 9. 10. Tur 1.	Brian Smith (1984-85) Josh Webster (2018-19) Michael Bizoukas (2011-12) Brian Smith (1982-83). Basil Robinson (1986-87) Basil Robinson (1985-86) Brian Smith (1983-84) Wes Dunn (1979-80) Movers Arnold Bernard (1990-91). Keith Hilliard (1981-82)	3.683.042.952.618 .2.6152.54134117
3. 4. 5. 6. 7. 8. 9. 10. Tur 1. 2. 3.	Brian Smith (1984-85) Josh Webster (2018-19) Michael Bizoukas (2011-12) Brian Smith (1982-83) Basil Robinson (1986-87) Basil Robinson (1985-86) Brian Smith (1983-84) Wes Dunn (1979-80) INVERS Arnold Bernard (1990-91) Keith Hilliard (1981-82) Arnold Bernard (1989-90)	3.683.042.952.618 .2.6152.542.49134117110
3. 4. 5. 6. 7. 8. 9. 10. Tur 1.	Brian Smith (1984-85) Josh Webster (2018-19) Michael Bizoukas (2011-12) Brian Smith (1982-83) Basil Robinson (1986-87) Basil Robinson (1985-86) Brian Smith (1983-84) Wes Dunn (1979-80) **Novers** Arnold Bernard (1990-91) Keith Hilliard (1981-82) Arnold Bernard (1989-90) William Fontleroy (1998-99)	3.683.042.952.89 .2.618 .2.6492.49
3. 4. 5. 6. 7. 8. 9. 10. Tur 1. 2. 3. 4.	Brian Smith (1984-85) Josh Webster (2018-19) Michael Bizoukas (2011-12) Brian Smith (1982-83) Basil Robinson (1986-87) Basil Robinson (1985-86) Brian Smith (1983-84) Wes Dunn (1979-80) **New Tourn (1979-80) **Inversion of the properties	3.683.633.042.952.89 .2.618 .2.6152.54117110107103
3. 4. 5. 6. 7. 8. 9. 10. Tur 1. 2. 3. 4. 5.	Brian Smith (1984-85) Josh Webster (2018-19) Michael Bizoukas (2011-12) Brian Smith (1982-83) Basil Robinson (1986-87) Basil Robinson (1985-86) Brian Smith (1983-84) Wes Dunn (1979-80) IIOVETS Arnold Bernard (1990-91) Keith Hilliard (1981-82) Arnold Bernard (1989-90) William Fontleroy (1998-99) Daryel Garrison (1972-73) Terrance McGee (2001-02)	3.683.633.042.952.89 .2.618 .2.6152.542.49117110107103
3. 4. 5. 6. 7. 8. 9. 10. Tur 1. 2. 3. 4. 5.	Brian Smith (1984-85) Josh Webster (2018-19) Michael Bizoukas (2011-12) Brian Smith (1982-83) Basil Robinson (1986-87) Basil Robinson (1985-86) Brian Smith (1983-84) Wes Dunn (1979-80) **Novers** Arnold Bernard (1990-91) Keith Hilliard (1981-82) Arnold Bernard (1989-90) William Fontleroy (1998-99) Daryel Garrison (1972-73) Terrance McGee (2001-02) Merrill Andrews (2003-04) William Fontleroy (1999-2000)	3.683.042.952.89 .2.618 .2.6152.5411711010110399
3. 4. 5. 6. 7. 8. 9. 10. Tur 1. 2. 3. 4. 5. 6. 7.	Brian Smith (1984-85) Josh Webster (2018-19) Michael Bizoukas (2011-12) Brian Smith (1982-83) Basil Robinson (1986-87) Basil Robinson (1985-86) Brian Smith (1983-84) Wes Dunn (1979-80) **MOVETS** Arnold Bernard (1990-91) Keith Hilliard (1981-82) Arnold Bernard (1989-90) William Fontleroy (1998-99) Daryel Garrison (1972-73) Terrance McGee (2001-02) Merrill Andrews (2003-04)	3.683.042.952.89 .2.618 .2.6152.5411711010110399
3. 4. 5. 6. 7. 8. 9. 10. Tur 1. 2. 3. 4. 5. 6. 7. 8.	Brian Smith (1984-85) Josh Webster (2018-19) Michael Bizoukas (2011-12) Brian Smith (1982-83) Basil Robinson (1986-87) Basil Robinson (1985-86) Brian Smith (1983-84) Wes Dunn (1979-80) **Novers** Arnold Bernard (1990-91) Keith Hilliard (1981-82) Arnold Bernard (1989-90) William Fontleroy (1998-99) Daryel Garrison (1972-73) Terrance McGee (2001-02) Merrill Andrews (2003-04) William Fontleroy (1999-2000)	3.683.633.042.952.89 .2.618 .2.6152.5411711010110399
3. 4. 5. 6. 7. 8. 9. 10. Tur 1. 2. 3. 4. 5. 6. 7. 8. 9.	Brian Smith (1984-85) Josh Webster (2018-19) Michael Bizoukas (2011-12) Brian Smith (1982-83) Basil Robinson (1986-87) Basil Robinson (1986-87) Basil Robinson (1985-86) Brian Smith (1983-84) Wes Dunn (1979-80) **Novers** Arnold Bernard (1990-91) Keith Hilliard (1981-82) Arnold Bernard (1989-90) William Fontleroy (1998-99) Daryel Garrison (1972-73) Terrance McGee (2001-02) Merrill Andrews (2003-04) William Fontleroy (1999-2000) Darryl Reid (1990-91)	3.683.633.042.952.89 .2.618 .2.6152.5411711010110399
3. 4. 5. 6. 7. 8. 9. 10. Tur 1. 2. 3. 4. 5. 6. 7. 8. 9.	Brian Smith (1984-85) Josh Webster (2018-19) Michael Bizoukas (2011-12) Brian Smith (1982-83) Basil Robinson (1986-87) Basil Robinson (1985-86) Brian Smith (1983-84) Wes Dunn (1979-80) **NOVETS** Arnold Bernard (1990-91) Keith Hilliard (1981-82) Arnold Bernard (1989-90) William Fontleroy (1998-99) Daryel Garrison (1972-73) Terrance McGee (2001-02) Merrill Andrews (2003-04) William Fontleroy (1999-2000) Darryl Reid (1990-91) Terrance McGee (2002-03)	3.683.633.042.95 2.89 2.2.6182.541171101071031019999
3. 4. 5. 6. 7. 8. 9. 10. Tur 1. 2. 3. 4. 5. 6. 7. 8. 9.	Brian Smith (1984-85) Josh Webster (2018-19) Michael Bizoukas (2011-12) Brian Smith (1982-83) Basil Robinson (1986-87) Basil Robinson (1985-86) Brian Smith (1983-84) Wes Dunn (1979-80) **Novers** **Arnold Bernard (1990-91) Keith Hilliard (1981-82) Arnold Bernard (1989-90) William Fontleroy (1998-99) Daryel Garrison (1972-73) Terrance McGee (2001-02) Merrill Andrews (2003-04) William Fontleroy (1999-2000) Darryl Reid (1990-91) Terrance McGee (2002-03) **Cked Shots** Danny Moore (1998-99)	3.683.633.042.952.892.6182.6491341171031019999999999997
3.4.4.5.6.6.7.8.8.9.10.10.10.10.10.10.10.10.10.10.10.10.10.	Brian Smith (1984-85) Josh Webster (2018-19) Michael Bizoukas (2011-12) Brian Smith (1982-83) Basil Robinson (1986-87) Basil Robinson (1985-86) Brian Smith (1983-84) Wes Dunn (1979-80) **Novers** Arnold Bernard (1990-91) Keith Hilliard (1981-82) Arnold Bernard (1989-99) Daryel Garrison (1972-73) Terrance McGee (2001-02) Merrill Andrews (2003-04) William Fontleroy (1999-2000) Darryl Reid (1990-91) Terrance McGee (2002-03) **Eked Shots** Danny Moore (1998-99) Obediah Church (2016-17)	3.683.633.042.952.892.6182.6152.5411710710310199999999999999
3.4.4.5.6.6.7.8.9.10.10.10.10.10.10.10.10.10.10.10.10.10.	Brian Smith (1984-85) Josh Webster (2018-19) Michael Bizoukas (2011-12) Brian Smith (1982-83) Basil Robinson (1986-87) Basil Robinson (1985-86) Brian Smith (1983-84) Wes Dunn (1979-80) **Novers** Arnold Bernard (1990-91) Keith Hilliard (1981-82) Arnold Bernard (1989-99) William Fontleroy (1998-99) Daryel Garrison (1972-73) Terrance McGee (2001-02) Merrill Andrews (2003-04) William Fontleroy (1999-2000) Darryl Reid (1990-91) Terrance McGee (2002-03) **Eked Shots** Danny Moore (1998-99) Obediah Church (2016-17)	3.683.633.042.952.892.6182.6152.5411711010710710799989797
3.4.4.5.6.6.7.8.9.10.10.10.10.10.10.10.10.10.10.10.10.10.	Brian Smith (1984-85) Josh Webster (2018-19) Michael Bizoukas (2011-12) Brian Smith (1982-83) Basil Robinson (1986-87) Basil Robinson (1985-86) Brian Smith (1983-84) Wes Dunn (1979-80) **Novers** Arnold Bernard (1990-91) Keith Hilliard (1981-82) Arnold Bernard (1989-99) William Fontleroy (1998-99) Daryel Garrison (1972-73) Terrance McGee (2001-02) Merrill Andrews (2003-04) William Fontleroy (1999-2000) Darryl Reid (1990-91) Terrance McGee (2002-03) **Eked Shots** Danny Moore (1998-99) Obediah Church (2016-17) Ricky Johnson (1981-82) Johnny Epps (1995-96) Obediah Church (2017-18)	3.683.633.042.952.892.6182.6152.49117110107999899997
3.4.4.5.6.6.7.8.9.10.10.10.10.10.10.10.10.10.10.10.10.10.	Brian Smith (1984-85) Josh Webster (2018-19) Michael Bizoukas (2011-12) Brian Smith (1982-83) Basil Robinson (1986-87) Basil Robinson (1985-86) Brian Smith (1983-84) Wes Dunn (1979-80) **MOVETS** Arnold Bernard (1990-91) Keith Hilliard (1981-82) Arnold Bernard (1989-90) William Fontleroy (1998-99) Daryel Garrison (1972-73) Terrance McGee (2001-02) Merrill Andrews (2003-04) William Fontleroy (1999-2000) Darryl Reid (1990-91) Darryl Reid (1990-91) **Cred Shots** Danny Moore (1998-99) Obediah Church (2016-17) Ericky Johnson (1981-82) Johnny Epps (1995-96)	3.683.633.042.952.892.6182.6152.49117110107999899997
3.4 5.6 7.7 8.8 9.1 10.1 1.2 2.3 3.4 4.5 5.6 6.7 7.8 8.9 9.1 1.2 2.3 3.4 4.6 6.7	Brian Smith (1984-85) Josh Webster (2018-19) Michael Bizoukas (2011-12) Brian Smith (1982-83) Basil Robinson (1986-87) Basil Robinson (1985-86) Brian Smith (1983-84) Wes Dunn (1979-80) **Novers** Arnold Bernard (1990-91) Keith Hilliard (1981-82) Arnold Bernard (1989-90) William Fontleroy (1998-99) Daryel Garrison (1972-73) Terrance McGee (2001-02) Merrill Andrews (2003-04) William Fontleroy (1999-2000) Darryl Reid (1990-91) Terrance McGee (2002-03) **Eked Shots** Danny Moore (1998-99) Obediah Church (2016-17) Ricky Johnson (1981-82) Johnny Epps (1995-96) Obediah Church (2017-18) Ricky Johnson (1982-83) Ed Lillensiek (1979-80)	3.68 3.63 3.63 3.04 2.95 2.89 2.618 2.615 2.615 2.49 134 110 107 103 107 199 99 97 844 68 60 60 60 60 60
3.4 5.5 6.7 7.8 9.9 100.0 Tur 1.2 3.3 4.4 5.6 6.7 7.8 8.9 9.9	Brian Smith (1984-85) Josh Webster (2018-19) Michael Bizoukas (2011-12) Brian Smith (1982-83) Basil Robinson (1986-87) Basil Robinson (1985-86) Brian Smith (1983-84) Wes Dunn (1979-80) ***Mover Strick** **Arnold Bernard (1990-91) Keith Hilliard (1981-82) Arnold Bernard (1989-90) William Fontleroy (1998-99) Daryel Garrison (1972-73) Terrance McGee (2001-02) Merrill Andrews (2003-04) William Fontleroy (1999-2000) Darryl Reid (1990-91) **Darryl Reid (1990-91) **Cred Shots** **Danny Moore (1998-99) Obediah Church (2016-17) Ricky Johnson (1981-82) Johnny Epps (1995-96) Obediah Church (2017-18) Ricky Johnson (1982-83) Ed Liliensiek (1979-80) Dany Moore (1998-97)	3.683.633.633.633.633.633.642.952.892.892.6182.542.4913411711010710399979797
3.4.4.5.6.6.7.8.9.9.10.1 Tur 1.2.2.3.3.4.5.6.7.7.8.9.9.10.1 1.2.2.3.3.4.8.9.10.1 2.3.3.4.8.9.10.1 2.3.3.4.8.9.10.1 2.3.3.4.8.9.10.1 2.3.3.4.8.9.10.1 2.3.3.4.8.9.10.1 2.3.3.4.8.9.10.1 2.3.3.4.8.9.10.1 2.3.3.4.8.9.10.1 2.3.3.4.8.9.10.1 2.3.3.4.8.9.10.1 2.3.3.4.8.9.10.1 2.3.3.4.8.9.10.1 2.3.3.4.9.10.1 2.3.3.4.9.10.1 2.3.3.4.9.10.1 2.3.3.4.9.10.1 2.3.3.4.9.10.1 2.3.3.4.9.10.1 2.3.3.4.9.10.1 2.3.3.4.9.10.1 2.3.3.4.9.10.1 2.3.3.4.9.10.1 2.3.3.4.9.1 2.3.3.4.9.1 2.3.3.4.9.1 2.3.3.4.9.1 2.3.3.4.9.1 2.3.3.4.9.1 2.3.3.4.9.1 2.3.3.4.9.1 2.3.3.4.9.1 2.3.3.4.9.1 2.3.3.4.9.1 2.3.3.4.9.1 2.3.3.4.9.1 2.3.3.4.9.1 2.3.3.4.9.1 2.3.3.4.9.1 2.3.3.4.9.1 2.3.3.4.9.1 2.3.3.4.9.1 2.3.3.1 2.3.3.4.9.1 2.3.3.1 2.3	Brian Smith (1984-85) Josh Webster (2018-19) Michael Bizoukas (2011-12) Brian Smith (1982-83) Basil Robinson (1986-87) Basil Robinson (1985-86) Brian Smith (1983-84) Wes Dunn (1979-80) **Novers** Arnold Bernard (1990-91) Keith Hilliard (1981-82) Arnold Bernard (1989-99) William Fontleroy (1998-99) Daryel Garrison (1972-73) Terrance McGee (2001-02) Merrill Andrews (2003-04) William Fontleroy (1999-2000) Darryl Reid (1990-91) Terrance McGee (2002-03) **Edd Shots** Danny Moore (1998-99) Obediah Church (2016-17) Ricky Johnson (1981-82) Johnny Epps (1995-96) Obediah Church (2017-18) Ricky Johnson (1982-83) Ed Lillensiek (1979-80) Danny Moore (1996-97) Obediah Church (2015-16)	3.683.633.633.633.633.633.642.952.892.892.89134117100107107999784606060606050
3.4 5.6 7.7 8.8 9.1 10.1 1.2 2.3 3.4 4.5 5.6 6.7 7.8 8.9 9.1 1.2 2.3 3.4 4.6 6.7	Brian Smith (1984-85) Josh Webster (2018-19) Michael Bizoukas (2011-12) Brian Smith (1982-83) Basil Robinson (1986-87) Basil Robinson (1985-86) Brian Smith (1983-84) Wes Dunn (1979-80) **Novers** **Arnold Bernard (1990-91) Keith Hilliard (1981-82) Arnold Bernard (1989-99) William Fontleroy (1998-99) Daryel Garrison (1972-73) Terrance McGee (2001-02) Merrill Andrews (2003-04) William Fontleroy (1999-2000) Darryl Reid (1990-91) Terrance McGee (2002-03) **Eked Shots** Danny Moore (1998-99) Obediah Church (2016-17) Ricky Johnson (1981-82) Johnny Epps (1995-96) Obediah Church (2017-18) Ricky Johnson (1982-83) Ed Liliensiek (1979-80) Danny Moore (1996-97) Obediah Church (2015-16)	3.683.633.633.633.633.633.642.952.892.892.89134117100107107999784606060606050
3.4.4.5.6.6.7.8.8.9.10.11.2.2.3.3.4.4.5.6.6.7.8.8.9.	Brian Smith (1984-85) Josh Webster (2018-19) Michael Bizoukas (2011-12) Brian Smith (1982-83) Basil Robinson (1986-87) Basil Robinson (1985-86) Brian Smith (1983-84) Wes Dunn (1979-80) ***November of Smith (1983-84) Wes Dunn (1979-80) ***November of Smith (1983-84) **Arnold Bernard (1990-91) Keith Hilliard (1981-82) Arnold Bernard (1989-90) William Fontleroy (1998-99) Daryel Garrison (1972-73) **Terrance McGee (2001-02) Merrill Andrews (2003-04) William Fontleroy (1999-2000) Darryl Reid (1990-91) Terrance McGee (2002-03) **Eked Shots** Danny Moore (1988-99) Obediah Church (2016-17) Ricky Johnson (1981-82) Johny Epps (1995-96) Obediah Church (2017-18) Ricky Johnson (1982-83) Ed Lillensiek (1979-80) Danny Moore (1996-97) Obediah Church (2015-16) Ed Lillensiek (1980-81)	3.683.633.633.633.633.633.633.632.892.892.892.892.49117101107103101999860606060605050
3.3.4.4.5.6.6.7.7.8.9.9.10.0.10.10.10.10.10.10.10.10.10.10.10.1	Brian Smith (1984-85) Josh Webster (2018-19) Michael Bizoukas (2011-12) Brian Smith (1982-83) Basil Robinson (1986-87) Basil Robinson (1985-86) Brian Smith (1983-84) Wes Dunn (1979-80) ***November of Smith (1983-84) Wes Dunn (1979-80) ***November of Smith (1983-84) **Arnold Bernard (1990-91) **William Fontleroy (1998-99) Daryel Garrison (1972-73) **Terrance McGee (2001-02) Merrill Andrews (2003-04) **William Fontleroy (1999-2000) Darryl Reid (1990-91) **Darryl Reid (1990-91) **Cred Shots** Danny Moore (1998-99) Obediah Church (2016-17) Ricky Johnson (1981-82) Johnny Epps (1995-96) Obediah Church (2017-18) Ricky Johnson (1982-83) Ed Lillensiek (1979-80) Danny Moore (1996-97) Obediah Church (2015-16) Ed Lillensiek (1980-81) **als** Arnold Bernard (1990-91)	3.683.633.633.633.633.633.633.632.952.892.6182.542.491171071071039998846860606054505050
3.4.4.5.6.6.7.8.8.9.10.0.10.10.10.10.10.10.10.10.10.10.10.1	Brian Smith (1984-85) Josh Webster (2018-19) Michael Bizoukas (2011-12) Brian Smith (1982-83) Basil Robinson (1986-87) Basil Robinson (1985-86) Brian Smith (1983-84) Wes Dunn (1979-80) **Novers** Arnold Bernard (1990-91) Keith Hilliard (1981-82) Arnold Bernard (1989-99) Daryel Garrison (1972-73) Terrance McGee (2001-02) Merrill Andrews (2003-04) William Fontleroy (1999-2000) Darryl Reid (1990-91) Terrance McGee (2002-03) **Exet Shots** Banny Moore (1998-99) Obediah Church (2016-17) Ricky Johnson (1981-82) Johnny Epps (1995-96) Obediah Church (2017-18) Ricky Johnson (1982-83) Ed Liliensiek (1979-80) Danny Moore (1996-97) Obediah Church (2015-16) Ed Liliensiek (1980-81) **Arnold Bernard (1990-91) **Arnold Bernard (1990-91) **Arnold Bernard (1990-91) **Arnold Bernard (1990-91) **Arnold Bernard (1990-91) **Arnold Bernard (1990-91) **Exvin Ault (1998-99)	3.683.633.633.633.633.633.633.632.952.952.812.6182.6182.6491171101071031011079997978441035050505050505050
3.4.4.5.6.6.7.8.8.9.10.11.2.3.3.4.4.5.6.6.7.8.8.9.	Brian Smith (1984-85) Josh Webster (2018-19) Michael Bizoukas (2011-12) Brian Smith (1982-83) Basil Robinson (1986-87) Basil Robinson (1986-87) Basil Robinson (1985-86) Brian Smith (1983-84) Wes Dunn (1979-80) INVETS Arnold Bernard (1990-91) Keith Hilliard (1981-82) Arnold Bernard (1989-90) William Fontleroy (1998-99) Daryel Garrison (1972-73) Terrance McGee (2001-02) Merrill Andrews (2003-04) William Fontleroy (1999-2000) Darryl Redi (1990-91) Terrance McGee (2002-03) Exted Shots Danny Moore (1998-99) Obediah Church (2016-17) Ricky Johnson (1981-82) Johnny Epps (1995-96) Obediah Church (2017-18) Ricky Johnson (1982-83) Ed Liliensiek (1979-80) Danny Moore (1996-97) Obediah Church (2015-16) Ed Lilensiek (1980-81) als Arnold Bernard (1990-91) Kevin Ault (1998-99)	3.683.633.633.633.633.633.633.633.633.632.892.892.892.892.892.892.892.892.892.892.892.892.892.802.8
3.4.4.5.6.6.7.8.8.9.10.0.11.2.2.3.3.4.4.5.6.6.7.8.8.9.10.0.11.2.2.3.3.4.4.5.6.6.7.8.8.9.10.0.11.2.2.3.3.4.4.6.7.7.8.8.10.0.10.0.10.0.10.0.10.0.10.0.1	Brian Smith (1984-85) Josh Webster (2018-19) Michael Bizoukas (2011-12) Brian Smith (1982-83) Basil Robinson (1986-87) Basil Robinson (1985-86) Brian Smith (1983-84) Wes Dunn (1979-80) ***November of Smith (1983-84) Wes Dunn (1979-80) ***November of Smith (1983-84) Arnold Bernard (1980-91) Keith Hilliard (1981-82) Arnold Bernard (1989-90) William Fontleroy (1998-99) Daryel Garrison (1972-73) Terrance McGee (2001-02) Merrill Andrews (2003-04) William Fontleroy (1999-2000) Darryl Reid (1990-91) **Darryl Reid (1990-91) **Darryl Reid (1990-91) **Cred Shots** Danny Moore (1998-99) Obediah Church (2016-17) Ricky Johnson (1981-82) Johnny Epps (1995-96) Obediah Church (2017-18) Ricky Johnson (1982-83) Ed Lilliensiek (1979-80) Danny Moore (1996-97) Obediah Church (2015-16) Ed Lilliensiek (1980-81) **als** Arnold Bernard (1990-91) Kevin Ault (1998-99) Winston Garland (1985-86) Winston Garland (1985-86)	3.683.633.633.633.633.633.633.632.952.892.6182.5411711010710399979984686060505050504982
3.4.4.5.6.6.7.8.8.9.10.0.10.10.10.10.10.10.10.10.10.10.10.1	Brian Smith (1984-85) Josh Webster (2018-19) Michael Bizoukas (2011-12) Brian Smith (1982-83) Basil Robinson (1986-87) Basil Robinson (1985-86) Brian Smith (1983-84) Wes Dunn (1979-80) **Novers** Arnold Bernard (1990-91) Keith Hilliard (1981-82) Arnold Bernard (1989-99) William Fontleroy (1998-99) Daryel Garrison (1972-73) Terrance McGee (2001-02) Merrill Andrews (2003-04) William Fontleroy (1999-2000) Darryl Reid (1990-91) Terrance McGee (2002-03) **Edd Shots** Danny Moore (1998-99) Obediah Church (2016-17) Ricky Johnson (1981-82) Johnny Epps (1995-96) Obediah Church (2017-18) Ricky Johnson (1982-83) Ed Liliensiek (1979-80) Danny Moore (1996-97) Obediah Church (2015-16) Ed Liliensiek (1980-81) **Eds Liliensiek (1980-81) **Arnold Bernard (1980-91) Kevin Ault (1988-99) Winston Garland (1981-82) Jimmie Dull (1987-78)	3.683.633.6
3.4.4.5.6.6.7.8.8.9.10.11.2.3.3.4.4.5.6.6.7.8.8.9.	Brian Smith (1984-85) Josh Webster (2018-19) Michael Bizoukas (2011-12) Brian Smith (1982-83) Basil Robinson (1986-87) Basil Robinson (1985-86) Brian Smith (1983-84) Wes Dunn (1979-80) ***Nover Standard (1990-91) Keith Hilliard (1981-82) Arnold Bernard (1989-90) William Fontleroy (1998-99) Daryel Garrison (1972-73) Terrance McGee (2001-02) Merrill Andrews (2003-04) William Fontleroy (1999-2000) Darryl Reid (1990-91) Terrance McGee (2002-03) **Exercise Standard (1990-91) Cked Shots Danny Moore (1998-99) Obediah Church (2016-17) Ricky Johnson (1981-82) Johnny Epps (1995-96) Obediah Church (2017-18) Ricky Johnson (1982-83) Ed Liliensiek (1979-80) Danny Moore (1996-97) Obediah Church (2015-16) Ed Liliensiek (1980-81) **Arnold Bernard (1980-91) Kevin Ault (1998-99) Winston Garland (1985-86) Keth Hilliard (1981-82) Jimmie Dull (1977-78) Winston Garland (1986-87) Kevin Alt (1999-2000)	3.683.633.633.633.633.633.642.952.892.6182.5411711010710710399979797849797978497
3.4.4.5.6.6.7.8.8.9.10.0.10.10.10.10.10.10.10.10.10.10.10.1	Brian Smith (1984-85) Josh Webster (2018-19) Michael Bizoukas (2011-12) Brian Smith (1982-83) Basil Robinson (1986-87) Basil Robinson (1985-86) Brian Smith (1983-84) Wes Dunn (1979-80) ***Nover Standard (1990-91) Keith Hilliard (1981-82) Arnold Bernard (1989-90) William Fontleroy (1998-99) Daryel Garrison (1972-73) Terrance McGee (2001-02) Merrill Andrews (2003-04) William Fontleroy (1999-2000) Darryl Reid (1990-91) Terrance McGee (2002-03) **Exercise Standard (1990-91) Cked Shots Danny Moore (1998-99) Obediah Church (2016-17) Ricky Johnson (1981-82) Johnny Epps (1995-96) Obediah Church (2017-18) Ricky Johnson (1982-83) Ed Liliensiek (1979-80) Danny Moore (1996-97) Obediah Church (2015-16) Ed Liliensiek (1980-81) **Arnold Bernard (1980-91) Kevin Ault (1998-99) Winston Garland (1985-86) Keth Hilliard (1981-82) Jimmie Dull (1977-78) Winston Garland (1986-87) Kevin Alt (1999-2000)	3.683.633.633.633.633.633.642.952.892.6182.5411711010710710399979797849797978497
3.4.4.5.6.6.7.7.8.8.9.10.10.10.10.10.10.10.10.10.10.10.10.10.	Brian Smith (1984-85) Josh Webster (2018-19) Michael Bizoukas (2011-12) Brian Smith (1982-83) Basil Robinson (1986-87) Basil Robinson (1986-87) Basil Robinson (1985-86) Brian Smith (1983-84) Wes Dunn (1979-80) ***INDIVETS** Arnold Bernard (1990-91) Keith Hilliard (1981-82) Arnold Bernard (1989-90) William Fontleroy (1998-99) Daryel Garrison (1972-73) Terrance McGee (2001-02) Merrill Andrews (2003-04) William Fontleroy (1999-2000) Darryl Reid (1990-91) Terrance McGee (2002-03) ***Ereit (1990-91) Terrance McGee (2002-03) ***Ereit (1990-91) Critical Shots Danny Moore (1988-99) Dobediah Church (2016-17) Ricky Johnson (1981-82) Johny Epps (1995-96) Obediah Church (2017-18) Ricky Johnson (1982-83) Ed Lillensiek (1979-80) Danny Moore (1996-97) Obediah Church (2015-16) Ed Lillensiek (1980-81) ***India Market (1980-91) ***India Market (1980-91) Kevin Ault (1998-99) Winston Garland (1985-86) Keith Hilliard (1981-82) Jimmie Dull (1977-78) Winston Garland (1986-87) Kevin Alt (1999-2000) Anthony Boggs (1982-83) Brian Smith (1984-85)	3.683.63
3.4.4.5.6.6.7.7.8.8.9.10.10.10.10.10.10.10.10.10.10.10.10.10.	Brian Smith (1984-85) Josh Webster (2018-19) Michael Bizoukas (2011-12) Brian Smith (1982-83) Basil Robinson (1986-87) Basil Robinson (1985-86) Brian Smith (1983-84) Wes Dunn (1979-80) **Novers** Arnold Bernard (1990-91) Keith Hilliard (1981-82) Arnold Bernard (1989-90) William Fontleroy (1998-99) Daryel Garrison (1972-73) Terrance McGee (2001-02) Merrill Andrews (2003-04) William Fontleroy (1999-2000) Darryl Reid (1990-91) Terrance McGee (2002-03) **Cked Shots** Danny Moore (1998-99) Obediah Church (2016-17) Ricky Johnson (1981-82) Johnny Epps (1995-96) Obediah Church (2017-18) Ricky Johnson (1982-83) Ed Lillensiek (1979-80) Danny Moore (1996-97) Obediah Church (2015-16) Ed Lilensiek (1980-81) **Arnold Bernard (1990-91) Kevin Ault (1998-99) Winston Garland (1986-87) Kevin Ault (1998-99) Winston Garland (1981-82) Jimmie Dull (1977-78) Winston Garland (1986-87) Kevin Ault (1999-2000) Anthony Boggs (1982-83)	3.683.63

Career percentages based on minimum 2.0 FG, 1.5 FT, 0.75 3FG, 2 ast. per/g 50 games played Season percentages based on minimum 2.0 FG, 1.5 FT, 0.5 3FG, 2 ast. per game

MSU CAREER RECORDS

	<i>DU LAKEEK KELUKI</i>	פע
Scoi 1.	Daryel Garrison (1971-75)	1975
2.	Kyle Weems (2008-12)	1868
3. 4.	Curtis Perry (1966-70)	1835
5.	Johnny Murdock (1991-95) Danny Bolden (1963-07)	1718
6.	Daniny Moore (1990-99)	1091
7.	Chuck Williams (1967-71)	1687
8. 9.	Blake Ahearn (2003-07) Jimmie Dull (1974-78)	16//
10.	Kevin Ault (1996-2000)	1508
11.	Isiaih Mosley (2019-22)	1434
12.	Ben Kandlbinder (1994-98) Gene Ruble (1946-50)	1429
13. 14.	.lim Gant (1962-66)	1341
15.	Gaige Prim (2019-22)	1338
16.	Gaige Prim (2019-22) Winston Garland (1985-87)#	1248
17. 18.	Jarred Dixon (2015-19)	1245
19.	Kelby Stuckey (1985-89) Scott Brakebill (1998-2002) Mike Robinson (1978-80)# Larry Lewis (1976-80)	1170
20.	Mike Robinson (1978-80)#	1154
22	Larry Lewis (1976-80) William Fontleroy (1996-2000)	1154
22. 23.	Deven Mitchell (2003-08)	1131
24.	Deven Mitchell (2003-08) Darryl Reid (1989-91)#	1105
25.	Andv Newton (1973-76)	1079
26. 27.	Dennis Hill (1973-75)# Anthony Boggs (1980-84) Max Oldham (1954-58)	1034
28.	Max Oldham (1954-58)	1016
	Charles Marshall (1960-64)	1016
30.	Lou Shepherd (1964-68)	1009
31. 32.	Jerry Anderson (1951-55) Alize Johnson (2016-18.)#	1000
33.	Jerry Kirksey (1958-61)	973
34.	Jerry Kirksey (1958-61) Tyler Chaney (2003-07)	957
35. 36.	Dale Lamberth (2005-08) Nathan Bilyeu (2003-07)	954
37.	Keandre Cook (2018-20)#	
38.	Phil Schlegel (1983-86)	900
39.	Don Anielak (1952-54)#	888
40. 41.	Terrance McGee (2001-03)#	887 882
42.	Ed Liliensiek (1977-81) Will Creekmore (2008-11) Jimmy Murphy (1950-52)# Dequon Miller (2015-17)#	881
43.	Jimmy Murphy (1950-52)#	877
44. 45.	Dequon Miller (2015-17)# Bill Lea (1948-52)	825
46.	Anthony Downing (2011-13)#	823
47.	Ryan Kreklow (2015-19)	820
48.	Adam Leonard (2009-11)#	819
49. 50.	Coleco Buie (1995-97)# Forrest Hamilton (1951-53)#	817 813
	Marcus Marshall (2012-15)	813
52.	Tamarr Maclin (2001-05)	809
53. 54.	Jarmar Gulley (2011-14)# Milt McDonald (1974-78)	806 805
55.	Randy Magers (1970-74)	791
	Jermaine Mallett (2009-11)#	791
57. 58	Russ Robinson (1955-59)	/8/ 784
59.	Jay Kinser (1957-60) Monwell Randle (2000-04)	782
60.	Kellen Easlev (2002-06)	782
61. 62.	Eric Thompson (1969-73) Mike Wallace (2000-02)#	781
63.	William Doolittle (1970-74)	757
64.	Grea Bell (1985-87)#	752
65.	Joe Ward (1980-83)	751
66. 67.	Art Helms (1952-54)# Allen Phillips (1998-2000)#	744
68.	Harry Policape (1976-80)	739
69.	Don Carlson (1963-67)	736
71.	Arnold Bernard (1989-91)# Jack Israel (1957-59)#	
72.	Stan Worthy (1986-88)#	722
73.	Caleb Patterson (2009-12)	721
74. 75.	Lee Campbell (1988-90)#	719
76.	Christian Kirk (2011-15) Bobby Howard (1981-83)	716
	Chris Kendrix (2014-17)	716
78.	Austin Ruder (2013-17)	707
79. 80.	Randy Stange (1983-85)# Mert Bancroft (1965-69)	706 697
81.	Tulio Da Silva (2018-20)#	693
82.	Obediah Church (2015-18)	692
83. 84.	Zack Townsend (1971-72) Spencer Laurie (2006-09)	691
85.	Jackie Crawford (1991-93)	681
86.	Bill Thomas (1950-53)	678
87.	Bill Thomas (1950-53) Ryan Bettenhausen (1995-99) Phil Shannahan (1963-67)	677
88. 89.	Dorrian Williams (2012-16)	663
90.	Merrill Andrews (2002-04)	654
91.	Camyn Boone (2014-16)#	647
92.	Scott Hawk (1974-78)	
93. 94.	Carl Wilks (1958-62) Max Gee (1966-69)	635
95.	Max Gee (1966-69) Ja'Monta Black (2019-22)	629
96.	Chris Ward (1984-86)#	628
97.	Chuck Peterson (1953-55) Clay Holt (1986-88)#	
99.	Robert Yanders (2000-02)#	616
100	.Jim Gummersbach (1965-67)#	
# - T	wo-year player	

1.	Ting Average Mike Robinson (1978-80)22.2
2.	Winston Garland (1985-87)
4.	Dennis Hill (1973-75)
5. 6.	Curtis Perry (1966-70)17.5
0	Darryl Reid (1989-91)17.5
8. 9.	Don Anielak (1952-54)
10.	
iam 1.	les Played Kyle Weems (2008-12)134
2.	Kevin Ault (1996-2000)132
4.	Nathan Scheer (2009-14)
5.	Blake Ahearn (2003-07)
6.	Jarred Dixon (2015-19)128
8. 9.	Ryan Bettenhausen (1995-99)126 Christian Kirk (2011-15)125
-	Ryan Kreklow (2015-19) 125
Vin 1.	ning Games Played Kalby Stuckey (1985-89) 87
2.	Kelby Stuckey (1985-89)87 Kevin Ault (1996-2000)85
3. 4.	William Fontleroy (1996-2000)84 Gene Ruble (1946-50)83
	Jerry Anderson (1951-55)83
6. 7.	Blake Ahearn (2003-07)
8.	Curtis Perry (1966-70)79
10.	Nathan Bilyeu (2003-07)79 Ryan Bettenhausen (1995-99)78
/lin	utes Played
1. 2.	Johnny Murdock (1991-95) 3995 Kyle Weems (2008-12) 3981
3.	Kevin Ault (1996-2000)3802 William Fontleroy (1996-2000)3621
4. 5.	Jarred Dixon (2015-19)3430
6. 7.	Blake Ahearn (2003-07)3416
8.	Ben Kandlbinder (1994-98)3407 Anthony Boggs (1980-84)3123
9. I0.	Dorrian Williams (2012-16)3101 Clint Thomas (1991-95)3020
	utes Per Game
1.	Mike Robinson (1978-80)36.5
2. 3.	Darryl Reid (1989-91)
4. 5.	Keith Jackson (1987-89)35.5
6.	Dequon Miller (2015-17)35.1 Johnny Murdock (1991-95)34.4
7. 8.	Winston Garland (1985-87)
9.	Doug Lewis (1987-89)33.2
10.	Arnold Bernard (1989-91)
20-F	Point Games
1. 2.	Daryel Garrison (1971-75)
3.	Curtis Perry (1966-70)
4.	Danny Bolden (1963-67)
6.	Jimmie Dull (1974-78)34 Chuck Williams (1967-71)34
8.	Jim Gant (1962-66)33
9. I0.	Mike Robinson (1978-80)32 Winston Garland (1985-87)31
	Danny Moore (1996-99)31
	ble-Figure Scoring Games
1. 2.	Kyle Weems (2008-12)110 Daryel Garrison (1971-75)97
3.	Johnny Murdock (1991-95)90 Danny Moore (1996-99)90
5.	Danny Bolden (1963-67)87
6.	Curtis Perry (1966-70)
8.	Kevin Ault (1996-2000)81
10.	Blake Ahearn (2003-07)
	ounds
1. 2.	Curtis Perry (1966-70)
3.	Danny Bolden (1963-67)
4.	Don Carlson (1963-67)
6. 7.	Alize Johnson (2016-18)
8.	Tamarr Maclin (2001-05)697
9. I0.	Clint Thomas (1991-95)
	ounding Average
1.	Curtis Perry (1966-70)13.6
2. 3.	Mike Robinson (1978-80)
4.	Alize Johnson (2016-18)
E	Charlie Taylor (1957-59)10.9
5. 6.	Don Carlson (1963-67)10.7
	Don Carlson (1963-67)


	Goals
1. 2.	Daryel Garrison (1971-75)
3.	Chuck Williams (1967-71)704
4. 5.	Kyle Weems (2008-12)
6. 7.	Jimmie Dull (1974-78)
8.	Danny Moore (1996-99)574
9.	Gene Ruble (1946-50)
Field	Goal Attempts
1. 2.	Daryel Garrison (1971-75)
3.	Curtis Perry (1966-70)
4. 5.	Kyle Weems (2008-12)
6.	Johnny Murdock (1991-94) 1522 Danny Bolden (1963-67) 1461 Jimmie Dull (1974-78) 1375
7. 8.	Jim Gant (1962-66)1305
9. 10.	Blake Ahearn (2003-07)
	Goal Percentage (min. 50g & 2.0 FG/game)
1.	Lee Campbell (1988-90)
2. 3.	Kelby Stuckey (1985-89)610
4. 5.	David Brewer (1986-91)
6.	Eric Gray (1982-84)
7. 8.	Greg Bell (1985-87)
9.	Greg Bell (1985-87)
10. Three	e-Point Field Goals
1.	Blake Ahearn (2003-07)276
2. 3.	Johnny Murdock (1991-95)266 Kevin Ault (1996-2000)254
4.	Kyle Weems (2008-12)240 Adam Leonard (2009-11)189
5. 6.	Austin Ruder (2013-17)173
7. 8.	Ryan Kreklow (2015-19) 168 Ja'Monta Black (2019-22) 158 Spencer Laurie (2006-09) 148
9.	Spencer Laurie (2006-09)148
10.	Ben Kandlbinder (1994-98)142
Inred 1.	e- Point Field Goal Attempts Johnny Murdock (1991-95)720
2.	Blake Ahearn (2003-07)676
3. 4.	Kevin Ault (1996-2000)
5. 6.	Adam Leonard (2009-11)
7.	Ryan Kreklow (2015-19)
8. 9.	Ben Kandlbinder (1994-98)404
Thea	Spencer Laurie (2006-09)
1	e-Point Field Goal Pct. (min. 0.75 3pt./game) Winston Garland (1986-87)504
2.	Winston Garland (1986-87)
3. 4.	Josh Hotz (1995-97)
5. 6.	Deke Thompson (2004-06)
7.	Coleco Buie (1995-97)409
8. 9.	Blake Ahearn (2003-07)
10.	Keandre Cook (2018-20)401
Persi 1.	Onal Fouls Kyle Weems (2008-12)382
2. 3.	Clint Thomas (1001-05) 338
4.	Tamarr Maclin (2001-05) 327 Drew Richards (2005-08) 325 William Fontleroy (1996-00) 323
5.	
b.	William Fontleroy (1996-00)
6. 7.	Deven Mitchell (2003-08)315
	Jerry Anderson (1951-55)
7. 8. 9. 10.	Jerry Anderson (1951-55)
7. 8. 9. 10. PF Di	Deven Mitchell (2003-06)
7. 8. 9. 10.	Deven Mitchell (2003-05)
7. 8. 9. 10. PF Di 1. 2.	Deven Mitcheil (2003-05)
7. 8. 9. 10. PF Di 1. 2.	Deven Mitcheil (2003-09). 315 Jerry Anderson (1951-55). 302 Anthony Boggs (1980-84). 300 Ben Kandlbinder (1994-98). 298 Jimmie Dull (1974-78). 295 Squalifications Jimmie Dull (1974-78). 19 Jerry Kirksey (1958-61). 15 Kelby Stuckey (1985-89). 14 Scott Brakebill (1998-2002). 13
7. 8. 9. 10. PF Di 1. 2.	Deven Mitcheil (2003-08). 315 Jerry Anderson (1951-55). 302 Anthony Boggs (1980-84). 300 Ben Kandlbinder (1994-98). 298 Jimmie Dull (1974-78). 295 Squalifications Jimmie Dull (1974-78). 19 Jerry Kirksey (1958-61). 15 Kyle Weems (2008-12). 15 Kelby Stuckey (1985-89). 14 Scott Hawk (1974-78). 13 Scott Brakebill (1998-2002). 13 Ed Liliensiek (1977-81). 12
7. 8. 9. 10. PF Di 1. 2. 4. 5.	Deven Mitcheil (2003-09). 315 Jerry Anderson (1951-55). 302 Anthony Boggs (1980-84). 300 Ben Kandlbinder (1994-98). 298 Jimmie Dull (1974-78). 295 Squalifications Jimmie Dull (1974-78). 19 Jerry Kirksey (1958-61). 15 Kelby Stuckey (1985-89). 14 Scott Brakebill (1998-2002). 13
7. 8. 9. 10. PF Di 1. 2. 4. 5. 7. 9. Free	Deven Mitcheil (2003-09). 315 Jerry Anderson (1951-55) 302 Anthony Boggs (1980-84) 300 Ben Kandlbinder (1994-98). 298 Jimmie Dull (1974-78) 295 Squalifications Jimmie Dull (1974-78). 19 Jerry Kirksey (1958-61). 15 Kyle Weems (2008-12) 15 Kelby Stuckey (1985-89). 14 Scott Hawk (1974-78) 13 Scott Brakebill (1998-2002). 13 Ed Liliensiek (1977-81). 12 Christian Kirk (2011-15) 12 Flirows
7. 8. 9. 10. PF Di 1. 2. 4. 5. 7.	Deven Mitcheil (2003-08). 315 Jerry Anderson (1951-55). 302 Anthony Boggs (1980-84). 300 Ben Kandlbinder (1994-98). 298 Jimmie Dull (1974-78). 295 Squalifications Jimmie Dull (1974-78). 19 Jerry Kirksey (1958-61). 15 Kyle Weems (2008-12). 15 Kelby Stuckey (1985-89). 14 Scott Hawk (1974-78). 13 Scott Brakebill (1998-2002). 13 Ed Liliensiek (1977-81). 12 Christian Kirk (2011-15). 12 Five players with 11 Throws Danny Moore (1996-99). 538
7. 8. 9. 10. PF Di 1. 2. 4. 5. 7. 9. Free 1. 2. 3.	Deven Mitcheil (2003-09). 315 Jerry Anderson (1951-55) 302 Anthony Boggs (1980-84). 300 Ben Kandlbinder (1994-98). 298 Jimmie Dull (1974-78). 295 Squalifications Jimmie Dull (1974-78). 19 Jerry Kirksey (1958-61). 15 Kyle Weems (2008-12). 15 Kelby Stuckey (1958-89). 14 Scott Brakebill (1998-2002). 13 Ed Liliensiek (1977-81). 12 Christian Kirk (2011-15). 12 Christian Kirk (2011-15). 12 Ilirows Danny Moore (1996-99). 538 Blake Ahearn (2003-07). 435 Danny Bolden (1963-67). 414
7. 8. 9. 10. PF Di 1. 2. 4. 5. 7. 9. Free 1. 2. 3. 4. 5.	Deven Mitcheil (2003-05). 315 Jerry Anderson (1951-55). 302 Anthony Boggs (1980-84). 300 Ben Kandlbinder (1994-98). 298 Jimmie Dull (1974-78). 295 Squalifications Jimmie Dull (1974-78). 19 Jerry Kirksey (1958-61). 15 Kyle Weems (2008-12). 15 Kelby Stuckey (1985-89). 14 Scott Hawk (1974-78). 13 Scott Brakebill (1998-2002). 13 Scott Brakebill (1998-2002). 13 Ed Liliensiek (1977-81). 12 Christian Kirk (2011-15). 12 Five players with. 11 Throws Danny Moore (1996-99). 538 Blake Ahearn (2003-07). 435 Danny Bolden (1963-67). 414 Kelby Stuckey (1985-89). 378 Nathan Bilyeu (2003-07). 351
7. 8. 9. 10. PF Di 1. 2. 4. 5. 7. 9. Free 1. 2. 3. 4. 5. 6.	Deven Mitcheil (2003-09). 31b Jerry Anderson (1951-55). 302 Anthony Boggs (1980-84). 300 Ben Kandlbinder (1994-98). 298 Jimmie Dull (1974-78). 295 Squalifications Jimmie Dull (1974-78). 19 Jerry Kirksey (1958-61). 15 Kelby Stuckey (1985-89). 14 Scott Brakebill (1998-2002). 13 Scott Brakebill (1998-2002). 13 Ed Liliensiek (1977-81). 12 Christian Kirk (2011-15). 12 Christian Kirk (2011-15). 12 Five players with 11 Throws Danny Moore (1996-99). 538 Blake Ahearn (2003-07). 435 Danny Bolden (1963-67). 414 Kelby Stuckey (1985-89). 378 Nathan Bilyeu (2003-07). 351 Gene Ruble (1946-50). 342
7. 8. 9. 10. PF Di 1. 2. 4. 5. 7. 9. Free 1. 2. 3. 4. 5.	Deven Mitcheil (2003-05). 315 Jerry Anderson (1951-55). 302 Anthony Boggs (1980-84). 300 Ben Kandlbinder (1994-98). 298 Jimmie Dull (1974-78). 295 Squalifications Jimmie Dull (1974-78). 19 Jerry Kirksey (1958-61). 15 Kyle Weems (2008-12). 15 Kelby Stuckey (1985-89). 14 Scott Hawk (1974-78). 13 Scott Brakebill (1998-2002). 13 Scott Brakebill (1998-2002). 13 Ed Liliensiek (1977-81). 12 Christian Kirk (2011-15). 12 Five players with. 11 Throws Danny Moore (1996-99). 538 Blake Ahearn (2003-07). 435 Danny Bolden (1963-67). 414 Kelby Stuckey (1985-89). 378 Nathan Bilyeu (2003-07). 351

	Ihrow Attempts	
1. 2.	Danny Moore (1996-99)	685
3.	Danny Bolden (1963-67) Kelby Stuckey (85-89) William Fontleroy (1996-2000)	551 550
4.	William Fontlerov (1996-2000)	490
5.	Curtis Perry (1966-70)	488
6.	Jerry Anderson (1951-55) Nathan Bilyeu (2003-07)	487
7.	Nathan Bilyeu (2003-07)	485
8.	Blake Ahearn (2003-07)	460
9.	Johnny Murdock (1991-95)	445
10.	Darryl Reid (1989-91)	
	Throw Percentage (min. 50g & 1.5 FT/g	ame)
1.	Blake Ahearn (2003-06)	947
2. 3.	Randy Stange (1983-85)	874 855
4.	Kevin Ault (1996-2000)	843
5.	Mark Lance (1980-82)	8390
6.	Kellen Easley (2002-06)	8387
7.	Robert Yanders (2000-02)	835
8.	Clay Holt (1986-88) Jermaine Mallett (2009-11)	831
9. 10.	Jerry Stockard (1958-61)	828
		023
Assi		
1.	Randy Towe (1974-79)	507
2. 3.	William Fontleroy (1996-2000) Arnold Bernard (1989-91)	460
4.	Andy Newton (1973-76)	430
5.	Brian Smith (1981-85)	435
6.	Basil Robinson (1982-87)	391
7.	Anthony Boggs (1980-84)	377
8.	Anthony Boggs (1980-84) Daryel Garrison (1971-75)	374
9.	Dorrian Williams (2012-16)	373
10.	Johnny Murdock (1991-95)	367
Assi	sts Per Game	
1.	Arnold Bernard (1989-91)	7.2
2.	Randy Towe (1974-79)	6.4
3.	Andy Newton (1973-76)	5.4
4. 5.	Doug Lewis (1987-89) Brian Smith (1981-85)	5.U 4.5
6.	Winston Garland (1985-87)	4.3 4.4
7.	Winston Garland (1985-87) Randy Magers (1970-74)	4.1
8.	Mark Lance (1980-82)	4.0
9.	Jackie Crawford (1991-93) Terrance McGee (2001-03)	3.9
10.	Terrance McGee (2001-03)	3.7
Assi	st-to-Turnover Ratio	
1.	Randy Towe (1974-79)	3.73
2.	Brian Smith (1981-85)	3.00
3.	Michael Bizoukas (2011-12)	2.95
4.	Wes Dunn (1978-80) Basil Robinson (1982-87) Dougl Lewis (1987-89)	2.51
5. 6.	Basii Robinson (1982-87)	2.40
7.	Justin Fuehrmeyer (2005-08)	∠.აo 2 23
8.	Anthony Boggs (1980-84)	1 914
9.	Lyndall Magers (1975-77)	1.910
10.	Anthony Boggs (1980-84) Lyndall Magers (1975-77) Arnold Bernard (1989-91)	1.87
11.	Nafis Ricks (2009-11)	1.84
Turn	overs	
1.	William Fontleroy (1996-2000)	358
2.	Daryel Garrison (1971-75)	285
3.	Andy Newton (1973-76)	271
4.	Johnny Murdock (1991-95)	254
5. 6.	Arnold Bernard (1989-91)	244
7.	Kevin Ault (1996-2000) Larry Lewis (1976-80)	241 230
8.	Tamarr Maclin (2001-05)	228
9.	Danny Moore (1996-99)	
10.	Ryan Bettenhausen (1995-99)	221
Rinc	ked Shots	
1.	Obediah Church (2015-18)	201
2.	Danny Moore (1996-99)	167
3.	Danny Moore (1996-99) Ed Liliensiek (1977-81)	144
4.	Drew Richards (2004-08)	133
5.	Ricky Johnson (1981-83)	125
6.	Kyle Weems (2008-12) Tamarr Maclin (2001-05)	114
7. 8.	Gaige Prim (2019-pres)	90
9.	Johnny Epps (1994-96)	
10.	Scott Brakebill (1998-02)	89
Stea		
1.	เง Kevin Ault (1996-2000)	2/13
2.	William Fontleroy (1996-2000)	
3.	Anthony Boggs (1980-84)	161
	Deven Mitchell (2003-08)	161
5.	Kyle Weems (2008-12)	146
6.	Winston Garland (1985-87)	141
7. 8.	Brian Smith (1981-85) Randy Towe (1974-79)	140 139
9.	Jimmie Dull (1974-78)	133
10.	Arnold Bernard (1989-91)	

MISSOURI STATE RADIO AND TV ROSTER



Chance Moore Guard, 6-6, 205, So. Brookhaven, Ga.



Alston Mason Guard, 6-2, 175, So. Overland Park, Kan.



Jonathan Mogbo Forward, 6-8, 225, Jr. West Palm Beach, Fla.



Kendle Moore Guard, 6-0, 155, Sr. Danville, III.



Kanon Gipson Guard, 6-3, 160, Fr. Rogersville, Mo.



Donovan Clay Guard/Forward, 6-8, 230, Sr. Alton, III.



Damien Mayo Jr. Guard, 6-3, 205, Fr. St. Louis, Mo.



Raphe Avres Guard, 6-5, 205, So. Arlington, Va.



Bryan Trimble Jr. Guard, 6-3, 205, Sr. Kansas City, Mo.



Matthew Lee Guard, 6-0, 175, Sr. San Juan, Puerto Rico



Tommy Pinegar Guard, 6-2, 175, Fr. Springfield, Mo.



James Graham Guard/Forward, 6-7, 215, Jr. Milwaukee, Wis.



David Hill Guard, 6-1, 185, Fr. Williamsport, Pa.



Dawson Carner Forward, 6-11, 260, Sr. Colorado Springs, Colo.



Dalen Ridgnal Forward, 6-7, 215, Sr. Kansas City, Mo.



N.J. Benson Forward, 6-8, 225, Fr. Mt. Vernon, III.



Dana Ford **Head Coach** Fifth Season at Missouri State



Jase Herl Associate Head Coach Fifth Season at Missouri State



Sheldon Everett Assistant Coach Fifth Season at Missouri State



Buzzy Caruthers Assistant Coach First Season at Missouri State