Fridges and freezers Professional use 2020

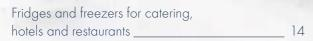
Quality, Design and Innovation



LIEBHERR

Contents







Fridges and freezers for bakeries and patisseries ______ 52



Fridges for the beverage industry ______66



Freezers for the frozen food and ice cream industry ______98



The perfect climate for fine wines ____

126

Quality, Design and Innovation	05
The Liebherr Group	06
Save energy and act sustainably	08
Energy efficiency at a glance	09
Worldwide comprehensive service -	
long-term availability of spare parts	10
Verified quality for the highest professional standards	 11
Good reasons to choose Liebherr	12
Fridges and freezers for catering, hotels and restaurants	1∠
Fridges and freezers GN 2/1 with fan-assisted cooling	
and stainless steel inner liner	16
Fridges and freezers GN 2/1 with fan-assisted cooling	
and polystyrol inner liner	26 40
Under-worktop fridges and freezersAccessories	48
Fridges and freezers for bakeries and patisseries	52
Fridges and freezers for bakery trays with fan-assisted cooling	
and stainless steel inner liner Fridges and freezers for bakery trays with polystyrol inner liner	54 60
Accessories	64
Tital and for the house we to doubt	4 4
Fridges for the beverage industry	66
Display fridges with fan-assisted cooling	70
Fridges with glass doors Fridges with solid doors	76 82
Chest coolers with static cooling	92
Accessories	96
Freezers for the frozen food and ice cream industry	98
Chest freezers	100
Freezers for sales promotion with fan-assisted cooling	
Accessories	124
The perfect climate for fine wines	126
Multi-temperature wine cabinets Vinidor	132
Wine storage cabinets GrandCru	
Wine storage cabinets Vinothek	
Multi-temperature wine cabinets VinothekAccessories	138 142
	1-TZ



Quality, Design and Innovation

As a specialist for fridges and freezers, Liebherr offers an extensive range of robust special appliances for commercial use. The unique quality, timeless design and innovation that characterise our products are expressions of our many years of experience in the manufacture of modern fridges. Every day, Liebherr appliances allow our customers to experience and benefit from the expertise we have developed over decades in the commercial field.

Quality

For more than 70 years, the name Liebherr has stood for high-quality and innovative fridges and freezers. Our focus, from the product conception to development and production through to marketing, is on offering innovative top-quality products. In the process, we consistently implement new product ideas for the perfect and safe storage of foods and of sensitive samples, medication or research materials in laboratory use. We are familiar with the specific requirements and know what is needed to ensure that you can rely on your professional fridge one hundred percent, 24 hours a day, and 365 days a year. We conduct checks as early as the development stage to ensure that all refrigeration, mechanical and electronic components function dependably and over the long term, and we also make sure that optimal operability and operational reliability of appliances is guaranteed. For example, in the quality test, door hinges must complete at least 100,000 opening cycles - equivalent to usage of over 15 years. A visual inspection of processing quality also occurs. This helps us to ensure the optimal compatibility of all components with one another: for maximum functionality and efficiency.

Design

Liebherr appliances for professional use are characterised by a specific combination of aesthetics and functionality. With their elegant and timeless design, the fridges and freezers meet the highest aesthetic standards. The high-quality look of our commercial appliances shows itself in many details: from stainless steel processing to a selection of high-quality materials and to the interior features. Thanks to their consistent design, our professional appliances can be easily combined and also really catch the eye.

Innovation

The constant development of our high-quality products is particularly important to us. That is why all Liebherr production sites have development centres with modern equipment and highly qualified employees. We invest in research and development because only then can we truly offer our customers top quality in the long term, while simultaneously meeting our own high standards. Our aim is to be "best in class" in every aspect. Innovations, whether in refrigeration technology, convenience or safety, have always been an important and supporting pillar in our history and will remain so in future as well. With great dedication and passion we work hard to incorporate innovations into our appliances in order to set new standards in the field of professional fridges and freezers. Last but not least, our appliances for commercial use are highly efficient thanks to state-of-the-art electronics combined with optimised cooling circuits, so they make a considerable contribution towards economic and ecological sustainability.

The Liebherr Group
























The Liebherr Group was established in 1949 by Dr Hans Liebherr. In a company history spanning more than 70 years, the Liebherr family business has demonstrated stability and reliability. Liebherr is one of the biggest manufacturers of construction equipment and is also successfully active in many other industries. The Group has a decentralised organisation with more than 46,000 employees worldwide and is divided into independently operating business units.

The Group now covers eleven product divisions: earth moving, mining, vehicle cranes, tower cranes, concrete technology, maritime cranes, aerospace and traffic technology, machine tools and automation systems, domestic appliances, components and hotels with more than 130 companies on all continents. The holding company of the Group is Liebherr-International AG in Bulle / Switzerland, all of whose shareholders are members of the Liebherr family.

The Domestic Appliances division was established at the Ochsenhausen site in 1954 and has for many years played an important role in the development of the Group. For more than 60 years Liebherr-Hausgeräte has been a premium manufacturer of innovative fridges and freezers for private households and for commercial use; with annual production exceeding 2.2 million appliances, we are one of the leading European suppliers of fridges. The five production sites in Ochsenhausen (Germany), Lienz (Austria), Radinovo (Bulgaria), Kluang (Malaysia) and Aurangabad (India) form a manufacturing network for fridges and freezers that meets the most modern of standards. Liebherr-Hausgeräte is active around the world: with an extensive network network of sales companies and offices in Bulgaria, Germany, the United Kingdom, Austria, Canada, Malaysia, Russia, Switzerland, Singapore, South Africa and the USA, the specialist in refrigeration and freezing ensures that customers receive competent advice and that professional service and maintenance work is provided on site.



Save energy and act sustainably

Energy efficiency at a glance

As a family business operating globally, Liebherr bears great responsibility towards society, the environment, customers, employees and suppliers. Going beyond regulations and legislation, the environmental effects of products and production sites are reduced and kept to a minimum. This is why a responsible and sustainable approach to energy is especially important to Liebherr in all development processes.

Energy efficiency has always been a central issue for Liebherr, and it has a decisive effect even during the design of fridges and freezers for professional use. High-quality components allow the appliances to provide excellent cooling. Tailored for professional use, these components also help lower electricity costs. With our products, the concept of protecting the environment is taken into account throughout the life cycle. Liebherr was the first company to convert its entire range of professional fridges and freezers to CFC-free and HFC-free refrigerants. Since then we have been using the natural and environmentally friendly refrigerants R 290 and R 600a. In combination with powerful compressors and modern cooling components, they ensure that our appliances for professional use are particularly energy-efficient and economical.

The plastics we use are all labelled for optimum recycling, and our production processes are also arranged for efficient resource use. Throughout the entire production process, any generated heat is recovered as heating energy.

At an early stage, suppliers and service providers are integrated into the current quality and sustainability standards. Our integrated management system serves to fulfil these requirements and to achieve the objectives sought. Its effectiveness is regularly checked by audits. All European Liebherr production sites are certified according to the international standards for quality (ISO 9001), environmental management (ISO 14001) and energy management (ISO 50001). Since September 2019, Liebherr has also been awarded the silver status in EcoVadis for sustainable performance at the Lienz plant.



Framework

On 1 July 2019, in order to reduce energy consumption in the European Union and promote the sale of energy-efficient appliances, the European Commission issued Regulations 2015 / 1094-IV "Energy labelling of professional refrigerated storage cabinets" and 2015 / 1094-IV "Ecodesign requirements for professional refrigerated storage cabinets". According to these regulations, specific appliances

designed for the storage of food in a commercial environment must in future be labelled with the energy label. The label displays the energy classification in classes A+++ to G, the energy consumption in kWh / year, the usable volume in litres and the climate class for which the appliance was designed. Appliances excluded from this labelling requirement are, among others, static appliances, fridge-freezers, chest freezers and appliances for immediate food sales.

Measurements

Approved climate classes

Climate class 3 (light-duty cabinet):

Ambient temperatures from $+10 \,^{\circ}\text{C}/+16 \,^{\circ}\text{C}$ to $+25 \,^{\circ}\text{C}$, 60% relative humidity

Climate class 4:

Ambient temperatures from $+ 10 \,^{\circ}\text{C} / + 16 \,^{\circ}\text{C}$ to $+ 30 \,^{\circ}\text{C}$, 55% relative humidity

Climate class 5 (heavy-duty cabinet):

Ambient temperatures from $+ 10 \,^{\circ}\text{C} / + 16 \,^{\circ}\text{C}$ to $+ 40 \,^{\circ}\text{C}$, $40 \,^{\circ}$ relative humidity

The climate class specified on the energy label represents the maximum ambient temperature at the set-up location of the appliance. The storage temperatures required for food storage are maintained at this temperature.

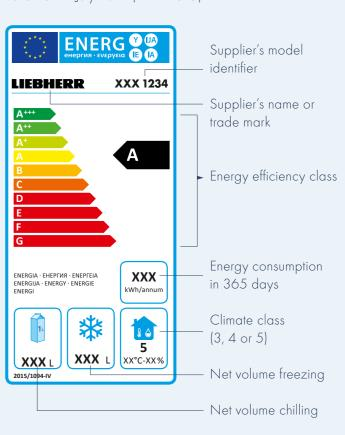
Energy consumption / usable volume

The energy consumption of all affected appliances, regardless of the specified climate class, is measured at climate class $4 (+30 \degree C / 55 \% \text{ rH})$.

Energy consumption measurements are subject to standard EN 16825 as well as Regulation 2015 / 1094-IV/EU. The usable volume is determined according to the standard EN 16825.

Energy Label

Valid from 1 July 2019 (A+++ to G)



Worldwide comprehensive service - long-term availability of spare parts

Verified quality for the highest professional standards

Liebherr service is characterised by a strong customer focus. The main aim is to ensure customer satisfaction through fast processing. The worldwide Liebherr customer service network provides competent experts on all matters relating to service – via email, phone or mail.

As a manufacturer of high-quality fridges and freezers for professional use, we want to live up to our standard of being a competent and reliable partner, and when it comes to servicing and customer service as well. That is what Liebherr customers expect from us, and we want to justify it with our performance. All incoming questions, whether asked in writing or in person, are recorded in our customer database and processed quickly by our customer service employees, who are highly qualified master craftsmen and technicians. We always aim to offer our customers the best possible solution.

Liebherr stands for reliability and durability. That is why we use only the highest quality materials and components in production. Every appliance is tested intensively for quality and functionality, even during the production process. We are always working to develop our appliances, optimise all components and process them properly to the last detail, so we can guarantee the proverbial Liebherr quality with the long durability of our appliances. And if you should still need a spare part for our appliances with their essentially maintenance-free design, you can rely on our service at all times. We provide only original Liebherr spare parts – in most cases for up to ten years after the appliance was purchased even.



A great deal of know-how, development work and love of detail is invested in every single Liebherr appliance. Before an appliance goes into series production, engineers have completed months of research and development to ensure that a high quality product is created which meets all the requirements of professional use.

As a premium manufacturer we have something essential in common with our customers: we set the highest possible standards for our appliances and components. The quality of Liebherr appliances is a solid foundation for the high level of trust that customers have in the Liebherr brand. At our production locations, we are working constantly on the further development and optimisation of all appliance components and materials. Our professional appliances and components undergo continuous quality monitoring throughout the entire production process. In order to guarantee these high standards of quality, we subject

all components to extreme loads in extensive and practical testing. In doing so, we ensure that only the highest quality appliances, which fully meet the particular requirements for commercial use, leave our production locations. Our highly-qualified and well-trained employees are also a central factor here. Thanks to their dedication and commitment, Liebherr continues to set high standards and guarantee outstanding quality. No wonder then that customers around the world are impressed by the durability of our fridges and freezers.



Symbol picture

Good reasons to choose Liebherr













Highest performance

Liebherr fridges and freezers for professional use offer perfect cooling even at high ambient temperatures up to +40 °C (climate class 5). The ultramodern components, powerful and ecofriendly refrigerants and precise control systems are optimally coordinated to withstand demanding practical requirements with many door opening cycles. As a result, product quality and freshness are reliably maintained - and the appliances are always economical.

Low operating costs

With their precise electronics and optimised refrigeration system, Liebherr appliances are very powerful - while consuming very little energy. This is helped by highly efficient insulation, which effectively prevents cold loss. This protects the environment and ensures low electricity and running costs. The high quality guarantees that the appliances have a long life and reliable operation. You can count on Liebherr - in every regard!

Robust quality

Liebherr appliances are specifically designed for intensive professional use and are therefore very robust:
The highest quality materials and careful processing down to the very last detail guarantees the special quality of our appliances. Quality is monitored in extensive testing and inspection procedures. The optimal compatibility of all electronic and refrigeration components is ensured in order to guarantee maximum functionality and efficiency - of course, all with an attractive design.

Easy cleaning

Perfect hygiene and easy cleaning play an important role in the professional sector. That is why one of the many features of Liebherr appliances is moulded inner liners with large radii that can be cleaned easily and thoroughly. Height-adjustable grid shelves, for example, make it possible to adapt individually to different packages or products. Depending on the model, robust castors or height-adjustable feet ensure that the surfaces under the appliances can also be easily cleaned.

Design

Powerful technology in an ideal form: In terms of design, it is very important to Liebherr that its appliances radiate aesthetics, elegance and quality. Specially refined materials and shapely structures characterise the unique Liebherr style. Thanks to their consistent design, Liebherr appliances can be easily combined and always catch the eye.

Easy servicing

With a concept that has been thought through in every detail, with high-quality and durable materials, and with components that are almost maintenance-free, professional Liebherr appliances are incredibly easy to service. This ensures that our fridges and freezers are particularly easy and convenient to operate in daily use, and therefore perfect for professional use.



The advantages at a glance

The GKPv 1490 / GKPv 1470 / GGPv 1490 / GGPv 1470 body can be split and reassembled for difficult delivery situations.

This needs to be undertaken by a trained engineer. Contact sales for more information.



Hinged detachable unit cover panel provides easy access during servicing or cleaning. The one-piece unit cover combined with the membrane control panel is designed with effective and time-saving cleaning in mind.

Precision electronic control systems
and the high-quality refrigeration

components ensure maximum energy
efficiency. Visual and audible door
alarms alert the user to any excessive
rise in temperature and loss of cold air.

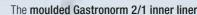


Integrated pressure relief valve for easy opening of the door.

Demand-responsive hot gas defrost system reduces defrost time to approx. 10 minutes and lowers the energy input.

To **increase** the **net capacity** of the inner liner, functional parts like fans and evaporators are located outside the fridge compartment to save space.

Two highly efficient fans reduce the energy consumption and ensure optimum cold air distribution via the Liebherr air ducting system.



in stainless steel combines a number of advantages but is above all easy to clean with no hidden dirt-traps. Also repositioning shelves or GN containers is now quick and easy.

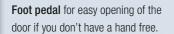




The **stainless steel outer housing** made of one-piece side walls with 83 mm insulation is gap-free and, as a result, is very hygienic and easy to clean.



The **moulded liner base** features generously radiused corners for easy cleaning and a water drain for optimum hygiene.



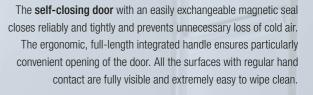
The **door hinges** are **reversible** without any additional components and allow the appliance to be adapted to the installation site.

In conjunction with highly efficient compressors, the environmentally friendly

refrigerant R 290 is highly effective and energy-efficient.

Serial bus interface and volt-free contact enable

networking with central monitoring and alarm systems



Height-adjustable feet as standard allow for easy cleaning also underneath the appliance.

GKPv 6590

Top performance for foodservice professionals

The two top ProfiPremiumLine and ProfiLine ranges offer everything demanding commercial users expect from modern fridges and freezers: highly efficient refrigeration components ensure rapid cooling of food with low energy consumption. The

HACCP-compliant electronic control system allows accurate temperature setting. Adjustable shelves and the hygienic moulded liner ensure optimum variability and use of storage space.

Advantage of hot gas defrosting For minimal temperature change during defrost



10 min Hot gas defrosting

Energy-efficient hot-gas defrost system.

Defrost less often and faster: the appliances defrost only when required since the controller calculates the defrost cycles based on the compressor run-time. Energy-efficient hot gas reduces the defrost time from approx. 30 to only approx. 10 minutes — with a low rise in temperature in the appliance. Positive for food quality: food items are not exposed to unnecessary temperature fluctuations.



Tough moulded inner liner.

The moulded stainless steel inner liner has integrated ribs as shelf support surfaces. In addition it is corrosion-resistant, hygienic and particularly easy to clean. The shelves have a loading capacity of up to $60\ kg-so$ overloading is almost impossible. Gastronorm containers 2/1 slide directly on the storage ribs. The moulded liner base features generously radiused corners as well as a very practical cleaning drain.



Heavy-duty professional half-door.

Quick access, minimal cold loss, maintaining of product quality. Half-door appliances are ideal particularly in quick service gastronomy with frequent door opening. Products used more frequently are stored in the upper area for quick access while below there is plenty of space for goods needed less frequently. Thanks to the half-doors with their self-closing mechanism, only a small amount of cold air escapes on opening and this helps to maintain temperature stability and therefore the quality of the goods stored over the long term.



Operating conditions - high climate rating.

Sometimes in the kitchen not only temperaments but also temperatures get very hot. That is why the professional Liebherr appliances are designed for climate rating 5 with high ambient temperatures up to +40°C. They always operate properly and efficiently even in extreme conditions.



Profi PremiumLine electronic control system with integrated temperature logging.

The easy-to-use controller includes a smart energy-saving defrost, defrosting only when and for as long as required. The RS 485 interface enables connection to external temperature logging software. The integrated data logger records and stores the min/max interior temperatures for HACCP-compliance. In case of temperature deviations, caused e.g. by a door that is left open, the controller triggers a visual and audible door alarm, thus protecting your products. The membrane keyboard is tough and easy to clean.



Air ducting system for excellent temperature distribution.

The innovative air ducting system is designed to maintain freshness during food storage: two fans draw the air over the cooling evaporator, then it is directed downwards behind an air deflector. This ensures constant air circulation — and uniform temperature distribution.



Self-closing door.

For convenient loading or product removal, the doors have a 90° dwell position. At less than 60° the doors close automatically – and reliably. To keep your hands free during filling, ProfiPremiumLine appliances can be opened by means of a foot pedal (optionally available also for ProfiLine). The door seals can be replaced without any tools and the door hinges can easily be reversed.

Pressure relief valve.

Inside fridges and freezers a vacuum is built up by air exchange which causes resistance when the door is reopened. The integrated pressure relief valve compensates this vacuum automatically and immediately – the doors remain easy to open.

Environmentally friendly refrigerant.

Only the ecologically safe refrigerant R 290 is used. In conjunction with highly efficient refrigeration components, Liebherr appliances achieve the highest possible degree of environmental friendliness and energy saving.

Easily accessible refrigeration components.

The refrigeration components are integrated in the upper area of the unit, which allows easy access and distinctly increases the net capacity of the interior. The unit cover is simply opened upwards for convenient cleaning or for service operations as required. From an opening angle of 45° it can be unhinged completely.











Fridges GN 2/1 with fan-assisted cooling	GKPv 6590 ProfiPremiumline	GKPv 1490 ProfiPremiumline	GKPv 1470 ProfiLine	GKPv 6570 Profiline	GKPv 6577 ProfiLine
Total gross/net capacity	597/465 litre	1361 / 1056 litre	1361/1056 litre	597/465 litre	596/464 litre
Exterior dimensions in mm (w/d/h)	700/830/2120	1430/830/2120	1430/830/2120	700/830/2120	700/838/2120
Interior dimensions in mm (w/d/h)	510/650/1550	1236/650/1550	1236/650/1550	510/650/1550	510/650/1550
Energy efficiency class ¹	(A)	C	C	B	C
Energy consumption in 365 days ²	336 kWh	1084 kWh	1031 kWh	406 kWh	578 kWh
Climate rating	5	5	5	5	5
Ambient temperature range	+10 °C to +40 °C	+10 °C to +40 °C	+10 °C to +40 °C	+10 °C to +40 °C	+10 °C to +40 °C
Refrigerant	R 290	R 290	R 290	R 290	R 290
Sound power level	58 dB(A)	58 dB(A)	58 dB(A)	58 dB(A)	60 dB(A)
Connection rating	2.0 A/150 W	3.0 A/250 W	3.0 A/250 W	2.0 A/150 W	2.0 A/150 W
Frequency/voltage	50 Hz/220-240V~	50 Hz/220-240V~	50 Hz/220-240V~	50 Hz/220-240V~	50 Hz/220-240V~
Cooling system/Defrost	forced-air/automatic	forced-air/automatic	forced-air/automatic	forced-air/automatic	forced-air/automatic
Temperature range	-2 °C to +15 °C	-2°C to +15°C	−2°C to +15°C	-2°C to +15°C	-2 °C to +15 °C
Gastronorm	GN 2/1, 530×650 mm (530 mm wide)	GN 2/1, 530 × 650 mm (530 mm wide)	GN 2/1, 530 × 650 mm (530 mm wide)	GN 2/1, 530 \times 650 mm (530 mm wide)	GN 2/1, 530 \times 650 mm (530 mm wide)
External cabinet finish	stainless steel	stainless steel	stainless steel	stainless steel	stainless steel
Door material	stainless steel	stainless steel	stainless steel	stainless steel	stainless steel
Internal liner material	304-grade stainless steel	304-grade stainless steel	304-grade stainless steel	304-grade stainless steel	304-grade stainless steel
Type of control	electronic controller	electronic controller	electronic controller	electronic controller	electronic controller
Temperature display	external digital	external digital	external digital	external digital	external digital
Fault: warning signal	visual and audible	visual and audible	visual and audible	visual and audible	visual and audible
Interface/Volt-free alarm contact	RS 485/yes	RS 485/yes	RS 485 optional/-	RS 485 optional/-	RS 485 optional/-
Adjustable shelves	4	8	8	4	4
Shelf material	304-grade stainless steel wire shelves	304-grade stainless steel wire shelves	wire shelves plastic-coated	wire shelves plastic-coated	wire shelves plastic-coated
Shelf loading	60 kg	60 kg	60 kg	60 kg	60 kg
Height of adjustable legs	120-170 mm	120-170 mm	120-170 mm	120-170 mm	120-170 mm
Handle	full-length integrated handle	full-length integrated handle	full-length integrated handle	full-length integrated handle	full-length integrated handle
Foot pedal opener	yes	yes			
Lock	fitted	fitted	fitted	fitted	fitted
Self-closing door	yes	yes	yes	yes	yes
Door hinges	right, reversible on site	left hand/right hand	left hand/right hand	right, reversible on site	right, reversible on site
Insulation	83-60 mm	83-60 mm	83-60 mm	83-60 mm	83-60 mm
Gross/net weight	129/113 kg	208/184 kg	208/184 kg	127/111 kg	130/113 kg
Remote condensing unit option R 134a			GKPv 1470 version 525	GKPv 6570 version 525	
Accessories					
Stainless steel wire shelf	7112904	7112904	7112904	7112904	7112904
Shelf, plastic-coated	7112908	7112908	7112908	7112908	7112908
U-shaped trayslide, right/left		9001761/9001757	9001761/9001757		
Optional castor set	9590581	9590583	9590583	9590581	9590581
RS 485/RS 232 adapter, data log software	9590387	9590387			
NTC product temperature sensor	9590407	9590407			
Foot pedal opener	9590659	9590639	9590639	9590659	9590659
Side-by-Side set	9901969	9901969	9901969	9901969	
Potential-free alarm output			9592748	9592748	9592748

¹ You can find the full range of efficiency classes at page 9. According to (EU) 2017/1369 6a. 2 Measured with light switched off

Freezers GN 2/1

Side-by-Side set





GGPv 6590 ProfiPremiumline



GGPv 1490 ProfiPremiumline

Fridge GN 2/1 with fan-assisted cooling	GKPv 6573 ProfiLine	LED
Total gross/net capacity	597/465 litre	
Exterior dimensions in mm (w/d/h)	700/830/2120	
Interior dimensions in mm (w/d/h)	510/650/1500	
Energy efficiency class ¹	©	
Energy consumption in 365 days ²	577 kWh	
Climate rating	5	
Ambient temperature range	+10 °C to +40 °C	
Refrigerant	R 290	
Sound power level	58 dB(A)	
Connection rating	2.0 A/180 W	
Frequency/voltage	50 Hz/220-240V~	
Cooling system	forced-air	
Defrost	automatic	
Temperature range	+1 °C to +15 °C	
Gastronorm	GN 2/1, 530 × 650 mm (530 mm wide)	
External cabinet finish	stainless steel	
Door material	Glass door with stainless steel frame	
Internal liner material	304-grade stainless steel	
Type of control	electronic controller	
Temperature display	external digital	
Interior light	LED lighting, with separate switch	
Fault: warning signal	visual and audible	
Interface	RS 485 optional	
Adjustable shelves	4	
Shelf material	wire shelves plastic-coated	
Shelf loading	60 kg	
Height of adjustable legs	120-170 mm	
Handle	full-length integrated handle	
Lock	fitted	
Self-closing door	yes	
Door hinges	right, reversible on site	
Insulation	83-60 mm	
Gross/net weight	139/123 kg	
Accessories		
Stainless steel wire shelf	7112904	
Shelf, plastic-coated	7112908	
Optional castor set	9590581	
Foot pedal opener	9590659	
Side-by-Side set	9901969	
Potential-free alarm output	9592748	

with fan-assisted cooling		Frost		Frost
Total gross/net capacity	597/465 litre		1361 / 1056 litre	
Exterior dimensions in mm (w/d/h)	700/830/2120		1430/830/2120	
Interior dimensions in mm (w/d/h)	510/650/1550		1236/650/1550	
Energy efficiency class ¹	B		C	
Energy consumption in 365 days	1165 kWh		3287 kWh	
Climate rating	5		5	
Ambient temperature range	+16 °C to +40 °C		+10 °C to +40 °C	
Refrigerant	R 600a		R 290	
Sound power level	60 dB(A)		60 dB(A)	
Connection rating	1.5 A/250 W		4.0 A/450 W	
Frequency/voltage	50 Hz/220-240V~		50 Hz/220-240V~	
Cooling system	forced-air		forced-air	
Defrost	automatic		automatic	
Temperature range	−10 °C to −26 °C		−10 °C to −26 °C	
Gastronorm	GN 2/1, 530 × 650 mm (530 mm wide)		GN 2/1, 530 × 650 mm (530 mm wide)	
External cabinet finish	stainless steel		stainless steel	
Door material	stainless steel		stainless steel	
Internal liner material	304-grade stainless steel		304-grade stainless steel	
Type of control	electronic controller		electronic controller	
Temperature display	external digital		external digital	
Fault: warning signal	visual and audible		visual and audible	
Interface/Volt-free alarm contact	RS 485/yes		RS 485/yes	
Adjustable shelves	4		8	
Shelf material	304-grade stainless steel wire shelves		304-grade stainless steel wire shelves	
Shelf loading	60 kg		60 kg	
Height of adjustable legs	120-170 mm		120-170 mm	
Handle	full-length integrated handle		full-length integrated handle	
Foot pedal opener	yes		yes	
Lock	fitted		fitted	
Self-closing door	yes		yes	
Door hinges	right, reversible on site		left hand/right hand	
Insulation	83-60 mm		83-60 mm	
Gross/net weight	134/118 kg		213/189 kg	
Accessories				
Stainless steel wire shelf	7112904		7112904	
Shelf, plastic-coated	7112908		7112908	
U-shaped trayslide, right/left			9001761/9001757	
Optional castor set	9590581		9590583	
RS 485/RS 232 adapter, data log software	9590387		9590387	
NTC product temperature sensor	9590407		9590407	
Foot pedal opener	9590659		9590639	

1 You can find the full range of efficiency classes at page 9. According to (EU) 2017/1369 6a. 2 Measured with light switched off







Freezers GN 2/1 with fan-assisted cooling	GGPv 1470 ProfiLine	No Frost	GGPv 6570 ProfiLine	No Frost	GGPv 6577 ProfiLine	No Frost
Total gross/net capacity	1361/1056 litre		597/465 litre		596/464 litre	
Exterior dimensions in mm (w/d/h)	1430/830/2120		700/830/2120		700/838/2120	
Interior dimensions in mm (w/d/h)	1236/650/1550		510/650/1550		510/650/1550	
Energy efficiency class ¹	C		C		(D)	
Energy consumption in 365 days	3333 kWh		1874 kWh		2552 kWh	
Climate rating	5		5		5	
Ambient temperature range	+10 °C to +40 °C		+10 °C to +40 °C		+10 °C to +40 °C	
Refrigerant	R 290		R 290		R 290	
Sound power level	60 dB(A)		60 dB(A)		62 dB(A)	
Connection rating	4.0 A/450 W		4.0 A/300 W		4.0 A/300 W	
Frequency/voltage	50 Hz/220-240V~		50 Hz/220-240V~		50 Hz/220-240V~	
Cooling system	forced-air		forced-air		forced-air	
Defrost	automatic		automatic		automatic	
Temperature range	−10 °C to −26 °C		-10 °C to −26 °C		−10 °C to −26 °C	
Gastronorm	GN 2/1, 530 × 650 mm (530 mm wide)		GN 2/1, 530 × 650 mm (530 mm wide)		GN 2/1, 530 × 650 mm (530 mm wide)	
External cabinet finish	stainless steel		stainless steel		stainless steel	
Door material	stainless steel		stainless steel		stainless steel	
Internal liner material	304-grade stainless steel		304-grade stainless steel		304-grade stainless steel	
Type of control	electronic controller		electronic controller		electronic controller	
Temperature display	external digital		external digital		external digital	
Fault: warning signal	visual and audible		visual and audible		visual and audible	
Interface	RS 485 optional		RS 485 optional		RS 485 optional	
Adjustable shelves	8		4		4	
Shelf material	wire shelves plastic-coated		wire shelves plastic-coated		wire shelves plastic-coated	
Shelf loading	60 kg		60 kg		60 kg	
Handle	full-length integrated handle		full-length integrated handle		full-length integrated handle	
Height of adjustable legs	120-170 mm		120-170 mm		120-170 mm	
Lock	fitted		fitted		fitted	
Self-closing door	yes		yes		yes	
Door hinges	left hand/right hand		right, reversible on site		right, reversible on site	
Insulation	83-60 mm		83-60 mm		83-60 mm	
Gross/net weight	214/189 kg		135/119 kg		137/121 kg	
Accessories						
Stainless steel wire shelf	7112904		7112904		7112904	
Shelf, plastic-coated	7112908		7112908		7112908	
U-shaped trayslide, right/left	9001761/9001757					
Optional castor set	9590583		9590581		9590581	
Foot pedal opener	9590639		9590659		9590659	
Side-by-Side set	9901969		9901969			
Potential-free alarm output	9592746		9592746		9592746	

The advantages at a glance



GKv 6460

Quality right down to the smallest detail

These models offer the perfect solution for many applications in the restaurant business. They combine a very large net capacity with the well-known Liebherr qualities: hygienic, sturdy and durable, reliable with optimum refrigerating capacity and many innovative equipment details. The temperature can be set accurately from $+1^{\circ}$ C up to $+15^{\circ}$ C, in the GKv 5790 and

GKv 5730 models also from -2°C up to +15°C. Where space is limited, these models are the ideal solution – thanks to their compact design, maximum net capacity is available on a small footprint.

Advantage of hot gas defrosting For minimal temperature change during defrost



10 min Hot gas defrosting

Energy-efficient hot-gas defrost system in GGv models.

Defrost less often and faster: the appliance defrosts only when required since the controller calculates the defrost cycles based on the compressor run-time. Energy-efficient hot gas reduces the defrost time from approx. 30 to only approx. 10 minutes – with a low rise in temperature in the appliance. Positive for food quality: food items are not exposed to unnecessary temperature fluctuations.

Freezer baskets.

Static freezer models GG 52 / GG 40 are fitted with baskets as standard. These allow for easy storage of different types of frozen products.

Large usable net capacity.

These models have very large net volume capacity.

Low-maintenance and environmentally friendly.

The GKv, GGv and GG models have a rear panel condenser, which makes cleaning unnecessary. The use of the environmentally friendly refrigerants R 290 and R 600a have a low global warming potential.



Pre-installed stainless steel legs.

On models supplied with adjustable legs these are already installed at the factory. These provide enough clearance from the floor to allow easy cleaning underneath the appliance. Castors are optionally available.



Easy to use, high precision controller.

The fridges and freezers are equipped with a precise and easy to use controller with a digital display. Temperatures can be set exactly to the degree wanted. The unique, one-piece membrane keyboard is extremely easy to clean. In case of temperature deviations, caused e.g. by a door that is open a long time, the controller triggers a visual and audible door alarm, thus protecting the stored products. In the fridges, the storage humidity can be adapted to different requirements with the fan mode selection function. The extended temperature range from -2°C to +15°C in the GKv 5730 and GKv 5790 models is ideal for products which must be stored at approximately 0°C or below.



Low-maintenance, resilient, practical.

The inner liner is seamlessly moulded with large radii, easy to clean and hygienic. Liebherr uses polystyrene in commercial quality for this — a food-safe, extremely sturdy and durable material. The reinforced grid shelves have a high loading capacity of up to 45 kg or 60 kg. Practical in the GKv 57 and 64 appliances: two GN 1/1 containers can be placed next to one another instead of behind one another.



BlackSteel: Elegance, exclusivity and a stylish appearance.

Visually, BlackSteel is a highly attractive black stainless steel with an extraordinary appeal. When paired with high-quality SmartSteel finishing, the material exudes high-tech design and delivers a timeless elegance with a special depth of field. The cross-ground textured effect lends BlackSteel an appealing and exclusive appearance and makes the models a real highlight. Thanks to the finishing on doors and side walls, the visibility of fingerprints is significantly reduced. The surface is also easy to clean, therefore reducing the amount of effort involved.





with fan-assisted cooling	GKv 6460 Profiline	GKv 6410 Profiline	GKvbs 5760 Profiline	GKv 5710 Profiline	-2°C fridges GN 2/1 with fan-assisted cooling	GKv 5790 Profiline	GKv 5730 ProfiLine
Total gross/net capacity	664/491 litre	664/491 litre	586/432 litre	586/432 litre	Total gross/net capacity	586/432 litre	586/432 litre
Exterior dimensions in mm (w/d/h)	747/791/2064	747/791/2064	747/791/1864	747/791/1864	Exterior dimensions in mm (w/d/h)	747/791/1864	747/791/1864
Interior dimensions in mm (w/d/h)	650/581/1710	650/581/1710	650/581/1510	650/581/1510	Interior dimensions in mm (w/d/h)	650/581/1510	650/581/1510
Energy efficiency class ¹	C	C	C	C	Energy efficiency class ¹	C	C
Energy consumption in 365 days	706 kWh	706 kWh	642 kWh	642 kWh	Energy consumption in 365 days	652 kWh	652 kWh
Climate rating	5	5	5	5	Climate rating	5	5
Ambient temperature range	+10 °C to +40 °C	+10 °C to +40 °C	+10 °C to +40 °C	+10 °C to +40 °C	Ambient temperature range	+10 °C to +40 °C	+10 °C to +40 °C
Refrigerant	R 600a	R 600a	R 600a	R 600a	Refrigerant	R 600a	R 600a
Sound power level	57 dB(A)	57 dB(A)	57 dB(A)	57 dB(A)	Sound power level	57 dB(A)	57 dB(A)
Connection rating	1.3 A/90 W	1.3 A/90 W	1.0 A/140 W	1.0 A/75 W	Connection rating	1.0 A/75 W	1.0 A/75 W
requency/voltage	50 Hz/220-240V~	50 Hz/220-240V~	50 Hz/220-240V~	50 Hz/220-240V~	Frequency/voltage	50 Hz/220-240V~	50 Hz/220-240V~
Cooling system	forced-air	forced-air	forced-air	forced-air	Cooling system	forced-air	forced-air
Defrost	automatic	automatic	automatic	automatic	Defrost	automatic	automatic
Temperature range	+1 °C to +15 °C	+1 °C to +15 °C	+1 °C to +15 °C	+1 °C to +15 °C	Temperature range	−2 °C to +15 °C	-2°C to +15°C
Gastronorm	GN 2/1, 650 × 530 mm	GN 2/1, 650 × 530 mm	GN 2/1, 650 × 530 mm	GN 2/1, 650 × 530 mm	Gastronorm	GN 2/1, 650 × 530 mm	GN 2/1, 650 × 530 mm
	(650 mm wide)	(650 mm wide)	(650 mm wide)	(650 mm wide)		(650 mm wide)	(650 mm wide)
External cabinet finish	stainless steel	steel/white	BlackSteel	steel/white	External cabinet finish	stainless steel	steel/white
Ooor material	stainless steel	steel	BlackSteel	steel	Door material	stainless steel	steel
nternal liner material	commercial grade moulded polystyrol	commercial grade moulded polystyrol	moulded polystyrol (silver)	commercial grade moulded polystyrol	Internal liner material	commercial grade moulded	commercial grade moulded
ype of control	electronic controller	electronic controller	electronic controller	electronic controller		polystyrol	polystyrol
emperature display	external digital	external digital	external digital	external digital	Type of control	electronic controller	electronic controller
-ault: warning signal	visual and audible	visual and audible	visual and audible	visual and audible	Temperature display	external digital	external digital
Adjustable shelves	6	6	5	5	Fault: warning signal	visual and audible	visual and audible
Shelf material	wire shelves plastic-coated	wire shelves plastic-coated	wire shelves plastic-coated	wire shelves plastic-coated	Adjustable shelves	5	5
Shelf loading	60 kg	60 kg	60 kg	60 kg	Shelf material	wire shelves plastic-coated	wire shelves plastic-coated
Height of adjustable legs	150-180 mm	150-180 mm	150-180 mm	150-180 mm	Shelf loading	60 kg	60 kg
Handle	stainless steel slimline door handle	ergonomic slimline handle	stainless steel slimline door handle	ergonomic slimline handle	Height of adjustable legs	150-180 mm	150-180 mm
Lock	fitted	fitted	fitted	fitted	Handle	stainless steel slimline door handle	ergonomic slimline handle
Self-closing door	yes	yes	yes	yes	Lock	fitted	fitted
Ooor hinges	right, reversible on site	right, reversible on site	right, reversible on site	right, reversible on site	Self-closing door	yes	yes
Gross/net weight	104/95 kg	105/96 kg	93/86 kg	96/88 kg	Door hinges	right, reversible on site	right, reversible on site
Also available in stainless steel as			GKv 5760		Gross/net weight	96/88 kg	97/90 kg
ccessories					Accessories		
Shelf, plastic-coated	7113485	7113485	7113057	7113485	Shelf, plastic-coated	7113485	7113485
Shelves	7112439	7112439	7112439	7112439	Shelves	7112439	7112439
Stainless steel wire shelf	7112351	7112351	7112351	7112351	Stainless steel wire shelf	7112351	7112351
CNS base grid	7112349	7112349	7112349	7112349	CNS base grid	7112349	7112349
Optional castor set	9086457	9086457	9086457	9086457	Optional castor set	9086457	9086457
Foot pedal opener	9094502	9094502	9094502	9094502	Foot pedal opener	9094502	9094502

1 You can find the full range of efficiency classes at page 9. According to (EU) 2017/1369 6a.

1 You can find the full range of efficiency classes at page 9. According to (EU) 2017/1369 6a.



Fridges with fan-assisted cooling	GKv 4360 ProfiLine	GKv 4310 ProfiLine	GKvesf 5445 ProfiLine	GKvesf 4145 Profiline
Total gross/net capacity	436/327 litre	436/327 litre	554/445 litre	373/286 litre
Exterior dimensions in mm (w/d/h)	597/680/1900	597/680/1900	750/730/1640	600/610/1800
Interior dimensions in mm (w/d/h)	475/480/1688	475/480/1688	600/560/1452	470/440/1612
Energy efficiency class ¹	(D)	(D)	(D)	(D)
Energy consumption in 365 days	742 kWh	742 kWh	779 kWh	799 kWh
Climate rating	5	5	4	4
Ambient temperature range	+10 °C to +40 °C	+10 °C to +40 °C	+10 °C to +30 °C	+10°C to +30°C
Refrigerant	R 600a	R 600a	R 600a	R 600a
Sound power level	55 dB(A)	55 dB(A)	52 dB(A)	52 dB(A)
Connection rating	2.0 A/50 W	2.0 A/50 W	1.5 A/150 W	1.5 A/160 W
-requency/voltage	50 Hz/220-240V~	50 Hz/220-240V~	50 Hz/220-240V~	50 Hz/220-240V~
Cooling system	forced-air	forced-air	forced-air	forced-air
Defrost	automatic	automatic	automatic	automatic
Temperature range	+1 °C to +15 °C	+1 °C to +15 °C	+1 °C to +15 °C	+1 °C to +15 °C
External cabinet finish	stainless steel	steel/white	steel/silver	steel/silver
Door material	stainless steel	steel	stainless steel	stainless steel
nternal liner material	commercial grade moulded polystyrol	commercial grade moulded polystyrol	commercial grade moulded polystyrol	commercial grade moulded polystyrol
Type of control	electronic controller	electronic controller	analogue control	analogue control
Femperature display	external digital	external digital	external digital	external digital
Fault: warning signal	visual and audible	visual and audible	·	, and the second
Adjustable shelves	5	5	4	5
Shelf material	wire shelves plastic-coated	wire shelves plastic-coated	wire shelves plastic-coated	wire shelves plastic-coated
Shelf loading	45 kg	45 kg	60 kg	45 kg
Handle	stainless steel slimline door handle	ergonomic slimline handle	ergonomic slimline handle	ergonomic slimline handle
Lock	fitted	fitted	fitted	fitted
Self-closing door	yes	yes		
Door hinges	right, reversible on site	right, reversible on site	right, reversible on site	right, reversible on site
Gross/net weight	78/72 kg	79/74 kg	75/69 kg	69/63 kg
,		,	, and the second	· · · · · · · · · · · · · · · · · · ·
Accessories				
Chrome wire shelf	7112255	7112255	7112449	7112537
Shelf, plastic-coated	7113483	7113483	7113409	7113413
Adjustable legs	9086527	9086527	9590229	
Castor base			9086381	
Roller bars	9086529	9086529		



NoFrost freezers with fan-assisted cooling	GGv 5860 ProfiLine	No Frost GGv 5810 ProfiLine No Frost	GGvbs 5060 ProfiLine	No Frost	No Frost GGv 5010 ProfiLine
Total gross/net capacity	556/377 litre	556/377 litre	486/325 litre	486/325 litre	486/325 litre
Exterior dimensions in mm (w/d/h)	747/791/2064	747/791/2064	747/791/1864	747/791/1864	747/791/1864
Interior dimensions in mm (w/d/h)	610/500/1395	610/500/1395	610/500/1225	610/500/1225	610/500/1225
Energy efficiency class ¹	©	©	©	©	©
Energy consumption in 365 days	1351 kWh	1351 kWh	1245 kWh	1245 kWh	1245 kWh
Climate rating	5	5	5	5	5
Ambient temperature range	+10 °C to +40 °C	+10 °C to +40 °C			
Refrigerant	R 290	R 290	R 290	R 290	R 290
Sound power level	55 dB(A)	55 dB(A)	55 dB(A)	55 dB(A)	55 dB(A)
Connection rating	3.0 A/400 W	3.0 A/400 W	3.0 A/400 W	3.0 A/400 W	3.0 A/400 W
Frequency/voltage	50 Hz/220 – 240V~	5.0 A/ 400 W 50 Hz/220 – 240V~	5.0 Hz/220-240V~	5.0 A7400 W 50 Hz/220 – 240V~	50 Hz/220-240V~
. , ,					forced-air
Cooling system	forced-air automatic	forced-air	forced-air	forced-air	
Defrost		automatic	automatic	automatic	automatic
Temperature range	-14°C to -28°C	-14 °C to -28 °C	-14°C to -28°C	-14°C to -28°C	-14°C to -28°C
Gastronorm	GN 1/1, 530 × 325 mm (530 mm wide)	GN 1/1, 530 × 325 mm (530 mm wide)	GN 1/1, 530 × 325 mm (530 mm wide)	GN 1/1, 530 × 325 mm (530 mm wide)	GN 1/1, 530 × 325 mm (530 mm wide)
5	600 × 400 mm (600 mm wide)	600 × 400 mm (600 mm wide)			
External cabinet finish	stainless steel	steel/white	BlackSteel	stainless steel	steel/white
Door material	stainless steel	steel	BlackSteel	stainless steel	steel
Internal liner material	commercial grade moulded polystyrol	commercial grade moulded polystyrol	moulded polystyrol (silver)	commercial grade moulded polystyrol	commercial grade moulded polystyrol
Type of control	electronic controller	electronic controller	electronic controller	electronic controller	electronic controller
Temperature display	external digital	external digital	external digital	external digital	external digital
Fault: warning signal	visual and audible	visual and audible	visual and audible	visual and audible	visual and audible
Adjustable shelves	5	5	4	4	4
Shelf material	wire shelves plastic-coated	wire shelves plastic-coated	wire shelves plastic-coated	wire shelves plastic-coated	wire shelves plastic-coated
Shelf loading	60 kg	60 kg	60 kg	60 kg	60 kg
Handle	stainless steel slimline door handle	ergonomic slimline handle	stainless steel slimline door handle	stainless steel slimline door handle	ergonomic slimline handle
Height of adjustable legs	150-180 mm	150-180 mm	150-180 mm	150-180 mm	150-180 mm
Lock	fitted	fitted	fitted	fitted	fitted
Self-closing door	yes	yes	yes	yes	yes
Door hinges	right, reversible on site	right, reversible on site			
Insulation	70 mm	70 mm	70 mm	70 mm	70 mm
Gross/net weight	117/109 kg	118/110 kg	107/99 kg	108/100 kg	108/101 kg
Accessories					
Optional castor set	9086457	9086457	9086457	9086457	9086457
Shelf, plastic-coated	7113475	7113475	7113071	7113475	7113475
Foot pedal opener	9094502	9094502	9094502	9094502	9094502
Full-depth drawer	9792323	9792323	9792323	9792323	9792323






Freezers with static cooling 75 cm wide	GG 5260 Profiline	GG 5210 Profiline	G 5216 Profiline
Total gross (not conscitu	513/472 litre	513/472 litre	513/472 litre
Total gross/net capacity Exterior dimensions in mm (w/d/h)	747/750/1864	747/750/1864	750/750/1725
Interior dimensions in mm (w/d/h)	607/560/1510	607/560/1510	607/560/1510
Energy consumption in 365 days	440 kWh	440 kWh	384 kWh
Ambient temperature range	+10 °C to +35 °C	+10 °C to +35 °C	+10 °C to +35 °C
Refrigerant	R 290	R 290	R 600a
Sound power level	54 dB(A)	54 dB(A)	45 dB(A)
Connection rating	1.5 A/100 W	1.5 A/100 W	1.5 A/100 W
Frequency/voltage	50 Hz/220-240V~	50 Hz/220 – 240V~	50 Hz/220-240V~
Cooling system	static	static	static
Defrost	manual	manual	manual
Temperature range	-14°C to -28°C	-14°C to -28°C	-14 °C to -28 °C
External cabinet finish	stainless steel	steel/white	steel/white
Door material	stainless steel	steel steel	steel steel
Internal liner material	commercial grade moulded polystyrol	commercial grade moulded polystyrol	commercial grade moulded polystyrol
Type of control	electronic controller	electronic controller	electronic controller
SuperFrost	electronic controller	electronic controller	quantity-controlled
•	external digital	ovtornal digital	external digital
Temperature display Fault: warning signal	visual and audible	external digital visual and audible	visual and audible
Drawers	0	0	14
Number of baskets	14	14	0
	7	7	7
Shelves, freezer compartment Shelf material			•
	evaporator plates 60 kg	evaporator plates 60 kg	evaporator plates 60 kg
Shelf loading	6×187, 1×237	6×187, 1×237	6×187, 1×237
Compartment height in mm		· ·	0×101, 1×231
Height of adjustable legs	150 – 180 mm	150 – 180 mm	alimling handle with integrated
Handle	stainless steel slimline door handle	ergonomic slimline handle	slimline handle with integrated opening mechanism
Lock	fitted	fitted	
Self-closing door	yes	yes	
Door hinges	right, reversible on site	right, reversible on site	right, reversible on site
Gross/net weight	112/104 kg	113/108 kg	109/102 kg
Accessories			
Optional castor set	9086457	9086457	
Drawer/short drawer	9792795/9792797	9792795/9792797	
Basket/short basket			9141791/7112423
Foot pedal opener	9094502	9094502	

Freezers with static cooling 60 cm wide	GG 4060 Profiline	GG 4010 ProfiLine
Total gross/net capacity	382/348 litre	382/348 litre
Exterior dimensions in mm (w/d/h)	597/680/1900	597/680/1900
Interior dimensions in mm (w/d/h)	457/480/1686	457/480/1686
Energy consumption in 365 days	430 kWh	430 kWh
Ambient temperature range	+10 °C to +35 °C	+10 °C to +35 °C
Refrigerant	R 290	R 290
Sound power level	54 dB(A)	54 dB(A)
Connection rating	1.5 A/75 W	1.5 A/75 W
Frequency/voltage	50 Hz/220-240V~	50 Hz/220-240V~
Cooling system	static	static
Defrost	manual	manual
Temperature range	−14 °C to −28 °C	−14 °C to −28 °C
External cabinet finish	stainless steel	steel/white
Door material	stainless steel	steel
Internal liner material	commercial grade moulded polystyrol	commercial grade moulded polystyrol
Type of control	electronic controller	electronic controller
Temperature display	external digital	external digital
Fault: warning signal	visual and audible	visual and audible
Drawers	0	0
Number of baskets	3	3
Shelves, freezer compartment	7	7
Shelf material	evaporator plates	evaporator plates
Shelf loading	60 kg	60 kg
Compartment height in mm	6×224, 1×240	6×224, 1×240
Handle	stainless steel slimline door handle	ergonomic slimline handle
Lock	fitted	fitted
Self-closing door	yes	yes
Door hinges	right, reversible on site	right, reversible on site
Gross/net weight	86/79 kg	86/81 kg
Accessories		
Adjustable legs	9086527	9086527
Basket	9141693	9141693
Roller bars	9086529	9086529
Toller bars	3000023	3000323

Quality right down to the smallest detail

The GCv fridge-freezer is specifically designed for commercial use in medium-duty applications. The two compressors and two separately controlled cooling circuits enable separate temperature setting from $+1^{\circ}$ C to $+15^{\circ}$ C in the fridge compartment and from -14° C to -28° C in the freezer compartment.



Double cooling power: two separate cooling circuits, two compressors.

Unlike many household fridge-freezers, the GCv model has two compressors and two separately controlled cooling circuits, thus enabling independant temperature setting from +1°C to +15°C in the fridge compartment and from -14°C to -28°C in the freezer compartment. As there is no air exchange between fridge and freezer compartments, the products are stored in optimum conditions without odour transfer between the two areas. On the whole this double concept offers far more refrigerating capacity – valuable when the door is opened frequently.



Fridge and freezer separately lockable.

In the GCv appliance the fridge and freezer can each be locked separately. The sturdy locks are designed for extreme conditions. The slimline door handle also features a very sturdy design.



ridge-treezer	
---------------	--

Total gross/net capacity	fridge compartment
Total gross/net capacity	freezer compartment
Exterior dimensions in mm (w/d/h)	neezer compartment
Interior dimensions in mm (w/d/h)	fridge compartment
Interior dimensions in mm (w/d/h)	freezer compartment
Energy consumption in 365 days	1100201 COMPARTMONE
Ambient temperature range	
Refrigerant	
Sound power level	
Connection rating	
Frequency/voltage	
Cooling system	fridge/freezer comp.
Defrost	fridge/freezer comp.
Temperature range	fridge/freezer comp.
External cabinet finish	,
Door material	
Internal liner material	
Type of control	
Temperature display	
Fault: warning signal	
Adjustable shelves	
Shelf material	fridge/freezer comp.
Shelf loading	fridge/freezer comp.
Handle	
Lock	
Self-closing door	
Door hinges	
Insulation	
Gross/net weight	
Accessories	
Shelf, plastic-coated	
Chrome wire shelf	
Roller bars	

GCv 4060 Profiline

254/240 litre
107/105 litre
597/665/2003
440/441/1105
433/433/597
529 kWh
+10 °C to +40 °C
R 600a
52 dB(A)
1.5 A/200 W
50 Hz/220-240V~
forced-air/static
automatic/manual
+1 °C to +15 °C / -14 °C to -28 °C
stainless steel
stainless steel
commercial grade moulded polystyrol
electronic controller
external digital
visual and audible
3
wire shelves plastic-coated/glass
45 kg/24 kg
stainless steel slimline door handle
fitted
yes
right, reversible on site
70 mm
87/81 kg
7113333
7112321
9592756

The advantages at a glance



Quality right down to the smallest detail

The Liebherr under-worktop fridges and freezers are extremely space-saving. For wherever floor space is limited, free space must be used very efficiently - without compromising refrigerating capacity or food freshness. The products are stored in

these compact models always under optimum refrigeration conditions, and yet the appliances are very energy-efficient and economical.



Suitable for under-worktop installation – and easily integrated.

The appliances can be sited beneath a worktop. In this case, a vent grille with a cross section of 200 cm² is required in the worktop for ventilation at the rear of the appliance. Without a ventilation grille, the aperture height must be at least 3 cm greater than the appliance height. The appliances are 83 cm high to comply with the specific work heights in catering applications. The FKUv range is available with solid or glass door.



State-of-the-art controls.

These models are equipped with a high-quality controller with a large temperature display and many practical functions.

Temperatures can be set exactly to the degree wanted. A visual and audible door and temperature alarm alerts the user if the temperature rises uncontrollably or the door is open. In the FKUv range, the non-contact fan cut-out switch reduces the loss of cold air when the door is opened and helps to maintain temperature consistency. The sophisticated defrost control system ensures trouble- and worry-free operation even in extreme conditions with frequent door opening.

A humidity selection function allows perfect adaptation to different products.



LED interior lighting with FKUv glass door.

The one-piece door frame is very robust and visually attractive. Energy-efficient LEDs ensure harmonious and homogeneous illumination of the interior and the products — in an extremely energy-saving manner: LED lights are durable and much more energy-efficient than conventional fluorescent tubes. In addition, product quality is not affected thanks to the reduced heat emission of LED's.



Practical baskets (for GGU).

The baskets can be used to organise the freezer contents and improve stock-rotation as well as enhancing the handling of frozen products.

Energy-efficient with R 600a.

Liebherr appliances are optimised for best possible energy efficiency and low operating costs. Only the natural and environmentally friendly refrigerant R 600a is used. In conjunction with highly efficient compressors, it is highly effective — and also future-proof thanks to its low global warming potential.



Self-closing door (only in FKUv).

An integrated mechanism ensures that the appliance door closes automatically, thus preventing unnecessary loss of cold air.



Reversible door hinges.

The door hinges can easily be reversed to allow optimum adaptation of the appliances to the installation site.











Under-worktop fridges	FKUv 1663	LED	FKUv 1660	FKUv 1613	LED	FKUv 1613 version 744	LEC	FKUv 1610
with fan-assisted cooling	Premium	LED	Premium	Premium	LED	Premium	LEL	Premium
Total gross/net capacity	141 / 130 litre		141 / 130 litre	141/130 litre		141 / 130 litre		141 / 130 litre
Exterior dimensions in mm (w/d/h)	600/615/830		600/615/830	600/615/830		600/615/830		600/615/830
Interior dimensions in mm (w/d/h)	440/435/670		440/435/670	440/435/670		440/435/670		440/435/670
Energy consumption in 365 days ¹	346 kWh		255 kWh	328 kWh		328 kWh		255 kWh
Ambient temperature range	+16 °C to +38 °C		+16 °C to +43 °C	+16 °C to +38 °C		+16 °C to +38 °C		+16 °C to +43 °C
Refrigerant	R 600a		R 600a	R 600a		R 600a		R 600a
Sound power level	45 dB(A)		45 dB(A)	45 dB(A)		45 dB(A)		45 dB(A)
Connection rating	1.0 A/80 W		1.0 A/50 W	1.0 A/80 W		1.0 A/80 W		1.0 A/50 W
Frequency/voltage	50 Hz/220-240V~		50 Hz/220-240V~	50 Hz/220-240V~		50 Hz/220-240V~		50 Hz/220-240V~
Cooling system	forced-air		forced-air	forced-air		forced-air		forced-air
Defrost	automatic		automatic	automatic		automatic		automatic
Temperature range	+1 °C to +15 °C		+1 °C to +15 °C	+1 °C to +15 °C		+1 °C to +15 °C		+1 °C to +15 °C
External cabinet finish	stainless steel		stainless steel	steel/white		steel/black		steel/white
Door material	glass door		stainless steel	glass door		glass door		steel
Internal liner material	moulded polystyrol (silver)		moulded polystyrol (silver)	commercial grade moulded polystyrol		moulded polystyrol (silver)		commercial grade moulded polystyrol
Type of control	electronic controller		electronic controller	electronic controller		electronic controller		electronic controller
Temperature display	external digital		external digital	external digital		external digital		external digital
Fault: warning signal	visual and audible		visual and audible	visual and audible		visual and audible		visual and audible
Interior light	LED lighting, with separate switch			LED lighting, with separate switch		LED lighting, with separate switch		
Adjustable shelves	3		3	3		3		3
Shelf material	clear-coated wire shelves		clear-coated wire shelves	wire shelves plastic-coated		clear-coated wire shelves		wire shelves plastic-coated
Shelf loading	45 kg		45 kg	45 kg		45 kg		45 kg
Handle	stainless steel slimline door handle		stainless steel slimline door handle	ergonomic slimline handle		ergonomic slimline handle		ergonomic slimline handle
Lock	fitted		fitted	fitted		fitted		fitted
Self-closing door	yes		yes	yes		yes		yes
Door hinges	right, reversible on site		right, reversible on site	right, reversible on site		right, reversible on site		right, reversible on site
Gross/net weight	45/42 kg		38/36 kg	45/42 kg		45/42 kg		38/36 kg
Accessories								
Shelf, plastic-coated				7113333				7113333
Chrome wire shelf	7112321		7112321	7112321		7112321		7112321
White stacking kit (GGU below/top)				9876641				9876641
Stainless steel stacking kit (GGU below/top)	7777647		7777647					
Roller bars	9086607		9086607	9086607		9086607		9086607
Base grid	7113265		7113265	7113265		7113265		7113265
Lock				on request		on request		on request

1 Measured with light switched off









Under-worktop fridges with fan-assisted cooling	FKvesf 1805	FKvesf 1803	LED
Total gross/net capacity	180/160 litre	171 / 136 litre	
Exterior dimensions in mm (w/d/h)	600/600/850	600/600/850	
Interior dimensions in mm (w/d/h)	513/441/702	513/441/702	
Energy consumption in 365 days ¹	362 kWh	676 kWh	
Ambient temperature range	+10 °C to +32 °C	+10 °C to +32 °C	
Refrigerant	R 600a	R 600a	
Sound power level	47 dB(A)	47 dB(A)	
Connection rating	1.0 A/120 W	1.0 A/120 W	
Frequency / voltage	50 Hz/220-240V~	50 Hz/220-240V~	
Cooling system	forced-air	forced-air	
Defrost	automatic	automatic	
Temperature range	+1 °C to +15 °C	+1 °C to +15 °C	
External cabinet finish	steel/silver	steel/silver	
Door material	stainless steel	glass door	
Internal liner material	commercial grade moulded polystyrol	commercial grade moulded polystyrol	
Type of control	analogue control	analogue control	
Temperature display	external digital	internal analogue	
Interior light	wall-mounted light	LED lighting, with separate switch	
Adjustable shelves	3	3	
Shelf material	wire shelves plastic-coated	wire shelves plastic-coated	
Shelf loading	45 kg	45 kg	
Lock	fitted	fitted	
Door hinges	right, reversible on site	right, reversible on site	
Gross/net weight	37/35 kg	46/43 kg	
CIOSS/TIEL WEIGHT	37 7 33 kg	407 40 kg	
Accessories			
Decor frame	9910831		
Optional castor set	9086967	9086967	
Shelf, plastic-coated	7112064	7112064	
Gravity feed shelf for bottles	9007675	9007675	
channy rood chon for socials	000.0.0	000.070	

Under-worktop freezers with static cooling	GGU 1550 Premium	GGU 1500 Premium	GGUesf 1405
Total gross/net capacity	143/133 litre	143/133 litre	143/133 litre
Exterior dimensions in mm (w/d/h)	600/615/830	600/615/830	600/615/830
Interior dimensions in mm (w/d/h)	474/443/676	474/443/676	474/443/676
Energy consumption in 365 days	265 kWh	265 kWh	265 kWh
Ambient temperature range	+10 °C to +40 °C	+10 °C to +40 °C	+10 °C to +40 °C
Refrigerant	R 600a	R 600a	R 600a
Sound power level	45 dB(A)	45 dB(A)	45 dB(A)
Connection rating	0.6 A/60 W	0.6 A/60 W	0.6 A/100 W
Frequency/voltage	50 Hz/220-240V~	50 Hz/220-240V~	50 Hz/220-240V~
Cooling system	static	static	static
Defrost	manual	manual	manual
Temperature range	-9 °C to −26 °C	−9°C to −26°C	-15 °C to -32 °C
External cabinet finish	stainless steel	steel/white	steel/silver
Door material	stainless steel	steel	stainless steel
Internal liner material	commercial grade moulded polystyrol	commercial grade moulded polystyrol	commercial grade moulded polystyrol
Type of control	electronic controller	electronic controller	electronic controller
SuperFrost	quantity-controlled	quantity-controlled	time-controlled
Temperature display	external digital	external digital	external digital
Fault: warning signal	visual and audible	visual and audible	visual and audible
Drawers	0	3	0
Number of baskets		1	0
	4		
Shelves, freezer compartment	4	4	4
Shelf material	evaporator plates	evaporator plates	evaporator plates
Shelf loading	24 kg	24 kg	24 kg
Compartment height in mm	3×150, 1×170	3×150, 1×170	3×150, 1×170
Lock	fitted	fitted	fitted
Door hinges	right, reversible on site	right, reversible on site	right, reversible on site
Gross/net weight	41/39 kg	41/39 kg	37/34 kg
Accessories			
Stainless steel stacking kit (FKUv below/top)	7777647		7777671
White stacking kit (FKUv below/top)		9876641	
Roller bars	9086607	9086607	9086607
Standard full-depth basket		9141699	9141699
Short bottom basket		9141697	9141697
Full-depth drawer	9790331		9790331
Lock		on request	

1 Measured with light switched off

Section: Fridges and freezers GN 2/1 with fan-assisted cooling and stainless steel inner liner

Side-by-Side set

The Side-by-Side set is easy to fit and enables the convenient use of two or more appliances next to one another and also allows their arrangement in a visually appealing manner. Furthermore, the Side-by-Side set prevents condensation and ice formation between two appliances which, without the Side-by-Side set, would otherwise be positioned next to one another.



Potential-free alarm output

The potential-free alarm output enables alarm forwarding to a central monitoring system. If the interior temperature exceeds +15°C (fridge accessory 9592748) or -10°C (freezer accessory 9592746) or the door is open for more than 5 minutes, the alarm is triggered. This ensures rapid intervention and therefore optimum storage. Max. connection values: 42V/8A from safety extra-low voltage (SELV).



U-shaped trayslide

Additional U-shaped trayslides as available as accessories if required



Stainless steel shelves

The stainless steel Gastronorm 2/1 shelves are sturdy and have a loading capacity of up to 60 kg.




Shelves

The plastic-coated shelves have a loading capacity of up to 60 kg.



NTC product temperature sensor

An NTC product temperature sensor is available as a retrofit kit for registering product temperatures. The registering temperatures can either be read by the control system or transferred to an external documentation system via the RS 485 interface.



Optional castor set

The sturdy castors (diameter 100 mm) provide good mobility and make it easy to clean the floor underneath the appliances. Two castors are equipped with brakes.



Foot pedal opener

If you don't have a hand free, you can conveniently open the door with the foot pedal available as an accessory.



Optional castor set

The sturdy castors (diameter 80 mm) provide good mobility and make it easy to clean the floor underneath the appliances. The castors are screwed directly onto the housing; two castors are equipped with one brake.



Castor base

With a height of 117 mm, the sturdy castor base makes it easier to move fridges from place to place whenever required.



Roller bars

In order to ensure a easy and comfortable cleaning under the appliances, runners (diameter 25 mm) can be retrofitted.



Shelves

The tough plastic-coated wire shelves have a loading capacity of up to 45 kg (60 cm wide appliances) or 60 kg (75 cm wide appliances) respectively.



Stainless steel shelves

The stainless steel shelves are sturdy, have a loading capacity of up to 60 kg and meet the most stringent hygiene requirements.



CNS base grid

A tough CNS base grid can be retrofitted. The base-grid ensures optimum use of the appliance base. It protects the inner liner from damage and ensures secure product storage.





Section: Fridges and freezers GN 2/1 with fan-assisted cooling and polystyrol inner liner

Adjustable legs

The adjustable legs (height 150-180 mm) allow plenty of clearance for easy and convenient cleaning underneath the appliance



Foot pedal opener

If you don't have a hand free, you can conveniently open the door with the foot pedal available as an accessory.



Drawers / Drawers short

The completely enclosed drawers are tough and ideal for storing small frozen food items.



Baskets / Baskets short

The plastic-coated wire baskets provide a clear view of the products stored inside and ensure optimum usage of the interior.



Section: Fridge-freezer

Shelves / Roller bars

The wire shelves are plastic-coated and have a loading capacity up to 45 kg. Roller bars can be retrofitted under the appliances making it easier to clean under and behind the cabinets.



Section: Under-worktop fridges and freezers

Lock

The appliances are equipped with standard locks. Several appliances can be locked with one key. Additional lock barrels with up to ten different keys are available.



Shelves / Base grid

The tough plastic-coated wire shelves have a loading capacity of up to 45 kg. The tough base grid protects the appliance base from scratching where heavier containers or kegs are in use.



Roller retrofit kit

The roller retrofit kit for fixed installations facilitates transportation of the appliance. Four casters including fitting accessories are part of the scope of delivery.



Stacking kit

Where floor space is confined any combination of the GGU(esf) Gastro freezers and FKUv fridges with fan-assisted cooling is possible with the stacking kit. The advantage: odour and temperature separation on a small footprint. In order to guarantee optimum stability, roller sets must not be fitted to appliances which are installed using a connecting frame. This is only permitted for individual appliances.



Roller bars

The rollers (diameter 30 mm) make it easy to move the appliance for cleaning. In order to guarantee optimum stability, roller sets must not be fitted to appliances which are installed using a connecting frame. This is only permitted for individual appliances.



Aluminum decorative frame

An aluminum decorative frame is available to optically integrate the Liebherr refrigeration appliance into a kitchen front. The appropriate veneer can be attached to the appliance door using the decorative frame.



Gravity feed shelf for bottles

On the practical gravity feed shelf, the 0.5 litre bottles are always to hand at the front. The gravity feed shelf can be drawn out on telescopic rails to replenish supplies.



Baskets / Baskets short

The plastic-coated wire baskets ensure optimum usage of the interior.



Drawers

The completely enclosed drawers are tough and ideal for storing small frozen food items.





Super

Super

Frost



Height-adjustable stainless steel legs adjustable from 120 mm to 170 mm allow for easy cleaning also underneath the appliance. Castors are also avaliable as an option.

Quality right down to the smallest detail

Liebherr fridges and freezers compliant with the ProfiLine bakery standard combine many convenient features to simplify your daily work. The high-performance forced-air system and the precision electronic controller enable exact temperature control as well as constant and homogeneous product cooling – to ensure perfect quality during storage.



Special air-ducting system, maximum insert options.

Two highly efficient and energy-saving fans ensure an optimum refrigerating effect in the interior using an indirect air-ducting system. This prevents the direct flow of cold air over sensitive products which could affect the quality of cakes, pies or doughs. As standard, the appliances are equipped with the maximum number of trayslides for bakery standard trays, at no further cost.



Euronorm bakers trays.

These bakery cabinets and the internal fittings are designed for use with $60 \text{ cm} \times 40 \text{ cm}$ or $60 \text{ cm} \times 80 \text{ cm}$ baking trays, depending on the appliance size.

Wide temperature range for flexibility.

The temperature ranges can be set individually from -5°C to +15°C and from -10°C to -35°C. That enables maximum flexibility depending on the application or products to be stored — and always ensures perfect refrigeration quality.

Choice of three air humidity ranges.

With three selectable humidity ranges, the appliances can be set to provide ideal storage conditions for a variety of such as chocolate, icing or dough, thus ensuring that they are stored in optimum conditions and their quality is preserved.

Energy-efficient hot gas.

Defrost less often and faster: the appliances defrost only when required since the electronic control system calculates the optimum defrost cycles based on the compressor run-time. Energy-efficient hot gas reduces the defrost time from approx. 30 to only approx. 10 minutes — with a low rise in temperature in the appliance. Positive for food quality: food items are not exposed to unnecessary temperature fluctuations.

Easy use - practical features.

For convenient use, the doors remain open at 90°, allowing easy loading and removal of larger product quantities. At less than 60° the doors close automatically by means of the magnetic seal — that prevents unnecessary loss of cold air. The sturdy foot pedal available as an accessory makes loading easier, if you don't have a hand free. The moulded 304-grade stainless steel inner liner is optimally designed for the insertion of bakery trays. The adjustable L-shaped trayslides allow easy insertion of 60 cm x 40 cm or 60 cm x 80 cm baking trays, depending on the appliance size. The inner liners are designed with generously radiused corners and a ¾" cleaning drain in the liner base and are easy to clean. The door hinges on all appliances can easily be reversed.



Designed for high ambient temperatures.

With 82 mm insulation and heavy-duty refrigeration system the bakery models will operate reliably in ambient temperatures from $+10^{\circ}$ C to $+40^{\circ}$ C. Therefore they are ideally suited for professional use - for example in bakeries.



Reversible door hinges.

The door hinges can easily be reversed without any additional parts to adapt the appliances to the installation site.



Optimum refrigerating capacity - anywhere.

The appliances are designed for ambient temperatures from +10°C to +40°C, so they are optimally suited for use in a hot bakery or in branch stores – they always provide optimum refrigerating capacity. The refrigeration system and its components are fully compatible to meet demanding practical requirements with many door opening cycles.



Precision ProfiLine electronic control system for energy efficiency.

The easy-to-use electronic control system with default temperature range and humidity control programs allows accurate temperature setting. In addition, it ensures that the appliances defrost only as required, which helps to maintain good energy efficiency. In case of temperature deviations, caused e.g. by a door that is open a long time, the electronic control system triggers a visual and audible door alarm, thus protecting the products. The membrane keyboard on the electronic control system is dirt resistant and easy to clean.







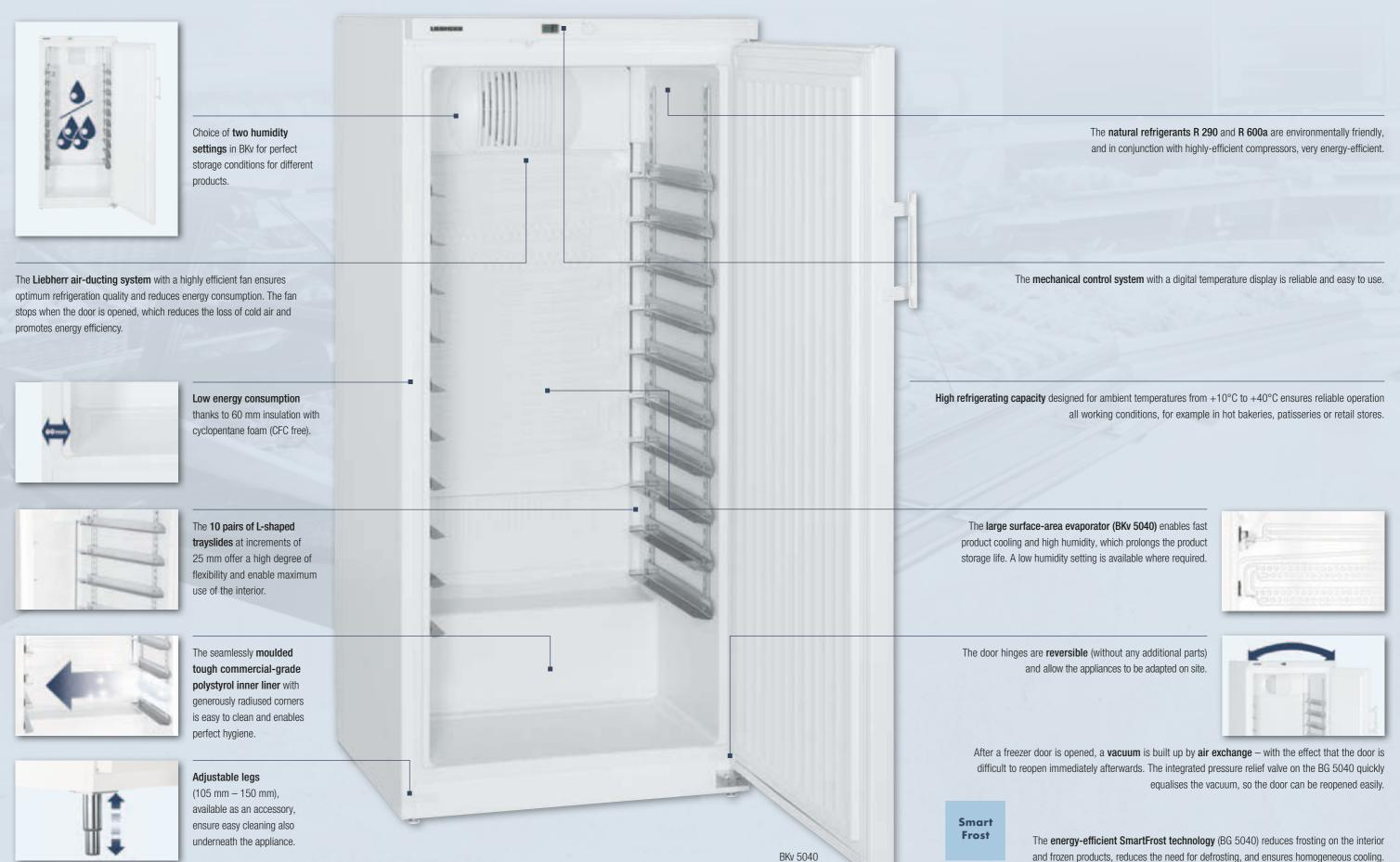


Fridges for bakery trays	BKPv 8470 Profiline	BKPv 6570 ProfiLine
with fan-assisted cooling		
Total gross/net capacity	856/677 litre	602/365 litre
Exterior dimensions in mm (w/d/h)	790/980/2120	700/830/2120
Interior dimensions in mm (w/d/h)	609/800/1550	410/650/1550
Energy efficiency class ¹	C	C
Energy consumption in 365 days	765 kWh	542 kWh
Climate rating	5	5
Ambient temperature range	+10 °C to +40 °C	+10 °C to +40 °C
Refrigerant	R 290	R 290
Sound power level	58 dB(A)	58 dB(A)
Connection rating	2.0 A/350 W	2.0 A/250 W
Frequency/voltage	50 Hz/220-240V~	50 Hz/220-240V~
Cooling system	forced-air	forced-air
Defrost	automatic	automatic
Temperature range	−5 °C to +15 °C	−5 °C to +15 °C
Bakery standard	600 × 800 mm (600 mm wide)	400×600 mm (400 mm wide)
External cabinet finish	stainless steel	stainless steel
Door material	stainless steel	stainless steel
Internal liner material	304-grade stainless steel	304-grade stainless steel
Type of control	electronic controller	electronic controller
Temperature display	external digital	external digital
Fault: warning signal	visual and audible	visual and audible
Interface	RS 485 optional	RS 485 optional
Adjustable shelves	25	20
Shelf material	stainless steel L-shaped trayslides	stainless steel L-shaped trayslides
Height of adjustable legs	120-170 mm	120-170 mm
Handle	full-length integrated handle	full-length integrated handle
Lock	fitted	fitted
Self-closing door	yes	yes
Door hinges	right, reversible on site	right, reversible on site
Insulation	83-60 mm	83-60 mm
Gross/net weight	171 / 152 kg	149/132 kg
Also available in white as	BKPv 8420	BKPv 6520
Accessories		
Optional castor set	9590581	9590581
Foot pedal opener	9590659	9590659
Flour-dust filter	9590247	9590247
Side-by-Side set		9901969
Potential-free alarm output	9592748	9592748

Freezers for bakery trays with fan-assisted cooling	BGPv 8470 Profiline	No Frost	BGPv 6570 Profiline	No Frost
Total gross/net capacity	856/677 litre		602/365 litre	
Exterior dimensions in mm (w/d/h)	790/980/2120		700/830/2120	
Interior dimensions in mm (w/d/h)	609/800/1550		516/650/1550	
Energy efficiency class ¹	C		(D	
Energy consumption in 365 days	1997 kWh		1874 kWh	
Climate rating	5		5	
Ambient temperature range	+10 °C to +40 °C		+10°C to +40°C	
Refrigerant	R 290		R 290	
Sound power level	60 dB(A)		60 dB(A)	
Connection rating	4.0 A/350 W		4.0 A/300 W	
Frequency/voltage	50 Hz/220-240V~		50 Hz/220-240V~	
Cooling system	forced-air		forced-air	
Defrost	automatic		automatic	
Temperature range	-10 °C to -35 °C		−10 °C to −35 °C	
Bakery standard	600 × 800 mm (600 mm wide)		400 × 600 mm (400 mm wide)	
External cabinet finish	stainless steel		stainless steel	
Door material	stainless steel		stainless steel	
Internal liner material	304-grade stainless steel		304-grade stainless steel	
Type of control	electronic controller		electronic controller	
Temperature display	external digital		external digital	
Fault: warning signal	visual and audible		visual and audible	
Interface	RS 485 optional		RS 485 optional	
Shelves, freezer compartment	25		20	
Shelf material	stainless steel L-shaped trayslides		stainless steel L-shaped trayslides	
Height of adjustable legs	120–170 mm		120–170 mm	
Handle	full-length integrated handle		full-length integrated handle	
Lock	fitted		fitted	
Self-closing door	yes		yes	
Door hinges	right, reversible on site		right, reversible on site	
Insulation	83–60 mm		83–60 mm	
Gross/net weight	176/157 kg		153/136 kg	
Also available in white as	BGPv 8420		BGPv 6520	
Accessories				
Optional castor set	9590581		9590581	
Foot pedal opener	9590659		9590659	
Flour-dust filter	9590247		9590247	
Potential-free alarm output	9592746		9592746	
·				

1 Notes on regulation 2015/1094-IV see page 9.

The advantages at a glance



Quality right down to the smallest detail

The quality and efficiency of professional fridges and freezers are decisive factors for successful use. With BKv 5040 and BG 5040, Liebherr offers two more appliances for special requirements in bakeries and patisseries: The models provide perfect refrigerating capacity thanks to optimised insulation and the fan-assisted cooling system. They are designed for ambient temperatures from +10°C to +40°C with simple and reliable controls for trouble-free use. The moulded one-piece liner guarantees easy cleaning for perfect hygiene.



$60\ x\ 40\ cm$ trays for use in bakeries and patisseries.

With 321/486 L net capacities and a cost-effective design, these two models provide ideal solutions for a wide range of storage requirements.

Perfect storage conditions.

The BKv 5040 has two humidity settings to allow use for a variety of different products.

Perfect refrigerating capacity.


The appliances are designed for ambient temperatures from $+10^{\circ}\text{C}$ to $+40^{\circ}\text{C}$, so they are suited for use in a hot bakery or in branch stores with frequent door openings. The refrigeration system is well-balanced designed to meet demanding practical requirements.



The extra strong trayslides with shelf positions for up to 22 trays (60 cm x 40 cm), enable neat storage of refrigerated or frozen products. The appliances come with 10 pairs of trayslides. They are adjustable in increments of 25 mm and enable flexible use of the interior as required.

Easy-care inner liner.

The moulded inner liner in tough, commercial-grade polystrol with generously radiused corners enables easy, perfect hygienic cleaning.



Easy use – shelf removal at 90° door opening.



Fridges and freezers	BKv 5040	BG 5040	Smart Frost
for bakery trays			FIOSI
Total gross/net capacity	491/375 litre	491/378 litre	
Exterior dimensions in mm (w/d/h)	750/730/1640	750/730/1640	
Interior dimensions in mm (w/d/h)	600/540/1410	600/540/1410	
Energy efficiency class ¹	(D)	000701071110	
Energy consumption in 365 days	753 kWh	614 kWh	
Climate rating	5		
Ambient temperature range	+10°C to +40°C	+10 °C to +40 °C	
Refrigerant	R 600a	R 290	
Sound power level	50 dB(A)	52 dB(A)	
Connection rating	1.5 A/90 W	2.5 A/120 W	
Frequency/voltage	50 Hz/220-240V~	50 Hz/220-240V~	
Cooling system	forced-air	static	
Defrost	automatic	manual	
Temperature range	+2 °C to +15 °C	-9 °C to −26 °C	
Bakery standard	600 × 400 mm (600 mm wide)	600 × 400 mm (600 mm wide)	
External cabinet finish	steel/white	steel/white	
Door material	steel	steel	
Internal liner material	commercial grade moulded polystyrol	commercial grade moulded polystyrol	
Type of control	analogue control	analogue control	
Temperature display	external digital	external digital	
Adjustable shelves	10	10	
Shelf material	stainless steel L-shaped trayslides	stainless steel L-shaped trayslides	
Handle	ergonomic slimline handle	ergonomic slimline handle	
Lock	fitted	fitted	
Door hinges	right, reversible on site	right, reversible on site	
Gross/net weight	85/80 kg	93/86 kg	
A			
Accessories L-shaped trayslide, right	9006231	9006231	
	9006229	9006231	
L-shaped trayslides, left Castor base	9086365	9006229	
Adjustable legs	9590229	9590229	
Lock	9390229	on request	
LOCK		on request	

1 Notes on regulation 2015/1094-IV see page 9.

er.

Section: Fridges and freezers for bakery trays with fan-assisted cooling and stainless steel inner liner BKPv/BGPv

Side-by-Side set

The Side-by-Side set is easy to fit and enables the convenient use of two or more appliances next to one another and also allows their arrangement in a visually appealing manner. Furthermore, the Side-by-Side set prevents condensation and ice formation between two appliances which, without the Side-by-Side set, would otherwise be positioned next to one another.



Potential-free alarm output

The potential-free alarm output enables alarm forwarding to a central monitoring system. If the interior temperature exceeds +15 °C (fridge accessory 9592748) or -10 °C (freezer accessory 9592746) or the door is open for more than 5 minutes, the alarm is triggered. This ensures rapid intervention and therefore optimum storage. Max. connection values: 42V/8A from safety extra-low voltage (SELV).



Optional castor set

The sturdy castors (diameter 100 mm) allow the appliances to be moved easily and make it easy to clean the floor underneath the appliances. Two castors are equipped with brakes.



Foot pedal opener

If you don't have a hand free, you can conveniently open the door with the foot pedal opener available as an accessory.



Flour-dust filter

The flour-dust filter protects refrigeration components from dust deposits, for example caused by floured dough, thus avoiding potentially costly service calls. After installation, the integrated metal filter mat can be removed and cleaned without any tools. Can be cleaned in a dishwasher at 50°C.



Section: Fridges and freezers for bakery trays with polystyrol inner liner BKv/BG

L-shaped trayslides

Additional L-shaped trayslides (60 cm x 40 cm) are available.



Castor base

With a height of 125 mm, the sturdy castor base makes it easier to move appliances from place to place whenever required. A sturdy quality accessory designed to last.



Adjustable legs

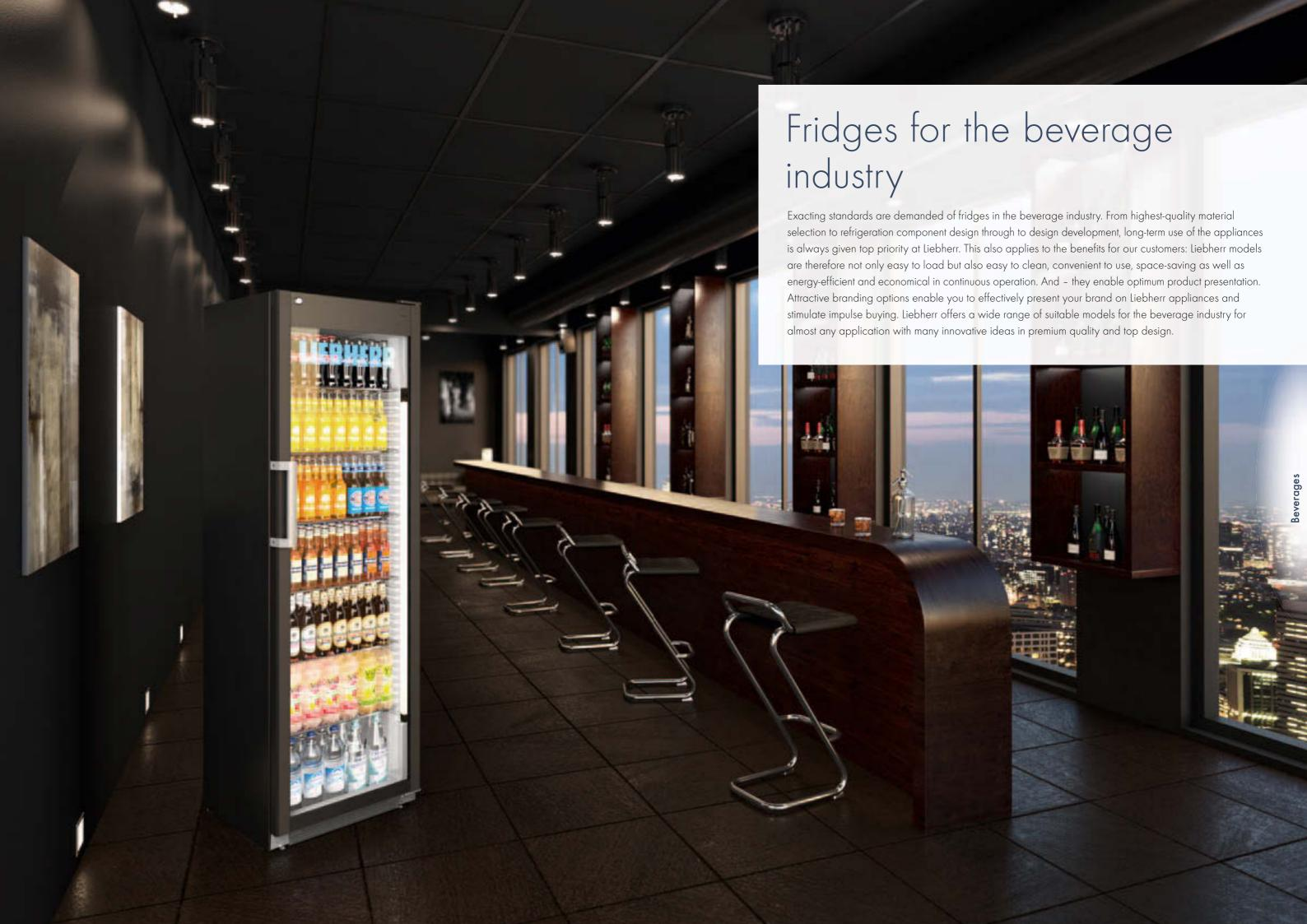
The height-adjustable legs (105–150 mm) allow plenty of clearance for easy and convenient underneath the appliance for when day-to-day hygiene is particularly important.



Lock

The appliances are equipped with standard locks. Several appliances can be locked with one key. Additional lock barrels with up to ten different keys are available.





Increase awareness of your brand


With an individually designed brand look or with special features, Liebherr appliances meet nearly every requirement. The wide selection of models and a versatile accessory range make it easy to find the perfect solution for every application.

Your branding in the right light



BlackSteel

BlackSteel is a visually stunning and exceptionally appealing black stainless steel. Paired with a high-quality SmartSteel finish, BlackSteel lends an appliance both high-tech appeal and timeless elegance. The transverse-polished finish gives BlackSteel appliances a compelling and exclusive appearance, and significantly reduces the visibility of fingerprints on the doors and side walls. The finish is also easy to clean and much less sensitive to scratches.



LED lighting integrated into the glass door

An individual motif can be engraved on the inside of the glass door and illuminated with LEDs. Only the motif is illuminated so that it stands out very impressively. The engraving is set between the two panes of glass and is suitable for FKv 50 and FKv 30 appliances.



frttz-kola*

Customised colour design

Customised colour design enables eye-catching presentation of your brand and extremely attractive product display. Different materials and effects can be used to individually design the side walls, the door frames, the handle, the base compartment, the display frame and the inner liner according to customer specifications.



Depending on the quantity and motif, the branding design is applied on a suitable vinyl sticker, usually PC foil, in a screen printing or digital printing process. The vinyl stickers are then applied to the appliance, usually by Liebherr in the factory.





Glass door branding

Vinyls with individually designed motifs can be applied to the glass door. They are also available as "non-permanent" stickers which can completely be removed without difficulty at any time.



Direct digital printing

The new direct digital printing technology offers diverse and customer-orientated solutions for device branding. Sales and brand awareness can be significantly increased through individual design and accentuation or by relevant advertising on the devices. In contrast to using foil adhesives, direct digital printing prints the easy-to-clean design directly onto the respective surface. Moreover, neither accidental nor deliberate removal is possible. The design can be guided perfectly over the edges of the device, making the branding even more expressive. Direct digital printing technology not only enhances the aesthetic of the device, but also supports your commercial success through full-surface and attention-grabbing



The **reversible door hinges** allow adaptation to the installation site.

LED display is sure to attract attention to the contents. The display panel can be used for customised branding.



The adjustable temperature range allows individual temperature control.

The doors have easily removable gaskets for improved hygiene.

The automatic fan cut-out switch minimises the loss of air when the door is open.



Forced-air cooling system ensures that drinks are chilled rapidly to serving temperature and that the temperature remains uniform throughout the interior.



The **moulded polystyrol inner liner** is odourless, very sturdy, durable and ensures perfect hygiene thanks to the generously radiused, easy-to-clean corners.

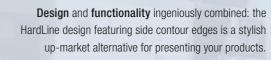


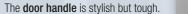
The **LED** interior light with a separate switch is energy-efficient and is designed to provide excellent product presentation without being unpleasantly bright.

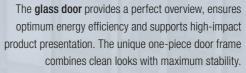
The **powder-coated steel housing** features a seamless design and is extremely sturdy, impact-resistant and easy-to-clean as a result. The full height side walls can be individually designed according to customer specifications and used for branding purposes.

RoHS and WEEE conformity by using environmentally-friendly materials combined with optimal recyclability.

The natural and **CFC** free refrigerant R 600a is environmentally-friendly and, in conjunction with highly efficient compressors, very energy-efficient.









The plastic-coated, close-meshed wire shelves are height-adjustable and allow variable use of the interior so that different-sized bottles, packs etc. can be accommodated.

They feature an integrated retainer to ensure they are positioned firmly.

This enhances security while filling with products (models FKDv 4503/..13/..23).

The **high-performance insulation** lowers energy consumption.



FKDv 4513

Verddes

Quality right down to the smallest detail

Liebherr display fridges provide ideal conditions for high-impact and promotional product presentation. From the LED display to the LED interior lighting (with on/off switch) to the variable interior, these appliances offer many possibilities to perfectly present

FKDv 4503

the products. The display can be individually designed with attractive branding options. Height-adjustable wire shelves enable flexible adaptation to different bottle sizes and packages. The powerful cooling system ensures rapid chilling for busy locations.

Eye-catching illuminated display.

Liebherr offers several solutions for drawing more attention to appliances, products and your brands. The illuminated display surface can be branded to customer specification.

Four different display options are available:

The illuminated but transparent LightGuide display (FKDv 4523) installed on the door interior. This enables clear product visibility, whilst bringing your illuminated brand logo into focus.

The edge-lit LightGuide display on the exterior of the door (FKDv 4513), which highlights your branding and really gets it noticed. This slim LightGuide panel uniformly illuminates the entire display surface. No separate power supply is required for the lighting.

A customised sticker attached to the interior of the door (FKDv 4503), which is vividly illuminated by the ceiling lighting.

The striking LED-backlit display (FKDv 4203/4211/4213), which promotes a high degree of brand awareness.



LHENNER

FKDv 4203/4211/4213

FKDv 4513






LED interior lighting.

The LED interior lighting (with on/off switch) is energy-efficient and places your products in the limelight for optimum presentation. The lighting options available are as follows:

The LED vertical lighting to both sides which uses lighting accents to optimally display and attract attention to the products. This stylish interior illumination can be used to underscore the exclusivity of your products (FKDv 4523).

The LED vertical lighting to one side which guarantees excellent product presentation (FKDv 4211/4213/4503/4513).

The compact LED ceiling lighting, which provides accentuated illumination of the interior from above (FKDv 4203/4503).

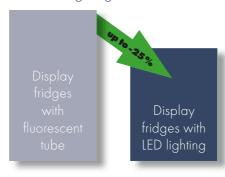




Forced air cooling system.

Fan-assisted cooling system ensures that products are chilled quickly and that the temperature is distributed evenly even throughout the interior. The automatic fan cut-out switch minimises the loss of cold air when the door is open (without FKDv 4523).





Optimum energy efficiency, low operating costs.

All of the display coolers use innovative LED lighting. The use of highly efficient LED lighting reduces the total energy consumption by 13 to 25 percent with the lighting switched on compared to similar models with fluorescent tubes. That lowers operating costs significantly — and the higher price of LED lighting is recovered in a very short time.



Special optional features available on customer-specific variants

Electronic Monitoring System.

The EMS controls, which come as standard with the FKDv 4523 (and is optionally available on the other display fridges), offer highly convenient technology for even greater energy efficiency. For example, the system detects door opening cycles and movements in front of the appliance. The refrigeration technology responds to these by adapting the cooling capacity and, in combination with a 'light off' function, this significantly reduces energy consumption.



Maximised product visibility.

The full-height glass door improves product visibility. Furthermore, the cabinet configuration with this door design increases available net capacity. The special glass provides good insulation and helps to enhance the energy efficiency of the appliance (FKDv 4503/4513/4523).




Display fridges	FKDv 4523	FKDv 4523 vers. 875	FKDv 4513	FKDv 4503	FKDv 4213 version 744	FKDv 4211	FKDv 4203
with glass doors and fan-assisted cooling	PremiumPlus	PremiumPlus	Premium	Premium	Comfort	Comfort	Comfort
Total gross/net capacity	449/422 litre	449/422 litre	449/422 litre	449/422 litre	412/385 litre	412/385 litre	412/385 litre
Exterior dimensions in mm (w/d/h)	600/696/2027	600/696/2027	600/696/2027	600/696/2027	600/687/2010	600/687/2010	600/687/2010
Interior dimensions in mm (w/d/h)	456/516/1804	456/516/1804	456/516/1804	456/516/1800	456/516/1660	456/516/1660	456/516/1660
Energy consumption in 365 days ¹	593 kWh	650 kWh	700 kWh	593 kWh	564 kWh	542 kWh	569 kWh
Ambient temperature range	+10 °C to +32 °C	+10 °C to +32 °C	+10 °C to +32 °C	+10 °C to +32 °C	+10 °C to +32 °C	+10 °C to +32 °C	+10 °C to +32 °C
Refrigerant	R 600a	R 600a	R 600a	R 600a	R 600a	R 600a	R 600a
Sound power level	52 dB(A)	52 dB(A)	52 dB(A)	52 dB(A)	52 dB(A)	52 dB(A)	52 dB(A)
Connection rating	1.5 A/150 W	1.5 A/150 W	1.5 A/150 W	1.5 A/150 W	1.5 A/150 W	1.5 A/150 W	1.5 A/150 W
Frequency/voltage	50 Hz/220-240V~	50 Hz/220-240V~	50 Hz/220-240V~	50 Hz/220-240V~	50 Hz/220-240V~	50 Hz/220-240V~	50 Hz/220-240V~
Cooling system	forced-air	forced-air	forced-air	forced-air	forced-air	forced-air	forced-air
Defrost	automatic	automatic	automatic	automatic	automatic	automatic	automatic
Temperature range	+2 °C to +12 °C	+2 °C to +12 °C	+2°C to +12°C	+2°C to +12°C	+2°C to +12°C	+2 °C to +12 °C	+2 °C to +12 °C
External cabinet finish	steel/black	steel/black	steel/silver	steel/silver	steel/black	steel/white	steel/white
Door material	glass door	glass door	glass door	glass door	glass door	steel	glass door
Internal liner material	moulded polystyrol (silver)	moulded polystyrol (silver)	commercial grade moulded polystyrol	commercial grade moulded polystyrol	moulded polystyrol (silver)	commercial grade moulded polystyrol	commercial grade moulded polystyrol
Type of control	electronic controller	analogue control	analogue control	analogue control	analogue control	analogue control	analogue control
Temperature display	internal digital	internal analogue	internal analogue	internal analogue	internal analogue	internal analogue	internal analogue
Interior light	LED vertical lighting to both sides, in	LED vertical lighting to both sides, in	LED vertical lighting, switched in	LED ceiling- and vertical lighting	LED vertical lighting, switched in	LED vertical lighting, switched in	LED horizontal lighting, switched in
	parallel with the display	parallel with the display	parallel with display		parallel with display	parallel with display	parallel with display
Adjustable shelves	6	6	6	6	5	5	5
Shelf material	clear-coated wire shelves	clear-coated wire shelves	wire shelves plastic-coated	wire shelves plastic-coated	clear-coated wire shelves	wire shelves plastic-coated	wire shelves plastic-coated
Loading capacity 0.5L PET/facings 0.5L PET	304/7	304/7	304/7	304/7	256/7	256/7	256/7
Loading capacity 0.33L can/facings 0.33L can	608/7	608/7	608/7	608/7	512/7	512/7	512/7
Shelf loading	45 kg	45 kg	45 kg	45 kg	45 kg	45 kg	45 kg
Handle	Heavy-duty aluminium handle	Heavy-duty aluminium handle	Heavy-duty aluminium handle	Heavy-duty aluminium handle	ergonomic slimline handle	ergonomic slimline handle	ergonomic slimline handle
Lock	fitted	fitted	can be retrofitted	fitted	fitted	fitted	fitted
Self-closing door	yes	yes	yes	yes			
Door hinges	right, reversible on site	right, reversible on site	right, reversible on site	right, reversible on site	right, reversible on site	right, reversible on site	right, reversible on site
Gross/net weight	94/85.6 kg	93/88 kg	93/86 kg	91/85 kg	86/79 kg	73/68 kg	85/78 kg
Also available in white as					FKDv 4213		
Accessories							
Shelf, plastic-coated			7113267	7113267		7113267	7113267
Shelf, clear-coated	7112585	7112585			7113269		
Base grid	7113265	7113265	7113265	7113265	7113265	7113265	7113265
Wooden grid	7114000	7114000	7114000	7114000	7114000	7114000	7114000
Perforated shelf cover	7746179	7746179	7746179	7746179	7746179	7746179	7746179
Scanner rail	7435063	7435063	7435063	7435063	7435063	7435063	7435063
Gravity feed shelf on telescopic runners	9007659	9007659	9007659	9007659	9007659	9007659	9007659
Gravity feed shelf without runners	9007045	9007045	9007045	9007045	9007045	9007045	9007045
Protection bracket	7790671	7790671	7790671	7790671	7790603	7790603	7790603
Castors for the protection bracket	7790761	7790761	7790761	7790761	7790761	7790761	7790761
Lock			9590067		on request	on request	on request
Side-by-Side set	9902462	9902462				9902275	9902275

everage

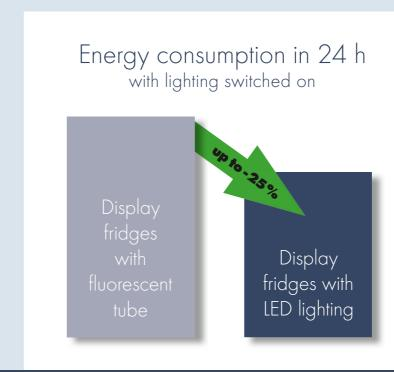
Quality right down to the smallest detail

Liebherr glass door fridges provide ideal conditions for presenting beverages effectively and for stimulating fast impulse buying: energy-efficient interior lighting and attractive glass doors attract attention to products in a visually fresh manner. The glass door appliances also impress with their professional performance that is typical of all Liebherr models with fan-assisted cooling: products are quickly chilled to the desired serving temperature throughout the interior.



Perfect product presentation.

Liebherr glass door fridges are equipped with innovative LED lighting technology. Combined with special light covers, it ensures exceptionally uniform and bright yet energy-saving illumination of the products. The glass doors are tested to perform well in the most difficult humidity conditions.




Optimum energy efficiency, low operating costs.

All display coolers are fitted with LED lighting. The use of highly efficient LED lighting reduces the total energy consumption by 13 to 25 percent with the lighting switched on compared to similar models with fluorescent tubes. That lowers operating costs significantly – and the higher price of LED lighting pays itself off in a very short time.



Forced air cooling system.

Fan-assisted cooling system ensures that products are chilled quickly and that the temperature is distributed evenly even throughout the interior. The automatic fan cut-out switch minimises the loss of cold air when the door is open.



Ergonomic slimline door handle.

The sturdy slimline door handle is designed for intensive use. It is ergonomically positioned and easy to clean.



Reliable solution for maximum capacity.

The adjustable wire shelves have an extremely high loading capacity of up to 60 kg. They allow variable use of the interior – for all bottle sizes and packages.



Digital temperature display.

The digital temperature display on the FKvsl models tells the user the exact internal temperature and is easy to read from the outside at a glance.









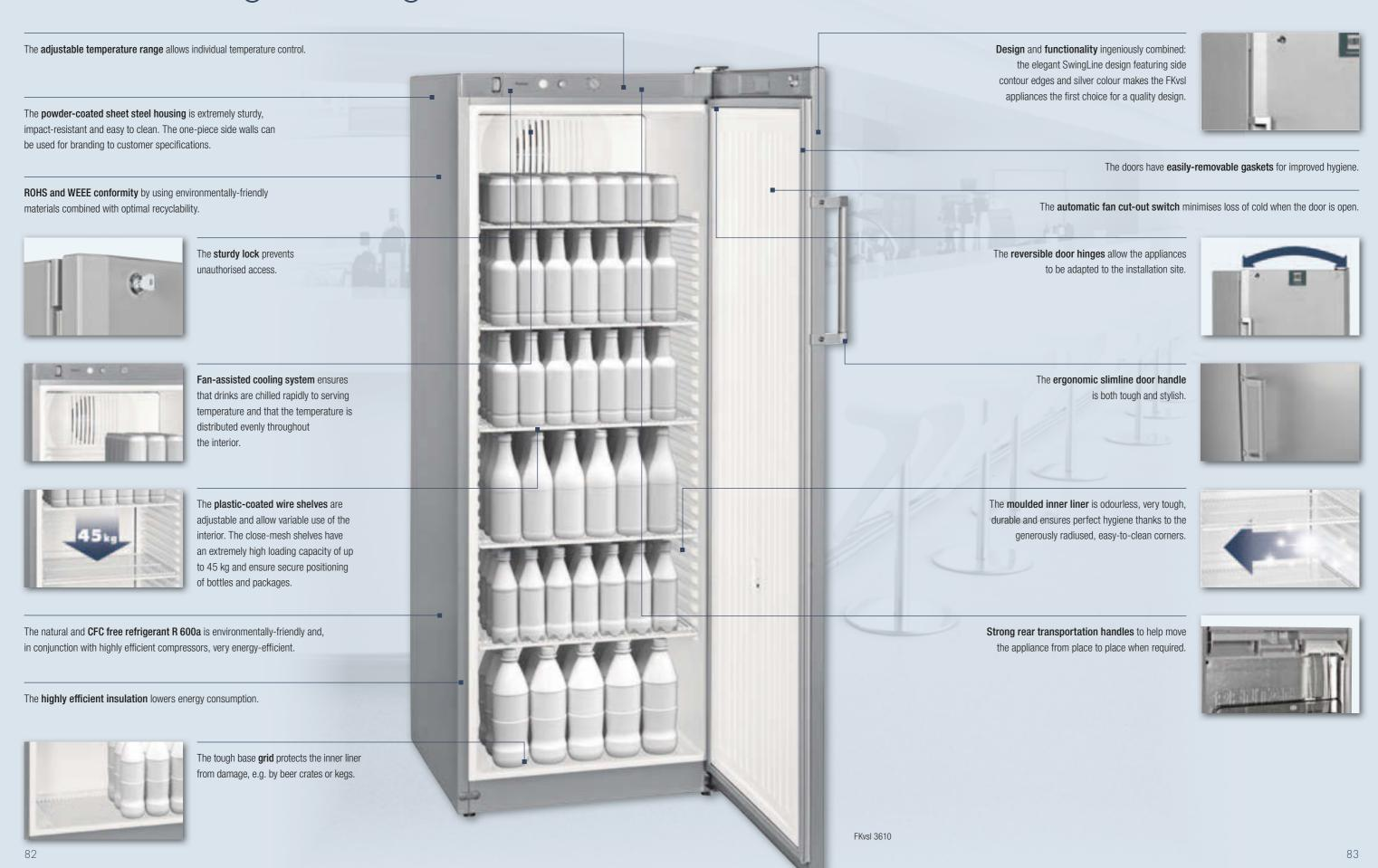
Fridges with glass doors and fan-assisted cooling, silver exterior	FKvsl 5413 Premium	FKvsl 4113 Premium	FKvsl 3613 Premium	FKvsl 2613 Premium	LED
Total gross/net capacity	572/536 litre	378/359 litre	348/320 litre	250/229 litre	
Exterior dimensions in mm (w/d/h)	750/730/1640	600/610/1800	600/610/1640	600/610/1250	
Interior dimensions in mm (w/d/h)	600/560/1452	470/440/1612	470/440/1452	470/440/1062	
Energy consumption in 365 days ¹	498 kWh	421 kWh	448 kWh	376 kWh	
Ambient temperature range	+10 °C to +38 °C				
Refrigerant	R 600a	R 600a	R 600a	R 600a	
Sound power level	48 dB(A)	48 dB(A)	48 dB(A)	48 dB(A)	
Connection rating	1.5 A/200 W	1.5 A/170 W	1.5 A/160 W	1.0 A/150 W	
Frequency/voltage	50 Hz/220-240V~	50 Hz/220-240V~	50 Hz/220-240V~	50 Hz/220-240V~	
Cooling system	forced-air	forced-air	forced-air	forced-air	
Defrost	automatic	automatic	automatic	automatic	
Temperature range	+1 °C to +15 °C				
External cabinet finish	steel/silver	steel/silver	steel/silver	steel/silver	
Door material	glass door	glass door	glass door	glass door	
Internal liner material	commercial grade moulded polystyrol				
Type of control	analogue control	analogue control	analogue control	analogue control	
Temperature display	external digital	external digital	external digital	external digital	
Interior light	LED lighting, with separate switch				
Adjustable shelves	5	5	5	4	
Shelf material	wire shelves plastic-coated	wire shelves plastic-coated	wire shelves plastic-coated	wire shelves plastic-coated	
Loading capacity 0.5L PET	426	256	210	164	
Loading capacity 0.33L can	788	512	466	328	
Shelf loading	60 kg	45 kg	45 kg	45 kg	
Handle	ergonomic slimline handle	ergonomic slimline handle	ergonomic slimline handle	ergonomic slimline handle	
Lock	fitted	fitted	fitted	fitted	
Self-closing door	yes	yes	yes	yes	
Door hinges	right, reversible on site				
Gross/net weight	99/93 kg	84/78 kg	79/73 kg	64/60 kg	
Accessories					
Shelf, plastic-coated	7113409	7113413	7113413	7113413	
Clear-coated wire shelf	7112449	7112537	7112537	7112537	
Base grid	7113265	7113265	7113265	7113265	
Castor base	9086381		9086321	9086321	
Protection bracket	7790739	7790747	7790773		
Castors for the protection bracket	7790761	7790761	7790761		
Adjustable legs	9590229		9590231	9590231	
Scanner rail		7435063	7435063	7435063	
Gravity feed shelf for bottles		9007659	9007659	9007659	
Display fixture (beverages)		9600457	9600457	9600457	



Fridges with glass doors and fan-assisted cooling	FKv 5443	LED	FKv 4143	LED	FKv 4143 version 744	LED	FKv 3643 version 744	LED	FKv 2643	LEC
Total gross/net capacity	572/536 litre		388/359 litre		388/359 litre		348/320 litre		250/229 litre	
Exterior dimensions in mm (w/d/h)	750/730/1640		600/610/1800		600/610/1800		600/610/1640		600/610/1250	
Interior dimensions in mm (w/d/h)	600/560/1452		470/440/1612		470/440/1612		470/440/1452		470/440/1062	
Energy consumption in 365 days ¹	498 kWh		451 kWh		451 kWh		426 kWh		376 kWh	
Ambient temperature range	+10 °C to +38 °C		+10 °C to +38 °C		+10 °C to +38 °C		+10 °C to +38 °C		+10 °C to +38 °C	
Refrigerant	R 600a		R 600a		R 600a		R 600a		R 600a	
Sound power level	48 dB(A)		48 dB(A)		48 dB(A)		48 dB(A)		48 dB(A)	
Connection rating	1.5 A/200 W		1.5 A/170 W		1.5 A/170 W		1.5 A/160 W		1.0 A/150 W	
Frequency/voltage	50 Hz/220-240V~		50 Hz/220-240V~		50 Hz/220-240V~		50 Hz/220-240V~		50 Hz/220-240V~	
Cooling system	forced-air		forced-air		forced-air		forced-air		forced-air	
Defrost	automatic		automatic		automatic		automatic		automatic	
Temperature range	+1 °C to +15 °C		+1 °C to +15 °C		+1 °C to +15 °C		+1 °C to +15 °C		+1 °C to +15 °C	
External cabinet finish	steel/white		steel/white		steel/black		steel/black		steel/white	
Door material	glass door		glass door		glass door		glass door		glass door	
Internal liner material	commercial grade moulded polystyrol		commercial grade moulded polystyrol		moulded polystyrol (silver)		moulded polystyrol (silver)		commercial grade moulded polystyrol	
Type of control	analogue control		analogue control		analogue control		analogue control		analogue control	
Temperature display	external digital		external digital		external digital		external digital		external digital	
Interior light	LED lighting, with separate switch		LED lighting, with separate switch		LED lighting, with separate switch		LED lighting, with separate switch		LED lighting, with separate switch	
Adjustable shelves	4		5		5		4		3	
Shelf material	wire shelves plastic-coated		wire shelves plastic-coated		clear-coated wire shelves		clear-coated wire shelves		wire shelves plastic-coated	
Loading capacity 0.5L PET	426		260		260		214		164	
Loading capacity 0.33L can	788		512		512		466		328	
Shelf loading	60 kg		45 kg		45 kg		45 kg		45 kg	
Handle	ergonomic slimline handle		ergonomic slimline handle		ergonomic slimline handle		ergonomic slimline handle		ergonomic slimline handle	
Lock	fitted		fitted		fitted		fitted		fitted	
Door hinges	right, reversible on site		right, reversible on site		right, reversible on site		right, reversible on site		right, reversible on site	
Gross/net weight	94/87 kg		81/75 kg		81 / 76 kg		74/69 kg		61/57 kg	
Also available in white as							FKv 3643			
Accessories										
Shelf, plastic-coated	7113409		7113413		7113413		7113413		7113413	
Clear-coated wire shelf	7112449		7112537		7112537		7112537		7112537	
Base grid	7113265		7113265		7113265		7113265		7113265	
Castor base	9086365								9086323	
Scanner rail			7435063		7435063		7435063		7435063	
Protection bracket	7790739		7790747		7790747		7790773			
Castors for the protection bracket	7790761		7790761		7790761		7790761			
Adjustable legs	9590229						9590231		9590231	
Gravity feed shelf for bottles			9007659		9007659		9007659		9007659	
Lock	on request		on request		on request		on request		on request	

verddes

The advantages at a glance



/Product

Quality right down to the smallest detail

Optimised refrigeration components and increased insulation for lower energy consumption, thus contributing to lower operating costs. The high-performance fan-assisted cooling system rapidly cools down products to serving temperature and maintains temperature throughout the interior. And thanks to the seamless inner liner, the appliances are easy to clean and enable perfect hygiene.



Extremely sturdy – for professional applications.

Liebherr fridges are specially designed for intensive use in commercial applications: high-quality materials and careful production make them reliable and durable even in heavy-duty conditions. All components are rigorously checked in practical tests. The electronic and refrigeration components are well balanced for maximum reliability. Thus the appliances ensure performance and efficiency day after day.



Forced-air cooling system.

The high-performance fan-assisted cooling system rapidly cools down products. Adjustable wire shelves provide maximum flexibility, e.g. when storing bottles and packages of various sizes.



Product safety.

The sturdy lock prevents unauthorised access, so your products are always protected.

UKS 3600 FKv 3640

Excellent energy efficiency.

Thanks to the highly efficient compressors and precision control system, Liebherr solid door appliances are very energy-efficient. The extra and highly effective insulation, in conjunction with the environmentally-friendly and highly efficient CFC free refrigerant R 600a, ensures reduced power consumption, resulting in outstanding eco-friendliness and low power and operating costs.



Large volume - easy care.

Thanks to the base grid, the appliance inner base can be used for heavy products such as beverage crates or kegs. The moulded, seamless inner liner is odourless, very tough, durable and enables perfect hygiene thanks to the generously radiused, easy-to-clean corners.



High mobility.

No more strenuous lifting and carrying: two handles foamed in on the rear of the appliance as well as rear rollers on the appliance base make it easy to move the appliances for short distances.







Fridges with solid doors and fan-assisted cooling	FKvsl 5410 Premium	FKvsl 3610 Premium	FKvsl 2610 Premium
will solid door and rail assisted econing			
Total gross/net capacity	554/520 litre	333/307 litre	240/221 litre
Exterior dimensions in mm (w/d/h)	750/730/1640	600/610/1640	600/610/1250
Interior dimensions in mm (w/d/h)	600/560/1452	470/440/1452	470/440/1062
Energy consumption in 365 days	359 kWh	346 kWh	287 kWh
Ambient temperature range	+10 °C to +43 °C	+10 °C to +43 °C	+10 °C to +43 °C
Refrigerant	R 600a	R 600a	R 600a
Sound power level	48 dB(A)	48 dB(A)	48 dB(A)
Connection rating	1.5 A/150 W	1.5 A/130 W	1.0 A/120 W
Frequency/voltage	50 Hz/220-240V~	50 Hz/220-240V~	50 Hz/220-240V~
Cooling system	forced-air	forced-air	forced-air
Defrost	automatic	automatic	automatic
Temperature range	+1 °C to +15 °C	+1 °C to +15 °C	+1 °C to +15 °C
External cabinet finish	steel/silver	steel/silver	steel/silver
Door material	steel	steel	steel
Internal liner material	commercial grade moulded polystyrol	commercial grade moulded polystyrol	commercial grade moulded polystyrol
Type of control	analogue control	analogue control	analogue control
Temperature display	external digital	external digital	external digital
Adjustable shelves	5	5	4
Shelf material	wire shelves plastic-coated	wire shelves plastic-coated	wire shelves plastic-coated
Loading capacity 0.5L PET	426	210	164
Loading capacity 0.33L can	788	466	328
Shelf loading	60 kg	45 kg	45 kg
Handle	ergonomic slimline handle	ergonomic slimline handle	ergonomic slimline handle
Lock	fitted	fitted	fitted
Self-closing door	yes	yes	yes
Door hinges	right, reversible on site	right, reversible on site	right, reversible on site
Gross/net weight	78/72 kg	61/56 kg	51/46 kg
ū		·	
Accessories			
Shelf, plastic-coated	7113409	7113413	7113413
Clear-coated wire shelf	7112449	7112537	7112537
Base grid	7113265	7113265	7113265
Castor base	9086381	9086321	9086321
Protection bracket	7790739	7790773	
Castors for the protection bracket	7790761	7790761	
Display fixture (beverages)		9600457	9600457
Adjustable legs	9590229	9590231	9590231
Scanner rail		7435063	7435063
Gravity feed shelf for bottles		9007659	9007659







Fridges with solid doors and fan-assisted cooling	FKv 5440	FKv 4140	FKv 3640	FKv 2640
Total gross/net capacity	554/520 litre	373/346 litre	333/307 litre	240/221 litre
Exterior dimensions in mm (w/d/h)	750/730/1640	600/610/1800	600/610/1640	600/610/1250
Interior dimensions in mm (w/d/h)	600/560/1452	470/440/1612	470/440/1452	470/440/1062
Energy consumption in 365 days	359 kWh	312 kWh	302 kWh	287 kWh
Ambient temperature range	+10 °C to +43 °C			
Refrigerant	R 600a	R 600a	R 600a	R 600a
Sound power level	48 dB(A)	48 dB(A)	48 dB(A)	48 dB(A)
Connection rating	1.5 A/150 W	1.5 A/160 W	1.5 A/130 W	1.0 A/120 W
Frequency/voltage	50 Hz/220-240V~	50 Hz/220-240V~	50 Hz/220-240V~	50 Hz/220-240V~
Cooling system	forced-air	forced-air	forced-air	forced-air
Defrost	automatic	automatic	automatic	automatic
Temperature range	+1 °C to +15 °C			
External cabinet finish	steel/white	steel/white	steel/white	steel/white
Door material	steel	steel	steel	steel
Internal liner material	commercial grade moulded polystyrol			
Type of control	analogue control	analogue control	analogue control	analogue control
Temperature display	external digital	external digital	external digital	external digital
Adjustable shelves	4	5	4	3
Shelf material	wire shelves plastic-coated	wire shelves plastic-coated	wire shelves plastic-coated	wire shelves plastic-coated
Loading capacity 0.5L PET	426	256	210	164
Loading capacity 0.32L can	788	512	466	328
Shelf loading	60 kg	45 kg	45 kg	45 kg
Handle	ergonomic slimline handle	ergonomic slimline handle	ergonomic slimline handle	ergonomic slimline handle
Lock	fitted	fitted	fitted	fitted
Door hinges	right, reversible on site			
Gross/net weight	76/70 kg	70/64 kg	59/54 kg	49/45 kg
CHOSS/ HET WEIGHT	70/70 kg	70704 kg	337 04 kg	407 40 kg
Accessories				
Shelf, plastic-coated	7113409	7113413	7113413	7113413
Clear-coated wire shelf	7112449	7112537	7112537	7112537
Base grid	7113265	7113265	7113265	7113265
Castor base	9086365	7110200	9086323	9086323
Scanner rail	500000	7435063	7435063	7435063
Protection bracket	7790739	7790747	7790773	1700000
Castors for the protection bracket	7790739	7790761	7790773	
Adjustable legs	9590229	7730701	9590231	9590231
Gravity feed shelf for bottles	5050225	9007659	9007659	9007659
Gravity 1000 Short for Dotties		3007003	3001000	3001000

Quality right down to the smallest detail

An attractive eye-catcher and efficient fridge in one, Liebherr countertop fridges always put your products in the centre of attention. Thanks to the forced-air cooling system, drinks are chilled quickly to serving temperature, and the temperature is distributed evenly throughout the interior. Height-adjustable shelves enable individual adaptation to different packaging types or products. The high-insulating glass doors ensure product visibility with sales appeal.



Glass door with stainless steel frame.

The stainless steel appliance FKv 503 features a glass door with a stainless steel frame – a material combination with a very high quality appeal. The FKv 503 is designed to make a high-quality impression without excessive branding. The stainless steel exterior finish is highly polished with an anti-fingerprint coating. With minimal attention the unit remains looking in pristine condition. It is also extremely quiet making it ideal for a wide range of applications including e.g. meeting rooms or VIP hospitality.



Vertical LED interior light.

Ideal for the attractive product presentation. The LED light column is integrated in the side wall BCv 1103 and ensures attractive illumination. The focus is therefore always on the products.






Counter-top fridges	FKv 503 Premium	BCv 1103
with fan-assisted cooling		
Total gross/net capacity	45/42 litre	115/84 litre
Exterior dimensions in mm (w/d/h)	425/450/612	497/548/830
Interior dimensions in mm (w/d/h)	338/270/516	417/391/651
Energy consumption in 365 days ¹	279 kWh	510 kWh
Ambient temperature range	+10 °C to +38 °C	+10 °C to +32 °C
Refrigerant	R 600a	R 600a
Sound power level	39 dB(A)	49 dB(A)
Connection rating	1.0 A/130 W	1.0 A/140 W
Frequency/voltage	50 Hz/220-240V~	50 Hz/200-240V~
Cooling system	forced-air	forced-air
Defrost	automatic	manual
Temperature range	+2 °C to +12 °C	+2°C to +12°C
External cabinet finish	stainless steel	steel/silver
Door material	glass door	glass door
Internal liner material	commercial grade moulded polystyrol	steel
Type of control	analogue control	analogue control
Interior light	LED horizontal lighting, with separate switch and	LED light column on right
	adjustable	
Adjustable shelves	2	2
Shelf material	clear-coated wire shelves	wire shelves plastic-coated
Loading capacity 0.5L PET	27	51
Loading capacity 0.33L can	60	147
Shelf loading	30 kg	30 kg
Handle		recessed grip
Lock	fitted	fitted
Self-closing door		yes
Door hinges	right hand hinged, not reversible	right, reversible on site
Gross/net weight	34/31 kg	43.2/40.7 kg
Accessories		
Shelf, plastic-coated		7113031
Scanner rail		7444050
Set of connection elements, left		9875023
Set of connection elements, right		9875025

1 Measured with light switched off

The advantages at a glance



Quality right down to the smallest detail

Liebherr beverage chest coolers are optimally equipped for continuous operation in professional applications. Reliable performance and efficiency are ensured by the durable, quiet compressor and highly effective insulation. The sturdy sliding glass lids seal tightly even during intensive use, prevent temperature loss and provide a clear view of the products. The fully adjustable temperature control ensures that temperatures are maintained at a constant level between +2 °C and +15 °C. Thanks to the tough steel top frame and aluminium inner liner, the chest coolers are impact-resistant and easy to clean.



Sturdy sliding glass lid.

The sliding glass lids on the MRHsc 2862 model are made of toughened, single-pane safety glass and enable high-impact product presentation due to the slim yet very strong top frame construction.



Sturdy swivel castors.

Sturdy swivel castors enable easy repositioning.

The MRHsc models have tough 50 mm non-marking castors.



Chest coolers	MRHsc 2862	MRHsc 2852
Total gross/net capacity	275/222 litre	275/222 litre
Exterior dimensions in mm (w/d/h)	1045/680/825 920/535/523	1045/680/825 920/535/523
Interior dimensions in mm (w/d/h)	920/333/323 187 kWh	134 kWh
Energy consumption in 365 days Ambient temperature range	+10°C to +30°C	+10 °C to +30 °C
	R 290	R 290
Refrigerant		
Sound power level	42 dB(A)	42 dB(A)
Connection rating	1.5 A/90 W	1.5 A/90 W
Frequency/voltage	50 Hz/220 – 240V~	50 Hz/220 – 240V~
Cooling system	static	static
Defrost	manual	manual
Temperature range	+2 °C to +15 °C	+2 °C to +15 °C
External cabinet finish	steel/white	steel/white
Lid material	glass slide lid	aluminium sliding lid
Frame colour	grey	grey
Internal liner material	aluminium	aluminium
Type of control	analogue control	analogue control
Number of baskets	0	0
Number of baskets, max	4	4
Castors	swivel castors	swivel castors
Lock	can be retrofitted	can be retrofitted
Gross/net weight	61.9/54.4 kg	61.9/54.4 kg
Accessories		
Cylinder lock for foamed lid		7042835
Cylinder lock for glass sliding lid	7043660	
Basket large (270 mm)	7111081	7111081
Basket small (210 mm)	7111079	7111079
External thermostat dial	on request	on request

Verddes

Section: Fridges with glass doors and solid doors

Side-by-Side set

The Side-by-Side set enables the simple conversion of two display fridges into one 120 cm-wide double-door fridge-freezer. The continuous display across both appliances ensures perfect brand presentation.



Display fixture (beverages)

The retrofittable illuminated display for the 60 cm-wide FKvsl models ensures a high level of attention for the appliance and its contents. The design of a display field can be adapted easily to individual requirements.



Wire shelf

The shelves are coated with abrasion-resistant plastic and have a loading capacity of up to 45 kg (applies to 60 cm wide appliances) or 60 kg (applies to 75 cm wide appliances). The base grid protects the inner liner and allows use of the cabinet foor space for storage, even for kegs.



Perforated shelf cover

The tough wire shelves in combination with the additional perforated shelf covers provide optimum stability, particularly for slim items. The perforated shelves are highly durable and optimally designed for storing drinks.



Protection bracket / Castors for protection bracket

The sturdy protection bracket protects the condenser on the rear of the appliance and the underside of the appliance optimally against impacts during transportation of (larger) FKv(sl) models. Ideal for use when transporting appliances by lorry. / To facilitate transport, two sturdy castors can be mounted directly on the protection bracket on the rear, thus allowing the appliance also to be easily moved as with a sack barrow.



Scanner rail

Price tags and scan codes can easily be displayed using the practical scanner rail. Easy to attach to the front of the grid shelves!

The scanner rail inserts can also be used for branding purposes where several brands are on display.



Adjustable feet / Castor base

The robust adjustable feet with a height of 105-150 mm provide adequate ground clearance and make it easy and convenient to clean under the appliance. The heavy-duty castor base, with an overall height of 125 mm, makes it easier to move fridges from place to place frequently. Its high-quality manufacture and quality guarantee long service life.



Wooden shelf

The heavy-duty wooden shelf made from copper beech is optimally designed for the safe storage of bottles. It gives the interior a high-quality character and, in addition to providing a clear view, it also provides easy access to the bottles.



Set of connection elements

Countertop fridges and freezers can be placed on top of one another so as to make the best use of the available space.



Gravity feed shelf for bottles

On the practical gravity feed shelf, the 0.5 litre bottles are always to hand at the front. The gravity feed shelf can be drawn out on telescopic rails to replenish supplies.



Lock

The appliances are equipped with locks as (except FKDv 4513). Several appliances can be locked with one key. Additional lock barrels with up to ten locks and keys are available for the models FKDv 42.. and FKv ..43. The FKDv 4513 does not have a lock as standard. A retrofit lock option is available.

Section: Chest coolers

Cylinder lock for foamed lid/Cylinder lock for glass sliding lid

A lid lock can be installed on all models to secure the contents of the chest appliance. Cylinder lock for foamed lid suitable for MRHsc 2852. Cylinder lock for glass sliding lid suitable for MRHsc 2862.



Hanging baskets

Hanging baskets allow goods to be presented clearly.



External control button

In MRHsc chest coolers, the external control button makes it easier to access the thermostat and adjust the temperature. It is available in six different colours.





Increase awareness of your brand

Liebherr offers many individual and impressive branding options for freezers. You can choose between various methods and different models. Upon request we can develop customised appliance concepts to meet your specific brand requirements.



Customised vinyls

Depending on the quantity and motif, the desired brand is applied on a suitable vinyl sticker, usually PC film, in a screen printing or digital printing process. Vinyl stickers can be applied by Liebherr in the factory.

Display/side wall/door colours

Customised colour design enables eye-catching presentation of your brand and extremely attractive product display. Different materials and effects can be used to individually design the side walls, the door frames, the handle, the base compartment, the display frame and the inner liner according to customer specifications.



LED logo

An individual motif can be engraved and illuminated with LEDs between the two panes of glass door. The effect is impressive - the motif is showed off brilliantly.



Customised colour design

Customised colour design enables eye-catching presentation of your brand and extremely attractive product display. Different materials and effects can be used to individually design the side walls, the door frames, the handle, the base compartment, the display frame and the inner liner according to customer specifications.






3D-Branding

3D branding gives an appliance extraordinary visual appeal and opens up new opportunities for creatively using images and logos in advertising graphics. Using innovative 3D lenticular printing technology high-quality stickers are created which have fascinating optical effects. In addition, we can apply different printing levels and layers to glass door surfaces to create a 3D effect when combined with the right backlighting. 3D branding transforms any appliance into a stunning, unique, head-turning feature that is sure to encourage impulse buying.

מים מים

The advantages at a glance



lce creo

Quality right down to the smallest detail

Liebherr chest freezers are specially designed to meet extreme requirements and withstand high stress in professional applications. Sturdy materials, high-quality refrigeration components and quality workmanship guarantee long life. High-

impact product presentation in the chest freezers is ensured by sturdy baskets and sliding glass lids which provide a clear view. In the wide range of sales chest freezers, you will find the right appliance with suitable features for every requirement.



Smooth-running sliding glass lid.

The curved sliding glass lids on the EFI chests are made of toughened, single-pane safety glass. The lid halves are easy to move thanks to profiled seals and the plastic frame heated by hot gas from the compressor.



Insulated sliding lid.

The solid lids are extremely robust thanks to the composite aluminium and rigid PVC cover. The top is protected with a scratch-resistant aluminium worktop. Insulated sliding foam lid is available as an alternate option to the flat sliding glass lids. A lid lock is available as an accessory.



Maximised total display area.

The slim yet highly durable plastic and aluminium frame provides the greatest possible surface area for displaying merchandise. This means that customers have the best possible view of the freezer's contents and product presentation is optimised.



Stability and design.

Combining plastic parts at the side with connecting aluminium profiles, the cover frame of the EFI and EFE models are very attractive in appearance. The steel inner liner with rounded corners is easy to clean, rust-free and scratch-resistant. Thanks to the steel material, it possesses outstanding thermal conductivity.



High-impact product presentation.

EFI / EFE chest freezers are fitted with a LED interior light that can be switched on separately. The glare-free light is horizontally integrated into the front of the inner liner. Sturdy baskets are available in different sizes for impulse and bulk ice-cream. They can be flexibly arranged to ensure optimum use of the interior. Practical partitions for this purpose are available as an accessory.



Glass canopy.

The robust glass fixture made from toughened safety glass protects ice cream from contamination when selling and helps to ensure goods are presented in an attractive manner. The extra deep front of the glass fixture ensures excellent visibility of products and means that customers always have a good view of the wares presented from a range of different angles. The LED interior lights in appliances EFI 3553 and EFI 4853 also contribute to this. Wafer holders, serviettes and any other of the typical ice cream accessories can be conveniently placed on the fl at shelf area. (Only accessories)



Quieter thanks to outer skin condenser.

Thanks to the foamed in outer skin condenser, the ice-cream chest freezers are virtually maintenance-free — and the housing is easy to clean. In addition, condensation water does not form on the outside.



Sturdy swivel castors.

Swivel castors make transport easier especially when the chest appliances have to be moved frequently. All EFE / EFI models are equipped with high-quality non-marking polyurethane 50-mm swivel castors.







Impulse sales chest freezers	EFI 5653	EFI 4853	EFI 4453
Tatal awass / nat assasitu	FF0 / 400 libra	400 /050 Piers	417 / 000 Phys
Total gross/net capacity	558/408 litre	488/356 litre	417/303 litre
Exterior dimensions in mm (w/d/h)	1885/680/825	1681/691/825	1465/680/825
Interior dimensions in mm (w/d/h)	1760/535/490 1.03	1535/525/656 0.91	1340/535/490 0.79
Total display area in m ² (TDA)	1206 kWh		
Energy consumption in 365 days ¹		987 kWh +10 °C to +35 °C	765 kWh +10 °C to +35 °C
Ambient temperature range	+10 °C to +35 °C		
Refrigerant Sound power level	R 290	R 290	R 290
Sound power level	52 dB(A)	52 dB(A)	52 dB(A)
Connection rating	2.5 A/333 W	2.5 A/310 W	2.5 A/222 W
Frequency/voltage	50 Hz/220-240V~	50 Hz/220-240V~	50 Hz/220 – 240V~
Cooling system	static	static	static
Defrost	manual	manual	manual
Temperature range	−10 °C to −24 °C	−10 °C to −24 °C	−10 °C to −24 °C
Lid material	curved glass slide-lid	curved glass slide-lid	curved glass slide-lid
External cabinet finish	steel/white	steel/white	steel/white
Internal liner material	steel	steel	steel
Frame colour	grey	grey	grey
Type of control	analogue control	analogue control	analogue control
Temperature display	internal analogue	internal analogue	internal analogue
Interior light	LED	LED	LED
Number of baskets	8	7	6
Number of baskets, max (see picture)	8	7	6
Castors	swivel castors	swivel castors	swivel castors
Lock	can be retrofitted	can be retrofitted	can be retrofitted
Insulation	60 mm	70 mm	60 mm
Water drain	yes	yes	yes
Gross/net weight	90.9/80.7 kg	89.5/80 kg	76.6/67.7 kg
Also available without interior light as	EFI 5603	EFI 4803	EFI 4403
Accessories			
Basket 270 mm	7111009	7111009	7111009
Basket 210 mm	7111039	7111039	7111039
Partition grid 270 mm/High grid	7111031	7111031	7111031
Partition grid 210 mm/High grid	7111784	7111784	7111784
Partition grid 270 mm/Low grid	7111033	7111033	7111033
Partition grid 210 mm/Low grid	7111787	7111787	7111787
Rubber bumpers, grey	7266707	7266707	7266707
Cylinder lock for glass sliding lid	7043660	7043660	7043660
Glass canopy		9809162	
Scoop ice cream containers	on request	on request	on request
Baskets for scoop ice cream containers	on request	on request	on request
External thermostat dial	on request	on request	on request







Impulse sales chest freezers	EFI 3553	LED	EFI 2853	LED	EFI 2153	LED	EFI 1453	LE
Total gross/net capacity	347/250 litre		276/197 litre		206/145 litre		135/91 litre	
Exterior dimensions in mm (w/d/h)	1255/680/825		1045/680/825		835/680/825		625/680/825	
Interior dimensions in mm (w/d/h)	1130/535/656		920/535/490		710/535/656		500/535/490	
Total display area in m² (TDA)	0.67		0.54		0.42		0.30	
Energy consumption in 365 days ¹	726 kWh		594 kWh		471 kWh		402 kWh	
Ambient temperature range	+10 °C to +35 °C		+10 °C to +35 °C		+10 °C to +35 °C		+10 °C to +35 °C	
Refrigerant	R 290		R 290		R 290		R 600a	
Sound power level	52 dB(A)		42 dB(A)		42 dB(A)		42 dB(A)	
Connection rating	1.5 A/213 W		1.5 A/185 W		1.5 A/171 W		1.5 A/137 W	
Frequency/voltage	50 Hz/220-240V~		50 Hz/220-240V~		50 Hz/220-240V~		50 Hz/220-240V~	
Cooling system	static		static		static		static	
Defrost	manual		manual		manual		manual	
Temperature range	−10 °C to −24 °C		-10 °C to -24 °C		−10 °C to −24 °C		−10 °C to −24 °C	
Lid material	curved glass slide-lid		curved glass slide-lid		curved glass slide-lid		curved glass slide-lid	
External cabinet finish	steel/white		steel/white		steel/white		steel/white	
Internal liner material	steel		steel		steel		steel	
Frame colour	grey		grey		grey		grey	
Type of control	analogue control		analogue control		analogue control		analogue control	
Temperature display	internal analogue		internal analogue		internal analogue		internal analogue	
Interior light	LED		LED		LED LED		LED	
Number of baskets	5		1		3		2	
Number of baskets, max (see picture)	5		4		3		2	
Castors	swivel castors		swivel castors		swivel castors		swivel castors	
Lock	can be retrofitted		can be retrofitted		can be retrofitted		can be retrofitted	
Insulation	60 mm		60 mm		60 mm		60 mm	
Water drain	yes		yes 61.2752.8 kg		yes 54.2747.5 kg		yes 47.4.441.6 kg	
Gross/net weight	68.6/60.4 kg		61.3/53.8 kg		54.2/47.5 kg		47.4/41.6 kg	
Also available without interior light as	EFI 3503		EFI 2803		EFI 2103		EFI 1403	
Accessories								
Basket 270 mm	7111009		7111009		7111009		7111009	
Basket 210 mm	7111039		7111039		7111039		7111039	
Partition grid 270 mm/ High grid	7111031		7111033		7111031		7111031	
Partition grid 210 mm/ High grid	7111784		7111784		7111784		7111784	
Partition grid 270 mm/ Low grid	7111033		7111033		7111033		7111033	
Partition grid 210 mm/ Low grid	7111787		7111787		7111787		7111787	
Rubber bumpers, grey	7266707		7266707		7266707		711767	
Cylinder lock for glass sliding lid	7043660		7043660		7043660		7200707	
Glass canopy	9809160		7043000		1043000		7040000	
Scoop ice cream containers			on request		on request		on request	
•	on request		on request		on request		on request	
Baskets for scoop ice cream containers	on request		on request		on request		on request	
External thermostat dial	on request		on request		on request		on request	



Sales chest freezers	EFE 6052	EFE 5152	EFE 4652	LED EFE 3852	и
Total gross/net capacity	593/457 litre	519/398 litre	444/340 litre	369/280 litre	
Exterior dimensions in mm (w/d/h)	1885/680/825	1675/680/825	1465/680/825	1255/680/825	
Interior dimensions in mm (w/d/h)	1760/535/523	1555/535/585	1340/535/523	1130/535/523	
Total display area in m² (TDA)	1.03	0.91	0.78	0.66	
Energy consumption in 365 days ¹	1112 kWh	910 kWh	751 kWh	620 kWh	
Ambient temperature range	+10 °C to +35 °C	+10 °C to +35 °C	+10 °C to +35 °C	+10°C to +35°C	
Refrigerant	R 290	R 290	R 290	R 290	
Sound power level	52 dB(A)	52 dB(A)	52 dB(A)	52 dB(A)	
Connection rating	2.5 A/306 W	2.5 A/287 W	2.5 A/223 W	1.5 A/218 W	
Frequency/voltage	50 Hz/220-240V~	50 Hz/220-240V~	50 Hz/220-240V~	50 Hz/220-240V~	
Cooling system	static	static	static	static	
Defrost	manual	manual	manual	manual	
Temperature range	−10 °C to −24 °C				
Lid material	sliding glass lid	sliding glass lid	sliding glass lid	sliding glass lid	
External cabinet finish	steel/white	steel/white	steel/white	steel/white	
Internal liner material	steel	steel	steel	steel	
Frame colour	grey	grey	grey	grey	
Type of control	analogue control	analogue control	analogue control	analogue control	
Temperature display	internal analogue	internal analogue	internal analogue	internal analogue	
Interior light	LED	LED	LED	LED	
Number of baskets	0	0	0	0	
Number of baskets, max	8	7	6	5	
Castors	swivel castors	swivel castors	swivel castors	swivel castors	
Lock	can be retrofitted	can be retrofitted	can be retrofitted	can be retrofitted	
Insulation	60 mm	60 mm	60 mm	60 mm	
Water drain	yes	yes	yes	yes	
Gross/net weight	92.5/82.3 kg	89.5/80 kg	78/69.1 kg	69.8/61.6 kg	
Also available without interior light as	EFE 6002	EFE 5102	EFE 4602	EFE 3802	
Accessories					
Basket 270 mm	7111011	7111011	7111011	7111011	
Basket 210 mm	7111041	7111041	7111041	7111041	
Partition grid 270 mm	7111029	7111029	7111029	7111029	
Partition grid 210 mm	7111784	7111784	7111784	7111784	
Rubber bumpers, grey	7266707	7266707	7266707	7266707	
Cylinder lock for glass sliding lid	7043660	7043660	7043660	7043660	
Scoop ice cream containers	on request	on request	on request	on request	
Baskets for scoop ice cream containers	on request	on request	on request	on request	
External thermostat dial	on request	on request	on request	on request	





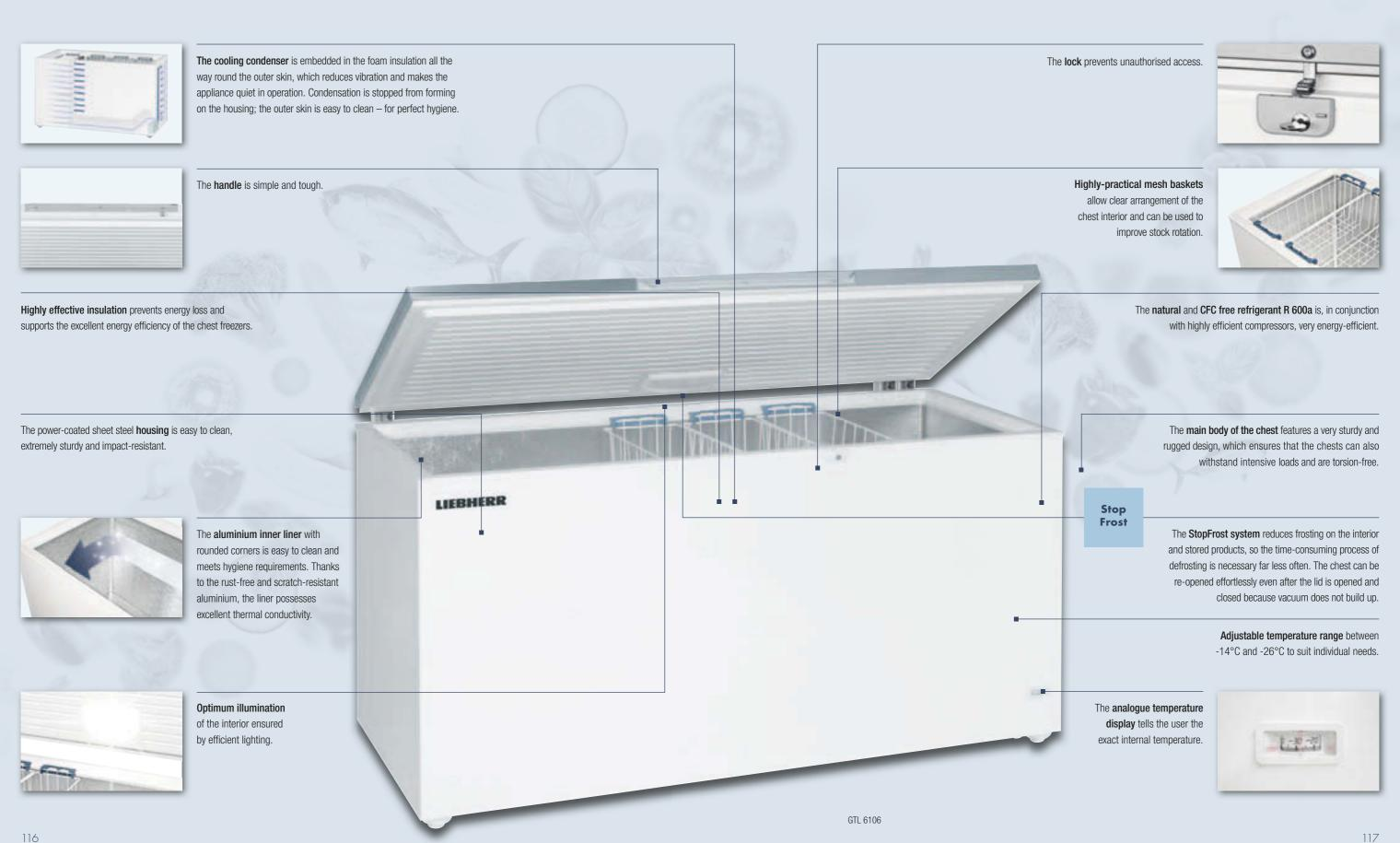


Sales chest freezers	EFE 3052	EFE 225		EFE 1552	LED EF	FE 1152	LED
Total gross/net capacity	294/222 litre	220/163 li		145/105 litre	108	8/84 litre	
Exterior dimensions in mm (w/d/h)	1045/680/825	835/680/		625/680/825		1/481/825	
Interior dimensions in mm (w/d/h)	920/535/523	710/535/		500/535/523		05/315/657	
Total display area in m ² (TDA)	0.54	0.42		0.30	0.1		
Energy consumption in 365 days ¹	529 kWh	422 kWh		370 kWh		24 kWh	
Ambient temperature range	+10 °C to +35 °C	+10 °C to +	5°C	+10°C to +35°C		0°C to +35°C	
Refrigerant	R 290	R 600a		R 600a		600a	
Sound power level	42 dB(A)	42 dB(A)		42 dB(A)		2 dB(A)	
Connection rating	1.5 A/192 W	1.5 A/144		1.5 A/129 W		5 A/123 W	
Frequency/voltage	50 Hz/220-240V~	50 Hz/220		50 Hz/220-240V~) Hz/220-240V~	
Cooling system	static	static		static		atic	
Defrost	manual	manual		manual		anual	
Temperature range	-10 °C to -24 °C	-10 °C to -	4°C	-10 °C to -24 °C		0°C to -24°C	
Lid material	sliding glass lid	sliding glas		sliding glass lid		ding glass lid	
External cabinet finish	steel/white	steel/white		steel/white		eel/white	
Internal liner material	steel	steel		steel	ste		
Frame colour	grey	grey		grey	gre		
Type of control	analogue control	analogue c	rol	analogue control		alogue control	
Temperature display	internal analogue	internal and		internal analogue		ernal analogue	
Interior light	LED	LED		LED	LEI		
Number of baskets	0	0		0	0		
Number of baskets, max	4	3		2	3		
Castors	swivel castors	swivel cast		swivel castors		vivel castors	
Lock	can be retrofitted	can be retr		can be retrofitted		n be retrofitted	
Insulation	60 mm	60 mm		60 mm) mm	
Water drain	yes	yes		yes	yes		
Gross/net weight	62.2/54.7 kg	55.3/48.7		48.7/42.9 kg		8.7/55 kg	
Also available without interior light as	EFE 3002	EFE 2202		EFE 1502		E 1102	
Accessories							
Basket 270 mm	7111011	7111011		7111011			
Basket 210 mm	7111041	7111041		7111041			
Partition grid 270 mm	7111029	7111029		7111029			
Partition grid 210 mm	7111784	7111784		7111784			
Partition grid 195 mm					711	11712	
Basket						12788	
Rubber bumpers, grey	7266707	7266707		7266707		266707	
Cylinder lock for glass sliding lid	7043660	7043660		7043660		143660	
Scoop ice cream containers	on request	on request		on request		request	
Baskets for scoop ice cream containers	on request	on request		on request		request	
External thermostat dial	on request	on request		on request		request	
						·	



Sales chest freezers	EFE 5100	EFE 4600	EFE 3800	EFE 3000	EFE 2200	EFE 1500
Total gross/net capacity	503/449 litre	444/382 litre	369/316 litre	294/251 litre	220/163 litre	145/120 litre
Exterior dimensions in mm (w/d/h)	1675/680/825	1465/680/825	1255/680/825	1045/680/825	835/680/825	625/680/825
Interior dimensions in mm (w/d/h)	1550/535/523	1340/535/523	1130/535/585	920/535/585	710/535/523	500/535/523
Energy consumption in 365 days	796 kWh	621 kWh	377 kWh	360 kWh	422 kWh	370 kWh
Ambient temperature range	+10 °C to +35 °C					
Refrigerant	R 290	R 290	R 290	R 290	R 600a	R 600a
Sound power level	52 dB(A)	52 dB(A)	52 dB(A)	42 dB(A)	42 dB(A)	42 dB(A)
Connection rating	2.5 A/196 W	2.5 A/173 W	1.5 A/157 W	1.5 A/132 W	1.5 A/120 W	1.5 A/119 W
Frequency/voltage	50 Hz/220-240V~					
Cooling system	static	static	static	static	static	static
Defrost	manual	manual	manual	manual	manual	manual
Temperature range	−10 °C to −24 °C					
Lid material	aluminium sliding lid					
External cabinet finish	steel/white	steel/white	steel/white	steel/white	steel/white	steel/white
Internal liner material	steel	steel	steel	steel	steel	steel
Frame colour	grey	grey	grey	grey	grey	grey
Type of control	analogue control	analogue control	analogue control	analogue control	analogue control	analogue control
Temperature display	internal analogue					
Number of baskets	0	0	0	0	0	0
Number of baskets, max	7	6	5	4	3	2
Castors	swivel castors	swivel castors	swivel castors	swivel castors	swivel castors	swivel castors
Lock	can be retrofitted					
Insulation	60 mm					
Water drain	yes	yes	yes	yes	yes	yes
Gross/net weight	89.5/80 kg	77.4/68.5 kg	69.4/61.2 kg	61.9/54.4 kg	66/53 kg	48.7/42.9 kg
Accessories	7444044	744044	7444044	744044	744044	7444044
Basket 270 mm	7111011	7111011	7111011	7111011	7111011	7111011
Basket 210 mm	7111041	7111041	7111041	7111041	7111041	7111041
Partition grid 270 mm	7111029	7111029	7111029	7111029	7111029	7111029
Partition grid 210 mm	7111784	7111784	7111784	7111784	7111784	7111784
Rubber bumpers, grey	7266707	7266707	7266707	7266707	7266707	7266707
Cylinder lock for foamed lid	7042835	7042835	7042835	7042835	7042835	7042835
Scoop ice cream containers	on request					
Baskets for scoop ice cream containers	on request					
External thermostat dial	on request					

The advantages at a glance





Hinged-lid storage chest freezers	GTL 6106 Stop Frost LED	GTL 6105 Stop Frost LED	GTL 4906 Stop Frost LED	GTL 4905 Stop Frost	GTL 3006 Stop Frost LED	GTL 3005
Total gross/net capacity	598/571 litre	598/571 litre	482/460 litre	482/460 litre	297/283 litre	297/283 litre
Exterior dimensions in mm (w/d/h)	1647/776/898	1647/776/907	1372/776/898	1372/776/907	998/725/898	998/725/907
Interior dimensions in mm (w/d/h)	1520/575/702	1520/575/702	1245/575/702	1245/575/702	871/526/702	871/526/702
Energy consumption in 365 days ¹	556 kWh	556 kWh	484 kWh	484 kWh	284 kWh	284 kWh
Ambient temperature range	+10 °C to +40 °C	+10 °C to +40 °C	+10 °C to +40 °C	+10 °C to +40 °C	+10 °C to +40 °C	+10 °C to +40 °C
Refrigerant	R 290	R 290	R 290	R 290	R 600a	R 600a
Sound power level	44 dB(A)	44 dB(A)	42 dB(A)	42 dB(A)	42 dB(A)	42 dB(A)
Connection rating	1.5 A/200 W	1.5 A/200 W	1.5 A/140 W	1.5 A/140 W	1.0 A/120 W	1.0 A/140 W
Frequency/voltage	50 Hz/220-240V~	50 Hz/220-240V~	50 Hz/220-240V~	50 Hz/220-240V~	50 Hz/220-240V~	50 Hz/220-240V~
Cooling system	static	static	static	static	static	static
Defrost	manual	manual	manual	manual	manual	manual
Temperature range	-14°C to -26°C	−14 °C to −26 °C	−14 °C to −26 °C	−14°C to −26°C	-14 °C to -26 °C	−14 °C to −26 °C
Lid material	stainless steel	steel	stainless steel	steel	stainless steel	steel
External cabinet finish	steel/white	steel/white	steel/white	steel/white	steel/white	steel/white
Internal liner material	aluminium	aluminium	aluminium	aluminium	aluminium	aluminium
Type of control	analogue control	analogue control	analogue control	analogue control	analogue control	analogue control
Temperature display	external analogue LED	external analogue LED	external analogue LED	external analogue	external analogue LED	external analogue LED
Interior light Number of baskets	3	3	2	LED 2		2
Number of baskets, max	6	6	4	Δ	2 3	3
Handle	profiled aluminium	profiled aluminium	profiled aluminium	profiled aluminium	profiled aluminium	profiled aluminium
Lock	fitted	fitted	fitted	fitted	fitted	fitted
Insulation	60 mm	60 mm	60 mm	60 mm	60 mm	60 mm
Water drain	yes	yes	yes	yes	yes	yes
Gross/net weight	85/71 kg	84/71 kg	75/66 kg	74/63 kg	57/48 kg	56/47 kg
_						
Accessories						
Basket	7112727	7112727	7112727	7112727	7112725	7112725

The advantages at a glance




The display illuminated by energy-efficient LEDs attracts attention to the appliance and its contents. The display panel can be customised and switched in parallel with the interior light. In addition, specific branding attracts attention to a brand or products. A wide variety of colour options is available for the housing and door frame.

LIEBHERR

The **highly efficient hot gas defrost system** reduces defrost time to approx.

10 minutes, which distinctly reduces the temperature rise in the appliance.

The food quality is preserved for a longer period of time because the products do not have to be removed during the defrost phase and they are not exposed to unnecessary temperature fluctuations.



Customised branding options on the display (FDv), on the housing and door frame attract attention to brands or a company and support sales promotion.

The **vertical LED lighting to both sides** creates outstanding illumination of the interior and it's contents. The incoporated diffusors make the lighting effect pleasant and the bright and clean impression highlights the product branding.



The NoFrost module is installed behind the display and enables maximum usage of the interior.



The **high-performance forced-air cooling system** rapidly cools down products and maintains a uniform cooling temperature throughout the interior.

The glass doors with a tough **aluminium frame** have a 90° dwell position allowing easy loading and removal of larger product quantities. At less than 60° the doors close automatically to prevent loss of cold air.





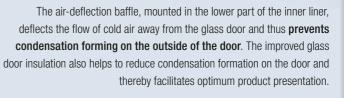
The **tough slimline door handle** is ergonomic, easy to grasp and easy to clean.







The **heavy-duty wire shelves** are plastic-coated and have a loading capacity of up to 50 kg. Easy removal at a door opening angle of 90°.





4

The **moulded inner liner** made of food-safe polystyrol is odourless, very sturdy and durable. It enables perfect hygiene thanks to the generously radiused, easy-to-clean corners.

A special **anti-fog film** significantly delays misting on the inside of the door after opening and closing, to consistently ensure optimum visibility for the products stored.

The **digital temperature display** tells the user the exact internal temperature that has been set. The temperature range can be set from -10°C to -25°C using the precision electronic controller.

The natural and **environmentally friendly refrigerant R 290** is CFC free and, in conjunction with highly efficient compressors, very energy-efficient.

The **robust lock** prevents unauthorised access.

FDv 4643

lce cred

Optimum product presentation for frozen foods

Attractive product presentation is a crucial condition for drawing the customers' attention to products. These modern glass door freezers in an attractive anthracite-aluminium design offer real promotional advantages: The interior is fitted with twin side-mounted, vertical LED lighting to create outstanding illumination inside the cabinet. The glass door has a special antifog film treatment which significantly delays misting of its inside surface upon opening, to always allow a clear view of the goods. The new integrated air-deflection baffle, together with improved glass door insulation, prevents water condensation forming on the outside of the door thus guaranteeing good visibility of products at all times.



Anti-fog film for improved product visibility

A special anti-fog film significantly delays misting on the inside of the door after opening and closing, to consistently ensure optimum visibility for the products stored.

Lower energy consumption

Thanks to the improved glass door insulation, the energy consumption has been reduced. The triple-pane glass contributes considerably to the freezer's excellent energy efficiency.



No condensation formation

The air-deflection baffle (FDv 4643 and Fv 3643), mounted in the lower part of the inner liner, deflects the flow of cold air away from the glass door and thus prevents condensation forming on the outside of the door. The improved glass door insulation also helps to reduce condensation formation on the door and thereby facilitates optimum product presentation.



Freezers for sales promotion

	gross/net capacity
	ior dimensions in mm (w/d/h)
	or dimensions in mm (w/d/h)
Energy	y consumption in 365 days ¹
Ambie	ent temperature range
Refrig	erant
Sound	l power level
Conne	ection rating
Freque	ency/voltage
Coolin	g system
Defros	st .
Tempe	erature range
Extern	al cabinet finish
Door r	material
Interna	al liner material
Туре	of control
Tempe	erature display
Interio	r light
Fault:	warning signal
Adjust	table shelves
Shelf r	material
Shelf I	oading
Handle	e
Castor	rs
Lock	
Self-cl	losing door
Door h	ninges
Insula	tion
Gross	/net weight
Acces	ssories
Baske	ts, 30 litres
Partiti	on grid for 30-litre basket
Scann	er rail

Set of connection elements, left

Set of connection elements, right

FDv 4643 No. LED	Fv 3643	Fv 913 Premium	F 913	
Frost	Frost	Frost	LLD	
461/307 litre	365/231 litre	93/66 litre	93/77 litre	
670/730/1957	670/730/1659	497/558/816	497/558/816	
532/568/1275	532/597/969	377/371/611	377/430/611	
1453 kWh	1377 kWh	1008 kWh	811 kWh	
+10 °C to +30 °C	+10 °C to +30 °C	+10 °C to +30 °C	+10 °C to +30 °C	
R 290	R 290	R 290	R 290	
62 dB(A)	62 dB(A)	60 dB(A)	50 dB(A)	
4.4 A/166.66 W	4.4 A/165.08 W	1.5 A/250 W	1.5 A/240 W	
50 Hz/220-240V~	50 Hz/220-240V~	50 Hz/220-240V~	50 Hz/200-240V~	
forced-air	forced-air	forced-air	static	
automatic	automatic	automatic	manual	
−10 °C to −25 °C	−10 °C to −25 °C	−10 °C to −25 °C	−10 °C to −25 °C	
steel/white	steel/white	steel/silver	steel/silver	
glass	glass	glass door	glass door	
commercial grade moulded polystyrol	commercial grade moulded polystyrol	steel	steel	
electronic controller	electronic controller	electronic controller	analogue control	
external digital	external digital	external digital	internal analogue	
LED	LED	LED light column on right	LED light column on right	
visual and audible	visual and audible	visual and audible		
4	3	2	2	
wire shelves plastic-coated	wire shelves plastic-coated	wire shelves plastic-coated	wire shelves plastic-coated	
50 kg	50 kg	30 kg	30 kg recessed grip	
ergonomic slimline handle	ergonomic slimline handle	recessed grip	recessed grip	
2 fixed rear and 2 swivel front castors	2 fixed rear and 2 swivel front castors	fittad	fittad	
fitted	fitted	fitted	fitted	
yes right, reversible on site	yes right, reversible on site	yes right, reversible on site	yes right, reversible on site	
67 mm	67 mm	60 mm	60 mm	
154/141 kg	136/125 kg	48.9/46.4 kg	47.8/45.3 kg	
1347 141 Ng	1307 123 kg	40.0740.4 Ng	47.07 43.3 kg	
7111758	7111758			
7111759	7111759			
7443779	7443779	7444051	7444051	
7438722	7438722	7113033	7113035	
		9875023	9875023	
		9875025	9875025	

1 Measured with light switched off

ce cre

Section: Chest freezers

Scoop ice cream containers

These stainless steel, scoop ice cream containers have a volume of 5 litres, are made to be robust and are particularly easy to clean. They provide perfect hygiene and fit effortlessly in the wire baskets of the Liebherr ice cream chests.



Glass canopy

The robust glass canopy made from toughened safety glass protects ice cream from contamination when selling and helps to ensure goods are presented in an attractive manner. The extra deep front of the glass canopy ensures excellent visibility of products and means that customers always have a good view of the wares presented from a range of different angles. The LED interior lights in appliances EFI 3553 and EFI 4853 also contribute to this. Wafer holders, serviettes and any other of the typical ice cream accessories can be conveniently placed on the flat shelf area.



Partition grid

The partition grids for baskets support product presentation and allow flexible organisation of the interior.



Basket for scoop-ice containers

The sturdy wire baskets for scoop-ice containers are specially configured for the EFI/EFE chest freezers. Containers can be optimally arranged in the wire baskets so that ice-cream is perfectly presented and conveniently set out for selling by the scoop.



Suspended baskets

Products can be presented in a clearly sorted arrangement with the suspended baskets.



Cylinder lock for foamed lid

A lid lock can be installed on all models to secure the contents of the chest appliance. Cylinder lock for foamed lid suitable for all EFE models.



Cylinder lock for glass sliding lid

A lid lock can be installed on all models to secure the contents of the chest appliance. Cylinder lock for glass sliding lid suitable for all EFI and EFE models.



External thermostat dial

On the standard configuration, the thermostat is hidden to avoid tampering. This optional external thermostat dial allows easier temperature adjustment without the use of tools. This might be useful where freezers are not accessible by the public.



Section: Freezers for sales promotion

Basket

These heavy-duty baskets have capacities of 30 litres.



Partition grid for baskets

The partition grids for baskets support optimum product presentation and allow flexible organisation of the interior.



Scanner rail

Price tags and scan codes can easily be displayed using the practical scanner rail. Easy to attach to the front of the grid shelves! The scanner rail inserts can also be used for branding purposes where several brands are on display.



Shelves

The plastic-coated grid shelves are height-adjustable and allow variable use of the interior for different frozen products. The close-mesh grid shelves have an extremely high loading capacity and ensure secure positioning of the products.



Set of connection elements

Countertop fridges and freezers can be placed on top of one another so as to make the best use of the available space.

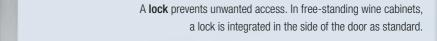




The advantages at a glance



The wine storage cabinets feature an easy-to-replace **FreshAir activated charcoal filter** that ensures optimal air quality in the wine cabinet.





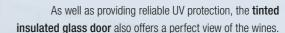


The fully extendable shelf is on **telescopic rails** and offers space for up to 30 upright bottles. It is ideal for selling wines by the glass, and for the presentation of fine wines. The bottle holders can be flexibly adapted to the dimensions of the bottle in question.

The **ergonomic slimline door handle** in stainless steel emphasises the subtle design.



Two highly efficient fans reduce energy consumption and ensure optimal cooling distribution via the Liebherr ventilation system.







The **LED lighting** is integrated flush with the surface and can be permanently switched on in glass-door appliances. It also ensures that the interior is consistently illuminated.

The innovative **touch electronics** with LC display ensure that the selected temperatures in individual wine safes are constantly maintained. The digital temperature display shows the set values to the degree. By gently touching the touch interface, all functions are easy and highly convenient to adjust.





128

Wooden shelf on telescopic rails for easy access and good visibility of shelf contents. The handcrafted shelves made from untreated wood are ideal for storing Bordeaux bottles.

The **door hinges** can be replaced without additional components and allow the appliances to be adapted to a new location.

The **self-closing door** with removable solenoid gasket seals particularly tightly and prevents unnecessary loss of cold.

WTpes 5972

Vinidor range

Vinidor Page 132

The Vinidor range offers ultimate flexibility and combines the advantages of both wine storage cabinets and multi-temperature wine cabinets in a single appliance. Appliances in the range come with either two or three temperature zones, which can be set independently to the required temperature between +5°C and +20°C. Accordingly, an appliance with three temperature zones can simultaneously store red wine, white wine, and champagne all at their optimum serving temperature. Vinidor appliances also offer the perfect climate for longterm wine storage. The varying sizes of the temperature zones, together with the fully adjustable temperature controls, make these appliances suitable for just about any collection of wines.



Wine storage cabinets — FarandCru Page 134 Vinothek Page 136

Wine storage cabinets offer similar conditions to a wine cellar. They are therefore an ideal choice for both long-term storage and storage of large wine stocks, always achieving the perfect serving temperature. The temperature can be adjusted from +5°C to +20°C as appropriate, and is both even and constant throughout the entire appliance interior.



Multi-temperature wine cabinets



Multi-temperature wine cabinets from the Vinothek range offer versatile storage for different types of wine, each at its perfect drinking temperature. The innovative climate technology that we use creates temperature graduation within the appliance. As a result red wine can be stored in the upper section at +18°C; in the lower section a temperature of +5°C is ideal for storing sparkling wine or champagne; and in the middle section the temperature is perfect for white wine.



The ideal storage temperature for wine

As the temperature rises, the wine molecules kinetic energy increases and this accelerates the aging process causing the wine to deteriorate. Consequently, storage temperatures of between +10°C and +12°C are recommended for storing wine over prolonged periods. Maintaining a constant temperature is most important, as fluctuations during storage will impair the quality of the wine. Furthermore, the temperature at which a wine is consumed also plays a crucial role in how it tastes.



The electronic LC-Display is an innovative design feature. Clear menu navigation and a Touch-electronic control system provides yet more information for tailored storage conditions. The digital temperature display can be read from the outside of appliances with glass doors. The Touchelectronic navigation ensures easy selection and use of the numerous control functions.



The Vinidor appliances are equipped with solid wooden shelves mounted on telescopic rails. The handcrafted shelves made from untreated wood are ideal for storing Bordeaux bottles safely, providing a clear view and easy access. Storing the bottles in opposite directions permits full use of the capacity. The clip-on labelling system provides a quick and clear overview of your wine store.



The practical **presentation shelf** fulfils both bottle storage and bottle presentation functions. The bottles can be stored horizontally at the back of the cabinet.

ENERG 🙎 LIEBHERR XXX 1234 * XXX L XXX L XXX dB

Extremely low energy consumption

Liebherr has always been committed to energy efficiency, which plays a key role from the design stage onward.

Precision electronic controllers combined with optimised refrigeration components, highly insulating materials and very efficient compressors ensure that our appliances provide excellent energy efficiency.

Once again, Liebherr is leading the way with its current range of fridges and freezers, offering an attractive selection of appliances in energy efficiency classes A+ to A+++/-20%.

These models are only intended for storing wine. Maximum DIN norm bordeaux bottles capacity (0.75 l) as per norm NF H 35-124 (H: 300.5 mm, Ø 76.1 mm)

Information on energy consumption:

With +25°C ambient temperature, switched-off interior light and +12°C interior temperature. Commission Delegated Regulation (EU) EN 153:2006

Climate Ratings: SN +10 °C to +32 °C ST +16 °C to +38 °C

132









Vinidor range	WTes 5872 Vinidor	WTes 5972 Vinidor	WTpes 5972 Vinidor	WTes 1672 Vinidor
Temperature control and storage				
Total gross/net capacity	578/496 litre	593/516 litre	593/516 litre	123/95 litre
Max. No. of Bordeaux bottles 0.75 Ltr	178	211	155	34
Exterior dimensions in mm (w/d/h)	700/742/1920	700/742/1920	700/742/1920	598/575/822
Interior dimensions in mm (w/d/h)	560/520/1695	560/520/1695	560/520/1695	510/440/550
Energy efficiency class ¹	(A)	(A)	(A)	A
Energy consumption year/24 hrs	180/0.493 kWh	182/0.498 kWh	182/0.498 kWh	137/0.375 kWh
Climate rating/Ambient temperature range	SN-ST/+10 °C to +38 °C	SN-ST/+10 °C to +38 °C	SN-ST/+10 °C to +38 °C	SN-ST/+10 °C to +38 °C
Refrigerant	R 600a	R 600a	R 600a	R 600a
Sound power level	38 dB(A)	38 dB(A)	38 dB(A)	38 dB(A)
Connection rating	1.5 A	1.0 A	1.0 A	1.5 A
Frequency / voltage	50 Hz/220-240V~	50 Hz/220-240V~	50 Hz/220-240V~	50 Hz/220-240V~
Cooling system	forced-air	forced-air	forced-air	forced-air
FreshAir activated charcoal filter	yes	yes	yes	yes
Humidity control via	switchable ventilation	switchable ventilation	switchable ventilation	switchable ventilation
Temperature zones/Adjustable cooling circuits	3/3	2/2	2/2	2/2
Temperature range	+5°C to +20°C	+5°C to +20°C	+5°C to +20°C	+5 °C to +20 °C
Door	Glass door with stainless steel frame	Glass door with stainless steel frame	Glass door with stainless steel frame	Glass door with stainless steel frame
Side walls	stainless steel	stainless steel	stainless steel	stainless steel
Type of control/display	LCD display/internal digital	LCD display/internal digital	LCD display/internal digital	MagicEye/internal digital
Fault: warning signal	visual and audible	visual and audible	visual and audible	visual and audible
Door open: warning signal	audible	audible	audible	audible
Child lock function	yes	yes	yes	yes
Interior light	LED	LED	LED	LED
permanently activated / dimmable	yes/yes	yes/yes	yes/yes	yes/yes
Shelf material	wooden shelf	wooden shelf	wooden shelf	wooden shelf
Storage shelves	13	10	6	5
running on telescopic rails	10	8	5	3
Presentation shelf	1	1		
Pull-out shelf for upright bottles			2	
Design	HardLine	HardLine	HardLine	HardLine
SoftSystem	yes	yes		
Handle	Aluminium handle with integrated opening mechanism	Aluminium handle with integrated opening mechanism	stainless steel slimline door handle	Aluminium handle
Lock	fitted	fitted	fitted	fitted
Door hinges	right, reversible on site	right, reversible on site	right, reversible on site	right, reversible on site
Replaceable door seal	yes	yes	yes	yes
Gross/net weight	143/134 kg	132/123 kg	133/123 kg	60/56 kg
Accessories	9		•	
FreshAir active carbon filter	9881291	9881291	9881291	9881289
Presentation shelf (wooden folding shelf)	7112043	7112043		
Clip-on labelling system	9094559	9094559	9094559	9094397
Stainless steel polish	8409030	8409030	8409030	8409030
Stainless steel cleaner	8409022	8409022	8409022	8409022
Stainless steel bar handle for undercounter wine cabinet	0100022	0.100022	0100022	9901071
Stannood Stool Dar Hariais for anastrounitist wints Cabillet				0001011

1 You can find the full range of efficiency classes at page 9. According to (EU) 2017/1369 6a.











Wine storage cabinets GrandCru	WKt 6451 GrandCru	WKt 5552 GrandCru	WKt 5551 GrandCru	WKes 4552 GrandCru	WKt 4552 GrandCru	WKt 4551 GrandCru
Total gross/net capacity	666/625 litre	573/525 litre	547 / 499 litre	478 / 435 litre	478/435 litre	456/413 litre
Max. No. of Bordeaux bottles 0.75 Ltr	312	253	253	201	201	201
Exterior dimensions in mm (w/d/h)	747/759/1930	700/742/1920	700/742/1920	700/742/1650	700/742/1650	700/742/1650
Interior dimensions in mm (w/d/h)	615/560/1700	578/585/1640	578/560/1640	578/585/1370	578/585/1370	578/560/1370
Energy efficiency class ¹	(A**)	(A)	(<u>A</u> **)	(A)	(A)	(A**)
Energy consumption year/24 hrs	118/0.323 kWh	140/0.382 kWh	111/0.302 kWh	133/0.364 kWh	133/0.364 kWh	106/0.288 kWh
Climate rating/Ambient temperature range	SN-T/+10 °C to +43 °C	SN-ST/+10 °C to +38 °C	SN-T/+10 °C to +43 °C	SN-ST/+10 °C to +38 °C	SN-ST/+10 °C to +38 °C	SN-T/+10 °C to +43 °C
Refrigerant	R 600a	R 600a	R 600a	R 600a	R 600a	R 600a
Sound power level	41 dB(A)	41 dB(A)	39 dB(A)	41 dB(A)	41 dB(A)	39 dB(A)
Connection rating	1.0 A	1.0 A	1.0 A	1.0 A	1.0 A	1.0 A
Frequency/voltage	50 Hz/220-240V~	50 Hz/220-240V~	50 Hz/220-240V~	50 Hz/220-240V~	50 Hz/220-240V~	50 Hz/220-240V~
Cooling system	forced-air	forced-air	forced-air	forced-air	forced-air	forced-air
FreshAir activated charcoal filter	yes	yes	yes	yes	yes	yes
Humidity control via	switchable ventilation	switchable ventilation	switchable ventilation	switchable ventilation	switchable ventilation	switchable ventilation
Temperature zones	1	1	1	1	1	1
Adjustable cooling circuits	1	1	1	1	1	1
Temperature range	+5°C to +20°C	+5 °C to +20 °C	+5 °C to +20 °C	+5 °C to +20 °C	+5 °C to +20 °C	+5 °C to +20 °C
Door	Full door, terra	Glass door, frame terra	Full door, terra	Glass door with stainless steel frame	Glass door, frame terra	Full door, terra
Side walls	terra	terra	terra	stainless steel	terra	terra
Type of control / display	MagicEye / external digital	MagicEye/internal digital	MagicEye/internal digital	MagicEye/internal digital	MagicEye / internal digital	MagicEye/internal digital
Fault: warning signal	visual and audible	visual and audible	visual and audible	visual and audible	visual and audible	visual and audible
Door open: warning signal	audible	audible	audible	audible	audible	audible
Child lock function	yes	yes	yes	yes	yes	yes
Interior light	LED	LED	LED	LED	LED	LED
Interior light permanently activated		yes		yes	yes	
Shelf material	wooden shelf	wooden shelf	wooden shelf	wooden shelf	wooden shelf	wooden shelf
Storage shelves	7	7	7	6	6	6
Height-adjustable shelves	yes	yes	yes	yes	yes	yes
Design	SwingLine	HardLine	HardLine	HardLine	HardLine	HardLine
Handle	Aluminium handle with integrated	Aluminium handle with integrated	Aluminium handle with integrated			
	opening mechanism	opening mechanism	opening mechanism	opening mechanism	opening mechanism	opening mechanism
Lock	fitted	fitted	fitted	fitted	fitted	fitted
Door hinges	right, reversible on site	right, reversible on site	right, reversible on site			
Replaceable door seal		yes	yes	yes	yes	yes
Gross/net weight	94/86 kg	108/99 kg	96/87 kg	95/87 kg	96/88 kg	86/79 kg
Accessories						
FreshAir active carbon filter	9881291	9881291	9881291	9881291	9881291	9881291
Wooden shelf		9881261	9881261	9881261	9881261	9881261
Presentation shelf (wooden folding shelf)		7113619	7113619	7113619	7113619	7113619
Clip-on labelling system	9094559	9094559	9094559	9094559	9094559	9094559
Bottle holder		7436193	7436193	7436193	7436193	7436193
Stainless steel polish				8409030		
Stainless steel cleaner				8409022		

1 You can find the full range of efficiency classes at page 9. According to (EU) 2017/1369 6a.













Table 1997	Wine storage cabinets Vinothek	WKb 4212 Vinothek	WKr 4211 Vinothek	WKb 3212 Vinothek	WKr 3211 Vinothek	WKb 1812 Vinothek	WKr 1811 Vinothek
Mar. No. Of Storkens better 8.0 c	Total gross / net canacity	427 / 395 litre	409/377 litre	336/309 litre	322/295 litre	145/134 litre	145 / 128 litre
Enterfordimensions may har/fully 60.07/30.1765/1650 60.07/30.1765<							
Memory and Content Memory							
Faring year	, ,						
Entropy contemper year 24 htms							
Similar name Simi							
Amenic Transportusion region 410°C to 48°C 40°C to 48°C <th< td=""><td></td><td></td><td></td><td></td><td></td><td></td><td></td></th<>							
Heffigerand 16705 16905							
Sam growner levels 1 1 4 5 (1) 39 6 (1) 30 6 (1	·						
Comment on maring 1.0 A 1.0 A 1.0 A 0.8 A 0.8 A 0.5 A 0.5 A 0.5 A	~						
Findersize Spite 2/201—2401/ Spite 2							
Cooling system	<u> </u>						
Feath National control refer yes							
Hundiffy control via Swift-bable verillation Swift-bable verilla							
Temperature acones			-				-
1		1	1	1	1	1	
#5°C to +20°C	•	1	1	1	1	1	1
Slass door, frame black Full door, burgundy Slass door, frame black Slass door, fr	Temperature range	+5°C to +20°C	+5 °C to +20 °C	+5 °C to +20 °C			
Side walls							
MagicEye external digital Visual and audible Visual		black				black	
Fault verning signal visual and audible au	Type of control/display					MagicEye / external digital	MagicEye / external digital
Door open: warning signal audible audi		visual and audible					
Ves	Door open: warning signal	audible	audible	audible	audible	audible	audible
Ves		yes	yes	yes	yes	yes	yes
Shelf material wooden shelf wooden shelf wooden shelf wooden shelf wooden shelf clear-coated wire shelves clear-coated wire shelves	Interior light permanently activated				·	-	·
Height-adjustable shelves Design HardLine Slimline door handle black Slimli		wooden shelf	wooden shelf		wooden shelf	-	clear-coated wire shelves
HardLine Slimline door handle black Slimline door handle	Storage shelves	6	6	4	4	3	3
Design HardLine Slimline door handle black Sliml	-	yes	yes	yes	yes	yes	
Handle Slimline door handle black right, reversible on site right					-		
Pright, reversible on site right, reversibe on site right, reversible on site right, reversibe on site right site right			Slimline door handle black				
Replaceable door seal yes	Door hinges	right, reversible on site	right, reversible on site	right, reversible on site	right, reversible on site	right, reversible on site	
Gross/net weight 85/79 kg 72/67 kg 70/65 kg 58/53 kg 45/41 kg 39/36 kg Accessories FreshAir active carbon filter 9881291 9881291 9881291 9881291 9881291 9881291 Wooden shelf 9881263 9881263 9881263 9881263 7112035 7112035 Galvanised grill shelf 70/65 kg 58/53 kg 45/41 kg 45/41 kg 39/36 kg Clip-on labelling system 9081291 9881291 9881291 9881291 9881291 Accessories 9881291 9881291 9881291 9881291 9881291 Wooden shelf 9881263 9881263 9881263 9881263 7112035 7112035 Clip-on labelling system 9094559 9094559 9094559 9094559 9094559 9094559 9094559					<u> </u>		
Accessories 9881291 9881291 9881291 9881291 9881291 9881291 Wooden shelf 9881263 9881263 9881263 Galvanised grill shelf 7112035 7112035 Clip-on labelling system 9094559 9094559 9094559 9094559	•	-	-				
FreshAir active carbon filter 9881291							
Wooden shelf 9881263 9881263 9881263 9881263 9881263 7112035 7112035 7112035 7112035 7112035 9086723	Accessories						
Wooden shelf 9881263 9881263 9881263 9881263 9881263 7112035 7112035 7112035 7112035 7112035 9086723	FreshAir active carbon filter	9881291	9881291	9881291	9881291	9881291	9881291
Galvanised grill shelf 7112035 7112035 Clip-on labelling system 9094559 9094559 9094559 9094559		9881263	9881263	9881263	9881263		
Clip-on labelling system 9094559 9094559 9094559 9094559 9086723	Galvanised grill shelf					7112035	7112035
	•	9094559	9094559	9094559	9094559		

¹ You can find the full range of efficiency classes at page 9. According to (EU) 2017/1369 6a.

Quality right down to the smallest detail


Multi-temperature wine cabinets from the Vinothek range offer versatile storage for different types of wine, each at its perfect drinking temperature. The innovative climate technology that we use creates temperature graduation within the appliance. As a result red wine can be stored in the upper section at +18°C; in the lower section a temperature of +5°C is ideal for storing sparkling wine or champagne; and in the middle section the temperature is perfect for white wine.




The wine cabinets are equipped with an accurate **electronic control system** with digital temperature display. These appliances incorporate a special climate control system that can layer the temperatures. In the upper zone, for example, red wine can be kept at $+16^{\circ}$ C to $+18^{\circ}$ C while the lower zone is set at an ambient temperature of $+5^{\circ}$ C to $+7^{\circ}$ C.



Ideal humidity via Lava stone. The humidity in the Vinothek models can be increased by using Lava stone.



The **tinted safety glass** in the Liebherr wine cabinets guarantees the essential UV protection for your fine wines. The **slimline door handle in black** is aesthetically pleasing and ergonomically designed for ease of opening.



The appliances with glass doors feature an **interior light** which has a separate switch for the ideal presentation of your best wines.





Multi-temperature wine cabinets Vinothek	WTb 4212 Vinothek	WTr 4211 Vinothek
Total gross/net capacity	427/395 litre	409/377 litre
Max. No. of Bordeaux bottles 0.75 Ltr	200	200
Exterior dimensions in mm (w/d/h)	600/739/1650	600/739/1650
Interior dimensions in mm (w/d/h)	500/560/1466	500/560/1466
Energy efficiency class ¹	(A)	(A)
Energy consumption year / 24 hrs	168/0.460 kWh	167/0.457 kWh
Climate rating	SN-ST	SN-ST
Ambient temperature range	+10 °C to +38 °C	+10 °C to +38 °C
Refrigerant	R 600a	R 600a
Sound power level	41 dB(A)	40 dB(A)
Connection rating	1.0 A	1.0 A
Frequency/voltage	50 Hz/220-240V~	50 Hz/220-240V~
Cooling system	static	static
FreshAir activated charcoal filter	yes	yes
Humidity control via	Lava stone	Lava stone
Temperature zones	6	6
Adjustable cooling circuits	1	1
Temperature range	+5°C to +18°C	+5 °C to +18 °C
Door	Glass door, frame black	Full door, burgundy
Side walls	black	black
Type of control/display	MagicEye / external digital	MagicEye/external digital
Fault: warning signal	visual and audible	visual and audible
Door open: warning signal	audible	audible
Child lock function	yes	yes
Interior light permanently activated	yes	
Shelf material	wooden shelf	wooden shelf
Storage shelves	6	6
Height-adjustable shelves	yes	yes
Design	HardLine	HardLine
Handle	Slimline door handle black	Slimline door handle black
Door hinges	right, reversible on site	right, reversible on site
Replaceable door seal	yes	yes
Gross/net weight	83/77 kg	70/64 kg
	J. T.	J. C. C.
Accessories		
FreshAir active carbon filter	9881291	9881291
Retrofit lava stone kit	9591517	9591517
Wooden shelf	9881263	9881263
Clip-on labelling system	9094559	9094559
Lock	9094443	9094443

1 You can find the full range of efficiency classes at page 9. According to (EU) 2017/1369 6a.







The bottle shelves, made of untreated wood, are variably height-adjustable to provide an optimum overview and a clear storage layout. The bottles can be stored in opposite directions to make full use of the capacity. The wooden shelves are designed to safely hold Bordeaux bottles. The **clip-on labelling system** provides a quick and clear overview of your wine store. The labelled cards can be easily inserted into the clips which can be attached as required.



The **LED lighting in the wine cooling** compartment can be dimmed to give a pleasing ambient light inside

the appliance. For ideal presentation of your best wines, the interior light with separate switch in appliances with glazed door.

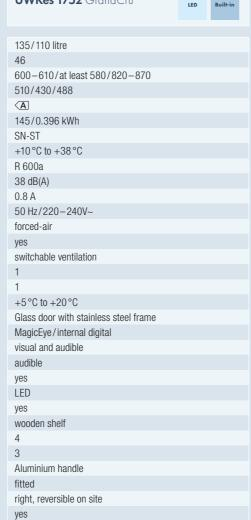
Under-worktop

wine storage cabinet GrandCru

Total gross/net capacity Max. No. of Bordeaux bottles 0.75 Ltr Exterior dimensions in mm (w/d/h) Interior dimensions in mm (w/d/h) Energy efficiency class Energy consumption year/24 hrs Climate rating Ambient temperature range Refrigerant Sound power level Connection rating Frequency/voltage Cooling system FreshAir activated charcoal filter Humidity control via Temperature zones Adjustable cooling circuits Temperature range Door Type of control/display Fault: warning signal Door open: warning signal Child lock function Interior light Interior light permanently activated Shelf material Storage shelves running on telescopic rails

Handle
Lock
Door hinges
Replaceable door seal
Gross/net weight
Accessories
FreshAir active carbon filter
Clip-on labelling system
Bottle holder
Stainless steel bar handle for undercounter wine cabinet
Side-by-Side set
Stainless steel polish
Stainless steel cleaner

UWKes 1752 GrandCru



49/45 kg

9881289

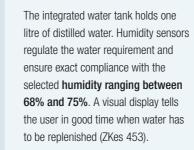
9094559

7436193

9901071

9902240

8409030 8409022



Cigars can be stored loose in two

presentation boxes varying in height.

The easily removable boxes are crafted

from Spanish cedar wood (ZKes 453).

Humidor

Total gross/net capacity Exterior dimensions in mm (w/d/h) Interior dimensions in mm (w/d/h) Energy consumption year/24 hrs Climate rating Ambient temperature range Refrigerant Sound power level Connection rating Frequency/voltage Cooling system FreshAir activated charcoal filter Humidity control via Temperature zones Adjustable cooling circuits Temperature range Air humidity Door Side walls Type of control/display Fault: warning signal Door open: warning signal Child lock function Interior light permanently activated/dimmable Shelf material Storage shelves Präsentationsbox Design Lock Door hinges Gross/net weight



ZKes 453 Humidor

43/39 litre





425/478/612 300/274/340 162/0.443 kWh Ν +16 °C to +32 °C R 600a 40 dB(A) 0.5 A 50 Hz/220-240V~ forced-air yes switchable ventilation +16 °C to +20 °C 68% to 75% Glass door with stainless steel frame/SmartSteel stainless steel with SmartSteel LCD display/internal digital visual and audible audible LED yes/yes Spanish cedar wood 2 HardLine fitted right hand hinged, not reversible 34/30 kg 9881287 9590519

1 You can find the full range of efficiency classes at page 9. According to (EU) 2017/1369 6a.

FreshAir active carbon filter

Odours from the surrounding air can impair the quality of wine. Liebherr wine cabinets are fitted with easy-to-replace FreshAir activated charcoal filters to ensure clean air, filter out odours and safeguard the quality of the wine.





Retrofit lava stone kit

The humidity in the Vinothek multi-temperature wine cabinets can be increased as required using lava stones.



Wooden shelf

The handcrafted shelf, made from natural wood, is the perfect accessory for safely storing Bordeaux bottles. Positioning the bottles in opposite directions enables full use of the shelf's capacity.



Presentation shelf (wooden folding shelf)

The shelf can be used to present exquisite wines, or to safely store already-opened bottles.



Galvanised grill shelf

Grill shelf for additional requirements.




Clip-on labelling system

The clip-on labelling system provides a quick and clear overview of your wine store. The labelled cards can be easily inserted into the clips which can be attached as required.



Bottle holder

The practical bottle holder allows you to store even more bottles.







Underside cover for wall mounting

Covers the underside, enabling compact appliances to be attractively wall mounted without their underside being visible.



Stainless steel polish

For polishing stainless steel surfaces after they have been cleaned (do not use on SmartSteel).



Stainless steel cleaner

The stainless steel cleaner effectively and gently removes fingerprints, streaks and stains from stainless steel surfaces. (Not for SmartSteel fronts, apply to stainless steel fronts/frames only.)



Lock

The lock prevents unwanted access. Simply assemble on the housing with Vinothek wine cabinets. If two wine cabinets are set up Side-by-Side, the operation of the sideways lock is limited. In this case an additional lock can be fitted below.



Stainless steel bar handle for undercounter wine cabinet


To optimally fit the appliance into the intended kitchen environment, the sturdy aluminium handle can be replaced with a narrower bar handle. This is well-designed, brushed stainless steel that impresses with its good look and feel.



Liebherr commercial appliances can be found at specialist retailers where providing first-class service and expert advice is their top priority.

You can find an overview of all Liebherr appliances in our catalogues. Available in stores or on home.liebherr.com.







This link will take you to the Liebherr catalogues that are available in your language. home.liebherr.com/ professional-catalogues

Smart communication on all fronts



Discover the world of Liebherr-Appliances with the latest interesting news, stories, valuable tips and tricks on food storage, recipes and lots more besides!









Click the link to directly access our social media channels: socialmedia.home.liebherr.com



Learn all about our current social media channels.
socialmedia.home.liebherr.com



BIM data available with immediate effect
The cooperation between Liebherr-Hausgeräte and
Specifi® gives planners and dealers worldwide access to a digital Liebherr-Hausgeräte library with BIM
models for the Food Service and Scientific areas.
Compatible with AutoCAD® and Revit.
home.liebherr.com/bimdata



Find out which app is available for which operating system (Apple, Android etc.), and which device type. apps.home.liebherr.com

