

INT



Smeg S.p.A.

Via Leonardo da Vinci, 4 42016 Guastalla (RE) - Italy Tel. +39 0522 8211 - Fax +39 0522 821457 www.smeg.com



This catalogue is printed entirely on FSC® (Forest Stewardship Council®) certified paper that has been produced with cellulose sourced from forests that are managed responsibly, in accordance with rigorous environmental, social, economic and cultural standards. http://www.fsc.org/

Quality, Environmental and Occupational Health & Safety Management Systems

All Smeg factories are ISO9001, ISO14001 and OHSAS 18001 certified, ensuring that the highest standards of quality are continually maintained whilst actively responding to all environmental issues relating to manufacture. The materials and components used to produce smeg products undergo strict quality control testing, and care is taken to source recyclable materials wherever possible. These management systems enable Smeg to provide complete assurance that all products meet superior standards whilst respecting the environment. The workforce is not forgotten – the occupational health and safety assessment scheme promotes a safe and healthy working environment, aids legislative compliance and helps improve overall performance.







UNI EN ISO 9001

UNI EN ISO 14001 OHSA

Whereas every effort has been made to ensure that the information contained in our literature is correct at time of going to print, this brochure should not be regarded as an infallible guide to current specification, nor does it constitute an offer for sale of any particular product.

Smeg philosophy

Distinctive domestic appliances developed in collaboration with leading architects of the world.

Products that express "Made in Italy" style by perfectly combining design, performance, and attention to detail.

Smeg. Technology with style.



Smeg was established in 1948 as an enamelling plant, working with metals; the acronym of Smeg (Smalterie Metallurgiche Emiliane Guastalla) serves as a memory of the initial activity carried out by the Company.

Smeg aesthetic lines

Domestic appliances are interpreted with different design families, each with an exclusive style. Every aesthetic design family offers a choice of different coordinating products.

To simplify choice each product section has grouped items in a particular aesthetic design together, or indicated where similar articles will coordinate with an aesthetic design.






PIANO DESIGN

The Piano Design Studio has applied architecture to household objects to create elegant and solid products with a refined and exclusive style. Finished with high quality polished stainless steel the Piano Design oven, hobs and refrigerator make the kitchen a refined and exclusive place.





MARC NEWSON

The new Smeg aesthetic line designed by the designer Marc Newson is comparable to contemporary artworks, and represents the true essence of the Smeg philosophy: technology with style. Newsons unmistakable style emerges in the soft lines of the products, and in their user friendly features. The range, including ovens, gas hobs and induction hobs is characterized by an energetic and distinctive use of colour and by surfaces in stainless steel or glass.









LINEA

Distinctive products that incorporate modern minimalist design trends, the Linea aesthetic is characterized by symmetrical lines, balance and light. A series of ovens, coffee machine, hobs, hoods, fires and accessories are all extremely ergonomic and designed to maximise the available space, any combination will make a real style statement in the kitchen.



CLASSIC

Strict forms, simple and essential design: a series of striking and elegant domestic appliances that are finished in smart stainless steel. Ovens, coffee machine, hobs, hoods, fires, fridges, dishwashers and more that make a real impact with their smooth and sleek design lines, the Smeg Classic range is timeless, yet with a contemporary feel.









50'S RETRO STYLE

Colour and retro lines for style icons: appliances that embody the glamour and rounded forms of the 1950's. Smeg 50's Retro Style products, a series of refrigerators and freezers, fires, dishwashers and washing machines, that have become recognized as cult objects.



AESTHETIC LINES	2
HOME GARDEN	16
OVENS, COFFEE MACHINES, MICROVVAVES	18
HOBS	68
COOKERS	128
HOODS	162
refrigeration 	190
DISHVVASHERS	234
LAUNDRY	260
SINKS & TAPS	274
INFORMATION CHARTS	312





SDP20

HOME GARDEN

18/10 Stainless Steel frame 3mm thick extra clear tempered glass 4 white LED high intensity lamps 18/10 Stainless Steel nebulizing tube

1 litre capacity reservoir

4 gray plastic planters
Functions indicated by LED displays
2 Highlighted LED displays indicating temperature,

relative humidity or current time 1 Humidity sensor

1 Temperature sensor

1 Light sensor

Energy consumption 60 watt at 24 volt DC Weight: 25kg

Infrared remote control with keypad lock

Closed home garden dimensions: Height: 76.4cm

Width: 73.6cm Depth: 20cm

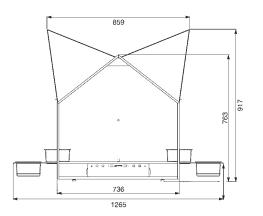
Open home garden dimensions: Height: 90.9cm

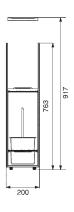
Width: 126cm Depth: 20cm

Planters dimensions: Height: 8.6cm Width: 15.8cm Depth: 15.8cm

Optional extras: 18/8 Stainless Steel pedestal with 6 cast iron enamelled weights P-SDP20

Dimensions: Height: 78cm Width: 73.60cm Depth: 20cm Weight: 45Kg







SMEG OVENS, THE PERFECT CHOICE FOR ANY KITCHEN.



State-of-the-art technology combined with a rigorous approach to aesthetics and top quality materials are the guiding principles behind the design of Smeg ovens, making the company name famous worldwide.

THE EXCELLENCE OF MADE IN ITALY

Designed and produced in Italy, a country with culinary specialities and engineering know-how recognised throughout the world, Smeg ovens have evolved through serious research and development, combined with the specialised knowledge of a nation that mixes the best quality ingredients to create excellent cooking appliances with exclusive designs that always offer peak performance.

Smeg give the opportunity to personalise the kitchen environment with a choice of products in coordinated design lines.



Architect styled Piano Design oven, with complete polished stainless steel both inside and out.



Linear ovens whose aesthetic expresses essential symmetry, underscored by slim-line handles, one-touch illuminated controls and stylish use of glass.



Classic ovens make an unmistakeable style statement in the kitchen, with their original handles and controls and the elegant use of stainless steel.



Marc Newson ovens offer the possibility to have a silver milled handle, giving to the products a more traditional style combined to the modernity of this family.

TYPES OF OVENS

In various sizes, materials and colours and with different functions, the Smeg range includes standard ovens with a width of 60cm, and compact models with a reduced height of 45cm. Smeg also offer extra wide ovens with a width of 90cm or double ovens, perfect for batch cooking or for large families. They can all be teamed with a hob or other appliances for coordinated kitchen interior design.



DOUBLE OVEN



EXTRA WIDE OVEN



STANDARD OVEN



COMPACT OVEN

COOKING FLEXIBILITY

Smeg ovens offer diverse cooking possibilities from more traditional cooking methods to solutions that allow you to optimize cooking times and prepare foods in the most healthy and natural way possible creating cooking solutions perfect for different lifestyles.



An exclusive system that puts the pizza stone and the element in direct contact, ensuring that pizzas are cooked evenly in just 3-5 minutes. Excellent too for cooking focaccia bread, savoury flans and fish or vegetables in foil, that won't dry up but stay moist.



As well as offering traditional, microwave cooking, combination ovens allow you to combine two different systems.

The combination of traditional with microwave increases your baking options and allows maximum versatility in the kitchen.



Steam

A steam oven system cooks most types of food in the most natural way, from vegetables to cakes and puddings, leaving all the foods' properties, flavour and aroma intact. Ideal for fat-free cooking, it is particularly recommended for reheating food without it becoming too dry or hard, since it introduces the right degree of moisture. What's more, steaming is ideal for many of today's dishes that need different cooking times, because their natural ingredients absorb only enough water as is necessary.



Microwave

Microwave energy is a highly effective cooking function that shortens cooking times dramatically and produces notable energy savings.

MAXI OVEN CAVITIES

Increased space and efficiency

Maxi ovens have a cooking cavity that is among the biggest on the market, up to a volume of 68 litres, providing a greater usable capacity inside the oven whilst keeping the same external dimensions, fitting a standard 60cm oven housing.









More cooking levels

5 cooking positions (68 litre cavity) guarantee maximum flexibility, saving time when cooking a number of different dishes at once or when dealing with a large quantity of food.



More versatile

Innovative telescopic shelf guides, easy to fit and to remove, are a practical solution to putting pans into and removing them from the oven. The guides allow stable, level shelf extraction assuring added safety when checking cooking or removing food.



Increased visibility

Better side lighting increases visibility inside the oven. The 68 litre models have 2 halogen lamps arranged asymmetrically to light the inside even better, eliminating dark corners.



More efficient

Maxi cavity Smeg ovens **exceed energy efficiency class A**, currently the highest possible energy saving

classification. The 68 litre ovens move from the medium to large oven category, with energy consumption reduced by up to 25% in comparison with other large cavity ovens.

More convenient

The enamel finish of the cavity ensures that the cleaning of the oven is quick and easy. A special antacid enamel lining inside the oven, less porous and with an attractive sheen, helps **keep the oven walls clean** by reducing the amount of cooking grease sticking to it.

SAFE COOK



Closed door grilling and cooking is an important feature in Smeg

ovens, keeping cooking smells inside the oven and out of the kitchen, ensuring a safe cooking environment and reducing energy consumption. This is made possible as Smeg incorporate its excellent air cooling system in all ovens and cookers. Many models include a switch which automatically turns off the power when the door is open, maintaining minimum energy consumption.



Smeg ovens, tested by professional chefs, partner high performance with maximum user-friendliness. Continuous research and development ensures the latest innovations are incorporated in the range giving the best ever results in the kitchen. Not forgetting the environment, care is taken to keep energy consumption as low as possible.

CHEF-GRADE COOKING

A variety of programmes and functions guarantee **professional performance** even for less experienced chefs. For those who love to experiment in cooking but who never have the time to do so, will find that a Smeg oven becomes a reliable ally.

FAVOURITE RECIPES: The Smeg Smart Chef system is preset for certain recipes and you can add others to its memory making it even simpler and quicker to cook your favourite dishes. Just select the dish you want and the oven will program the cooking time and method automatically, even telling you which shelf to put the pan on.

TIME SAVING: as well as programming end of cooking time, some models even let you set an automatic switch-on to get cooking underway before you get home. The rapid pre-heat option also means the preset temperature is reached in just a few minutes so your favourite recipes can be cooked even faster.

PERFECT CLEANING

The Smeg research and development experts have created products designed to be highly functional and extremely easy to clean. A special PYROLITIC function, easy to clean ENAMEL lining inside the oven, a REMOVABLE ROOF LINER and the VAPOR CLEAN function all facilitate cleaning.

PYROLITIC: This automatic cleaning function works by heating the inside of the oven to 500° C at which temperature any grease stuck to the walls is simply burned off. The Pyrolitic cycle is carried out in **total safety** thanks to the quadruple glazed door which ensures that the outside oven temperature will be maintained at a relatively cool level, and is combined with a special safety device which locks the door for the duration of the process.

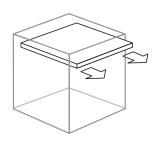


All pyrolitic ovens feature a **Cooler door**, which indicates that during the pyrolitic cleaning cycle the outer door glass will become no hotter than 55°C.

Smeg has produced two more **ingenious ideas** to make cleaning the inside of the door even easier:



All GLASS INNER DOOR A perfectly smooth surface without any screws makes it easier to remove dirt and grease.

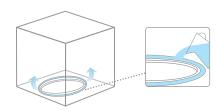


Removable roof liner

The removable roof liner collects the dirt and grease that accumulates on it, then it can be easily removed for cleaning, it can even be put in the dishwasher



REMOVABLE GLASS
With just a couple
of quick movements,
you can release the
inner door glass for
easy cleaning.





Some models feature the Vapor Clean programme, a function which **makes** cleaning simple, the cavity is cleansed using steam generated by pouring a little water into a special hollow inside the oven.

SMEG COMPACT OVENS, A COMPLETE RANGE

Multiple functions teamed with style.

45cm high compact ovens offer more options for equipping your kitchen. There are three types of compact ovens in the Smeg range: combination microwave oven, microwave oven with grill and a steam oven.

The traditional 60cm ovens from the Classic or Linear design aesthetics can be teamed with the compact ovens or coffee machines, in a column, or horizontally with a plate-warming drawer which coordinates perfectly with the oven.

All compact models are available with either a Classic or Linear aesthetic and come in various colour choices.





STEAM OVENS, A HEALTHY LIFESTYLE

A steam oven is the ideal item to complete a kitchen in which there is already a traditional oven. In addition to the many benefits of steam cooking, compact steam ovens feature a double digital display showing the temperature (40-100°C), precisely controlled by the electronic thermostat, and time separately.

The oven offers 6 functions, including:

- manual
- preset recipes where the cook time and suggested function of different types of meat, fish and vegetables dishes are automatically selected
- heating and sterilising
- defrosting





Smeg offer design-coordinated 45cm compact products with different functions and features to create a superefficient work area with its own personality and stylish looks. They can be combined with each other, including coffee machines, or teamed with standard ovens for maximum cooking versatility.

SIMPLE & INTUITIVE



Compact coffee machines are **very userfriendly**, an LCD display gives you immediate, clear information.

The machine can be programmed to automatically switch on when you want, to bring it up to the right temperature so that it's ready for you when you need it.

Every time the machine is switched on or off it performs an automatic rinsing cycle to guarantee maximum hygiene and performance. The rinsing function can also be used in order to heat the cups before pouring a coffee, a technique used by connoisseurs to intensify the aroma and taste of the coffee. An automatic stand-by function saves energy when the machine isn't being used.

SMEG COFFEE MACHINES, A STYLE CHOICE



Smeg offers built-in coffee machines to complete your kitchen, bringing a touch of style and prestige to the ambience. A **completely automatic coffee machine**, to make real, professional espresso and cappuccino from the comfort of your own home. Available with Linear or Classic design they coordinate perfectly with other appliances in the same aesthetic line.

OPTIMUM CHOICE & VERSATILITY

Smeg coffee machines offer a wide range of features to meet every need and satisfy the most discerning palate. They are equipped to adjust to personal taste by providing the option of:







3 adjustable coffee lengths (Short/Espresso, Medium & Long) and temperatures, allowing total control when making a coffee and 5 levels of coffee strength (Extra-light, Light, Medium, Strong & Extra strong)





It is also possible to use either ready ground coffee, or beans (with an adjustable grinding function) and prepare one or two cups at the same time. Milk or cappuccino can be prepared with the steam function to create a generous topping of foam, whilst there is a hot water function for making tea, hot chocolate or other hot drinks.

They also feature 2 lights, telescopic guide rails for **ergonomic access** to the coffee container, and can be adjusted for different height cups.

F67-7

60cm Thermo-ventilated electric multifunction oven, polished st/steel Energy Rating A



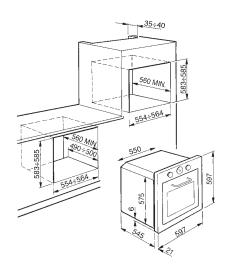
10 functions



Analogue clock, with timer and cooking finish time alarm (oven switches off automatically)
Fan for cooler touch door
Triple glazed door with heat reflective inner layer
Light reflective stainless steel oven interior door and oven exterior fan cooled
Rapid heating variable grill
Full width or 1/2 grill

STANDARD ACCESSORIES: Glass roasting/grill pan Grill mesh Chrome shelf Grill pan handle

Nominal power: 3 kW Oven capacity: 53 litres



F65-7

60cm Electric multifunction oven, polished st/steel Energy Rating A



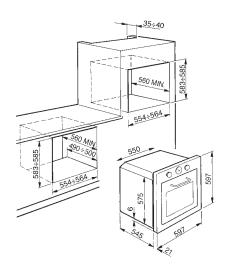
8 functions



Minute minder
Fan for cooler touch door
Triple glazed door with heat reflective inner layer
Light reflective stainless steel oven interior
door and oven exterior fan cooled Rapid heating variable grill Full width or 1/2 grill

Standard accessories: Glass roasting/grill pan Grill mesh $\hbox{Chrome shelf}$ Grill pan handle

Nominal power: 3 kW Oven capacity: 53 litres



SC166PZ-8

60cm Electric multifunction pizza oven, polished st/steel antifingerprint Energy Rating A



6 Functions



Polished antifingerprint stainless steel finish
Timer with automatic cut off for end of
cooking time
Big cavity
4 Cooking levels
"Ever clean" enamel
1 Light
Full glass inner door
Removable inner door glasses

STANDARD ACCESSORIES:
Pizza stone
Cover for pizza stone
Pizza shovel
1 Traditional tray
1 Rack

Nominal power: 3.0 kW Grill power: 2.7 kW Oven capacity: 54 litres



SC170-8

60cm Electric multifunction oven, polished





60cm Electric multifunction oven, polished ST/STEEL ANTIFINGERPRINT Energy Rating A





11 functions



Polished antifingerprint stainless steel finish Timer with automatic cut off for end of cooking time

Digital analogic display
Maxi cavity
5 Cooking levels
"Ever clean" enamel 2 Halogen lights Full glass inner door Removable inner door glasses

STANDARD ACCESSORIES: Telescopic guides 1 Deep tray 1 Traditional tray 1 Rack

Nominal power: 3.0 kW Grill power: 2.7 kW Oven capacity: 68 litres

6 Functions



Polished antifingerprint stainless steel finish Timer with automatic cut off for end of cooking time Maxi cavity
4 Cooking levels
"Ever clean" enamel Full glass inner door

STANDARD ACCESSORIES:

1 Traditional tray

1 Rack

Nominal power: 3.0 kW Grill power: 2.7 kW Oven capacity: 60 litres

Removable inner door glasses



SC170-8 SC166-8

F610AN

60cm "Newson" electric thermoventilated, **BLACK**

ENERGY RATING A



F610AB

60cm "Newson" electric thermoventilated, WHITE

ENERGY RATING A



10 Functions



Real consumption: 20% less energy than A class

Black matt glass, Soft-touch with natural anti-fingerprint effect

Touch Control LED display

Electric programmer with:

Minute minder Automatic start

Automatic end of cooking

End cooking acoustic alarm

Additional Menu programmes:

Showroom mode

Limited power consumption mode (nominal power

 $< 2.3 \, \text{kW}$

Locking function (Child safety lock)

Electronic temperature control

Rapid pre-heating

Cooking temperature range: 30-280 °C Large 68 litres cavity (+ 35% volume)

5 cooking levels Metal side supports

"Ever Clean" Enamel

Roof liner 2 Halogen lights

Full glass inner door

Removable glasses for cleaning

Safety

Fresh touch door

Tangential cooling system

Automatic heating elements/fan switches off when door is opened

Oven capacity: 68 litres Nominal power: 3,0 kW Grill power: 2,7 kW

STANDARD ACCESSORIES:

Telescopic guides (1 level, total extraction)

1 Tray (depth 40mm) 1 Tray with inserted grid

1 Chrome shelf

10 Functions



Real consumption: 20% less energy than A class

White matt glass, Soft-touch with natural anti-fingerprint effect

Touch Control LED display

Electric programmer with:

Minute minder Automatic start

Automatic end of cooking End cooking acoustic alarm

Additional Menu programmes:

Showroom mode

Limited power consumption mode (nominal power

Locking function (Child safety lock)

Electronic temperature control

Rapid pre-heating

Cooking temperature range: 30-280 °C Large 68 litres cavity (+ 35% volume)

5 cooking levels Metal side supports "Ever Clean" Enamel

Roof liner

2 Halogen lights

Full glass inner door

Removable glasses for cleaning

SAFETY

Fresh touch door

Tangential cooling system

Automatic heating elements/fan switches off when door is opened

Oven capacity: 68 litres Nominal power: 3,0 kW Grill power: 2,7 kW

STANDARD ACCESSORIES:

Telescopic guides (1 level, total extraction)

1 Tray (depth 40mm)

1 Tray with inserted grid

1 Chrome shelf



F610X

60cm "Newson" electric thermoventilated, ST/STEEL

ENERGY RATING A



FP610SG

60 cm, "Newson" Electric Thermoventilated PYROLITIC OVEN, YELLOW

ENERGY RATING A



F608SN

60cm "Newson" electric ventilated oven, black Energy Rating A



10 Functions



Real consumption: 20% less energy than A class

St/steel with anti-fingerprint treatment Touch Control LED display

Electric programmer with: Minute minder

Automatic start

Automatic end of cooking End cooking acoustic alarm

Additional Menu programmes:

Showroom mode

Limited power consumption mode (nominal power < 2.3 kW

Locking function (Child safety lock) Electronic temperature control

Rapid pre-heating

Cooking temperature range: 30-280 °C Large 68 litres cavity (+ 35% volume)

5 cooking levels Metal side supports "Ever Clean" Enamel

Roof liner 2 Halogen lights

Full glass inner door

Removable glasses for cleaning

SAFETY

Fresh touch door Tangential cooling system

Automatic heating elements/fan switches off when door is opened

Oven capacity: 68 litres

Nominal power: 3,0 kW Grill power: 2,7 kW

STANDARD ACCESSORIES:

Telescopic guides (1 level, total extraction)

1 Tray (depth 40mm) 1 Tray with inserted grid

1 Chrome shelf

10 Functions



Touch Control LCD display

Electric programmer with: Minute minder, automatic start Automatic end of cooking End cooking acoustic alarm

Additional Menu programmes: Showroom mode,

Limited power consumption mode ECOlogic (nominal power < 2.3 kW) Locking function (Child safety lock) Electronic temperature control

Rapid pre-heating

Temperature range: 30-280 °C

Large 68 litres cavity (+ 35% volume) 5 cooking levels

Metal side supports Ever Clean Enamel

Roof liner

2 Halogen lights

Full glass inner door

Removable glasses for cleaning

4 glasses "Cool door" Tangential cooling system

Automatic heating elements/fan switch off when

the door is open

Automatic door block during pyrolisis

Oven capacity: 68 litres Nominal power: 3,0 kW Grill power: 2,7 kW

STANDARD ACCESSORIES:

Telescopic guides (1 level, partial extraction)

1 Deep tray (depth 40mm)

1 Traditional tray (20mm) with insert rack

1 Rack.

1 Rotisserie kit

6 Functions



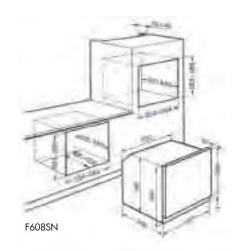
Black Silver knobs 3 knobs

Minute minder and end cooking (automatic switch off) End cooking acoustic alarm Cooking temperature range: 50-250 °C

Big 60 litres cavity 4 cooking levels Moulded sides Ever Clean Enamel 1 light Full glass inner door Removable internal glass for cleaning Tangential cooling system

Oven capacity: 60 litres Nominal power: 3,0 kW Grill power: 2.7 kW

Standard accessories: 1 Traditional tray (20mm), 1 Rack



SCP115X

60cm "LINEAR SERIES" PYROLITIC MULTIFUNCTION OVEN, ST/STEEL Energy Rating A



SCP115A-1

60cm "LINEAR SERIES" PYROLITIC MULTIFUNCTION OVEN, ANTHRACITE ENERGY RATING A



12 functions



Touch control 3 LED Display Electronic programmer Rapid pre-heating Removable inner door glasses Full glass inner door

Maxi cavity
5 cooking levels
"Ever clean" enamel Roof liner

2 halogen lights "Cool door" 4 glasses

Automatic door block during pyrolisis

STANDARD ACCESSORIES: Telescopic guides 1 Deep tray

1 Traditional tray

2 Racks Rotisserie kit

Nominal power: 3.0 kW Grill power: 2.7 kW
Oven capacity: 68 litres

12 functions

Touch control 3 LED Display Electronic programmer Rapid pre-heating Removable inner door glasses Full glass inner door Maxi cavity
5 cooking levels
"Ever clean" enamel Roof liner 2 halogen lights "Cool door" 4 glasses Automatic door block during pyrolisis

STANDARD ACCESSORIES: Telescopic guides

1 Deep tray 1 Traditional tray

2 Racks Rotisserie kit

Nominal power: 3.0 kW Grill power: 2.7 kW Oven capacity: 68 litres



SCP115X SC115A-1

SC115A-1

60cm "Linear series" electric multinfunction oven, anthracite Energy Rating A



SC115X

60Cm "Linear series" electric multinfunction oven, st/steel Energy Rating A



SC115

60Cm "Linear series" electric multinfunction oven, silver glass Energy Rating A



10 functions



Touch control 3 LED Display Electronic programmer Removable inner door glasses Full glass inner door Maxi cavity 5 cooking levels "Ever clean" enamel Roof liner 2 halogen lights "Cool door"

STANDARD ACCESSORIES: Telescopic guides 1 Deep tray 1 Traditional tray 2 Racks Rotisserie kit

Nominal power: 3.0 kW Grill power: 2.7 kW Oven capacity: 68 litres

10 functions

Touch control 3 LED Display
Electronic programmer
Removable inner door glasses
Full glass inner door
Maxi cavity
5 cooking levels
"Ever clean" enamel
Roof liner
2 halogen lights
"Cool door"

STANDARD ACCESSORIES: Telescopic guides 1 Deep tray 1 Traditional tray 2 Racks Rotisserie kit

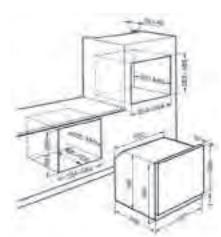
Nominal power: 3.0 kW Grill power: 2.7 kW Oven capacity: 68 litres

10 functions

Touch control 3 LED Display Electronic programmer Removable inner door glasses Full glass inner door Maxi cavity 5 cooking levels "Ever clean" enamel Roof liner 2 halogen lights "Cool door"

STANDARD ACCESSORIES:
Telescopic guides
1 Tray
1 Tray with inserted grill
1 Chrome shelf

Nominal power: 3.0 kW Grill power: 2.7 kW Oven capacity: 68 litres



SC115A-1 SC115X SC115

SC112PZ-8

60cm "LINEAR SERIES" ELECTRIC MULTIFUNCTION PIZZA OVEN, ST/STEEL ENERGY RATING A



12 functions



Digital electronic programmer with multi-display Back-lit knobs 2 LED Display

Rapid pre-heating

Removable inner door glasses

Full glass inner door Cool door/fresh touch

Maxi cavity

Bread proving function

5 Cooking levels

Electronic thermostatic controls

"Ever clean" enamel

Roof liner

2 Halogen lights

"Cool door"

STANDARD ACCESSORIES:

Pizza stone

Cover for pizza stone

Pizza shovel

Telescopic guides

1 Deep tray

1 Traditional tray

1 Rack

Nominal power: 3.0 kW Grill power : 2.7 kW Oven capacity: 60 litres



60cm "LINEAR SERIES" ELECTRIC MULTIFUNCTION OVEN, ST/STEEL ENERGY RATING A



12 functions



Digital electronic programmer with multi-display Back-lit knobs 2 LED Display

Rapid pre-heating

Removable inner door glasses Full glass inner door

Cool door/fresh touch

Maxi cavity

Bread proving function

5 Cooking levels

Electronic thermostatic controls

"Ever clean" enamel

Roof liner

2 Halogen lights

"Cool door"

STANDARD ACCESSORIES:

Telescopic guides

1 Deep tray

1 Traditional tray

1 Rack

Nominal power: 3.0 kW Grill power: 2.7 kW Oven capacity: 68 litres

SC112B-8

60cm "LINEA SERIES" ELECTRIC MULTIFUNCTION OVEN, WHITE Energy Rating A



12 functions

Digital electronic programmer with multi-display

Back-lit knobs 2 LED Display

Rapid pre-heating

Removable inner door glasses Full glass inner door

Cool door/fresh touch

Maxi cavity

Bread proving function

5 Cooking levels

Electronic thermostatic controls

"Ever clean" enamel

Roof liner

2 Halogen lights "Cool door"

STANDARD ACCESSORIES:

Telescopic guides

1 Deep tray 1 Traditional tray

1 Rack

Nominal power: 3.0 kW Grill power: 2.7 kW Oven capacity: 68 litres



SC112PZ-8 SC112-8 SC112B-8

SCP112PZ8

60cm "LINEAR SERIES" PYROLITIC MULTIFUNCTION OVEN, ST/STEEL Energy Rating A



SCP112-8

60cm "LINEAR SERIES" PYROLITIC MULTIFUNCTION OVEN, ST/STEEL ENERGY RATING A



SCP112N-8

60cm "LINEAR SERIES" PYROLITIC MULTIFUNCTION OVEN, BLACK Energy Rating A



12 functions



Digital electronic programmer with multi-display Back-lit knobs 2 LED Display

Rapid pre-heating

Removable inner door glasses Full glass inner door

Cool door/fresh touch

Maxi cavity

Bread proving function

5 Cooking levels

Electronic thermostatic controls

"Ever clean" enamel

Roof liner

2 Halogen lights

"Cool door"

STANDARD ACCESSORIES:

Pizza stone

Cover for pizza stone

Pizza shovel

Telescopic guides

1 Deep tray

1 Traditional tray

1 Rack

Rotisserie kit

Nominal power: 3.0 kW Grill power: 2.7 kW Oven capacity: 60 litres

12 functions

Digital electronic programmer with multi-display

Back-lit knobs 2 LED Display

Rapid pre-heating

Removable inner door glasses Full glass inner door

Cool door/fresh touch

Maxi cavity

5 Cooking levels

Electronic thermostatic controls

"Ever clean" enamel

Roof liner

2 Halogen lights

"Cool door"

STANDARD ACCESSORIES:

Telescopic guides

1 Deep tray

1 Traditional tray

1 Rack

Rotisserie kit

Nominal power: 3.0 kW Grill power: 2.7 kW

Oven capacity: 68 litres

Available in the following versions:

Silver glass White

SCP112SG8 SCP112B-2

12 functions

Digital electronic programmer with multi-display

Back-lit knobs 2 LED Display

Rapid pre-heating

Removable inner door glasses Full glass inner door

Cool door/fresh touch

Maxi cavity

5 Cooking levels

Electronic thermostatic controls

"Ever clean" enamel

Roof liner

2 Halogen lights

"Cool door"

STANDARD ACCESSORIES:

Telescopic guides

1 Deep tray

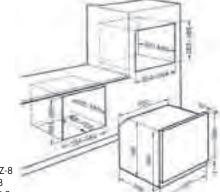
1 Traditional tray

1 Rack

Rotisserie kit

Nominal power: 3.0 kW Grill power: 2.7 kW Oven capacity: 68 litres





SCP112PZ-8 SCP112-8 SCP112N-8

SC109-8

60cm "Linear series" electric multifunction oven, st/steel Energy Rating A



8 functions



Back-lit knobs 2 LED Display
Digital electronic clock/programmer
Maxi cavity
4 cooking levels
"Ever clean" enamel
Roof liner
Removable inner door glasses
Full glass inner door

Standard accessories:

1 Traditional tray with insert rack

1 Rack

Nominal power: 3.0 kW Grill power: 1.8 kW Oven capacity: 60 litres



SC106PZ8

60cm "Linear series" electric multifunction oven, st/steel Energy Rating A



SC106-8

60cm "Linear series" electric multifunction oven, st/steel Energy Rating A



8 functions



1 LED Display
Digital electronic clock/programmer
Rapid pre-heating
Removable inner door glasses
Maxi cavity
4 cooking levels
Full glass inner door

STANDARD ACCESSORIES:
Pizza stone
Cover for pizza stone
Pizza shovel
1 Traditional tray
1 Rack

"Ever clean" enamel

Oven capacity: 54 litres Nominal power: 3.0 kW Grill power: 1.8 kW

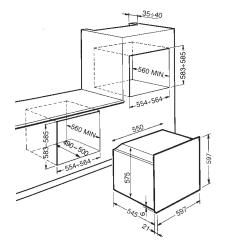
8 functions

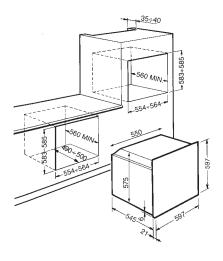


1 LED Display
Digital electronic clock/programmer
Rapid pre-heating
Removable inner door glasses
Full glass inner door
Maxi cavity
4 cooking levels
"Ever clean" enamel

Standard accessories: 1 Rack 1 Traditional tray

Nominal power: 3.0 kW Grill power: 1.8 kW Oven capacity: 60 litres





SC106B-8

60cm "LINEAR SERIES" ELECTRIC MULTIFUNCTION OVEN, WHITE ENERGY RATING A



SC106N-8

60cm "LINEAR SERIES" ELECTRIC MULTIFUNCTION OVEN, BLACK Energy Rating A



8 functions



1 LED Display

Digital electronic clock/programmer Rapid pre-heating Removable inner door glasses

Full glass inner door

Maxi cavity
4 cooking levels "Ever clean" enamel

STANDARD ACCESSORIES:

1 Rack

1 Traditional tray

Nominal power: 3.0 kW Grill power: 1.8 kW Oven capacity: 60 litres

8 functions



1 LED Display

Digital electronic clock/programmer Rapid pre-heating Removable inner door glasses Full glass inner door

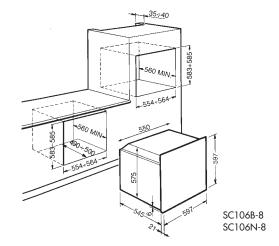
Maxi cavity
4 cooking levels "Ever clean" enamel

Standard accessories:

1 Rack

1 Traditional tray

Nominal power: 3.0 kW Grill power: 1.8 kW Oven capacity: 60 litres



SC106AL-8

60cm "LINEAR SERIES" ELECTRIC MULTIFUNCTION OVEN, ALUMINIUM Energy Rating A



SC106SG-8

60cm "LINEAR SERIES" ELECTRIC MULTIFUNCTION OVEN, SILVER GLASS Energy Rating A



8 functions



1 LED Display

Digital electronic clock/programmer

Rapid pre-heating
Removable inner door glasses

Full glass inner door

Maxi cavity
4 cooking levels

"Ever clean" enamel

STANDARD ACCESSORIES:

1 Rack

1 Traditional tray

Nominal power: 3.0 kW Grill power: 1.8 kW Oven capacity: 60 litres

8 functions



1 LED Display

Digital electronic clock/programmer

Rapid pre-heating

Removable inner door glasses Full glass inner door

Maxi cavity
4 cooking levels

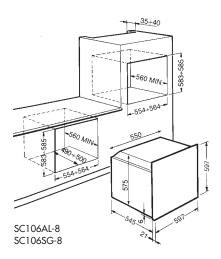
"Ever clean" enamel

Standard accessories:

1 Rack

1 Traditional tray

Oven capacity: 60 litres Nominal power: 3.0 kW Grill power: 1.8 kW



DOSC36X

60cm "Classic" electric thermoventilated double oven, st/steel Energy Rating A



MAIN OVEN: 8 functions



Analogue LED electronic programmer Air cooling system Triple glazed removable door Removable inner door glass "Ever clean" enamel 5 cooking levels Maxi plus oven capacity 68 litres Forced air convection 0.79 kWh Cool door/fresh touch

Auxiliary oven:

4 functions



Air cooling system
Triple glazed removable door
Removable inner door glass
Variable grill
"Ever clean" enamel
Oven capacity 33 litres

Standard accessories: 2 Racks Catalytic panels

Nominal power 5.5 kW



DUSC36X

60cm "Classic" electric thermoventilated double oven, st/steel Energy Rating AA



MAIN OVEN: 8 functions



Analogue LED electronic programmer
Air cooling system
Close door grilling
Triple glazed removable door
Removable inner door glass
"Ever clean" enamel
4 cooking levels
Maxi plus oven capacity 60 litres
Forced air convection 0.79 kWh
Cool door/fresh touch

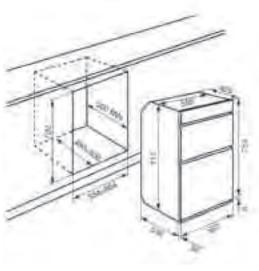
AUXILIARY OVEN: 4 functions

ECO

Air cooling system Close door grilling Triple glazed removable door Removable inner door glass Variable grill "Ever clean" enamel Oven capacity 33 litres

Standard accessories: 2 Racks Catalytic panels

Nominal power 5.5 kW



SE20XMFR8

90cm "Classic" electric multifunction oven, st/steel Energy Rating A

SE995XR-8

90cm "Classic" electric multifunction oven, st/steel Energy Rating A





8 functions



48cm reduced height model Digital electronic programmer 4 Cooking levels "Ever clean" enamel 1 Light Rotisserie

STANDARD ACCESSORIES: Catalytic panels Rotisserie kit 2 Tray 2 Racks

Nominal Power: 3.3 kW Grill power: 2.9 kW Oven capacity: 70 litres

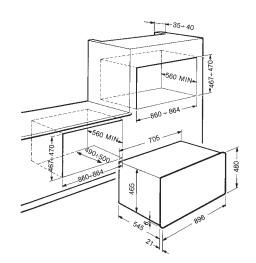
6 functions

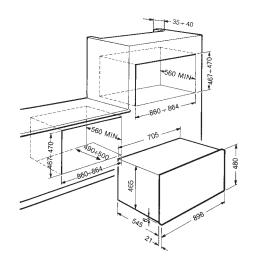


6 Functions
48cm reduced height model
Digital electronic programmer
4 Cooking levels
"Ever clean" enamel
1 Light
Rotisserie

STANDARD ACCESSORIES: Catalytic panels Rotisserie kit 2 Tray 2 Racks

Nominal Power: 3.3 kW Grill power: 2.9 kW Oven capacity: 70 litres





SE995XT-7

90cm Electric Multifunction Oven and Integrated Panini Toaster Energy Rating A

S20XMF-8

90cm "Classic" electric multifunction oven, st/steel Energy Rating A





10 Functions



Extra wide oven
Digital electronic programmer
Cooling fan
Triple glazed removable door
Automatic switch-off when door is open
Special pizza cooking function
Rotisserie
Integrated panini toaster facility with timer

STANDARD ACCESSORIES:
Roasting/grill pan
Enamelled tray
2 Chrome shelves
Roof liner
Rotisserie kit
Pizza stone and cover

Nominal power: 3.3 kW Grill power: 2.8 kW Main oven capacity: 70 litres



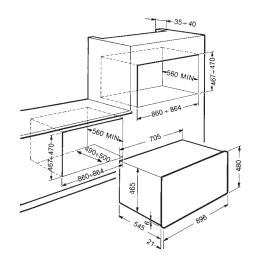
8 Functions

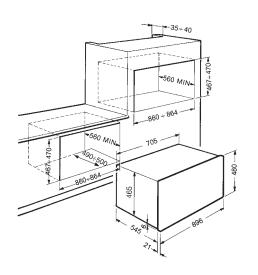


Digital electronic programmer 4 Cooking levels "Ever clean" enamel 1 Light Rotisserie

STANDARD ACCESSORIES: 2 Trays 2 Racks Rotisserie kit

Nominal Power: 3.30 kW Grill power: 2.9 kW Oven capacity: 70 litres





SE900GX

90cm "Classic" gas oven, st/steel Energy Rating Not Applicable



3 functions



Minute minder with end of cooking alarm Electronic ignition Double glazed removable door Removable inner door glass Rotisserie

STANDARD ACCESSORIES: Roasting/grill pan Chrome shelf Rotisserie kit Electric grill Stay clean liners

Nominal power: 2.0 kW Oven capacity: 70 litres



SE90GXBR2

90cm "Classic" gas oven, st/steel Energy Rating Not Applicable



SC709X-2

70cm frameless "Classic" electric multifunction oven, antifingerprint st/steel Energy Rating A



3 functions



Minute minder with end of cooking alarm Electronic ignition Double glazed removable door Removable inner door glass Rotisserie

STANDARD ACCESSORIES: Roasting/grill pan 2 Chrome shelves Rotisserie kit Gas grill

Nominal power: 100 Watt Oven capacity: 70 litres

10 functions

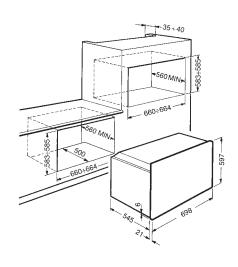


Analogue LED electronic clock /timer
Triple glazed removable door
Removable inner door glass
Grill
Cooling fan
Automatic oven switch off when door is open
Rotisserie

STANDARD ACCESSORIES: Roasting/grill pan Enamelled tray Chrome shelf Rotisserie kit Stay clean liners

Nominal power: 3.1 kW Grill power: 2.9 kW Oven capacity: 70 litres





SCP399X-8

60cm "Classic" electric termoventilated pyrolitic OVEN, ANTIFINGERPRINT, ST/STEEL

Energy Rating A



SC399X-8

60cm "Classic" electric multifunction oven, antifingerprint, st/steel Energy Rating A



10 functions



Antifingerprint stainless steel finish Electronic programmer

Maxi cavity

5 Cooking levels
"Ever clean" enamel

Roof liner

2 Halogen lamps Full glass inner door

Removable internal glass

Cool door/fresh touch

STANDARD ACCESSORIES: Telescopic guides

Deep tray

Traditional tray

Rack

Rotisserie

Nominal Power: 3.0 kW Grill power: 2.7 kW Oven capacity: 68 litres

11 functions



Antifingerprint stainless steel finish

Electronic programmer

Maxi cavity

5 Cooking levels
"Ever clean" enamel

Roof liner

2 Halogen lamps

Full glass inner door Removable internal glass

Cool door/fresh touch

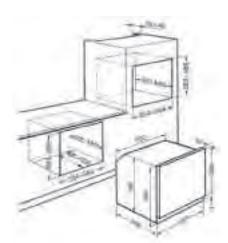
Standard accessories: Telescopic guides

Deep tray

Traditional tray

Nominal power: 3.0 kW Grill power 2.7 kW

Oven capacity: 68 litres



SCP399X-8 SC399X-8

SC388X-8

60cm "Classic" electric thermoventilated oven, antifingerprint, st/steel Energy Rating A



SC381X-8

60cm "Classic" electric multifunction oven, antifingerprint, st/steel Energy Rating A



SC381XPZ8

60cm "Classic" electric multifunction pizza oven, antifingerprint, st/steel Energy Rating A



9 functions



Cleaning function vapour clean 5 cooking levels "Ever clean" enamel Roof liner 2 Halogen lamps Full glass inner door Removable inner door glasses Cool door/fresh touch

Standard accessories: Traditional tray Rack

Nominal power: 3.0 kW Grill power 2.7 kW Oven capacity: 68 litres

6 functions



Timer with automatic cut off for end of cooking time 4 cooking levels
Big cavity
"Ever clean" enamel

"Ever clean" ename! Triple glazed removable door Grill

Removable inner door glasses

1 Traditional tray 1 Rack

Standard accessories:

Nominal power: 3.0 kW Grill power: 2.7 kW Oven capacity: 60 litres

6 functions



Timer with automatic cut off for end of cooking time 4 cooking levels

Big cavity
"Ever clean" enamel
Triple glazed removable door
Grill
Removable inner door glasses

STANDARD ACCESSORIES: Pizza stone Cover for pizza stone Pizza shovel Traditional tray Rack

Nominal power: 3.0 kW Grill power: 2.7 kW Oven capacity: 54 litres







S340GXBR1

60cm "Classic" gas oven, st/steel Energy Rating Not Applicable



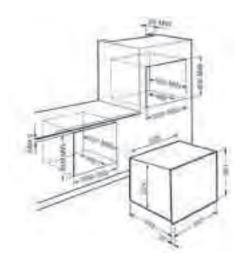
3 functions



Minute minder with end of cooking alarm Electronic ignition
Double glazed removable door
Rotisserie

STANDARD ACCESSORIES: Enamelled tray Chrome shelf Gas grill Rotisserie kit

Nominal power: 0.75 kW Oven capacity 51 litres



SC341GX-8

60cm "Classic" gas oven, antifingerprint, st/steel Energy Rating Not Applicable



60cm "Classic" gas oven, antifingerprint, st/steel Energy Rating Not Applicable





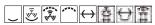
2 functions



Gas safety valve
Triple glazed removable door
Removable inner door glasses

STANDARD ACCESSORIES: Grid large Enamelled deep tray

Electrical connection: 1.9 kW Oven capacity: 68 litres 8 functions



"Ever clean" enamel Gas safety valve Rotisserie Triple glazed removable door Removable inner door glasses

STANDARD ACCESSORIES:
Grid insert for tray
Grid rear stopper
Enamelled tray
Enamelled deep tray
Partial extraction telescopic guides
Rotisserie

Electrical connection: 1.9 kW Oven capacity: 70 litres





SC250X-8

60cm "Contemporary" electric multifunction oven, st/steel Energy Rating A



SC485X-8

60cm "Selection" electric multifunction oven, antifingerprint, st/steel Energy Rating A



SC465X-8

60cm "Selection" electric multifunction oven, antifingerprint, st/steel Energy Rating A



6 Functions



Minute minder and end cooking
Big cavity
4 cooking levels
"Ever clean" enamel
1 Light
Full glass inner door
Removable internal glass for cleaning

Standard accessories: 1 Traditional tray 1 Rack

Nominal power: 3.0 kW Grill power: 2.7 kW Oven capacity: 60 litres

8 Functions



Antifingerprint st/steel
Vapor clean function
Electronic programmer
Limited power consumption mode
Locking function
Rapid pre-heating
Big cavity
"Ever clean" enamel
4 cooking levels
1 Light
Full glass inner door
Removable internal glass for cleaning

Standard accessories: 1 Traditional tray 1 Rack

Nominal power: 3.0 kW Grill power: 1.8 kW Oven capacity: 60 litres

6 Functions



Big cavity
"Ever clean" enamel
4 cooking levels
1 Light
Full glass inner door
Removable internal glass for cleaning

Standard accessories: 1 Traditional tray 1 Rack

Nominal power: 3.0 kW Grill power: 2.7 kW Oven capacity: 60 litres

AVAILABLE IN THE FOLLOWING VERSIONS:
Black SC465N-8
White SC465B-8











SC425X-8

60cm "Selection" electric oven, antifingerprint, st/steel Energy Rating A



SC420GN-8

60cm "Selection" gas/electric oven, black glass

ENERGY RATING NOT APPLICABLE



4 Functions



Minute minder
Acoustic alarm
Big cavity
"Ever clean" enamel
4 cooking levels
1 Light
Full glass inner door
Removable internal glass for cleaning

Standard accessories: 1 Traditional tray 1 Rack

Nominal power: 3.0 kW Grill power: 2.7 kW Oven capacity: 60 litres

2 Functions



Electric grill
Minute minder
End cooking acoustic alarm
"Ever clean" enamel
4 cooking levels
1 Light
Full glass inner door
Removable internal glass for cleaning

Standard accessories: 1 Traditional tray 1 Rack

Nominal power: 2.0 kW Grill power: 1.8 kW Oven capacity: 60 litres





SC578X-8

60cm "Selection" electric multifunction oven, antifingerprint st/steel Energy Rating A



9 functions



Digital display
Vapor clean function
End cooking acoustic alarm
Acoustic alarm Big cavity
"Ever clean" enamel
4 cooking levels
1 Light Full glass inner door Removable internal glass for cleaning

Standard accessories: 1 Traditional tray 1 Rack

Nominal power: 3.0 kW Grill power: 2.7 kW Oven capacity: 60 litres



SC561X-8

60cm "Selection" electric multifunction oven, antifingerprint st/steel

ENERGY RATING A



SC561N-8

60cm "Selection" electric multifunction oven, black

Energy Rating A



SC521X-8

60cm "Selection" electric oven, antifingerprint st/steel Energy Rating A



6 functions



End cooking acoustic alarm

Acoustic alarm

Big cavity

"Ever clean" enamel

4 cooking levels

1 Light

Full glass inner door

Removable internal glass for cleaning

STANDARD ACCESSORIES:

1 Traditional tray

1 Rack

Nominal power: 3.0 kW Grill power: 2.7 kW Oven capacity: 60 litres 6 functions



End cooking acoustic alarm

Acoustic alarm

Big cavity

"Ever clean" enamel

4 cooking levels

1 Light

Full glass inner door

Removable internal glass for cleaning

Standard accessories:

1 Traditional tray

1 Rack

Nominal power: 3.0 kW Grill power: 2.7 kW Oven capacity: 60 litres 3 functions



Minute minder

Acoustic alarm

Big cavity

"Ever clean" enamel

4 cooking levels

1 Light

Full glass inner door

Removable internal glass for cleaning

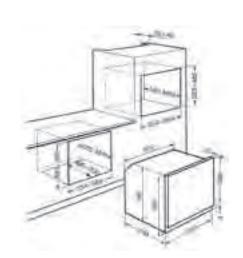
Standard accessories:

1 Traditional tray

1 Rack

Nominal power: 3.0 kW Grill power: 2.7 kW Oven capacity: 60 litres





SC45V2

45 cm "Linear series" steam compact oven, st/steel

ENERGY RATING NOT APPLICABLE (STEAM)



45cm reduced height compact oven

6 Functions



Manual steam cooking Meat cooking Fish cooking Vegetable cooking Regeneration function Defrost

Electronic programmer with:
Minute timer
Delay timer 24 h (automatic ignition)
End of cooking with alarm (automatic switch off)
White LED

Double digital display

Illuminated symbols indicating functions

Recipes already programmed for different types of meat, fish and vegetables

Water level light

Temperature 40°C - 100°C regulated in steps of 5°C

Electronic temperature control Stainless steel interior 1.4 Litre water tank Show-room function (Demo) Power ECO mode Child lock

Double glazed door Tangential cooling system

STANDARD ACCESSORIES:

- 1 St/steel deep tray
- 1 Perforated st/steel tray
- 1 Rack

Nominal power: 1.8 kW Oven capacity: 35 litres 13 Amp power supply

AVAILABLE IN THE FOLLOWING VERSION:

Black SC45VNE2



SC45VNE2

SC45MF2

$45\mbox{cm}$ "Linear series" compact multifunction oven, st/steel

ENERGY RATING A



45cm reduced height compact oven

10 functions



Electronic timer with end of cooking alarm
Triple glazed removable cooler door
Removable inner doors
Cooling fan
Tilting grill
Automatic switch off when door is open

Digital electronic programmer with multi-display

STANDARD ACCESSORIES: Roasting/grill pan Chrome shelf

Nominal power: 2.9 kW Oven capacity: 41 litres 13 Amp power supply

Available in the following version:

Black SC45MFNE2

SC45MC2

60cm "Linear series" compact combination microwave oven, st/steel

ENERGY RATING NOT APPLICABLE



45cm reduced height compact oven

9 Functions

Digital electronic programmer with multi-display Electronic timer with end of cooking alarm Double glazed door Stainless steel oven interior 32cm Glass turntable Cooling fan Tilting grill

STANDARD ACCESSORIES: Chrome grill support Glass tray Chrome shelf

Pizza function

Nominal power: 3.4 kW (with option limitation to

2.0 kW)

Microwave output power: 1.0 kW Oven capacity: 34 litres 30 Amp power supply

Available in the following version:

Black SC45MCNE2



SC45V2 SC45MF2 SC45MC2



SC45MFNE2



SC45M2

$45 \mbox{cm}$ "Linear series" compact microwave oven, st/steel

ENERGY RATING NOT APPLICABLE



45cm reduced height compact oven

6 Functions



Digital electronic programmer with multi-display Electronic timer with end of cooking alarm Double glazed door Cooling fan Tilting grill Pizza function

STANDARD ACCESSORIES: Pizza shovel Glass tray Wire shelf

Nominal power: 3.3 kW Microwave output power: 1.0 kW Oven capacity: 37 litres

Oven capacity: 3/ litres 30 Amp power supply

SC45MNE2

$45 \mbox{cm}$ "Linear series" compact microwave oven, black

ENERGY RATING NOT APPLICABLE



45cm reduced height compact oven

6 Functions

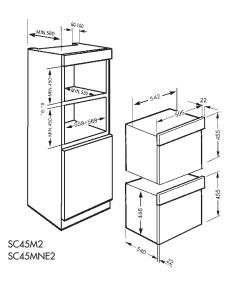


Digital electronic programmer with multi-display Electronic timer with end of cooking alarm Double glazed door Cooling fan Tilting grill Pizza function

STANDARD ACCESSORIES: Pizza shovel Glass tray Wire shelf

Nominal power: 3.3 kW Microwave output power: 1.0 kW

Oven capacity: 37 litres 30 Amp power supply



S45VX2

45cm "Classic" steam compact oven, antifingerprint, st/steel Energy Rating Not Applicable (Steam)



45cm reduced height compact oven

6 functions



Manual steam cooking Meat cooking Fish cooking Vegetable cooking Regeneration function Defrost

Electronic programmer with:

limer

Delay timer 24 h (automatic ignition) End of cooking with alarm (automatic switch off) White LED

Double digital display

Illuminated symbols indicating functions

Recipes already programmed for different types of meat, fish and vegetables

Water level light

Temperature 40°C - 100°C regulated in steps of 5°C

Electronic temperature control Stainless steel interior 1.4 Litre water tank

Show-room function (Demo) Power ECO mode

Child lock

Double glazed door Tangential cooling system

STANDARD ACCESSORIES:

1 St/steel deep tray

1 Perforated st/steel tray

1 Rack

Nominal power: 1.8 kW Oven capacity: 35 litres 13 Amp power supply

S45MFX2

45cm "Classic" compact multifunction oven, antifingerprint, st/steel $_{\mbox{\footnotesize Energy Rating A}}$



45cm reduced height compact oven

10 functions

Digital electronic programmer with multi-display Electronic timer with end of cooking alarm Triple glazed removable cooler door Removable inner doors Cooling fan Tilting grill Automatic switch off when door is open

STANDARD ACCESSORIES: Roasting/grill pan Chrome shelf

Nominal power: 2.9 kW Oven capacity: 41 litres 13 Amp power supply



45cm Compact multifunction oven, combination microwave, antifingerprint, st/steel Energy Rating Not Applicable



45cm reduced height compact oven

9 functions

Digital electronic programmer with multi-display Electronic timer with end of cooking alarm Double glazed removable door Cooling fan Tilting grill Pizza function

STANDARD ACCESSORIES: Pizza shovel Glass tray Wire shelf

Nominal power: 3.4 kW (with option limitation to

2.0 kW)

Microwave output power: 1.0 kW

Oven capacity: 37 litres 30 Amp power supply



\$45VX2 \$45MFX2 \$45MCX2


S45MX2

45cm "Classic" compact microwave oven, antifingerprint, st/steel Energy Rating Not Applicable



45cm reduced height compact oven

6 Functions



Digital electronic programmer with multi-display Electronic timer with end of cooking alarm Double glazed door Cooling fan Tilting grill Pizza function

STANDARD ACCESSORIES: Pizza shovel Glass tray Wire shelf

Nominal power: 3.3 kW Microwave output power: 1.0 kW Oven capacity: 37 litres 30 Amp power supply

SC445MCX2

60cm "Selection" compact combination microwave oven, antifingerprint, st/steel energy rating not applicable



45cm reduced height compact oven

10 Functions



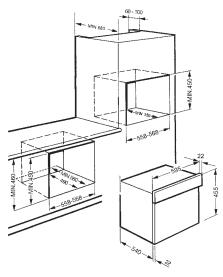
2 LED display

Time setting options: start and stop
End of cooking acoustic alarm
Maximum temperature: 220°C
Stainless steel oven interior
Lighting when door is open
Heating and microwave stop element when door is open
Tangential cooling system

STANDARD ACCESSORIES:
1 Grid large
1 Grid tray

Nominal power: 3.4 kW Microwave output power: 1.0 kW Oven capacity: 34 litres 30 Amp power supply





CT15-2

14cm Height "Linear Series" built-in warming drawer, st/steel

CT15NE-2

14 Cm Height "Linear series" built-in warming drawer, black

CT29-2

29cm Height "Linear series" built-in warming drawer, st/steel and stopsol glass



Both items together fit standard 60cm aperture Suitable for fitting directly beneath a 45cm compact "Linear series" ovens
Maximum load weight: 45kg
Minute minder with automatic switch off, can be set from 0 to 240 minutes
Drawer has 400 W heater, and is fitted with a tangential cooling fan
Temperature range 30-75°C
Electronic touch controls

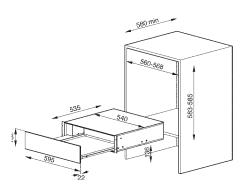


Both items together fit standard 60cm aperture Suitable for fitting directly beneath a 45cm compact "Linear series" ovens Maximum load weight: 45kg Minute minder with automatic switch off, can be set from 0 to 240 minutes Drawer has 400 W heater, and is fitted with a tangential cooling fan Temperature range 30-75°C Electronic touch controls



Suitable for 60cm "Linear series" ovens
Anti-slip mat
Electronic touch controls
Temperature range from 30 to 75 °C
Keep food warm
Low temperature cooking
Adjustable timer from 0 to 240 minutes with
automatic switch off
Delay timer until 10h (9h 50m)
On/Off pilote lamp
Maximum weight allowed (above the draw): 45kg
Maximum weight allowed (inside the draw): 25kg
Power heating element: 500 W
Dimensions (mm): W 595 x H 294 x D 545
Voltage/ Frequency 220-240 V/ 50-60 Hz

STANDARD ACCESSORIES: 1 Grid



CT15-2 CT15NE-2




CT15X

14cm Height "Classic" built-in warming drawer, antifingerprint st/steel



29cm Height "Classic" built-in warming drawer, st/steel





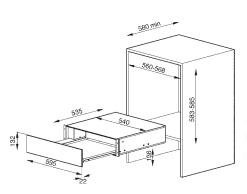
Both items together fit standard 60cm aperture Suitable for fitting directly beneath a 45cm compact "Classic" ovens Maximum load weight: 45kg Minute minder with automatic switch off, can be set from 0 to 240 minutes Drawer has 400 W heater, and is fitted with a tangential cooling fan Temperature range 30-75°C Electronic touch controls

Suitable for 60cm "Classic" ovens
Anti-slip mat
Electronic touch controls
Temperature range from 30 to 75 °C
Keep food warm
Low temperature cooking
Adjustable timer from 0 to 240 minutes with
automaticswitch off
Delay timer until 10h (9h 50m)
On/Off pilote lamp
Maximum weight allowed (above the draw): 45kg
Maximum weight allowed (inside the draw): 25kg
Power heating element: 500 W
Dimensions (mm): W 595 x H 294 x D 545

Voltage/Frequency 220-240 V/50-60 Hz

Standard accessories:

1 Grid





FMC30X-2

45cm Built-in combi microwave oven ANTIFINGERPRINT, ST/STEEL

FMC24N-2

38cm Built-in combi microwave oven, black

FME24X-2

38cm Built-in microwave oven antifingerprint, ST/STEEL



6 cooking functions



St/steel with fingerproof treatment

LED display

4 Microwave power levels

Electronic programmer

St/steel interior

Cooling system

Automatic switch off when door is open Microwave output power 900 W

Oven capacity: 30 litres

STANDARD ACCESSORIES:

1 Rack

2 Plates

Frame kit



6 cooking functions



LED display

4 Microwave power levels

Cooking and defrost automatic functions

Electronic programmer

St/steel interior

Cooling system

Automatic switch off when door is open

Microwave output power 900 W Oven capacity: 24 litres

STANDARD ACCESSORIES:

1 Rack

2 Rotisserie kit

1 Glass dish

Frame kit

AVAILABLE IN THE FOLLOWING VERSION:

St/steel

FMC24X-2



3 cooking functions



St/steel with fingerproof treatment

LED display

5 Microwave power levels

Cooking and defrost automatic functions Special pizza function

Electronic programmer

St/steel interior

Cooling system

Automatic switch off when door is open

Microwave output power 900 W

Oven capacity: 24 litres

STANDARD ACCESSORIES:

1 Rack

1 Pizza dish

Frame kit

AVAILABLE IN THE FOLLOWING VERSIONS:

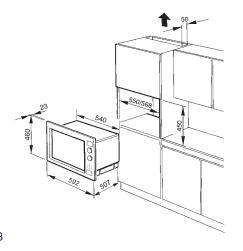
White FME24B



FMC24X-2



FME24B-2







FMS20TCK

38cm Built-in microwave antifingerprint, st/steel

FME20EX3

38 cm Built-in microwave oven antifingerprint, st/steel

FME20TC3

38cm Built-in microwave oven antifingerprint, st/steel







St/steel with fingerproof treatment

St/steel interior

Electronic programmer

Digital clock

5 Microwave power levels

Oven capacity 20 litres

60 Hertz

110 V



3 cooking functions



St/steel with fingerproof treatment

Digital clock

5 Microwave power levels

Cooking and defrost automatic functions

Electronic programmer

Programmable memory functions

Auto calculation of defrosting by time or weight

St/steel interior

Cooling system

Safety children security system

Microwave output power 850 W

Oven capacity: 20 litres

STANDARD ACCESSORIES:

1 Glass dish

Chrome grill support

Frame kit



3 cooking functions



St/steel with fingerproof treatment

Digital clock

5 Microwave power levels

Cooking and defrost automatic functions

Electronic programmer

Programmable memory functions

Auto calculation of defrosting by time or weight

St/steel interior

Cooling system

Safety children security system

Microwave output power $850~\mathrm{W}$

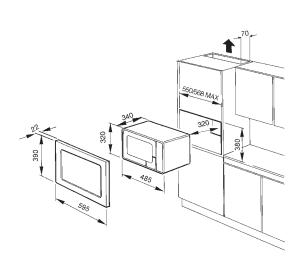
Oven capacity: 20 litres

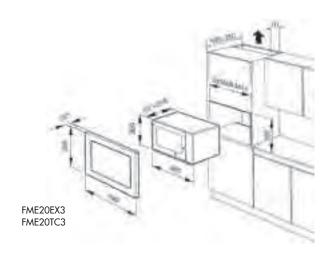
Standard accessories:

1 Glass dish

Chrome grill support

Frame kit





FME120

38 cm "Linear" microwave oven with electric GRILL, ST/STEEL

MI20X

BUILT-IN MICROWAVE OVEN ANTIFINGERPRINT, ST/STEEL





Touch controls

White LED display

5 Microwave power levels

Electronic timer

Quartz grill

Microwave output power 850 W

20 Litre capacity

St/steel interior

Cooling system

Automatic switch off when door is open

Child safety lock

STANDARD ACCESSORIES: Kit for build in installation

Chrome grill support Non-stick pizza dish

Turntable

Available in teh following version:

Black

FME120N

4 cooking functions



St/steel with fingerproof treatment LED display

5 Microwave power levels

Cooking and defrost automatic functions

Special pizza function

Electronic programmer

St/steel interior

Cooling system

Automatic switch off when door is open

Microwave output power 900 W Oven capacity: 24 litres

Standard accessories:

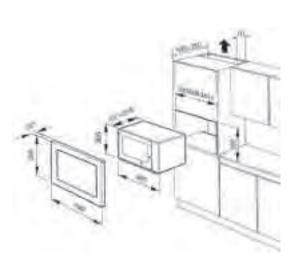
1 Rack

1 Pizza dish

Frame kit



FME120N





ME203FX

Free-standing electronic combination microwave oven with electric grill, st/steel



Digital clock 90 minute timer St/Steel interior Quartz grill 1.0 kW Microwave output power 850 W 20 litres capacity

STANDARD ACCESSORIES: Chrome grill support Glass Turntable

Available in the following versions: Black \$ME201N\$ White \$ME200B\$

ME202X

Free-standing or built-in electronic microwave oven, st/steel $\,$



Free standing, mechanical combination microwave oven with electric grill, silver aesthetics



Electronic timer
End of cooking with automatic switch off and
acoustic alarm
90 minute timer
St/Steel interior
Quartz grill 1.0 kW
Microwave output power 850 W
20 litres capacity

STANDARD ACCESSORIES: Chrome grill support Glass Turntable



Mechanical controls 60 minute timer Quartz grill 1.0 kW Microwave output power 750W 18 litres capacity St/steel interior

STANDARD ACCESSORIES: Chrome grill support Glass Turntable

AVAILABLE IN THE FOLLOWING VERSIONS:
White MM180B
Black MM181N



ME201N Black



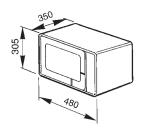
ME200B White

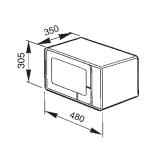


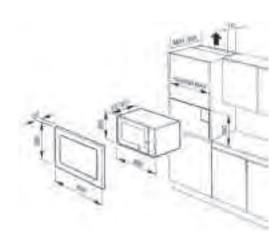
MM180B White



MM181N Black







PMO115A-1

"LINEAR" HYDRAULIC LIFT DOOR FOR MICROWAVE, ANTRACITE

PMO115

"LINEAR" HYDRAULIC LIFT DOOR FOR MICROWAVE, SILVER GLASS

PMO115X

"Linear" hydraulic lift door for microwave, antifingerprint st/steel



Smooth gliding lift door Hydraulic hinged lifting system To match "Linea-elite" ovens Possible combination with microwave oven selection

Max. microwave oven size (mm) d $500 \times w 555 \times h 355$



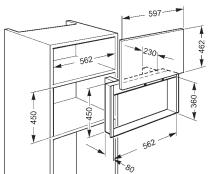
Smooth gliding lift door Hydraulic hinged lifting system To match "Linear-elite" ovens Possible combination with microwave oven selection

Max. microwave oven size (mm) d 500 x w 555 x h 355



Smooth gliding lift door Hydraulic hinged lifting system To match "Linear-elite" ovens Possible combination with microwave oven selection

Max. microwave oven size (mm) d 500 x w 555 x h 355



PMO115A-1 PMO115 PMO115X

PMOSC399X

Integrating door for microwave oven, antifingerprint st/steel $\,$



Integrating door for microwave oven, polished st/steel



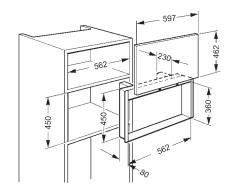
To match all "Classic" ovens Possible combination with microwave oven selection

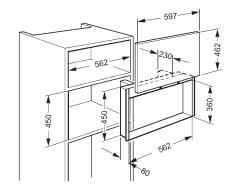
Max. microwave oven size (mm) d $500 \times w 555 \times h 355$



To match all "Evolution" ovens Possible combination with microwave oven selection

Max. microwave oven size (mm) d $500 \times w 555 \times h 355$





PMO100-2

"Linear series" integrated door for microwave oven, st/steel

PMO100NE2

"Linear series" integrated door for microwave oven, black



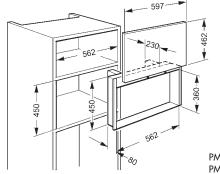
Smooth gliding lift door Hydraulic hinged lifting system To match all "Linear Series" ovens Possible combination with microwave oven selection (excluding FME20EX3 and FME20TC3)

Max. microwave oven size (mm) d $500 \times w 555 \times h 355$



Smooth gliding lift door Hydraulic hinged lifting system To match all «Linear Series» ovens Possible combination with microwave oven selection (excluding FME20EX3 and FME20TC3)

Max. microwave oven size (mm) d 500 x w 555 x h 355



PMO100-2 PMO100NE2

PMO100SG2

"Linear series" integrated door for microwave oven, silver glass $\,$

PMO100EB2

"Linear series" integrated door for microwave oven, white



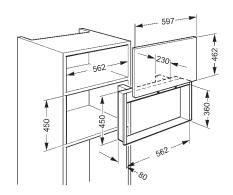
Smooth gliding lift door Hydraulic hinged lifting system To match all «Linear Series» ovens Possible combination with microwave oven selection (excluding FME20EX3 and FME20TC3)

Max. microwave oven size (mm) d $500 \times w 555 \times h 355$



Smooth gliding lift door Hydraulic hinged lifting system To match all «Linear Series» ovens Possible combination with microwave oven selection (excluding FME20EX3 and FME20TC3)

Max. microwave oven size (mm) d $500 \times w 555 \times h 355$



PMO100SG2 PMO100EB2

CMS45X

45cm "Classic" coffee maker, antifingerprint st/steel



Fingerprint st/steel
Multilanguage LCD display
Coffee function
Steam function
Hot water function
Ground coffee option
Coffee intensity and length adjustable
Programmable automatic switch off
Automatic energy saving stand-by
Coffee beans container
Separate container for ground coffee
Removable water tank
Removable container for coffee ground
Adjustable coffee dispenser
Drip tray
2 lights
Telescopic guides

Nominal power : 1350 W Pump pressure: 15 bar

Capacity of water tank: 1.80 litres Capacity of bean container: 220gr



CMSC45

45CM "LINEAR" COFFEE MAKER, ST/STEEL

CMSC451

45cm "LINEAR" COFFEE MAKER, ST/STEEL





Stainless steel and stopsol supersilver glass Back-lit knobs Multilanguage LCD display Coffee function Steam function Hot water function Ground coffee option Coffee intensity and length adjustable Programmable automatic switch off Automatic energy saving stand-by Coffee beans container Separate container for ground coffee Removable water tank Removable container for coffee ground Adjustable coffee dispenser Drip tray 2 lights

Nominal power: $1350\,\mathrm{W}$ Pump pressure: 15 bar

Telescopic guides

Capacity of water tank: 1.80 litres Capacity of bean container: 220gr

AVAILABLE IN THE FOLLOWING VERSION: Black CMSC45NE Stainless steel and stopsol supersilver glass

Back-lit knobs

Multilanguage LCD display

Coffee function

Automatic cappuccino maker with separate tank

for milk

Hot water function Ground coffee option

Coffee intensity and length adjustable Programmable automatic switch off Automatic energy saving stand-by

Coffee beans container

Separate container for ground coffee

Removable water tank

Removable container for coffee ground

Adjustable coffee dispenser

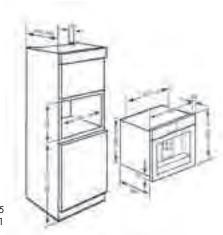
Drip tray 2 lights Telescopic guides

Nominal power: 1350 W Pump pressure: 15 bar

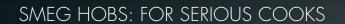
Capacity of water tank: 1.80 litres Capacity of bean container: 220gr



CMSC45NE



CMSC45 CMSC41



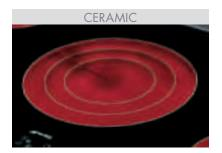


Smeg hobs are distinguished by their high quality materials, and design of pan-stands and burners. These exclusive aesthetics offer a hob for every requirement. 18/10 Stainless steel, elegant and bright, plays a central role in the kitchen, whilst sophisticated surfaces in glass, or matt glass provide a surprising use of colour.

MAXIMUM CHOICE

The ideal solution for every style of kitchen, Smeg offer a comprehensive range of gas, ceramic and induction hobs that match the ovens perfectly, with a wide choice of colours, sizes, shapes and types.



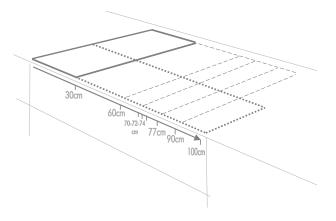




The range of sizes on offer include:

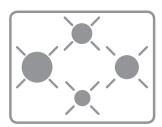
- small domino hobs (30cm wide)
- traditional 60, 70, 72, 74, 77, 90 and 100cm models
- 100cm wide slimline hob

The different depths and widths available allow a variety of hob combinations to suit any kitchen layout, using as little or as much work space as necessary.



DESIGN FOR FUNCTIONALITY

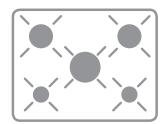
Smeg offer various configurations of burners and electric cooking zones: from innovative diamond layouts to the in-line layout of the PX140, the aesthetic impact is very striking, yet more than this they have been designed to be ergonomic for the user.



OPTIMUM SPACING FOR LARGER PANS



EASY ACCESS BURNERS



MAXIMUM BURNER LAYOUT

CUSTOMISING THE WORKZONE





Smeg 30cm Domino hobs are available in gas or electric cooking modes and there is also a Teppanyaki cooking option, a Fryer and an indoor Barbecue. You can customise your workzone according to your needs and space. Although these hobs are all fitted with Classic controls, Linear controls are included as standard allowing also the possibility to interchange styles depending on your kitchen design.

COORDINATING DESIGNS



PIANO DESIGN Architect styled Piano Design

hobs shown on p5, eye-catching statement pieces finished in elegant polished stainless steel.



design trends and incorporate transparent controls that coordinate perfectly with Linear series ovens.

IINFAR

respond

to modern

Linear hobs



Classic
hobs with
ergonomic
lever-style

CLASSIC

controls and smooth sleek lines are the ideal partners for Classic aesthetic ovens.



NEWSON Newson hobs offers a range of different

colors with two types of knobs. The enamelled models have elegnat silver and milled knobs, while glass hobs have brassed ones.

DISTINGUISHING PANSTANDS











Ultra modern removable individual pan stands, or hobs with "Suspended" pan stands that allow the total width and depth of the hob to be used for placing pans, either above the burners to cook, or set aside to cool: the Smeg in-house design team create hobs that are both striking and practical, incorporating functional details that add value to aesthetics.

GLASS-ON-STEEL, THE STRENGTH OF STAINLESS STEEL AND THE ELEGANCE OF GLASS.



New glass-on-steel, a reinforced base, developed exclusively by Smeg, consists of a steel layer fixed to the underside of the glass surface of all gas on glass hobs in order to increase their resistance. This innovative but simple idea adds an important safety feature to the hobs. In the extreme eventuality that the glass of the hob is accidentally broken, a special adhesive paste between the glass and the steel holds the glass in place, avoiding dispersion of the glass, and allowing the continued use of the product in a safe environment until a replacement base can be fitted. Smeg internal design centre have paid special attention to ensure that the new layer is aesthetically invisible so that the elegance of the appliance is unaltered.

State of the art technology and sophisticated styling are principles found in all Smeg products, including hobs. With the benefits of quick response and simplicity of use, gas hobs are the perfect choice for the most discerning chef. A wide range of Linear and Classic gas hobs are offered throughout.

FLEXIBLE USE BURNERS

Smeg's internal design studio have created burners with **unique style** and **superior performances**. From the smallest burners to powerful ultra-rapid burners (with up to **5kW of power**), Smeg offer a vast number of burner combinations and potency.



DIRECTIONAL BURNERS
The directional flame is almost vertical; real power is transferred to the pot as the flames spread to match the diameter of the underside of the pan. This causes heat to concentrate, resulting in a high performance burner that cooks - faster than a traditional gas burner.



ULTRA RAPID BURNERS
These powerful burners offer up to 5kW of power, and are one of three designs: a triple flame burner or a dual flame burner with a single control, or a dual flame 3-way burner. Composed of an auxiliary and a rapid burner its 2 controls allow both parts of the burner to work together, or independently.



SAFETY VALVES Valves on the burner cut off the gas flow if the flame is accidentally extinguished. In this event, the gas feeder valve shuts off immediately, regardless of the position of the control.

VISUAL GAS SAFETY SYSTEM




A number of Linear hobs have **innovative controls** which are illuminated when the burner is active.

The unique feature creates a visual gas safety system. Attention to functionality is the inspiration behind the design of the backlit controls, a design detail that is also a useful safety feature as, if you leave a burner on by mistake, even if there is no flame, the light stays on, but the gas is automatically switched off.

COOKING ACCESSORIES





A range of accessories allow Smeg hobs to become even more flexible. The cast iron griddle is ideal to barbecue meat, fish and vegetables. A special cast iron Wok support is designed for enthusiasts of oriental cuisine as it supports a wok perfectly, ideal for stir frying, and steaming.

INDUCTION: EFFICIENT TECHNOLOGY



This impressive technique is faster than gas cooking, and the electronic controls offer precise temperature control. Another benefit is that the glass does not become as hot as a standard ceramic hob, so any splashes will not burn onto the hob top and can be easily wiped away. In addition induction is designed to maximize energy efficiency and minimise heat loss by only heating up the base of the pan. All Induction hobs feature the suprema black glass surface, this hard wearing glass offers extreme resistance to heat as well as being easy to maintain.



Induction cooking is based on magnetic fields: each 'element' (an induction coil) generates a magnetic field that induces heat onto a ferrous material based pan. In essence the pot becomes the element that cooks the food, so the surface doesn't reach the temperatures of standard ceramic hobs, only picking up residual heat from the pan base.

VERSATILE CERAMIC HOBS



The Smeg range of ceramic hobs incorporate the latest technology and many innovative features to enhance their performance quality. The aesthetics are designed to co-ordinate with the various oven styles offered and the highest quality and safety is assured by use of the best materials and stringent checks during the manufacturing process.

Dual cooking zones

The majority of hobs offer dual cooking zones, either circular or oval, adding extra versatility to the specification, and optimum choice for the serious cook. The zones vary from the lowest output at only 0.8kW up to the super zones with an output of 2.4kW, which can be found in both the circular and oval shape.

Touch controls

All ceramic hobs feature digital touch controls along the front edge to maximise the cooking area. Touch controls offer extremely responsive temperature control.



As an alternative to cooking with gas, Smeg offer Induction or Ceramic hobs. Extremely efficient and reliable, they cook much faster than traditional models. Both versions offer a combination of cooking zones including single, double (oval or circular) or giant zones.

ELECTRIC HOBS, STYLISH AND PRACTICAL



WAFER THIN FRAME

Using a 2mm ultra low profile frame, this innovative design gives an almost flush fitted look whilst perfectly complementing an array of other Smeg appliances. This sleek wafer thin frame offers a modern twist to any kitchen.



STRAIGHT EDGE GLASS

A Straight edge design allows the option of being flush-fitted into the work surface if desired. The overall appearance is that of sleek clean lines, perfect for incorporating into a Classic style or minimalist modern kitchen.



ANGLED EDGE GLASS

This popular design provides an elegant and practical working surface, which is extremely easy to clean. These practical clean lines blend well with other appliances in the Smeg portfolio.

FUNCTIONAL DESIGN FOR CERAMIC HOBS

Several new features have been designed to offer more functionality and practicality of use.



Quick start: When this function is selected, the chosen temperature is reached faster. The heating element works at maximum power until the right temperature is reached. The power is then automatically decreased in order to maintain the correct temperature. This option can be selected together with another power level.



Ultra low: The temperature for this option is very low (about 60°C), making it ideal for melting chocolate or butter and simply to keep food warm.



Power booster (P): This function allows the heating element to work at maximum power until the right temperature is reached. The power is then automatically decreased in order to maintain the temperature. When this function is selected the letter P appears on the display.



Timer: All models have a timer which automatically ends cooking after a preset time, with an acoustic alarm.

P106

100CM GAS HOB, POLISHED ST/STEEL

P75

72CM GAS HOB, POLISHED ST/STEEL





6 burners

Left: Ultra rapid burner 3.6 kW, Centre rear left: 1.65 kW, Centre front left: 1.0 kW, Centre rear right: 2.3 kW Centre front right: 1.0 kW, Right: Ultra rapid burner 3.6 kW

St/steel base, St/steel knobs St/steel pan stands, St/steel burner caps

Automatic electronic ignition Safety valves Adaptable for LPG

5 burners

Rear Left: 2.3 kW, Front Left: 1.0 kW, Centre: Ultra rapid burner 3.60 kW Rear Right: 1.65 kW, Front Right: 1.0 kW

St/steel base, St/steel knobs, St/steel pan stands, St/steel burner caps

Automatic electronic ignition Safety valves Adaptable for LPG

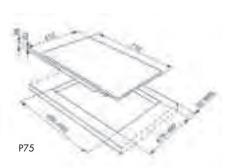
Available in the following version: Rapid central burner P705

P64

60CM GAS HOB, POLISHED ST/STEEL





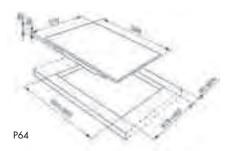


4 burners

Rear left: 2.3 kW, Front left: 1.65 kW Rear right: Rapid burner 3.0 kW

Front right: 1.0 kW

St/steel base, St/steel knobs St/steel pan stands, St/steel burner caps



PTV705

72CM Gas hob, polished st/steel on MIRROR GLASS BASE



4 burners

PTV64

GLASS BASE

60cm Gas hob, polished st/steel on mirror

Rear left: 2.3 kW Front left: 1.6 kW

Rear right: Rapid burner 3.0 kW Front right: 1.0 kW

Frameless mirror finish glass base St/steel knobs St/steel pan stands St/steel burner caps

Automatic electronic ignition Safety valves Adaptable for LPG

5 burners Rear left: 2.3 kW Front left: 1.0 kW

Centre: rapid burner 3.0 kW Rear right: 1.6 kW Front right: 1.0 kW

Frameless mirror finish glass base St/steel knobs St/steel pan stands St/steel burner caps





P755AN

70cm "Newson" gas hob, black



Black Etched glass, Soft-touch and Finger proof effect Glass with Anti-scratch treatment Cast iron pan stands Brass knobs

5 high efficiency Vertical flame burners Electronic automatic ignition Safety valves

Gas predisposition: natural gas (G20) Electric nominal power: 1.0 kW Gas nominal power: 9.9 kW Burners/ Cooking zones: Front left: 1.0 kW Rear left: 1.7 kW Central: 3.5 kW

Front right: 1.0 kW Rear right: 2.6 kW

STANDARD ACCESSORIES: LPG jets (G30)

The P775AN will be substituted by P775AN1 with st/steel finishes from the 2d half of 2012

P755AB

75cm "Newson" gas hob, white



White Etched glass, Soft-touch and Finger proof effect Glass with Anti-scratch treatment Cast iron pan stands Brass knobs

5 high efficiency Vertical flame burners Electronic automatic ignition Safety valves

Gas predisposition: natural gas (G20) Electric nominal power: 1.0 kW Gas nominal power: 9.9 kW Burners/ Cooking zones: Front left: 1.0 kW Rear left: 1.7 kW Central: 3.5 kW Front right: 1.0 kW

STANDARD ACCESSORIES: LPG jets (G30)

Rear right: 2.6 kW

The P775AB will be substituted by P775AB1 with st/steel finishes from the $2d\ half\ of\ 2012$



P755X

70cm "Newson" gas hob, st/steel



Cast iron pan stands Silver knobs

5 high efficiency Vertical flame burners Electronic automatic ignition Safety valves

Gas predisposition: natural gas (G20) Electric nominal power: 1.0 kW Gas nominal power: 9.9 kW Burners/ Cooking zones: Front left: 1.0 kW Rear left: 1.7 kW

Central: 3.5 kW Front right: 1.0 kW Rear right: 2.6 kW

STANDARD ACCESSORIES: LPG jets (G30)

The P775X will be substituted by P775X1 with improved technical features from the 2d half of 2012



P755SN

70cm "Newson" gas hob, black



The P775N will be substituted by P775N1 with improved technical features from the 2d half of 2012

P755SG

70cm "Newson" gas hob, yellow



The P775SG will be substituted by P775SG1 with improved technical features from the 2d half of 2012

PX140

100cm "Linear series" ultra low profile gas hob, st/steel

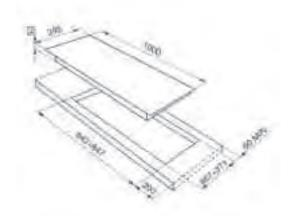


4 burners including a 4.2 UR: External left: 4.2 kW Centre left: 1.0 kW Centre right: 1.7 kW External right: 3.1 kW

St/steel ultra low profile base Rear illuminated controls Cast iron pan stands

Automatic electronic ignition Safety valves Adaptable for LPG

NB: Depth of hob c. 6cm



PVA140-1

100 cm "Linear series" ultra low profile gas hob, antifingerprint new graphite glass aesthetics, anthracite



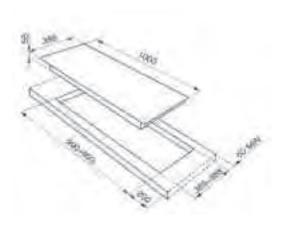
4 burners including a 4.2 UR: External left ultra rapid: 4.2 kW Centre left: 1.0 kW

Centre left: 1.0 kW Centre right: 1.7 kW External right: 3.1 kW

Antifingerprint new graphite ultra low profile base Rear illuminated controls Cast iron pan stands

Automatic electronic ignition Safety valves Adaptable for LPG

NB: Depth of hob c. 6cm



PVA750-1

74 cm "Linear Series" ultra low profile gas hob, fingerproof new graphite glass, anthracite



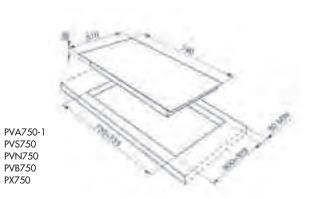
5 burners: Rear left: 1.7 kW Front left: 1.0 kW

Central: ultra-rapid burner 5 kW Rear right: 3.1 kW Front right: 1.7 kW

Fingerproof new graphite ultra low profile base Rear illuminated controls Cast iron pan Black burner caps

Automatic electronic ignition Safety valves Adaptable for LPG

NB: Depth of hob c. 6cm



PVS750

74 cm "Linear series" ultra low profile gas hob, silver glass



PVN750

74 cm "Linear Series" ultra low profile gas hob, silver glass black



PVB750

74 cm~``Linear series'' ultra low profile gas hob, crystal white



PX750

74cm "Linear series" ultra low profile gas hob, st/steel



PV750S

74 cm~"Linear" gas hob, silver glass



5 burners including a 4.2 kW UR Front left: 1.1 kW Rear left: 1.7 kW Central: 4.2 kW Front right: 1.7 kW Rear right: 3.0 kW

High-efficiency vertical flame Electronic automatic ignition Safety valves Glass-on-steel protection Adaptable for LPG

PV750B

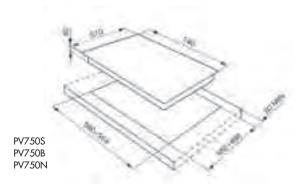
$74 \mbox{cm}$ "Linear" gas hob, white glass



PV750N

74cm "Linear" gas hob, black glass





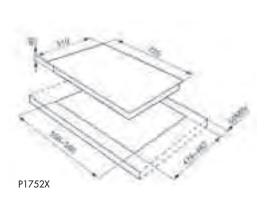
P1752X

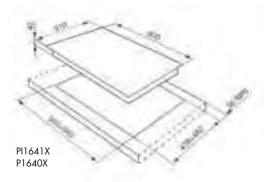
70cm "LINEAR SERIES" GAS HOB, ST/STEEL



4 burners including a 4.2 kW UR: Front left 1.0 kW Rear left 2.5 kW Central ultra rapid 4.2 kW Front right 1.6 kW Rear right 3.6 kW

Stainless steel Cast iron pan stands Electronic automatic ignition Safety valves Adaptable for LPG





P1641X

60cm "LINEAR SERIES" GAS HOB, ST/STEEL



4 burners including a 3.6 kW UR: Left 3.6 kW Front Central 1.0 kW Rear Central 1.6 kW Right 2.5 kW

Stainless steel Cast iron pan stands Electronic automatic ignition Safety valves Adaptable for LPG

P1640X

60cm "LINEAR SERIES" GAS HOB, ST/STEEL



4 burners: Left 3.1 kW Front Central 1.0 kW Rear Central 1.6 kW Right 2.5 kW

Stainless steel Cast iron pan stands Electronic automatic ignition Safety valves Adaptable for LPG

PV630N

60cm "Linear" gas hob, black glass



3 burners including a 3.9 kW UR:

Left: 3.9 kW Front right: 2.9 kW Rear right: 1.0 kW

High-efficiency vertical flame Electronic automatic ignition Glass-on-steel protection Safety valves Adaptable for LPG

PV640S

60cm "Linear" gas hob, silver glass



4 burners Front left: 1.7 kW Rear left: 1.7 kW Front right: 1.1 kW Rear right: 3.0 kW

High-efficiency vertical flame Electronic automatic ignition Safety valves Glass-on-steel protection Adaptable for LPG





PV640N

60cm "LINEAR" GAS HOB, BLACK GLASS



4 burners Front left: 1.7 kW Rear left: 1.7 kW Front right: 1.1 kW Rear right: 3.0 kW

High-efficiency vertical flame Electronic automatic ignition Safety valves Glass-on-steel protection Adaptable for LPG

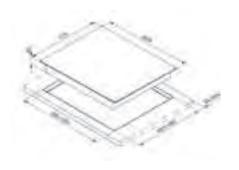
PV640B

60cm "LINEAR" GAS HOB, WHITE GLASS



4 burners Front left: 1.7 kW Rear left: 1.7 kW Front right: 1.1 kW Rear right: 3.0 kW

High-efficiency vertical flame Electronic automatic ignition Safety valves Glass-on-steel protection Adaptable for LPG





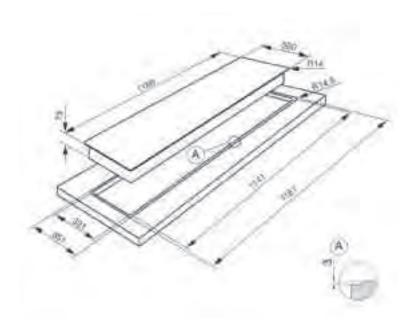
PDXF116RS

116cm "Classic modular" flush-fitted domino gas hob, st/steel



4 burners Left: 1.0 kW Centre left: 2.5 kW Centre right: 1.7 kW Right: 1.7 kW

St/steel flush base St/steel knobs Cast iron pan stands Black burner caps



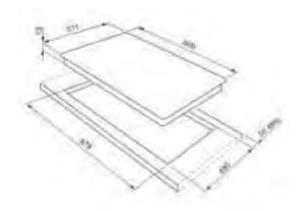
HOBS



5 burners Left: Ultra-rapid burner 4.5 kW Rear centre: 3.0 kW Front centre: 1.05 kW

Front centre: 1.05 kW Rear right: 3.0 kW Front right: 1.05 kW

St/steel base St/steel knobs Cast iron pan stands Black burner caps



PGF95-4

90cm "Classic" ultra low profile gas hob, st/steel

5 burners:

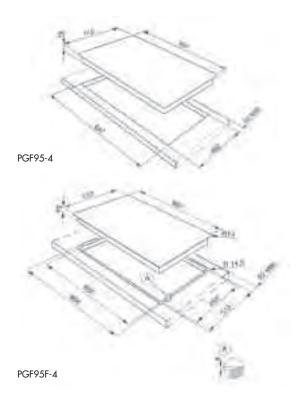
Rear left: 1.8 kW Front left: 1.8 kW

Centre: Ultra-rapid burner 4 kW Rear right: 1.8 kW Front right: 1.0 kW

St/steel flush base St/steel controls Cast iron pan stands Black burner caps

Automatic electronic ignition Safety valves Adaptable for LPG Pan rest option incorporated in central pan stand

Available in the following version: Flush-fitted PGF95F-4



PGF75-4

70cm "Classic" ultra low profile gas hob, st/steel



5 burners:

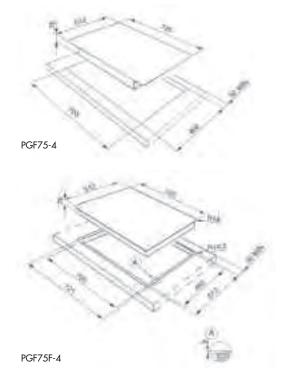
Rear left: 1.8 kW Front left: 1.0 kW

Centre: ultra-rapid burner 4 kW Rear right: 1.8 kW Front right: 1.0 kW

St/steel flush base St/steel controls Cast iron pan stands Black burner caps

Automatic electronic ignition Safety valves Adaptable for LPG Pan rest option incorporated in central pan stand

Available in the following version: Flush-fitted PGF75F-4



PGF64-4

60cm "Classic" ultra low profile gas hob, st/steel



4 burners:

Left: Ultra-rapid burner 4 kW Rear centre: 1.0 kW Front centre: 1.0 kW Right: 2.5 kW


St/steel flush base St/steel controls Cast iron pan stands Black burner caps

Automatic electronic ignition Safety valves Adaptable for LPG

Available in the following version: Flush-fitted PGF64F-4



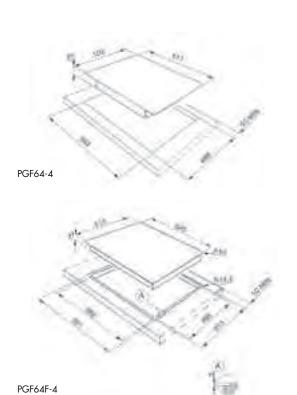
90cm "Classic" ultra-low profile gas hob, st/steel

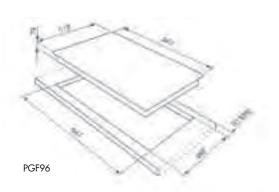


6 burners:

Rear left: 1.0 kW Front left: Ultra rapid 4 kW Front centre: 1.0 kW
Rear centre: 1.8 kW
Rear right: 1.8 kW
Front right: Ultra rapid 4.0 kW

St/steel flush base St/steel controls Cast iron pan stands Black burner caps





PS9R-3

90cm "Classic" gas hob, st/steel



5 burners Front left: 2.3 kW Rear left: 1.8 kW Front right: 1.0 kW Rear right: 1.8 kW

Black cast iorn pan stands Enamelled black burner caps Electronic ignition



SE93SGH3

90cm "Classic" gas hob, st/steel



5 burners Rear left: 1.6 kW

Front left: Ultra rapid burner: 4.0 kW

Centre: fish burner 2.9 kW Rear right: 1.6 kW Front right: 1.0 kW

St/steel base St/steel knobs Cast iron pan stands Black burner caps

Automatic electronic ignition Safety valves Adaptable for LPG

AVAILABLE IN THE FOLLOWING VERSION: St/steel with st/steel knobs, st/steel pan stands and black burner caps \$93ASX3

SE97GXBE5

90cm "Classic" gas hob, st/steel



5 burners

Left: ultra-rapid dual flame burner 5.0 kW

Rear left: 3.1 kW Front left: 1.0 kW Rear right: 1.6 kW Front right: 1.6 kW

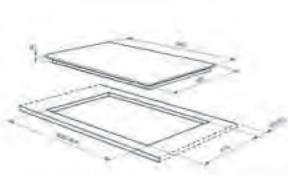
St/steel base St/steel knobs Cast iron pan stands Black burner caps

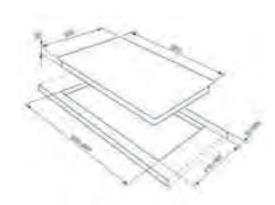
Automatic electronic ignition Safety valves Adaptable for LPG



S93ASX3







SRV596GM5

90cm "Classic" gas hob, st/steel



5 burners

Rear left: Rapid burner 3.0 kW

Front left: 1.0 kW

Centre: Ultra-rapid 3 dual flame way burner 4.1 kW (3.3+0.8 kW)

Rear right: 1.6 kW Front right: 1.6 kW

St/steel base St/steel knobs Cast iron pan stands Black burner caps

Automatic electronic ignition Safety valves LPG regulated

SR191A3

90cm "Classic" gas hob, st/steel



4 burners + 1 electric plate

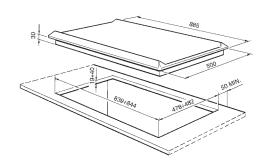
Rear left: 1.6 kW

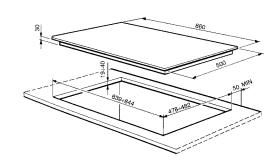
Front left: Ultra-rapid triple flame burner $4.0\ kW$

Rear right: 2.5 kW Front right: 1.0 kW

1 Electric plate 1 x Ø 145mm

St/steel base Black knobs St/steel pan stands Black burner caps





SE70SGH-5

70cm "Classic" gas hob, st/steel

SER60SGH3

60cm "Classic" gas hob, st/steel





Rear left: 2.5 kW Front left: 1.0 kW

Centre: Ultra-rapid 3-way burner 5.0 kW

Rear right: 1.6 kW Front right: 1.6 kW

St/steel base St/steel knobs Cast iron pan stands Black burner caps

Automatic electronic ignition Safety valves Adaptable for LPG

Optional extra:

Cast iron griddle BB3679

AVAILABLE IN THE FOLLOWING VERSIONS:
St/steel with st/steel knobs, st/steel pan stands and burner caps SE70SX-5
St/steel with st/steel knobs, black pan stands

and caps SE70S-5



SE70SX-5



SE70S-5

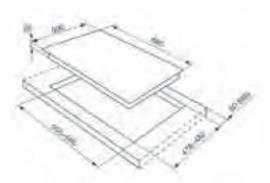


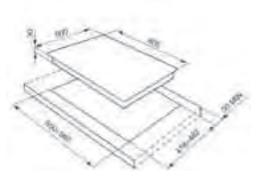
4 burners

Left: Ultra-rapid triple frame burner 4.0 kW

Rear: 1.6 kW Front: 1.0 kW Right: 2.5 kW

St/Steel base St/steel control Cast iron pan stands Black burner caps





SER60S3

60CM "CLASSIC" GAS HOB, ST/STEEL

SE60S3

60 CM "CLASSIC" GAS HOB, ST/STEEL





4 burners

Left: Ultra-rapid triple flame burner $4.0~\mathrm{kW}$

Rear: 1.6 kW Front: 1.0 kW Right: 2.5 kW

St/Steel base St/steel knobs Black pan stands Black burner caps

Automatic electronic ignition Safety valves Adaptable for LPG

Avallable in the following versions:
St/steel with st/steel knobs, cast iron pan stands and black burner caps SER60SGH3
St/steel with st/steel knobs, pan stands and burner caps SER60SX3

4 burners Left: 3.1 kW Rear: 1.6 kW Front: 1.0 kW Right: 2.5 kW

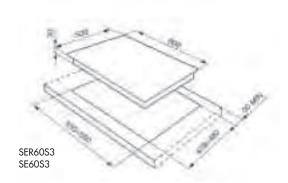
St/steel base St/steel knobs Black pan stands Black burner caps







SER60SX3



SR34SGH3

60cm "Classic" Gas hob, st/steel

SR341AS3

60cm "Classic" gas hob, antifingerprint st/steel





4 burners

Rear left: 1.6 kW

Front left: Ultra-rapid triple flame burner 4.0 kW

Rear right: 1.6 kW Front right: 1.0 kW

St/steel base St/steel knobs Cast iron pan stands Black burner caps

Automatic electronic ignition Safety valves Adaptable for LPG

Available in the following versions: St/steel with st/steel knobs, pan stands and black burner caps SR34ASX3 4 burners Rear left: 1.6 kW

Front left: Ultra-rapid triple flame burner 4.0 kW

Rear right: 1.6 kW Front right: 1.0 kW

St/steel base Black knobs Black pan stands Black burner caps





SRV596GH5

90cm "Contemporary" gas hob, st/steel



5 burners

Rear left: Rapid burner 3.0 kW

Front left: 1.0 kW

Centre: Ultra-rapid 3 way burner $5.0 \; \mathrm{kW}$


Rear right: 1.6 kW Front right: 1.6 kW

St/steel base St/steel knobs Cast iron pan stands Black burner caps

Automatic electronic ignition Safety valves Adaptable for LPG

SRV596X5

90cm "Contemporary" gas hob, st/steel



5 burners

Rear left: Rapid burner 3.0 kW

Front left: 1.0 kW

Centre: Ultra-rapid 3 way burner 5.0 kW

Rear right: 1.6 kW Front right: 1.6 kW

St/steel base St/steel knobs St/steel pan stands St/steel burner caps

Automatic electronic ignition Safety valves Adaptable for LPG

AVAILABLE IN THE FOLLOWING VERSIONS:

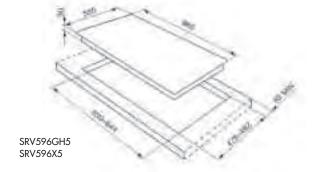
Anti - scratch st/steel with black knobs , pan stands and burner caps SRV5961-5

White with white knobs, st/steel pan stands and burner caps SRV596EB5

Terre de France with black knobs, pan stands and burner caps SRV596TF5







SRV596EB5


SRV576X-5

70cm "Contemporary" gas hob, st/steel

SRV576GH5

70cm "Contemporary" gas hob, st/steel





5 burners Rear Left: 2.5 kW Front Left: 1.0 kW

Centre: Ultra-rapid 3-way burner 5.0 kW Rear Right: 1.6 kW Front Right: 1.6 kW

St/steel base St/steel knobs St/steel pan stands Black burner caps

Automatic electronic ignition Safety valves Adaptable for LPG

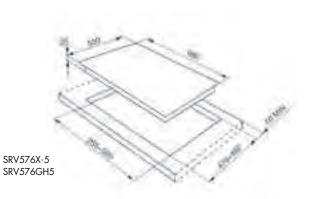
Available in the following versions: St/Steel with black knobs, pan stands and burner caps SRV576-5 5 burners Rear Left: 2.5 kW Front Left: 1.0 kW

Centre: Ultra-rapid 3-way burner 5.0 kW Rear Right: 1.6 kW Front Right: 1.6 kW

St/steel base St/steel knobs Cast iron pan stands Black burner caps



SRV576-5



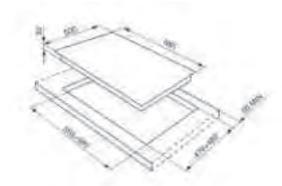
SRV575GH5

70cm "Contemporary" gas hob, st/steel



5 burners

Left: Ultra-rapid dual flame 3-way burner 5.0 kW Rear centre: 1.0 kW Front Centre: 1.0 kW
Rear Right: 2.5 kW
Front Right: 1.6 kW
St/steel base
St/steel knobs Cast iron pan stands Black burner caps Automatic electronic ignition Safety valves Adaptable for LPG



SRV573X-5

70cm "Contemporary" gas hob, st/steel

SRV572X-5

70cm "Contemporary" gas hob, st/steel





3 burners:

Centre left: Ultra-rapid burner 5.0 kW Rear right: 2.5 kW Front right: 1.6 kW

St/steel base St/steel knobs Black pan stands Black and s/s burner caps

Automatic electronic ignition Safety valves Adaptable for LPG Wok support

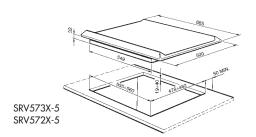
Available in the following version: St/steel, cast iron stand SRV573XG 2 burners:

Left: Ultra-rapid burner 5.0 kW Right: Ultra-rapid burner 5.0 kW

St/steel base St/steel knobs Black pan stands St/steel burner caps

Automatic electronic ignition Safety valves LPG regulated Wok support

Available in the following version: St/steel, cast iron stand SRV572XG





SRV573XG



SRV572XG

SRV564X-3

60cm "Contemporary" gas hob, st/steel

SRV564GH3

60cm "Contemporary" gas hob, st/steel



4 burners

Rear left: Ultra-rapid burner 3.3 kW

Front left: 1.0 kW Rear right: 1.6 kW Front right: 1.6 kW

St/steel base St/steel knobs St/steel pan stands St/steel burner caps

Automatic electronic ignition Safety valves Adaptable for LPG

AVAILABLE IN THE FOLLOWING VERSIONS:
St/steel with black knobs, pan stands
and burner caps SRV564-3
White, with white knobs, black pan stands
and burner caps SRV564EB4
Terre de France with black knobs, pan stands
and burner caps SRV564TF3



4 burners:

Rear left: Ultra-rapid burner 3.3 kW

Front left: 1.0 kW Rear right: 1.6 kW Front right: 1.6 kW

St/steel base St/steel knobs Cast iron pand stands Black burner caps

Automatic electronic ignition Safety valves Adaptable for LPG

Available in the following version:

White SRV564GHB3



SRV564-3



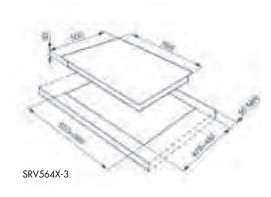
SRV564EB4

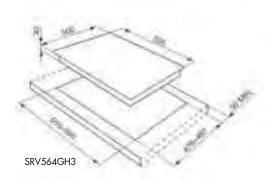


SRV564TF3



SRV564GHB3





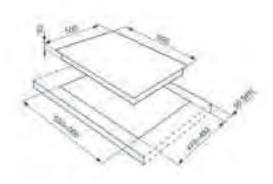
SRV563X-3

60cm "Contemporary" gas hob, st/steel



3 burners +1 electrical plate Rear left: Ultra-rapid burner 3.3 kW Front left: 1.0 kW Rear right: 1.5 kW Front right: 1.6 kW

St/steel base St/steel knobs St/steel pan stands St/steel burner caps



SE706S3

70cm "Selection" gas hob, st/steel



5 burners Rear Left: 2.5 kW Front Left: 1.0 kW

Centre: Ultra-rapid 3-way burner 4.1 kW (3.3+0.8 kW) Rear Right: 1.6 kW Front Right: 1.6 kW

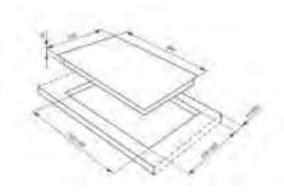
St/steel base Black knobs Black pan stands Black burner caps

Automatic electronic ignition Safety valves Adaptable for LPG

Available in the following version: St/steel with silver knobs SE706SX3



SE706SX3



SE264SX3

60cm "Selection" gas hob, st/steel

SE64NX3

60cm "Selection" gas hob, st/steel





4 burners Left: 3.1 kW Rear centre: 1.6 kW Front centre: 1.0 kW Right: 2.5 kW

St/steel base Silver knobs Black pan stands Black burner caps

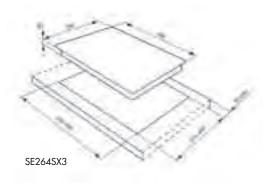
Automatic electronic ignition Safety valves 4 burners Rear left: 1.6 kW Front left: 3.1 kW Rear right: 1.6 kW Front right: 1.0 kW

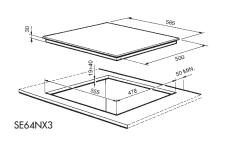
St/steel base Siver knobs Black pan stands Black burner caps

Automatic electronic ignition Without safety valves Adaptable for LPG

AVAILABLE IN THE FOLLOWING VERSIONS:
Black with black knobs SE64NE3
White with white knobs SE64EB3
Terre de France with black knobs
SE64TF3

St/steel with silver knobs with safety valves SE64SNX3







SE64NE3



SE64TF3



SE64EB3



SE64SNX3

SER64SNX3

60cm "Selection" gas hob, st/steel

SE63SNX3

60cm "Selection" gas hob, st/steel





4 burners Rear left: 1.6 kW

Front left: Ultra-rapid burner 4.0 kW

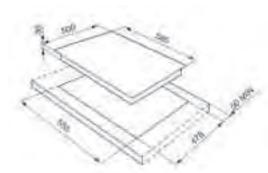
Rear right: 1.6 kW Front right: 1.0 kW

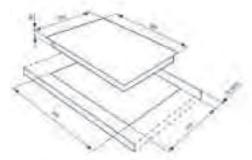
St/steel base st/steel knobs Black pan stands Black burner caps

Automatic electronic ignition Without safety valves Adaptable for LPG 3 burners + 1 electric plate Rear left: 1.5 kW Front left: Rapid 3.1 kW Rear right: 1.7 kW Front right: 1.0 kW

1 x Ø 145mm

St,/steel base
Silver knobs
Black pan stands
Black burner caps
Automatic electronic ignition
Safety valves
Adaptable for LPG





SER63LPG3

60cm "Selection" gas hob, st/steel

SE435X-1

60cm "Selection" electric hob, st/steel





3 burners + 1 electric plate

Rear right: Ultra-rapid burner 4.0 kW Rear right: 1.7 kW Front right: 1.0 kW Rear plate: 1.5 kW - 1x Ø 145mm.

St/steel base Black knobs Black pan stands Black burner caps

Automatic electronic ignition Safety valves LPG regulated Wok support

4 electric plates, 2 of which rapid

Rear left: 1.5 kW Front left: 1.5 kW Rear right: 2.0 kW Front right: 1.0 kW

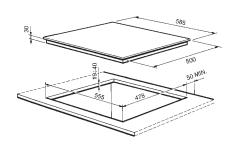
2 x Ø 180mm. 2 x Ø 145mm.

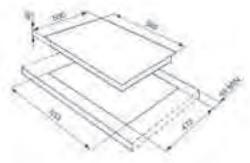
St/steel base St/steel knobs

Available in the following version: Black SE435NE-1



SE435NE-1





PGF31G

30cm "Modular" ultra-low profile domino gas hob, st/steel



1 burner dual triple flame of 4.5 kW

St/steel ultra-low profile base St/steel knobs Cast iron pan stands Black burner caps

Automatic electronic ignition Safety valves Adaptable for LPG

OPTIONAL EXTRA:
Connecting strip

LGPGF

PGF31G

PGF32G PGF32C PGF30B

PGF32G

30cm "Modular" ultra-low profile domino gas hob, st/steel



2 burners Rear: normal burner 2.5 kW Front: little burner 1.0 kW

St/steel ultra-low profile base St/steel knobs Cast iron pan stand Black burner caps

Automatic electronic ignition Safety valves Adaptable for LPG

OPTIONAL EXTRA:
Connecting strip LGPGF

PGF32C

30cm "Modular" ultra-low profile domino ceramic hob, st/steel



2 high-Light zones Front: 1 x Ø 140mm, (1.2 kW) Rear: 1 x Ø 180mm, (1.8 kW) 2 Residual heat indicators

St/steel ultra-low profile base St/steel knobs

Nominal power: 3.0 kW 13 Amp power supply required

OPTIONAL EXTRA:
Connecting strip LGPGF

PGF30B

30cm "Modular" ultra-low profile domino barbecue hob, st/steel



1 heating element Central 1.8 kW

St/steel ultra low profile base Cast Iron pan stands Silver knobs 9 power levels Water/lava rock basin

In-operation indicator Electrical nominal power: 1.8 kW

OPTIONAL EXTRA:
connecting strip LGPGF



Cut-out dimensions for multiple domino hobs installed with connecting strips

PGF30F

30cm "Modular" ultra-low PROFILE DOMINO FRYER HOB, ST/STEEL



Tank with cold zone and emulsion zone Removable tank - capacity 3.6 litres Nominal power: 2.2 kW

Inox Silver knobs

Residual heat indicators Overheating protection system

PGF32I

30cm "Modular" ultra-low PROFILE DOMINO INDUCTION CERAMIC HOB, ST/STEEL



2 High-Light zones Front: $1 \times \emptyset$ 140mm (1.8 kW) Rear: $1 \times \emptyset$ 210mm, (2.5 kW) 2 Residual heat indicators

St/steel ultra-low profile base St/steel knobs

Nominal power: 3.0 kW 13 Amp power supply required

Optional extra: Connecting strip LGPGF

PGF30T

30cm "Modular" ultra-low PROFILE DOMINO TEPANJAKI HOB, ST/STEEL



2 Induction zones Front: 1.4 kW (Accelerator 1.8 kW) Rear: 1.4 kW (Accelerator 1.8 kW)

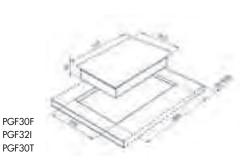
St/steel ultra-low surface St/steel knobs

Nominal power: 3.6 kW 13 Amp power supply required

Optional extra: Connecting strip **LGPGF**



LGPGF St/steel connecting stripe for PGF domino hobs (ultra-low profile)



SRV532GH3

30cm Domino gas HOB



2 burners Rear: ultra rapid burner 3.3 kW Front: 1.0 kW

St/steel base St/steel knobs Cast iron pan stand St/steel burner caps

Automatic electronic ignition Safety valves Adaptable for LPG

Optional extras: Connecting strip LG53-1

Available in the following VERSION: St/steel pan stand SRV532X-3

SRV531X5

30cm Domino gas НОВ



1 burner Ultra-rapid 3-way burner 5.0 kW

St/steel base St/steel knobs St/steel pan stand St/steel burner cap

Automatic electronic ignition Safety valves Adaptable for LPG

Optional extras: Connecting strip LG53-1

Available in the following VERSION: Cast iron pan stand SRV531GH5

SE530X

30cm Domino electric HOB



Rear plate: 2.0 kW Front plate: 0.4 kW Rear Ø 1 x 180mm Front Ø 1 x 80mm

St/steel base St/steel knobs

Nominal power 2.45 kW 13 amp power supply required

Optional extra: Connecting strip LG53-1

SEP510X

30cm Domino Parking PLATE

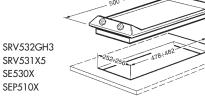


18/10 stainless steel

Optional extra: Connecting strip LG53-1



St/steel connecting stripe for SE domino hobs.



SEFR536X

30cm Domino Fryer



St/steel base St/steel knob

Nominal power 2.2 kW 13 amp power supply required Removable basket and bowl Capacity 4 litres approx. Temperature range: 160°-180°C

OPTIONAL EXTRAS:
Connecting strip
LG53-1

SEGR531X

30cm Domino Barbecue



St/steel base St/steel knob

Nominal power 2.75 kW 13 amp power supply required "Lava rock" supplied St/steel tray

OPTIONAL EXTRAS:
Connecting strip
LG53-1

SEH530X1

30cm Domino Ceramic Hob



2 High-Light zones Rear: 1.8 kW Front: 1.2 kW Rear Ø 1 x 180mm Front Ø 1 x 145mm

St/steel base St/steel knobs

Nominal power 3.00 kW 13 amp power supply required

OPTIONAL EXTRAS:
Connecting strip
LG53-1

SE32X

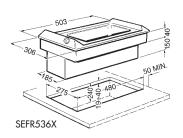
30cm "Selection" ELECTRIC HOB

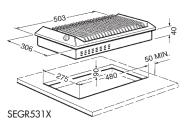


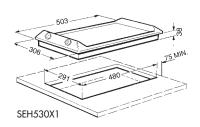
Rear plate: 2.0 kW - Ø 180mm Front plate: 1,5 kW - Ø 145mm

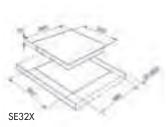
St/steel base St/steel knobs

Nominal power: 3.5 kW









BVG

BN640

BN620

GT90X



Glass tray and st/steel griddle. Suitable for all 60cm ovens.



Enamelled tray, 40mm deep. Suitable for all 60cm ovens (Piano Design excluded).



Enamelled tray, 40mm deep. Suitable for all 60cm ovens, version -8.



Telescopic shelf support set with 3 levels, suitable for use on all built in 90cm ovens and all 90cm Opera range cookers.

KIT45SC

KIT45SX

PR3845X

GT1P



Installation kit for adapting to a niche of 48cm. St/steel.



Installation kit for adapting to a niche of 48cm. Fingerprint st/steel.



Cover for furniture (in column installation of more ovens).
Fingerproof st/steel.
Available for 45 and 38cm compact ovens, 60cm ovens.



Telescopic guides with 1 partially extractable level suitable for use on all 60cm Maxi ovens except SC 109-8.

GT1T

PPR2

PRTX

PALPZ



Extractable telescopic guides suitable for use on all 60cm Maxi ovens except SC 109-8.



Squared pizza stone, firebrick material.

Available for 60cm ovens, version -8.



Refractory pizza stone with handles. Suitable for all 60cm ovens.



Pizza shovel to place pizzas on to the stone safely and easily, and take them out when ready. Handle folds away for convenience.

MAN

MDB

CUBOSC-8+CARCUBO



Handle for tray. Suitable for all trays.



Handle for double tray. Suitable for all tray (excluded compact ovens)



Cube for free standing installation on wheeled trolley. Fingerprint st/steel.
Suitable for all 60cm ovens, version -8.

BB3679

CAST IRON GRIDDLE



Cast iron griddle suitable for use on all gas hob models (excl. P106, P75, P64, P705VT, PGF95-4, PGF95F-4, PGF75, PGF75F, SER60).



PR7A2

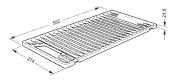


The PR7A2 is a chrome 7-plate warming rack which fits the small oven in the A2 and SUK92 range cookers. A slightly larger 9-plate version, the PR9A3, fits the A3 Opera cooker.

GO120



The GO120 is intended to replace the Teflon plate on Opera range cookers with the electric griddle, to convert it to a barbecue.



GRW

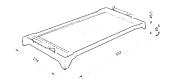


Wok reduction support. Suitable for all hobs except for SER60 series. Box of 5 pieces.

GC120



The GC120 can replace a pan stand on Opera 90 cm, A3 and A5 series cookers to provide a griddle plate.



GRM



Coffee machine support. Suitable for all hobs except for SER60 series.

TPKX

Tepanjaki grill plate



Stainless steel grill plate designed for cooking tepanyaki dishes.
Suitable for Opera cookers with gas hobs.



WOKGHU



The WOKGHU offers additional stability when using a wok. Suitable for most cookers and cast iron gas hobs, apart from all classic front control 60cm gas hobs.

PAIX-1



Cleaning cream, suitable for all st/steel surface (except for antifingerprint).
Box of 12 units, 250ml each.

PAMI-1



Microfiber duster, suitable for all type of surface. Box of 12 pieces.

XSPLEND-2



Spray detergent for daily cleaning. Suitable for st/steel, antifingerprint, enamelled surface.
Box of 12 units, 500ml each.

GGB90

Set of cast iron griddles suitable for $90\ \text{cm}$ hobs



GGB90

Set of cast iron griddles suitable for 90 cm hobs, SRV596 - SPV595 series

GGB70-1

Set of cast iron griddles suitable for 70 cm hobs, SPV575 - SRV576 series

GGB60

Set of cast iron griddles suitable for 60 cm hobs, \$564, \$V564 and \$RV564 series (\$RV563X.1 excluded)

GGB30

Cast iron griddle suitable for model SRV532X.1

Cast iron griddle suitable for model SRV531X GRC90

Set of cast iron griddles suitable for 90 cm hobs, SE93, SE193 series

GRC60

Set of cast iron griddles suitable for 60 cm hobs, SR34, SE64, HB64 series

KIT574XG

SET OF CAST IRON PAN STANDS



3 cast iron pan stands for 70 cm hob (SRV574 Series)

AVAILABLE IN THE FOLLOWING VERSION:

KIT575XG

2 cast iron pan stands for hob model SRV575X

GRB60

SET OF BLACK PAN STANDS AND BURNER CAPS



GRB90

Set of black enamelled pan stands and burner caps suitable for gas hobs SRV596 and SPV595 series

GRB70

Set of black enamelled pan stands and burner caps suitable for gas hobs SRV576 series

GRB60

Set of black enamelled pan stands and burner caps suitable for gas hobs SRV564 series

GP705

SET OF ST/STEEL PAN STANDS AND BURNER CAPS



Suitable for gas hobs model P705 and PTV705 $\,$

Available in the following versions:

GP75 Suitable for gas hob model P75
GP64 Suitable for gas hob model P64 and PTV64
GP106 Suitable for gas hob model P106

GX95-3

Set of st/steel pan stands and burner caps Suitable for gas hob mod. PS9R and PLD series



Available in the following versions:

GX95

Suitable for models PGF95F-4 and PGF95-4 GX75
Suitable for models PGF75F-4 and PGF75-4

C90CX/1

GLASS COVER WITH ST/STEEL FRAME



GLASS COVER WITH ST/STEEL FRAME



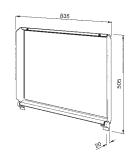


Suitable for 90cm gas hobs with front controls

Suitable for 70cm hobs with front controls

Available in the following versions:

C90CEB/1 White C90CNE-2 Black



Available in the following versions:

C70CEB/1 White C70CA/1 Anthracite C70CD/1 Cast iron grey C70CNE-2 Black

C70CP/1 Cream



C60CX/1

GLASS COVER WITH ST/STEEL FRAME

CC60X

C30CX/1

7520EB





GLASS COVER



GLASS COVER WITH ST/STEEL FRAME



WHITE COVER



Suitable for 60cm hobs with front controls

AVAILABLE IN THE FOLLOWING VERSIONS:

C60CEB/1 C60CNE-2

White Black



Available in the following version: CC60NE Black



Suitable for 30cm hobs with front controls (with exclusions of Mod. SEGR531X)



Available in the following versions: 7520EB White 7520A Anthracite Cast iron grey

7520D 7520NE Black 7520X St/steel 7520P Cream









P662-1

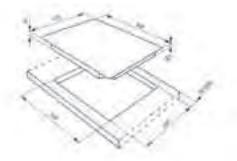
60cm Ceramic rocker touch control hob



4 High-light zones, including 2 dual Rear left: Ø 145mm, 1.2 kW Front Left: Ø 120/180mm, 0.8/2.0 kW Rear right: Ø 140/210mm, 1.0/2.4 kW Front right: Ø 145mm, 1.2 kW

9 power levels for each zone
0.8 kW low cooking zone
2.4 kW super zone
Each zone has a visual display to show power level/residual heat
Automatic safety cut-out

Nominal power 6.8 kW 30 Amp power supply required



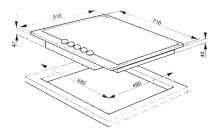
72cm Ceramic Evolution Hob



5 High-light zones, including 2 dual: Rear left: Ø 145mm, 1.2 kW Front Left: Ø 200mm, 1.8 kW Central: Ø 170/265mm, 2.2 kW Rear right: Ø 140/210mm, 1.0/2.4 kW Front right: Ø 145mm, 1.2 kW

6 power levels for each zone 2.4 kW super zone Residual heat indicator Automatic safety cut-out

Nominal power 8.8 kW 30 Amp power supply required



SE2951TC2

90cm Touch control ceramic hob with angled edge glass

SE2773TC2

77cm Touch control ceramic hob with angled edge glass





5 "full power" electric zones including:

Rear left: Ø 140mm, 1.2 kW Front left: Ø 140/180mm, 0.8/2.0 kW

Centre: Ø 140/210/270mm, 0.7/1.6/2.7 kW Rear right: Ø 200mm, 1.9 kW Front right: Ø 140mm, 1.2 kW

Easy clean black ceramic glass

Timer with automatic end cooking End cooking acousting alarm Independent timer Option accelerator/quick start Option keeping warm Automatic child block

Nominal power: 9.1 kW 30 Amp power supply required 5 "full power" electric zones including: Rear left: Ø 140mm, 1.2 kW

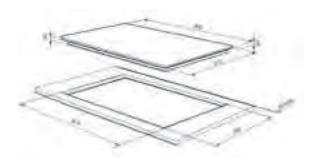
Front left: Ø 180mm, 1.8 kW

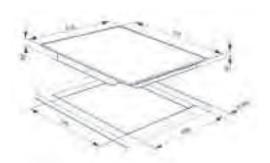
Centre: Ø 170/265mm, 1.4/2.2 kW Rear right: Ø. 140/210mm, 1.1/2.4 kW Front right: Ø 140mm, 1.2 kW

Easy clean black ceramic glass

Timer with automatic end cooking End cooking acousting alarm Independent timer Option accelerator/quick start Option keeping warm Automatic child block

Nominal power: 8.8 kW 30 Amp power supply required





SE2772TC2

77cm Touch control ceramic hob with angled edge glass

SE2664CX2

60cm Touch control ceramic hob with wafer thin st/steel frame





4 High- light radiant zones, including 1 dual and 1 extendible Rear left: \varnothing 140mm, 1.2 kW Front left: \varnothing 140/210mm, 1.1 kW/2.4 kW

Front left: Ø 140/210mm, 1.1 kW/2.4 kW Rear right: Ø 170/265mm, 1.4 kW/2.2 kW Front right: Ø 180mm, 1.8 kW

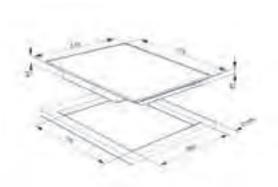
Timer with automatic end cooking End cooking acoustic alarm Independet timer Option accellerator/quick timer Option keeping warm Residual heat indicator Automatic child block

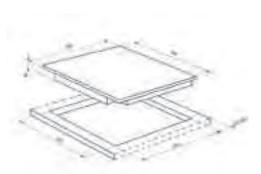
Nominal power: 7.4 kW 30 Amp power supply required

4 High-light radiant zones, including 1 dual zone and 1 extendable Rear left: Ø 140mm, 1.2 kW Front left: Ø 120/180mm, 0.8/2.0 kW Front right: Ø 140mm, 1.2 kW Oval dual zone: Ø 170/265mm, 1.4/2.2 kW

Timer with automatic end cooking End cooking acoustic alarm Independet timer Option accellerator/quick timer Option keeping warm Residual heat indicator Automatic child block

Nominal Power: 6.6 kW 30 Amp power supply required





SE2641TD2

60 cm Touch control ceramic hob with angled edge glass



4 high-light radiant zones, including 1 dual Rear left: Ø140mm, 1.2 kW Front left: Ø 180mm, 1.8 kW Rear right: Ø 140mm, 1.2 kW Front right: Ø 180mm, 1.8 kW

Residual heat indicators Automatic safety cut-out Independet timer Option accellerator/quick timer Option keeping warm Automatic child block

Nominal power: 6.2 kW 30 amp power supply required

SE2641TC2

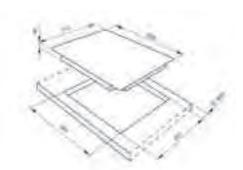
60cm Touch control ceramic hob with angled edge glass

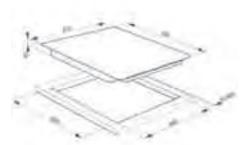


4 High-light radiant zones, including 1 dual Rear left: Ø 140 mm, 1.2 kW Front left: Ø 180mm, 1.8 kW Rear right dual zone: Ø140/210mm, 1.1/2.4 kW Front right: Ø 140 mm, 1.2 kW

Residual heat indicators Automatic safety cut-out Independet timer Option accellerator/quick timer Option keeping warm Automatic child block

Nominal power: 6.4 kW 30 Amp power supply required





SE2640DI2

60cm Touch control ceramic hob with straight edge glass




4 High-light radiant zones Rear left: Ø 140mm, 1.2 kW Front left: Ø 180mm, 1.8 kW Rear right: Ø 180mm, 1.8 kW Front right: Ø 140mm, 1.2 kW

Residual heat indicators
Timer with automatic end cooking
End cooking acoustic alarm
Independet timer
Automatic child block

Nominal power: 2.8 kW 30 Amp power supply required

SE2640TD2

60cm Touch control ceramic hob with straight edge glass



4 High-light radiant zones Rear left: Ø 140mm, 1.2 kW Front left: Ø 180mm, 1.8 kW Rear right: Ø 180mm, 1.8 kW Front right: Ø 140mm, 1.2 kW

Residual heat indicators
Timer with automatic end cooking
End cooking acoustic alarm
Independet timer
Automatic child block

Nominal power: 6.2 kW 30 Amp power supply required

SE2321TE2

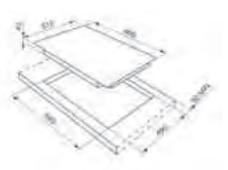
30cm Touch control ceramic hob with angled edge glass

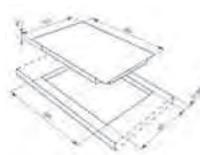


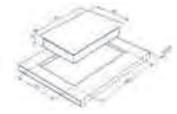
2 Hight-light radiant zones, including 1 dual Front: Ø 140mm, 1.2 kW Rear: Ø 120/180mm, 0.8/2.0 kW

Residual heat indicators Automatic safety cut-out Child control block

Nominal power 3.2 kW 30 Amp power supply required







SE661X1


60cm Ceramic hob with angled edge glass & st/steel controls



4 High-light radiant zones including 1 dual: Rear left: Ø 145mm, 1.2 kW Front left: Ø 180mm, 1.8 kW Rear right: Ø 140/210mm, 1.0/2.4 kW Front right: Ø 145mm, 1.2 kW

"Classic" Controls 2.4 kW super zone Residual heat indicators Automatic safety cut-out

Nominal Power: 6.6 kW 30 Amp power supply required



SE660X1

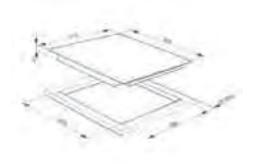
60cm Ceramic hob with angled edge glass & st/steel controls



4 High - light radiant zones: Rear left: Ø 145 mm, 1.2 kW Front left: Ø 180 mm, 1.8 kW Rear right: Ø 180 mm, 1.8 kW Front right: Ø 145 mm, 1.2 kW

"Selection" Controls Residual heat indicators Automatic safety cut-out

Nominal power: 6.0 kW 30 Amp power supply required



SI644DO

60cm "Newson" induction hob, straight edge glass



Easy clean Black ceramic glass Gold graphics Touch control

4 induction zones
4 boosters (P)
Minimum diameter drawings
15 power levels
Stop-in-temperature function
Keeping-warm function
Quick-set rapid selection
Timer with automatic end of cooking
End cooking acoustic alarm
Other options:

Nominal power limitation ECOlogic (2 kW, 3 kW or 4 kW) Automatic locking function (child safety block),

Showroom mode

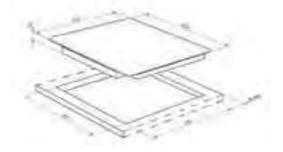
Automatic adjustment to pan size Electronic temperature probes

Residual heat indicators
Child control block
Overheating protection system
Overflow protection system
Protection against accidental start up
Automatic pan recognition
Auto-stop when no pan
Fan cooling system

Induction zones power:

Front left: 2000 W - Booster 2.8k W Ø 180mm - minimum Ø 100mm
Rear left: 2000 W - Booster 2.8 kW Ø 180mm - minimum Ø 100mm
Front right: 1400 W - Booster 2.0 kW Ø 160mm - minimum Ø 100mm
Rear right: 2000 W - Booster 3.1 kW Ø 210mm - minimum Ø 100mm

Nominal power: 5.9 kW



SI955DO

90cm "Newson" induction hob, straight glass



Easy clean Black ceramic glass Gold graphics Touch control

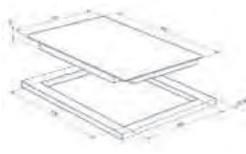
5 induction zones including giant zone 28 cm/ 4.6 kW 5 boosters (P)
Minimum diameter drawings
15 power levels
Stop-in-temperature function
Keeping-warm function
Quick-set rapid selection
Timer with automatic end of cooking
End cooking acoustic alarm
Other options:
Nominal power limitation ECOlogic (2 kW, 3 kW or 4 kW)
Automatic locking function (child safety block),
Showroom model
Automatic adjustment to pan size

Residual heat indicators
Child control block
Overheating protection system
Overflow protection system
Protection against accidental start up
Automatic pan recognition
Auto-stop when no pan
Fan cooling system

Electronic temperature probes

Induction zones power:
Front left: 1800 W - Booster 2.2 kW Ø 160mm - minimum Ø 100mm
Rear left: 2400 W - Booster 3.1 kW Ø 230mm - minimum Ø 100mm
Central: 2800 W - Booster 4.6 kW Ø 280mm - minimum Ø 100mm
Front right: 1800 W - Booster 2.2 kW Ø 160mm - minimum Ø 100mm
Rear right: 2400 W - Booster 3.1 kW Ø 230mm - minimum Ø 100mm

Nominal power: 11.8 kW



SI933D

90cm "Newson" induction hob, straight edge glass



Easy clean Black ceramic glass Grey graphics Touch control

3 induction zones including giant zone 28cm/ 4.6 kW

3 boosters (P)

Minimum diameter drawings

15 power levels

Stop-in-temperature function Keeping-warm function

Quick-set rapid selection

Timer with automatic end of cooking

End cooking acoustic alarm

Other options:

Nominal power limitation ECOlogic (2 kW, 3 kW or 4 kW)

Automatic locking function (child safety block)

Showroom mode

Automatic adjustment to pan size

Electronic temperature probes

Residual heat indicators Child control block Overheating protection system Overflow protection system Protection against accidental start up Automatic pan recognition

Auto-stop when no pan

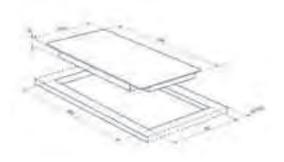
Fan cooling system

Induction zones power:

Left: 2800 W - Booster 4.6 kW Ø 280mm − minimum Ø 100mm Central: 1800 W - Booster 2.2 kW Ø 160mm − minimum Ø 100mm

Right: 2400 W - Booster 3.1 kW Ø 230mm – minimum Ø 100mm

Nominal power: 8.2 kW



SI644D

60cm "Newson" induction hob, straight edge glass



Easy clean Black ceramic glass Grey graphics Touch control

4 induction zones

4 boosters (P)

Minimum diameter drawings

15 power levels

Stop-in-temperature function Keeping-warm function

Quick-set rapid selection

Timer with automatic end of cooking

End cooking acoustic alarm

Other options:

Nominal power limitation ECOlogic (2 kW, 3 kW or 4 kW)

Automatic locking function (child safety block),

Showroom mode

Automatic adjustment to pan size Electronic temperature probes

Residual heat indicators Child control block

Overheating protection system

Overflow protection system

Protection against accidental start up

Automatic pan recognition

Auto-stop when no pan

Fan cooling system

Induction zones power:

Front left: 2000 W - Booster 2.8 kW

Ø 180mm − minimum Ø 100mm

Rear left: 2000 W - Booster 2.8 kW

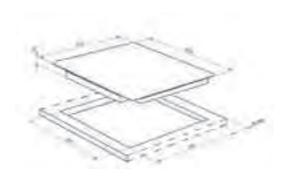
 \varnothing 180mm – minimum \varnothing 100mm

Front right: 1400 W - Booster 2.0 kW

Ø 160mm − minimum Ø 100mm Rear right: 2000 W - Booster 3.1 kW

 \varnothing 210mm – minimum \varnothing 100mm

Nominal power: 5.9 kW



SI3950B

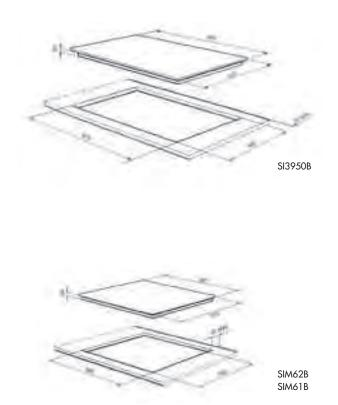
90cm Touch control induction hob with angled edge glass



Front left: \varnothing 160mm, 1.4 kW - turbo 2.0 kW Rear left: \varnothing 230mm, 2.0 kW - turbo 3.1 kW Centre: \varnothing 280mm, 2.0 kW - turbo 3.6 kW Rear right: \varnothing 230mm, 2.0 kW - turbo 3.1 kW Front right: \varnothing 160mm, 1.4 kW - turbo 2.0 kW

«Suprema» black ceramic glass Keep warm 9 power levels End of cooking acoustic alarm Residual time indicator Limited power consumption mode Control lock Front control panel

Nominal power: 10.8 kW 30 Amp power supply required



SIM62B

60cm Touch control induction hob with angled edge glass



Left and right: 2 zones from 0.5/2.3 kW Multizones from 0.5/4.6 kW

Black glass, easy clean, grey serigraphy 12 power levels Pre-heat mode 2 programmable quick set levels Booster mode for each zone Elapsed time indication Automatic adjustment to pan size End of cooking acoustic alarm Overheat protection function Reasidual heat indicator for each zone Automatic safety cut-out

Nominal power: 7.2 kW 30 Amp power supply required

SIM61B

60 cm Touch control induction hob with angled edge glass



Same features as SIM62B except for:

Left: 2 zones from 0.5/2.3 kW Multizones from 0.5/4.6 kW Front right: 0.5/2.2 kW Rear right: from 0.5/3.1 kW

SI3842B

80cm Touch control induction hob with angled edge glass



Front centre: Ø 280mm, 2.6 kW - turbo 3.7 kW Front left: Ø 145mm, 1.4 kW - turbo 2.2 kW Rear right: Ø 180mm, 1.8 kW - turbo 3.0 kW Front right: Ø 180mm, 1.8 kW - turbo 3.0 kW

9 power levels End of cooking acoustic alarm Residual time indicator Control lock Twin zone option Front control panel

Nominal power: 7.4 kW 30 Amp power supply required

SI3733B

70cm Touch control induction hob with angled edge giass



Front left: Ø 230mm, 2.0 - turbo 3.1 kW Rear left: Ø 160mm, 1.4 kW - turbo 2.0 kW Centre: Ø 280mm, 2.0 kW - turbo 3.6 kW Front right: Ø 230mm, 2.0 kW - turbo 3.1 kW

9 power levels
Keep warm
End of cooking acoustic alarm
Residual time indicator
Limited power consumption mode
Controls lock
Front control panel

Nominal power: 6.7 kW 30 Amp power supply required SI3321B

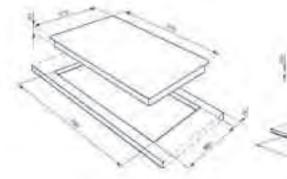
30cm Touch control induction hob angled edge glass



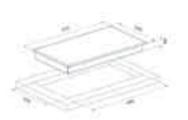
Front centre: Ø 160mm, 1.4 kW - turbo 2.0 kW Rear centre: Ø 230mm, 2.0 kW - turbo 3.1 kW

9 power levels
Keep warm
End of cooking acoustic
alarm
Residual time indicator
Limited power
consumption mode
Controls lock
Front control panel

Nominal power: 3.1 kW 30 Amp power supply required







SI3642B

60cm Touch control induction hob with angled edge glass



Front left: Ø 180mm, 2.0 - turbo 2.8 kW Rear left: Ø 180mm, 2.0 kW - turbo 2.8 kW Rear right: Ø 160mm, 1.4 kW - turbo 2.0 kW Front right: Ø 230mm, 2.0 kW - turbo 3.1 kW

9 power levels End of cooking acoustic alarm Residual time indicator Limited power consumption mode Controls lock

Nominal power: 6.2 kW 30 Amp power supply required

SI3633B

60cm Touch control induction hob with angled edge glass



Front left: Ø 210/100mm, 1.8 kW - turbo 2.3 kW Rear left: Ø 160/100mm, 1.2 kW - turbo 2.0 kW Central right: Ø 280/100mm, 2.4 kW - turbo 3.6 kW

9 power levels Timer with aoutomatic end cooking End cooking acoustic alarm Residual heat indicator Control lock

Nominal power: 7.2 kW 30 Amp power supply required

SI3633D

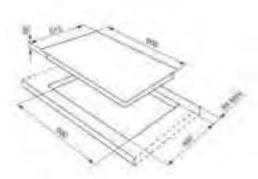
60cm Touch control induction hob with straight edge glass

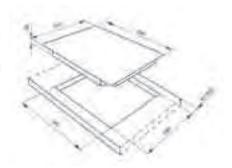


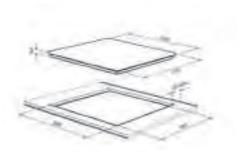
Front left: Ø 210/100mm, 1.8 kW - turbo 2.3 kW Rear left: Ø 180/100mm, 1.6 kW - turbo 2.3 kW Rear right: Ø 210/100mm, 1.8 kW - turbo 2.3 kW Front right: Ø 160/100mm, 1.2 kW - turbo 2.0 kW

9 power levels Timer with aoutomatic end cooking End cooking acoustic alarm Residual heat indicator Control lock

Nominal power: 7.2 kW 30 Amp power supply required







SI3644B

60 cm Touch control induction hob with angled edge glass

SI3644D

60cm Touch control induction hob with straight edge glass





Front left: Ø 210/100mm, 1.8 kW - turbo 2.3 kW Rear left: Ø 180/100mm, 1.6 kW - turbo 2.3 kW Rear right: Ø 210/100mm, 1.8 kW - turbo 2.3 kW Front right: Ø 160/100mm, 1.2 kW - turbo 2.0 kW

9 power levels Timer with aoutomatic end cooking End cooking acoustic alarm Residual heat indicator Control lock

Nominal power: 7.2 kW 30 Amp power supply required

Front left: Ø 210/100mm, 1.8 kW - turbo 2.3 kW Rear left: Ø 180/100mm, 1.6 kW - turbo 2.3 kW Rear right: Ø 210/100mm, 1.8 kW - turbo 2.3 kW Front right: Ø 160/100mm, 1.2 kW - turbo 2.0 kW

9 power levels Timer with aoutomatic end cooking End cooking acoustic alarm Residual heat indicator Control lock

Nominal power: 7.2 kW 30 Amp power supply required





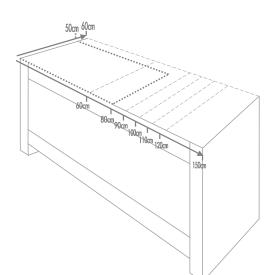


Smeg cookers are design icons, combining style and remarkable performance in every way.

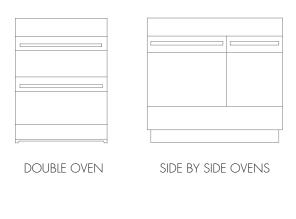
AN AMPLE RANGE

A passion for cooking deserves an outstanding cooker, with a harmonious blend of practicality and style. Inspired by the cookers used by the world's great chefs, Smeg offers genuine design icons where style and elegance go hand in hand with extreme versatility.

Available in a number of different dimensions from 60cm wide to 150cm, Smeg cookers are guaranteed to satisfy every space requirement.



The range includes cookers with diverse capacities, from the smallest 27 litre capacity to an ample 109 litres. Choose from single, double (horizontal or vertical) and triple ovens, with a gas, ceramic or induction hob-top. Available in three diverse designs – Opera, or Concert – and in a number of different finishes, all with their own style-coordinated hood and st/steel splashback, they present a complete item of furniture with which you can personalise your environment.



Smeg cookers can be elegantly slotted in between other fitted kitchen furniture for a distinctive choice that is totally safe, thanks to the excellent insulation and outer cooling system that prevents the sides of Smeg cookers from over-heating.

Colours

Smeg appliances are constantly in line with the latest design trends. All features are designed to combine ease of use with innovation and research. These cookers are appealing, practical yet distinctive and styled to enhance the appearance of modern kitchens. Various colour options allow you to select a cooker that will coordinate perfectly with your kitchen. Smeg cookers are available in st/steel, gloss black, white or cream finish.



ST/STEEL GLOSS BLACK



CREAM

Low energy consumption



Almost all the ovens in Smeg cookers are **A energy rated**, designed to perform at maximum efficiency while reducing energy consumption to the minimum.

The maxi plus 68 litre oven is capacious enough to be deemed a large rather than a medium oven, yet can save up to 20% of the energy used when compared with other large ovens.

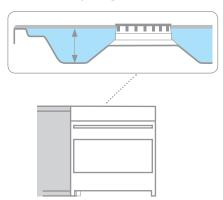
GAS HOB TOPS

Spacious and practical, Smeg hob tops offer **multiple burner solutions** and can also be adapted for LPG.



Gas hob tops each include at least one ultra rapid burner, an auxiliary burner and a mix of rapid and semi rapid burners. Ultra Rapid burners provide 3 solutions in 1, consisting of a double crown created by pairing a rapid burner with an auxiliary which function separately or together providing up to 4.6 kW of power. Some models include an elliptical burner designed to cook fish, and many also feature a special Teflon-coated cast iron griddle - a genuine indoor barbecue! Just a little water under the plate stops food residues sticking to the st/steel underneath. All gas hobs have safety valves, and feature flat heavy duty cast iron pan stands.

Contains spillages



In contrast to many traditional cookers, all Smeg hob tops have an **anti-overflow feature**, with the 90cm models capable of holding 4.5 litres. This special feature avoids spills of liquid thus protecting the kitchen furniture on either side.

Cooking accessories

A range of accessories helps make your Smeg cooker even more flexible.



A special wok support is ideal for lovers of oriental cuisine as it supports a wok perfectly.



The teppanyaki grill plate offers a different cooking style option, using a hot plate to grill food and seal in the flavours.



ELECTRIC HOB TOPS



Ceramic hob

Cookers with ceramic hobs can be found in Concert ranges in both 60 and 90cm widths. The varied heating zones range from a single 145mm diameter to a dual oval zone of between 190mm and 290mm, suitable for a fish kettle or large oval pan. The ceramic hobs have automatic safety cut-outs and individual residual heat indicators for all the cooking zones.




Induction hob

Induction hobs can be found in the Opera ranges, and they have been teamed up with ovens with pyrolitic cleaning to make an outstanding combination. Ferrous based pans must be used for induction cooking, which means the surface of the hob is not heated, instead it only picks up residual heat from the pan base making cleaning so much easier and enables the hob top to remain hygienically clean. The quick reaction of the cooking zones and the increased safety of the cooking system make induction hobs a superb choice for professional cooking with energy consumption reduced to a minimum.

FOCUS ON OVENS

Extra Space

The ovens in many of the Concert cookers have been updated to include the **maxi cavities** introduced in the built-in oven range. More information on these can be seen on p20 of this brochure.





The 60cm ovens have become either maxi plus 68 litres net (79 litres gross) or maxi 60 litres net (68 litres gross) and these offer considerable extra space in the oven and all feature a special base designed to take a pizza stone.

Safe Cook



Closed door grilling and cooking is an important feature in Smeg ovens, keeping cooking smells inside the oven and out of the kitchen, ensuring a safe

cooking environment and **reducing energy consumption**. This is made possible as Smeg incorporate its excellent air cooling system in all ovens and cookers. Many models include a switch which automatically turns off the power when the door is open, maintaining minimum energy consumption.

Air cooling system

The fresh forced air recirculation system means that the door and its components inside the oven remain cool, ensuring greater safety and a longer life for your appliance. The cooling system remains in operation even when cooking is finished, continuing to function with the oven switched off, so as to dissipate the heat that has accumulated inside.



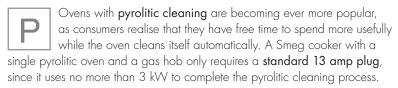
Also of note are the single oven 80cm and 90cm cookers with **extra wide** ovens, in particular the double fan 90cm oven, with an extremely generous capacity of 109 litres net (126 litres

gross). These models are ideal for large families or batch baking.

CLEANING MADE SIMPLE



Many models feature the **all glass inner door**, with a completely flat surface to facilitate cleaning, and newly updated models include two **removable inner door glasses**, which are easily detached for cleaning. A number of cookers have **removable roof liners**, which simply slide out for cleaning, and can even be put in the dishwasher.





Many models with the maxi cavity ovens which do not feature pyrolitic cleaning offer the Vapor Clean programme instead, which uses steam to loosen the deposits on the oven interior and at the end of the programme the cavity can be simply wiped clean. More detailed information can be found on page 21.

CUSTOM FIT





The new Concert cookers have been re-designed at the base to give custom options on the style and height. Each cooker is supplied with a set of 4 stainless steel adjustable feet and black metal plinth sections. The feet can be used alone, allowing the overall cooker height to vary between 880mm and 915mm, or if the standard 900mm height is required and the style of a sleek black plinth preferred, then the optional plinth sections can be fitted.

COOKERS WITH REAL AESTHETIC APPEAL

Opera Cookers, style leaders

Clever combinations of features, technology and style have produced the **truly versatile** series of Smeg Opera Cookers. The serious cook can select a beautiful design object to enhance the kitchen, which can reflect the skill of its owner by providing excellent culinary results from its **wealth of functions and features**.





The **stylish analogue clock** with electronic programming, as well as adding an exclusive touch of class, offers a convenient cooking solution, allowing you to program the start and stop of cooking times.

Cast iron pan stands for a stylish finish guarantee maximum safety with more stability so that pans can be easily moved from burner to burner. Opera Cookers can be co-ordinated with a matching splashback and hood to complete the elegant look.

Apart from the 90cm models with a single extra large 70 litre capacity oven, all Opera range cookers have two ovens. Main ovens are multifunction, with capacities between 46 and 70 litres, all featuring a **comprehensive choice of oven functions**. All auxiliary ovens feature grills and conventional cooking, while some models also offer a rotisserie and can be fitted with a plate rack as an accessory. Furthermore a spacious drawer under all ovens provides a convenient solution to tidy away kitchen utensils.

Concert Cookers, distinctive design

This comprehensive collection of cookers combines clean design lines with high quality components and the result is a selection of appliances which are practical, easy to use and which produce excellent results for today's cook.



The Concert collection has a distinctive design with a softly rounded top, flat cast iron pan stands or ceramic hob, in a variety of widths and depths. Classic controls and solid stylish doors with characteristic Classic handles complete the design, which co-ordinates well with other Smeg appliances.





A5-8

150cm "Opera" dual cavity cooker with gas hob with ELECTRIC GRIDDLE, ST/STEEL Energy Rating AA



Main oven Energy rating A 9 functions



70 litres

Analogue LED electronic clock/programmer

Cooling fan

Triple glazed removable door

Grill

Rotisserie

Stay Clean Liners

Auxiliary oven Energy rating A 8 functions



Analogue LED electronic clock/programmer

Triple glazed removable door

60 litres Grill

Special pizza cooking function

Stay clean liners

Pull out full width storage drawer

Нов 8 burners

Rear left: 1.8 kW

Front left: Ultra-rapid 4.2 kW Rear left centre: Rapid 3. kW Front left centre: 1.0 kW

Electric griddle: 1.6 kW with Teflon coated plate

Rear right centre: Fishburner 1.9 kW

Front right centre: 1.0 kW Right centre: Ultra-rapid 4.6 kW

Heavy duty pan stands Safety valves LPG adaptable

Nominal power: 8 kW 45 Amp power supply required

STANDARD ACCESSORIES:

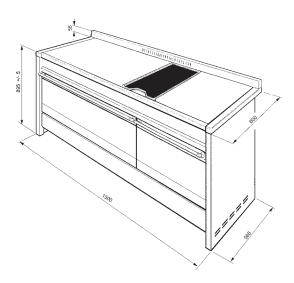
MAIN OVEN: Roasting/grill pan, grill mesh, chrome

shelf, non-stick tray, rotisserie kit

AUXILIARY OVEN: Roasting/grill pan, grill mesh, chrome shelf, enamel covers, pizza stone, pizza shovel

Optional extras: Splash back KIT1A5-5 . Kickplate KIT2A5-5 Chimney hood KD150X-1 Height extension KIT3A3-6 Cast iron ribbed griddle GC120 Cast iron open griddle for barbecue GO120 Tepanjaki grill plate TPKX 3 level telescopic shelf set GT123DX 2 Level telescopic shelf set

GT13X





A3-7

120cm "Opera" dual cavity cooker with gas hob WITH ELECTRIC GRIDDLE, ST/STEEL



MAIN OVEN: Energy Rating A 9 functions



Analogue LED electronic clock/programmer

Cooling fan Triple glazed removable door

Grill Rotisserie Stay clean liners

Auxiliary oven (static oven):

Energy Rating B 4 functions



34.5 litres

Triple glazed removable door

Rotisserie Variable grill

Pull out full width storage drawer beneath

the ovens

Нов: 6 burners Rear left: 1.8 kW

Front left: Ultra rapid 4.0 kW Rear centre: Rapid 3.0 kW
Front centre: 1.05 kW
Electric griddle1.6 kW with Teflon coated plate

Rear right: Fishburner 1.9 kW Front right: 1.05 kW Heavy duty pan stands Automatic electronic ignition

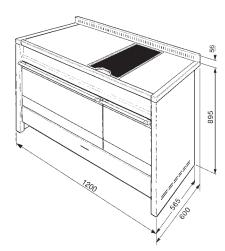
Safety valves Adaptable for LPG

Nominal power: 6.8 kW 30 Amp power supply required Standard accessories:

(for main oven)

MAIN OVEN: 2 Chrome shelves (1 doubles as grill mesh), roasting/grill pan, non-stick tray, rotisserie kit, wok support AUXILIARY OVEN: Chrome shelf, roasting/grill pan, grill mesh, rotisserie kit

Optional extras:	
Splash back	KIT1A3-6
Kick plate	KIT2A3-2
Chimney hood	KD120X-1
Height extension	
(to raise appliance 5cm)	KIT3A3-6
Deep kick plate	
(for use with KIT3)	KIT4A3
Cast iron open griddlefor barbecue	GO120
Cast iron ribbed griddlefor fishburner	GC120
Plate rack	PR9A3
Tepanjaki grill plate	TPKX
Telescopic shelf set	GT90X





A2-8

100cm "Opera" dual cavity cooker with multifunction oven and gas hob, st/steel Energy Rating aa



MAIN OVEN: Energy rating A 8 functions



60 litres

Analogue LED electronic clock/programmer Cooling fan

Grill

Triple glazed removable door Stay clean liners

AUXILIARY OVEN (STATIC OVEN): Energy rating A 6 functions



27 litres

Triple glazed removable door Rotisserie

Pull out full width storage drawer beneath the ovens

HOB: 6 burners

Rear left: ultra rapid 4.2 kW
Front left: 1.8 kW
Rear centre: 1.8 kW
Front centre: 1.0 kW
Rear right: rapid 3.0 kW
Front right: ultra rapid 4.0 kW
Heavy duty pan stands
Automatic electronic ignition

Safety valves Adaptable for LPG Wok support

Nominal power: 5.2 kW 30 Amp power supply required

STANDARD ACCESSORIES:

MAIN OVEN: roasting/grill pan, grill mesh, grill pan handle, chrome shelf, enamelled tray,
AUXILIARY OVEN: roasting/grill pan, grill mesh, grill pan handle, chrome shelf, rotisserie kit

OPTIONAL EXTRAS: Splash back St/steel chimney hood Kick plate

Kick plate
Height extension
(to raise appliance 5cm)
Deep kick plate
(for use with KIT3)

Pizza stone
Pizza shovel
Cast iron wok
Tepanjaki grill plate
3 level telescopic shelf set
2 level telescopic shelf set

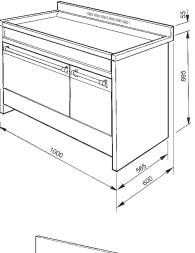
KIT2A2-8 KIT3A3-6

KIT1A2-6

KD100X-1

KIT4A8-8

PRTX
PALPZ
WOKGHU
TPKX
GT123DX
GT13X





A2BL-8

100cm "Opera" dual cavity cooker with MULTIFUNCTION OVEN AND GAS HOB, GLOSS BLACK Energy Rating aa



MAIN OVEN: Energy rating A 8 functions





Analogue LED electronic clock/programmer

Cooling fan

Grill Triple glazed removable door

Stay clean liners

Auxiliary oven (static oven): Energy rating A

6 functions



Triple glazed removable door

Rotisserie

Pull out full width storage drawer beneath the ovens

Нов: 6 burners

Rear left: ultra rapid 4.2 kW Front left: 1.8 kW

Rear centre: 1.8 kW Front centre: 1.05 kW Rear right: rapid 3.0 kW Front right: ultra rapid 4.0 kW Heavy duty pan stands Automatic electronic ignition

Safety valves Adaptable for LPG Wok support

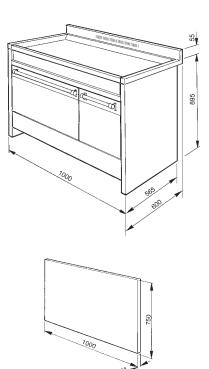
Nominal power: 5.2 kW 30 Amp power supply required

STANDARD ACCESSORIES:

MAIN OVEN: roasting/grill pan, grill mesh, grill pan handle, chrome shelf, enamelled tray, AUXILIARY OVEN: roasting/grill pan, grill mesh, grill pan handle, chrome shelf, rotisserie kit

OPTIONAL EXTRAS: Splash back St/steel chimney hood Kick plate	KIT1A2-6 KD100X-1 KIT2A2-8
Height extension	KIT3A3-6
(to raise appliance 5cm) Deep kick plate (for use with KIT3)	KIT4A8-8

Pizza stone PRTX PALPZ Pizza shovel WOKGHU Cast iron wok Tepanjaki grill plate TPKX 3 level telescopic shelf set GT123DX 2 level telescopic shelf set GT13X



A1-7

90cm "Opera" cooker with multifunction OVEN AND GAS HOB, ST/STEEL Energy Rating A



Energy Rating A 9 functions





70 litres

Analogue LED electronic clock/ programmer Cooling fan Triple glazed removable door Rotisserie Stay clean liners Storage drawer beneath the oven

Нов: 6 burners

Rear left: Rapid 4.2 kW Front left: Ultra rapid 4.0 kW Rear centre: Fishburner 1.9 kW Front centre: 1.05 kW Rear right: Rapid 3.0 kW Front right: 1.8 kW Heavy duty pan stands Automatic electronic ignition Safety valves Adaptable for LPG

Nominal power: 3.0 kW 13 Amp power supply required

STANDARD ACCESSORIES:

Roasting/grill pan, grill mesh, 2 chrome shelves (1 doubles as grill mesh), non-stick tray, rotisserie

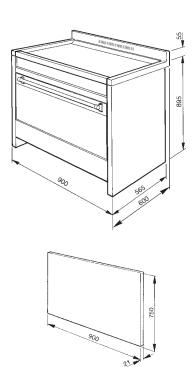
kit. wok support

Optional extras: Splash back St/Steel kick plate St/Steel chimney hood Height extension (to raise appliance 5cm) Deep kick plate (for use with KIT3) Tepanjaki grill plate Cast iron wok Telescopic shelf set

KIT1A1-6 KIT2A1-2 KD90X-1

KIT3A3-6

KIT4A1 TPKX WOKGHU GTA-6



A1BL-7

90cm "Opera" cooker with multifunction oven and gas hob, gloss black Energy Rating A



Oven: Energy Rating A 9 functions



70 litres

Analogue LED electronic clock/ programmer

Cooling fan Triple glazed removable door

Rotisserie

Stay clean liners

Storage drawer beneath the oven

Hob: 6 burners

Rear left: Rapid 4.2 kW
Front left: Ultra rapid 4.0 kW
Rear centre: Fishburner 1.9 kW
Front centre: 1.05 kW
Rear right: Rapid 3.0 kW
Front right: 1.8 kW
Heavy duty pan stands
Automatic electronic ignition
Safety valves

Safety valves Adaptable for LPG

Nominal power: 3.0 kW 13 Amp power supply required

STANDARD ACCESSORIES:

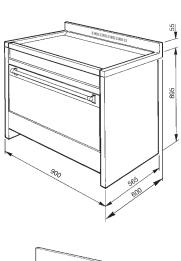
Roasting/grill pan, grill mesh, 2 chrome shelves (1 doubles as grill mesh), non-stick tray, rotisserie kit. wok support

OPTIONAL EXTRAS:
Splash back
St/Steel kick plate
St/Steel chimney hood
Height extension
(to raise appliance 5cm)
Deep kick plate
(for use with KIT3)
Tepanjaki grill plate
Cast iron wok
Telescopic shelf set

KIT1A1-6 KIT2A1-2 KD90X-1

KIT3A3-6

KIT4A1 TPKX WOKGHU GTA-6





CS19ID-7

90cm "Opera" cooker with multifunction OVEN & INDUCTION HOB, ST/STEEL Energy Rating A



90cm "Opera" cooker with multifunction OVEN & INDUCTION HOB, ANTHRACITE Energy Rating A





OVEN:

10 functions



Oven capacity: 70 litres
Analogue LED electronic clock/ programmer

Air cooling system Closed door grilling

Quadruple glazed removable door

Storage drawer beneath the oven

5 "full power" induction zones, including Right front: Ø 145 – 1.1 kW (booster 3.2 kW) Right rear: Ø 210 − 2.3 kW (booster 1.8 kW) Centre front: Ø 260 – 2.4 kW (booster 2.5 kW) Left rear: Ø 180 – 1.8 kW (booster 1.8 kW) Left front: Ø 145 – 1.1 kW (booster 3.2 kW) Automatic safety cut-out

Residual heat indicators

Low heat position on each zone for keeping food

Power supply required: dedicated cooker circuit consult a qualified electrician

OPTIONAL EXTRAS:

OFTIONAL EXTRAS.	
Splash back	KIT1A1-6
St/Steel kick plate	KIT2A1-2
St/Steel chimney hood	KD90X-1
Height extension	
(to raise appliance 5cm)	KIT3A3-6
Tepanjaki grill plate	TPKX
Cast iron wok	WOKGHU
Telescopic shelf set	GTA-6

OVEN:

10 functions



Oven capacity: 70 litres
Analogue LED electronic clock/ programmer

Air cooling system

Closed door grilling

Quadruple glazed removable door

Storage drawer beneath the oven

5 "full power" induction zones, including Right front: Ø 145 – 1.1 kW (booster 3.2 kW) Right rear: Ø 210 – 2.3 kW (booster 1.8 kW) Centre front: Ø 260 – 2.4 kW (booster 2.5 kW) Left rear: Ø 180 − 1.8 kW (booster 1.8 kW) Left front: Ø 145 – 1.1 kW (booster 3.2 kW)

Automatic safety cut-out

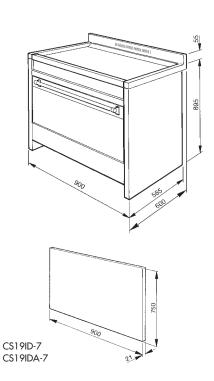
Residual heat indicators

Low heat position on each zone for keeping food

Power supply required: dedicated cooker circuit consult a qualified electrician

OPTIONAL EXTRAS:

Splash back	KIT1A1-6
St/Steel kick plate	KIT2A1-2
St/Steel chimney hood	KD90X-1
Height extension	
(to raise appliance 5cm)	KIT3A3-6
Tepanjaki grill plate	TPKX
Cast iron wok	WOKGHU
Telescopic shelf set	GTA-6



CS18A-7

90cm "Opera" cooker with multifunction oven and gas hob, anthracite Energy Rating A



OVEN: Energy rating A 9 functions



70 litres

Analogue clock, with timer and cooking finish alarm (oven switches off automatically)

Cooling fan

Triple glazed removable door

Rotisserie

Stay clean liners

Storage drawer beneath the oven

Hob: 6 burners

Rear left: rapid 3.0 kW Front left: ultra rapid 4.2 kW Rear centre: fishburner 1.9 kW Front centre: 1.05 kW Rear right: rapid 3.0 kW Front right: 1.8 kW

Heavy duty pan stands Automatic electronic ignition Safety valves

Adaptable for LPG

Nominal power: 3.0 kW

13 amp power supply required

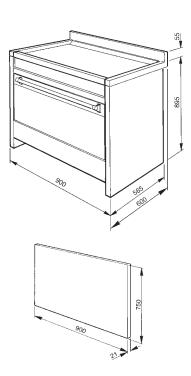
STANDARD ACCESSORIES:
Roasting/grill pan
2 chrome shelves (1 doubles as grill mesh)
Non-stick tray
Rotisserie kit
Wok support

OPTIONAL EXTRAS:
Splash back
Kick plate
Chimney hood
Height extension
(to raise appliance 5cm)
Deep kick plate
(for use with kit3)
Tepanjaki grill plate
Cast iron wok
Telescopic shelves

KIT1A1-6 KIT2A1-2 KA1VA

KIT3A-6

KIT4A1A TPKX WOKGHU GTA-6



SUK92MX8

90cm "Concert" cooker with double oven & gas hob, st/steel Energy Rating AA



MAIN OVEN: 7 functions



Oven capacity: 60 litres
Digital electronic clock/programmer
Air cooling system
Closed door grilling
Removable inner door glasses

Vapor clean

AUXILIARY OVEN (STATIC OVEN): 4 functions



Oven capacity: 27 litres
Air cooling system
Closed door grilling
Storage compartment beneath the ovens
St/steel feet and black plinth provided

Hob: 5 burners

Rear left: 1.8 kW Front left: Rapid 3.0 kW Centre: Ultra Rapid 3.5 kW Rear right: 1.8 kW Front right: 1.0 kW

Heavy duty cast iron pan stands Automatic electronic ignition

Safety valves Adaptable for LPG

Power supply required: dedicated cooker circuit fused at 30 Amp, or a 32 Amp circuit breaker



SUK92CMX8

90cm "Concert" cooker with double oven & ceramic hob, st/steel Energy Rating AA



MAIN OVEN:

7 functions



Oven capacity: 60 litres Digital electronic clock/programmer

Air cooling system

Closed door grilling Removable inner door glasses Vapor Clean

Auxiliary oven (static oven):

4 functions



Oven capacity: 27 litres Air cooling system Closed door grilling Double storage compartment beneath the ovens St/steel feet and black plinth provided

5 radiant 'High-Light' zones, including 2 dual

Rear left: Ø 195mm, 2.0 kW

Front left: Ø 140mm, 1.2 kW

Central dual zone: Ø 170/265mm, 1.4/2.2 kW

Rear right dual zone: Ø 140/210mm, 0.75/2.2 kW

Front right: Ø 140mm, 1.2 kW

Residual heat indicators Automatic safety cut-out

Power supply required: dedicated cooker circuit consult a qualified electrician



SUK91MFX7

90cm "Concert" cooker with multifunction oven & gas hob, st/steel

ENERGY RATING B



SUK91MBL7

90cm "Concert" cooker with multifunction OVEN & GAS HOB, BLACK

ENERGY RATING B



Oven:

6 functions









Oven capacity: 109 litres

Digital electronic clock/programmer

Double fan cooking

Air cooling system Closed door grilling

Variable grill Rotisserie

Storage compartment beneath the oven

Нов: 5 burners Rear left: 1.7 kW Front left: Rapid 3.0 kW Centre: Ultra Rapid 3.5 kW Rear right: 1.75 kW Front right: 1.0 kW

Heavy duty cast iron pan stands

Safety valves

Automatic electronic ignition

Adaptable for LPG

Power supply required: dedicated cooker circuit fused at 30 Amp or a 32 Amp circuit breaker

OVEN:

6 functions







Oven capacity: 109 litres Digital electronic clock/programmer

Double fan cooking Air cooling system

Closed door grilling Variable grill

Rotisserie

Storage compartment beneath the oven

Нов: 5 burners

Rear left: 1.7 kW Front left: Rapid 3.0 kW Centre: Ultra Rapid 3.5 kW Rear right: 1.75 kW Front right: 1.0 kW

Heavy duty cast iron pan stands

Safety valves

Automatic electronic ignition

Adaptable for LPG

Power supply required: dedicated cooker circuit fused at 30 Amp or a 32 Amp circuit breaker



SUK91CMX7

90cm "Concert" cooker with multifunction oven & ceramic hob, st/steel Energy Rating B



Oven:

6 functions



Oven capacity: 109 litres Digital electronic clock/programmer

Double fan cooling system

Air cooling system Closed door grilling Variable grill Rotisserie

Storage compartment beneath the oven

5 radiant 'High-Light' zones, including 2 dual Rear left: Ø 195mm, 2.0 kW Front left: Ø 140mm, 1.2 kW

Central dual zone: Ø 170/265mm, 1.4/2.2 kW

Rear right dual zone: Ø 140/210mm, 1.4/2.2 kW

Front right: Ø 140mm, 1.2 kW Residual heat indicators Automatic safety cut-out

Power supply required: dedicated cooker - consult a qualified electrician



SUK62MX8

60cm "Concert" cooker with double oven & GAS HOB, ST/STEEL Energy Rating AB



SUK62MBL8

60cm "Concert" cooker with double oven & GAS HOB, GLOSS BLACK Energy Rating AB



MAIN FAN OVEN:



Oven capacity: 60 litres Digital electronic clock/programmer Air cooling system Closed door grilling Removable inner door glass

Auxiliary oven (static oven):



Oven capacity: 33 litres Air cooling system Closed door grilling

Нов: 4 burners

Rear left: 1.8 kW Front left: Ultra Rapid 4.0 kW

Rear right: 1.8 kW Front right: 1.0 kW

Heavy duty cast iron pan stands

Safety valves

Automatic electronic ignition Adaptable for LPG

Power supply required: dedicated cooker circuit fused at 30 Amp, or a 32 Amp circuit breaker

MAIN FAN OVEN:



Oven capacity: 60 litres Digital electronic clock/programmer Air cooling system Closed door grilling Removable inner door glass

Auxiliary oven (static oven):

4 functions



Oven capacity: 33 litres Air cooling system Closed door grilling

Нов: 4 burners Rear left: 1.8 kW

Front left: Ultra Rapid 4.0 kW

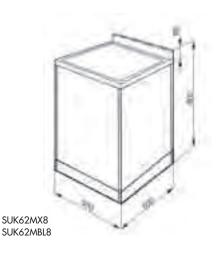
Rear right: 1.8 kW Front right: 1.0 kW

Heavy duty cast iron pan stands

Safety valves

Automatic electronic ignition Adaptable for LPG

Power supply required: dedicated cooker circuit fused at 30 Amp, or a 32 Amp circuit breaker



SUK62CMX8

60cm "Concert" cooker with double oven & ceramic hob, st/steel Energy Rating AB



Main fan oven:



Oven capacity: 60 litres Digital electronic clock/programmer Air cooling system Closed door grilling Removable inner door glass

Auxiliary oven (static oven):



Oven capacity: 33 litres Air cooling system Closed door grilling

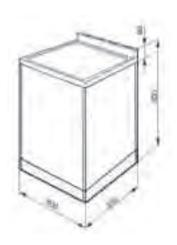
4 "High-Light" cooking zones including one 2-way circular zone and one oval dual zone

Rear left: Ø 145mm, 1.2 kW

Front left: Ø 120/210mm, 0.75/2.2 kW Rear right: Ø 170/265mm, 1.4/2.2 kW Front right: Ø 180mm, 1.8 kW

Residual heat indicators

Power supply required: dedicated cooker circuit consult a qualified electrician



SUK61MX8

60cm "Concert" cooker with double oven & gas hob, st/steel Energy Rating AB



SUK61MBL8

60cm "Concert" cooker with double oven & gas hob, black Energy Rating AB



Main fan oven:



Circulaire

Oven capacity: 60 litres

Digital electronic clock/programmer

Air cooling system Closed door grilling

Removable inner door glass

Auxiliary oven (Static oven): 6 functions



Oven capacity: gross 33 litres Air cooling system Closed door grilling

Hob: 4 burners Rear left: 1.8 kW

Front left: Ultra Rapid 4.0 kW

Rear right: 1.8 kW Front right: 1.0 kW

Heavy duty cast iron pan stands

Safety valves

Automatic electronic ignition

Adaptable for LPG

Power supply required: dedicated cooker circuit fused at 30 Amp, or a 32 Amp circuit breaker

Main fan oven:



Circulaire

Oven capacity: 60 litres

Digital electronic clock/programmer

Air cooling system Closed door grilling

Removable inner door glass

AUXILIARY OVEN (STATIC OVEN): 6 functions



Oven capacity: 33 litres Air cooling system Closed door grilling

Hob: 4 burners Rear left: 1.8 kW

Front left: Ultra Rapid 4.0 kW

Rear right: 1.8 kW Front right: 1.0 kW

Heavy duty cast iron pan stands

Safety valves

Automatic electronic ignition

Adaptable for LPG

Power supply required: dedicated cooker circuit fused at 30 Amp, or a 32 Amp circuit breaker



CX68CM8

60cm "Concert" cooker with multifunction oven & ceramic hob, st/steel Energy Rating A



OVEN:

8 functions



Oven capacity: 68 litres

5 shelves

1 light

Time setting start and stop Removable door

Full glass inner door

Removable inner door

Grill element

Timer

End of cooking acoustic alarm

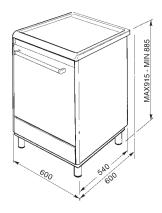
Нов:

4 radiant 'High-light' zones, including dual Rear left: Ø 147mm, 1.2 kW

Front left dual: Ø 212mm, 0.7/1.4 kW Rear right extendible: Ø 170/265mm, 1.4/0.8 kW

Front right: Ø 182mm, 1.8 kW

Power supply required: dedicated cooker - consult a qualified electrician



C91GMXI

90cm "Concert" cooker with multifunction oven & gas hob, st/steel

ENERGY RATING A



C9IMX-1

60cm "Concert" cooker with multifunction oven & induction hob, st/steel

ENERGY RATING B



C91GVXI

90cm "Concert" cooker with Gas oven & Gas hob, st/steel

ENERGY RATING NOT APPLICABLE



OVEN:

1 light

8 functions



Oven capacity: 96 litres Oven door all glass stop control Height adjustable st/steel feet Flip down pan storage beneath oven 5 shelves

Timer end of cooking adjustable Adjustable thermostat 50-260°C Double glazed removable door

"Ever clean" enamel Gas safety valves

Ventilated door with tangential cooling system

Suitable for built in

Нов:

Rear right: 3.0 kW Front right: 1.7 kW Central front: 1.0 kW Central rear: 1.7 kW Left front ultra-rapid: 4.0 kW

Cast iron pan stands and matt black burner caps

Automatic electronic ignition

Adjustable for LPG

Left rear 1.0 kW

Easy access for nozzle replacement Deep base to contain spillage

Power supply required: 2.9 kW

OVEN:

8 functions



Oven capacity: 109 litres Electronic display Stopsol glass door St/steel feet Door storage compartment

Нов:

5 cook zones Rear left: ∅ 180mm, 1.85/2.5 kW Front left: ∅ 145mm, 1.4/1.8 kW Centre: ∅ 271mm, 2.6/3.7 kW

Rear right extendible: \varnothing 210mm, 2.3/3.2 kW

Front right: Ø 145mm, 1.4/1.8 kW

Start and stop setting Embossed guides Removable door Tangential cooling system

Electric grill Timer

End of cooking acoustic alarm

Power supply required: dedicated cooker - consult a qualified electrician





Oven capacity: 96 litres Oven door all glass stop control Height adjustable st/steel feet Flip down pan storage beneath oven 1 light

Timer end of cooking adjustable

Adjustable thermostat 120-275°C Electric ignition Fan assisted gas option Timer end of cooking programmable Double glazed removable door Thermostat light

Squadrato design

Нов:

Rear right: 1.7 kW Front right: 3.0 kW Central front: 1.0 kW Central rear: 1.7 kW Left front ultra-rapid: 4.0 kW Left rear 1.0 kW

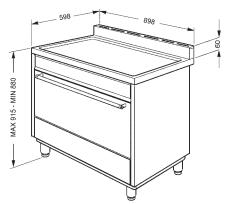
Cast iron pan stands and matt black burner caps

Automatic electronic ignition

Adjustable for LPG

Easy access for nozzle replacement Deep base to contain spillage

Power supply required: 2.9 kW



C91GMXI C9IMX1 C91GVXI

C6GVXI8

60cm "Concert" cooker with gas oven & gas hob, st/steel Energy Rating Not Applicable



C6GMXI8

60Cm "Concert" cooker with multifunction oven & gas hob, st/steel Energy Rating A



OVEN:

4 functions



Rear right: 1.8 kW

Oven capacity: 68 litres
Fan assisted gas option
Adjustable thermostat 120-275°C
Triple glazed oven door
All glass inner door
2 internal glasses removable for cleaning

Нов:

Front right: 1.8 kW
Left front ultra-rapid: 4.0 kW
Left rear 1.8 kW
Cast iron pan stands
Squared design
Finger proof command panel
Adjustable for LPG
Easy access for nozzle replacement
Deep base to contain spillage
Safety valves for gas burners

Suitable for built-in

Power supply required: 2.1 kW

OVEN: 9 functions



Oven capacity: 68 litres
Turbo cooking function
Vapor clean function
Adjustable thermostat 50-260°C
Triple glazed oven door
All glass inner door
2 internal glasses removable for cleaning

Нов:

Rear right: 1.8 kW
Front right: 1.0 kW
Left front ultra-rapid: 4.0 kW
Left rear 1.8 kW
Cast iron pan stands
Automatic ignition
Adjustable for LPG
Easy access for nozzle replacement
Deep base to contain spillage
Safety valves for gas burners

Suitable for built-in

Power supply required: 2.7 kW



C7GMXI8

70cm "Concert" cooker with multifunction oven & gas hob, st/steel

ENERGY RATING A



OVEN:



Oven capacity: 68 litres Finger proof command panel Turbo cooking function Vapor clean function Adjustable thermostat 50-260°C Triple glazed oven door All glass inner door 2 internal glasses removable for cleaning

Нов:

Rear right: 1.80 kW Front right: 1.0 kW Centre ultra-rapid: 4.0 kW Left rear 1.8 kW Left front: 1.0 kW Cast iron pan stands Automatic ignition Adjustable for LPG Easy access for nozzle replacement Deep base to contain spillage Safety valves for gas burners

Suitable for built-in

Power supply required: 3.0 kW

C7GVXI8

70cm "Concert" cooker with gas oven & GAS HOB, ST/STEEL

ENERGY RATING NOT APPLICABLE



OVEN:

4 functions



Oven capacity: 68 litres Finger proof command panel Fan assisted gas option Adjustable thermostat 120-275°C Triple glazed oven door All glass inner door 2 internal glasses removable for cleaning

Нов:

Rear right: 1.80 kW Front right: 1.0 kW Centre ultra-rapid: 4.0 kW Left rear 1.8 kW Left front: 1.0 kW Cast iron pan stands Automatic ignition Adjustable for LPG Easy access for nozzle replacement Deep base to contain spillage Safety valves for gas burners

Suitable for built-in

Power supply required: 3.0 kW

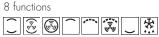


C8GMXI

80cm "Concert" cooker with multifucntion oven & gas hob, st/steel Energy Rating A



OVEN:



Oven capacity: 96 litres
Electronic ignition
Timer end for cooking programmable
Fan assisted gas option
Adjustable thermostat 50-260°C
Double glazed oven door
Control panel glass stopsol
Oven door all glass stopsol

Нов:

Rear right: 1.80 kW
Front right: 1.0 kW
Centre ultra-rapid: 4.0 kW
Left rear 1.8 kW
Left front: 1.0 kW
Cast iron pan stands
Automatic electronic ignition
Adjustable for LPG
Easy access for nozzle replacement
Deep base to contain spillage

Power supply required: 3.0 kW

C8GVXI

80cm "Concert" cooker with gas oven & gas hob, st/steel Energy Rating Not Applicable



OVEN:
3 functions

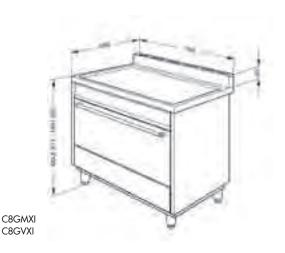


Oven capacity: 96 litres Electronic ignition Timer end for cooking programmable Fan assisted gas option Adjustable thermostat 120-275°C Double glazed oven door

Нов:

Rear right: 1.80 kW
Front right: 1.0 kW
Centre ultra-rapid: 4.0 kW
Left rear 1.8 kW
Left front: 1.0 kW
Cast iron pan stands
Automatic electronic ignition
Adjustable for LPG
Easy access for nozzle replacement
Deep base to contain spillage

Power supply required: 2.10 kW



SX93VJME

90cm Cooker with gas oven and gas hob, ST/STEEL

ENERGY RATING NOT APPLICABLE



Oven:

Full width gas oven with safety valve



112 litres

Timer with automatic cut off for end of cooking time

Cooling fan

Double glazed removable door

Rotisserie

Gas grill

Storage compartment beneath the oven

Нов: 6 burners

Rear left: 1.7 kW

Front left: Ultra rapid 3.2 kW

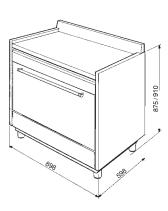
Rear centre: fish burner 1.9 kW Front centre: 1.00 kW Rear right: 1.7 kW Front right: 1.0 kW Heavy duty pan stands

Safety valves Automatic electronic ignition

LPG regulated

STANDARD ACCESSORIES:

Roasting/grill pan, 1 chrome shelf, rotisserie kit



SX91VLME

90cm Cooker with gas oven and gas hob, st/steel

ENERGY RATING NOT APPLICABLE



SX91VJME

90cm Cooker with gas oven and gas hob, st/steel

ENERGY RATING NOT APPLICABLE



OVEN:

Full width gas oven with safety valve



112 litres

Timer with automatic cut off for end of cooking time

Cooling fan

Double glazed removable door

Rotisserie

Gas grill

Storage compartment beneath the oven

Hob: 5 burners Rear left: 1.7 kW Front left: 3.0 kW

Centre: Ultra rapid: 3.5 kW Rear right: 1.7 kW Front right: 1.0 kW

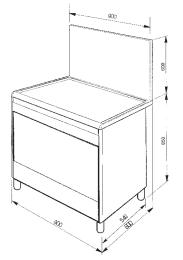
Heavy duty pan stands Safety valves

Automatic electronic ignition

LPG regulated

Standard accessories:

Roasting/grill pan, 1 chrome shelf, rotisserie kit



OVEN:

Full width gas oven with safety valve



112 litres Timer with automatic cut off for end of cooking time

Cooling fan

Double glazed removable door

Rotisserie Gas grill

Storage compartment beneath the oven

HoB: 5 burners Rear left: 1.7 kW Front left: 3.0 kW Centre: Ultra rapid: 3.5 kW

Rear right: 1.7 kW
Front right: 1.0 kW
Enamelled pan stands and burner caps

Safety valves

Automatic electronic ignition

LPG regulated

STANDARD ACCESSORIES:

Roasting/grill pan, 1 chrome shelf, rotisserie kit



SX91ME

90cm Cooker with gas oven and gas hob, ST/STEEL

ENERGY RATING NOT APPLICABLE



OVEN:

Full width gas oven with safety valve



112 litres

Timer with automatic cut off for end of cooking time

Cooling fan

Double glazed removable door

Rotisserie

Gas grill

Storage compartment beneath the oven

Нов:

5 burners

Rear left: 1.7 kW

Front left: 3.0 kW

Centre: Ultra rapid: 3.5 kW Rear right: 1.7 kW

Front right: 1.0 kW Enamelled pan stands and burner caps

Automatic electronic ignition

LPG regulated

STANDARD ACCESSORIES:
Roasting/grill pan, 1 chrome shelf, rotisserie kit



SSA60GGX8

60cm "Concert" cooker with gas oven & gas hob, st/steel Energy Rating Not Applicable



Oven:



Oven capacity: 60 litres Static oven/gas grill Minute minder Adjustable thermostat 120-275°C Double glazed removable door All glass stopsol oven door Storage beneath the oven Valved gas oven Ventilated door with tangential cooling system

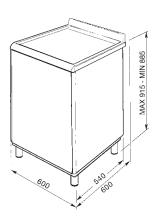
Нов: 4 burners Rear left: 1.7 kW Front left: 3.5 kW Rear right: 1.75 kW Front right: 1.0 kW

Cast iron pan stand and matt black burner caps

Safety valves

Suitable for built-in

Power supply required: 0.1 kW



SX91VLSA

90cm "Concert" cooker with gas oven & gas hob, st/steel

ENERGY RATING NOT APPLICABLE



8 functions



OVEN:

Oven gas burner + grill gas burner (double control)
Timer - end of cooking
Adjustable thermostat 120° - 275°C
Double glazed removable door
Net oven capacity 109 litres
"Ever-Clean" enamel

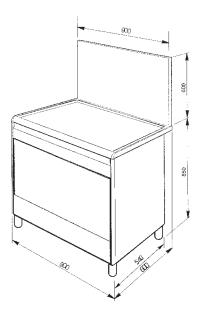
Hob: 5 burners

Right front: 1,0 kW Right rear (RPD): 1,8 kW Central: 3,5 kW

Left front: 1,8 kW Left rear (auxiliary): 1,0 kW

Cast iron pan stands and matt black burner caps Automatic electronic ignition Adjustable for LPG, jets included Easy access for nozzle replacement Deep base to contain spillage

Gas safety valves
Ventilated door with tangential cooling system
Oven valved
Anti-tilting norms satisfied
Suitable for building-in



SX91VJST

90cm "Concert" cooker with gas oven & GAS HOB, ST/STEEL

ENERGY RATING NOT APPLICABLE



SX91VJSA

90cm "Concert" cooker with gas oven & GAS HOB, ST/STEEL ANTHRACITE ENERGY RATING NOT APPLICABLE



8 functions



OVEN:

Oven capacity: 109 litres Double circulaire oven Separate control for gas grill Electronic ignition

Rotisserie Timer end of cooking

Adjustable thermostat 120-275°C Double glazed removable door

Valved gas oven

Нов: 5 burners Rear left: 1.8 kW Front left: 3.0 kW Central ultra rapid: 3.5 kW Rear right: 1.8 kW Front right: 1.0 kW

Enameled pan stand and matt black burner caps

Push button ignition Safety valves

Adjustable for LPG

Suitable for built-in

Power supply required: 0.1 kW

8 functions



Oven:

Oven capacity: 109 litres Double circulaire oven Separate control for gas grill Electronic ignition

Rotisserie

Timer end of cooking

Adjustable thermostat 120-275°C Double glazed removable door Valved gas oven

Нов:

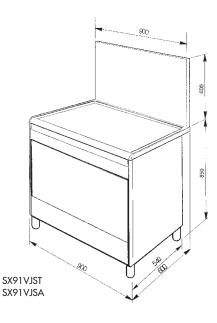
5 burners Rear left: 1.8 kW Front left: 3.0 kW Central ultra rapid: 3.5 kW Rear right: 1.8 kW Front right: 1.0 kW

Adjustable for LPG Enameled pan stand and matt black burner caps

Push button ignition Safety valves

Suitable for built-in

Power supply required: 0.1 kW



CO68GMP9

60cm "Colonial" cooker with multifunction oven & gas hob, cream

Energy Rating A



CO68GMA8

60cm "Colonial" cooker with multifunction oven & gas hob, anthracite

Energy Rating A



OVEN: 9 functions



Oven capacity: 68 litres
Turbo function
Vapor clean function
Timer end of cooking
Tangential cooling system
Electric grill
All glass inner door
Removable door for cleaning

HOB: 4 burners Rear left: 1.7 kW Front left: Ultra Rapid 3.5 kW

Rear right: 1.7 kW Front right: 1.0 kW

Matt black pan stands anti scratch

Safety valves

Automatic electronic ignition

Power supply required: 3.0 kW

OVEN: 9 functions



Oven capacity: 68 litres
Turbo function
Vapor clean function
Timer end of cooking
Tangential cooling system
Electric grill
All glass inner door
Removable door for cleaning

Hob: 4 burners

Rear left: 1.7 kW Front left: Ultra Rapid 3.5 kW

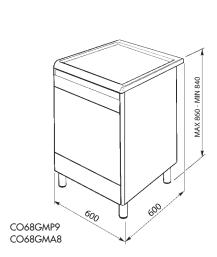
Rear right: 1.7 kW Front right: 1.0 kW

Matt black pan stands anti scratch

Safety valves

Automatic electronic ignition

Power supply required: 3.0 kW



CO68GMA8

60cm "Colonial" cooker with multifunction oven & gas hob, anthracite

Energy Rating A



CO68CMP9

60cm "Colonial" cooker with multifunction oven & ceramic hob, cream Energy Rating A



OVEN: 9 functions



Oven capacity: 68 litres
Turbo function
Vapor clean function
Timer end of cooking
Tangential cooling system
Electric grill
All glass inner door
Removable door for cleaning

Hob: 4 burners Rear left: 1.7 kW

Front left: Ultra Rapid 3.5 kW

Rear right: 1.7 kW Front right: 1.0 kW

Matt black pan stands anti scratch

Safety valves

Automatic electronic ignition

Power supply required: 3.0 kW

OVEN: 9 functions

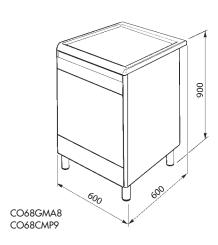


Oven capacity: 68 litres
Turbo function
Vapor clean function
Timer end of cooking
Tangential cooling system
Electric grill
All glass inner door
Removable door for cleaning

Hob: 4 burners

Rear left: Ø 182 mm 1.8 kW Front left: Ø 212 mm 0.7/1.4 kW Rear right: Ø 182 mm 1.8 kW Front right: Ø 147 mm 1.2 kW

Power supply required: 10.2 kW





VERSATILE RANGE

Materials and Finishes





The use of the best materials and our ongoing research programmes make Smeg hoods reliable and functional products which ensure high performance throughout their long service life. The surfaces are treated with a finger friendly coating or have a finish to protect against finger-prints, making them easy to clean, and creating an even better aesthetic effect.

Precise Control

Functional and ergonomic, Smeg hood controls are designed for quick and simple operation to regulate extraction speed and lighting to perfection. They vary from a glass panel with touch controls to electronic buttons and electro-mechanical controls styled to co-ordinate with other Smeg products.







OPTIMUM EXTRACTION

Elegant style and efficient extraction, the perimeter filters fitted to selected models provide even quieter operation. These are flat panels, in steel or glass, separated by openings through which the extracted air passes.



More functional



Many Smeg hoods have a warning light that comes on when it is time to change the filters. This handy system ensures that

the hood will always function properly.

Ducted v Recirculation

Smeg hoods can operate in either a ducted or recirculation mode, but the best extraction performance is achieved in the ducted mode, the preferred choice wherever possible.



EXTRACTOR HOOD:

extracts the cooking
fumes and expels them
outside, using a vent
kit. The diameter of the
ducting hose should
match the vent outlet of
the hood.



FILTER HOOD: extracts the cooking fumes and passes them through active charcoal filters, recirculating the cleaned air into the room.

KMN75X

75cm Angled Chimney Hood, ST/STEEL



1 high performance motor 340W
3 speeds, plus intensive (10 min)
2 x 20W halogen lights
Tilting glass panel
Electronic touch controls
2 st/steel perimeter extraction filters
Delay timer
Internal re-circulation possible
Co-ordinates well with "Newson" style, see www.smeguk.com for further
Newson products

Speed	Extraction rate IEC 61591 (m³/h)	Noise Level IEC 60704-2-13 dB(A)
I	350	47
II	450	58
III	780	66
Int	880	68

KMN75AB

75cm Angled Chimney Hood, White



KMN75AN

75CM ANGLED CHIMNEY HOOD, BLACK





For additional information see pages 204-214

KTS75C

75cm "Linear" wall hood, st/steel & silver glass



 $1\ \text{high performance motor }240\text{W}$

4 speeds

2 halogen lights Tilting glass panel

Electronic controls

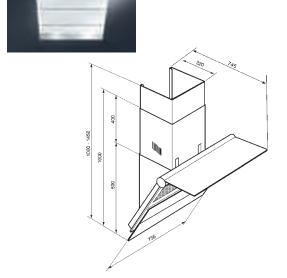
1 st/steel anti grease filter (dishwasher safe)
Automatic switch off (10 minute timer) for each speed
Filter cleaning/replacement indicator

Co-ordinates well with "Linea" style Internal re-circulation possible

Nominal power: 240W

Speed	Speed IEC 61591 (m³/h)	Noise Level IEC 60704-2-13 dB(A)
I	255	45
II	325	50
III	430	57
IV	620	67

Available in the following version: White KTS $75\mathrm{BC}$



KTS75NC

75cm "Linear" wall hood, st/steel & black glass



 $1\ \text{high performance motor }240\text{W}$

4 speeds
2 halogen lights
Tilting glass panel

Electronic controls

1 st/steel anti grease filter (dishwasher safe)

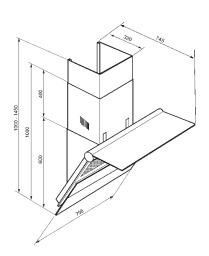
Automatic switch off (10 minute timer) for each speed Filter cleaning/replacement indicator

Co-ordinates well with "Linea" style

Internal re-circulation possible

Nominal power: 240W

Speed	Speed IEC 61591 (m³/h)	Noise Level IEC 60704-2-13 dB(A)
	255	45
II	325	50
III	430	57
IV	620	67



KTS75

75cm "Linear" wall hood, st/steel & silver glass



1 high performance motor 240W
4 speeds
2 halogen lights
Tilting glass panel
Electronic controls
1 st/steel anti grease filter (dishwasher safe)
Automatic switch off (10 minute timer) for each speed
Filter cleaning/replacement indicator
Co-ordinates well with "Linea" style

Nominal power: 240W

Speed	Speed IEC 61591 (m³/h)	Noise Level IEC 60704-2-13 dB(A)
I	215	45
II	290	55
	400	62
IV	615	68



KTS75AC-1

75cm "Linear" wall hood, st/steel & black acid glass



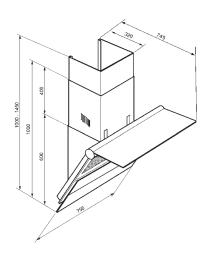
1 high performance motor 200W 3 speeds 3 halogen lights Tilting glass panel Electronic controls

1 st/steel anti grease filter (dishwasher safe)
Automatic switch off (10 minute timer) for each speed
Filter cleaning/replacement indicator

Co-ordinates well with "Linea" style

Nominal power: 240W

Speed	Speed IEC 61591 (m³/h)	Noise Level IEC 60704-2-13 dB(A)
I	252	45
II	325	52
III	431	58
IV	621	67



KCVR9NE

90cm "Linear" wall hood, st/steel & black glass



1 high performance motor, 450W
Electronic controls
Red digital display
Tilting glass panel
4 speeds
2 x 20W halogen lights with dimmer switch
1 st/steel grease filter (dishwasher safe)
Intensive speed button (10 minute timer) for each speed
Automatic switch off (30 minute timer) for each speed
Filter cleaning/replacement indicator
Internal re-circulation possible

Speed	Speed IEC 61591 (m³/h)	Noise Level IEC 60704-2-13 dB(A)
	160	45
II	395	53
III	515	58
IV	770	71



KSE912X2

90cm Wall hood, st/steel with silver glass control panel



1 high performance motor, 340W
Electronic soft touch controls
White digital display
4 speeds, plus intensive (10 min)
2 x 20W halogen lights with dimmer switch
3 st/steel grease filters (dishwasher safe)
Intensive speed button (10 minute timer) for each speed
Automatic switch off (30 minute timer) for each speed
Filter cleaning/replacement indicator
Internal re-circulation possible
Co-ordinates well with "Linea" style

Nominal power: 380W

Speed	Speed IEC 61591 (m³/h)	Noise Level IEC 60704-2-13 dB(A)
I	340	54
II	540	63
III	690	69
IV	780	71



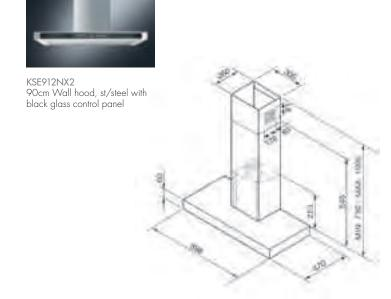
90cm Wall hodd, St/Steel with black glass control panel

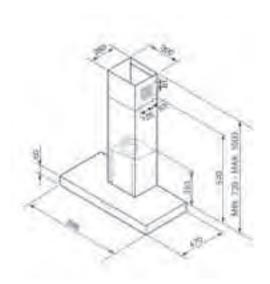


1 high performance motor, 340W
Stainless steel hood black glass control panel
Soft touch commands, red led
Embossed Smeg logo
3 speeds Intensive speed (10 min.)
Automatic switch-off mode (30 min.) on each speed
Automatic timer for filter cleaning and replacement (charcoal)
Halogen lamps (2 x 20W)
3 anti-grease stainless steel filters
Vent outlet Ø 150mm

Nominal power: 380W

Speed	Extraction rate IEC 61591 (m³/h)	Noise Level IEC 60704-2-13 dB(A)
I	340	54
II	540	63
III	690	69
Int	780	71





KD150X-2

150cm "Opera" wall hood, st/steel



- 2 motors that can be selected to work together or independently
- 4 speeds for each motor
- 3 controls
- 5 st/steel grease filters (dishwasher safe) 4 halogen lights

Internal recirculation possible Co-ordinates well with "Classic" style

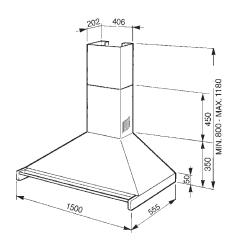
Nominal power: 500W

1 Motor

Speed	Speed IEC 61591 (m³/h)	Noise Level IEC 60704-2-13 dB(A)
I	50	49
II	125	53
III	250	61
IV	400	71

2 Motor

Speed	Speed IEC 61591 (m³/h)	Noise Level IEC 60704-2-13 dB(A)
I	300	54
II.	440	61
III	610	67
IV	770	74



KD120X-2

120cm "Opera" wall hood, st/steel



1 motor, 240W, twin fan

4 speeds

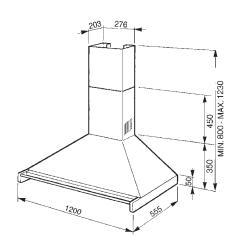
4 st/steel grease filters (dishwasher safe) 2 x 20W halogen lights Internal recirculation possible Co-ordinates well with "Classic" style

Nominal power: 205W

Speed	Speed IEC 61591 (m³/h)	Noise Level IEC 60704-2-13 dB(A)
	380	43
	470	49
III	570	55
IV	770	68



120cm "Opera" wall hood, black



KD90X-2

90cm "Opera" wall hood, st/steel



1 motor, 200W, twin fan 4 speeds 3 st/steel grease filters (dishwasher safe) 2 x 20W halogen lights Internal recirculation possible Co-ordinates well with "Classic" style

Nominal power: 240W

Speed	Speed IEC 61591 (m³/h)	Noise Level IEC 60704-2-13 dB(A)
I	260	42
II	345	48
III	460	55
IV	720	64

KD70X-1

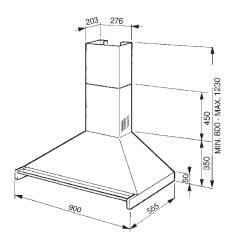
70cm "Opera" wall hood, st/steel

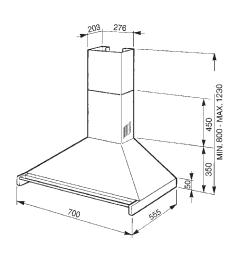


1 motor, 165W, twin fan 4 speeds 3 st/steel grease filters (dishwasher safe) 2 x 20W halogen lights Internal recirculation possible Co-ordinates well with "Classic" style

Nominal power: 205W

Speed	Speed IEC 61591 (m³/h)	Noise Level IEC 60704-2-13 dB(A)
I	260	42
	345	48
III	460	55
IV	720	64





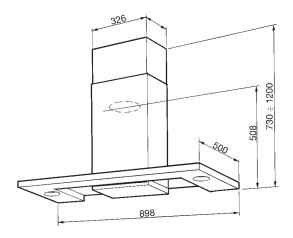
KSEV910X1

90cm Wall hood, glass and st/steel



1 high performance motor, 250W, double fan Electronic controls
3 speeds
Filter cleaning pilot lamp
Charcoal filter replacement indicator light
1 metal grease filter
2 halogen lamps
Internal re-circulation possible
Vent outlet ∅ 150mm
Nominal power: 240W

Speed	Extraction rate IEC 61591 (m³/h)	Noise Level IEC 60704-2-13 dB(A)
I	249	46
	376	54
III	506	60
Int	639	66



KV90X-1

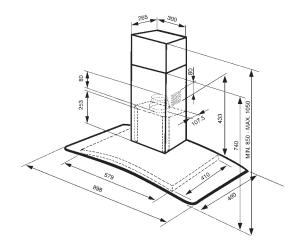
90cm Wall hood, glass and st/steel



3 speeds Intensive speed (10 min.) Halogen lamps (2 × 20VV) 2 anti-grease aluminium filters Vent outlet ∅ 150mm

Nominal electric power 290W Motor power 250W

Speed	Extraction rate IEC 61591 (m³/h)	Noise Level IEC 60704-2-13 dB(A)
	260	45
	405	56
III	545	63
IV	660	68



KSE91X

90cm Wall hood with glass section, st/steel



1 High Performance Motor: 115W

3 Speeds

3 Grease filters

Internal re-circulation possible Vent Outlet: Ø 150mm Nominal Power: 195W

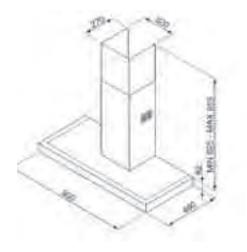
Speed	Extraction rate IEC 61591 (m³/h)	Noise Level IEC 60704-2-13 dB(A)
I	240	44
	340	52
III	437	54



KSE71X 70cm Wall hood with glass section, st/steel



KSE61X 60cm Wall hood with glass section, st/steel



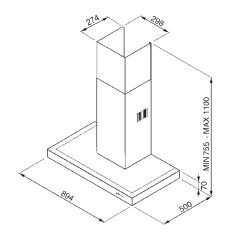
KS9500X1

90cm Wall hood, ST/STEEL



1 high performance motor, 250W 4 speeds 3 st/steel grease filters (dishwasher safe) Electronic controls 2 halogen lamps Timer for automatic switch off Internal re-circulation possible Vent outlet Ø 150mm Nominal power 240W

Speed	Extraction rate IEC 61591 (m³/h)	Noise Level IEC 60704-2-13 dB(A)
	90	51
	225	57
III	365	65
IV	480	71



KSE9800XL

90cm Wall hood, polished st/steel



1 high performance motor, 250W 4 speeds 3 metal grease filters (dishwasher safe) 2 halogen lamps Internal re-circulation possible Vent outlet Ø150mm Nominal power: 290W

Speed	Extraction rate IEC 61591 (m³/h)	Noise Level IEC 60704-2-13 dB(A)
I	135	47
	265	54
III	410	62
IV	565	69

KSE9700X

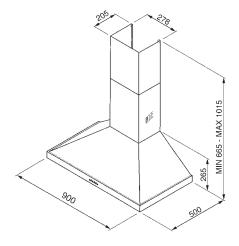
90cm Wall hood, ST/STEEL

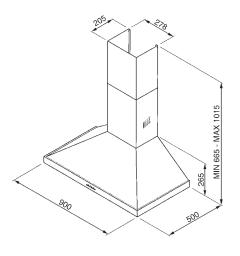


 $1\ \text{high performance motor, }250\text{W}$

1 high performance motor, 250VV
4 speeds
3 aluminium grease filters (dishwasher safe)
2 halogen lamps
Internal re-circulation possible
Vent outlet: Ø 150 mm
Nominal power: 290W

Speed	Extraction rate IEC 61591 (m³/h)	Noise Level IEC 60704-2-13 dB(A)
I	135	47
II	265	54
III	410	62
IV	565	69





KSED92X

90cm Wall hood, ST/STEEL



- 1 high performance motor, 195W4 speeds3 aluminium grease filters (dishwasher safe)2 halogen lamps

Internal re-circulation possible Vent outlet: Ø 150mm Nominal power: 275W

Speed	Extraction rate IEC 61591 (m³/h)	Noise Level IEC 60704-2-13 dB(A)
I	230	47
II	265	50
III	330	57

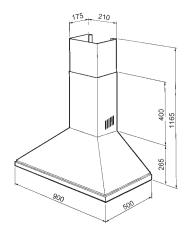
KSED65X-1

60cm Wall Hood, St/Steel



1 high performance motor 3 speeds 2 lamps Vent outlet Ø 120mm Nominal power: 240W

Speed	Extraction rate IEC 61591 (m³/h)	Noise Level IEC 60704-2-13 dB(A)
I	285	50
II	370	60
III	530	73





KSED91X-1

90cm Wall hood, ST/STEEL

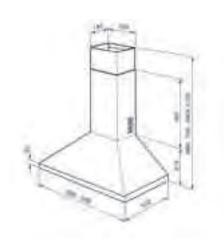


1 High Performance Motor, 105W 3 Speeds 3 Metal Grease Filters Vent Outlet: Ø 120mm Nominal Power: 185W

Speed	Extraction rate IEC 61591 (m³/h)	Noise Level IEC 60704-2-13 dB(A)
	240	49
II	320	54
III	420	61



KSED61X-1 60cm Wall hood, st/steel



KQ45X-1

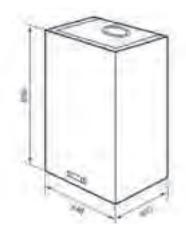
45CM WALL HOOD, ST/STEEL



High performance motor, 250W 3 speeds, plus intensive (10 min) 1 stainless steel filter Electronic illuminated controls, white LEDs 2 x 20W halogen lights Internal re-circulation possible

Nominal power: 290W

Speed	Extraction rate IEC 61591 (m³/h)	Noise Level IEC 60704-2-13 dB(A)
	260	43
II	405	54
III	555	60
Int	675	65



KD9X-1

90cm Wall hood, ST/STEEL

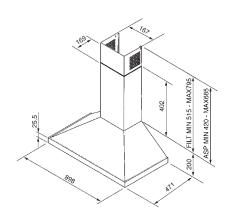


1 high performance motor 125W
Stainless steel, silver grey below (filter & commands)
Smeg logo embossed on chimney
Slider commands
3 speeds
1 lamp (40W)
1 anti-grease filter
Vent outlet Ø 150mm
Nominal power: 165W

Speed	Extraction rate IEC 61591 (m³/h)	Noise Level IEC 60704-2-13 dB(A)
I	220	52
II	300	58
III	400	64



KD6X-1 60cm Wall hood, st/steel



KSEP900X

90cm Wall hood, ST/STEEL



1 high performance motor, 200W 3 speeds 3 metal grease filters (dishwasher safe) 2 halogen lamps

Internal re-circulation possible
Vent outlet Ø 125mm
Nominal power 240W

Speed	Extraction rate IEC 61591 (m³/h)	Noise Level IEC 60704-2-13 dB(A)
	230	47
II	320	59
III	465	71

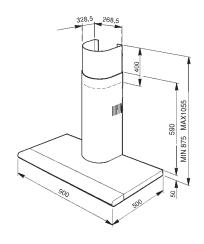
KSEP920X

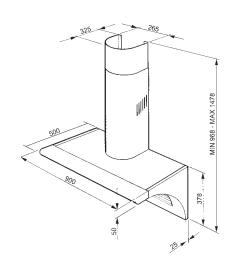
90cm Wall hood, ST/STEEL



1 high performance motor, 200W
3 speeds
2 metal grease filters (dishwasher safe)
2 halogen lamps
Internal re-circulation possible
Vent outlet Ø 120mm
Nominal power 240W

Speed	Extraction rate IEC 61591 (m³/h)	Noise Level IEC 60704-2-13 dB(A)
I	280	48
II	365	58
III	505	71





KFV90

90cm Wall hood, glass and st/steel

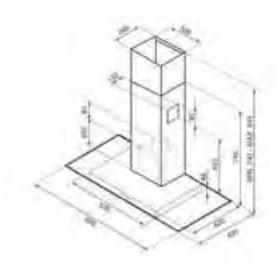


Push button controls
3 speeds
2 x 20W halogen lamps
2 metal grease filters
Internal re-circulation possible
Vent outlet Ø 150mm
Nominal power: 220W

Speed	Extraction rate IEC 61591 (m³/h)	Noise Level IEC 60704-2-13 dB(A)
	260	45
II	405	56
III	660	68



KFV60 60cm Wall hood, glass & St/steel



KI120X-1

120cm Island hood, ST/STEEL



1 high performance motor, 250W Electronic controls 3 speeds, plus intensive (10 min) 3 metal grease filters 4 halogen lights Internal re-circulation possible

Nominal power: 330W

Speed	Extraction rate IEC 61591 (m³/h)	Noise Level IEC 60704-2-13 dB(A)
	260	45
<u> </u>	405	56
	545	63
Int	660	68

KIV90X-1

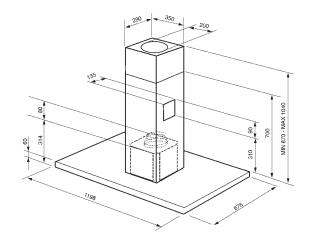
90cm Island hood, glass & st/steel

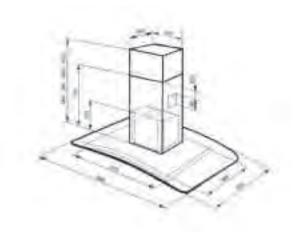


1 high performance motor, 250W Electronic push button controls, white LEDs 2 aluminium filters 3 speeds, plus intensive (10 mins) 4 x 20W halogen lights Internal re-circulation possible

Nominal power: 330W

Speed	Extraction rate IEC 61591 (m³/h)	Noise Level IEC 60704-2-13 dB(A)
I	260	45
II	405	56
III	545	63
Int	660	68





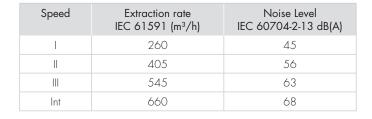
KSIV960X1

90cm Island hood, glass & st/steel




1 high performance motor, 250W Electronic push button controls, white LEDs 2 aluminium filters 3 speeds, plus intensive (10 mins) 4 x 20W halogen lights Internal re-circulation possible

Nominal power: 280W



KSEIV97X2

90cm Island hood, glass & st/steel

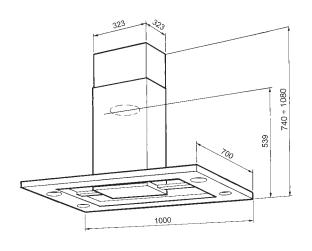


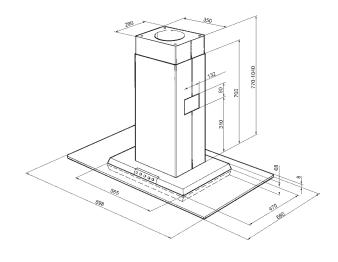
3 speeds Intensive speed (10 min.) Halogen lamps (4 × 20VV) 2 anti-grease aluminium filters Vent outlet Ø 150 mm

Nominal power: 420W Motor power: 340W Cable provided

Voltage 230 V ~, Frequency 50-60 Hz

Speed	Extraction rate IEC 61591 (m³/h)	Noise Level IEC 60704-2-13 dB(A)
I	340	54
II	540	63
III	690	69
Int	760	71





KSET610X

60cm Integrated Telescopic Hood, Finger-Friendly, St/Steel Front Panel



1 High performance motor, 300W 3 speeds 2 aluminium filters 2 x 20W halogen lights Internal re-circulation possible

KSET61

60cm Integrated Telescopic Hood, St/Steel Front Panel



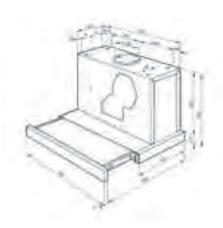
1 High Performance Motor, 160W 2 speeds 2 metal grease Filters Internal Recirculation Possible Vent Outlet: Ø 120mm Nominal Power: 240W

NB: In order to recirculate 2 x KITC3C are required

Speed	Extraction rate IEC 61591 (m³/h)	Noise Level IEC 60704-2-13 dB(A)
	139	27
II	195	32
III	427	48

Speed	Extraction rate IEC 61591 (m³/h)	Noise Level IEC 60704-2-13 dB(A)
I	233	45
II	332	54





KSET6X

60cm Integrated telescopic hood, st/steel front panel



Building in telescopic hood Silver grey, stainless steel front panel Slider commando, serigraphy logo

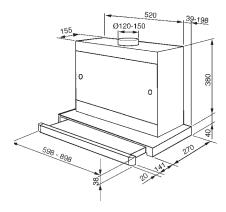
2 motors 3 speeds 2 lamps (40W each) 2 anti-grease aluminium filters Vent outlet Ø 150mm

Nominal electric power 380W Motor power 300W

Speed	Extraction rate IEC 61591 (m³/h)	Noise Level IEC 60704-2-13 dB(A)
I	270	53
II	395	61
III	510	66



KSET9X 90cm Telescopic hood, silver gray, st/steel front panel



KSET910X

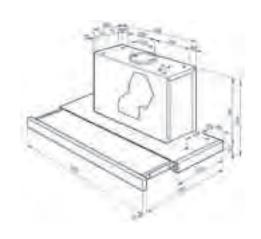
90cm Integrated telescopic hood, finger-friendly, st/steel front panel



1 High performance motor, 240W
3 speeds
4 aluminium filters
3 x 20W halogen lights
Internal re-circulation possible
Vent out let 2000M/

Nominal power 300W

Speed	Extraction rate IEC 61591 (m³/h)	Noise Level IEC 60704-2-13 dB(A)
I	139	27
I	195	32
III	427	48



KSEC61X

60cm Integrated Hood, ST/STEEL



1 High performance motor, 125W 3 speeds 2 metal grease filter Internal re-circulation possible Vent outlet Ø 120mm Nominal power 205W

Speed	Extraction rate IEC 61591 (m³/h)	Noise Level IEC 60704-2-13 dB(A)
I	270	53
II	395	61
III	510	66

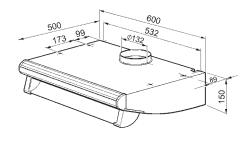
KSEC61EB

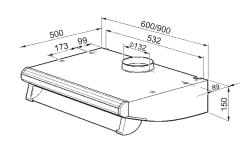
60cm Integrated hood, white front panel



1 High performance motor, 125W 3 speeds 2 metal grease filter Internal re-circulation possible Vent outlet Ø 120mm Nominal power 205W

Speed	Extraction rate IEC 61591 (m³/h)	Noise Level IEC 60704-2-13 dB(A)
I	116	39
II	146	43
III	240	56





KSEC61NE

60cm Integrated Hood, black front panel



1 High performance motor, 125W 3 speeds 2 metal grease filter Internal re-circulation possible Vent outlet Ø 120mm Nominal power 205W

Speed	Extraction rate IEC 61591 (m³/h)	Noise Level IEC 60704-2-13 dB(A)
I	116	39
II	146	43
III	240	56

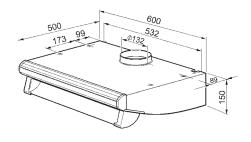
KSEC91X

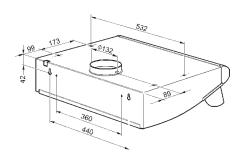
90cm Integrated hood, ST/STEEL FRONT PANEL



1 High performance motor, 125W 3 speeds 2 x40W lamps 3 metal grease filter Internal re-circulation possible Vent outlet Ø 130mm Nominal power 205W

Speed	Extraction rate IEC 61591 (m³/h)	Noise Level IEC 60704-2-13 dB(A)
I	116	39
II	142	43
III	240	56





KSEG5X

50cm Fully integrated filter hood, st/steel



Motor power 205W 3 speeds 1 aluminium anti- grease filter 2 x 40W lights Internal re-circulation possible Vent outlet Ø 150mm

Nominal power: 285W

Speed	Extraction rate IEC 61591 (m³/h)	Noise Level IEC 60704-2-13 dB(A)
I	260	52
II	380	59
III	580	69

KSEG7X

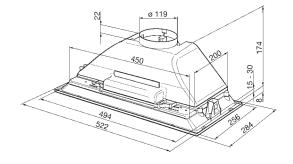
70cm Fully integrated filter hood, st/steel

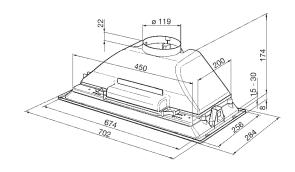


Motor power 215W 3 speeds 1 metal grease filter 2 x 40W lights Internal re-circulation possible

Nominal power: 285W

Speed	Extraction rate IEC 61591 (m³/h)	Noise Level IEC 60704-2-13 dB(A)
I	160	50
II	240	56
III	305	64





KSEG55X

50cm Fully integrated hood, st/steel frame



Motor power 160W 3 speeds 2 aluminium anti- grease filters 2 x 40 W halogen lights Vent outlet Ø 130mm

Nominal electric power 240W

Speed	Extraction rate IEC 61591 (m³/h)	Noise Level IEC 60704-2-13 dB(A)
I	223	42
	289	48
III	329	52

KSEG73X

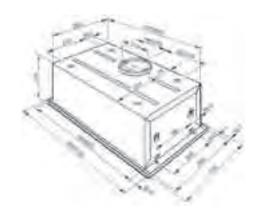
73cm Fully integrated hood, st/steel front panel

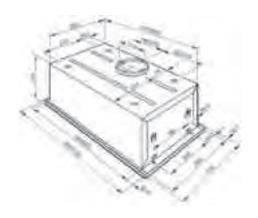


Motor power 160W
St/steel frame
Front controls, push buttons
3 speeds
Halogen lamps (2 × 40W)
2 anti-grease alluminium filters
Vent outlet Ø 130mm, non return valve

Nominal power: 240W

Speed	Extraction rate IEC 61591 (m³/h)	Noise Level IEC 60704-2-13 dB(A)
I	223	42
II	286	48
III	329	52





FREESTANDING FRIDGES, EXUDING STYLE



All Smeg free standing fridges are designed to enhance the environment they inhabit. Their lines, colours and materials blend beautifully with other furniture, lending a touch of style and prestige. The wide choice of different materials and colour effects can meet all sorts of tastes and bring originality and personality to any space.

GIVE PERSONALITY TO THE KITCHEN

Smeg fridges are more than just a commodity, freestanding refrigeration models are available in a **vast range of styles**, from contemporary stainless steel to bold retro aesthetics. They make a statement in any kitchen or perfectly complete a modern minimal design. Distinctive "Classic" style handles on some models coordinate well with many other "Classic" Smeg products.



The understated design and clean lines of Smeg st/steel refrigerators are enhanced by a special surface coating that makes the door resistant to finger marks and repels stains.



Smeg offers an American-style **side-by-side** fridge whose versatile dimensions are combined with the sort of elegance that is so typical of Italian design.

FABULOUS 50'S RETRO STYLING









The iconic Smeg FAB range effortlessly combines good looks with high-performance technology. With beautiful bold finishes and soft round curves **reminiscent of 1950's retro design**, there are many colour options, from a subtle cream to a vibrant lime green. There are four separate sizes to choose from within the FAB range, all maximising storage space and with excellent energy ratings. Furthermore, there are also **four special/limited edition designs** - Colour Stripe, Black Velvet, Chocolate, and Union Jack with which you can add colour to your kitchen, creating a cool and contemporary look.

ADVANCED TECHNOLOGY

Features and performance



This compartment is ideal for keeping fish, meat, dairy products and other highly perishable foods fresh. The extra fresh compartment maintains a constant temperature

between just above 0°C and +5°C, keeping the food fresher for longer.



The FROST-FREE refrigeration system ensures dry conditions by forced air circulation throughout the interior, preventing ice forming on the sides of the appliance, and quickly

restoring the interior temperature to the right level after the door has been opened. As well as being **energy efficient**, frost-free products do not require defrosting, so they offer a substantial **time saving** in an increasingly busy lifestyle.



The FAST FREEZING option is particularly useful when you want to freeze a large quantity of fresh food. Activating the fast freeze function a couple of hours before introducing the

fresh food means that the freezer gets ready to work on full power, bringing the temperature right down.



AIR PLUS allows food to stay fresher for longer. A fan in the refrigerator distributes cool air through vents to provide even cooling throughout the refrigerator, and returns the

temperature to its optimum level quickly after the door has been opened.



In many of the models the interior walls are finished in antibacterial material made of silver ions. Silver has natural anti-microbial properties

that combat bacteria preventing any cross contamination, to guarantee greater hygiene.

Respect for the Environment



All Smeg refrigerators and freezers have an A energy rating. The major drive for innovation, has made it possible for some models to achieve even

greater energy efficiency, with an A+ rating, producing a saving of up to 25% on the previous class. Ever sensitive to the need to safeguard the environment, Smeg has been offering highly reliable models for many years that are completely free of CFCs and HFCs, the gasses responsible for the hole in the ozone layer.



ENERGY SAVING TRUST RECOMMENDED: The Energy Saving Trust monitors companies and registers models that fully comply with the strict

parameters set out by the Energy Efficiency Endorsement Scheme. Only the most energy efficient models bear the recommended symbol.

BUILT-IN COLLECTION, INTEGRATED SOLUTIONS



The Smeg built-in range is a comprehensive selection of sizes and options, from **in-column** to **underworktop** and from vertical freezer to larder. The majority of appliances are rated A+ for energy efficiency and some models are frost-free.



The CB30PFNF features an **internal ice maker** for those who want the convenience of ready-to-serve ice, yet in the minimal lines of an integrated kitchen. It also incorporates a folding shelf in which the front half of the shelf can be slid underneath the back part of the shelf, allowing large items/bottles to be stored upright.



The CB3OPFNF also features Snack Corner, a handy storage container that attaches onto the shelf above, and which can be moved from side to side, depending on storage space needed. Over the years Smeg have accumulated solid know-how and expertise to produce innovative appliances both in terms of design and technology. The interiors are designed to allow full use of the space available, and include numerous internal storage compartments, such as chiller sections and ice dispensers.

SIDE-BY-SIDE: AMPLE SPACE



The new American style side-by-side refrigerator-freezer offers a number of special features: an ice and water dispenser integrated elegantly into the door has been designed so that as much space as possible remains inside the freezer compartment. A modern LCD display makes it possible to adjust the functions selected and regulate the interior temperature settings without opening the door. This has a significant energy saving and a lower cooling loss.



WINE COOLER



The SCV115-1 wine cooler is tall and slim, with gloss black sides and a glass door with anti UV ray tint, which has a stainless steel handle to co-ordinate with other Classic and Opera appliances. It has **two temperature zones** and can store between 115 and 198 standard 75 cl bottles, depending on the storage layout and temperature required.



6 Wooden adjustable shelves are fitted as standard with this model.



2 temperatures in the different zones are clearly visible on the digital display

FAB50X

50's Retro style refrigerator with ice COMPARTMENT, SILVER ENERGY EFFICIENCY CLASS A+



FAB50P

50's Retro style refrigerator with ice COMPARTMENT, CREAM ENERGY EFFICIENCY CLASS A+



Gross capacity: 484 litres Nominal power: 212W

Energy consumption: 419 kWh/y Climatic Class: SN - T Freezing capacity: 5kg/24h Tropicalized compressor With right side hinges

Refrigerator:

Fresh food capacity: 362 litres Adjustable thermostat Multiflow cooling system 20°C compartment (chiller) 3 adjustable glass shelves

1 fixed glass shelf

2 fruit and vegetable drawer

2 cheese and spices boxes Interior light

Inner door:

1 bottle balcony

2 balconies

2 balconies with egg-tray

1 balcon with cover

Freezer ***

Net capacity: 107 litres Adjustable thermostat Interior light

1 manual ice maker

1 fast freezing compartment with flap

1 plastic material flap

Inner door:

2 balconies

Available in the following version: Silver, right hand hinges FAB50XS Gross capacity: 484 litres Nominal power: 212W Energy consumption: 419 kWh/y

Climatic Class: SN - T Freezing capacity: 5kg/24h Tropicalized compressor With right side hinges

Refrigerator:

Fresh food capacity: 362 litres Adjustable thermostat Multiflow cooling system 20°C compartment (chiller) 3 adjustable glass shelves

1 fixed glass shelf

2 fruit and vegetable drawer

2 cheese and spices boxes

Interior light Inner door:

1 bottle balcony

2 balconies

2 balconies with egg-tray

1 balcon with cover

Freezer ****

Net capacity: 107 litres Adjustable thermostat Interior light

1 manual ice maker

1 fast freezing compartment with flap

1 plastic material flap

Inner door:

2 balconies

AVAILABLE IN THE FOLLOWING VERSION: Cream, right hand hinges FAB50PS



FAB50X FAB50P

FAB50B

50's Retro style refrigerator with ice COMPARTMENT, WHITE ENERGY EFFICIENCY CLASS A+



Gross capacity: 484 litres Nominal power: 212W Energy consumption: 419 kWh/y Climatic Class: SN - T Freezing capacity: 5kg/24h Tropicalized compressor With right side hinges

Refrigerator: Fresh food capacity: 362 litres Adjustable thermostat Multiflow cooling system 20°C compartment (chiller) 3 adjustable glass shelves 1 fixed glass shelf 2 fruit and vegetable drawer

2 cheese and spices boxes Interior light

Inner door:

1 bottle balcony

2 balconies

2 balconies with egg-tray 1 balcon with cover

Freezer ****

Net capacity: 107 litres Adjustable thermostat Interior light

1 manual ice maker

1 fast freezing compartment with flap

1 plastic material flap

Inner door: 2 balconies

Available in the following version: FAB50BS White, right hand hinges



FAB32X7

50's Retro style refrigerator-freezer, silver ENERGY EFFICIENCY CLASS A+

FAB32R7

50's Retro style refrigerator-freezer, red ENERGY EFFICIENCY CLASS A+



Gross capacity: 330 liters 2 Motors and 2 adjustable thermostats

Nominal power: 140W

Energy consumption: 292 kWh/y

Climate class: SN-T

Freezing capacity: 15kg/24h

Conserves food up to 20h without mains electricity

Rapid freeze button Freezer alarm indicator Freezer temperature indicator

Fresh food capacity: 205 liters

Automatic defrost

- 3 Adjustable glass shelves
- 1 Glass fruit and vegetable container
- 1 chrome wine rack
- 2 Fruit and vegetable draws 1 cheese container
- Hidden evaporator Internal light

Door storage:

- 1 Bottle shelf
- 4 Adjustable shelves (2 egg trays)
- 2 Adjustable shelves with transparent lids

Freezer ***

Frozen food capacity: 103 liters

1st (top) draw with hinged flip down opening

- 2 pull out draws
- 2 Ice trays
- 2 Motors

Also available with left hand hinges (S) i.e FAB32XS7

NB: space to be left for 90° door opening: 77cm (handle included)

Gross capacity: 330 liters 2 Motors and 2 adjustable thermostats

Nominal power: 140W

Energy consumption: 292 kWh/y

Climate class: SN-T

Freezing capacity: 15kg/24h

Conserves food up to 20h without mains electricity

On light

Rapid freeze button Freezer alarm indicator Freezer temperature indicator

Fresh food capacity: 205 liters

Automatic defrost

- 3 Adjustable glass shelves
- 1 Glass fruit and vegetable container
- 1 chrome wine rack
- 2 Fruit and vegetable draws
- 1 cheese container

Hidden evaporator

Internal light

Door storage:

- 1 Bottle shelf
- 4 Adjustable shelves (2 egg trays)
- 2 Adjustable shelves with transparent lids

Freezer ***

Frozen food capacity: 103 liters

1st (top) draw with hinged flip down opening

- 2 pull out draws
- 2 İce trays
- 2 Motors

Also available with left hand hinges (S) i.e FAB32RS7

NB: space to be left for 90° door opening: 77cm (handle included)



When positioning these appliances adjacent to a wall or kitchen unit a gap of 175mm must be left on the hinged side of the product to allow the door to open.



FAB32O7 Orange

FAB32BL7 Blue

FAB32VE7 Lime Green

FAB30RO7

50's Retro style refrigerator-freezer, orange Energy Efficiency Class A+



50's retro style refrigerator-freezer, Lime Green

ENERGY EFFICIENCY CLASS A+





Gross capacity: 312 liters Adjustable thermostats Nominal power: 110VV

Energy consumption: 266 kWh/y

Climate class: ST

Automatic defrost 3 Adjustable glass shelves

1 Chrome wine rack

1 Cheese container

Hidden evaporator

Internal light

Door storage:

2 Bottle shelf

Refrigerator:

Freezing capacity: 3.5kg/24h

Fresh food capacity: 242 liters

2 Fruit and vegetable draws

1 Glass fruit and vegetable container

Conserves food up to 16h without mains electricity

Refrigerator:

Fresh food capacity: 242 liters

Automatic defrost

Climate class: ST

3 Adjustable glass shelves

Gross capacity: 312 liters

Adjustable thermostats

Nominal power: 110W

Energy consumption: 266 kWh/y

Conserves food up to 16h without mains electricity

Freezing capacity: 3.5kg/24h

1 Glass fruit and vegetable container

1 Chrome wine rack

2 Fruit and vegetable draws

1 Cheese container

Hidden evaporator

Internal light

Door storage:

2 Bottle shelf

4 Adjustable shelves (2 egg trays)

2 Adjustable shelves with transparent lids

Freezer ***

Frozen food capacity: 68 liters 1 Adjustable shelf with ice cube tray

4 Adjustable shelves (2 egg trays)
2 Adjustable shelves with transparent lids

1 Motor

Also available with left hand hinges (S) i.e FAB30ROS7

NB: space to be left for 90° door opening: 77cm (handle included)

Freezer ***

Frozen food capacity: 68 liters 1 Adjustable shelf with ice cube tray

1 Motor

Also available with left hand hinges (S) i.e ${\sf FAB30RVES7}$

NB: space to be left for 90° door opening: 77cm (handle included)



When positioning these appliances adjacent to a wall or kitchen unit a gap of 175mm must be left on the hinged side of the product to allow the door to open.



FAB30RO7 Pink

FAB30V7 Pastel Green

199

FAB30AZ7 Pastel Blue

FAB28RCG1

50's Retro style refrigerator-freezer, CHOCOLATE

ENERGY EFFICIENCY CLASS A++



FAB28RBV1

50's Retro style refrigerator-freezer, BLACK VELVET

ENERGY EFFICIENCY CLASS A++



Gross capacity: 256 liters Adjustable thermostat Nominal power: 90W

Energy consumption: 215 kWh/y

Climate class: ST

Freezing capacity: 2kg/24h

Conserves food up to 12h without mains electricity

Refrigerator:

Fresh food capacity: 222 liters

Automatic defrost 3 Adjustable glass shelves

1 Glass fruit and vegetable container

1 Chrome wine rack 1 Fruit and vegetable draws

Hidden evaporator Internal light Door storage:

1 Bottle shelf

1 Egg tray

3 Adjustable shelves with transparent lids

Freezer ***

Frozen food capacity: 26 liters

2 Ice trays

1 Motor

Also available with left hand hinges (S) i.e FAB28LCG1

NB: space to be left for 90° door opening: 77cm (handle included)

Gross capacity: 256 liters Adjustable thermostat Nominal power: 90W

Energy consumption: 215 kWh/y

Climate class: ST

Freezing capacity: 2kg/24h

Conserves food up to 12h without mains electricity

Refrigerator:

Fresh food capacity: 222 liters

Automatic defrost

3 Adjustable glass shelves

1 Glass fruit and vegetable container

1 Chrome wine rack

1 Fruit and vegetable draws

Hidden evaporator

Internal light

Door storage:

1 Bottle shelf

1 Egg tray

3 Adjustable shelves with transparent lids

Freezer ****:

Frozen food capacity: 26 liters

2 Ice trays

1 Motor

Also available with left hand hinges (S) i.e FAB28LBV1

NB: space to be left for 90° door opening: 77cm (handle included)



When positioning these appliances adjacent to a wall or kitchen unit a gap of 175mm must be left on the hinged side of the product to allow the door to open.

FAB28RIT1

50's Retro style refrigerator-freezer, tricolore ENERGY EFFICIENCY CLASS A++



50's Retro style refrigerator-freezer, COLOUR STRIPE ENERGY EFFICIENCY CLASS A++





Gross capacity: 256 liters Adjustable thermostat Nominal power: 90W

Energy consumption: 215 kWh/y

Climate class: ST

Freezing capacity: 2kg/24h Conserves food up to 12h without mains electricity

Refrigerator:

Fresh food capacity: 222 liters

Automatic defrost

3 Adjustable glass shelves

1 Glass fruit and vegetable container

1 Chrome wine rack

1 Fruit and vegetable draws

Hidden evaporator

Internal light

Door storage:

1 Bottle shelf

1 Egg tray 3 Adjustable shelves with transparent lids

Freezer ********:

Frozen food capacity: 26 liters

2 Ice trays

1 Motor

Also available with left hand hinges (S) i.e FAB28LIT1

NB: space to be left for 90° door opening: 77cm (handle included)

Gross capacity: 256 liters Adjustable thermostat Nominal power: 90W

Energy consumption: 215 kWh/y

Climate class: ST

Freezing capacity: 2kg/24h

Conserves food up to 12h without mains electricity

Refrigerator:

Fresh food capacity: 222 liters

Automatic defrost

3 Adjustable glass shelves

1 Glass fruit and vegetable container

1 Chrome wine rack

1 Fruit and vegetable draws

Hidden evaporator

Internal light

Door storage:

1 Bottle shelf

1 Egg tray

3 Adjustable shelves with transparent lids

Freezer *******

Frozen food capacity: 26 liters

2 Ice trays

1 Motor

Also available with left hand hinges (S) i.e FAB28LCS1

NB: space to be left for 90° door opening: 77cm (handle included)

FAB28RUJ1

$50^{\prime}s$ Retro style refrigerator-freezer, Union Jack

ENERGY EFFICIENCY CLASS A++



FAB28RB1

50's Retro style refrigerator-freezer, white Energy Efficiency Class A++



Gross capacity: 256 liters Adjustable thermostat Nominal power: 90W

Energy consumption: 215 kWh/y

Climate class: ST

Freezing capacity: 2kg/24h

Conserves food up to 12h without mains electricity

Refrigerator:

Fresh food capacity: 222 liters

Automatic defrost

- 3 Adjustable glass shelves
- 1 Glass fruit and vegetable container1 Chrome wine rack
- 1 Fruit and vegetable draws Hidden evaporator

Internal light['] Door storage:

- 1 Bottle shelf
- 1 Egg tray
- 3 Adjustable shelves with transparent lids

Freezer ***

Frozen food capacity: 26 liters

2 Ice trays

1 Motor

Also available with left hand hinges (S) i.e FAB28LUJ1

NB: space to be left for 90° door opening: 77cm (handle included)

Gross capacity: 256 liters Adjustable thermostat Nominal power: 90W

Energy consumption: 215 kWh/y

Climate class: ST

Freezing capacity: 2kg/24h

Conserves food up to 12h without mains electricity

Refrigerator:

Fresh food capacity: 222 liters

Automatic defrost

3 Adjustable glass shelves

- 1 Glass fruit and vegetable container
- 1 Chrome wine rack

1 Fruit and vegetable draws

Hidden evaporator Internal light

Door storage:

- 1 Bottle shelf
- 1 Egg tray
- 3 Adjustable shelves with transparent lids

Freezer ********:

Frozen food capacity: 26 liters

2 Ice trays

1 Motor

Also available with left hand hinges (S) i.e FAR281R1

NB: space to be left for 90° door opening: 77cm (handle included)



When positioning these appliances adjacent to a wall or kitchen unit a gap of 175mm must be left on the hinged side of the product to allow the door to open.



FAB28RO1 Orange



FAB28RVE1 Lime Green



FAB28RNE1 Black



FAB28RAZ1 Pastel Blue



FAB28RV1 Pastel Green



FAB28RX1 Silver



FAB28RBL1 Blue



FAB28RRO1 Pink



203

FAB10RR

50's Retro style refrigerator with ice compartment, red Energy Efficiency Class A+



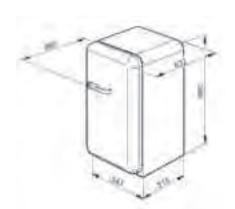
Gross capacity: 120 litres Climatic selector switch Energy consumption: 169 kWh/y

Climatic class: SN Nominal power: 65W

REFRIGERATOR:
Fresh food capacity: 107 litres
Automatic defrost
Adjustable thermostat
2 adjustable glass shelves
1 fruit and vegetable drawer

ICE BOX ***: Frozen food capacity: 13 litres Ice cube tray

All codes shown are right hand hinged. For left hand hinges replace R in code with L, i.e FAB10LP



When positioning these appliances adjacent to a wall or kitchen unit a gap of 175mm must be left on the hinged side of the product to allow the door to open.

FAB10RNE

50's Retro style refrigerator with ice compartment, black Energy Efficiency Class A+



FAB10RO

50's Retro style refrigerator with ice compartment, orange Energy Efficiency Class A+



FAB10RUJ

50's Retro style refrigerator with ice compartment, union Jack Energy Efficiency Class A+



FAB10RP

50's Retro style refrigerator with ice compartment, cream Energy Efficiency Class A+



FAB10HRR

50's Retro style homebar, red Energy Efficiency Class A+



50's Retro style homebar, black Energy Efficiency Class A+



50's Retro style homebar, cream Energy Efficiency Class A+







Gross capacity: 135 litres Climatic selector switch

Energy consumption: 123 kWh/y

Climatic class: SN-T Nominal power: 65W

Refrigerator:

Fresh food capacity: 130 litres

Automatic defrost Adjustable thermostat

Specific area with chromed wire bottle holder

2 adjustable shelves specific for cans

1 accessory useful for correct wine bottle

disposition

1 accessory useful for 33cl bottle disposition

Interior light

Inner door:

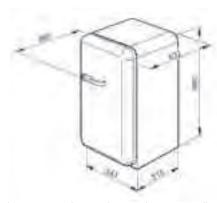
1 bottle balcony

1 dairy balcony

1 balcony with transparent cover

1 compressor

All codes shown are right hand hinged.
For left hand hinges replace R in code with L, i.e FAB10HLR



When positioning these appliances adjacent to a wall or kitchen unit a gap of 175mm must be left on the hinged side of the product to allow the door to open.



CVB20RP

50's Retro style upright freezer, cream





Gross Capacity: 197 litres Acoustic alarm Nominal power: 110W Energy consumption: 223 kWh/y Climatic class: SN-T

Freezer ********:

Frozen food capacity: 170 litres Fast freezing button 2 ice cube trays 3 transparent drawers 2 transparent flaps

All codes shown are right hand hinged. Also available with left hand hinges (L) i.e CVB20LR

Whereas every effort is made to ensure that colours are matched, those of two adjacent appliances may seem to alter under different lighting conditions. Products dimensions should be checked when pairing a freezer with an existing fridge.

CVB20RR

50's Retro style upright freezer, red ENERGY EFFICIENCY CLASS A+



CVB20RNE

50's Retro style upright freezer, black ENERGY EFFICIENCY CLASS A+



CVB20RO

50's Retro style upright freezer, orange ENERGY EFFICIENCY CLASS A+



When positioning these appliances adjacent to a wall or kitchen unit a gap of 175mm must be left on the hinged side of the product to allow the door to open.



FQ60XPE

4 Doors refrigerator, antifingerprint st/steel Energy Efficiency Class A+

FQ60XP

4 Doors refrigerator, antifingerprint st/steel Energy Efficiency Class A+





Total Gross Capacity 610 litres Convertible compartment Touch Control Display Holiday function Economy function Aluminium alloy handle Full No Frost

Refrigerator:

Total Net Capacity 385 litres (462 litres with

convertible compartment) Internal width: 83cm Extra Fresh Zone

4 controlled humidity drawers

3 glass shelves Internal light Active Fresh Blue Light Temperature acoustic alarm

Egg holder COUNTERDOOR: 4 balconies

2 bottle balcony

2 balcony with transparent cover

Freezer ****:

Convertible compartment freezer/refrigerator Net capacity 78 litres (155 litres with convertible compartment)

Fast freezing function

5 drawers 1 shelf

Manual internal Icemaker Temperature acoustic alarm

Nominal power: 200W

Energy consumption: 455 kWh/y

Climatic class: SN-T

Total Gross Capacity 610 litres Holiday function Economy function Aluminium alloy handle Full No Frost

Refrigerator:

Total Net Capacity 385 litres (462 litres with

convertible compartment) Internal width: 83cm Extra Fresh Zone

4 controlled humidity drawers

3 glass shelves Internal light Active Fresh Blue Light Temperature acoustic alarm Egg holder

Counterdoor:

4 balconies

2 bottle balcony

2 balcony with transparent cover

Freezer ****

Convertible compartment freezer/refrigerator Net capacity 78 litres (155 litres with convertible compartment)

Fast freezing function

5 drawers

1 shelf

Manual internal Icemaker Temperature acoustic alarm

Nominal power: 200W Energy consumption: 455 kWh/y

Climatic class: SN-T



FA55PCIL1

AMERICAN STYLE SIDE BY SIDE REFRIGERATOR-FREEZER, FULLY CLAD IN ST/STEEL ENERGY EFFICIENCY CLASS A+



FA55XBIL1

AMERICAN STYLE SIDE BY SIDE REFRIGERATOR-FREEZER, ST/STEEL DOORS AND BLACK SIDES ENERGY EFFICIENCY CLASS A+



Model FA55XBIL1 can be built-in

For both models on this page: Gross capacity: 600 litres LCD display and soft touch control panel Ice and water dispenser Internal water filter Holiday function Child lock function

Refrigerator:

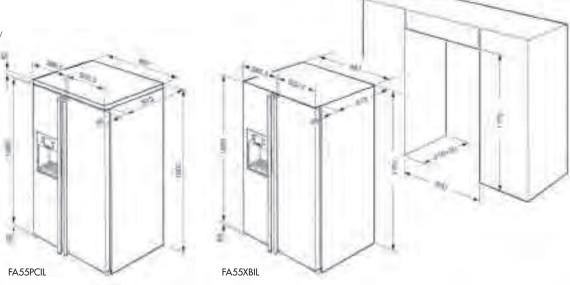
Fresh food capacity: 365 litres "Extra Fresh" zone with soft-touch control 2 drawers with humidity control Chrome wine rack 4 temperature sensors

Freezer ***

Frozen food capacity: 173 litres Completely frost free Fast freeze 2 drawers 4 glass shelves 4 temperature sensors

Nominal power: 120W Energy consumption: 440 kWh/y

Climatic class: T



SS55PTLH1

Side by side refrigerator, stainless steel effect Energy Efficiency Class A+

SS55PTE2

Side by side refrigerator, stainless steel effect Energy Efficiency Class A+





Frost free Soft touch home bar Elegant handle in alluminium

Total gross capacity 600 litres LCD display and soft touch control panel lce and water dispenser Holiday function Child lock function Internal water filter cartridge

Refrigerator:

Net volume 365 litres Air ventilation "Extra Fresh" zone with soft-touch control 2 drawers with humidity control Chrome wine rack Egg tray

Light
4 temperature sensors
Temperature alarm
INNER DOOR:
3 dairy balconies
2 bottle balconies

Freezer ****:

Net volume 173 litres Express freezing 2 drawers 4 glass shelves 4 temperature sensors

Temperature alarm
INNER DOOR:

3 frozen food/pizza balconies

Energy consumption: 440 kWh/y Nominal power: 120W

Climatic class: N

Frost free Elegant handle in alluminium

Total gross capacity 600 litres LED display and soft touch control panel lce and water dispenser Holiday function Child lock function External water filter cartridge

Refrigerator:

Net volume 365 litres
2 drawers with humidity control
4 glass shelves
Chrome wine rack
Egg tray
Light
4 temperature sensors
Temperature alarm
INNER DOOR:
3 dairy balconies

2 bottle balconies

FREEZER ****:
Net volume 173 litres
Express freezing
2 drawers
4 glass shelves
4 temperature sensors
Temperature alarm
INNER DOOR:
3 frozen food/pizza balconies

Energy consumption: 440 kWh/y Nominal power: 120W

Climatic class: T



SS55PNL1

Side by side refrigerator, gloss black Energy Efficiency Class A+



Frost free Elegant handle in alluminium

Total gross capacity 600 litres LED display and soft touch control panel Ice and water dispenser Holiday function Child lock function Internal water filter cartridge

Refrigerator:

Net volume 365 litres

Air ventilation

Extra fresh zone with touch control

2 drawers with humidity control

4 glass shelves

Chrome wine rack

Egg tray

Light

4 temperature sensors

Temperature alarm

INNER DOOR: 3 dairy balconies

2 bottle balconies

Freezer ****:

Net volume 173 litres

Express freezing

2 drawers

4 glass shelves

4 temperature sensors Temperature alarm

INNER DOOR:
3 frozen food/pizza balconies

Energy consumption: 440 kWh/y

Nominal power: 120W

Climatic class: T



FA390X3

COMBINED REFRIGERATOR FREEZER, ST/STEEL CLADDED

ENERGY EFFICIENCY CLASS A+



Total goss capacity: 397 litres LED display St/steel handle Internal LED light

Refrigerator:

Chiller zone (0°C)

Multiflow

Rapid cooling function

Fresh food capacity: 264 litres 2 Adjustable glass shelves

1 Glass fruit and vegetable cover

1 horizontal bottle rack

2 transparent fruit and vegetable draws

Temperature acoustic alarm

Counterdoor:

1 bottle shelf

1 full length shelf

1 shelf with two separate compartments and

transparent cover

2 egg tray

Freezer ****:

Frozen food capacity: 82 litres 3 transparent drawers

Fast freezeing function

Nominal power: 120W

Energy consumption: 310 kWh/y

Climatic class SN-T

With 90° opened door: 66 cm (handle included)





FA396X

SINGLE DOOR FRIDGE, ST/STEEL ENERGY EFFICIENCY CLASS A+



Stainless steel and "Finger friendly" Total gross capacity: 390 litres Antibacterial protection

1 Adjustable thermostat
Reversible door hinge

Refrigerator:

Ventilated

Fresh food capacity: 388 litres Automatic defrost

5 Adjustable glass shelves
1 Glass fruit and vegetable cover
1 Fruit and vegetable container
Climatic class: SN-T

Door storage:

1 covered shelf

3 Shelves

1 Mini shelf

1 egg-tray 1 Bottle shelf

Technical data:

Nominal power: 80W Energy consumption: 146 kWh/y Climatic class SN-T

With 90° opened door: 66 cm (handle included)



CV236XNF

SINGLE DOOR FREEZER, ANTIFINGERPRINT, ST/STEEL ENERGY EFFICIENCY CLASS A+



COMBINED REFRIGERATOR FREEZER, ST/STEEL ENERGY EFFICIENCY CLASS A+







New rounded aesthetic Reversible door Total gross capacity 231 litres No-Frost Adjustable thermostat Fast freezing function ECO function

Temperature light-alarm Climatic class: SN-T Energy consumption: 299 kWh/y

Freezing capacity: 18kg/24h, thaw time 15 h

Freezer *** Net capacity 217 litres

7 drawers 1 shelf with flap

Nominal power: 100W Energy consumption: 299 kWh/y Climatic class: SN-T

Side-by-Side with FA396X

With 90° opened door: 66 cm (handle included)

No-Frost Total gross capacity 328 litres Reversible doors Electronically controlled temperature

Refrigerator: Net capacity 229 litres Ventilated Automatic defrost 3 adjustable glass shelves 1 fixed shelf cover-crisper

2 transparent drawers fruit / vegetable

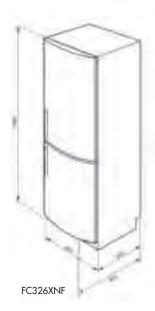
1 egg cups Interior lighting Inner door: 1 bottle shelf 1 trays door

1 balcony with storage lid

Freezer *** Net capacity 75 litres 3 drawers 1 ice tray

Energy consumption: 292 kWh/y Nominal power: 100W

Climate class: SN-T



FC326PNF

COMBINED REFRIGERATOR FREEZER, CREAM ENERGY EFFICIENCY CLASS A+

FC326RNF

Combined refrigerator freezer, red ENERGY EFFICIENCY CLASS A+



No-Frost

Total gross capacity 328 litres Reversible doors Electronically controlled temperature

Refrigerator:

Net capacity 229 litres Ventilated

Automatic defrost

3 adjustable glass shelves 1 fixed shelf cover-crisper

2 transparent drawers fruit / vegetable

1 egg cups Interior lighting Inner door:

1 bottle shelf

1 trays door

1 balcony with storage lid

Freezer ***

Net capacity 75 litres 3 drawers

1 ice tray

Energy consumption: 292 kWh/y

Nominal power: 100W Climate class: SN-T

No-Frost

Total gross capacity 328 litres Reversible doors Electronically controlled temperature

Refrigerator:

Net capacity 229 litres

Ventilated

Automatic defrost

3 adjustable glass shelves 1 fixed shelf cover-crisper

2 transparent drawers fruit / vegetable

1 egg cups Interior lighting Inner door:

1 bottle shelf

1 trays door

1 balcony with storage lid

Freezer ***

Net capacity 75 litres

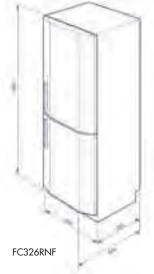
3 drawers

1 ice tray

Energy consumption: 292 kWh/y

Nominal power: 100W Climate class: SN-T





FC40PXNFE

Refrigerator-freezer big size, antifingerprint ST/STEEL

ENERGY EFFICIENCY CLASS A+



FC40PXNF

Refrigerator-freezer big size, antifingerprint ST/STEEL

ENERGY EFFICIENCY CLASS A+



External display No-Frost

Total gross capacity 389 litres Reversible doors

Refrigerator:

Net capacity 260 litres Adjustable thermostat Chiller zone (0°C)

3 adjustable glass shelves 1 fixed shelf cover-crisper

2 transparent drawers fruit / vegetable

Interior lighting Inner door: 1 bottle shelf

1 egg tray

1 balconies

Freezer ****

Net capacity 97 litres

2 drawers 1 ice tray

Nominal power: 231W Energy consumption: 351 kWh/y

Climatic class: SN-T

No-Frost Total gross capacity 389 litres Reversible doors

Refrigerator:

Net capacity 260 litres Adjustable thermostat Chiller zone (0°C) 3 adjustable glass shelves

1 fixed shelf cover-crisper 2 transparent drawers fruit / vegetable

Interior lighting Inner door: 1 bottle shelf 1 egg tray 1 balconies

Freezer ***

Net capacity 97 litres

2 drawers 1 ice tray

Nominal power: 175W Energy consumption: 351 kWh/y Climatic class: SN-T





FC40PHNF

Refrigerator-freezer big size, antifingerprint PEARL WHITE

ENERGY EFFICIENCY CLASS A+



No-Frost Total gross capacity 357 litres Reversible doors

Refrigerator:

Net capacity 260 litres
Adjustable thermostat
Chiller zone (0°C)
3 adjustable glass shelves
1 fixed shelf cover-crisper
2 transparent drawers fruit / vegetable

Interior lighting

Inner door: 1 bottle shelf

1 egg tray 1 balconies

Freezer ****: Net capacity 97 litres 2 drawers

1 ice tray

Nominal power: 175W Energy consumption: 351 kWh/y Climatic class: SN-T



FC336XPNF

Freezer-refrigerator antifingerprint st/steel ENERGY EFFICIENCY CLASS A+



FC336BPNF

Freezer-refrigerator white ENERGY EFFICIENCY CLASS A+



No-Frost

Total gross capacity 335 litres

Reversible doors

Refrigerator:

Net capacity 231 litres Adjustable thermostat

3 adjustable glass shelves

1 fixed shelf cover-crisper

2 transparent drawers fruit / vegetable

Interior lighting Inner door: 1 bottle shelf

1 egg tray

3 balconies

Freezer *** Net capacity 87 litres

3 drawers

1 ice tray

Energy consumption: 303 kWh/y Nominal power: 174W

Climate class: N-ST



Total gross capacity 335 litres Reversible doors

Refrigerator:

Net capacity 231 litres Adjustable thermostat

3 adjustable glass shelves 1 fixed shelf cover-crisper

2 transparent drawers fruit / vegetable Interior lighting

Inner door: 1 bottle shelf

1 egg tray

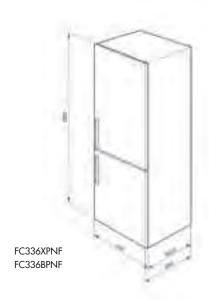
3 balconies

Freezer *** Net capacity 87 litres

3 drawers 1 ice tray

Energy consumption: 303 kWh/y Nominal power: 174W

Climate class: N-ST



FC35APX

COMBINED REFRIGERATOR FREEZER, ST/STEEL ENERGY EFFICIENCY CLASS A+

FC35APS

COMBINED REFRIGERATOR FREEZER, SILVER ENERGY EFFICIENCY CLASS A+



Total gross capacity 350 litres Reversible doors Horizontal handle

Refrigerator:

Net capacity 245 litres Automatic defrost

4 adjustable glass shelves 1 horizontal bottle holder

1 fixed shelf cover-crisper

2 transparent drawers fruit / vegetable

1 butter container

1 chees container Door storage:

1 bottle shelf

3 shelves

1 egg tray

1 shelf with transparent cover

Freezer ********:

Net capacity 88 litres Rapid freezing compartment 3 transparent containers

1 ice tray

Nominal power: 170W Energy consumption: 263 kWh/y

Climatic class: N

N.B. the FC35APX will be replaced by the new model CF36XP from March 2012

Total gross capacity 350 litres Reversible doors Horizontal handle

Refrigerator:

Net capacity 245 litres Automatic defrost

4 adjustable glass shelves

1 horizontal bottle holder

1 fixed shelf cover-crisper

2 transparent drawers fruit / vegetable

1 butter container

1 chees container Door storage:

1 bottle shelf

3 shelves

1 egg tray

1 shelf with transparent cover

Freezer ********:

Net capacity 88 litres Rapid freezing compartment 3 transparent containers 1 ice tray

Nominal power: 170W Energy consumption: 263 kWh/y

Climatic class: N

N.B. the FC35APS is available only while stocks



FD54PXNFE

Double door big size refrigerator, ANTIFINGERPRINT ST/STEEL ENERGY EFFICIENCY CLASS A+



FD48PXNF2

Double door big size refrigerator, ANTIFINGERPRINT ST/STEEL ENERGY EFFICIENCY CLASS A+



No frost

Electronical external display Total gross capacity 532 litres Reversible doors Right hinged doors

Refrigerator: Net capacity 396 litres Auto defrost system Multiflow cooling system 2 0°C compartment (chiller)

3 adjustable glass shelves

1 fixed glass shelf

2 fruit/vegetable drawer

Counterdoor:

2 bottle balconies

2 balconies

1 balcony with transparent flap

2 egg trays

Freezer ***

Net capacity 119 litres

1 fast freezing compartment with flap

1 fixed glass sheld

2 balconies in the counterdoor

Nominal power: 231 W Energy consumption: 424 kWh/y

Climatic class: N – T



Total gross capacity 484 litres Reversible doors Right hinged doors

Refrigerator:

Net capacity 362 litres Multiflow cooling system

2 0°C compartment (chiller)

3 adjustable glass shelves 1 fixed glass shelf

2 fruit/vegetable drawer

Counterdoor:

2 bottle balconies

2 balconies

1 balcony with transparent flap

2 egg trays

Freezer ****:

Net capacity 107 litres

1 fast freezing compartment with flap

1 fixed glass sheld

2 balconies in the counterdoor

Nominal power: 231 W

Energy consumption: 424 kWh/y

Climatic class: N – T





FD43PXNF2

Double door big size refrigerator, antifingerprint st/steel ENERGY EFFICIENCY CLASS A+



No frost Total gross capacity 435 litres Reversible doors Right hinged doors

Refrigerator:

Net capacity 324 litres Multiflow cooling system
2 0°C compartment (chiller)
3 adjustable glass shelves
1 fixed glass shelf
2 fruit/vegetable drawer

Counterdoor:

2 bottle balconies

2 balconies

1 balcony with transparent flap

2 egg trays

FREEZER ***:
Net capacity 99 litres
1 fast freezing compartment with flap
1 fixed glass sheld
2 balconies in the counterdoor

Nominal power: 168W Energy consumption: 373 kWh/y Climatic class: N – T



CV270PNF1

Single door freezer, white ENERGY EFFICIENCY CLASS A+





Single door freezer, white ENERGY EFFICIENCY CLASS A+



Single door freezer, white ENERGY EFFICIENCY CLASS A







No frost Reversible door Total gross capacity 260 litres Easy open handle Adjustable thermostat
Front panel functions Fast freezing function Temperature light-alarm

Freezer ********: Net capacity 210 litres 5 drawers 2 transparent compartments Ice tray

Nominal power: 90W Energy consumption: 279 kWh/y Climatic class: SN-T

No frost Reversible door Total gross capacity 210 litres Easy open handle Adjustable thermostat Front panel functions Fast freezing function Temperature light-alarm

Freezer ****: Net capacity 174 litres 4 drawers 2 transparent compartments Ice tray

Nominal power: 95W Energy consumption: 279 kWh/y

Climatic class: SN-T

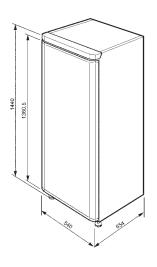
Reversible door Total gross capacity 210 litres Adjustable thermostat Fast freezing function Temperature light-alarm

Freezer **** Net capacity 186 litres 4 transparent compartments Ice tray

Nominal power: 90W Energy consumption: 260 kWh/y Climatic class: N







SCV115-1

Wine cooler in gloss black and st/steel with glass door



Gross capacity: 368 litres Space for 115 bottles using original shelf layout Maximum storage capacity is 198 standard 75cl bottles, with some shelves removed, and bottles stored facing front and back.

Glass door has anti UV ray tint and Classic style st/steel handle Wine cooler can be free-standing or built-in

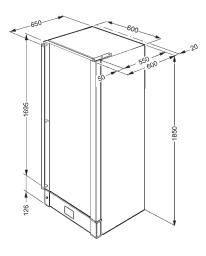
Temperature range from 6 to 22°C
Acoustic alarm when temperature falls below 2°C
LED internal light
Electronic controls
Two internal temperature zones can be set from the control panel
Door lock at base
6 wooden adjustable and removable shelves
Active carbon filter
Automatic defrost
Height adjustable front feet, rear rollers
Anti vibration compressors

AVAILABLE IN THE FOLLOWING VERSIONS:
With left hand hinge SCV115S-1

Wine storage temperature guide
Mature, full-bodied reds: 16° - 18°C
Young reds: 14° - 16°C
New reds: 10° - 14°C
Mature whites: 12° - 14°C
Mature, full-bodied rosés: 12° - 14°C

Young whites: 10° - 12°C Light rosés: 10° - 12°C

Sparkling reds and whites: 8° - 12°C



NB: If the cooler is built-in a space of at least 5cm must be left behind and above the appliance.

CVI38X

BUILT-IN WINE COOLER, CLASSIC ST/STEEL HANDLE



Double temperature zone UV protection glass door Right mounted hinge Double temperature zone, adjustable from 5°C to 20°C

Fan ventilated
Charcoal fresh filter
LED electronic control system
Automatic defrosting
Lockable door
3 pull-out wooden shelves
Double LED light (in each temperature zone)
Child lock
Audible warning signal

Nominal power: 120W

Energy consumption: 251 kWh/y *

Climatic class: SN-ST Gross volume 127 lt

Maximum capacity: 38 bottles **

* at +20°C ambinet temperature and +12°C internal average temperature

** maximum bottle capacity based on 0,75 litres

AVAILABLE IN THE FOLLOWING VERSION: Left mounted hige CVI38XS

N.B. both models are available only while stocks last



CB30PFNF

IN COLUMN COMBINED REFRIGERATOR-FREEZER WITH ICE MAKER

ENERGY EFFICIENCY CLASS A+



Gross capacity: 262 litres LED display and electronic control Refrigerator:

Fresh food capacity: 188 litres

Extra Fresh zone

4 transparent glass shelves Fruit and vegetable container

Freezer ****:

Frozen capacity: 60 litres Fast freeze compartment 3 transparent drawers Ice maker Completely frost free

Nominal power: 170W Energy consumption: 289 kWh/y

Climatic class: N-T

CR330AP

IN COLUMN COMBINED REFRIGERATOR-FREEZER ENERGY EFFICIENCY CLASS A+



Gross capacity: 311 litres

Refrigerator:

Fresh food capacity: 221 litres Automatic defrost 4 adjustable glass shelves Glass fruit and vegetable cover

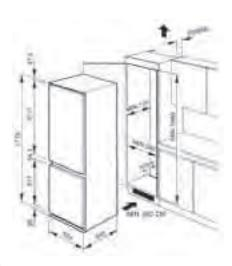
2 fruit/vegetable containers

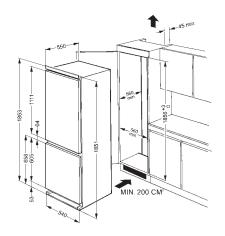
Freezer ****:

Frozen capacity: 67 litres 3 compartments

Nominal power: 135W

Energy consumption: 274 kWh/y Climatic class: ST





CR327AV7

In column combined refrigerator AND FREEZER

Energy Efficiency Class A

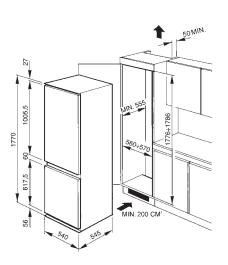


Double compressor Reversible doors Sliding rail fitting

REFRIGERATOR: Fresh food capacity: 198 litres Automatic defrost 4 adjustable glass shelves
Glass fruit and vegetable cover
2 fruit and vegetable containers
Comprehensive door storage

Freezer ***: Frozen capacity: 65 litres Fast freeze compartment 3 drawers Ice cube tray

Nominal power: 160W Energy consumption: 310 kWh/y Climatic class: N



CR325APL1

In column combined refrigerator and freezer Energy Efficiency Class A+

CR325APNF

In column combined refrigerator-freezer Energy Efficiency Class A+





Gross capacity: 278 litres Reversible doors Sliding rail fitting

Refrigerator:

Fresh food capacity: 201 litres Automatic defrost 4 adjustable glass shelves 1 glass fruit and vegetable cover 2 fruit and vegetable containers Comprehensive door storage

Freezer ***:

Frozen food capacity: 72 litres lce-cube tray 3 transparent drawers Fast freezing compartment

Nominal power: 140W Energy consumption: 292 kWh/y Climatic class: SN - ST Gross capacity: 282 litres Electronic control panel Vacation mode

Refrigerator:

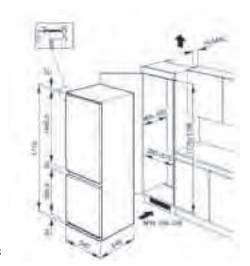
Fresh food capacity: 201 litres Automatic defrosting 4 adjustable glass shelves 1 glass fruit and vegetable cover 2 fruit and vegetable containers

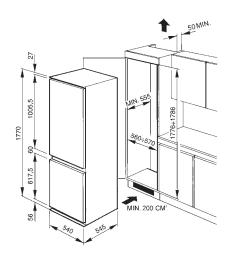
Freezer ***

Completely frost free Frozen capacity: 63 litres Ice-cube tray 3 transparent drawers Fast freezing compartment

Nominal power: 140W Energy consumption: 296 kWh/y Climatic class: SN - T

N.B. the CR325APNF will be replaced by the new model CR325PNF from May 2012





CR325APZD

IN COLUMN COMBINED REFRIGERATOR/FREEZER ENERGY EFFICIENCY CLASS A+



IN COLUMN FREEZER/REFRIGERATOR ENERGY EFFICIENCY CLASS A





Sliding rail fitting Gross capacity 293 litres Reversible door hinge Right-mounted hinge position acoustic alarm Extra Fresh zone adjustable thermostat Aluminum profile on the balconies

Refrigerator:

fresh food capacity 221 litres automatic defrosting

3 adjustable glass shelves

1 glass fruit and vegetable cover 1 fruit and vegetable container

Freezer ****:

Fresh food capacity 61 litres Ice-cube tray

3 transparent drawers

Inner door:

1 bottle balcony

2 adjustable balconies

1 balcony with transparent cover

1 egg-tray

Nominal power: 110W

Energy consumption: 292 kWh/y

Climatic class: SN - T

No Frost Freezer, Gross capacity: 278 litres Reversible door hinge Right-mounted hinge position

Refrigerator:

Fan ventilator fresh food capacity: 202 litres

automatic defrosting
3 adjustable glass shelves
1 glass fruit and vegetable cover

1 fruit and vegetable containers

Inner door:

1 bottle balcony

2 adjustable balconies

1 balcony with transparent cover

1 egg-tray

Freezer ***

No Frost

Frozen capacity: 62 litres

Ice-cube tray

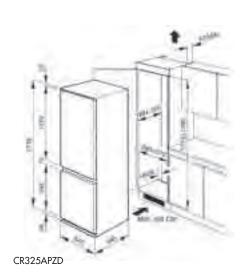
2 transparent drawers

1 compartment with flap

Nominal power: 136W

Energy consumption: 318 kWh/y Climatic class: SN-ST

N.B. the CR322ANF will be substituted by the new model CR324PNF from April 2012





FL167AP

REFRIGERATOR FREEZER ENERGY EFFICIENCY CLASS A+

FL227A

IN COLUMN LARDER REFRIGERATOR WITH FREEZER COMPARTMENT

ENERGY EFFICIENCY CLASS A





Gross capacity: 134 litres Reversible door

Sliding rail fitting

Refrigerator:

Fresh food capacity: 114 litres

Automatic defrost

2 adjustable glass shelves

2 fruit and vegetable containers Inner door:

1 bottle balcony

4 adjustable dairy balconies

2 dairy balconies with transparent covers

1 egg tray

Freezer ****:

Frozen capacity: 17 litres 1 lce cube container

Nominal power: 80W

Energy consumption: 175 kWh/y

Climatic class: ST

Gross capacity: 205 litres Reversible doors

Refrigerator:

Fresh food capacity: 185 litres

Automatic defrost

3 adjustable glass shelves

Glass fruit and vegetable cover 2 fruit and vegetable containers

Comprehensive door storage

Freezer ***

Frozen capacity: 16 litres

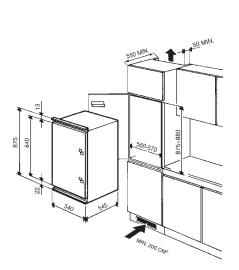
1 ice-cube container

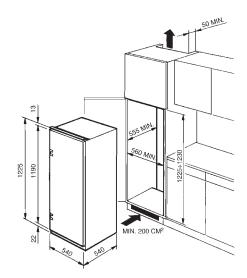
Nominal power: 90W

Energy consumption: 259 kWh/y

Climatic class: ST

N.B. the FL227A will be substituted by the new model FL227P (Energy class 🐴) from April 2012





FL164AP

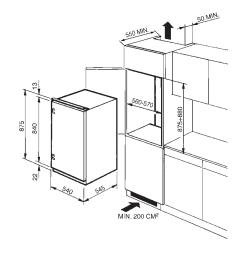
In column larder refrigerator Energy Efficiency Class A+



Gross capacity: 146 litres Reversible door Reversible door
Fresh food capacity: 145 litres
Automatic defrost
3 adjustable glass shelves
1 fixed glass shelf
2 fruit & vegetable containers
Door shelves, incl. egg containers

Possible combination with VI144A freezer

Nominal power: 90W Energy consumption: 120 kWh/y Climatic class: ST



FR132AP

Under worktop larder refrigerator with ice

ENERGY EFFICIENCY CLASS A+



In column freezer

ENERGY EFFICIENCY CLASS A+





Gross capacity: 132 litres

Refrigerator:

Fresh food capacity: 111 litres Automatic defrosting
2 adjustable glass shelves
1 glass crisper cover
2 fruit and vegetable drawers

Freezer ****:

Frozen capacity: 18 litres

Ice tray

Nominal power: 100W Energy consumption: 175 kWh/y Climatic class: N

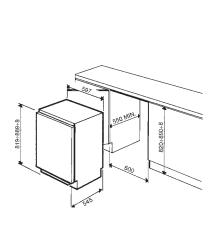
Gross capacity: 103 litres 4 Star rating

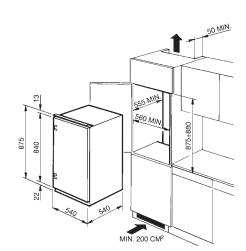
Reversible door Frozen food capacity: 86 litres

4 drawers

1 fast freeze compartment

Nominal power: 80W Energy consumption: 186 kWh/y Climatic class: N-ST





FR148AP

Under worktop larder refrigerator Energy Efficiency Class A+



Under worktop freezer Energy Efficiency Class A+





Gross capacity: 148 litres

REFRIGERATOR: Fresh food capacity: 146 litres

Automatic defrost
3 adjustable glass shelves
1 glass crisper cover
2 fruit and vegetable drawers

Nominal power: 100W Energy consumption: 116 kWh/y

Climatic class: N

Gross capacity: 115 litres

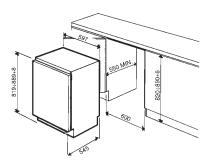
Freezer ****:

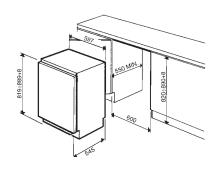
Frozen capacity: 94 litres Fast freezing function and button


3 compartments Acoustic alarm

Nominal power: 100W

Energy consumption: 186 kWh/y Climatic class: ST







Designed to produce optimum wash results with minimum use of energy and water, dishwashers are offered in a variety of types to suit any installation, and many of the styles can be co-ordinated with other Smeg appliances.

REVOLUTIONIZED DISHWASHER RANGE, COMPLETE REDESIGN

The dishwasher is an essential component of the modern kitchen, but before deciding on a particular model it is worth considering the merits of a freestanding model, which will be more obviously visible in the room, or the clean lines of an integrated model, which will be incorporated as part of the kitchen design. This year Smeg dishwashers have been completely revolutionized with the **redesign of the** 14 place setting models and the introduction of new 13 place setting dishwashers.

Freestanding

A freestanding dishwasher can be a good choice in a kitchen or utility room where the current style is not necessarily permanent, as its position can be changed very simply, without the need of installation work.



Models fully clad in stainless steel can be chosen with hidden controls or with a visible control panel, in a 60cm or 45cm width. Some are styled to co-ordinates with other Smeg appliances.

50's retro design in a choice of four bright bold shades and four soft pastel tones meets a high quality 60cm dishwasher to bring a touch of colour to the kitchen. The look is completed by the surprising addition of colour coordinating racks and cutlery basket.







Smart gloss black and simple elegant white options complete the freestanding range, and can be selected in a 60cm or 45cm width. A freestanding model is available to suit any kitchen style or size, and there are different dishwasher specifications to match most requirements and budgets.

Built in

A wide range of built-in dishwashers encompasses four styles, some in 60cm and 45cm widths. There are also two horizontal integrated options, one 90cm wide and one 60cm. These offer a different slant on integrated dishwashing, and are described more fully overleaf.



If the style of the kitchen dictates that the appliances should be completely hidden to present a minimal effect, then the fully integrated option is ideal.



Built-in models with a finger-friendly stainless steel door and a Classic style handle may be selected in 60cm or 45cm versions to co-ordinate with other Smeg Classic appliances.



The 50's retro style built-in dishwasher, with colour co-ordinating cutlery basket and racks, makes a bold statement in the kitchen.



The Horizontal option provides the ideal solution for fitting a dishwasher into a suspended or fitted kitchen. Using the latest technology they are easy to install and effortless to use.

14 PLACE SETTINGS: THREE LOADING LEVELS

The 14 place setting configuration has been totally renewed to offer a high load flexibility and greater performance.



The main features are a **third top basket** created for cutlery and long kitchen utensils, a renewed upper basket with **easy glide system** and 3-level height adjustment and a fully adjustable lower basket with tilting racks and inserts to support cups and glasses. All 3 baskets have **grey handles**.





13 PLACE SETTINGS: OPTIMISING SPACE

The new 13 place setting configuration has been studied to optimise the load and reach high performances.



The performance of the most efficient 13 place setting dishwashers can save up to 20% on both water and energy consumption, compared with a standard AAA rated model.



The interiors of these models feature distinctive blue racks and cutlery baskets, and higher specified models also include blue handles on both baskets, which have been re-designed. The new upper basket can be automatically adjusted on 3 levels, even when the basket is loaded, to allow plates of up to 30cm diameter to be placed below, and the lower basket includes a number of adjustable sections.

12 PLACE SETTINGS: ECONOMIC AND PRACTICAL

12 place setting models are very simple to operate and offer a triple A class performance for a modest outlay.

The two baskets hold a full 12 place setting load and can still accommodate 30cm diameter plates when the top basket is manually adjusted to its upper level.

60cm Smeg dishwashers have been completely redesigned, now offering a choice of 12, 13 or 14 place settings, with a greater freedom of placement in the dishwasher, anticipating the needs and expectations of modern consumers.

10 PLACE SETTINGS: 45CM SPACE SAVING SOLUTION



The range also includes a number of 45cm dishwashers with 10 place settings, a great solution for singles or small kitchens.





With a capacity of just 10 place settings, these machines allow smaller daily wash cycles to be run efficiently in comparison with a 60cm model, where the same load size would leave wasted space.

Adaptable cutlery basket:

The top covers on the cutlery basket can be easily adjusted on either side to provide extra space in the centre to place larger items which are too bulky to fit otherwise



EASE OF USE



Balanced door:

The new hinges fitted on the dishwasher doors ensure that the door stays open at all angles, whatever position is chosen, allowing easy loading and unloading.



Sliding cutlery basket

The top and mid level 60cm models include a newly designed cutlery basket which slides from side to side, so that optimum use can be made of the available space in the lower basket.

FUNCTIONAL SOLUTIONS



FlexiZone



The **new** ½ load FlexiZone allows you to wash a reduced load saving

energy, water and time and there are no restrictions on where the items are placed. Traditional half loads allow only one of the baskets to be used. Flexi-Zone can be found on most dishwashers, as either an option or a programme depending on the model.



Anti drip system

An exclusive anti-drip system is fitted to the front of the basket to

prevent irritating drips on the floor as the basket is extracted. It is designed to improve the drying performance of the dishwasher.



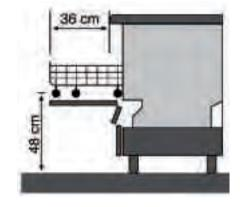
Smeg's design teams are continually working towards clever and innovative dishwashing features, always incorporating technological improvements in the most effective way to offer a design solution for every requirement. Attention to detail within the dishwashers has resulted in more choice and convenience for the user.

ERGONOMIC DISHWASHING CONCEPT

The clever design of dishwashers with a **single horizontal basket**, positioned higher off the floor than on a traditional model, combines **ergonomic operation** with a sophisticated appearance and excellent performance.








In the 90cm version there are two spray arms, allowing the **intensive wash zone** button to be activated to choose the left or right hand side of the load for a more intensive version of the selected programme, highly beneficial for mixed loads requiring different levels of cleaning. Both models feature a **rapid power wash** option that enables the dishwasher to complete a full 65° wash programme, including a rinse at 70° to achieve a residual dry in just 50 minutes. The 60cm model is very versatile, since its size allows it to be easily installed in a variety of ways using a standard 60cm oven housing.

Smeg horizontal dishwashers operate with a single basket positioned at a comfortable height of at least 48cm above floor level, allowing the contents to be loaded or unloaded with little bending. By requiring only 36cm to open the door fully, these dishwashers also benefit from being space savers, ideal for use in kitchens where floor space is restricted.

Versatile installation







SUSPENDED AND UNDER WORKTOP OPTIONS

IN-COLUMN OPTION

There are three simple installation options for horizontal dishwashers: under worktop, in suspended kitchen furniture or in-column. It is possible to plan a storage drawer beneath the dishwasher, up to 18cm in height when fitted under worktop or even taller when fitted in-column, where the dishwasher can be positioned at the optimum height for accessing its contents. The dishwasher door can match adjacent furniture or can be fitted with a stainless steel door kit to co-ordinate with other Classic appliances in the kitchen.

WASH & ENERGY EFFICIENCY

Smeg research has resulted in two excellent wash systems: Orbital for 60cm models, and the Shuttle system for 45cm dishwashers.











ORBITAL WASH SYSTEM: This system consists of a double spray arm, with contra-action rotation, which distributes water evenly throughout the cavity. The

spray arm jets are perfectly shaped to direct the water with precision, ensuring an excellent wash quality and a greatly reduced noise level.



SHUTTLE SYSTEM: Since the 45cm dishwasher is rectangular rather than square in shape, the normal circular spray arm does not adequately cover the front

and back of the cavity. The Shuttle system patented by Smeg overcomes this problem by shuttling the lower spray arm from front to back on a secondary supporting arm, ensuring optimum water distribution throughout to deliver excellent wash results while maintaining low consumption of water and energy.



At the end of the drying cycle a special device slowly automatically opens the door a centimetres which

ensures perfect drying and can save up to 20% of energy on some models.

Due to the new Enersave option it is possible to save up to:



• 10% of energy compared to A class for 14 place setting models.



• 20% energy compared to A class for 13 place setting models.



AUTO: The length of an Auto programme depends on the need for a pre-wash and the number of rinses required, as monitored by the Aquatest, which

AQUATEST: An electronic infrared sensor measures the

clarity of the water during an Auto programme, and

automatically ensures the minimum consumption of

water and energy during the load. Models with Aquatest will

have at least one Auto programme.

automatically selects the programme most suitable for the degree of food debris found on the dishes.



TRIPLE A RATING: Smeg dishwashers are all rated AAA, confirming their energy efficiency, excellent wash quality and drying capacity, while respecting

the environment in using as little energy and water as possible.

Each model has a selection of programmes with wash times from as little as 27 minutes up to a much longer, but extremely energy efficient 180 minutes, however an average family wash is likely to take between 95 and 120 minutes, estimated at approximately 100 minutes.

A dishwasher is considered an essential item in a modern kitchen. A comprehensive choice of model features and programme options ensures that Smeg dishwashers offer efficiency, convenience and complete peace of mind. Continuous research and development results in high quality appliances with energy saving features and excellent performance.

INCREASED CONVENIENCE

Smeg have developed a number of features and options that are intended to save time or effort, and allow the appliance to run at the convenience of the user



FINGER-FRIENDLY STAINLESS STEEL: The st/steel material used on the exteriors of Smeg dishwashers has a finger-friendly finish to assist in maintaining the surfaces in a pristine condition.



DELAY TIMER: A delay timer can postpone the start of the programme by up to 24 hours, for convenience and also to take advantage of off-peak energy periods



HALF LOAD: This option allows a reduced load to be washed efficiently, avoiding excessive consumption of water and energy



QUICK TIME: The Quick Time option can be selected in conjunction with all programmes except the pre-wash QUICK TIME in order to reduce the length of the wash cycle up to 55%. By using higher temperatures and an intense mechanical spray action, Quick Time is able to save valuable time.



FLEXITABS: Regardless of the type of detergent used, the wash cycle adjusts to give the best possible results every time.



RAPID 27 MINS: A new quick programme which takes just 27 minutes, suitable for a lightly soiled load.



CRYSTAL: The crystal cycle is a particular programme designed especially for delicate dishes with light dirt.



STRONG & FAST: This special programme takes less than 1 hour to eliminate the most stubborn dirt and dried on residues.

QUIET OPERATION

In depth research and attention to detail has enabled Smeg dishwashers to become exceptionally quiet. The motor and pump are encased in special panels to absorb the noise and vibration, resulting in a noise level as low as 42dB(A) re 1 pW.



A dishwasher being monitored for sound under very specific test conditions in a laboratory before being assigned an official noise level.

PROTECTION





TOTAL AQUASTOP: In addition to the partial Aquastop protection present in all Smeg dishwashers, some models have an electronic device fitted to the water intake hose. which monitors water levels in the machine, detects leaks in the hose and switches off the water supply immediately when necessary.



When the HYCLEAN option (or Ultracleanse programme) is selected, the dishwasher performs a final 10 minute rinse at a high temperature of 70°C,

eliminating virtually all bacteria to achieve the highest possible standards of cleanliness. The Hyclean option can be selected with almost all cycles at temperatures above 50°C.

BLV2R-1

$60\text{cm}\ 50^{\prime}\text{s}$ retro freestanding dishwasher in Red

ENERGY RATING: AA



14 place settings 10 programmes, incl. quick wash 5 temperatures (38° 45° 55° 65° 70°)

Water: 15 litres Energy: 1.08 kWh

Noise level: 43 dB (A) RE 1 pW

Model Features: Triple class A Delay timer Half load Total aqua stop Orbital system

Programme option: Flexy tab Aqua test

Maximum plate diameter 30cm Average wash time approximately 100 mins

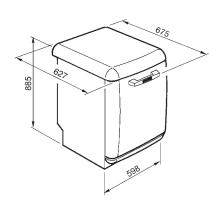
Colour co-ordinating cutlery basket and racks

Retro fires, refrigeration and laundry are also available

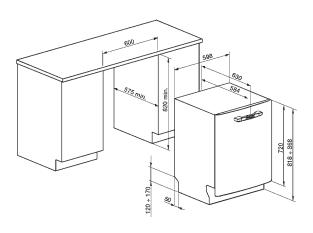
ST2FABRO

 $60\text{cm}\ 50\text{'s}$ retro built-in dishwasher in Pink Energy Rating: AA





NB: This dishwasher will not fit under a standard worktop. Please check measurements carefully and choose the built-in version if there is insufficient height.



FREESTANDING MODELS



BLV2AZ-1 Pastel Blue



BLV2NE-1 Black



BLV2O-1 Orange



BLV2P-1 Cream



BLV2R-1 Red



BLV2RO-1 Pink



BLV2VE-1 Lime Green



BLV2X-1 Silver

BUILT-IN MODELS



ST2FABR Red



ST2FABNE Black



ST2FABRO Pink



ST2FABP Cream

STO905

90cm Fully integrated horizontal dishwasher

ENERGY RATING AAA



STC75

60cm Fully Integrated Horizontal Dishwasher Energy Rating AAA



12 place settings

10 programmes

5 temperatures (38°, 45°, 55°, 65°, 70°C)

Buttons

On/off

Programme selector

Multi layer tablet selector

Delay timer

Additional programmes

Lights Salt

Rinse aid

Orbital wash system

Total Aquastop

Concealed heating element

Adjustable water softener

Easy door assembly

Easyglide stainless steel baskets with anti-drip device

St/steel filter Aquatest

Interior light

Accomodates plates of up 300mm

Noise level 43 dB(A) re 1 pW Bio programme: EN50242

Water: 13 litres Energy: 1.5 kWh

Nominal power: 1.9 kWh

Available in the following version:

STO903

Silver colour of the panel

Silver baskets

Aquatest not available

Interior light not available

Noise level 45 db(a) re 1 pw

For both models on this page:

Energy efficiency: A

Washing performance: A Drying performance: A

Optional extras:

Antifingerprint st/steel door with

handle kit – height 36 cm + 36 cm

KIT73636X

Antifingerprint st/steel door

with handle kit - height 36cm + 24cm

KIT73624X

7 Place settings

10 Programmes, inc. new rapid power wash

5 Temperatures (38° 45° 55° 65° 70°)

Buttons

On/off

Programme selector

Delay timer

Multi layer tablet selector

Additional programmes

Lights

Salt

Rinse Aid

Orbital wash system

Total aquastop with double sensor (also remains

active when the machine is in standby)

Concealed heating element

Adjustable water softener

Easy door assembly

Easyglide stainless steel baskets with anti-drip

device

Stainless steel filter

Aquatest

Interior light

Accommodates plates of up to 320mm

Noise level 43dB(A) re 1pW

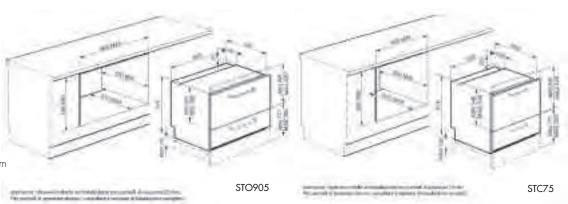
Bio Programme: EN50242

Water: 10 litres

Energy: 0.69 kWh

Nominal power: 1.9 kWh

Wash time (inc drying time): 140mins



STA6544TC

60cm Fully integrated dishwasher, touch CONTROL FRONT PANEL

ENERGY RATING A+A



STA6445TC

60 cm Fully integrated dishwasher, touch CONTROL FRONT PANEL ENERGY RATING A++A



14 place settings

10 programmes: Soak, Speed 27 min, Crystals, ECO, Auto 60° - 70°C, Super (Quick Time programmes: Crystal Quick, ECO Quick, Normal Quick, Super Quick)

5 washing temperatures (38°C, 45°C, 55°C, 65°C, 70°C)

Touch Control front panel with display for delayed start, indication of programme duration and time to end

Lights: salt and rinse aid Energy saving option EnerSave-20% Option for tabs FlexiTabs Delay timer option 1-24 h Automatic soak by delayed start

Varied distribution 1/2 load option FlexiZone 1/2

Quick Time option Active Light

Grey baskets with light blue handles and inserts Height adjustable upper basket on 3 levels Lower basket with double tilting racks

Fully st/steel tank Orbital washing system St/steel filter

Electronic adjustable water softener

Concealed heating element Natural condenser drying

New Aquatest Total Aquastop Self balancing hinges Hinges with variable fulcrum Back foot adjustable from the front

Hot water supply (max. 60°C): energy save up to 35%

FOR BOTH MODELS ON THIS PAGE:

Noise level 44 dB(A) re 1 pW Energy consumption: 0,90 kWh/cycle Annual energy consumption: 258 kWh/y Water consumption: 10 litres/cycle Annual water consumption: 2.800 litres/year

Normative cycle: ECO

Duration of the normative cycle: 175 min

Energy consumption in stand-by off mode: 0,02 W Energy consumption in stand-by left on mode: 1,5 W

Nominal power: 1,90 kW

13 place settings

10 programmes: Soak, Speed 27 min, Crystals, ECO, Auto 60° - 70°C, Super (Quick Time programmes: Crystal Quick, ECO Quick, Normal Quick, Super Quick)

5 washing temperatures (38°C, 45°C, 55°C, 65°C, 70°C)

Touch Control front panel with display for delayed start, indication of programme duration and time to end

Lights: salt and rinse aid Energy saving option EnerSave-20% Option for tabs FlexiTabs

Delay timer option 1-24 h Automatic soak by delayed start

Varied distribution 1/2 load option FlexiZone 1/2

Quick Time option

Grey baskets with light blue handles and inserts Height adjustable upper basket on 3 levels Lower basket with double tilting racks

Fully st/steel tank Orbital washing system

St/steel filter

Electronic adjustable water softener

Concealed heating element

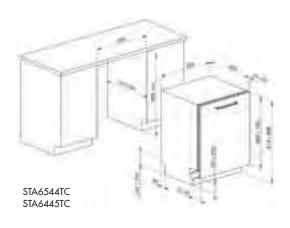
Natural condenser drying

New Aquatest Total Aquastop

Self balancing hinges

Hinges with variable fulcrum

Back foot adjustable from the front



STX3C

60cm Fully integrated dishwasher with st/steel door Energy Rating AA



Door fully st/steel finger proof with Classic handle and hidden control panel

14 place settings

5 + 4 programmes: Soak, Crystals, ECO, Auto 60-70, Super (Quick Time programmes: Speed 27 min, ECO Quick, Normal Quick, Strong and Fast) 5 washing temperatures (38°C, 45°C, 50°C, 65°C, 70°C)

St/steel front panel with display for delayed start, indication of programme duration and time to end

Lights: salt and rinse aid Option for tabs FlexiTabs Delay timer option 1-24 h Automatic soak by delayed start Varied distribution ½ load option FlexiZone 1/2 Sanitizing option Hyclean Quick Time option Stainless steel baskets with grey handle Third upper basket for cutlery Height adjustable upper basket on 3 levels Upper basket with EasyGlide system Lower basket with completely foldable racks and glass holder Fully st/steel tank Third upper spray arm Orbital washing system St/steel filter Electronic adjustable water softener Concealed heating element New Aquatest Natural condenser drying Total Aquastop Self balancing hinges Hinges with variable fulcrum Back foot adjustable from the front Hot water supply (max. 60°C): energy save up to 35%

Noise level 44 dB(A) re 1 pW Energy consumption: 1,14 kWh/cycle Annual energy consumption: 325 kWh/y Water consumption: 12 litres/cycle Annual water consumption: 3.360 litres/year Normative cycle: ECO

Duration of the normative cycle: 180 min

Energy consumption in stand-by off mode: 0,02 W Energy consumption in stand-by left on mode: 1,5 W

Nominal power: 1,9 kW

STL825A

60cm Fully integrated dishwasher Energy Rating AA Door to floor (door panel 800-845mm)



13 place settings 5 programmes: Soak, Speed 27 min, ECO, UltraClean, Super 4 washing temperatures (38°C, 50°C, 65°C, 70°C) St/steel front panel with display for delayed start,

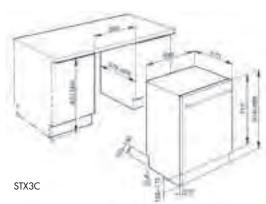
indication of programme duration and time to end

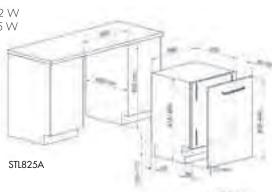
Lights: salt and rinse aid Option for tabs FlexiTabs Delay timer option 1-24 h Automatic soak by delayed start Varied distribution 1/2 load option FlexiZone 1/2 Grey baskets with blue handle Height adjustable upper basket on 3 levels Lower basket with single foldable rack Fully st/steel tank Third upper spray arm Orbital washing system St/steel filter Electronic adjustable water softener Concealed heating element Natural condenser drying Total Aquastop Self balancing hinges Hinges with variable fulcrum Back foot adjustable from the front Hot water supply (max. 60°C): energy save up to 35%

Noise level 45 dB(A) re 1 pW Energy consumption: 1,11 kWh/cycle Annual energy consumption: 317 kWh/y Water consumption: 12 litres/cycle Annual water consumption: 3.360 litres/year

Normative cycle: ECO

Duration of the normative cycle: 180 min Energy consumption in stand-by off mode: 0,02 W Energy consumption in stand-by left on mode: 1,5 W





ST867

60cm Maxi H.86cm dishwasher fully INTEGRATED

Energy Rating AA



14 place settings

5 + 4 programmes: Soak, Crystals, ECO, Normal, Super (Quick Time programmes: Speed 27 min, ECO Quick, (Normal Quick, Strong and Fast) 5 washing temperatures (38°C, 45°C, 50°C, 65°C, 70°C) Silver front panel with display for delayed start

Lights: salt and rinse aid Option for tabs FlexiTabs Delay timer option 1-9 h Automatic soak by delayed start Varied distribution ½ load option FlexiZone 1/2 Quick Time option Gray baskets with gray handle Third upper basket for cutlery Height adjustable upper basket on 3 levels Upper basket with EasyGlide system Lower basket with completely foldable racks and glass holder Fully st/steel tank Third upper spray arm Orbital washing system St/steel filter Electronic adjustable water softener Concealed heating element Natural condenser drying Total Aquastop Self balancing hinges Hinges with variable fulcrum Back foot adjustable from the front Hot water supply (max. 60° C): energy save up to 35%

Noise level 44 dB(A) re 1 pW Energy consumption: 1,14 kWh/cycle Annual energy consumption: 325 kWh/y Water consumption: 12 litres/cycle Annual water consumption: 3.360 litres/year Normative cycle: ECO Duration of the normative cycle: 180 min Energy consumption in stand-by off mode:

0,02 W

Energy consumption in stand-by left on mode: 1,5 W



ST338L

60cm Fully integrated dishwasher ENERGY RATING A+A

ST337

60cm Fully integrated dishwasher ENERGY RATING A+A





Real consumption: 10% energy less than A class 14 place settings

5 + 4 programmes: Soak, Crystals, ECO, Auto 60-70, Super (Quick Time programmes: Speed 27 min, ECO Quick, Normal Quick, Strong and Fast) 5 washing temperatures (38°C, 45°C, 50°C, 65°C, 70°C)

Silver front panel with display for delayed start, indication of programme duration and time to end

Lights: salt and rinse aid Energy saving option EnerSave-10% Option for tabs FlexiTabs Delay timer option 1-24 h Automatic soak by delayed start Varied distribution ½ load option FlexiZone 1/2 Quick Time option ActiveLight Grey baskets with grey handle

Third upper basket for cutlery Height adjustable upper basket on 3 levels Upper basket with EasyGlide system

Lower basket with completely foldable racks and glass holder

Fully st/steel tank Third upper spray arm Orbital washing system St/steel filter

Electronic adjustable water softener

Concealed heating element Natural condenser drying

New Aquatest Total Aquastop Self balancing hinges Hinges with variable fulcrum Back foot adjustable from the front

Hot water supply (max. 60°C): energy save up to 35%

Noise level 44 dB(A) re 1 pW Energy consumption: 1,02 kWh/cycle Annual energy consumption: 292 kWh/y Water consumption: 12 litres/cycle Annual water consumption: 3.360 litres/year Normative cycle: ECO

Duration of the normative cycle: 160 min Energy consumption in stand-by off mode: 0,02 W Energy consumption in stand-by left on mode: 1,5 W

Nominal power: 1,9 kW

Real consumption: 10% energy less than A class 14 place settings

5 + 4 programmes: Soak, Crystals, ECO, Auto 60-70, Super (Quick Time programmes: Speed 27 min, ECO Quick, Normal Quick, Strong and Fast) 5 washing temperatures (38°C, 45°C, 50°C, 65°C, 70°C)

Silver front panel with display for delayed start, indication of programme duration and time to end

Lights: salt and rinse aid Energy saving option EnerSave-10% Option for tabs FlexiTabs Delay timer option 1-24 h Automatic soak by delayed start Varied distribution ½ load option FlexiZone 1/2 Quick Time option

ActiveLight Grey baskets with grey handle

Third upper basket for cutlery Height adjustable upper basket on 3 levels

Upper basket with EasyGlide system

Lower basket with completely foldable racks and

glass holder Fully st/steel tank Third upper spray arm Orbital washing system St/steel filter

Electronic adjustable water softener Concealed heating element Natural condenser drying

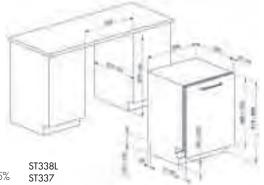
New Aquatest Total Aquastop

Self balancing hinges Hinges with variable fulcrum Back foot adjustable from the front

Hot water supply (max. 60°C): energy save up to 35%

Noise level 44 dB(A) re 1 pW Energy consumption: 1,02 kWh/cycle Annual energy consumption: 292 kWh/y Water consumption: 12 litres/cycle Annual water consumption: 3.360 litres/year Normative cycle: ECO

Duration of the normative cycle: 160 min Energy consumption in stand-by off mode: 0,02 W Energy consumption in stand-by left on mode: 1,5 W



ST316L

60cm Fully integrated dishwasher ENERGY RATING AA



13 place settings

5 + 4 programmes: Soak, Crystals, ECO, Auto 60-70, Super (Quick Time programmes: Speed 27 min, ECO Quick, Normal Quick, Strong and

5 washing temperatures (38°C, 45°C, 50°C, 65°C, 70°C)

Silver front panel with display for delayed start, indication of programme duration and time to end

Lights: salt and rinse aid Option for tabs FlexiTabs Delay timer option 1-24 h Automatic soak by delayed start Varied distribution ½ load option FlexiZone 1/2 Sanitizing option Hyclean Quick Time option ActiveLight Grey baskets with light blue handle Height adjustable upper basket on 3 levels Lower basket with double tilting rack Fully st/steel tank Third upper spray arm Orbital washing system St/steel filter Electronic adjustable water softener Concealed heating element Natural condenser drying

New Aquatest Total Aquastop Self balancing hinges Hinges with variable fulcrum Back foot adjustable from the front

Hot water supply (max. 60°C): energy save up to 35%

Noise level 45 dB(A) re 1 pW Energy consumption: 1,11 kWh/cycle Annual energy consumption: 317 kWh/y Water consumption: 12 litres/cycle Annual water consumption: 3.360 litres/year

Normative cycle: ECO

Duration of the normative cycle: 180 min

Energy consumption in stand-by off mode: 0,02 W Energy consumption in stand-by left on mode: 1,5 W

Nominal power: 1,9 kW

ST313

60cm Fully integrated dishwasher ENERGY RATING AA



13 place settings

5 programmes: Soak, Speed 27 min, ECO, Daily

4 washing temperatures (38°C, 50°C, 65°C,

Optic indicator: salt and rinse aid Programme Daily 1/2 load Grav baskets Height adjustable upper basket by extraction Lower basket with fixed racks

Fully st/steel tank Third upper spray arm Orbital washing system

St/steel filter

Electronic adjustable water softener

Concealed heating element Natural condenser drying Double Aquastop Self balancing hinges Hinges with variable fulcrum

Back foot adjustable from the front

Hot water supply (max. 60°C): energy save up to 35%

Noise level 48 dB(A) re 1 pW Energy consumption: 1,11 kWh/cycle Annual energy consumption: 317 kWh/y Water consumption: 12 litres/cycle Annual water consumption: 3.360 litres/year

Normative cycle: ECO

Duration of the normative cycle: 180 min Energy consumption in stand-by off mode: 0,02 W Energy consumption in stand-by left on mode: 1,5 W

Nominal power: 1,9 kW

ST512

60cm Fully integrated dishwasher RATING AB



12 place settings

5 programmes: Soak, Crystal, ECO, Normal,

4 washing temperatures (38°C, 50°C, 65°C,

Visual indication for salt and rinse aid Gray baskets

Height adjustable upper basket by extraction

Lower basket with fixed racks Fully st/steel tank

Orbital washing system

St/steel filter

Electronic adjustable water softener Concealed heating element Natural condenser drying

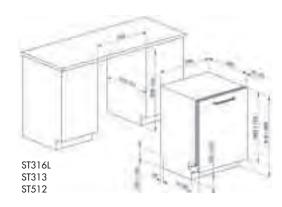
Single Aquastop Self balancing hinges

Hot water supply (max. 60°C): energy save up to 35%

Noise level 50 dB(A) re 1 pW Energy consumption: 1,10 kWh/cycle Annual energy consumption: 314 kWh/y Water consumption: 12 litres/cycle Annual water consumption: 3.360 litres/year

Normative cycle: ECO

Duration of the normative cycle: 180 min Energy consumption in stand-by off mode: 0,02 W Energy consumption in stand-by left on mode: 1,5 W



STA4845

45CM FULLY INTEGRATED DISHWASHER ENERGY RATING AAA

10 place settings 5 programmes: Soak, Quick 27 min, Eco, Normal, UltraClean 4 washing temperatures: 45°C, 55°C, 65°C,

Lights: salt and rinse aid Delay Timer 3-6-9 h option Automatic soak y delayed start FlexiTabs tablet option Gray baskets Height adjustable upper basket by extraction Lower basket with single tilting rack Fully st/Steel tank Third upper basket Shuttle spray system St/steel filter Mechanical adjusted water softener Concealed heating element Single aquastop Self balanced hinges Back foot adjustable from the front

Noise level 45 dB(A) re 1 pW
Energy consumption: 1,01 kWh/cycle
Water consumption: 13 litres/cycle
Normative reference cycle: ECO
Duration of the normative cycle: 180 min
Annual energy consumption: 222 kWh/anno
Annual water consumption: 2.860 litres/anno

Nominal power: 1,9 kW

STA4846

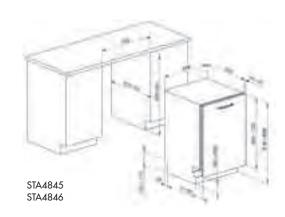
45CM FULLY INTEGRATED DISHWASHER ENERGY RATING AAA



10 place settings 5 programmes: Soak, Quick 27 min, Eco, Normal, Super 4 washing temperatures: 45°C, 55°C, 65°C, 70°C

Lights: salt and rinse aid Delay Timer 3-6-9 h option Automatic soak y delayed start FlexiTabs tablet option Gray baskets Height adjustable upper basket by extraction Lower basket with single tilting rack Fully st/Steel tank Third upper basket Shuttle spray system St/steel filter Mechanical adjusted water softener Concealed heating element Single aquastop Self balanced hinges Back foot adjustable from the front

Noise level 46 dB(A) re 1 pW
Energy consumption: 1,01 kWh/cycle
Water consumption: 13 litres/cycle
Normative reference cycle: ECO
Duration of the normative cycle: 180 min
Annual energy consumption: 222 kWh/anno
Annual water consumption: 2.860 litres/anno



PLA6445X

60cm Built-in dishwasher finger proof st/steel front panel Energy Rating AA



PLA6442X

60 cm Built-in dishwasher finger proof st/steel front panel Rating A++A



13 place settings

5 programmes: Soak, Speed 27 min, ECO,

Normal, Super

4 washing temperatures (38°C, 50°C, 65°C,

70°C)

Finger proof st/steel front panel with display for delayed start, indication of programme duration and time to end

Lights: salt and rinse aid Option for tabs FlexiTabs Delay timer option 1-24 h Automatic soak by delayed start Varied distribution ½ load option FlexiZone 1/2 Sanitizing option Hyclean Gray baskets with light blue handle Height adjustable upper basket on 3 levels Lower basket with double tilting rack Fully st/steel tank Third upper spray arm Orbital washing system St/steel filter Electronic adjustable water softener Concealed heating element Natural condenser drying Total Aquastop Self balancing hinges Hinges with variable fulcrum Back foot adjustable from the front Hot water supply (max. 60°C): energy save up to 35%

Noise level 45 dB(A) re 1 pW Energy consumption: 1,11 kWh/cycle Annual energy consumption: 317 kWh/y Water consumption: 12 litres/cycle Annual water consumption: 3.360 litres/year

Normative cycle: ECO

Duration of the normative cycle: 180 min Energy consumption in stand-by off mode: 0,02 W

Energy consumption in stand-by left on mode: 1,5 W

Nominal power: 1,90 kW

13 place settings

5 + 4 programmes: Soak, Crystals, ECO, Normal, UltraClean (Quick Time programmes: Speed 27 min, ECO Quick, Normal Quick, Strong and Fast) 5 washing temperatures (38°C, 45°C, 50°C, 65°C, 70°C)

Finger proof st/steel front panel with display for delayed start, indication of programme duration and time to end

Lights: salt and rinse aid
Energy saving option EnerSave-20%
Option for tabs FlexiTabs
Delay timer option 1-24 h
Automatic soak by delayed start
Varied distribution ½ load option FlexiZone 1/2
Quick Time option
Gray baskets with light blue handle
Height adjustable upper basket on 3 levels
Lower basket with double tilting rack
Fully st/steel tank
Third upper spray arm

Third upper spray arm
Orbital washing system
St/steel filter
Electronic adjustable water softener

Concealed heating element
Natural condenser drying
Total Aquastop

Self balancing hinges Hinges with variable fulcrum

Back foot adjustable from the front

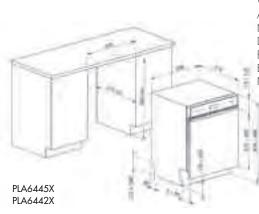
Hot water supply (max. 60°C): energy save up to 35%

Noise level 42 dB(A) re 1 pW Energy consumption: 0,90 kWh/cycle Annual energy consumption: 258 kWh/y Water consumption: 10 litres/cycle Annual water consumption: 2.800 litres/year

Normative cycle: ECO

Duration of the normative cycle: 175 min

Energy consumption in stand-by off mode: 0,02 W Energy consumption in stand-by left on mode: 1,5 W



PLA6448X

60 cm Built-in dishwasher finger proof st/steel front panel Energy Rating AA



12 place settings 5 programmes: Soak, Speed 27 min, ECO, Normal, Super 4 washing temperatures (38°C, 50°C, 65°C,

Lights: salt and rinse aid Option for tabs FlexiTabs Delay timer option 3-6-9 h Automatic soak by delayed start Gray baskets Height adjustable upper basket by extraction Lower basket with single tilting rack Fully st/steel tank Orbital washing system St/steel filter Electronic adjustable water softener Concealed heating element Natural condenser drying Single Aquastop Self balancing hinges Hinges with variable fulcrum Back foot adjustable from the front Hot water supply (max. 60°C): energy save up to 35%

Energy consumption: 1,10 kWh/cycle
Annual energy consumption: 314 kWh/y
Water consumption: 12 litres/cycle
Annual water consumption: 3.360 litres/year
Normative cycle: ECO
Duration of the normative cycle: 180 min
Energy consumption in stand-by off mode: 0,02 W
Energy consumption in stand-by left on mode: 1,5 W
Nominal power: 1,9 kW

Noise level 48 dB(A) re 1 pW

PLA6448B

60 cm Built-in dishwasher finger proof black front panel Energy Rating AA



12 place settings 5 programmes: Soak, Speed 27 min, ECO, Normal, Super 4 washing temperatures (38°C, 50°C, 65°C, 70°C)

Lights: salt and rinse aid Option for tabs FlexiTabs Delay timer option 3-6-9 h Automatic soak by delayed start Gray baskets Height adjustable upper basket by extraction Lower basket with single tilting rack Fully st/steel tank Orbital washing system St/steel filter Electronic adjustable water softener Concealed heating element Natural condenser drying Single Aquastop Self balancing hinges Hinges with variable fulcrum Back foot adjustable from the front Hot water supply (max. 60°C): energy save up to 35%

Noise level 48 dB(A) re 1 pW
Energy consumption: 1,10 kWh/cycle
Annual energy consumption: 314 kWh/y
Water consumption: 12 litres/cycle
Annual water consumption: 3.360 litres/year
Normative cycle: ECO
Duration of the normative cycle: 180 min
Energy consumption in stand-by off mode: 0,02 W
Energy consumption in stand-by left on mode: 1,5 W
Nominal power: 1,9 kW

PLA6448N

60 cm Built-in dishwasher finger proof black front panel Energy Rating AA

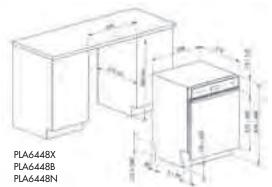


12 place settings 5 programmes: Soak, Speed 27 min, ECO, Normal, Super 4 washing temperatures (38°C, 50°C, 65°C, 70°C)

Lights: salt and rinse aid Option for tabs FlexiTabs Delay timer option 3-6-9 h Automatic soak by delayed start Gray baskets Height adjustable upper basket by extraction Lower basket with single tilting rack Fully st/steel tank Orbital washing system St/steel filter Electronic adjustable water softener Concealed heating element Natural condenser drying Single Aquastop Self balancing hinges Hinges with variable fulcrum Back foot adjustable from the front Hot water supply (max. 60°C): energy save up to 35%

Noise level 48 dB(A) re 1 pW
Energy consumption: 1,10 kWh/cycle
Annual energy consumption: 314 kWh/y
Water consumption: 12 litres/cycle
Annual water consumption: 3.360 litres/year
Normative cycle: ECO
Duration of the normative cycle: 180 min
Energy consumption in stand-by off mode: 0,02 W
Energy consumption in stand-by left on mode: 1,5 W

Energy consumption in stand-by left on mode: 1,5 W Nominal power: 1,9 kW



PLA4745X

45cm Built-In dishwasher FINGER PROOF ST/STEEL FRONT PANEL ENERGY RATING A



10 place settings

9 programmes: Ultra clean and Speed 27 min 4 washing temperatures (38°C, 50°C, 65°C, 70°C)

Lights: salt and rinse aid Delay timer option 3-6-9 h Fully st/steel tank Gray baskets Orbital washing system St/steel filter Adjustable water softener Concealed heating element

Noise level 45 dB(A) re 1 pW Energy consumption: 0.93 kWh/cycle Annual energy consumption: 266 kWh/y Water consumption: 11 litres/cycle Annual water consumption: 3.360 litres/year

Normative cycle: ECO

Duration of the normative cycle: 175 min

Nominal power: 1,9 kW

PLA4645X7

45CM BUILT IN DISHWASHER WITH STAINLESS STEEL FRONT PANEL RATING AA



10 place settings

9 programmes: Soak, Rapid, Crystals, Eco, Bio, Auto 40° 50°, Auto 60° 70°, Strong, Super 5 washing temperatures: 38°, 45°C, 55°C, 65°C, 70°C

Finger proof st/steel front panel with display for delayed start, indication of programme duration

and time to end

Lights: salt and rinse aid Delay Timer 1-12 h option Automatic soak by delayed start FlexiTabs tablet option

Grey baskets

Height adjustable upper basket by extraction Lower basket with single tilting rack

Fully st/Steel tank Third upper basket Shuttle spray system St/steel filter

Electronic adjusted water softener

Concealed heating element Aquatest Total aquastop Self balanced hinges Back foot adjustable from the front

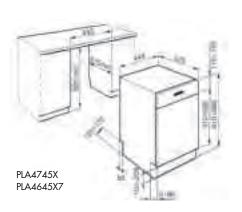
Noise level 46 dB(A) re 1 pW Energy consumption: 0,93 kWh/cycle

Energy consumption in stand-by off mode: $0,02~\mathrm{W}$ Energy consumption in stand-by left on mode: 1,5 W

Water consumption: 11 litres/cycle

Normative cycle: ECO

Duration of the normative cycle: 175 min Annual energy consumption: 266 kWh/y Annual water consumption: 3.080 litres/year



LSA13X

60cm Free-standing dishwasher FULL ST/STEEL FINGER PROOF ENERGY RATING A++A



LSA6539X

60cm Free-standing dishwasher GRAY WITH FINGER PROOF ST/STEEL DOOR ENERGY RATING A+A



Door fully st/steel finger proof with Opera Classic handle and hidden control panel

Real consumption: 20% less energy than A class 13 place settings

5 + 4 programmes: Soak, Crystals, ECO, Auto 60-70, Super (Quick Time programmes: Speed 27 min, ECO Quick, Normal Quick, Strong and Fast) 5 washing temperatures (38°C, 45°C, 50°C, 65°C, 70°C1

St/steel front panel with display for delayed start, indication of programme duration and time to end

Lights: salt and rinse aid Energy saving option EnerSave-20% Option for tabs FlexiTabs Delay timer option 1-24 h Automatic soak by delayed start Varied distribution ½ load option FlexiZone 1/2 Quick time option St/steel baskets with gray handle Height adjustable upper basket on 3 levels Upper basket with EasyGlide system Lower basket with double tilting rack Fully st/steel tank Third upper spray arm Orbital washing system St/steel filter Electronic adjustable water softener Concealed heating element New Aquatest Total Aquastop Self balancing hinges

Noise level 43 dB(A) re 1 pW Energy consumption: 0,90 kWh/cycle Annual energy consumption: 258 kWh/y Water consumption: 10 litres/cycle Annual water consumption: 2.800 litres/year

Hot water supply (max. 60°C): energy save up to 35%

Normative cycle: ECO

Hinges with variable fulcrum

Back foot adjustable from the front

Duration of the normative cycle: 175 min Energy consumption in stand-by off mode: 0,02 W Energy consumption in stand-by left on mode: 1,5 W

Nominal power: 1,90

14 place settings

7+6 quick programmes: Soak, Crystals, Delicate, ECO, Auto 40-50, Auto 60-70, Super (Quick Time programmes: Speed 27 min, Delicate Quick, ECO Quick, Daily Quick, Normal Quick, Strong and Fast)

5 washing temperatures (38°C, 45°C, 50°C, 65°C, 70°C)

Central display for delayed start, indication of programme duration and time to end

Lights: salt and rinse aid Energy saving option EnerSave-10% Option for tabs FlexiTabs Delay timer option 1-24 h Automatic soak by delayed start
Varied distribution ½ load option FlexiZone 1/2 Sanitizing option Hyclean Quick Time option Gray baskets with gray handle Third upper basket for cutlery Height adjustable upper basket on 3 levels Upper basket with EasyGlide system Lower basket with completely foldable racks and glass holder Fully st/steel tank Third upper spray arm Orbital washing system St/steel filter Electronic adjustable water softener Concealed heating element

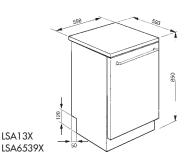
Natural condenser drying New Aquatest Total Aquastop Self balancing hinges

Hot water supply (max. 60°C): energy save up to 35%

Noise level 39 dB(A) re 1 pW Energy consumption: 1,02 kWh/cycle Annual energy consumption: 292 kWh/y Water consumption: 12 litres/cycle Annual water consumption: 3.360 litres/year

Normative cycle: ECO

Duration of the normative cycle: 160 min Energy consumption in stand-by off mode: 0,02 W Energy consumption in stand-by left on mode: 1,5 W



LVS147SX

60cm Free-standing dishwasher silver with finger proof st/steel door Energy Rating AA



14 place settings 7 programmes: Soak, Speed 27 min, Crystals, ECO, Daily, Normal, Super 5 washing temperatures (38°C, 45°C, 50°C, 65°C, 70°C) Central display for delayed start, indication of programme duration and time to end

Lights: salt and rinse aid Option for tabs FlexiTabs Delay timer option 1-24 h Automatic soak by delayed start Varied distribution ½ load option FlexiZone 1/2 Sanitizing option Hyclean Gray baskets with gray handles and plastic inserts Third upper basket for cutlery
Height adjustable upper basket on 3 levels Upper basket with EasyGlide system Lower basket with completely foldable racks and glass holder Fully st/steel tank Third upper spray arm Orbital washing system St/steel filter Electronic adjustable water softener Concealed heating element Natural condenser drying Double Aquastop Self balancing hinges Hot water supply (max. 60°C): energy save up to 35%

Noise level 47 dB(A) re 1 pW Energy consumption: 1,14 kWh/cycle Annual energy consumption: 325 kWh/y Water consumption: 12 litres/cycle Annual water consumption: 3.360 litres/year

Normative cycle: ECO

Duration of the normative cycle: 180 min Energy consumption in stand-by off mode: 0,02 W Energy consumption in stand-by left on mode: 1,5 W

Nominal power: 1,9 kW



60cm Free-standing dishwasher silver with finger proof st/steel door Rating AA



13 place settings
7 programmes: Soak, Speed 27 min, Crystals,
ECO, Daily, Normal, Super
5 washing temperatures (38°C, 45°C, 50°C,
65°C, 70°C)
Central display for delayed start, indication of
programme duration and time to end

Lights: salt and rinse aid Option for tabs FlexiTabs Delay timer option 1-24 h Automatic soak by delayed start Varied distribution 1/2 load option FlexiZone 1/2 Sanitizing option Hyclean Gray baskets, with light blue handles and plastic Height adjustable upper basket on 3 levels Lower basket with single tilting rack Fully st/steel tank Third upper spray arm Orbital washing system St/steel filter Electronic adjustable water softener Concealed heating element Natural condenser drying

Self balancing hinges Hot water supply (max. 60°C): energy save up to 35%

Noise level 47 dB(A) re 1 pW Energy consumption: 1,11 kWh/cycle Annual energy consumption: 317 kWh/y Water consumption: 12 litres/cycle Annual water consumption: 3.360 litres/year

Normative cycle: ECO

Total Aquastop

Duration of the normative cycle: 180 min Energy consumption in stand-by off mode: 0,02 W Energy consumption in stand-by left on mode: 1,5 W

Nominal power: 1,9 kW



LVS147SX LVS137SX

LVS137B

60cm Free-standing dishwasher, white with finger proof st/steel door Energy Rating AA



13 place settings
7 programmes: Soak, Speed 27 min, Crystals, ECO, Daily, Normal, Super
5 washing temperatures (38°C, 45°C, 50°C, 65°C, 70°C)
Central display for delayed start, indication of programme duration and time to end

Lights: salt and rinse aid Option for tabs FlexiTabs Delay timer option 1-24 h Automatic soak by delayed start Varied distribution ½ load option FlexiZone 1/2 Sanitizing option Hyclean Gray baskets, with light blue handles and plastic Height adjustable upper basket on 3 levels Lower basket with single tilting rack Fully st/steel tank Third upper spray arm Orbital washing system St/steel filter Electronic adjustable water softener Concealed heating element Natural condenser drying Total Aquastop Self balancing hinges Hot water supply (max. 60°C): energy save up to 35%

Noise level 47 dB(A) re 1 pW
Energy consumption: 1,11 kWh/cycle
Annual energy consumption: 317 kWh/y
Water consumption: 12 litres/cycle
Annual water consumption: 3.360 litres/year
Normative cycle: ECO
Duration of the normative cycle: 180 min
Energy consumption in stand-by off mode: 0,02 W
Energy consumption in stand-by left on mode: 1,5 W
Nominal power: 1,9 kW

LVS137N

60cm Free-standing dishwasher, black with finger proof st/steel door Energy Rating AA



13 place settings 7 programmes: Soak, Speed 27 min, Crystals, ECO, Daily, Normal, Super 5 washing temperatures (38°C, 45°C, 50°C, 65°C, 70°C) Central display for delayed start, indication of programme duration and time to end

Lights: salt and rinse aid

Option for tabs FlexiTabs Delay timer option 1-24 h Automatic soak by delayed start Varied distribution 1/2 load option FlexiZone 1/2 Sanitizing option Hyclean Gray baskets, with light blue handles and plastic Height adjustable upper basket on 3 levels Lower basket with single tilting rack Fully st/steel tank Third upper spray arm Orbital washing system St/steel filter Electronic adjustable water softener Concealed heating element Natural condenser drying Total Aquastop Self balancing hinges Hot water supply (max. 60°C): energy save up to 35%

Noise level 47 dB(A) re 1 pW
Energy consumption: 1,11 kWh/cycle
Annual energy consumption: 317 kWh/y
Water consumption: 12 litres/cycle
Annual water consumption: 3.360 litres/year
Normative cycle: ECO
Duration of the normative cycle: 180 min
Energy consumption in stand-by off mode: 0,02 W
Energy consumption in stand-by left on mode: 1,5 W
Nominal power: 1,9 kW



LVS137B LVS137N

LVS129S

60cm Free-standing dishwasher, silver Energy Rating AA



12 place settings

5 programmes: Soak, Speed 27 min, ECO, Daily 1/2 load, UltraClean

4 washing temperatures (38°C, 50°C, 65°C, 70°C)

Visualisation of programme status

Lights: salt and rinse aid
Daily ½ load programme
Gray baskets, with light blue plastic inserts

Height adjustable upper basket by extraction Lower basket with fix racks

Fully st/steel tank
Orbital washing system

St/steel filter Electronic adjustable water softener

Concealed heating element Natural condenser drying Double Aquastop Self balancing hinges

Hot water supply (max. 60°C): energy save up to 35%

Noise level 49 dB(A) re 1 pW Energy consumption: 1,10 kWh/cycle Annual energy consumption: 314 kWh/y Water consumption: 12 litres/cycle Annual water consumption: 3.360 litres/year

Normative cycle: ECO

Duration of the normative cycle: 180 min Energy consumption in stand-by off mode: 0,02 W Energy consumption in stand-by left on mode: 1,5 W

Nominal power: 1,9 kW



60cm Free-standing dishwasher, white Rating AA



12 place settings

5 programmes: Soak, Speed 27 min, ECO, Daily 1/2 load, UltraClean

4 washing temperatures (38°C, 50°C, 65°C, 70°C)

Visualisation of programme status

Lights: salt and rinse aid Daily ½ load programme

Gray baskets, with light blue plastic inserts Height adjustable upper basket by extraction

Lower basket with fix racks Fully st/steel tank Orbital washing system St/steel filter

St/ steel tilter
Electronic adjustable water softener
Concealed heating element
Natural condenser drying

Double Aquastop Self balancing hinges

Hot water supply (max. 60°C): energy save up to 35%

Noise level 49 dB(A) re 1 pW Energy consumption: 1,10 kWh/cycle Annual energy consumption: 314 kWh/y Water consumption: 12 litres/cycle Annual water consumption: 3.360 litres/year

Normative cycle: ECO

Duration of the normative cycle: 180 min Energy consumption in stand-by off mode: 0,02 W Energy consumption in stand-by left on mode: 1,5 W





LSA4845X

45cm Free-standing dishwasher, finger proof ST/STEEL

Energy Rating AA



10 place settings 9 programmes: Soak, Quick 27 min, Delicate, Eco, Bio, Strong and Fast, Normal, Strong, Ultraclean 4 washing temperatures: 45°C, 55°C, 65°C, 70°C

Lights: salt and rinse aid Delay Timer 3-6-9 h option Automatic soak y delayed start Gray baskets Height adjustable upper basket by extraction Lower basket with single tilting rack Fully st/Steel tank Third upper spray arm Shuttle spray system St/steel filter Mechanical adjusted water softener Concealed heating element Single aquastop

Noise level 45 dB(A) re 1 pW Annual energy consumption: 266 kWh/y Energy consumption: 1,01 kWh/cycle Energy consumption in stand-by off mode: 0,02 W Energy consumption in stand-by left on mode: 1,5 W Annual water consumption: 3.080 litres/year Water consumption: 11 litres/cycle Normative cycle: ECO

Duration of the normative cycle: 175 min



LSA4845G

45cm Free-standing dishwasher, grey Energy Rating AA



10 place settings

9 programmes: Soak, Quick 27 min, Delicate, Eco, Bio, Strong and Fast, Normal, Strong, Ultraclean

4 washing temperatures: 45°C, 55°C, 65°C, 70°C

Lights: salt and rinse aid
Delay Timer 3-6-9 h option
Automatic soak y delayed start
Gray baskets
Height adjustable upper basket by extraction
Lower basket with single tilting rack
Fully st/Steel tank
Third upper spray arm
Shuttle spray system
St/steel filter

Mechanical adjusted water softener Concealed heating element Single aquastop

Noise level 45 dB(A) re 1 pW
Annual energy consumption: 266 kWh/y
Energy consumption: 1,01 kWh/cycle
Energy consumption in stand-by off mode: 0,02 W
Energy consumption in stand-by left on mode: 1,5 W
Annual water consumption: 3.080 litres/year
Water consumption: 11 litres/cycle

Normative cycle: ECO

Duration of the normative cycle: 175 min

Nominal power: 1,9 kW

LSA4845B

45 CM Free-standing dishwasher, white Energy Rating AA



10 place settings

9 programmes: Soak, Quick 27 min, Delicate, Eco, Bio, Strong and Fast, Normal, Strong,

4 washing temperatures: 45° C, 55° C, 65° C, 70° C

Lights: salt and rinse aid Delay Timer 3-6-9 h option Automatic soak y delayed start

Gray baskets

Height adjustable upper basket by extraction Lower basket with single tilting rack

Fully st/Steel tank Third upper spray arm Shuttle spray system St/steel filter

Mechanical adjusted water softener Concealed heating element

Single aquastop

Noise level 45 dB(A) re 1 pW
Annual energy consumption: 266 kWh/y
Energy consumption: 1,01 kWh/cycle
Energy consumption in stand-by off mode: 0,02 W
Energy consumption in stand-by left on mode: 1,5 W
Annual water consumption: 3.080 litres/year

Water consumption: 11 litres/cycle Normative cycle: ECO

Duration of the normative cycle: 175 min



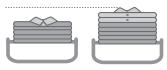


SMEG LAUNDRY, WASHING & DRYING EXPERTISE



Offering **excellent performance** and sought after style, the distinctive design of Smeg washing machines and washer dryers make them not simply appliances useful for doing the chores, but also inspirational pieces of kitchen furniture combining practicality with technology and grace.

BUILT-IN MODELS: INCREASED CAPACITY & FLEXIBILITY



 $5 \text{kg} \rightarrow 6/7 \text{kg}$

Smeg built-in washing machine models have an increased load capacity of 7kg (40% more than previous 5kg) and washer dryer models have increased load capacity of 6kg for washing (previously 5kg) and 4kg drying (60% more than the previous 2.5kg).



A series of special programmes and functions have been added to the traditional programmes to provide the best washing care for different types of textiles and laundry.

Programmes include Super fast 15, Gym, shirts, jeans and mixed fabrics. Programmes can be customised by selecting various options such as temperature, spin speed, extra rinse and flexitime that make doing the laundry easier and more efficient. Furthermore recommended load indicates the optimal load weight for the selected cycle in order to get the best results.



The FlexiTime option allows the user to reduce the time of the cycle providing high flexibility and control.





A cleaning programme has been created to maintain the performance of the washer-dryer. The display shows automatically when cleaning is needed.

FRONT ADJUSTABLE LEVELLING FEET

Built in models include rear levelling feet that can be easily adjusted from the front, allowing you to alter the height of the machine once integrated into the kitchen furniture. Levelling the appliance is essential for ensuring correct operation of the washer, and with this innovative yet simple feature the need to level before installation is eliminated.

FREESTANDING OPTIONS: STYLE & EFFICIENCY

Smeg offer a wide choice of freestanding laundry products - from 50's Retro Style washing machines, designed to coordinate with the iconic FAB refrigeration range, to stylish new white models, with increased load capacities.







ENERGY SAVING TRUST RECOMMENDED:

The Energy saving Trust registers models that fully comply with the strict parameters set out by the Energy Efficiency Endorsement Scheme. Only the most energy efficient models bear the recommended symbol.



Recent technological developments and enhanced

electronics have resulted in greatly improved performances, and in some models a saving of 10% energy can be achieved, compared with a similar A rated appliance.



A 30° Quickwash programme is offered on some of the laundry products, suitable for mixed materials, up to a maximum of 2.5Kg of dry clothes. On the 50's style washer this programme is called Daily 30°C.

LBL14RO

50's Retro style 60cm washing machine with SINK, PINK

ENERGY RATING A+B



Load capacity 7kg, VolumePlus Spin Speed 1400 rpm Freestanding washing machine front load 2 shells on inside door Electronic control

Display for: delay timer up to 24h, time to end and recommended load

Programme selector

Buttons: start/pause, child lock, delay timer, option selection and confirmation, spin speed and

temperature selection

Display indication of the programme status 15 programmes

Special programmes: Mix, Sport, Jeans, Business/ Shirts, Hand Wash, Softener, Night Cycle and Quick Wash 15 min

Additional options: Prewash, Intensive, Easy ironing, Additional Rinse and FlexiTime Variable spin speed (no spin - 600 - 800 -1000 - 1200 - 1400 rpm)

Variable temperature (cold - 30° - 40° - 60° - 75° - 90°C)

End of cycle signal Automatic variable load Load balance control system

Antifoam system Overflow system Total Aquastop system

St/st drum and polypropylene tank SelfClean detergent drawer

Wide door with 30cm diameter

Door opening angle 110°

Easy to access filter

Annual Energy Consumption: 222 kWh Energy Consumption in stand-by "left on mode":

Energy Consumption in stand-by "off mode": 0,2 W Annual Water Consumption: 10340 liters % of residual water after spin: 54,5%

Normative programme: cotton 60° full load: Energy consumption: 1,08 kWh

Duration of the normative programme: 150 min Normative programme: cotton 60° half load:

Energy consumption: 0,98 kWh

Duration of the normative programme: 150 min Normative programme: cotton 40° half load:

Energy consumption: 0,80 kWh

Duration of the normative programme: 150 min

262 Nominal power 2000 W

LBL14AZ

50's Retro style 60cm washing machine with SINK, PASTEL BLUE ENERGY RATING A+B



Load capacity 7kg, VolumePlus Spin Speed 1400 rpm Freestanding washing machine front load 2 shells on inside door Electronic control

Display for: delay timer up to 24h, time to end and recommended load

Programme selector

Buttons: start/pause, child lock, delay timer, option selection and confirmation, spin speed and

temperature selection

Display indication of the programme status

15 programmes

Special programmes: Mix, Sport, Jeans, Business/ Shirts, Hand Wash, Softener, Night Cycle and

Quick Wash 15 min

Additional options: Prewash, Intensive, Easy ironing, Additional Rinse and FlexiTime Variable spin speed (no spin – 600 – 800 – 1000 - 1200 - 1400 rpm)

Variable temperature (cold - 30° - 40° - 60° - 75° - 90°C)

End of cycle signal Automatic variable load Load balance control system Antifoam system Overflow system

Total Aquastop system St/st drum and polypropylene tank SelfClean detergent drawer

Wide door with 30cm diameter Door opening angle 110°

Easy to access filter

Annual Energy Consumption: 222 kWh Energy Consumption in stand-by "left on mode":

Energy Consumption in stand-by "off mode": 0,2 W Annual Water Consumption: 10340 liters % of residual water after spin: 54,5%

Normative programme: cotton 60° full load: Energy consumption: 1,08 kWh

Duration of the normative programme: 150 min Normative programme: cotton 60° half load:

Energy consumption: 0,98 kWh

Duration of the normative programme: 150 min Normative programme: cotton 40° half load:

Energy consumption: 0,80 kWh Duration of the normative programme: 150 min

Nominal power 2000 W



LBL14B

 $50\ensuremath{^{\prime}}\ensuremath{^{\circ}}\ensuremath{^{\circ}}\ensuremath{^{\circ}}\ensuremath{^{\circ}}\ensuremath{^{\circ}}\ensuremath{^{\circ}}\ensuremath{^{\circ}}\ensuremath{^{\circ}}\ensuremath{^{\circ}}\ensuremath{^{\circ}}\ensuremath{^{\circ}}\ensuremath{^{\circ}}\ensuremath{^{\circ}}\ensuremath{^{\circ}}\ensuremath{^{\circ}}\ensuremath{^{\circ}}\ensuremath{^{\circ}}\ensuremath{^{\circ}}\ensuremath{^{\circ}}\ensuremath{^{\circ}}\ensuremath{^{\circ}}\ensuremath{^{\circ}}\ensuremath{^{\circ}}\ensuremath{^{\circ}}\ensuremath{^{\circ}}\ensuremath{^{\circ}}\ensuremath{^{\circ}}\ensuremath{^{\circ}}\ensuremath{^{\circ}}\ensuremath{^{\circ}}\ensuremath{^{\circ}}\ensuremath{^{\circ}}\ensuremath{^{\circ}}\ensuremath{^{\circ}}\ensuremath{^{\circ}}\ensuremath{^{\circ}}\ensuremath{^{\circ}}\ensuremath{^{\circ}}\ensuremath{^{\circ}}\ensuremath{^{\circ}}\ensuremath{^{\circ}}\ensuremath{^{\circ}}\ensuremath{^{\circ}}\ensuremath{^{\circ}}\ensuremath{^{\circ}}\ensuremath{^{\circ}}\ensuremath{^{\circ}}\ensuremath{^{\circ}}\ensuremath{^{\circ}}\ensuremath{^{\circ}}\ensuremath{^{\circ}}\ensuremath{^{\circ}}\ensuremath{^{\circ}}\ensuremath{^{\circ}}\ensuremath{^{\circ}}\ensuremath{^{\circ}}\ensuremath{^{\circ}}\ensuremath{^{\circ}}\ensuremath{^{\circ}}\ensuremath{^{\circ}}\ensuremath{^{\circ}}\ensuremath{^{\circ}}\ensuremath{^{\circ}}\ensuremath{^{\circ}}\ensuremath{^{\circ}}\ensuremath{^{\circ}}\ensuremath{^{\circ}}\ensuremath{^{\circ}}\ensuremath{^{\circ}}\ensuremath{^{\circ}}\ensuremath{^{\circ}}\ensuremath{^{\circ}}\ensuremath{^{\circ}}\ensuremath{^{\circ}}\ensuremath{^{\circ}}\ensuremath{^{\circ}}\ensuremath{^{\circ}}\ensuremath{^{\circ}}\ensuremath{^{\circ}}\ensuremath{^{\circ}}\ensuremath{^{\circ}}\ensuremath{^{\circ}}\ensuremath{^{\circ}}\ensuremath{^{\circ}}\ensuremath{^{\circ}}\ensuremath{^{\circ}}\ensuremath{^{\circ}}\ensuremath{^{\circ}}\ensuremath{^{\circ}}\ensuremath{^{\circ}}\ensuremath{^{\circ}}\ensuremath{^{\circ}}\ensuremath{^{\circ}}\ensuremath{^{\circ}}\ensuremath{^{\circ}}\ensuremath{^{\circ}}\ensuremath{^{\circ}}\ensuremath{^{\circ}}\ensuremath{^{\circ}}\ensuremath{^{\circ}}\ensuremath{^{\circ}}\ensuremath{^{\circ}}\ensuremath{^{\circ}}\ensuremath{^{\circ}}\ensuremath{^{\circ}}\ensuremath{^{\circ}}\ensuremath{^{\circ}}\ensuremath{^{\circ}}\ensuremath{^{\circ}}\ensuremath{^{\circ}}\ensuremath{^{\circ}}\ensuremath{^{\circ}}\ensuremath{^{\circ}}\ensuremath{^{\circ}}\ensuremath{^{\circ}}\ensuremath{^{\circ}}\ensuremath{^{\circ}}\ensuremath{^{\circ}}\ensuremath{^{\circ}}\e$

ENERGY RATING A+B



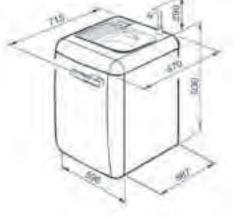
Load capacity $7 \mathrm{kg}$, $\mathrm{VolumePlus}$ Spin Speed 1400 rpm Freestanding washing machine front load 2 shells on inside door Electronic control Display for: delay timer up to 24h, time to end and recommended load Programme selector Buttons: start/pause, child lock, delay timer, option selection and confirmation, spin speed and temperature selection Display indication of the programme status 15 programmes Special programmes: Mix, Sport, Jeans, Business/ Shirts, Hand Wash, Softener, Night Cycle and Quick Wash 15 min Additional options: Prewash, Intensive, Easy ironing, Additional Rinse and FlexiTime Variable spin speed (no spin – 600 – 800 – 1000 - 1200 -1400 rpm) Variable temperature (cold – 30° - 40° - 60° - 75° - 90°C) End of cycle signal Automatic variable load Load balance control system Antifoam system Overflow system Total Aquastop system St/st drum and polypropylene tank SelfClean detergent drawer Wide door with 30cm diameter Door opening angle 110° Easy to access filter Annual Energy Consumption: 222 kWh Energy Consumption in stand-by "left on mode":

Normative programme: cotton 60° full load: Energy consumption: 1,08 kWh Duration of the normative programme: 150 min Normative programme: cotton 60° half load: Energy consumption: 0,98 kWh Duration of the normative programme: 150 min Normative programme: cotton 40° half load: Energy consumption: 0,80 kWh

Energy Consumption in stand-by "off mode": 0,2 W Annual Water Consumption: 10340 liters % of residual water after spin: 54,5%

Duration of the normative programme: 150 min

Nominal power 2000 W



WMFAB16RO

 50^{\prime} s Style washing machine, pink Energy Rating AAA



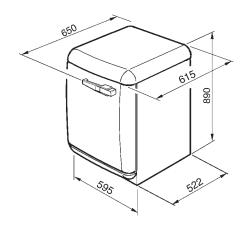
Electronic display panel 5 buttons: start/pause, rapid wash, easy iron, delay timer, spin On/off & Programme control Door opening release

15 washing programmes, including 30°C
Daily 2.5Kg quick wash, plus 3 options: rapid
wash, easy iron, delay timer
Variable spin speed up to 1600 rpm
Max 5Kg of dry laundry
St/steel drum and tank
Colour co-ordinating front door
Storage area in outer door

Extra large 300mm porthole Door safety lock Automatic variable load Self cleaning pump & filter Adjustable feet Total Aquastop

Consumption: Water: 47 litres Energy: 0.95 kWh Nominal power: 2.0 kW

Energy efficiency class: A Washing performance: A Spin drying performance: A



WMFAB16RO WMFAB16AZ WMFAB16P WMFAB16NE







WMFAB16AZ Pastel blue



WMFAB16P Cream



WMFAB16NE Black

WDF147S

60cm washer-dryer, white Energy Rating AA

WMF147X

60cm washing machine, st/steel Energy Rating AAB





Electronic display includes 24h delay timer 6 Buttons: Start/pause, drying, confirm options, options selector, spin speed, temperature selector On/off & programme control

Electronic display shows programme selected and progression

15 wash programmes including Special programmes: mix, gym, shirts, night, super fast 15' and softener

Customised options; variable temperature, spin speed up to 1400 rpm and option selector including FlexiTime

6 automatic drying programmes Humidity sensor that automatically calculates dry time

Max washing capacity: 7kg Max drying capacity: 4kg

St/steel drum and polypropylene tank Self clean detergent drawer Extra large 300mm porthole Automatic variable load Total Aquastop

Consumption:

For washing only: water: 47 litres, energy: 1.19 kWh

For complete 7Kg wash + 2 sessions of 4kg drying: water: 99 litres, energy: 4.76 kWh

Nominal power: 2.0 kW

Electronic display includes 24h delay timer 6 Buttons: Start/pause, child lock, confirm options, option selector, spin speed, temperature selection On/off control & programme control

Electronic display shows programme selected and progression

15 washing programmes including Special programmes: mix, gym, shirts, jeans, superfast 15', hand wash, night and softener Customised options; variable temperature, spin speed up to 1400 rpm and option selector including FlexiTime Max 7Kg of dry laundry St/steel drum and polypropylene tank Self clean detergent drawer Extra large 300mm porthole Automatic variable load Total Aquastop Consumption: Water: 47 litres Energy: 1,19 kWh Nominal power: 2.0 kW

Energy efficiency class: A Washing performance: A Spin drying performance: B





WDF147XS

60cm Washer-Dryer, ST/STEEL ENERGY RATING AA



WDF12C7

60cm washer-dryer, white ENERGY RATING BA



Free-standing washer-dryer front load Load capacity 7/4kg (7kg washing and 4kg drying capacity)

Variable spin speed up to 1400 rpm

Electronic control

Central display for: delay timer up to 24h, time to end, recommended load and drying type

Programme selector

Buttons: start/pause, drying, option selection and confirmation, spin speed selection and temperature selection

Display indication of the programme status 15 washing programmes

Special programmes: Mix, Shirts, Gym, Night, Softener and Super Fast 15min

Additional options: Delay Timer, Prewash, Intensive, Easy ironing, Additional Rinse and FlexiTime

2 time drying programmes (for delicate 60° and resistant 90° textile)

6 automatic drying programmes (with 3 levels: Iron dry, Cupboard dry, Extra dry)

Special programme Clean, to remove residual fluffy Variable spin speed (no spin - 600 - 800 -

1000 - 1200 - 1400 rpm)

Variable temperature (cold – 30° - 40° - 60° - 75° - 90°C)

End of cycle signal

Automatic variable load

Load balance control system

Humidity sensor

Antifoam system

Overflow system

Total Aquastop

St/st drum and polypropylene tank

SelfClean detergent drawer

Wide door with 30cm diameter

Door opening angle 180°

Easy to access filter

Norm. programme: cotton 60°C

Energy consumption (washing - washing + drying): 1,19 - 4,76 kWh

Water consumption (washing - washing + drying): 47 - 99 litres

Duration of the normative programme (cotton 60°C) 390 min.

Annual energy consumption (washing – washing + drying): 238 – 1.052 kWh

Annual water consumption (washing - washing +

drying): 9.400 - 19.800 litres Nominal power 2000 W

Free-standing washer-dryer front load Load capacity 7/4kg (7kg washing and 4kg drying capacity)

Variable spin speed up to 1200 rpm Electronic control

Central display for: delay timer up to 24h, time to end, recommended load and drying type Programme selector

Buttons: start/pause, drying, option selection and confirmation, spin speed selection and temperature

Display indication of the programme status 15 washing programmes

Special programmes: Mix, Shirts, Gym, Night, Softener and Super Fast 15min

Additional options: Delay Timer, Prewash, Intensive, Easy ironing, Additional Rinse and FlexiTime

2 time drying programmes (for delicate 60° and resistant 90° textile)

Special programme Clean, to remove residual fluffy Variable spin speed (no spin - 600 - 800 -

1000 - 1200 rpm)

Variable temperature (cold – 30° - 40° - 60° - 75° - 90°C)

End of cycle signal Automatic variable load

Load balance control system

Antifoam system

Overflow system

St/st drum and polypropylene tank

SelfClean detergent drawer

Wide door with 30cm diameter

Door opening angle 180°

Easy to access filter

Norm. programme: cotton 60°C

Energy consumption (washing – washing + drying): 1,19 - 5,44 kWh

Water consumption (washing - washing + drying): 47 - 103 litres

Duration of the normative programme (cotton

60°C) 410 min. Annual energy consumption (washing - washing

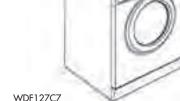
+ drying):

238 - 1.088 kWh

Annual water consumption (washing - washing + drying):

9.400 - 20.600 litres Nominal power 2000 W





WDF147XS

WML148

60cm washing machine, white Energy Rating A++B

CDL83

60cm Condenser dryer, white Energy Rating B





Load capacity 8kg, VolumePlus
Spin Speed 1400 rpm
Electronic control
Display for: delay timer up to 24h, time to end
Programme and temperature selector
Soft touch buttons: start/pause, spin speed
selection, prewash, intensive, Easy Ironing, Extra
rinse

Display indication of the programme status 15 programmes

Special programmes: Mix, Delicate-Silk, Hand Wash, and Quick Wash 15 min Additional options: Delay Timer, Prewash, Intensive, Easy ironing, Extra Rinse Variable spin speed (no spin – 400 – 800 – 1200 – 1400 rpm)

Variable temperature (cold – 30° - 40° - 60° - 90°C)

End of cycle signal
Automatic variable load
Load balance control system
Antifoam system
Overflow system
Total Aquastop system

St/st drum and polypropylene tank SelfClean detergent drawer Wide door with 32cm diameter

Door opening angle 165° Easy to access filter General Performance Info:

Annual Energy Consumption: 221 kWh Energy Consumption in stand-by "left on mode": 2,60 W

Energy Consumption in stand-by "off mode": 0,10 W Annual Water Consumption: 11800 liters % of

residual water after spin: 52%

Noise level washing phase: 55dB (A) re 1 pW Noise level spinning phase: 75dB (A) re 1 pW Normative programme: cotton 60° full load: Energy consumption: 1,18 kWh

Duration of the normative programme: 205 min Normative programme: cotton 60° half load:

Energy consumption: 0,86 kWh Duration of the normative programme: 170 min Normative programme: cotton 40° half load:

Energy consumption: 0,74 kWh

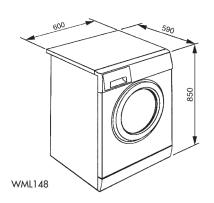
Duration of the normative programme: 115 min

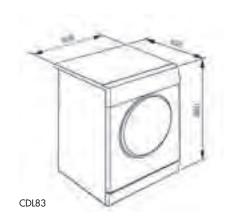
Nominal power 2000 W

Drying capacity 8kg
Dry Care
Drum capacity 112 litres
11 drying programs
7 programs with sensor for cotton and delicate
Three programs: hot 20 min., Wool, Refresh
Special program Fast 40 min.

Electronic Controls with soft touch buttons
Display Delay start 24 h and viewing time left
Selector switch on and programs
Buttons start / pause, start deferred, delicate
LEDs program progress, filter cleaning and
condensation receptacle filled

Options: Prewash, Delicates and end cycle alarm Humidity sensor Stainless steel drum interior Lighting Grand inspection glass Filters for easy cleaning





LB107-1

60cm Washing machine, white ENERGY RATING AC



Load capacity 7kg – Volumeplus Variable spin speed up to 1000 rpm Electronic control LCD display for: delay timer up to 20 h, child lock Programme selector Buttons: start/pause, rapid wash, easy iron, on/ off & programme control, door opening release, spin exclusion Display indication of the programme status 19 programmes Special programmes: Mix, Jogging, Intensive, Eco 30°, Quick wash Additional options: Delay Timer 1-20 h, Prewash, Easy ironing, Rinse Hold, Water Plus End of cycle signal Automatic variable load Load balance control system Antifoam system Overflow system Partial Aquastop St/st drum Wide door with 33cm diameter, opening angle Easy to access filter New Energy label Info: Annual Energy Consumption: 240 kWh

% of residual water after spin: 59% Noise level washing phase: 56dB (A) re 1 pW Noise level spinning phase: 66dB (A) re 1 pW

Energy Consumption in stand-by "left on mode":

Energy Consumption in stand-by "off mode": 0,06 W Annual Water Consumption: 10.340 liters

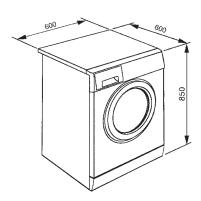
Normative programme: cotton 60° full load: Energy consumption: 1,33 kWh Duration of the normative programme: 149 min

Normative programme: cotton 60° half load: Energy consumption: 1,09 kWh Duration of the normative programme: 143 min

Normative programme: cotton 40° half load:

Energy consumption: 0,64 kWh Duration of the normative programme: 128 min

Nominal power 2300 W



DRY73CS-1

60cm dryer, white ENERGY RATING B

DRY72C-1

60cm dryer, white ENERGY RATING B





Electronic display panel On/off & Programme control 15 Programmes Max drying capacity: 7kg St/steel drum Extra large 340mm porthole Internal light LCD Display Humidity sensor Delay timer from 0 minutes until 20h Rapid drying Consumption:

For complete 7kg, energy: 3.92 kWh Nominal power: 2.8 kW

Free Standing condenser dryer White, B Class
Dryer Capacity 7kg
Drum Volume, 1 17 litres Electronic panel Selction programme knob Buttons: Start/Pause, big clothes (XL), delicates (C) Led: on/off, full tank

Options: XL (to avoid clothes twister) and C delicates (temperature reduction for delicates)

Time drying programme Stainless steel drum Anti crease at the end of cycle Alternate rotation of drum

Big porthole Easy-to-clean filter

Suction feet for column installation*

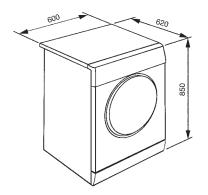
Normative programme: Cotton cupboard dry Energy consumption norm. programme (spin speed 1000

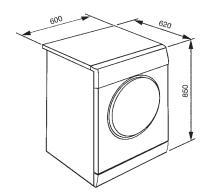
rpm): 3,92 kWh

Yearly energy consumption: 284 kWh

Nominal power 2500 W Frequency: 230V/50Hz

* Column installation possible only with following models: LB107-1, LB127-1





SWM107IN

60cm washing machine, white Energy Rating AAC



Automatic washing machine frontal load Load capacity 7kg Variable spin speed up to 1000 rpm Energy efficiency A Programmes/temperature selector Selector for spin speed Buttons: start/stop, delay timer, prewash, easy ironing Indication of programme status 15 programmes Special programmes: Wool cold, Curtain wash and Rapid wash 30 min Additional options Prewash, Easy ironing and Delay timer from 1 to 7 h Variable spin (no spin – 400 – 500 – 600 – 700 – 800 – 900 – 1000 rpm) Automatic variable load Load balance control system Antifoam system Overflow system Child lock (functions lock) St/st drum and polypropylene tank (capacity 52 litres) Wide door with 30cm diameter Door opening angle 165° Easy to access filter Norm. programme: cotton 60°C Energy consumption: 1,33 kWh Water consumption: 62 litres Duration of the normative programme (cotton 60°C) 160 min. Annual energy consumption 266 kWh

New model SWM107IN1 will be available from the 2d part of 2012

Annual water consumption 12.400 litres

Nominal power 2100 W



LST107

FULLY INTEGRATED WASHING MACHINE ENERGY RATING A+C

LST127

FULLY INTEGRATED WASHING MACHINE ENERGY RATING A+B





Fully integrated washing machine front load Right door with adjustable hinges (left on request) Load capacity 7kg – Volumeplus Variable spin speed up to 1000 rpm Electronic control Display for: delay timer up to 24 h, time to end

and recommended load

Programme/temperature selector

Buttons: start/pause, child lock, delay timer, option selection and confirmation, spin speed selection Display indication of the programme status 15 programmes

Special programmes: Mix, Business/Shirts, Quick Wash 15 min

Additional options: Prewash, Intensive, Easy ironing, Additional Rinse and Rapid Option

Variable spin speed (no spin – 400 – 500 – 600 – 800 – 1000 rpm)

End of cycle signal

Automatic variable load

Load balance control system Antifoam system Overflow system

St/st drum and polypropylene tank SelfClean detergent drawer Wide door with 30cm diameter

Door opening angle 110°

Easy to access filter

Annual Energy Consumption: 222 kWh Energy Consumption in stand-by "left on mode": 1,85 W

Energy Consumption in stand-by "off mode": 0,2 W Annual Water Consumption: 10.340 litres % of residual water after spin: 61,3% Noise level washing phase: 56dB (A) re 1 pW Normative programme: cotton 60° full load

Energy consumption: 1,08 kWh

Duration of the normative programme: 150 min Normative programme: cotton 60° half load

Energy consumption: 0,98 kWh

Duration of the normative programme: 150 min Normative programme: cotton 40° half load

Energy consumption: 0,80 kWh

Duration of the normative programme: 150 min

Nominal power 2000 W

Fully integrated washing machine front load Load capacity 7kg – Volumeplus Variable spin speed up to 1200 rpm Electronic control

Display for: delay timer up to 24 h, time to end and recommended load

Programme selector

Buttons: start/pause, child lock, delay timer, option selection and confirmation, spin speed and temperature selection

Display indication of the programme status 15 programmes

Special programmes: Mix, Sport, Jeans, Business/ Shirts, Hand Wash, Softener, Night Cycle and Quick Wash 15 min

Additional options: Prewash, Intensive, Easy ironing, Additional Rinse and Rapid Option Variable spin speed (no spin – 500 – 600 – 800 – 1000 – 1200 rpm)

Variable temperature (cold – 30° - 40° - 60° - 75° - 90°C)

End of cycle signal Automatic variable load Load balance control system Antifoam system Overflow system

Total Aquastop system St/st drum and polypropylene tank SelfClean detergent drawer

Wide door with 30cm diameter Door opening angle 110°

Easy to access filter

Info New Energy Label (1061/2010): Annual Energy Consumption: 222 kWh Energy Consumption in stand-by "left on mode": 1,85 W

Energy Consumption in stand-by "off mode": 0,2 W Annual Water Consumption: 10.340 litres % of residual water after spin: 56,3%

Noise level washing phase: 56dB (A) re 1 pW Noise level spinning phase: 70dB (A) re 1 pW Normative programme: cotton 60° full load

Energy consumption: 1,08 kWh

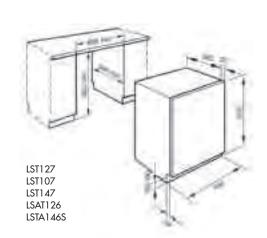
Duration of the normative programme: 150 min Normative programme: cotton 60° half load

Energy consumption: 0,98 kWh

Duration of the normative programme: 150 min Normative programme: cotton 40° half load Energy consumption: 0,80 kWh


Duration of the normative programme: 150 min

Nominal power 2000 W



LST147

ENERGY RATING A+B





Load capacity 7kg - Volumeplus Spin Speed 1400 rpm Electronic control Display for: delay timer up to 24 h, time to end and recommended load Programme selector

Buttons: start/pause, child lock, delay timer, option selection and confirmation, spin speed and temperature selection

Display indication of the programme status 15 programmes

Special programmes:

Mix, Sport, Jeans, Business/Shirts, Hand Wash, Softener, Night Cycle and Quick Wash 15 min Additional options: Prewash, Intensive, Easy ironing, Additional Rinse and FlexiTime Variable spin speed (no spin - 600 - 800 -1000 – 1200 – 1400 rpm)

Variable temperature (cold - 30° - 40° - 60° - 75° - 90°C1

End of cycle signal Automatic variable load Load balance control system

Antifoam system Overflow system

Total Aquastop system St/st drum and polypropylene tank SelfClean detergent drawer

Wide door with 30cm diameter

Door opening angle 110° Easy to access filter

Back feet adjustable from the front General Performance Info:

Annual Energy Consumption: 222 kWh Energy Consumption in stand-by "left on mode":

1,85 W Energy Consumption in stand-by "off mode": 0,2 W Annual Water Consumption: 10340 liters % of residual water after spin: 54,5%

Noise level washing phase: 56dB (A) re 1 pW Noise level spinning phase: 72dB (A) re 1 pW Normative programme: cotton 60° full load:

Energy consumption: 1,08 kWh

Duration of the normative programme: 150 min Normative programme: cotton 60° half load:

Energy consumption: 0,98 kWh

Duration of the normative programme: 150 min Normative programme: cotton 40° half load:

Energy consumption: 0,80 kWh

Duration of the normative programme: 150 min Nominal power 2000 W

LSTA126

FULLY INTEGRATED WASHER-DRYER ENERGY RATING BA



Fully integrated washer-dryer front load Load capacity 6/4kg (6kg washing and 4 kg drying capacity) Variable spin speed up to 1200 rpm Electronic control Display for: delay timer up to 24 h, time to end and recommended load

Programme/temperature selector

Buttons: start/pause, drying, delay timer, option selection and confirmation, spin speed selection Display indication of the programme status

12 washing programmes

Special programmes: Mix, Quick Wash 15 min Additional options: Prewash, Intensive,

Easy ironing, Additional Rinse and Rapid Option 2 time drying programmes (for delicate 60° and resistant 90° textiles)

Special programme Clean, to remove residual fluffy Variable spin speed (no spin - 500 - 600 - 800

- 1000 - 1200 rpm) End of cycle signal Automatic variable load

Load balance control system

Antifoam system Overflow system

St/st drum and polypropylene tank

SelfClean detergent drawer

Wide door with 30cm diameter

Door opening angle 110° Easy to access filter

Norm. programme: cotton 60°C

Energy consumption

(washing - washing + drying): 1,02 - 4,85 kWh

Water consumption

(washing – washing + drying): 47 - 90 litres Duration of the normative programme (cotton 60°C) 365 min.

Annual energy consumption

(washing - washing + drying): 204 - 970 kWh

Annual water consumption

(washing – washing + drying): 9.400 – 18.000 l Nominal power 2000 W

LSTA146S

Fully integrated washer-dryer ENERGY RATING BA



Fully integrated washer-dryer front load Load capacity 6/4kg (6kg washing and 4kg drying capacity) Variable spin speed up to 1400 rpm Electronic control

Display for: delay timer up to 24 h, time to end, recommended load and drying type

Programme selector

Buttons: start/pause, drying, delay timer, option selection and confirmation, spin speed selection and temperature selection

Display indication of the programme status 12 washing programmes

Special programmes: Mix, Business/Shirts, Sport Night Cycle and Quick Wash 15 min Additional options: Prewash, Intensive, Easy ironing, Additional Rinse and FlexiTime

2 time drying programmes (for delicate 60° and resistant 90° textile)

6 automatic drying programmes (with 3 levels: Iron dry, Cupboard dry, Extra dry)

Variable spin speed (no spin - 600 - 800 -1000 - 1200 - 1400 rpm)

Variable temperature (cold - 30° - 40° - 60° - 75°

Special programme Clean, to remove residual fluffy End of cycle signal

Automatic variable load

Load balance control system

Humidity sensor

Antifoam system

Overflow system

Total Aquastop system

St/st drum and polypropylene tank

SelfClean detergent drawer

Wide door with 30cm diameter

Door opening angle 110°

Easy to access filter

Back feet adjustable from the front

Norm. programme: cotton 60°C

Energy consumption (washing – washing + drying): 1,02 - 4,85 kWh

Water consumption (washing – washing + drying): 47 - 85 litres

Duration of the normative programme (cotton 60°C) 345 min.

Annual energy consumption (washing – washing + drying): 204 - 970 kWh

Annual water consumption (washing - washing + drying): 9.400 - 17.000 litres

Nominal power 2000 W

SMEG SINKS AND TAPS, QUALITY DESIGN AESTHETICS



Smeg sinks and taps are high quality products with captivating design and aesthetics. The collection constitutes a number of design orientated and functional sinks that will make an eye-catching style statement in any kitchen.


STYLISH SINKS AND TAPS FOR EVERY HOME

Smeg have a large range of stainless steel sinks with outstanding quality and superb style. The drainers are considered a design feature, with a number of different solutions that make Smeg sinks quite unmistakeable. A spectrum of choices - Mira, Quadra, Alba and Rigae - are available to suit your kitchen.









The majority of Smeg sinks are in high quality 18/10 st/steel, with a substantial thickness resulting in a long working life. Finishes include, **brushed**: a brilliant effect that keeps its good looks and a finger friendly scratch resistant 'fabric' finish.

The new **Mira** sink range features minimum radius 15mm corners instead of square ones, making cleaning easier whilst still offering a refined aesthetic.

Installation options

The large range of models offers a selection of installation choices in a variety of widths with co-ordinating accessories and taps.





Inset, low profile and undermounted styles with curved or squared corners, and single, double or triple bowl options, with or without drainer, all of them easy to install.

Extra deep bowls

Extra deep sinks offer a greater capacity and versatility. The majority of Smeg sinks are 210mm deep, approximately 40% deeper than most other sinks on the market.



THE PERFECT SINK, TAP AND ACCESSORY FOR EVERY KITCHEN





To complement
the Linea cooking
range Smeg
offer a sink
with matching
glass boards
that combine
practicality with
good looks as

on the reverse they have a highly durable stainless steel finish for a practical working surface. No detail is too much with the

neat stainless steel cover for the strainer waste ensuring that a fluid line is maintained even in the bottom of the sink.

Practical accessories for versatile sinks

To make the best possible use of the available surface area, Smeg produces stainless steel drainer baskets and hard-wood chopping boards that fit perfectly over the sink. Some models also have a colander that slides into place when in use.

Coordinating taps

Smeg offers various types of mixer taps, different designs, functions and finishes. You can choose from models with a **brushed steel** or **chrome-plated** finish, with **extractable spout** or **built in water filters**.

LQVS862-1

86cm "Linear" ultra low profile sink st/steel with glass chopping BOARD



Bowl depth: 245mm Bowl width: 360mm

STANDARD ACCESSORIES:

Overflow Drain Gaskets Fixing clips Dishwasher drain trap 2 Stopsol glass Supersilver and stainless-steel chopping boards
Sliding colander

LQVA862-1

86cm "Linear" ultra low profile sink st/steel with graphite glass CHOPPING BOARD

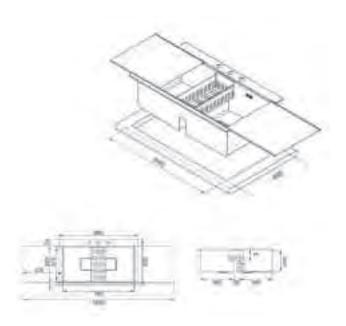


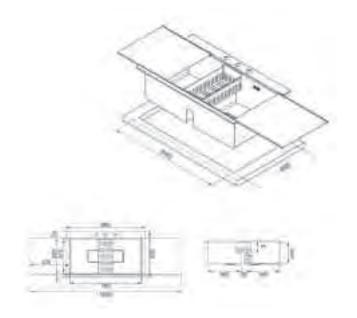
Bowl depth: 245mm Bowl width: 360mm

STANDARD ACCESSORIES:

Overflow Drain Gaskets Fixing clips Dishwasher drain trap

2 Stopsol glass Supersilver and stainless-steel chopping boards
Sliding colander





LQVB862-1

86cm "Linear" ultra low profile sink st/steel with white glass chopping board



Bowl depth: 245mm Bowl width: 360mm

Standard accessories:

Overflow Drain Gaskets Fixing clips Dishwasher drain trap 2 Stopsol glass Supersilver and stainless-steel chopping boards Sliding colander

LQVN862-1

86cm "Linear" ultra low profile sink st/steel with black glass chopping board



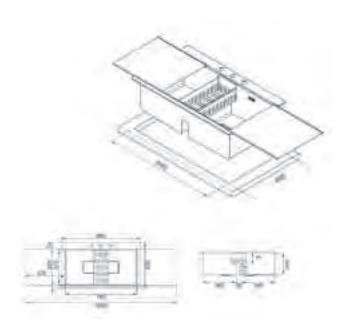
Bowl depth: 245mm Bowl width: 360mm

Standard accessories:

Overflow
Drain
Gaskets
Fixing clips
Dishwasher drain trap

2 Stopsol glass Supersilver and stainless-steel

chopping boards Sliding colander





LQR116-2

 $116\mbox{cm}$ "Linear" ultra low profile double bowl and single drainer sink, st/steel



Linear range, reversible sink with pop-up command Double bowls, low profile sink, st/steel 1mm thick Brushed st/steel, plain drainer, minimal design 2 bowls 350 x 400mm Bowl depth 210mm 3mm high on kitchen top 3,5" strainers

Pro-punched for tap and pop-up command

STANDARD ACCESSORIES: 1 pup-up command 3,5" strainers Overflow Gaskets

Fixing clips and siphon with dishwasher attachment

LQR100-2

100cm Ultra low profile single bowl and drainer sink, st/steel



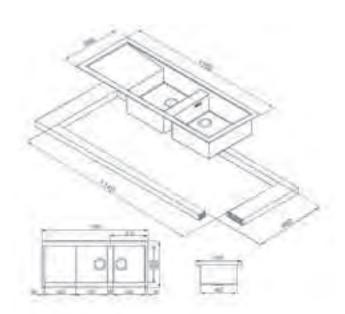
Linear range, reversible sink with pop-up command 1.5 bowls, low profile sink, st/steel 1 mm thick Brushed, plain drainer, minimal design 1 bowl 350 x 390mm, 1 half bowl 180 x 390mm Bowl depth 210mm 3mm high on kitchen top 3,5" strainers

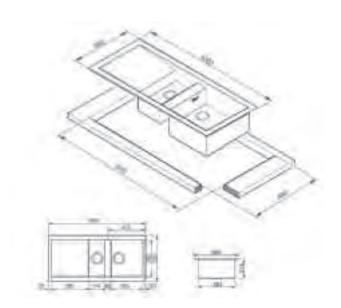
Pre-punched for tap and pop-up command

STANDARD ACCESSORIES:

1 pup-up command

3,5" strainers
Overflow
Gaskets
Fixing clips and siphon with dishwasher attachment





86CM "LINEAR" ULTRA LOW PROFILE SINGLE BOWL AND DRAINER SINK, ST/STEEL



Stainless steel sink, 86 cm Linea range, reversible sink with pop-up command 1 bowl, low profile sink, st/steel 1mm thick Brushed st/steel, plain drainer, minimal design 1 bowl 350 x 400mm Bowl depth 210mm 3mm high on the kitchen top 3,5" strainer Pre-punched for tap and pop-up command

Standard accessories:

1 pup-up command 3,5" strainers

Overflow

Gaskets

Fixing clips and siphon with dishwasher attachment

LQR862-2

100cm "Linear" ultra low profile single bowl sink, st/steel



Linear range, reversible sink with pop-up command 2 bowls, low profile sink, st/steel 1 mm thick Brushed st/steel, plain drainer, minimal design 2 bowls 350 x 400mm
Bowl depth 210mm 3mm high on the kitchen top 3,5" strainer Pre-punched for tap and pop-up command

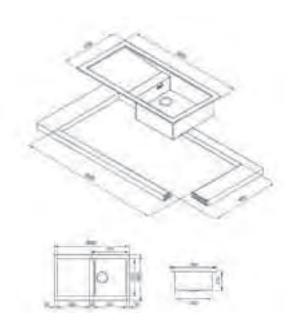
STANDARD ACCESSORIES:

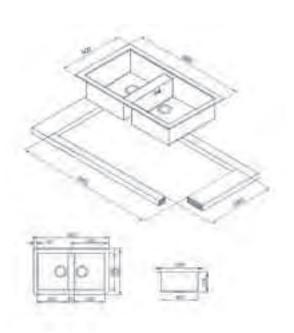
1 pup-up command 3,5" strainers

Överflow

Gaskets

Fixing clips and siphon with dishwasher attachment





VQ72-2

70cm "Linear" single bowl ultra low profile sink, st/steel



Bowl width: 1 x 720mm Bowl depth: 210mm

Drain: 3.5"

STANDARD ACCESSORIES:

Overflow Drain Gaskets Fixing clips Dishwasher drain trap

NB: Minimum base unit 80cm

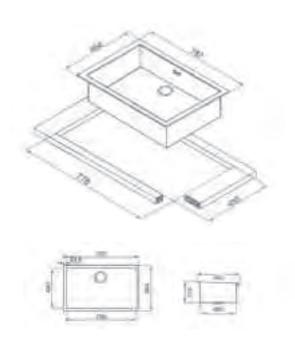
VQ50-2

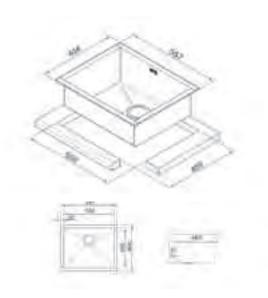
50cm "Linear" single bowl ultra low profile sink, st/steel



Sink length 500mm Sink depth 210mm Plug hole 3,5" Built-in flush fitted, kitchen unit 60cm

STANDARD ACCESSORIES: Plug hole 3,5" Over flow washers Fixing clips and siphon for washing machine attachment





VQ72RS-2

70cm "Linear" single bowl sink, st/steel



Bowl width 720mm Bowl depth 210mm Suitable for 800mm cabinet Back facia with holes for pop-up command and mixer 3,5" strainer

STANDARD ACCESSORIES: 3,5" strainer Pop-up command Overflow Gaskets Fixingclips

Stainless steel, 1mm thick

Fixingclips Syphon with dishwasher attachment

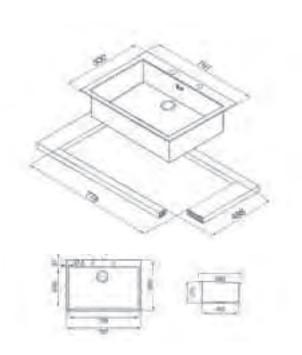
VQ50RS-2

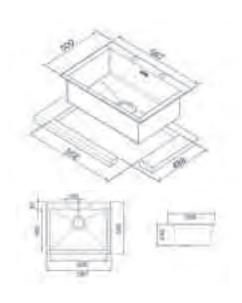
50cm "Linear" single bowl sink, st/steel



Stainless steel, 1mm thick
Bowl width 500mm
Bowl depth 210mm
Suitable for 600mm cabinet
Back facia with holes for pop-up command and mixer 3,5" strainer

STANDARD ACCESSORIES:
3,5" strainer
Pop-up command
Overflow
Gaskets
Fixingclips
Syphon with dishwasher attachment





VQ40-2

50cm "Linear" single bowl ultra low profile sink, st/steel



Bowl depth: 210mm Bowl width: 400mm

Drain: 3.5"

STANDARD ACCESSORIES:

Overflow Drain Gaskets Fixing clips Dishwasher drain trap

NB: Minimum base unit required 50cm

VQ40RS-2

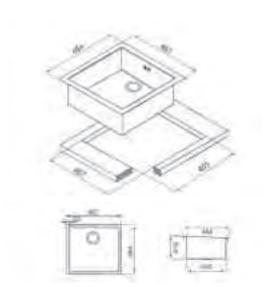
40cm "Linear" single bowl sink, st/steel

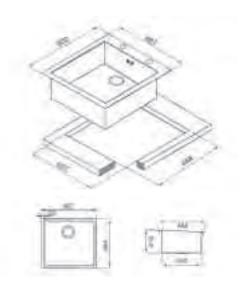


Stainless steel, 1 mm thick Bowl width 400mm Bowl depth 210mm Suitable for 500mm cabinet

Back facia with holes for pop-up command and mixer $3,5^{\prime\prime}$ strainer

STANDARD ACCESSORIES:
3,5" strainer
Pop-up command
Overflow
Gaskets
Fixingclips
syphon with dishwasher attachment





VSTQ72-2

70cm "Linear" rectangular undermounted single bowl sink, st/steel

VSTQ50-2

50cm "Linear" rectangular undermounted single bowl sink, st/steel



Bowl depth: 210mm

Bowl dimensions: $720 \text{mm W} \times 400 \text{mm D}$ Drain: 1×3.5 "

Standard accessories:

Overflow Drain Gaskets

Fixing clips

Dishwasher drain trap



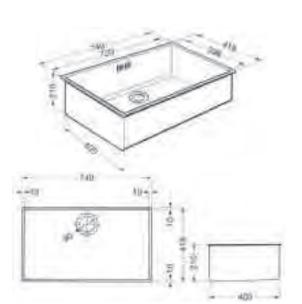
Bowl depth: 210mm Bowl dimensions: 500mm W \times 400mm D Drain: 1 \times 3.5 $\!\!^{\prime\prime}$

STANDARD ACCESSORIES:

Overflow Drain Gaskets Fixing clips Dishwasher drain trap

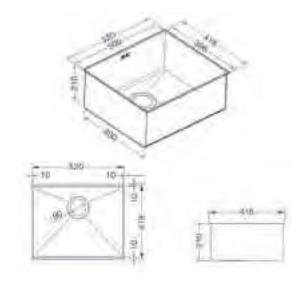
Available in the following version: 40cm single bowl

VSTQ40-2





VSTQ40-2



LMN1VND

86cm Single bowl and drainer sink, polished st/steel and tempered black glass

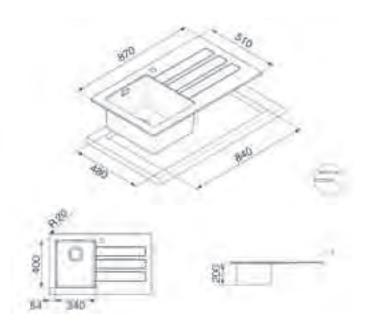


Brushed st/steel finish Matt glass finish Etched logo Bowl depth: 200mm Bowl width: 340mm Strainer dimension bowl: 3.5" Glass thickness: 8mm Height from kitchen top: 10mm

STANDARD ACCESSORIES: Strainer Siphon with DW attachment Fixing clips Gasket

AVAILABLE IN THE FOLLOWING VERSION: Left drainer

LMN1VNS



LMN1VBD

86cm Single bowl and drainer sink, polished st/steel and tempered white glass

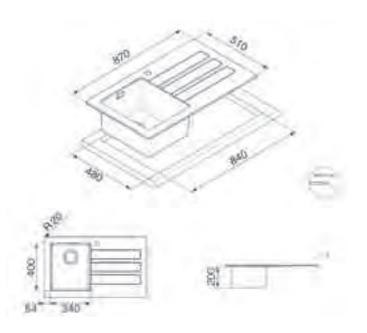


Brushed st/steel finish
Matt glass finish
Etched logo
Bowl depth: 200mm
Bowl width: 340mm
Strainer dimension bowl: 3.5"
Glass thickness: 8mm
Height from kitchen top: 10mm

STANDARD ACCESSORIES: Strainer Siphon with DW attachment Fixing clips Gasket

AVAILABLE IN THE FOLLOWING VERSION: Left drainer

LMN1VBS



VSTQ4530

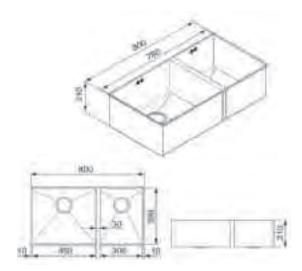
90cm Double bowl rectangular undermounted sink st/steel



Undermount building in suitable for 90cm cabinet

Main bowl width 450mm Secondary bowl width 300mm Bowl depth 210mm 3,5" strainers

STANDARD ACCESSORIES:
3,5" strainers
2 x overflow
Gaskets
Fixing clips and siphon with dishwasher attachment

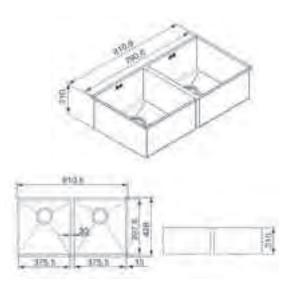


90cm Double bowl rectangular undermounted sink st/steel



Double squared bowl Undermount building in, suitable for 90cm cabinet Bowls width 380mm Bowl depth 210mm 3,5" strainers

STANDARD ACCESSORIES:
3,5" strainers
2 x overflow
Gaskets
Fixing clips and siphon with dishwasher attachment



LD116D

116cm Undermounted double bowl and single drainer sink, brushed st/steel



AISI304 st/steel

4mm high on kitchen top

Minimum radius bowl: 15mm corners

Wall strainer

New overflow design

Smeg logo embossed Product combinable with: PGF low profile hobs

2 bowls 34 x 400mm Bowl depth 200mm 3,5" strainers Mixer hole Ø 35mm Building in cabinet 90cm

Standard building in hole: 1140 x 480

Right drainer

STANDARD ACCESSORIES:

3,5" strainers Overflow

Gasket

Fixing clips and siphon with DW attachment

Available in the following version:

Left drainer LD116S

LD102D

100cm Undermounted single bowl and drainer sink, brushed st/steel



AISI304 st/steel

4mm high on kitchen top

Minimum radius bowl: 15mm corners

Wall strainer

New overflow design Smeg logo embossed

Product combinable with: PGF low profile hobs

1 bowl 340 x 400mm, 1 auxiliary bowl 150 x 300mm

Bowl depth 200mm 3,5" strainers Mixer hole Ø 35mm Building in cabinet 60cm

Standard building in hole: 980 x 480

Right drainer

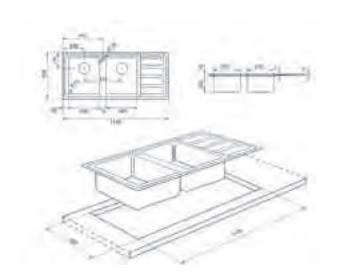
STANDARD ACCESSORIES:

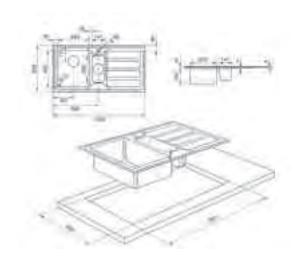
3,5" strainers Overflow Gasket

Fixing clips and siphon with DW attachment

AVAILABLE IN THE FOLLOWING VERSION:

Left drainer LD102S





86CM Undermounted single bowl and drainer sink, BRUSHED ST/STEEL



116cm Undermounted double bowl sink, BRUSHED ST/STEEL



AISI304 st/steel 4mm high on kitchen top

Minimum radius bowl: 15mm corners

Wall strainer

New overflow design

Smeg logo embossed Product combinable with: PGF low profile hobs

1 bowl 340 \times 400mm Bowl depth 200mm 3,5" strainers Mixer hole Ø 35mm Building in cabinet 60cm

Standard building in hole: 840 x 480

Right drainer

STANDARD ACCESSORIES: 3,5" strainers

Overflow

Gasket

Fixing clips and siphon with DW attachment

AVAILABLE IN THE FOLLOWING VERSION:

LD861S Left drainer



4mm high on kitchen top

Minimum radius bowl: 15mm corners

Wall strainers New overflow design Smeg logo embossed

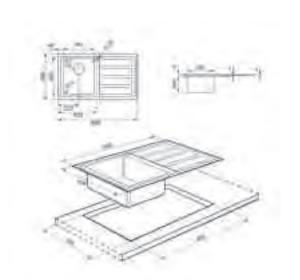
Product combinable with: PGF low profile hobs

2 bowls 340 x 400mm Bowl depth 200mm 3,5" strainers Mixer hole Ø 35mm Building in cabinet 90cm

Standard building in hole: 840 x 480

STANDARD ACCESSORIES: 3,5" strainers Overflow Gaskets

Fixing clips and siphon with DW attachment





LPD116D

70cm Double bowl and single drainer sink, polished st/steel

Double bowl single drainer inset sink Bowl depth: 2x210mm Bowl width: 2x340mm Drain: 2x3.5"

Standard accessories: 3,5" strainers Overflow

Gasket

Fixing clips and siphon with DW attachment

Available in the following version:

Left drainer LPD116S

LPD861D

86cm Single bowl and single drainer sink, polished st/steel



Single bowl single drainer inset sink Bowl depth: 210mm Bowl width: 340mm Drain: 2x3.5"

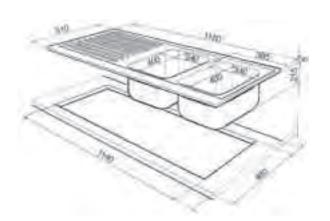
Standard accessories:

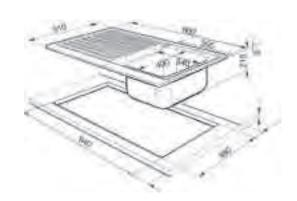
Overflow Gasket

Fixing clips and siphon with DW attachment

Available in the following version:

Left drainer LPD861S





116cm Double bowl and single drainer sink, brushed st/steel

LL102D

102cm Single Bowl and Drainer Sink, Brushed St/Steel



Brushed stainless steel, thickness 0,7 mm
Drainer with straight lines design
2 bowls 340 × 400mm
Bowls depth 210mm
Low profile building in (4 mm on kitchen counter)
3,5" strainers
Pre-punched for tap

STANDARD ACCESSORIES:

3,5" strainers

Overflow

Gasket

Fixing clips and siphon with dishwasher attachment

Available in the following version:

Left drainer LL116S

Optional extras:

Wood chopping board with colander Hardwood chopping board CB34
St/steel drainer DB34



Brushed stainless steel, thickness 0,7 mm
Drainer with straight lines design
1 bowl 340 x 400mm
½ bowl 165x300mm
Bowls depth 210mm
Low profile building in (4 mm on kitchen counter)
3,5" strainers
Pre-punched for tap

Standard accessories:

3,5" strainers

Overflow

Gasket

Fixing clips and siphon with dishwasher attachment

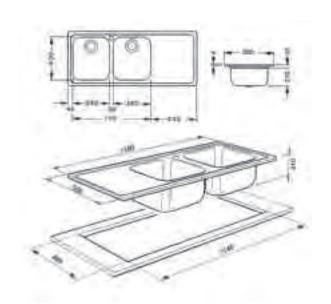
Available in the following version:

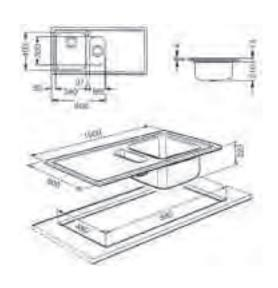
Left drainer LL102S

Optional extras:

St/steel colander
Wood chopping board with colander
Hardwood chopping board
St/steel drainer

HBCOL
TLC34
CB34
CB34
DB34





LL862

86CM DOUBLE BOWL SINK, BRUSHED ST/STEEL



Brushed stainless steel, thickness 0,7mm
Drainer with straight lines design
2 bowls 340 x 400mm
Bowls depth 210mm
Low profile building in (4mm on kitchen counter)
3,5" strainers
Pre-punched for tap

STANDARD ACCESSORIES:

3,5" strainers

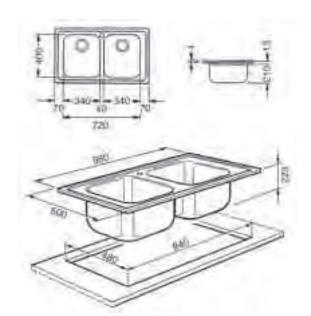
Overflow

Gasket

Fixing clips and siphon with dishwasher attachment

Optional extras:

Wood chopping board with colander Hardwood chopping board CB34 St/steel drainer DB34



LL861D

86CM SINGLE BOWL AND DRAINER SINK, BRUSHED ST/STEEL



Brushed stainless steel, thickness 0,7mm
Drainer with straight lines design
1 bowl 340 x 400mm
Bowls depth 210mm
Low profile building in (4mm on kitchen counter)
3,5" strainers
Pre-punched for tap

STANDARD ACCESSORIES:

3,5" strainers

Overflow

Gasket

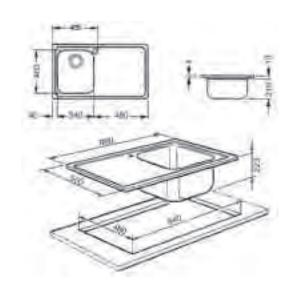
Fixing clips and siphon with dishwasher attachment

Available in the following version:

Left drainer LL861S

Optional extras:

Wood chopping board with colander Hardwood chopping board CB34 St/steel drainer DB34



SP101D

100cm Single Bowl and Drainer Sink, Brushed St/Steel



Brushed stainless steel, thickness 0,7mm Drainer with straight lines design 1 bowl 340 x 400mm Bowls depth 210mm Low profile building in (4mm on kitchen counter)

STANDARD ACCESSORIES:

3,5" strainers

Overflow

Gasket

Fixing clips and siphon with dishwasher attachment

Available in the following version:

Left drainer

SP101S



100cm Double bowl and drainer sink, brushed st/steel



Brushed stainless steel, thickness 0,7mm Single drainer inset sink Drain 3.5" 2 bowls 340 x 400mm Bowls depth 210mm Low profile building in (4mm on kitchen counter)

STANDARD ACCESSORIES:

Drain

Overflow

Gasket

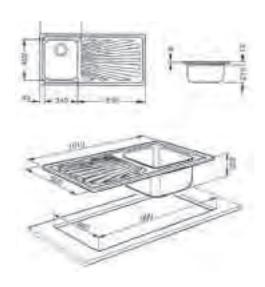
Holding clamps

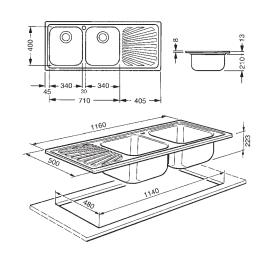
Dishwasher drain trap

AVAILABLE IN THE FOLLOWING VERSION:

Left drainer

SP116S





SP861D

86CM SINGLE BOWL AND SINK, BRUSHED ST/STEEL



Single right drainer 1 bowl 340x 400mm Bowls depth 210mm

STANDARD ACCESSORIES:
3,5" strainers
Overflow
Gasket
Fixing clips and siphon with DW attachment

AVAILABLE IN THE FOLLOWING VERSION: Left drainer

SP861S

SP862

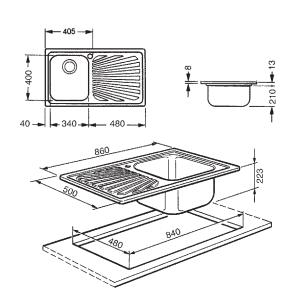
86CM DOUBLE BOWL SINK, BRUSHED ST/STEEL

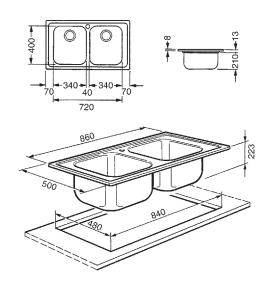


Bowls inset sink 2 bowls (340mm) Drain: 3.5"

Bowl depth: 2x210mm

STANDARD ACCESSORIES:
Overflow
Drain
Gaskets
Fixing clips
Dishwasher drain trap





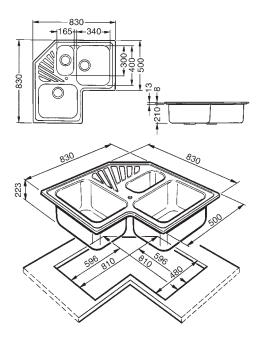
86cm Angular double bowl and single drainer sink, brushed st/steel



Bowls inset sink 2 bowls (340mm) 1 bowl (165mm) Bowl depth: 2x210mm

STANDARD ACCESSORIES: 3,5" strainers 2 x overflow Gaskets

Fixing clips and siphon with dishwasher attachment



LG116D

116CM DOUBLE BOWL AND SINGLE DRAINER SINK, BRUSHED ST/STEEL



Brushed stainless steel, thickness $0.7 \,\mathrm{mm}$ Drainer with straight lines design 1 bowl $45 \times 40 \,\mathrm{cm}$, 1 bowl $300 \times 400 \,\mathrm{mm}$ Bowls depth $210 \,\mathrm{mm}$ Low profile building in (4mm on kitchen counter) 3.5'' strainers Pre-punched for tap

STANDARD ACCESSORIES: 3,5" strainers

Överflow

Gaskets

Fixing clips and siphon with dishwasher attachment

Available in the following version:

Left drainer LG116S

Optional extras:

Wood chopping board, big bowl CB45-1 St/steel basket with plate holder, big bowl DB45 Wood chopping board, small bowl CB30 St/steel basket with plate holder, big bowl DB30



86CM SINGLE BOWL AND DRAINER, BRUSHED ST/STEEL



Brushed stainless steel, thickness 0,7mm
Drainer with straight lines design
1 bowl 450 x 400mm
Bowls depth 210mm
Low profile building in (4mm on kitchen counter)
3,5" strainers
Pre-punched for tap

STANDARD ACCESSORIES:

3,5" strainers

Överflow

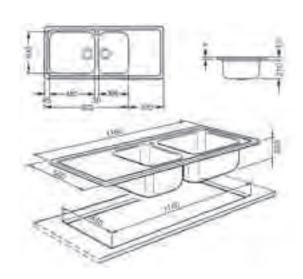
Gaskets

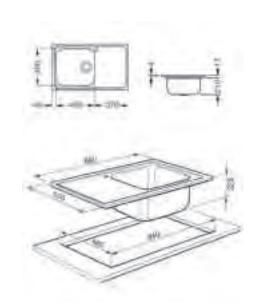
Fixing clips and siphon with dishwasher attachment

AVAILABLE IN THE FOLLOWING VERSION: Left drainer LG861S

Optional extras:

Wood chopping board, big bowl CB45-1 St/steel basket with plate holder, big bowl DB45





LG862

86CM DOUBLE BOWL, BRUSHED ST/STEEL



Brushed stainless steel, thickness 0,7mm
Drainer with straight lines design
1 bowl 450 x 400mm, 1 bowl 300 x 400mm
Bowls depth 210mm Low profile building in (4mm on kitchen counter) 3,5" strainers Pre-punched for tap

STANDARD ACCESSORIES: 3,5" strainers

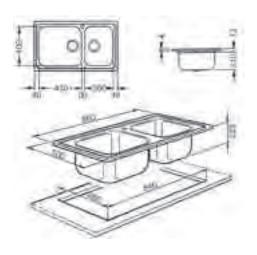
Overflow

Gaskets

Fixing clips and siphon with dishwasher attachment

Optional extras:

Wood chopping board, big bowl	CB45-1
St/steel basket with plate holder, big bowl	DB45
Wood chopping board, small bowl	CB30
St/steel basket with plate holder, big bowl	DB30



10I3P + 11IB

Round bowl inset sinks, st/steel Round basin, st/steel



Inset round bowl sink Rond bowl Ø 430mm Possible combination with basin Mod.111

STANDARD ACCESSORIES: Overflow Drain Gasket Holding clamps

Inset round basin Rond bowl Ø 375mm

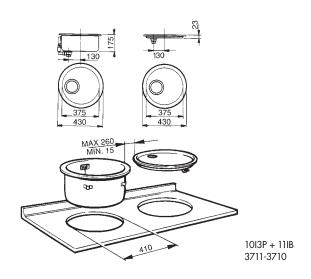
3711-3710

Pack of 5 chopping boards Pack of 5 st/steel drainer baskets



Wooden chopping boards for FM37C

Baskets for FM37C



Single bowl inset sink



Bowl depth: 210mm Bowl width: 1 x 340mm Drain: 3.5"

Standard accessories:

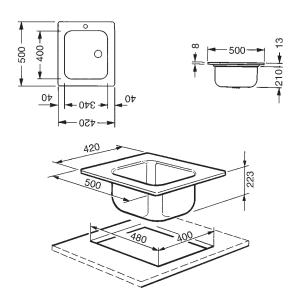
Overflow Drain Gaskets

Fixing clips Dishwasher drain trap

NB: Minimum base unit 40cm NB: This model supersedes the FM34R-1 $\,$

Optional extras:

Hardwood chopping board for 340mm bowl DB34 St/steel drainer



UM30/45

UNDERMOUNTED SINKS, ST/STEEL



Undermounted single bowls

Bowl depths: 2x180mm Drain: 2x3.5"

Radius of curvature 75mm (UM30 & UM45)

Bowl dimension:

450mm W x 400mm D, 300mm W x 400mm D

Drain: 2x3.5"

STANDARD ACCESSORIES:

Overflow

Drain

Gaskets

Fixing clips

Dishwasher drain trap

Optional extras:

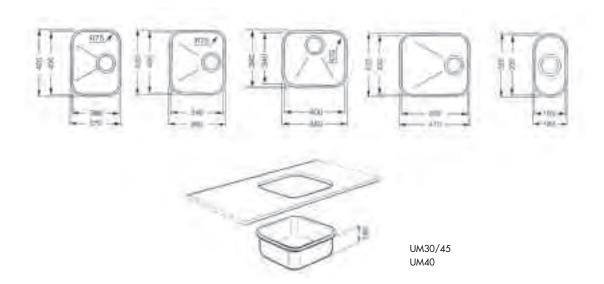
Stainless steel drainer basket for UM45 DB45 Stainless steel drainer basket for UM30 DB30 Stainless steel colander for UM16 **HBCOL**

Available in the following versions:

Bowl width 450mm UM45 Bowl width 400mm UM40 Bowl width 300mm UM30

Bowl width 160mm

(radius of curvature 82.5mm) UM16



UM4530

Double bowl undermounted sink, st/steel



Double bowl undermounted sink combination

Bowl depth: 2x180mm Bowl dimensions: 450mm W x 400mm D 300mm W x 400mm D Drain: 2x3.5"

STANDARD ACCESSORIES:

Overflow

Drain

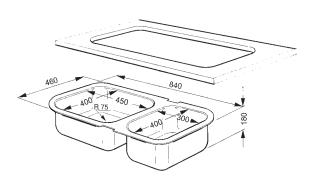
Gaskets

Fixing clips

Dishwasher drain trap

Optional extras:

Stainless steel drainer basket DB30 or DB45



Accessories for round bowl & drainer



DB37C Stainless steel drainer basket to fit FM37C or 111

CB37C Hardwood chopping board to fit FM37C or 111

STAINLESS STEEL DRAINER BASKETS



DB30

Stainless steel drainer basket to fit 300mm bowl

DB34

Stainless steel drainer basket to fit 340mm bowl

DB45

Stainless steel drainer basket to fit 450mm bowl

CHOPPING BOARDS



CRAS

Hardwood chopping board for 450mm bowl

CB34

Hardwood chopping board for 340mm bowl

CB30

Hardwood chopping board for 300mm bowl

MMN24-CR

SINGLE LEVER MIXER

MDQ5-IS

SINGLE LEVER MIXER

MFQ6-IS

SINGLE LEVER MIXER



Chrome finish Single lever kitchen tap Ideal match with LMN sinks Swivelling spout 180°



Brushed stainless-steel finish Pull-out spray Single lever mixer

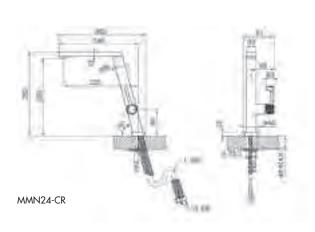
AVAILABLE IN THE FOLLOWING VERSION: Chrome finish

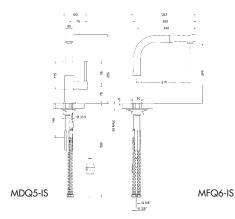


Brushed stainless-steel finish Swivel spout Single lever mixer

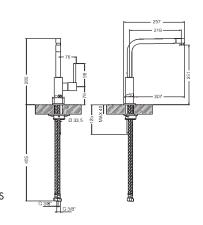
AVAILABLE IN THE FOLLOWING VERSION: Chrome finish

MFQ6-CR





MDQ5-CR



MFQ8-IS

SINGLE LEVER MIXER

MFQ7-IS

SINGLE LEVER MIXER



Brushed stainless-steel finish Swivel spout Single lever mixer

AVAILABLE IN THE FOLLOWING VERSION: Chrome finish

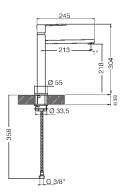


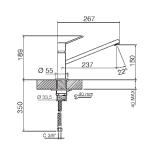
Brushed stainless-steel finish Swivel spout Single lever mixer

MFQ8-CR

Available in the following version: Chrome finish

MFQ7-CR





MR20-CR

SINGLE LEVER MIXER

ML19-CR

SINGLE LEVER MIXER

MX16

SINGLE LEVER MIXER



Squared style with angled corners

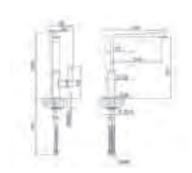
Available in stainless steel finish and chrome finish.
Spout turns 180°



Chrome finish Round body, squared spout. Lever recalls Linea oven and hobs command. Body and spout turn 180°



Stainless-steel finish Swivel spout Single lever mixer







SINGLE LEVER MIXER

MF2

SINGLE LEVER MIXER

MTS15-CR



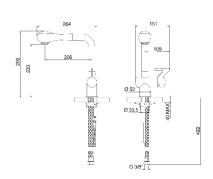
Polish nickel finish Single lever mixer to match Piano Design and Evolution products Swivel spout

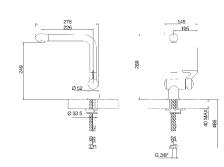


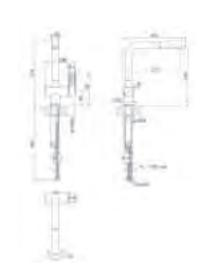
Polish nickel finish Single lever mixer to match Piano Design and Evolution products Swivel spout



Chrome finish Single lever mixer Pull-out spray Swivel spout







MD13-CR

SINGLE LEVER MIXER

MD14CR

SINGLE LEVER MIXER

MM21-CR

SINGLE LEVER MIXER



Chrome finish Single lever mixer Pull-out spray Swivel spout

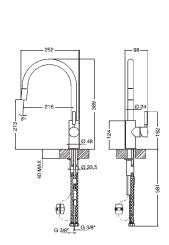


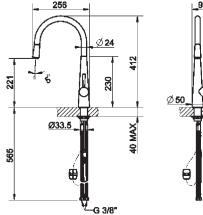
Chrome finish Single lever mixer Pull-out spray Swivel spout

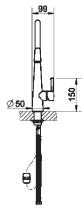
Available in the following version: Brushed stainless-steel finish



Mixer with a professional aesthetic, due to the spout with the coil. Chrome finish. Spout turns 180°







MD14IS



MTO

TELESCOPIC MIXER

MD3

SINGLE LEVER MIXER

MD12-CR



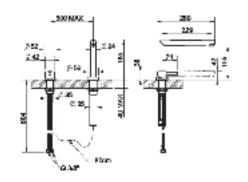
Chrome finish Telescopic mixer with remote control and swivel spout

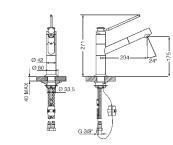


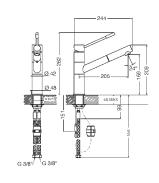
Chrome finish Single lever mixer Pull-out spray Swivel spout



Chrome finish Single lever mixer Pull-out spray Swivel spout







MF22-CR

MF4

MF9-CR

SINGLE LEVER MIXER

SINGLE LEVER MIXER



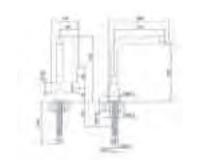
Chrome finish Spout turns 180°. Spout's head turns 120°

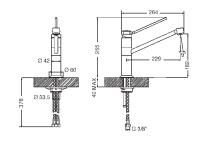


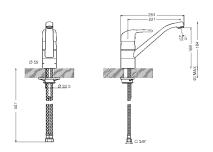
Chrome finish Single lever mixer Pull-out spray Swivel spout



Chrome finish. Spout turns 180°







MD10CR2

SINGLE LEVER MIXER

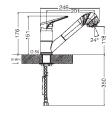
MF11CR2

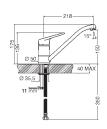


Chrome finish Single lever mixer Pull-out spray Swivel spout



Chrome finish Single lever mixer Swivel spout







The combination of the fan and circular element around it gives a hot air cooking method. This provides many benefits including no preheat if cook time is more than 20 minutes, no flavour transfer when cooking different

foods at the same time, less energy, and shorter cook times. Good for all types





Circulaire with upper and lower elements: The use of the fan with both elements allows food to be cooked quickly and effectively, ideal for

large joints that require thorough cooking. It offers a similar result to rotisserie, moving the heat around the food, instead

of moving the food itself, enabling any size or shape to be cooked.





Circulaire with lower element:

The addition of the lower element adds extra heat at the base for food which requires extra cooking.





Circulaire with upper element:

Similar to fan with upper element with the added cooking speed of circulaire, ideal for dishes with







Upper and lower element only:

A traditional cooking method best suited for single items located in the centre of the oven. The top of the oven will always be hottest. Ideal for roast, fruit cakes, bread etc.





Lower heating element only:

Ideal for foods that require extra base temperature without browning, e.g. pastry dishes, pizza. Also suitable for slow cooking of stews and casseroles.





Top element only:

Useful for browning the tops of dishes such as lasagne and potato or cheese topped recipes.





Grill element/Half grill:

For rapid cooking and browning of foods. Best results can be obtained by using the top shelf for small items, the lower shelves for larger ones, such as chops or sausages. For half grill heat is generated only at the centre of the element, so is ideal for smaller quantities.





Fan with upper and lower elements:

The elements combined with the fan aim to provide more uniform heat, a similar method to conventional cooking, so pre-heat is required. Most suitable for items requiring slow cooking methods.





Fan with upper element:

The same functionality as top element only but will distribute the heat around the cavity allowing for plate warming etc at the same time.





Fan with grill element:

The fan reduces the fierce heat from the grill, providing an excellent method of grilling various foods, chops, steaks, sausages etc. giving even browning and heat distribution, without drying

out the food. The top two levels recommended for use, and the lower part of the oven can be used to keep items warm at the same time, an excellent facility when cooking a grilled breakfast. Half grill (centre portion only) is ideal for small quantities of food.



Fan with lower element:

This combination completes cooking more quickly of foods that are ready on the surface, but require more cooking inside, without further browning.



Pizza function:

The simultaneous operation of these three elements ensures an optimum cooking facility

when used with the Smeg pizza stone.





Defrost:

Both symbols refer to the same function. The circulation of enables quicker thawing of frozen food, without the use of any heat. Ideal for use prior to cooking of ready-made dishes, or

cream filled products etc.



Snowflake:

With the switch on this symbol, no heating is possible even if the thermostat is turned



As above but with thermostat set a '0'.



Steam:

The steam and hot air combination system cooks any type of food very gently retaining moisture,

optimising the foods nutrition ion, taste and aroma. Ideal for many types of food.





Microwave energy cooks very quickly and with considerable energy savings. The microwave

function can also be combined with conventional functions to save time. Ideal for all types of food.





Bread proving:

Air at 40°C provides the perfect environment for proving yeast type dough mixes. Simply select the function and place dough in the cavity for allotted time.





The rotisserie (where installed) works in combination with the grill element whilst constantly turning the food.





These symbols allow use of the rotisserie with full or half



This symbol adds top heat to cook food more quickly.



Selecting the toaster symbol on the function control activates the toaster section of the oven. The toasting duration can be set using the programmer.



The Eco setting is a fast preheat function, which combines grill, fan and lower element to achieve optimum energy efficiency. Only to be used prior to selecting the main cook function.



Pyrolitic cleaning:

Pyrolitic cleaning at 500°C destroys all the dirt deposits inside the



The Eco pyrolitic cleaning function can be selected when the oven has a lighter build up of dirt. This function has a maximum duration of 1.5 hours.



Vapor clean

The Vapor Clean function makes cleaning simple, by using steam generated using a customised programme.